Georgia Southern University

Digital Commons@Georgia Southern

Georgia Southern Football Team Archives

Athletics

2016

2016 Georgia Southern Football Full Media Guide

Georgia Southern University

Follow this and additional works at: https://digitalcommons.georgiasouthern.edu/gasouthern-football-team

This media guide is brought to you for free and open access by the Athletics at Digital Commons@Georgia Southern. It has been accepted for inclusion in Georgia Southern Football Team Archives by an authorized administrator of Digital Commons@Georgia Southern. For more information, please contact digitalcommons@georgiasouthern.edu.





2016 GEORGIA SOUTHERN FOOTBALL



On the covers: OFC - Senior linebacker Ironhead Gallon, senior running back Matt Breida and new head coach Tyson Summers; IFC - The new Georgia Southern coaching staff; IBC - Antwione Williams, Antonio Glover, Derek Keaton and the rest of the Eagles in the NFL; OBC - The 2016 Georgia Southern football schedule.

All covers designed by Ryan Hurst (Georgia Southern, c/o 2016 - public relations); helmets on outside back cover designed by Clark Ruhland.

2

TABLE OF CONTENTS

EAGLES GATA

- 2016 Schedule
- Quick Facts/Credits 2
- Staff Information
- **Smith Family Football Center**
- Allen E. Paulson Stadium
- Bishop Field House
- This is Georgia Southern
- Georgia Southern Football Traditions
- The Total Student-Athlete

2016 SEASON

- 16 Preseason Rosters
- 18 Preseason Depth Chart
- Personnel/Pronunciation Guide
- 20 Sun Belt Conference

COACHING STAFF

- 22 Eagle Head Coach Tyson Summers
- Defensive Coordinator Lorenzo Costantini
- Co-Offensive Coordinator Rance Gillespie 25
- Co-Offensive Coordinator David Dean 26
- Assistant Coach Pat Bastien
- Assistant Coach Chris Foster
- 29 Assistant Coach Jimmy Lindsey
- **Assistant Coach Chad Lunsford**
- 31 Assistant Coach Allen Mogridge 170
- Assistant Coach Jeremy Rowell
- Support Staff

MEET THE EAGLES

- 36 Veteran Profiles
- 66 Newcomers

STUDENT SERVICES

- 74 Academic Support
- 76 Strength & Conditioning
- **Equipment Room**
- Sports Medicine
- **Eagles in the Community**

2015 REVIEW/STATISTICS

- 82 Individual Honors/Start Chart
- 83 2015 Statistics
- 2015 Individual Summaries 86
- 88 2015 Game-By-Game Statistics
- 2015 Game Highs
- 2015 Scoring Summaries 90
- 91 2015 Miscellaneous Statistics
- 2015 Big Plays 92
- Last Time It Happened
- **Eagles in National Rankings**
- 2015 Game Recaps
- The GoDaddy Bowl Experience

FOLLOW THE EAGLES









RECORD BOOK

- 110 Individual Records
- **Annual Leaders** 125
- 129 **Longest Plays**
- Team Records
- 131 **Overtime Games**
- Year-By-Year Team Stats 132
- Team Records By Era 134
- Paulson Stadium Records 135 136 Eagles on Television/Online
- 137 **All-Time Results**
- 141 Eagles vs. Conferences
- Series Results 142

HISTORY

- 146 Eagle Football History
- 1985 National Championship
- 150 1986 National Championship
- 152 1989 National Championship
- 154 1990 National Championship
- 1999 National Championship 156
- 2000 National Championship 158
- **Eagles in the Pros** 160
- 162 **Eagle All-Americans**
- 165 **Conference Accolades**
- Modern Era Lettermen 167
- All-Time Wins/Championships
- All-Time Coaching Records 171
- 172 **Modern Era Assistant Coaches**
- Coach Erk Russell Tribute 174
- No. 8 Tracy Ham 176
- 177 No. 3 Adrian Peterson
- Jayson Foster
- 179 Paul Johnson
- **Championship Rings** 180

UNIVERSITY/MEDIA

- 182 Georgia Southern University
- University President Jaimie L. Hebert, Ph.D. 184
- Athletic Director Tom Kleinlein 185
- 186
- Athletic Foundation/Ticket Office 187
- Georgia Southern Radio Network 188
- 189 Media Guidelines
- 190 **Athletics Communications**
- 191 **Department Personnel**
- 192 adidas

CREDITS

The 2016 Georgia Southern University Football Media Guide was published by the Georgia Southern Athletics Communications Office.

Editor and Design: Bryan Johnston

Editorial Content: AJ Henderson, Marc Gignac, Katy Baker Johnston, Michael Fennell, Michael

Covers: Ryan Hurst (GS c/o 2016 - public relations); helmets on OBC designed by Clark Ruhland Printing: South Georgia Graphics (Claxton, GA) Additional contributions from the GS Office of Marketing and Communications.

PHOTOGRAPHY

Frank Fortune, Jeremy Wilburn, Milledge Austin IV, Allen Gambrell, Carroll Gambrell, Kyunnie Shuman, Amanda Korpanay and Jeffrey Abraham. Images of Eagles in the NFL courtesy of Tom Pennington, Drew Hallowell, Jamie Squire of Diamond Images; Tom Dahlin and Wesley Hitt of Getty Images. Images of championship rings from Super Bowl XXVI and Super Bowl XXXIX and NFL team marks courtesy of the National Football League.

GS QUICK FACTS

Location: Statesboro, Ga.

Founded: December 1, 1906

Enrollment: 20,517

President: Jaimie L. Hebert, Ph.D.

Athletics Director: Tom Kleinlein

Faculty Athletics Representative: Dr. Chris Geyerman

Athletics Department Phone: 912-478-5047

Ticket Director: David Cutler

Ticket Office Phone: 1-800-GSU-WINS

Nickname: Eagles

Colors: Blue and White

Conference: Sun Belt

First Year of Football: 1924

(no football from 1942-1981) Modern Era Record: 312-122-1 (.718)

FCS National Championships: 6

(1985, 1986, 1989, 1990, 1999, 2000)

Home Stadium: Paulson Stadium

Capacity: 25,000

Playing Surface: Shaw Sports Turf (Legion 41)

Paulson Stadium Record: 186-34 (.845)

Head Coach: Tyson Summers

Alma Mater: Presbyterian College, '02

Summers' Record at GS: 0-0 (First Year) Summers' Career Record: 0-0 (First Year)

Eagles' 2015 Record: 9-4

Postseason: GoDaddy Bowl Champs

Conference Record: 6-2

Offensive System: Spread Option

Defensive System: 4-3

GS Athletics on the Web: GSEagles.com

GS Football on Twitter: @GSAthletics FB

Letterwinners (Ret/Lost): 38/25 Position Starters (Ret/Lost): 12/10









STAFF INFORMATIO	N
KEY DATES	
Student-athletes report	Sunday, July 31
First day of preseason practice	
First day of university fall classes	
Season and Home Opener (Savannah State)	
Sun Belt Opener (at South Alabama)	Saturday, September 10
COACHING STAFF	T C
Head CoachAlma Mater/Year	
Fwitter Account	
Record at Georgia Southern (Years)	
Career Record (Years)	
Best Time to Reach Coach	
Sun Belt Coaches'Teleconference	Monday mornings in season
ASSISTANT COACHES (Alphabetical order)	
PAT BASTIEN	@CoachBastien
JAB, 2013	Linebackers — First Year
ZO COSTANTINI	@CoachZo1
JTEP, 1990	Defensive Coordinator — First Year
DAVID DEAN Georgia State, 1987Co-Offensi	@CoachDeanGS
CHRIS FOSTER Gardner-Webb, 2003	@CoachC_Foster Running Backs — First Year
RANCE GILLESPIE	@CoachRGillespie
Georgia, 1992Co-Offensive Coord	linator/Quarterbacks — Fourth Year Overall
IMMY LINDSEY hattanooga, 2001	@CoachLindsey
	Detensive Line – First Year
CHAD LUNSFORD Georgia College, 2000Tight Ends/Speci	ChadLunsford@ al Teams Coordinator — Eighth Year Overall
ALLEN MOGRIDGE	@CoachMogridge
North Carolina, 1999	
EREMY ROWELL	@Coach_Rowell
Troy, 1997	Defensive Secondary — First Year
FOOTBALL SUPPORT STAFF	
Director of Football Operations	
Director of Football Administration	Steve Dennis (Georgia)
Director of Player Personnel	
Director of Recruiting Operations Associate AD for Sports Medicine/SWA	
Strength & Conditioning Coach	
Equipment Manager	
/ideo Coordinator	
Offensive Graduate Assistant	
Defensive Graduate Assistant	
Offensive Graduate Assistant	
Defensive Graduate Assistant	
Senior Administrative Assistant	Munday Tatum (Georgia College)
Senior Associate AD for Business Operations	
Associate AD for Sports Medicine/SWA	
Associate AD for Special Projects/Internal Operations.	
Associate AD for Marketing and Fan Experience	
Associate AD for Compliance and Eligibility	
Associate AD for External AffairsAssistant AD for Athletics Communications	
Assistant AD for Athletics Communications Director of Athletic Facilities/Event Management	Mick Scrill (1 ock Haven) من yan זטוווזגנטוו (2004 ال مدل Haven)
Facility Consultant	
Director of Student-Athlete Services	Reggie Simpkins (South Carolina State)
Marketing Director	Dan Adams (Liberty)
Ticket Manager	







The new headquarters for the Georgia Southern Football program, the Ted Smith Family Football Center, encloses the eastern end zone of Paulson Stadium and provides a state-of-the-art facility for the day-to-day functions of the Eagles. Groundbreaking on the 50,000-square-foot facility took place in June 2013 and the landmark project was completed in July 2014.

The two-story, brick, glass and steel frame building is a visual attraction from both Lanier Drive and inside Paulson Stadium with the Bill W. Nelson Hall of Fame atrium connecting both wings of the center on the second floor. Coaches' offices, conference rooms and positional meeting

rooms, as well as an expansive team room with stadium seating for more than 120, are also on the top level.

The positional meeting rooms include tools and equipment for game planning, diagramming plays and reviewing game film. The academic study suite, adjacent to the team room, is equipped with numerous desktop computers. The players' lounge, located right above the Eagles' locker room, provides a place to relax in comfort, watch the flatscreen high-definition televisions or use the video game systems.


The program's football video and recruiting operations, as well as the control room for the new video display board, are also located here. Storage space and the facility's extensive IT

and mechanical rooms are available on both levels.

Spanning the majority of the field level, Georgia Southern Football's athletic performance area is roughly four times the size of Iron Works and contains nearly \$500,000 of equipment, including 12 customized Power-Lift Multi-Racks and four Power-Lift Half-Racks with 16 inlaid platforms, each stocked with an Eleiko weightlifting 177.5 kilogram set.

Flanking the new strength and conditioning space are the athletic training and equipment areas, giving the Eagles access to some of the finest equipment in the region.

Natural sunlight enters the locker room through the ceiling-height windows and is complemented by interior





HALL OF FAME

1986

pendant and ballast lighting fixtures. Each of the 132 lockers is branded with the Georgia Southern Athletics logo and feature a custom name plate for each student-athlete. Compartments for hanging clothes, storing helmets, shoulder pads and shoes are integrated into the design of the cherry wood veneer lockers.

Designed to maximize efficiency and storage, the equipment room includes pass-through lockers for laundry service, space for travel trunks and a rail-based shelving system. Four industrial washers and five dryers are easily accessible for both the athletic training room and equipment room.

The athletic training space includes more than a dozen treatment areas and eight taping stations for Eagle student-athletes, as well as offices for staff and a physician's exam room. Completing the modern training area is the large hydrotherapy room that features both hot and cold tubs as well as an underwater treadmill with video monitoring system for therapy and rehabilitation.



_

RECORDS

2016 SEASON

COACHING STAFF

MEET THE EAGLES

STUDENT SERVICES

2015 REVIEW

UNIVERSITY/MEDIA





PAULSON STADIUM FACTS

Capacity: 25,000 (expanded 2014)

Layout: East-West

Initial construction start date: First shovel - 1983 Expansion construction start date: June 12, 2013 Glenn Bryant Field Surface: Shaw Sports Turf (Legion

41); installed 2016

Daktronics Video Board: 852 square feet of display area for replays, graphics and promotions

Suite Level: 26 private booster boxes, film deck and a

two-level working press box. **Opening Game:** Sept. 29, 1984

First Opponent: Liberty, 9/29/84

First Win: 48-11 vs. Liberty, 9/29/84

First Postseason Win: 27-0 vs. Jackson State, 11/30/85

All-Time Record: 186-34 (.845)

All-Time Playoff Record: 33-3 (.917)

First Score: 36-yard run by Tracy Ham vs. Liberty (13:44, 10), 9/29/84

First 100-Yard Rusher: 104 by Melvin Bell vs.

First Shutout: 34-0 vs. Tennessee Tech, 10/5/85

Liberty, 9/29/84



Thirty years after its first game on Sept. 29, 1984, Allen E. Paulson Stadium underwent a major expansion for the Eagles' first season in the FBS and the Sun Belt Conference. The newly expanded facility, now at a capacity of 25,000, offers incredible views of the playing field and modern amenities on its concourses.

The inaugural game at Paulson Stadium in 1984 saw the Eagles soar to a 48-11 victory over Liberty. That first contest was a fitting end to four years of planning and hard work – four years of dreaming of one of the finest football facilities in America.

What former Eagle head coach Erk Russell described as "The Prettiest Little Stadium in America" has been transformed into one of the finest facilities of its kind. The new mid-deck creates an architectural presence on the north side with the new 50,000-square-foot Ted Smith Family Football Center enclosing the east end zone.

The \$10 million stadium expansion project was student fee funded with private donations making possible the Eagle Football team's new building.

Winning is the one constant at Paulson Stadium where the Eagles have a stunning 186-34 home record (.845) and won 91.7 percent of their postseason games (33-3). That .845 winning percentage stands as the third best amongst current FBS stadiums entering the 2016 season.

More than three million fans have witnessed that success in Statesboro, creating a gameday atmosphere that attracts Eagle fans from across campus, throughout the Coastal Empire and southeast region.

Previous upgrades to the complex included renovation of the concourses and hospitality areas and the addition of a brick façade along the walls of Paulson Stadium prior to the 2005 season.

Initially constructed at a cost of \$4.7 million with just over 14,000 permanent seats and grass seating for thousands more, the addition of Paulson Stadium elevated the fledgeling program. The site for numerous nationally televised games, including the 1989 Hugo Bowl on ESPN, permanent light fixtures were installed for the 1994 season. In 2015, every home game was aired by the ESPN family of networks.

The stadium is named for the late Allen E. Paulson, former founder and chairman of Gulfstream Aerospace, who donated more than \$1 million toward construction of the facility.

In 2007, Georgia Southern University renamed the area surrounding the Stadium "Erk Russell Athletic Park" to honor the former Eagle coach.

The addition of the Ted Smith Family Football Center brought the nucleus of Eagle Football to the south end of campus and gave the Eagles' one of the finest team areas in the Sun Belt. This building features the team locker room, weight room, training room, equipment room, team room, meeting rooms and a lobby with all six FCS national championship trophies.

The Field of Dreams has also been a popular addition to the stadium complex, allowing children to play football on their own field alongside the Eagles during their game.

The 2014 expansion also brought a new Daktronics video board to the east side of the field. Following the 2015 season, the grass playing surface of Glenn Bryant Field was removed to make way for a brand-new turf surface.



Bishop, Georgia Southern University finished construction on the Bishop Field House in the west end zone at Paulson Stadium prior to the start of the 2006 football season.

Bishop passed away in March of 2011, but left behind a legacy at Georgia Southern. The former Athletic Foundation Chairman of the Board was a part of Eagle Nation for more than 20 years and his loyalty to the University and athletics

department provided for two showcase landmarks on campus - the Gene Bishop Field House and the Eugene M. Bishop Alumni Center.The Gene Bishop Field House measures 13,600 total square feet and was built to accommodate team game day locker rooms and a game day training room on the lower level and meeting and hospitality spaces on the second level. From 2006-2013, Bishop Field House served as the home locker room for the Eagles and for the visiting team.

Around 400 members socialize in the Field House prior to home football games. The Field House can be reserved for meetings, socials or luncheons and

Georgia Southern Athletics Hall of Fame induction ceremonies.

With his generous contributions, Bishop holds the distinction as the single-largest contributor to the Georgia Southern Athletics Department and is one of the largest contributors to the University.

The Eugene M. Bishop Alumni Center opened summer of 2009 on Akins Boulevard, just a short distance from Erk Russell Athletic Park and the epicenter of gameday Saturdays.

In 2003, the Southern Conference began the Distinguished Service Award program to recognize individuals who have made a great impact on their respective conference institution. Dr. Bishop was the first from Georgia Southern to receive the award.

In the spring of 2013, the GS Athletic Foundation provided additional premium seating with the creation of the Bishop Club at Paulson Stadium, an exclusive, members-only venue to entertain guests and clients on game day.

Two hundred new chairback seats allow fans to experience the atmosphere indoors or out while ejoying heavy hors d'oeuvres, beverages and soft drinks during the game. Members also receive entry to pre-game festivities throughout the season. For more information about the Bishop Club and donation requirements, contact the Athletic Foundation at (912) 478-5520.



Dr. Eugene M. Bishop, 1934-2011


















THE GEORGIA SOUTHERN FOOTBALL PROGRAM STRIVES TO MAKE EACH STUDENT-ATHLETE WHO WALKS THROUGH THE DOORS OF THE TED SMITH FAMILY FOOTBALL CENTER A BETTER PERSON THAN WHEN HE ARRIVES ON CAMPUS. THROUGH STRENGTH TRAINING, ACADEMICS, CHARACTER EDUCATION, COMMUNITY SERVICE AND ATHLETICS, GS FOOTBALL IS BUILDING CHAMPIONS BOTH ON THE GRIDIRON AND IN LIFE!









2016 GEORGIA SOUTHERN ROSTER

	AL DUADETICA:		No.	Name	Pos.	Ht.	Wt.	Yr.	Hometown/High School/Previous School
	ALPHABETICAL		1	L.A. Ramsby	RB	5-11	210	r-Jr.	Cincinnati, Ohio/Colerain
No.	NAME	POS		LaBaron Anthony	QB	6-0	185	r-So.	Hinesville, Ga./Bradwell Institute/West Alabama
45	Jake Abraham	LS	2	R.J. Murray	CB	6-0	200	r-So.	Duluth, Ga./Peachtree Ridge
80	Kevin Ackerman	TE	4	Monquavion Brinson	DB	5-11	170	Fr.	Atlanta, Ga./Mays
46	Ross Alexander	TE	4	Kevin Ellison	QB	6-0	195	r-Sr.	Cornelia, Ga./Habersham Central
81	Darion Anderson	WR						Sr.	
2	LaBaron Anthony	QB	5	Darius Jones Jr.	CB	5-10	180		Woodruff, S.C./Woodruff
48	J.L. Banks	TE	5	Shai Werts	QB	5-11	188	Fr.	Clinton, S.C./Newberry
49	Chris Barrett	TE	6	Myles Campbell	WR	5-6	170	r-Jr.	Duluth, Ga./Duluth
98	Tyler Bass	PK	7	Ukeme Eligwe	LB	6-2	239	r-Jr.	Stone Mountain, Ga./Stone Mountain/Florida State
76	Travis Baugus	LS	7	R.J. Merriweather	WR	6-0	180	Fr.	Tifton, Ga./Tift County
38	Jacorey Belvin	LB	9	Montay Crockett	WR	6-0	180	r-Sr.	Rock Hill, S.C./South Pointe
26	Jay Bowdry	S	9	Younghoe Koo	PK	5-10	190	Sr.	Ridgewood, N.J./Ridgewood
77	Tommy Boynton	0L	10	Vegas Harley	S	5-11	185	r-Sr.	Mount Dora, Fla./Mount Dora
50	Todd Bradley	LB	10	Seth Shuman	QB	6-1	195	Fr.	Valdosta, Ga./Valdosta
36	Matt Breida	RB	11	Malik Henry	WR	6-0	175	So.	Tifton, Ga./Tift County
25	Robert Brice II	S	12	BJ Johnson III	WR	6-1	212	r-Sr.	Woodruff, S.C./Woodruff
4	Monquavion Brinson	DB	13	Christian Matthew	CB	6-3	175	r-Fr.	Columbus, Ga./Chattahoochee County
95	lan Bush	DL	13	Favian Upshaw	QB	6-1	170	r-Sr.	Titusville, Fla./Astronaut/Florida International
32	William Bussey	LB	14	Rakeem Hightower	DB	6-0	190	Fr.	Moultrie, Ga./Colquitt County
18	Ken Butler Jr.	LB	14	Hampton McConnell	QB	6-2	190	r-Fr.	Cumming, Ga./West Forsyth
52	Rashad Byrd	LB	15	Monteo Garrett	QB	5-10	185	r-So.	Talladega, Ala./Munford
6	Myles Campbell	WR	15	Trell Washington	DB	6-3	203	Fr.	Hinesville, Ga./Liberty County
86	Raymond Cochran III	WR	16	Quan Howard	WR	6-2	180	r-Fr.	Gainesville, Fla./Buchholz
41	Deshon Cooper	DE	17	Obe Fortune	WR	6-1	178	r-Fr.	Alpharetta, Ga./Milton
64	Jakob Cooper	OL	18	Ken Butler Jr.	LB	5-11	220	r-Sr.	La Marque, Texas/La Marque/Blinn
57	Zack Copeland	DL	19	D'Ondre Glenn	WR	6-5	210	r-Fr.	Douglasville, Ga./Douglasville
9	Montay Crockett	WR	20	Noah Hickey	RB	5-7	205	r-So.	Columbus, Ga./Carver
58	Jeremiah Culbreth	OL	20	Kindle Vildor	DB	5-11	177	Fr.	College Park, Ga./North Clayton
56	Bernard Dawson	DE	21	Wesley Fields	RB	6-0	195	So.	Americus, Ga./Americus-Sumter
34	Chris DeLaRosa	LB		•	S				
37	Tori Delesline	LB	22	Joshua Moon		6-0	187	So.	Fairburn, Ga./Creekside
45	Lane Ecton	<u> </u>	23	Mark Michaud	TE	6-4	210	Fr.	Brooklyn, N.Y./Paramus Catholic/Avon Old Farms
74	Lawrence Edwards		24	George Johnson Jr.	WR	5-9	165	Jr.	Broxton, Ga./Coffee
7	Ukeme Eligwe	LB	25	Robert Brice II	S	5-11	205	r-Jr.	Decatur, Ga./Southwest DeKalb
99	Jay Ellison	DL	26	Jay Bowdry	S	6-0	187	r-Fr.	Thomasville, Ga./Thomasville
4	Kevin Ellison	QB	27	Ironhead Gallon	LB	5-10	210	r-Sr.	Madison, Fla./Madison Country
21	Wesley Fields	RB	28	Amari Thompson	DB	6-2	180	Fr.	Minneola, Fla./Lake Minneola
55	Matt Flynn	P	29	Demarcus Godfrey	RB	5-9	179	r-Jr.	Sharpsburg, Ga./East Coweta
33 17	Obe Fortune		30	Jessie Liptrot	CB	5-11	175	r-Fr.	Atlantic Beach, Fla./Fletcher
78	John Freeman	OL	31	Micheal Summers Jr.	WR	6-1	200	r-Sr.	Statesboro, Ga./Statesboro/Georgia Tech
	Sean Gaddy	0L	32	William Bussey	LB	6-0	215	Sr.	Thomson, Ga./Thomson
72 27	Ironhead Gallon	LB	32	Troy Stewart	RB	5-9	190	r-So.	Lithonia, Ga./Arabia Mountain
27 15	Monteo Garrett	QB	33	Jermany Hawkins	RB	5-10	207	Fr.	Sylvania, Ga./Screven County
15		DE DE	34	Chris DeLaRosa	LB	6-1	230	Jr.	Longwood, Fla./Lake Brantley
40 19	Ryan George	WR	35	Eric Montgomery	RB	5-11	190	r-Fr.	Marietta, Ga./Hillgrove
	D'Ondre Glenn		35	DeAndre Watkins	СВ	5-9	160	r-So.	Alpharetta, Ga./Alpharetta
29	Demarcus Godfrey	RB	36	Matt Breida	RB	5-11	190	Sr.	Brooksville, Fla./Nature Coast Technical
42	Nardo Govan	DE	37	Tori Delesline	LB	6-1	205	Fr.	Hampton, S.C./Hillcrest
69	Drake Grall	0L	38	Jacorey Belvin	LB	5-10	211	r-So.	Camilla, Ga./Mitchell County
94	Tre Griffin	DE		·	СВ	5-10	180		Norcross, Ga./Meadowcreek/Morehead State
89	Tanner Hall	WR	39	Rayquan Sam				r-Sr.	
10	Vegas Harley	<u>S</u>	40	Ryan George	DE	6-1	244	r-Jr.	Stone Mountain, Ga./Stephenson
33	Jermany Hawkins	RB	41	Deshon Cooper	DE	6-3	240	Jr.	Atlanta, Ga./Columbia/Copiah-Lincoln C.C.
11	Malik Henry	WR	42	Nardo Govan	DE	6-2	250	r-Sr.	Garden City, Ga./Savannah Christian
20	Noah Hickey	RB	43	Chaz Thornton	RB	5-7	185	r-Jr.	Toccoa, Ga./Stephens County
14	Rakeem Hightower	DB	44	Isaiah Seise	TE	6-2	240	r-So.	Jonesboro, Ga./Jonesboro
65	Tristan Hill	OL_	45	Jake Abraham	LS	5-9	210	r-Sr.	Cumming, Ga./South Forsyth
53	Brandon Holley	LB	45	Lane Ecton	S	5-11	190	r-Fr.	Irmo, S.C./Dutch Fork
16	Quan Howard	WR	46	Ross Alexander	TE	6-2	237	Jr.	Columbia, Mo./Rock Bridge

2016 GEORGIA SOUTHERN ROSTER

EAGLES GATA

MEET THE EAGLES

STUDENT SERVICES

2015 REVIEW

	Nama	Das	114	14/4	V.,	Hamataum / Himb Cabaal / Duraniaus Cabaal			
No.	Name Dandy Wode	Pos.	Ht.	Wt.	Yr.	Hometown/High School/Previous School		ALPHABETICAL	
47	Randy Wade	LB	6-2	230	Fr.	Blakely, Ga./Early County	No.	NAME	POS
48	J.L. Banks	TE	6-2	230	r-Fr.	Bogart, Ga./North Oconee	91	Logan Hunt	DE
49	Chris Barrett	TE	6-3	230	Fr.	Clearwater, Fla./Countryside	82	Mike Jackson	WR
50	Todd Bradley	LB	6-0	215	Fr.	Valdosta, Ga./Valdosta	12	BJ Johnson III	WR
51	Jamal Johnson	DE	6-2	245	r-Sr.	Statesboro, Ga./Southeast Bulloch	24	George Johnson Jr.	WR
52	Rashad Byrd	LB	6-0	205	Fr.	North Augusta, S.C./North Augusta	51	Jamal Johnson	DE
53	Brandon Holley	LB	6-0	210	So.	Buford, Ga./Mill Creek	5	Darius Jones Jr.	СВ
54	Ike Ukwu	LB	6-1	235	r-Jr.	Nashville, Tenn./Grady/Clark Atlanta	9	Younghoe Koo	PK
55	Matt Flynn	P	6-0	200	r-Jr.	Loganville, Ga./Loganville	93	J.B. Kouassi	DE
55	Darius Roper	DT	6-3	270	r-Jr.	Jersey City, N.J./St. Anthony/ASA	60	Andy Kwon	OL
56	Bernard Dawson	DE	6-2	248	Sr.	Thomson, Ga./Thomson	30	Jessie Liptrot	СВ
57	Zack Copeland	DL	6-1	250	r-So.	Valdosta, Ga./Lowndes	71	Max Magaña	OL
57	Parker Williams	0L	6-1	295	r-Fr.	Milledgeville, Ga./Georgia Military College Prep	90	Tristan Mann	TE
58	Jeremiah Culbreth	0L	6-4	302	So.	Fairburn, Ga./Langston Hughes	97	Luis Martinez	PK
58	Traver Vliem	DE	6-4	237	Fr.	Midland, Texas/Midland	13	Christian Matthew	СВ
59	Alvin Ward Jr.	LB	6-4	216	Fr.	Ahoskie, N.C. / Hertford County/Atlanta Sports Academy	14	Hampton McConnell	QB
60	Andy Kwon	0L	6-2	300	Sr.	Suwanee, Ga./North Gwinnett	7	R.J. Merriweather	WR
61	Drew Wilson	0L	6-4	300	Fr.	Bamberg, S.C./Bamberg-Ehrhardt	23	Mark Michaud	TE
62	Ryan Northrup	0L	6-2	290	r-So.	Norcross, Ga./Norcross	84	Chris Mills	PK
64	Jakob Cooper	0L	6-3	275	r-Fr.	Lilburn, Ga./Parkview	35	Eric Montgomery	RB
65	Tristan Hill	0L	6-4	275	r-So.	Mustang, Okla./Mustang	22	Joshua Moon	S
67	Alex Smith	0L	6-4	290	Fr.	Woodstock, Ga./Etowah	85	Tyrell Moorer	WR
68	Christian Williams	0L	6-0	300	r-So.	Wetumpka, Ala./Wetumpka	2	R.J. Murray	СВ
69	Drake Grall	0L	5-10	293	r-So.	Locust Grove, Ga./Henry County	62	Ryan Northrup	0L
69	Chris Washington	DL	6-0	300	r-Jr.	Hephzibah, Ga./Burke County/West Georgia	96	Ty Phillips	DL
70	Jeremiah Theus	0L	6-4	285	r-Fr.	Fleming Island, Fla./The Bolles School	75	Curtis Rainey	OL_
71	Max Magaña	0L	6-7	290	Sr.	Las Vegas, N.V./Las Vegas/Feather River College	1	L.A. Ramsby	RB
72	Sean Gaddy	0L	6-0	270	r-Sr.	Martinez, Ga./Lakeside	87	Colby Ransom	WR
74	Lawrence Edwards	0L	6-6	258	Fr.	Port Orange, Fla./Spruce Creek	55	Darius Roper	DT
75	Curtis Rainey	0L	6-2	297	So.	Jacksonville, Fla./Robert E. Lee	39	Rayquan Sam	СВ
76	Travis Baugus	LS	6-1	225	r-Fr.	Cumming, Ga./West Forsyth	90	Darrius Sapp	DL
77	Tommy Boynton	0L	6-4	300	Jr.	Jacksonville, Fla./Mandarin	44	Isaiah Seise	TE
78	John Freeman	0L	6-4	294	r-Jr.	Snellville, Ga./Shiloh/Mars Hill	88	Nick Sewak	LS
79	Heath Warren	0L	6-3	250	r-Jr.	Forsyth, Ga./Mary Persons	10	Seth Shuman	QB
80	Kevin Ackerman	TE	6-5	247	r-Fr.	Jacksonville, Fla./The Bolles School	67	Alex Smith	OL
81	Darion Anderson	WR	6-0	176	Fr.	Warner Robins, Ga./Houston County	32	Troy Stewart	RB
82	Mike Jackson	WR	5-10	169	Fr.	Lake City, Fla./Columbia	31	Micheal Summers Jr.	WR
83	Keigan Williams	WR	6-1	205	r-Sr.	Metter, Ga./Metter	70	Jeremiah Theus	0L
84	Chris Mills	PK	5-8	180	So.	Milton, Ga./Milton	28	Amari Thompson	DB
85	Tyrell Moorer	WR	5-11	183	r-Fr.	Jacksonville, Fla./The Bolles School	43	Chaz Thornton	RB
86	Raymond Cochran III	WR	5-9	180	r-Fr.	Columbus, Ga./Columbus	97	Shelby Townsend Jr.	DL
87	Colby Ransom	WR	5-11	182	r-Fr.	Stone Mountain, Ga./South Gwinnett	54	Ike Ukwu	LB
88	Nick Sewak	LS	6-2	220	r-Jr.	Marietta, Ga./Lassiter	13	Favian Upshaw	QB
89	Tanner Hall	WR	6-1	185	Fr.	Suwanee, Ga./Lambert	20	Kindle Vildor	DB
		TE					58	Traver Vliem	DE
90	Tristan Mann		6-2	235	r-Fr.	Tyrone, Ga./Sandy Creek	47	Randy Wade	LB
90	Darrius Sapp	DL	6-1	330	Jr.	Valdosta, Ga./Valdosta	59	Alvin Ward Jr.	LB
91	Logan Hunt	DE	6-2	255	So.	Sandersville, Ga./Washington County	79	Heath Warren	OL
93	J.B. Kouassi	DE	6-2	230	r-Fr.	Norcross, Ga./Norcross	69	Chris Washington	DL
94	Tre Griffin	DE	6-1	245	r-Sr.	Powder Springs, Ga./North Cobb	15	Trell Washington	DB
95	lan Bush	DL	6-0	301	r-So.	Port Charlotte, Fla./Charlotte	35	DeAndre Watkins	СВ
96	Ty Phillips	DL	6-3	260	Fr.	Moultrie, Ga./Colquitt County	5	Shai Werts	QB
97	Luis Martinez	PK	5-9	194	Fr.	Moultrie, Ga./Colquitt County	98	Tim Wilkerson II	DE
97	Shelby Townsend Jr.	DL	6-1	270	r-So.	Cartersville, Ga./Woodland/Miles College	68	Christian Williams	0L
98	Tyler Bass	PK	5-10	173	r-Fr.	Irmo, S.C./Dutch Fork	83	Keigan Williams	WR
98	Tim Wilkerson II	DE	6-3	240	r-So.	Katy, Texas/Katy/Eastern Illinois	57	Parker Williams	<u> </u>
99	Jay Ellison	DL	6-1	310	Sr.	Hamilton, Ga./Harris County	61	Drew Wilson	0L

UNIVERSITY/MEDIA

2016 PRESEASON DEPTH CHART

			OFFENSE (SPREAD OPTION)			DEFENSE (4-3)
WR	(X)	12	BJ Johnson III (6-1, 212, r-Sr.)	DE	56	Bernard Dawson (6-2, 248, Sr.)
***	(A)	17	Obe Fortune (6-1, 178, r-Fr.)) b	91	Logan Hunt (6-2, 255, So.)
		17	Obe Fortune (0-1, 176, 1-11.)		51	Jamal Johnson (6-2, 245, r-Sr.)
WR	(H)		Myles Campbell (5-6, 170, r-Jr.)		ונ	Jamai Jamisun (0-2, 243, 1-31.)
WN	(П)	6	· · · · · · · · · · · · · · · · · · ·	NT	00	Inv Ellicon (6.1.210 Cm)
		11	Malik Henry (6-0, 175, So.)	NI	99	Jay Ellison (6-1, 310, Sr.)
		50	Lorent Leading to (C. 4. 202. Cc.)		57	Zack Copeland (6-1, 250, r-So.)
LT		58	Jeremiah Culbreth (6-4, 302, So.)		•	D : 6 (66 220 L)
		65	Tristan Hill (6-4, 275, r-So.)	DT	90	Darrius Sapp (6-1, 330, Jr.)
					55	Darius Roper (6-3, 270, r-Jr.)
LG		75	Curtis Rainey (6-2, 297, So.)			
		78	John Freeman (6-4, 294, r-Jr.)	DE	40	Ryan George (6-1, 244, r-Jr.)
					42	Nardo Govan (6-2, 250, r-Sr.)
C		60	Andy Kwon (6-2, 300, r-Sr.)			
		72	Sean Gaddy (6-0, 270, r-Sr.)	LB	27	Ironhead Gallon (5-10, 210, r-Sr.)
					32	William Bussey (6-0, 215, Sr.)
RG		77	Tommy Boynton (6-4, 300, Jr.)			
	-OR-	62	Ryan Northrup (6-2, 290, r-So.)	LB	7	Ukeme Eligwe (6-2, 239, r-Jr.)
					18	Ken Butler Jr. (5-11, 220, r-Sr.)
RT		71	Max Magaña (6-7, 290, Sr.)		-	, , , , , , ,
		70	Jeremiah Theus (6-4, 285, r-Fr.)	LB	34	Chris DeLaRosa (6-1, 230, Jr.)
		. •	(3 1) 200)		59	Alvin Ward Jr. (6-4, 216, Fr.)
QB		4	Kevin Ellison (6-0, 195, r-Sr.)		3)	11414 311 (0 1/210/111)
	- AND -	13	Favian Upshaw (6-1, 170, r-Sr.)	СВ	5	Darius Jones Jr. (5-10, 180, Sr.)
	AND -	2		(8)	3 13	Christian Matthew (6-3, 175, r-Fr.)
		Z	LaBaron Anthony (6-0, 185, r-So.)		13	Christian Mathiew (0-5, 175, 1-17.)
DD		26	Matt Braida (F. 11, 100, 5-)	cc	24	lay Payday (6.0. 107 r.Fr.)
RB		36	Matt Breida (5-11, 190, Sr.)	SS	26	Jay Bowdry (6-0, 187, r-Fr.)
		21	Wesley Fields (6-0, 195, So.)		10	Vegas Harley (5-11, 185, r-Sr.)
		1	L.A. Ramsby (5-11, 210, r-Jr.)			
		43	Chaz Thornton (5-7, 185, r-Jr.)	FS	22	Joshua Moon (6-0, 187, So.)
					25	Robert Brice II (5-11, 205, r-Jr.)
TE		80	Kevin Ackerman (6-5, 247, r-Fr.)			
		46	Ross Alexander (6-2, 237, Jr.)	СВ	30	Jessie Liptrot (5-11, 175, r-Fr.)
					2	R.J. Murray (6-0, 200, r-So.)
WR	(Z)	9	Montay Crockett (6-0, 180, r-Sr.)			
		83	Keigan Williams (6-1, 205, r-Sr.)			
				SPECIALISTS		
PK		9	Younghoe Koo (5-10, 190, Sr.)	HOLD	55	Matt Flynn (6-0, 200, r-Jr.)
		98	Tyler Bass (5-10, 173, r-Fr.)		12	BJ Johnson III (6-1, 212, r-Sr.)
LS		45	Jake Abraham (5-9, 210, Jr.)	KOR	36	Matt Breida (5-11, 190, Sr.)
	- OR -	88	Nick Sewak (6-2, 220, r-Jr.)	- OR-	12	BJ Johnson III (6-1, 212, r-Sr.)
P		55	Matt Flynn (6-0, 200, r-Jr.)	PR	9	Montay Crockett (6-0, 180, r-Sr.)
		9	Younghoe Koo (5-10, 190, Sr.)	- OR -	11	Malik Henry (6-0, 175, So.)

DADE on or

PERSONNEL BREAKDOWN / PRONUNCIATIONS

EAGLES BY CLASS

REDSHIRT SENIORS (15)

Jake Abraham (LS), Ken Butler Jr. (LB), Montay Crockett (WR), Kevin Ellison (QB), Sean Gaddy (OL), Ironhead Gallon (LB), Nardo Govan (DE), Tre Griffin (DE), Vegas Harley (S), BJ Johnson III (WR), Jamal Johnson (DE), Rayquan Sam (CB), Micheal Summers Jr. (WR), Favian Upshaw (QB), Keigan Williams (WR)

SENIORS (8)

Matt Breida (RB), William Bussey (LB), Bernard Dawson (DE), Jay Ellison (DL), Darius Jones Jr. (CB), Younghoe Koo (PK), Andy Kwon (OL), Max Magaña (OL)

REDSHIRT JUNIORS (14)

Robert Brice III (S), Myles Campbell (WR), Ukeme Eligwe (LB), Matt Flynn (P), John Freeman (OL), Ryan George (DE), Demarcus Godfrey (RB), L.A. Ramsby (RB), Darius Roper (DL), Nick Sewak (LS), Chaz Thornton (RB), Ike Ukwu (LB), Heath Warren (OL), Chris Washington (DL)

JUNIORS (6)

Ross Alexander (TE), Tommy Boynton (OL), Chris DeLaRosa (LB), George Johnson Jr. (WR), Jackson Morris (OL), Darrius Sapp (DL)

REDSHIRT SOPHOMORES (16)

LaBaron Anthony (QB), Jacorey Belvin (LB), Ian Bush (DL), Zack Copeland (DL), Monteo Garrett (QB), Drake Grall (OL), Noah Hickey (RB), Tristan Hill (OL), RJ Murray (CB), Ryan Northrup (OL), Isaiah Seise (TE), Troy Stewart (RB), Shelby Townsend Jr. (DL), DeAndre Watkins (CB), Tim Wilkerson II (DE), Christian Williams (OL)

SOPHOMORES (8)

Jeremiah Culbreth (OL), Wesley Fields (RB), Malik Henry (WR), Brandon Holley (LB), Logan Hunt (DE), Chris Mills (PK), Joshua Moon (S), Curtis Rainey (OL)

REDSHIRT FRESHMEN (20)

Kevin Ackerman (TE), J.L. Banks (TE), Tyler Bass (PK),
Travis Baugus (LS), Jay Bowdry (S), Raymond Cochran III (WR),
Jakob Cooper (OL), Lane Ecton (S), Obe Fortune (WR),
Quan Howard (WR), J.B. Kouassi (DE), Jessie Liptrot (CB),
Tristan Mann (TE), Christian Matthew (CB), Hampton McConnell (QB),
Eric Montgomery (RB), Tyrell Moorer (WR), Colby Ranson (WR),
Jeremiah Theus (OL), Parker Williams (OL)

TRUE FRESHMEN (26)

Darion Anderson (WR), Chris Barrett (TE), Todd Bradley (LB),
Monquavion Brinson (DB), Rashad Byrd (LB), Deshon Cooper (DE),
Tori Delesline (LB), Lawrence Edwards (OL), Tanner Hall (WR),
Jermany Hawkins (RB), Rakeem Hightower (DB), Mike Jackson (WR),
Luis Martinez (PK), R.J. Merriweather (WR), Mark Michaud (TE),
Ty Phillips (DL), Seth Shuman (QB), Alex Smith (OL),
Amari Thompson (DB), Kindle Vildor (DB), Traver Vliem (DE),
Randy Wade (LB), Alvin Ward Jr. (LB), Trell Washington (DB),
Shai Werts (QB), Drew Wilson (OL)

EAGLES BY STATE

GEORGIA (73)

Jake Abraham, Darion Anderson, LaBaron Anthony, J.L. Banks, Travis Baugus, Jacorey Belvin, Jay Bowdry, Todd Bradley, Robert Brice III, Monquavion Brinson, William Bussey, Myles Campbell, Raymond Cochran III, Deshon Cooper, Jakob Cooper, Zack Copeland, Jeremiah Culbreth, Bernard Dawson, Ukeme Eligwe, Jay Ellison, Kevin Ellison, Wesley Fields, Matt Flynn, Obe Fortune, John Freeman, Sean Gaddy, Ryan George, Demarcus Godfrey, Nardo Govan, Drake Grall, Tre Griffin, Tanner Hall, Jermany Hawkins, Malik Henry, Noah Hickey, Rakeem Hightower, Brandon Holley, Logan Hunt, George Johnson Jr., Jamal Johnson, J.B. Kouassi, Andy Kwon, Tristan Mann, Luis Martinez, Christian Matthew, Hampton McConnell, R.J. Merriweather, Chris Mills, Eric Montgomery, Joshua Moon, Jackson Morris, RJ Murray, Ryan Northrup, Ty Phillips, Colby Ransom, Rayquan Sam, Darrius Sapp, Isaiah Seise, Nick Sewak, Seth Shuman, Alex Smith, Troy Stewart, Micheal Summers, Chaz Thornton, Shelby Townsend Jr., Kindle Vildor, Randy Wade, Heath Warren, Chris Washington, Trell Washington, DeAndre Watkins, Keigan Williams, Parker Williams

ALABAMA (2)

Monteo Garrett, Christian Williams

NORTH CAROLINA

Alvin Ward Jr.

FLORIDA (17)

Kevin Ackerman, Chris Barrett, Tommy Boynton, Matt Breida, lan Bush, Chris DeLaRosa, Lawrence Edwards, Ironhead Gallon, Vegas Harley, Quan Howard, Mike Jackson, Jessie Liptrot, Tyrell Moorer, Curtis Rainey, Jeremiah Theus, Amari Thompson, Favian Upshaw

MISSOURI

Ross Alexander

NEVADA

Max Magaña

NEW JERSEY (2)

Younghoe Koo, Darius Roper

NEW YORK

Mark Michaud

OHIO

L.A. Ramsby

OKLAHOMA

Tristan Hill

SOUTH CAROLINA (9)

Tyler Bass, Rashad Byrd, Montay Crockett, Tori Delesline, Lane Ecton, BJ Johnson III, Darius Jones Jr., Shai Werts, Drew Wilson

TENNESSEE

Ike Ukwu

TEXAS (3)

Ken Butler Jr., Traver Vliem, Tim Wilkerson II

HOW TO SAY IT

NAMES	(PLAYERS)
DADION	Andorson

DARION Anderson	DARE-ee-on
Travis BAUGUS	BOW-gus
Tyler BASS	like the fish
Jay BOWDRY	BOW-dree
Matthew BREIDA	BREE-dah
MONQUAVION Brinson	mahn-KWAY-vee-on
DESHON Cooper	
Chris DELAROSA	DAY-lah-ROE-suh
Tori DELESLINE	duh-LESS-line
Lane ECTON	ECK-tawn
UKEME ELIGWE	ew-KIM-ay ee-LEEG-way
OBE Fortune	0-В
MONTEO Garrett	mon-TAY-oh
D'ONDRE Glenn	dee-AHN-dray
Nardo GOVAN	
JERMANY Hawkins	
MALIK Henry	muh-LEEK
YOUNGHOE KOO	Young Way Coo
J.B. KOUASSI	coo-WAH-see
Andy KWON	
Max MAGAÑA	muh-GAN-ya
Mark MICHAUD	MIH-SHAUD
RAYQUAN Sam	RAY-kwahn
Isaiah SEISE	SAY-say
Nick SEWAK	
Jeremiah THEUS	THEE-us
Ike UKWU	EW-kwoo
Kindle VILDOR	VEEL-door
Traver VLIEM	VLEEM
MARTIAL Washington	
SHAI Werts	SHY
KEIGAN Williams	KEE-gan

NAMES (COACHES)

Pat BASTIEN	BASS-chir
Lorenzo COSTANTINI	käh-stan-TEE-nee
Allen MOGRIDGE	MOW-gridge
Jeremy ROWELL	rhymes with towe

HOMETOWNS / AFFILIATIONS Rulloch (1. Johnson's HS)

Dullocii (J. Jolilisoli 3 113)	builicr
Colerain (Ramsby's HS)	CO-ler-AIN
Coweta (Godfrey's HS)	Co-WHEE-tah
Dacula (Ritland's hometown)	Duh-Q-lah
Etowah (Smith's HS)	EH-to-wah
Gwinnett (several HS)	gwih-NETT
Houston County (Anderson's hometown/HS)	HOUSE-tor
La Marque (Butler's hometown/HS)	Lah MARK
Lowndes (Copeland's HS)	Lounds
Martinez (Gaddy's hometown)	Mar-tin-ESS
Moultrie (several hometowns)	MOLE-tree
Suwanee (several hometowns)	soo-WAH-nee
Toccoa (Thornton's hometown)	Tah-CO-ah
Valdosta (several hometowns/HS)	
Wetumpka (C. Williams' hometown/HS)	Wah-TUM-ka

SUN BELT CONFERENCE - TOGETHER WE RISE



The Sun Belt Conference has been part of the collegiate athletics landscape for four decades, and in that time there may not be another conference that can match the Sun Belt's innovation, vision and progressive thinking.

This is, after all, the league that initiated basketball's shot clock . . . the league that was the first to partner with a fledgling ESPN cable television entity that is now the "worldwide leader" . . . the league that went against the status quo and inaugurated football to start the century, the first already-existing Division I conference to ever take that step . . . and the league that is on the forefront of "new media" and internet-based advancement.

The Sun Belt is all about being progressive — change for the better. The league's embracing of innovations and advancements, its constant efforts to adapt in the everchanging world of college athletics, and its continuing process of evolving to better serve its membership has been well documented since the day the conference was founded in 1976.

But one thing hasn't changed: Since that founding, the Sun Belt Conference has always been a league of opportunity. Athletic and academic programs who have shown progressive thinking and the desire to improve have always found a home in the Sun Belt.

More importantly, opportunities exist for student-athletes in the Sun Belt in untold numbers. The league is not a member of the heralded "autonomous five" group of conferences, but it does share the table as part of the NCAA's powerful 24-member Board of Directors. In other words, the conference has a voice in determining the future as college sports continues to change and evolve. It is a decision-maker, along with being a trail-blazer.

And opportunity is not a word that the Sun Belt takes lightly. The conference is uniquely positioned to provide opportunities for its institutions and student-athletes that the "autonomous five" leagues and schools often cannot. Student-athletes that for one reason or another were not given a chance by those at a higher echelon have found a home in the Sun Belt, and many have gone on to find success athletically and academically that might not have been possible at more heralded institutions.

Last December, there were three teams in the Football Bowl Subdivision (FBS) that played their first-ever bowl game. All three were members of the Sun Belt Conference — Appalachian State, Georgia Southern and Georgia State.

For student-athletes, Sun Belt institutions are leaders in providing career services and the tools to assist in the pursuit of personal goals. Sun Belt members all employ full-time academic advisors and have on average more than 20 tutors for academic support. During the 2015-16 academic year, Sun Belt member institutions awarded over \$50 million in scholarships to more than 3,100 student-athletes, while also providing life experiences such as team building, domestic and foreign travel, community service, mentoring, and recognition through honors and awards.

Individual opportunities also extend between the lines. The Sun Belt had 40 players on active NFL rosters during the 2015 season, with representation on 23 of 32 NFL teams. Professional teams in several other sports are dotted with Sun Belt alumni.

The league is an intriguing combination. It is a fixture on the national scene, involved in the conduct and competition of college athletics, but also provides chances for success on many unique and different levels. In athletic parlance, the Sun Belt has "upside," and that makes for even more excitement

as the league begins its fifth decade. Its motto, "Together We Rise," is just as applicable now as it was when the league was founded to give a home to some of the nation's premier midmajor basketball programs.

That very first year, one of those programs (UNC Charlotte) reached the pinnacle of NCAA men's basketball competition with a berth in the Final Four. Since then, the league's 40-year history is strewn with success in many different men's and women's sports, and that success continues to the present day.

But when the desire for a higher national profile and the desire of its membership brought about football sponsorship in 2001, the conference was figuratively reborn. No league in history had ever pulled off what the Sun Belt was attempting — an established league jumping directly into Division I-A (now FBS) competition. Now, the league stands as one of the 10 premier college football leagues in the country.

And with the College Football Playoff now an integral part of the nation's sports fabric, the Sun Belt is guaranteed universal access based strictly on performance. A worthy football team in the Sun Belt can be in the national championship picture, and the league is a permanent part of the "Group of Five" conferences (joining the American Athletic Conference, the Mountain West Conference, the Mid-American Conference and Conference USA) that sends its highest-rated champion to a "New Year's Six" bowl game every season.

The CFP has provided much excitement over the past two years, but bowl games have long been a tradition in college football and the Sun Belt has established its own bowl tradition. The league has secured ties to no fewer than five bowl games, having added three bowl games each of the last three years. In addition to the potential of the College Football Playoff, the league has guaranteed berths in the R+L Carriers New Orleans Bowl — an honor it has held from its very first football season — the GoDaddy Bowl in Mobile, Alabama, the Raycom Media Camellia Bowl in Montgomery, Alabama, the AutoNation Cure Bowl in Orlando, and the NOVA Home Loans Arizona Bowl in Tucson, Arizona. No football conference in NCAA history has developed that quantity of bowl partners in its first 15 years of existence.

In the last four seasons, Sun Belt members have recorded 66 non-conference football wins including a record 21 wins outside the league in 2013, and league teams have won five bowl games in the last three years — two of them winning in their first-ever bowl appearance last year.

The league's success extends past football, though. When Little Rock upset fifth-seeded Purdue in the first round of last March's NCAA Men's Basketball Tournament, the Sun Belt became one of 12 leagues — out of 32 with automatic qualifiers — to have a team win a tournament game in each of the last two seasons (joining the ACC, AAC, A-10, Big 12, Big East, B1G, C-USA, MVC, SEC, WCC). The Sun Belt and the Pac-12 were the only leagues to have members win an NCAA Tournament game and also post wins in two other postseason tournaments in 2015, and added an NCAA win and another postseason win this past season.

One year earlier, Georgia State upset third-seeded Baylor in the NCAA first round, and Little Rock's women's squad defeated sixth-seeded Texas A&M in the NCAA women's tournament. That same year, the Sun Belt became one of seven conferences nationwide to have back-to-back first round selections in the NBA Draft when Georgia State's R.J. Hunter was the No. 28 overall pick by the Boston Celtics. Former UL Lafayette guard Elfrid Payton went No. 10 overall to the Orlando Magic in the 2014 draft and was a participant in the league's All-Star Weekend the past two seasons.

In the spring, baseball and softball continue to put the league in the national spotlight with deep runs into postseason play and high visibility in national polls becoming a tradition. UL Lafayette's baseball team was the nation's No. 1 team for the final third of the 2014 season and reached the NCAA Super Regionals in 2014 and 2015, and conference newcomer Coastal Carolina won the national championship at the College World Series last season. The UL Lafayette softball team has advanced to the Super Regionals five straight seasons, including a trip to the 2014 Women's College World Series.

The Sun Belt's commitment to academic excellence remains a hallmark, with the league and its institutions annually rewriting the Sun Belt record book for grade-point averages and academic honors. This past spring, a record-tying 14 league programs were recognized for outstanding performance in the classroom, with those teams earning NCAA Public Recognition Awards for posting APR scores in the top 10 percent of their sport nationally. It was the second straight year for the Sun Belt to have 14 programs honored, doubling the amount of the previous years.

The strength of any league is in its membership, and the Sun Belt adds to its strength this year with Coastal Carolina accepting an invitation to join effective July 1, 2016. The Chanticleers begin competition in all sports with the exception of football in the 2016-17 season, and the football program begins a transition to the FBS this year with its first year of full FBS status coming in 2018. Coastal Carolina will compete as a Sun Belt football member beginning in 2017 and will have the opportunity to compete for the conference championship, but will not be eligible for postseason play until the following year. In 2018, the league will play its first conference championship game in football, as announced in June.

Coastal Carolina joins Appalachian State, Arkansas State, Georgia Southern, Georgia State, UL Lafayette, UL Monroe, South Alabama, Texas State and Troy to give the league 10 football-playing members in 2018. Little Rock and UT Arlington compete in all sports as non-football members. That group gives the Sun Belt a mix of the "old" and the "new," with many long-time Sun Belt institutions — South Alabama is a charter member dating back to 1976 — continuing to have success and a solid corps of conference newcomers ready to make their marks on league and national levels.

The varied campuses and locations reflect another league strength — its diversity. The mix of regions and regional cultures provide a rare opportunity for league student-athletes and staff members to experience many environments. Those same student-athletes can also experience that diversity without leaving their own campuses.

For every All-Pro linebacker DeMarcus Ware (Troy) and Walter Payton NFL Man of the Year Charles Tillman (UL Lafayette), and for every World Series MVP David Freese (South Alabama) and U.S. Open Champion (Dustin Johnson, Coastal Carolina) coming from Sun Belt campuses, there are also U.S. presidents (Lyndon Johnson, Texas State), business icons (Chickfil-A president Daniel Cathy, Georgia Southern), nationally known entertainers (Tim McGraw, UL Monroe; Ludacris, Georgia State; Luke Bryan and Cole Swindell, Georgia Southern) and royalty (Miss America Debbye Turner, Arkansas State).

These proud alumni, as well as the thousands of studentathletes and staff members at a dozen institutions, are proof that the Sun Belt Conference gains stature with every year and provides the promise of future success with every sunrise. It is a league of opportunity and a league of excitement, and "Together We Rise" has never been more true or more appropriate.





SUMMERS TABBED AS NEW LEADER OF EAGLES

GEORGIA NATIVE BEGINS NEW CHAPTER OF HIS COACHING CAREER

Tyson Summers is in his first season as the head coach of the Georgia Southern Eagles. Summers, who has ties to Statesboro from his time with the Eagles in 2006, has a coaching career that has spanned almost 15 years and seven schools and has been a part of seven bowl teams.

A native of Tifton, Georgia, Summers returns home from Colorado State, where he served as the Rams' defensive coordinator and safeties coach in 2015. Under his tutelage, the Rams defense is ranked 20th in the country in passing defense, giving up just 186.3 yards per game heading into the Arizona Bowl. After dropping two overtime games early in the season, the Rams closed the regular season on a four-game win streak, with three of those victories coming on the road.

Prior to his work at CSU, he spent three seasons at UCF, where he served as defensive coordinator in 2014 for a unit that ranked among the best in the nation.

In his first full season as a defensive coordinator in 2014, Summers, 36, guided the top defense in the American Athletic "What we get in Tyson is someone who knows Georgia, someone who was born and raised in Georgia, someone who has recruited Georgia his entire career, and someone who has been a part of a Group of 5 school that has played on New Year's Day, which is the level we're aspiring to reach."

— Том Kleinlein —

Georgia Southern University Athletics Director Conference, and one that ranked in the top 10 among FBS schools in total defense (5th, 298.5 ypg), rushing defense (6th, 104.3 ypg), scoring defense (9th, 19.2 ppg) and red zone defense (6th, 71.4%). Summers' defense helped UCF to a 9-4 record, a second consecutive American Athletic Conference title and a berth in the Bitcoin St. Petersburg Bowl. The Knights held six opponents under 100 rushing yards and nine under 200 passing yards.

Three of Summers' defensive players earned first-team all-conference honors, while three more garnered second-team honors. That included cornerback Jacoby Glenn, who was The American's Co-Defensive Player of the Year and UCF's first Associated Press All-American (second team) since it joined the FBS level in 1996. Glenn signed as an undrafted free agent with the Chicago Bears in 2015.

Under Summers' leadership, linebacker Terrance Plummer earned back-to-back first-team all-conference honors, who was on the All-American Athletic Conference First Team in 2013

HEAD COACH TYSON SUMMERS

and 2014. He also was a two-time national defensive player of the week his final two years at UCF.

Summers was hired at UCF as a defensive assistant coach in 2012, and earned the title of linebackers coach one month later. For the 2014 Tostitos Fiesta Bowl and that spring season, he was named interim defensive coordinator before being promoted to full-time defensive coordinator in April when spring camp concluded.

Summers helped call the plays in UCF's upset victory over highpowered Baylor in the Tostitos Fiesta Bowl, capping an unforgettable season for the Knights. The win enabled UCF to set a school record with 12 victories overall and achieve a program-high by being ranked No. 10 in the final AP Top 25 Poll. Plummer was named Defensive MVP of the Tostitos Fiesta Bowl, along with his first-team all-conference honors.

Leading the UCF linebackers in 2012, Summers tutored three Knights into consistent starters en route to a Conference USA East Division crown, a Beef `O'Brady's Bowl win and a 10-4 record. Plummer, in his first year as the Knights' middle linebacker, went on to rack up 108 tackles with seven for loss. On the outsides, Ray Shipman broke out in just his second full season as he amassed 91 tackles. Previously a running back, Jonathan Davis was named the team's Most Improved Defensive Player, capping off the year with 99 tackles, including nine for a loss.

Summers' tenure at UCF came after a five-year stint at UAB that begin in December 2006. He served as the Blazers' linebackers coach and added the roles of safeties coach and co-special teams coordinator in the final season of his tenure.

In his first year working with the UAB safeties in 2011, Summers helped mentor Jamie Bender in his senior season as he led the Blazers with 119 tackles. Bender also posted 7.5 tackles for loss, two interceptions, six break-ups and four forced fumbles. He was voted on to the AII-C-USA Second Team for that performance. On special

teams, UAB ranked 17th in the nation by allowing just 4.71 yards per punt return, while freshman kicker Ty Long was named a 2011 Freshman All-American by Phil Steele's College Football Preview.

In Summers' first year at UAB, linebacker Joe Henderson was named to the All-C-USA Second Team. In 2008, Henderson climbed up to the first team thanks to a team-high 87 tackles as well as 12.5 tackles for loss, and went on to play for the BC Lions of the CFL from 2010-11. With a new wave of linebackers under Summers' control in 2010, Marvin Burdette paced the Blazers with 114 tackles en route to All-C-USA Honorable Mention accolades. While Summers was with UAB, kicker Swayze Waters was an All-C-USA First Team pick in 2007 and 2008, and appeared in NFL preseason games highlighted by a stint with the Pittsburgh Steelers in 2011.

Summers coached the safeties at Georgia Southern in 2006, a year after serving as a graduate assistant for Georgia in 2005. That season the Bulldogs won the SEC title and earned a berth in the Sugar Bowl. Summers worked with the secondary and witnessed three UGA defensive backs being selected in the NFL Draft: Tim Jennings (second round, first-team All-SEC), DeMario Minter (fifth round, first-team All-American).

During the 2004 season, Summers was a graduate assistant at Troy, which reached the postseason and the Silicon Valley Classic, and in 2003, he helped guide the defensive backs at Presbyterian College. Summers earned his first coaching position at Tift County (Ga.) High School, where coached the defensive backs in 2002.

A four-year letterwinner at Presbyterian College, Summers earned preseason All-South Atlantic honors as a linebacker in 1999 and was selected as team captain as a senior. He received his bachelor's degree in political science from PC in 2002.

Summers is married to the former Beth King, and the couple has three sons, Jake, Walker and Anderson.



The Summers Family: Head coach Tyson Summers and his wife, Beth, along with (I-r): Anderson, Walker and Jake.



THE SUMMERS FILE

PERSONAL

Hometown: Tifton, Ga.
Born: April 11, 1980 in Tifton, Ga.
Alma Mater: Presbyterian College (2002)
Education: Bachelor's (political science)
Family: wife, Beth; sons, Jake, Walker, Anderson

PLAYING EXPERIENCE

Presbyterian College (1998-01)

COACHING EXPERIENCE

2016- Georgia Southern (head coach)
2015 Colorado State (DC/safeties)
2014 UCF (DC/linebackers)
2012-13 UCF (linebackers)

2011 UAB (safeties/co-special teams coord.)

2007-10 UAB (linebackers)
2006 Georgia Southern (safeties)

2005 Georgia (G.A.)

2004 Troy (G.A.) 2003 Presbyterian


2003 Presbyterian College (defensive backs)2002 Tift County (Ga.) HS (defensive backs)

Postseason Experience

2014 St. Petersburg (UCF vs. NC State)2013 Fiesta (UCF vs. Baylor)

2013 Fiesta (UCF vs. Baylor)
2012 Beef'O' Brady's (UCF vs. Ball State)

2005 Sugar (Georgia vs. West Virginia) 2004 Silicon Valley (Troy vs. Northern Illinois)



LORENZO COSTANTINI

DEFENSIVE COORDINATOR // FIRST SEASON

Lorenzo "Zo" Costantini is in his first year at Georgia Southern and serves as the defensive coordinator for the Eagles. Costantini comes to Statesboro after serving as the defensive line coach for UCF.

In his second stint at UCF, Costantini coached three seasons with the Knights, working as their defensive line coach. Relentless on the recruiting trail, Costantini was responsible at UCF for recruiting the Florida Panhandle (from Escambia County to Franklin and Liberty County), southern Alabama, Houston, Illinois, Indiana, Kentucky, Louisiana, Michigan and Mississippi.

A native of Houston, Texas, Costantini has been a defensive line coach at five schools in his career. He spent 2012 with Southern Miss after serving on the UAB staff from 2007-11.

UCF's sacks total increased from 29 in 2013 to 36 in 2014, in large part to Costantini's quidance up front. Both of those numbers led the American Athletic Conference. The Knights also led the conference those two seasons in tackles for loss. Eight players had multiple sacks, highlighted by Thomas Niles with 7.5 and Jaryl Mamea with 7.0. Both of those Knights went on to be named to the All-American Athletic Conference Second Team.

With the Knights ranking in the top 20 in several defensive categories that year, they produced a 9-4 overall record, received a trip to the Bitcoin St. Petersburg Bowl and won back-to-back league

Costantini was part of the memorable 2013 season in which UCF won a school-record 12 games, the American Athletic Conference title and the Tostitos Fiesta Bowl. The Knights finished ranked No. 10 in the country as they defeated two top-10 teams (No. 6/5 Baylor and No. 8/6 Louisville) along the way.

The UCF defense held 10 of its 13 opponents to under their scoring averages during 2013 even though it used several freshmen throughout the season. And UCF amassed 29 sacks while giving up

At Southern Miss, Costantini helped Jamie Collins earn a spot on the All-C-USA First Team as he led the team with 92 tackles,

20 tackles for loss and 10 sacks. He also forced four fumbles and broke up five passes. Costantini also guided Elliott Henigan to allconference status at UAB following a three-year stint at Tulane.

UCF's defensive lines produced solid seasons under Costantini. The 2002 squad ranked third in the Mid-American Conference with 31 sacks, while both the 2000 and 2001 defenses placed in the top 30 in the country.

In 2002, Costantini played a vital role in coaching Elton Patterson to a spot on the All-MAC First Team. Patterson, who finished his career in the top five in school history in sacks, was a seventh-round draft pick by the Cincinnati Bengals in 2003. Costantini also coached Josh McKibben, who was named the team's defensive MVP and signed with the Baltimore Ravens.

Prior to his first stint at UCF. Costantini was the defensive line coach at UTEP from 1996-00 while serving as the strength and conditioning coach from 1995-00. In the 2000 NFL Draft, WAC Defensive Player of the Year Brian Young (St. Louis Rams) and Leif Larsen (Buffalo Bills) were drafted while Costantini was at UTEP.

Graduating from UTEP with a degree in education in 1990, Costantini was a four-year letterwinner and a member of the 1988 team that won 10 games and made an appearance in the Independence Bowl. He began his playing career for the Miners as an offensive lineman, but moved to defensive end and finally nose guard for his senior season. As a senior, he recorded 33 tackles, two tackles for loss, caused one fumble and recovered a fumble.

He began his collegiate coaching career at UTEP in 1995 as the team's strength & conditioning coach and was promoted to defensive line coach a year later. At UTEP, Costantini coached four players who earned All-Western Athletic Conference honors eight times during their careers. He coached at Jefferson High School in El Paso from 1992-94 where he was the defensive coordinator and strength & conditioning coach.

Born in Rome, Italy, Costantini and his wife Merritt have two children, Rocco and Sofia.





THE COSTANTINI FILE

Hometown: Houston, Texas Born: August 19, 1968 in Rome, Italy Alma Mater: UTEP (1990) Education: Bachelor's (education) Family: wife, Merritt; son, Rocco; daughter, Sofia

PLAYING EXPERIENCE

UTEP (1986-89)

COACHING EXPERIENCE

2016-Georgia Southern (defensive coordinator) 2013-15 UCF (defensive line) Southern Miss (defensive line) 2012 2007-11 UAB (defensive line) Tulane (defensive line) 2004-06 2000-03 UCF (defensive line) 1996-00 UTEP (DL/strength & conditioning) 1995 UTEP (strength & conditioning) 1992-94 Jefferson (Texas) HS (DC/S&C) 1991 UTEP (G.A., defensive line)

BOWL EXPERIENCE

Coach

St. Petersburg (UCF vs. NC State) 2014: 2013: Fiesta (UCF vs. Baylor) Humanitarian (UTEP vs. Boise State) 2000:

Player

1988: Independence (UTEP vs. Southern Miss)

RANCE GILLESPIE

@COACHRGILLESPIE

CO-OFFENSIVE COORDINATOR // QUARTERBACKS // FIRST SEASON // FOURTH OVERALL AT GS

Rance Gillespie is in his first season as the co-offensive coordinator and quarterbacks coach for head coach Tyson Summers at Georgia Southern.

Gillespie, who has previous ties to Georgia Southern Football as the offensive coordinator of the Eagles from 2007-2009, found success at the high school level as well, winning a pair state championships in the state of Georgia.

Gillespie spent the previous six seasons as the head coach of Valdosta (GA) High School, picking up 49 wins at one of the winningest high school programs in American football history. The Wildcats reached the state playoffs in each of Gillespie's seasons, including a guarterfinal berth in 2010.

In his first tenure at GS, the 2008 and 2009 offensive attacks led the Southern Conference in passing offense and also ranked high nationally. The Eagles also stood 20th nationally in scoring offense and 37th in total offense in 2008.

The running backs were one of the youngest position groups on the team, led by three freshmen in 2008. Adam Urbano led all backs scoring seven touchdowns, three coming in overtime periods and two which won the game (at Western Carolina, at The Citadel). He would go on to earn a spot on the SoCon All-Freshman Team. In 2009, receiver Raja Andrews earned second-team all-conference

Gillespie also oversaw the kickoff return and returners. Andrews ranked 12th nationally averaging 14 yards per punt return in 2008. The punt return unit actually tied a program record with two returns for a touchdown.

During the staff's first year in Statesboro the offense put up some of the best numbers in program history. The Eagles' impressive offense, led by Walter Payton Award winner Jayson Foster, ranked first in rushing, eighth in total offense, eighth in scoring offense and 23rd in sacks allowed with Gillespie calling the

Not only did the Eagles score nearly 37 points per game, but when it came to making a play in the clutch they did just that, finishing first nationally in fourth down conversions.

Working a running backs group hit hard all season long by injuries, Gillespie saw freshman Zeke Rozier earn Southern Conference Freshman of the Week honors in just his second collegiate game. Wide receiver-turned-running back Chris Teal earned the same honor in October.

Amid the record-setting season by Foster, Gillespie helped coach Lamar Lewis to a second-team All-SoCon honor. If it wasn't for an injury which required him to miss most of two games, Lewis would have surpassed 1,000 rushing yards (955 on 143 carries).

Prior to his first stint in Statesboro, Gillespie led Peach County (GA) High School to the Class AAA state championship in 2005 and 2006, the first two state titles in school history. He posted a 65-16 record as head coach during his tenure, including an impressive 50-8 mark his last four seasons. From 1995-99, he served as an assistant coach and offensive coordinator.

During his tenure at Peach County, dating back to the 1995 season, Gillespie had every starting quarterback signed to a college scholarship. Following the 2006 state championship season, 10 of his players signed a National Letter of Intent, including four that went to Vanderbilt, Troy, Maryland and UAB.

The Atlanta Journal-Constitution named him Coach of the Year in consecutive years (2005-06). He also received coaching accolades from the Macon Touchdown Club and Atlanta Touchdown Club (Class

Following the first state title, Gillespie was named Region 4AAA Coach of the Year, marking the third straight year he won that award. In 2004 he was not only named Region Coach of the Year, but also Athletics Director of the Year.

Peach County's amazing run began in 2003 when they not only won the Region title but was a state runner-up. Over those four years Gillespie would lead his team to the Region 4AAA title and playoff berth every season. The 2004 team advanced to the quarterfinals, then Peach County won consecutive state titles.

During his days as offensive coordinator, Gillespie and Peach County won three straight Region 4AAA titles and was state runnerup in 1998.

Gillespie also served as head coach at Banks County (GA) High School from 1999-2001. He served as the running backs coach at Coffee (GA) High School from 1994-95, and from 1992-94 was the wide receivers coach at Thomasville (GA) High School.

Gillespie began his collegiate playing career as a walk-on defensive back at the University of Georgia, graduating in 1992 with a degree in history education. He was a four-year member of the program from 1987-90.

Originally from Clayton, Georgia, Gillespie is married to Claudette Giles-Gillespie and they have one daughter, Kennedy.



THE GILLESPIE FILE

PERSONAL

Hometown: Clayton, Ga. Born: May 12, 1969 in Athens, Ga. Alma Mater: Georgia (1992);

Georgia College and State University (2003) Education: Bachelor's (history education);

Master's (educational leadership) Family: wife, Claudette; daughter, Kennedy

PLAYING EXPERIENCE

Georgia (1987-90)

COACHING EXPERIENCE

2016-Georgia Southern (co-offensive coordinator/quarterbacks) 2010-15 Valdosta (Ga.) HS (head coach/athletic director) 2007-09 Georgia Southern

(offensive coordinator) 2002-06 Peach County (Ga.) HS (head coach/athletic director)

1999-01 Banks County (Ga.) HS (head coach) Peach County (Ga.) HS 1995-98

(offensive coordinator/quarterbacks) 1994 Coffee (Ga.) HS (running backs)

1992-93 Thomasville (Ga.) HS (wide receivers)

BOWL EXPERIENCE Player

1989

Peach (Georgia vs. Syracuse) Gator (Georgia vs. Michigan State) 1987 Liberty (Georgia vs. Arkansas)

AWARDS/HONORS/RECOGNITIONS

- Two Georgia Class AAA state titles (2005, 2006) at Peach County HS
- Two-time Atlanta Journal-Constitution Coach of the Year (2005, 2006)



DAVID DEAN

@CoachDeanGS

CO-OFFENSIVE COORDINATOR // WIDE RECEIVERS // FIRST SEASON

Two-time national champion head coach David Dean is in his first season as the co-offensive coordinator and wide receivers coach at Georgia Southern for head coach Tyson Summers. Dean, who had unprecedented success in his nine seasons as the Valdosta State head coach, proved his name belonged among the top in the nation when discussing the best coaches in the NCAA Division II's ranks.

Dean twice led his team to the pinnacle of the NCAA Division II football world as his squad won national championships in both 2007 and 2012. Additionally, he led his squad to four more appearances in the NCAA Playoffs and tallied a career record of 79 wins against just 27 losses, a winning percentage of .745.

Twice Dean was named the American Football Coaches Association Division II Coach of the Year (2007, 2012) and received the organization's Super Region II Coach of the Year honor in 2010. He had a player receive All-America recognition on 27 occasions, including six in his final season, while a Blazer was named All-Gulf South Conference 66 times under his watch. Additionally, 10 Valdosta State Blazers that played for Dean have gone on to the NFL.

Dean accomplished what very few on any level and in any sport have ever done in their first year as a coach, leading his Blazer squad to the 2007 NCAA Division II national championship. Along the way, Dean's Blazers tallied a 13-1 record, including a 7-1 mark in the Gulf South Conference. In directing his team to the national championship, Dean became just the second NCAA Division II coach to win the title in his first year as a head coach, joining North Dakota State's Earle Solomonson as the only coaches to accomplish the feat.

After trips to the playoffs in both 2008 and 2010, Dean once again led his squad to the top of the Division II football world in 2012 as the team capped off a 12-2 season with a 35-7 rout of previously unbeaten Winston-Salem State in the title game. After starting the season at 2-2, Dean's squad reeled off 10 straight victories to end the season and made Dean just the 10th head coach in NCAA Division II history to win multiple championships during their career.

Dean became the eighth man to assume the title of head coach at Valdosta State in the program's history on Jan. 19, 2007. He brought a wealth of knowledge to his new position as he had spent 19 years in the collegiate coaching ranks, including the role of Valdosta State's offensive coordinator from 2000 through 2006.

Dean made an immediate impact on the Blazer football squad during his initial season in Valdosta in 2000 as VSU led the nation in both total offense, at 502.4 yards per game, and in passing offense (377.9) while finishing third in scoring offense, scoring 45.5 points per game. Dusty Bonner was named the Harlon Hill Trophy winner and was one of two VSU offensive players to earn All-America honors. The Blazers capitalized on the offensive success, tallying a 10-2 record while advancing to the second NCAA Regional appearance in school history.

Dean was once again instrumental in the Blazers' success in 2002 as he helped the team reach its first national championship game. With Bonner gone to graduation, Dean groomed Buster Faulkner into an All-Gulf South Conference quarterback while running back Aaron Jenkins earned the school's third straight GSC Offensive Player-of-the-Year honor. Valdosta State was 11th nationally in passing that season, throwing for 277.5 yards a game, and 16th in scoring, at 33.3 points per outing.

In 2004, the Blazers won their first national championship as Dean directed an offense that was 33rd nationally in total offense at 415.8 yards a game. VSU was 38th nationally in rushing offense, 46th in passing and 26th in scoring offense.

Overall, 14 Valdosta State offensive players earned All-America honors during Dean's seven seasons as the Blazers' offensive coordinator while 25 times a VSU offensive player was named to the All-Gulf South Conference team. Additionally, the Blazers set 21 single-season team offensive records during Dean's time as offensive coordinator while the special teams unit established five new school records. The Blazers won four Gulf South Conference championships during his tenure as offensive coordinator, tallied a 56-6 league record and advanced to six NCAA postseasons during that span.

Dean's success at grooming offensive players began prior to his arrival at Valdosta State. Prior to his VSU tenure, Dean also served eight years as an assistant coach at West Georgia, the last two of which was spent as the Wolves' offensive coordinator. He joined West Georgia in 1992 as the squad's running backs coach before adding the title of special team's coordinator in 1993. Prior to the 1998 season, Dean took over the school's offensive coordinator position as well as the quarterback coaching job. Wolves quarterback Jeremy Clements was named the Gulf South Conference Offensive Player-of-the-Year during Dean's initial season as offensive coordinator, giving the coach four honorees in the five-year stretch from 1998-2002.

West Georgia accumulated an 18-5 record during Dean's two seasons as offensive coordinator, including an 8-1 mark and a GSC championship in 1999. Overall, West Georgia compiled a 59-28 record, won two GSC titles and beat Valdosta State seven times.

Dean began his coaching career at Valdosta State in 1988 as he began a four-year stint as wide receivers coach. He also served as wide receivers coach at Avondale High School during the 1987 season and spent the 1986 school year as a graduate assistant coach at Georgia Tech.

Dean walked on to the Georgia Tech squad in 1982 and earned a scholarship the following season as he played wide receiver for the Yellow Jackets through the 1985 school year. He graduated in 1987 from Georgia State University while working as a student assistant coach at Georgia Tech.

He is married to the former Stacie Stott, and the couple has three daughters — Caroline, Allison and Natalie.





THE DEAN FILE

PERSONAL

Hometown: Avondale Estates, Ga. Born: February 3, 1964 in Decatur, Ga. Alma Mater: Georgia State (1987) Education: Bachelor's (business management) Family: wife, Stacie; daughters, Caroline, Allison, Natalie

PLAYING EXPERIENCE

Georgia Tech (1982-85)

COACHING EXPERIENCE

2016-

(co-offensive coordinator/wide receivers) 2007-15 Valdosta State (head coach) 2000-06 Valdosta State (OC/WRs/special teams coordinator) 1998-99 West Georgia (offensive coordinator/RBs) 1993-97 West Georgia (running backs/special teams) 1992 West Georgia (running backs) 1988-91 Valdosta State (wide receivers) 1986-87 Georgia Tech (student assistant)

Georgia Southern

College Bowl/Postseason Experience

Head Coach

2015 NCAA Division II Second Round (VSU)
2014 NCAA Division II Quarterfinals (VSU)
2012 NCAA Division II National Champion (VSU)
2010 NCAA Division II First Round (VSU)
2008 NCAA Division II Second Round (VSU)
2007 NCAA Division II National Champion (VSU)

Assistant Coach

2005 NCAA Division II First Round (VSU)
2004 NCAA Division II National Champion (VSU)
2003 NCAA Division II First Round (VSU)
2002 NCAA Division II Runner-Up (VSU)
2001 NCAA Division II Quarterfinals (VSU)
2000 NCAA Division II First Round (VSU)

Player 1985

Hall Of Fame (Georgia Tech vs. Michigan State)

$\pmb{\mathsf{Awards}} \pmb{\mathsf{Honors}} \pmb{\mathsf{/Recognitions}}$

- Two-time AFCA Division II Coach of the Year ('07, '12)
- Schutt Sports Division II Coach of the Year (2007)
- AFCA Regional Coach of the Year (2010)
- Gulf South Co-Coach of the Year (2010)

PAT BASTIEN

LINEBACKERS // FIRST SEASON

Summers at Georgia Southern.

senior.

Former college standout Pat Bastien is in his first

Bastien comes to Statesboro from UCF, where he was

a defensive graduate assistant the previous two seasons.

Association title with a 7-1 league mark and played NC

A native of Immokalee, Florida, Bastien had a stellar

games, starting his final two years and was captain as a

In 2014, the Knights tied for the American Athletic

career at UAB from 2009-2013. He appeared in 44

State in the Bitcoin St. Petersburg Bowl.

season as the linebackers coach for head coach Tyson

In 2012, Bastien racked up 33 tackles in 10 starts and 12 games overall, highlighted by 6.0 tackles for loss and a pair of sacks.

Prior to that, he had 24 tackles in 2011, redshirted 2010 and played in eight games with two starts as a freshman in 2009.

Bastien graduated from the University of Alabama-Birminghman (UAB) in May 2013 with a degree in sports leadership. He played tight end and defensive end under head coach Israel Gallegos at Immokalee High School and was selected to the Collier County High School All-Star team.



THE BASTIEN FILE

Personal

Hometown: Immokalee, Fla. Born: June 5, 1991 in Naples, Fla. Alma Mater: UAB (2013) Education: Bachelor's (sports leadership)

PLAYING EXPERIENCE

UAB (2009-13)

COACHING EXPERIENCE

2016- Georgia Southern (linebackers)

2014-15 UCF (G.A.)

BOWL EXPERIENCE

St. Petersburg (UCF vs. NC State)



CHRIS FOSTER

RUNNING BACK // FIRST SEASON

@CoachC_Foster

Chris Foster is in his first season as Georgia Southern's running backs coach under head coach Tyson Summers. Foster has plenty of experience coaching the position as he brings 12 years of coaching involvement at three previous stops to Statesboro.

Foster comes to Georgia Southern from Maryville (TN) College, where he spent the 2015 season as a running backs coach. In his lone season there, he coached a rushing attack that averaged 257.4 yards per game and had 29 rushing touchdowns. Deshjion Whitlock averaged 5.9 yards per carry on his 154 attempts, accumulating 906 total rushing yards while scoring 13 touchdowns en route to first-team all-conference honors.

Prior to Maryville, Foster spent three seasons at Appalachian State, coaching a pair of his pupils to two of the best campaigns by running backs in school history. His efforts produced seven all-conference players and a pair of FCS All-Americans.

In 2013, Marcus Cox set App State freshman records with 1,250 rushing yards and 21 total touchdowns, en route to being named the Southern Conference Freshman of the Year, placing second in voting for the Jerry Rice Award (NCAA Division I FCS Freshman of the Year) and being the only FCS representative on 247Sports'True Freshman All-America team. Cox also set a new SoCon record by being named the league's Freshman of the Week six times in just 10 starts.

In Foster's first season with the Mountaineers (2012), Steven Miller rushed for 1,368 yards, good for 16th nationally in NCAA Division I FCS. Miller also caught 34 passes for 377 yards and scored 15 touchdowns (11 rushing, four receiving) in Foster's only season

as his mentor. Miller went on to sign with the NFL's Detroit Lions on their practice squad.

Foster came to Appalachian State from Gardner-Webb, where he served as the Runnin' Bulldogs' running backs coach for eight seasons (2004-11). He coached an All-Big South performer in four of his eight seasons at Gardner-Webb, including each of his final three campaigns in Boiling Springs. In Foster's final season at GWU, running back Kenny Little became the Bulldogs' first 1,000-yard rusher in 11 years.

In his eight seasons at Gardner-Webb, Foster also served as the staff's primary academic advisor and a top recruiter. Additionally, he oversaw the program's strength and conditioning activities on an interim basis in 2006.

Foster began his coaching career immediately upon his graduation from Gardner-Webb, where he was one of the program's all-time best rushers from 2000-03. A two-time all-Big South running back, Foster ranked sixth in GWU history at the time of his graduation (and seventh currently) with 1,883 career rushing yards.

He was also a two-time first-team academic all-district honoree, making him one of only two student-athletes in Gardner-Webb football history to earn the prestigious recognition multiple times.

A Chesnee, South Carolina, native, Foster was a South Carolina Mr. Football award finalist and the Appalachian 2A Conference Player of the Year at Chesnee High in 2000. He graduated from GWU in 2003 with a bachelor's degree in physical education.

Foster has a daughter, Journei.



THE FOSTER FILE

PERSONAL

Hometown: Chesnee, S.C. Born: August 25, 1982 in Spartanburg, S.C. Alma Mater: Gardner-Webb (2003) Education: Bachelor's (physical education) Family: daughter, Journei

PLAYING EXPERIENCE

Gardner-Webb (2000-03)

COACHING EXPERIENCE

2016- Georgia Southern (running backs)
 2015 Maryville (running backs)
 2012-14 Appalachian State (running backs)
 2004-11 Gardner-Webb (running backs)

Postseason Experience

2012 NCAA FCS Second Round (ASU)



JIMMY LINDSEY

DEFENSIVE LINE // FIRST SEASON

@CoachLindsey

Jimmy Lindsey is in his first year at Georgia Southern and serves as an assistant coach on the defensive side of the ball for head coach Tyson Summers. Lindsey comes to Statesboro after serving at Furman the previous four seasons. At Furman, Lindsey spent four seasons as the defensive line coach, adding the title of assistant head coach for the final season.

In his first season with the Paladins in 2012, Lindsey directed an improved defensive front that featured All-SoCon end Josh Lynn and pass rush that netted 25 sacks. In 2013, Lindsey crafted a unit that helped key Furman to a SoCon championship, headlined by consensus All-SoCon end Gary Wilkins. In 2014, Wilkins completed his collegiate career ascent under Lindsey by landing All-America honors en route to signing a free agent contract with the Oakland Raiders. In 2015, freshman defensive lineman Jaylan Reid garnered SoCon All-Freshman Team honors.

Lindsey joined the Paladin program following two seasons as defensive line and special teams coach at Chattanooga, his alma mater. In his short stint at UTC, the second of his coaching career, he helped mold a Mocs' defensive front into one of the best in the SoCon in 2011.

Four of Lindsey's players earned All-SoCon honors in 2011, including Josh Williams, a first-team selection, and three performers - Josh Freeman, Keyon Reed, and Davis Tull - were named to the SoCon All-Freshman Team.

Lindsey served as an assistant coach at Tennessee-Martin in 2009 after working two seasons (2007-08) as defensive

ends coach at Miami (Ohio), where in his first year he helped the Redhawks pace the Mid-America Conference in six statistical categories. He also served as co-special teams coordinator in charge of kickoff and punt return units.

Before Miami, he spent four years at Gardner-Webb (2003-06) coaching the defensive line and linebackers while also serving as recruiting coordinator. Harold Wells, one of Lindsey's products, was named 2004 I-AA (FCS) Football Gazette National Defensive Lineman of the Year, and defensive end Brian Johnston was drafted by the Kansas City Chiefs in 2008.

Lindsey went to Gardner-Webb from Chattanooga, where he coached UTC linebacker Josh Cain to secondteam All-American honors in 2002. He spent the 2000 and 2001 seasons as a restricted earnings coach on the Mocs' staff.

The young coach played linebacker at Chattanooga and served as a team captain in 1999, his senior season. He was a three-time member of the Dean's List and 1999 recipient of UTC's Marco Sheppard Mr. Hustle Award.

Lindsey, who graduated from Chattanooga in 2001 with a degree in sports administration, has served NFL Minority Coaching Internships with the San Diego Chargers (2013), Denver Broncos (2010), Detroit Lions (2008), and Cleveland Browns (2006).

He married Lauren Thomas of Chattanooga in 2015 and has a daughter, Kiara.



ASSISTANT COACHES

PERSONAL

Hometown: Morven, N.C. Born: August 22, 1977 in Cheraw, S.C. Alma Mater: Chattanooga (2001) Education: Bachelor's (sports administration) Family: wife, Lauren; daughter, Kiara

PLAYING EXPERIENCE

Chattanooga (1996-99)

COACHING EXPERIENCE

2016-Georgia Southern (defensive line) 2015 Furman (asst. head coach/DL) 2012-14 Furman (defensive line) 2010-11 Chattanooga (DL/special teams) 2009 Tennessee-Martin (defensive line) 2007-08 Miami, Ohio (defensive ends) 2003-06 Gardner-Webb (DL/LBs/special teams/ recruiting coordinator) 2002 Chattanooga (linebackers)

2000-01 Chattanooga (restricted earnings coach)

OTHER COACHING EXPERIENCE

2013

San Diego Chargers (NFL Minority Coaching Internship) 2010 **Denver Broncos**

(NFL Minority Coaching Internship) 2008 **Detroit Lions**

(NFL Minority Coaching Internship) 2006 Cleveland Browns

(NFL Minority Coaching Internship)

Postseason Experience

NCAA FCS Second Round (Furman)



CHAD LUNSFORD

@CHADLUNSFORD

TIGHT ENDS // SPECIAL TEAMS COORDINATOR // FOURTH SEASON // EIGHTH OVERALL AT GS

The 2016 campaign marks the eighth season overall, and fourth in his current stint at Georgia Southern for Chad Lunsford. After working with the wide receivers in 2013, Lunsford worked two seasons working with the tight ends and serving as recruiting coordinator. He will continue to coach the Eagle tight ends, but will add the role of special teams coordinator to his duties in 2016.

Over the past two seasons, his tight ends contributed to the option ground game which led the FBS in rushing yards per game both of those two seasons and in 2015 led the FBS in rushing touchdowns. The Eagles won the Sun Belt Championship in 2014, posting an 8-0 record and won the GoDaddy Bowl in 2015 with a win over Bowling Green. On the recruiting side, Lunsford helped engineer signing classes which featured 22 players and ranked in the top half of the Sun Belt in 2015, also ranked near the top of the Sun Belt in 2014 and in 2016.

Georgia Southern's wide receivers in 2013 led NCAA Division I with most yards per completion, averaging 19.3 yards per catch. Fourteen catches ranked among Georgia Southern's big plays as the Eagle receiving corps contributed to one of the nation's top offenses.

Lunsford returned to Statesboro as wide receivers coach and recruiting coordinator in June 2013 after four years in an administrative position with the Auburn football program. He served in consecutive roles as the Tigers' Director of Scouting and Director of Player Personnel, assisting with the day-to-day operations of Auburn football, with an emphasis on recruiting, organizing and prospect evaluation.

Credited with making advancements in technology and introducing new concepts to help the Tigers win recruiting wars, Lunsford assisted with and organized numerous other aspects of Auburn's recruiting process. The Tigers boasted three of the nation's top recruiting classes in 2010, 2011 and 2012, and that success translated to the field where Auburn claimed the 2010 BCS national championship, 2010 Southeastern Conference Championship and made appearances in two other bowl games.

Lunsford coached the slotbacks in his previous three seasons (2003-05) on the Georgia Southern staff, including the Eagles' eventual all-time receptions leader Raja Andrews, who finished his career with 127 catches and as the record holder for receiving yards in a single season with 873. Armed with the ability to run and deliver blocks as well as catch passes in the option offense, his slotbacks provided physical and statistical support to three-

straight NCAA Division I rushing titles to go along with a Southern Conference championship in 2004.

After departing Georgia Southern in 2006, Lunsford spent a year at Griffin High School as a special education teacher and served as the outside linebackers coach. The Bears posted an overall record of 11-2 that season for a winning percentage of .917, highest in the program history to that point, and advanced to the second round of the state playoffs.

Two years back at Georgia Military College followed his time at Griffin with Lunsford taking a familiar place as linebackers coach and adding responsibilities as special teams coordinator. The Bulldogs continued their winning ways, posting an 18-4 record over those two seasons, with trips to the Pilgrim's Pride and Mississippi Bowls. A punter and two linebackers earned national accolades with another linebacker, eventual Eagle Calvin West, recognized as an honorable mention for NJCAA All-America honors.

Lunsford played at Elbert County High School for legendary coach T. McFerrin, Lunsford was a two-way starter at linebacker and center for the Blue Devils. During his high school career, Elbert County made four-straight appearances in the state playoffs and posted a 20-3 record in his junior and senior years. He graduated from Georgia College in May 2000 with a B.S. in biology and minor in mathematics and earned a Master's of Sport Science degree from the United States Sports Academy in 2002.

While at Georgia College as an undergrad, he served as a student assistant with Georgia Military College, beginning his career coaching the tight ends. In February 1997, he was hired as the running backs coach and handled several of the program's administrative areas. The Bulldogs would play in three straight Golden Isles bowl games, capture the 1998 National Junior College Athletics Association (NJCAA) rushing title with an average of more than 300 yards per game, and bringing home the 1999 Golden Isles bowl championship.

Lunsford moved to the defensive side of the ball for the 2000 season and his coaching efforts helped GMC rank second nationally in total defense that year. An opportunity to coach on the offense again prompted him to accept an assistant coaching position at Appalachian State where he would coach the tight ends for the 2001 and 2002 seasons.

Married to the former Tiffany "Tippy" Hyde of Macon in 2002, the Lunsfords have three children, Sophie, Rhett and Josie.



THE LUNSFORD FILE

PERSONAL

Hometown: Elberton, Ga.
Birthday: February 24, 1977 in Anderson, S.C.
Alma Mater: Georgia College (2000);
U.S. Sports Academy (2002)
Education: Bachelor's (biology);
Master's (sport science)
Family: wife, Tippy; daughters, Sophie, Josie;
son, Rhett

EXPERIENCE

2016-	Georgia Southern
	(TEs/special teams coordinator)
2014-15	Georgia Southern (TEs/recruiting coord.)
2013	Georgia Southern (wide receivers)
2013	Auburn (director of player personnel)
2009-12	Auburn (director of scouting)
2007-09	Georgia Military (LBs/special teams coord.)
2006-07	Griffin (GA) HS (linebackers)
2003-06	Georgia Southern (slotbacks)
2001-03	Appalachian State (tight ends)
2000	Georgia Military (linebackers)
1997-00	Georgia Military (running backs)
1996	Georgia Military (student assistant)

COLLEGE BOWL/POSTSEASON EXPERIENCE

2013	dobaddy (vs. bowling diccii)
2011	Chick-fil-A (Auburn vs. Virginia)
2010	Fiesta (Auburn vs. Oregon)
	BCS National Champions
2009	Outback (Auburn vs. Northwestern)
2005	NCAA FCS Round of 16 (GS)
2004	NCAA FCS Round of 16 (GS)
2002	NCAA FCS First Round (ASU)
2001	NCAA FCS Quarterfinals (ASU)
1999	Golden Isles (GMC vs. Middle Georgia)
1998	Golden Isles (GMC)
1997	Golden Isles (GMC)

GoDaddy (vs. Bowling Green)



ALLEN MOGRIDGE

OFFENSIVE LINE // FIRST SEASON

offensive line coach in 2015.

A veteran of the college ranks in the coaching profession, Allen Mogridge is in his first season as the offensive line coach for head coach Tyson Summers. Mogridge began his UCF career as its tight ends and special teams coach in 2012 before working with Temple's offensive line in 2013. He came back to the Knights as their tight ends and H-backs coach in 2014, and finished his first year as the

Mogridge helped mentor the Knights to a 9-4 overall record, a spot in the Bitcoin St. Petersburg Bowl and an American Athletic Conference title in 2014. Tight ends Justin Tukes and Kevin Miller along with H-back Joseph Puopolo were key contributors throughout the year, with Tukes closing out his career with 30 receptions overall.

With the Owls, Mogridge's offensive line protected true freshman quarterback P.J. Walker, who broke out with a 60.8 completions percentage and 20 touchdowns compared to eight interceptions. Temple rushed for 17 touchdowns as well.

UCF was dominant on special teams in 2012 as the Knights went 10-4 and won the C-USA East Division title as well as the Beef'0' Brady's Bowl. They ranked 12th in the nation in kickoff returns, led by All-American and C-USA Special Teams Player of the Year Quincy McDuffie, who was first in the country with a 34.24 average. He tied a school record with three returns for touchdowns, highlighted by tving the NCAA mark when he had two kickoff returns for scores at

Meanwhile, J.J. Worton entered UCF's top 10 with 266 punt return yards en route to being named to the All-C-USA First Team. And in his first full season as the Knights placekicker, Shawn Moffitt ranked second on the team with 89 points and went 10-for-14 in field-goal attempts.

Mogridge worked as North Carolina's special teams coach, tight ends coach and recruiting coordinator from 2009-11. He helped guide the Tar Heels to the 2009 Meineke Car Care Bowl, a doubleovertime victory over Tennessee in the 2010 Music City Bowl and a berth in the Independence Bowl in 2011.

A 1999 graduate of North Carolina, Mogridge's 2011 tight ends combined for 33 receptions for 488 yards and two touchdowns. In 2010, they led the ACC with 85 catches, highlighted by Ryan Taylor's 36 and Zack Pianalto's 30. Pianalto holds UNC's career record with 94 catches by a tight end and played in 13 games for the Tampa Bay Buccaneers in 2011, while Taylor was picked in the seventh round of the 2011 NFL Draft by the Green Bay Packers.

On special teams in 2011, North Carolina ranked 11th in the nation by allowing just 4.63 yards per punt return, and 23rd in the FBS by permitting opposing kick returners to average only 19.54 yards per attempt. In Mogridge's first year, the Tar Heels were 19th in the country in punt returns and 18th in punt return defense.

Mogridge was on the coaching staff at the University at Buffalo from 2004-08 where he led the running backs before ending his stint leading the offensive line and serving as the Bulls' recruiting

While in Buffalo, Mogridge coached freshman running back James Starks to the All-MAC Second Team in 2006 - the first time a UB freshman earned all-league honors. Starks went on to become the school's first 1,000-yard rusher (in the FBS era) a year later. During that 2007 season, the offensive line paved the way for a school FBS record 291 points and 258 completions by quarterback Drew Willy. On the O-line was center Jamey Richard, who was an All-MAC honoree and eventually taken in the seventh round of the 2008 NFL Draft by the Indianapolis Colts.

In Mogridge's final season, Buffalo claimed the 2008 MAC title with a victory over heavily-favored Ball State and earned the school's second bowl berth.

Mogridge spent one year as a strength and conditioning coach at UNC while pursuing his master's degree. He also worked in the Carolina Panthers 2000 training camp before playing for one year in the Arena Football League with the Carolina Cobras. He began his coaching career as a graduate assistant on defense at Buffalo from 2001-02, helping the Bulls jump from near the bottom of total defense to 45th in the nation in 2001. He then helped lead Western Carolina as its defensive ends coach and recruiting coordinator in

Mogridge lettered at North Carolina from 1996-99 while playing four different positions - tight end, fullback, offensive tackle and defensive end. He earned the Kenan Award for Leadership as a senior, and went to four bowl games highlighted by the 1996 and 1997 Gator Bowls. UNC was a combined 21-3 over those two seasons and finished No. 4 in the final USA Today Coaches Poll in 1997.

A native of Sevierville, Tennessee, Mogridge earned his bachelor's degree in history in 1999, and married the former Jennifer Carpenter. The couple has three daughters, Livi, Izzy and Lola.



THE MOGRIDGE FILE

PERSONAL

Hometown: Sevierville, Tenn. Birthday: November 9, 1976 in Maryville, Tenn. Alma Mater: North Carolina (1999) Education: Bachelor's (history) Family: wife, Jennifer; daughters, Livi, Izzy, Lola

Georgia Southern (offensive line)

PLAYING EXPERIENCE

North Carolina (1995-99)

COACHING EXPERIENCE

2016-

2015 UCF (offensive line) 2014 UCF (tight ends/H-backs) 2014 UCF (defensive ends, spring 2014) Temple (offensive line) 2013 2012 UCF (tight ends/special teams) 2009-11 North Carolina (tight ends/special teams/recruiting coordinator) 2006-08 Buffalo (offensive line/recruiting coordinator) 2004-05 Buffalo (running backs) Western Carolina (defensive ends/ recruiting coordinator) 2001-02 Buffalo (G.A.)

BOWL/POSTSEASON EXPERIENCE

Coach

2014 St. Petersburg (UCF vs. NC State) 2012 Beef'0' Brady's (UCF vs. Ball State) Independence (UNC vs. Missouri) 2011 2010 Music City (UNC vs. Tennessee) Meineke Car Care (UNC vs. Pittsburgh) 2009 International (Buffalo vs. Connecticut) 2008 Player

1998 Las Vegas (UNC vs. San Diego State) Gator (UNC vs. Virginia Tech) 1997 Gator (UNC vs. West Virginia) 1996 1995 Carquest (UNC vs. Arkansas)



JEREMY ROWELL

DEFENSIVE BACKS // FIRST SEASON

@COACH_ROWELL

Jeremy Rowell is in his first season on the Georgia Southern football staff as the defensive backs coach. The veteran coach brings 15 seasons of college experience to Statesboro, including six as a defensive coordinator.

Rowell spent the previous three seasons coaching at the high school level, helping lead Colquitt County (GA) High to a pair of GHSA Class 1-AAAAAA state championships. In his final season at CCHS, the Packers went 15-0 and finished as national champions by High School Football America and were ranked No. 2 in the country by USA Today.

A native of Crestview, Florida, Rowell spent 15 seasons at Troy University, the final six as the Trojans' defensive coordinator. He was promoted to defensive coordinator in 2005 after six seasons overseeing the defensive backs.

From 2006-2010, the Trojans won the Sun Belt Conference title outright or shared the title each of those five seasons.

In 2011, the Trojans had two players honored for the defensive work by being selected by the coaches and media for the All-Sun Belt Conference team. The 2010 defense was a young squad as they had to replace several starters from a year before who departed for the NFL and CFL; however, the team came together and helped lead the team to the 2010 R+L Carriers New Orleans Bowl. They were able to hold opponents to 14 points or less three different times.

In 2008, Rowell coached Sherrod Martin, a 2009 NFL Draft selection and All-Sun Belt Conference selection Terence Moore along with 2010 Arizona Cardinals draftee Jorrick Calvin. Three seasons ago, Rowell coached the 11th overall pick in the NFL Draft in Leodis McKelvin, along with the nation's leader in interceptions, Elbert Mack, in the defensive backfield.

The defense in 2008 ranked in the top 35 in several categories, including pass defense (23rd), total defense (30th) and scoring defense (31st). They also ranked 17th in the nation in pass efficiency defense (104.03).

Under Rowell, the Trojans flourished in the defensive backfield, becoming one of the mainstays of a stingy Troy defense. In 2004, the Trojans ranked sixth in the country in pass efficiency defense (100.56) and 16th in total defense (311.00 yards). Their 32 turnovers gained were tied for second in the country, while the turnover margin (+0.92) was tied for 10th. In 2003, despite returning just four starters, the defense ranked sixth nationally in turnovers gained (35), 26th in rushing defense (125.5 yards) and 39th in total defense (349.67 yards).

Defensive back Derrick Ansley finished third in the nation in interceptions in 2003, behind Miami (FL) safety Sean Taylor and Nebraska's Josh Bullocks. Ansley tallied nine interceptions, earning College Football News All-Independent honors, as well as an honorable mention selection on the ESPN.com All-Independent team. Rayshun Reed joined Ansley on both All-Independent teams, and earned an invitation to participate in the Blue-Gray All-Star Football Classic on Christmas Day.

The 2002 defense ranked fourth nationally in total defense. The Trojans allowed just 276.83 yards per game to opponents in 12 games, ranking behind only Texas Christian, Kansas State and Alabama. Troy was ranked 11th in pass defense, 13th in rushing defense and 30th in scoring defense.

A solid field general during his playing career, Rowell is considered one of the top quarterbacks in school history. He led Troy to a 19-3 regular season record as a starter in 1994 and 1995. With Rowell under center, the Trojans finished with the only perfect (11-0) regular season record in school history. Rowell accounted for 3,300 passing yards in his career with 22 touchdowns. He also scored 15 rushing touchdowns in a season (1994) and finished with 20 for his career.

A graduate of Troy University, Rowell received his bachelor's degree in mathematics & science in 1997 and his master's degree in foundations of education in 1999. He is married to former Jessica Owens, and the couple has two children, Jacob and Jaxon.





THE ROWELL FILE

PERSONA

Hometown: Crestview, Fla. Birthday: Nov. 21, 1973 in Fort Walton Beach, Fla. Alma Mater: Troy (1997, 1999) Education: Bachelor's (mathematics & science);

Master's (foundations in education)
Family: wife, Jessica; sons, Jacob, Jaxon

PLAYING EXPERIENCE

Troy (1991-95)

COACHING EXPERIENCE

2016- Georgia Southern (defensive backs)
2015 Colquitt County (Ga.) HS (DC/safeties)
2013-14 Colquitt County (Ga.) HS (special teams coordinator/safeties)
2007-12 Troy (defensive coordinator/secondary)
2005-06 Troy (co-defensive coordinator/secondary)
2001-04 Troy (secondary/recruiting coordinator)
1998-00 Troy (G.A.)

BOWL/POSTSEASON EXPERIENCE

Coach

2010 New Orleans (Troy vs. Ohio) GMAC (Troy vs. Central Michigan) 2009 2008 New Orleans (Troy vs. Southern Miss) 2006 New Orleans (Troy vs. Rice) Silicon Valley (Troy vs. Northern Illinois) 2004 Player 1995 NCAA Division I-AA First Round (Troy) 1994 NCAA Division I-AA First Round (Troy) 1993 NCAA Division I-AA Semifinals (Troy)

SUPPORT STAFF DR. TREDELL DORSEY // DIRECTOR OF STRENGTH & CONDITIONING // FIRST SEASON



Dr. Tredell Dorsey has over 15 years of experience in the field and nine years as head strength and conditioning coach with stops at UCF, Georgia Tech, Georgia State, Delaware State University, Alabama State University and Cleveland State University.

Dr. Dorsey is in his first year as director of strength & conditioning at Georgia Southern for the Eagles' football program after spending four years as the assistant director of strength & conditioning at UCF, working directly with football and track & field.

Prior to UCF, Dr. Dorsey spent two years, from 2002-2004 as assistant director of player development at Georgia Tech under the leadership of Ed Ellis. In 2004-2005, he was the Sports Performance Director at Velocity Sports Performance in Cordova, Tennessee, and spent three years (2005–2008) as the head strength coach at Georgia State University, overseeing 17 sports. From 2008-2009, Dorsey worked as the assistant athletic director for strength & conditioning at Delaware State University, while he was the head strength coach for football and 16 other sports for two years from 2008-2009, and the head strength coach the final three years (2010-2013).

Dr. Dorsey began his career as a graduate football/strength & conditioning assistant at Springfield College from 2000-2002. While at UCF, Dr. Dorsey was a part of two indoor/outdoor championship track teams as well as two AAC football conference championships and a BCS Fiesta Bowl win.

He earned his bachelor's degree in physical education and exercise science from the University of Rhode Island in 1998, his masters of education from Springfield College and finished his doctorate in business and organizational leadership from Argosy University in 2013.

Dr. Dorsey currently holds USA-TF (track & field), USAW (weightlifting), C.E.S. (Correctional Exercise Specialist), and MSCC (Master Strength Coach) certification through Collegiate Strength Coach Certification association (CSCCa). He's also certified in leadership development for student-athletes through the NCAA Leadership Institute. He is also CPR/AED certified and was named Master Strength and Conditioning Coach by the Collegiate Strength and Conditioning Coaches Association at the May 2016 convention.

Dr. Dorsey and his wife, Makasha, have two children: Justin and Jaden.



TRAVIS TAYLOR // DIRECTOR OF FOOTBALL OPERATIONS // FIRST SEASON

Travis Taylor is in his first season as the director of football operations under head coach Tyson Summers. Taylor, from Unadilla, Georgia, spent two seasons with Western Kentucky as the assistant director of football operations. In his first season, WKU went 8-4 and won the Popeyes Bahamas Bowl over Central Michigan. The Hilltoppers won 12 games in 2015, highlighted by an undefeated conference record, WKU's first appearance in the top 25, and a Conference-USA championship. The Hilltoppers defeated South Florida in the Miami Beach Bowl 45-35, ending the season with a 12-2 record.

He re-located to Western Kentucky after five seasons at UAB, spending the final two as the director of football operations for the Blazers, where Summers coached from 2007-11.

Taylor earned his bachelor's degree at Valdosta State in 2008 in exercise physiology, and then his master's in 2009 in higher education with an emphasis on educational leadership.

Taylor played at VSU from 2004-2007 and was a three-year starter for the Blazers at wide receiver. He was a part of the 2004 and 2007 Valdosta State teams that captured NCAA Division II national championships.



STEVE DENNIS // DIRECTOR OF FOOTBALL ADMINISTRATION // FIRST SEASON

Former Troy Director of Athletics Steve Dennis is in his first season as the director of football administration at Georgia Southern. Dennis spent seven full years running the Troy athletics department and saw his student-athletes flourish both on the field and in the classroom. The Trojan student-athletes regularly posted grade point averages of 3.0 or better, allowing Troy to enjoy the highest level of success possible under the NCAA's Academic Progress Report for the 2008-09 and the 2009-10 school years as all 16 NCAA sports registered above the mandated 92.5 percent.

Under his tutelage, Troy's baseball program had 17 players drafted or signed to professional contracts while the football program sent 27 players into professional football, including first-round draft picks DeMarcus Ware and Leodis McKelvin. The Troy football program was especially successful under his watchful eye. The Trojans won five consecutive Sun Belt Conference titles and appeared in four bowl games during his tenure as director of athletics and Troy led the Sun Belt Conference in football attendance in five of his final six seasons.

His tenure as athletics director was marked by construction and growth of Troy University's athletics facilities. The soccer and track teams moved into a brand-new facility. Riddle-Pace Field underwent \$5 million in renovations that included the construction of the Lott Baseball Complex. Veterans Memorial Stadium saw the addition of two new luxury boxes and prior to the 2012 season a brand new playing surface. The crowning achievement of the facility improvements under Dennis was the new Trojan Arena that opened for the 2012-13 basketball season.

Externally, Dennis was instrumental in the formation of the Trojan Warriors, the athletic department's booster club, as well as "The Legion," a student support group. Both groups grew to more than 1,000 members in a short time and continued to grow annually. The athletics department also entered into a marketing agreement with IMG College, an agreement that was renewed in 2009.

Dennis went to Troy from Auburn University, where he served in a variety of capacities beginning in 1985. His final assignment was as the Associate Director of Tigers Unlimited, the Athletics Department's Development office. In that position, he was responsible for identifying, cultivating and soliciting support from individuals, private industry and corporations for the Athletics Department.

A native of Macon, Georgia, Dennis graduated from the University of Georgia, cum laude, in 1978. While at Georgia, he was the Bulldogs' defensive captain in 1978 and was an Academic All-Southeastern Conference selection that same season. During his playing career, he played in three bowl games for the Bulldogs.

Dennis started his professional career as a high school teacher, football coach and baseball coach in Windsor, Georgia. He started his collegiate coaching career at the University of Tennessee-Chattanooga in 1981. In four-plus seasons, he coached outside linebackers, the defensive line and special teams for the Moccasins. Dennis went to work as the defensive backs and special teams coach at Auburn in 1985, and he remained on the Tigers' staff for eight seasons. He was named the SEC Working Coach of the Year in 1986 by The Birmingham Touchdown Club. Dennis returned to his alma mater in December of 1993, and worked as the defensive backs and special teams coach for the Bulldogs for two seasons.

From 1997 until 2002, Dennis was out of college athletics. Dennis returned to Auburn to coach tight ends in 2002, before moving to fund-raising within the Auburn Athletics Department in 2003. During his college coaching career, he was part of seven bowl teams and one Division I-AA playoff team.

Dennis and his wife, Lisa, have four children - Chris, Cale, Corey and Allison.

CHRIS BALL // video coordinator // fourth season

Chris Ball, a veteran video coordinator who has served multiple athletics programs, joined the Georgia Southern Football staff in 2013. The native of St. Marys, West Virginia, directs all coaches film from practices and games as well as film exchange with Eagle opponents. He manages and troubleshoots technology for the program utilizing the XOS software system.

With the assistance of a number of students and a graduate assistant, Ball uses up to six cameras at practice and games to provide footage for daily review and highlight videos. He maintains the program's recent film archives and a 50 terabytes of storage to make clips available to the staff on demand.

Ball spent three years at Georgia State, starting as the first football video coordinator for the Panther program. He organized all video efforts for Georgia State in its inaugural competition year and handled equipment purchases and maintenance while hiring and overseeing a student staff of four.

Prior to his time in Atlanta, Ball was the football video coordinator at Yale, Furman and Eastern Michigan. He started his career in video at West Virginia University as a student assistant for two years and was hired as a video assistant for the Mountaineers in 2007.

Ball and his wife, Linnea, reside in Statesboro.



BRANDY CLOUSE // ASSOC. AD FOR SPORTS MEDICINE/S.W.A. // 14TH YEAR

Brandy Clouse organizes and runs the Athletic Sports Medicine department at Georgia Southern since being promoted to the Associate Athletics Director for Sports Medicine in 2014. She added the title of Senior Woman's Administrator for this year. Clouse oversees four full-time assistants and a number of graduate and student assistants, who work with all 17 of the Eagles' Division I sports programs. In her current role, she oversees all sports, all aspects of student-athlete healthcare and supervises 14 athletic trainers. She primarily works with the football team and assists with ADD/ADHD testing and drug testing.

Prior to her appointment at Georgia Southern, Clouse served as a graduate assistant at Marshall University, where she worked primarily with women's soccer, women's swimming, women's golf, baseball and football. During her time with the Herd, she obtained her Master's of Science degree in cardiac rehabilitation/exercise physiology.

Clouse earned her bachelor of science degree in kinesiology/athletic training from Georgia Southern in December 2000. As a student trainer, Clouse assisted with the Eagle women's soccer, women's basketball and football programs, as well as the GS football camp.

A native of Conyers, Georgia, Clouse graduated from Heritage High School in 1995. She and Rob Clouse were married in May 2009 and are the parents of two sons, Brayden and Landon, and a daughter, Addison Elise, who was born in June.



ADAM BROOKS // EQUIPMENT MANAGER // SECOND SEASON

Adam Brooks joined the staff at Georgia Southern in 2015 following five seasons at Army. At Georgia Southern, Brooks runs the equipment room at the Ted Smith Family Football Center and is the direct supervisor for the team's staff of student managers. He came to Statesboro after five seasons at Army, where handled the day-to-day equipment needs for Army's football team.

Brooks attended Marshall University, where he graduated with a bachelor's in business management and began his graduate studies in sports administration. While attending Marshall, Brooks was promoted from a student manager for Marshall's football program to a graduate assistant during his senior year and went on to hold that position for two years.

Brooks also served as a volunteer equipment manager for the 2011, 2012 and 2013 East-West Shrine Games. He is a certified member of the Athletic Equipment Manager's Association (AEMA).

Brooks is a native of Parkersburg, West Virginia. He now resides in Statesboro with his wife, Jade, and son, Hudson.



RICO ZACKERY

DIRECTOR OF RECRUITING OPERATIONS // FIRST SEASON

Former Georgia Southern defensive back Rico Zackery is in his first season as the director of recruiting operations for head coach Tyson Summers. Zackery, who was the head football coach at Central Carroll High School from 2013-2015 will head up the recruiting efforts of the Eagles.

A native of Newnan, Georgia, Zackery has served as the head football coach and co-athletic director at Central Carroll High School in Carrollton, Georgia, the previous three years prior to coming back to GS and led CCHS to a 30-6 record in that span, including a 5-AAA Region Title in 2014. He served as the defensive coordinator for the team from 2011-2013 and was also an assistant at Colquitt County High School from 2010 to 2011.

As a defensive back for the Eagles, Zackery lettered four times from 2003-2006 and registered 42 tackles as a senior.

Zackery graduated in 2007 from Georgia Southern.



JOHN DOUGLAS

DIRECTOR OF PLAYER PERSONNEL // FIRST SEASON

Former Georgia Southern football player John Douglas is in his first season as the director of player personnel for head coach Tyson Summers.

Douglas, who spent the 2015 season as a graduate assistant on the defensive side of the ball at GS, lettered twice for the Eagles in 2010 and 2011 after transfering in from Auburn University. The Augusta, Georgia, native played two seasons in Statesboro. He scooped up a Wofford fumble and returned it for a touchdown in the 2010 FCS playoffs to give Eagles a 14-0 lead en route to a 23-20 win.

He started his career at Auburn as a fullback, redshirting in 2007. He sustained an injury in the 2008 season opener and missed all but two games the remainder of the season.

A graduate of Georgia Southern, Douglas earned a degree in general studies in 2011.

ADDITIONAL SUPPORT STAFF



MUNDAY TATUM
SR. ADMINISTRATIVE ASSISTANT
GEORGIA COLLEGE, 2015



SUMNER ELLIS DEFENSIVE G.A. LOUISIANA TECH, 2011



SEAN FITZGERALD OFFENSIVE G.A. UCF. 2012



R.J. CANTY OFFENSIVE G.A. North Carolina A&T. 2014



DARIUS SAFFORD
DEFENSIVE G.A.
GEORGIA SQUITHERN, 2014





2015-16: Saw action in a pair of games, at Troy and at home against South Alabama . . . Was in for two special teams plays in both of those contests . . . Made the school's honor roll for his academic work in the fall and made the Dean's List in the spring.

2014-15: Played two games (Savannah State and Troy) . . . Recorded a tackle assist against Troy . . . Member of the school's honor roll and the Sun Belt Conference Academic Honor Roll for 2014-15 . . . Member of the Eagle Honor Roll for fall 2014.

2013-14: Saw action in season opener vs. Savannah State . . . Member of the Eagle Honor Roll for 2013-14 . . . Member of the Sun Belt Conference Academic Honor Roll for 2013-14.

2012-13: Redshirted ... Made the school's honor roll for his academic work in the fall and spring ... One of 33 members of the Eagle Football team with a GPA of 3.0 or above.

HIGH SCHOOL: Placed fourth in the voting for Chris Rubio Award honoring the top long snapper in the nation and earned a 4.5 star rating from Chris Rubio Long Snapping . . . A two-sport athlete who won four letters each in football and lacrosse . . . A two-time All-Forsyth County selection in lacrosse and all-county pick in football as a junior and senior . . . Started all 11 games at long snapper as a junior and had 10 starts as a long snapper, center and defensive end as a senior . . . Selected as Academic MVP for South Forsyth lacrosse as a senior .

PERSONAL: Born Jake A. Abraham on March 18, 1994 in Los Angeles, CA . . . Son of Jeffrey and Laura Abraham.

MAJOR: Finance (graduated)



2015-16: Redshirted.

HIGH SCHOOL: Named Second-Team All-Jacksonville at tight end while playing at The Bolles School . . . Had 11 catches for 152 yards and three touchdowns . . . Also lettered in track and weightlifting.

PERSONAL: Born Kevin Michael Ackerman on October 11, 1996 in Columbia, MD . . . Son of Dave and Lisa Ackerman . . . Has two older siblings, Kelly and Justin . . . Brother, Justin, played one season of football at Texas State.

MAJOR: Accounting



2015-16: Played in all 13 games, starting one at defensive end ... Had 10 tackles and an interception on the season ... Played 207 snaps on defense for the season ... Recorded one assisted tackle against both The Citadel, Idaho, Texas State, and Georgia State ... Got the start against The Citadel and recorded an interception for 11 yards ... Had two tackles against UL Monroe ... Recorded one solo tackle against New Mexico State ... Played against rival Appalachian State and had two tackle assists ... Recorded a solo tackle in the win over South Alabama ... Had a stop against Georgia State ... Moved to linebacker in the spring and was then moved to tight end late in the session ... Made the Dean's List in the spring.

2014-15: Played in six games . . . Recorded three tackles on the season, including two against Savannah State and one against Idaho.

HIGH SCHOOL: An all-state first-team choice by the Associated Press with second-team honors from the Missouri Football Coaches Association . . . Suited up at linebacker and fullback to help lead Rock Bridge to its first Class 6 District 3 title since 2005 and first semifinal playoff game since 2002, eventually playing for the 2013 state title . . . The top tackler for the Bruins with a single-season record 157 total, breaking his brother Van's record set in 2002 . . . Also recorded a team-best 7.5 sacks, as well . . . Named to the Missouri Class 6 all-state first-team defense by members of the media . . . Selected to the Central All-District team by area sportswriters and all-state second team by Missouri Football Coaches Association (MFCA) . . . Compiled second-highest tackles total as a junior with 84, including eight tackles for loss . . . Season statistics for 2012 included two interceptions and two pass breakups with a forced and recovered fumble . . . A four-year letterwinner for the Bruins was elected team captain.

PERSONAL: Born Ross D. Alexander on July 7, 1995 ... Son of Rick and Dana Alexander ... Has two brothers, Van and Blake ... Brother, Van, played linebacker at Missouri from 2005-08.

MAJOR: International Studies

ROSS ALEXANDER'S CAREER DEFENSIVE STATS

YEAR	G-S	U	Α	TT	TFL	SKS	INT	PBU	QH	FR-FF
2014	6-0	0	3	3	0.0-0	0.0-0	0	1	0	0-0
2015	13-1	3	7	10	0.0-0	0.0-0	1	0	1	0-0
	19-1	3	10	13	0.0-0	0.0-0	1	1	1	0-0





2015-16: Redshirted after transferring.

2014-15: Attended West Alabama ... Played in three games for the Tigers ... Ran for 92 yards and a touchdown against Concordia.

HIGH SCHOOL: Played for Coaches Jim Walsh and Adam Carter at Bradwell Institute in Hinesville, GA . . . Was named the *Coastal Courier* Player of the Year . . . An all-region selection . . . A four-year letter winner . . . Passed for 682 yards as a senior . . . Rushed for 619 yards and seven touchdowns . . . An All-Region 3AAAAA selection in 2013 . . . Also ran track . . . Was an AP honor student.

PERSONAL: Born LaBaron Tyshawn Christopher Anthony on August 3, 1996 in Bartow, FL . . . Son of LaQuinda and Johnnie Davis . . . Oldest of four siblings: Malcolm, Dre and Monifah . . . Cousin, Brynden Trawick, plays in the NFL for the Oakland Raiders.

MAJOR: Sport Management



2015-16: Redshirted.

HIGH SCHOOL: Played both ways at North Oconee High School, earning All-Region 8-4A honors at defensive end as a sophomore and junior and at tight end as a senior . . . Named First-Team All-Northeast Georgia as a junior and a senior . . . Also played baseball, earning two silver slugger awards.

PERSONAL: Born Jefferson Lamar Banks IV on November 14, 1996 ... Son of Jeff and Michell Banks ... Has an older sister, Kimberly ... Both parents attended Georgia Southern with father Jeff playing on the 1986 National Championship Team.

MAJOR: Management



2015-16: Redshirted ... Dressed for every home game, but did not play ... Made the Dean's List in the fall ... Connected on a 41-yard field goal in the Spring Game ... Made the school's honor roll in the spring.

HIGH SCHOOL: Named all-state and All-Region 4-4A at kicker for Dutch Fork High School ... Earned Chris Sailer Award for High School Kicker of the Year ... Converted 239 of 249 (.959) career extra points with a 28-of-33 mark in field goal attempts ... Made 74 extra points as a junior and 84 as a senior ... Also lettered in soccer.

PERSONAL: Born Tyler Royce Bass on February 14, 1997 in Columbia, SC . . . Son of Rob and Kathy Bass . . . Has a younger sister, Abby.

MAJOR: Management



2015-16: Redshirted.

HIGH SCHOOL: Named First-Team All-Region 6-6A ... Named Rubio Long Snapping Top 12'er as a junior.

PERSONAL: Born Travis John Baugus on November 9, 1996 in Atlanta . . . Son of Jill and John Baugus . . . Has a sister, Brittany . . . Father played football at Vanderbilt.

MAJOR: Management




2015-16: Did not see any game action ... Moved to linebacker for spring practice.

2014-15: Redshirted.

HIGH SCHOOL: A two-way player at Mitchell County High School, running for five touchdowns and recording 49 total tackles as a senior . . . Also earned letters in track and tennis, placing second in the 4x400m relay in 2010.

PERSONAL: Born Jacorey K. Belvin on February 8, 1995 in Ft. Lauderdale, FL ... Son of Delceina Layne and Willie Belvin Jr. . . . Has three older siblings: Shaniqua, Bianca and Kendrick Lyne . . . Related to Detroit Lions linebacker Joshua Bynes.

MAJOR: Exercise Science



2015-16: Redshirted . . . Had a big spring session to shoot up the depth chart.

HIGH SCHOOL: Ranked as a three-star recruit by ESPN.com and 24/7 Sports out of Thomasville High School ... Named first-team all-state as a senior ... Twice named defensive player of the year ... Earned all-region honors as a junior ... Tallied 314 career tackles, eight interceptions, seven total touchdowns (kickoff return, receiving, interception return, punt return) and 11 forced fumbles ... Also played basketball ... Member of Beta Club.

PERSONAL: Born Ja'Quise De'James Bowdry ... Son of April Samuel (mother), Monkeith Samuel (step-father) and Jimmy Bowdry (father) . . . Has two younger siblings, Oscyon Knolton and Jimmy Bowdry . . . His uncle, Guy McIntyre, played offensive line for 12 seasons in the NFL, with three Super Bowl and five Pro Bowl appearances for San Francisco.

MAJOR: Management



2015-16: Started all 13 games for the Eagles at right tackle ... Played 69 snaps in his first start at West Virginia . . . Played a season-high 86 snaps in the win at UL Monroe . . . Played 73 snaps against Texas State and 78 against Troy in back-to-back weeks . . . Played all 76 snaps in the GoDaddy Bowl win ... Played 773 snaps on offense and eight on special teams for a total of 781 snaps on the season ... Helped pave the way for the nation's No. 1 rushing offense ... Made the school's honor roll in the spring.

2014-15: Played seven games . . . Helped create holes for the Eagle running game that ran for 564 yards against Savannah State and 613 yards against Georgia State . . . Member of the Eagle Honor Roll and the Sun Belt Conference Academic Honor Roll for 2014-15.

HIGH SCHOOL: A first-team all-state offensive lineman who was an anchor for the Mustangs in 2013 ... League coaches tabbed him for First-Team All-Gateway Conference accolades as both a junior and senior . . . Recognized by the Florida Times-Union on its All-First Coast First-Team offense two consecutive years ... Voted Offensive MVP by Mustang coaches ... Played all three positions on the line ... Recorded 34 pancake blocks, allowing only one sack on the season ... Selected to the Florida Athletic Coaches Association District 5 First Team . . . Earned Class 8A Elite Team Honorable Mention honors as a junior . . . A three-year letterwinner and starter who was voted most improved after his sophomore season ... Selected all-state honorable mention as a junior . . . Named team captain as a junior.

PERSONAL: Born Thomas W. Boynton on September 13, 1995 in Jacksonville, FL . . . Son of Tom Boynton and Carla Collins-Torres . . . Youngest of three with two older sisters, Amy and Carrie.

MAJOR: Management



2015 - All-Sun Belt First Team (Sun Belt)

2015 - All-Sun Belt First Team (Phil Steele)

2014 - All-Sun Belt First Team (Sun Belt)

2014 - Doak Walker Award Semifinalist

2014 - Sun Belt Offensive Player of the Year (CollegeSportsMadness.com)

2014 - All-Sun Belt First Team (Phil Steele) (CollegeSportsMadness.com)

2015-16: A First-Team All-Sun Belt Conference selection for the second year in a row ... Led the Eagles with 1,608 rushing yards and 17 touchdowns . . . Averaged a nation-leading 7.9 yards per carry ... Started all 13 games on the season ... Was on the field for 390 offensive snaps and 42 on special teams for 432 total plays ... Had seven 100-yard rushing games

... Rushed 17 times for 70 yards against West Virginia ... Rushed for four touchdowns on 11 carries for 176 yards against Western Michigan ... Earned Sun Belt Conference Offensive Student-Athlete of the Week honors for the performance ... Rushed for two touchdowns on 14 carries for 164 yards against The Citadel ... Ran for two touchdowns on 12 carries for 179 yards against Idaho ... Had two touchdowns on 19 carries for 149 yards against UL Monroe ... Rushed for a touchdown on 13 carries for 137 yards against New Mexico State ... Rushed for 78 yards on 14 carries against Appalachian State ... Rushed for two touchdowns on 23 carries for 205 yards in the Texas State win ... Ran for one touchdown on 17 carries for 84 yards against Troy... Rushed for 66 yards on 20 carries in the overtime loss at Georgia... Had two touchdowns on 21 carries for 187 yards against South Alabama... Ran for 45 yards on 8 carries before getting injured in the first half of the loss to Georgia State ... Was limited in the GoDaddy Bowl (lower leg), but still ran for 68 yards and a touchdown in the Eagles' win ... A big part of the nation's leading rushing attack ... Missed spring practice after having off-season surgery.

2014-15: Named First-Team All-Sun Belt Conference . . . Ranked 22nd nationally, and led the Sun Belt with 1,485 rushing yards (the second-highest total for a sophomore in school history) . . . Also ranked 16th nationally with 123.8 yards per game . . . Led the nation with 8.68 yards per carry . . . Had two 200+ yard rushing games with 210 yards at Navy and 201 yards at Georgia State . . . Ran for 17 rushing touchdowns on the season and caught one against Idaho . . . Started all 12 games . . . Member of the Eagle Honor Roll for spring 2015.

2013-14: Had four solo tackles and totaled five on the season as a member of special teams ... Took over kickoff return duties against Chattanooga ... Made the school's honor roll for his academic work in the spring.

HIGH SCHOOL: The district player of the year and All-Hernando County Offensive Player of the Year for 2012 ... A two-time, first-team all-district, first-team all-county and First-Team All-North Sun Coast at running back ... Listed as one of the Tampa Bay area's top-100 football players ... Finished his senior year with nearly 1,400 rushing yards and 17 TDs and team MVP accolades ... Listed as a breakout player by the *Tampa Bay Times* in 2011 at running back after his 355-yard performance against Central ... Competed with the Sharks' track & field team all four years ... Member of the Honor Roll ... Graduated with honors.

PERSONAL: Born February 28, 1995 in Brandon, FL . . . Son of Mike and Terri Breida . . . Full name is Matthew John Breida . . . Has a younger brother, Josh.

MAJOR: Accounting

MATT BREIDA'S CAREER RUSHING STATS

Year	G-S	ATT.	NET	APR	TD	APG	LONG
2013	11-0	1	15	15.0	0	1.4	15 (Elon)
2014	12-12	171	1485	8.7	17	123.8	88(Navy)
2015	13-13	203	1608	7.9	17	123.7	87 (Citadel)
	36-25	374	3108	8.3	34	86.3	88 (Navy- '14)





2015-16: Played in three games . . . Was on the field for 67 defensive snaps and 10 special teams plays on the season . . . Recorded five total tackles on the season before sustaining a season-ending injury . . . Applied for a medical hardship waiver . . . Had three tackles against West Virginia . . . Had one tackle against Western Michigan . . . Recorded one tackle against The Citadel, but suffered a knee and ankle injury in the game . . . Had surgery on the ankle on October . . . Made the school's honor roll in the spring.

2014-15: Played all 12 games off the bench in the secondary ... Picked off his first career pass at South Alabama with a 12-yard return ... Recorded 18 total tackles on the season (11u, 7a) including a season-high four at New Mexico State ... Also forced a fumble against the Aggies ... Had a pair of three-tackle games against Savannah State and Georgia State.

2013-14: Saw action in seven games in the secondary and on special teams as a true freshman ... Missed the final four games with injury ... Had five tackles in each half against Appalachian State for a career-best 10 ... Tackled the Mountaineer quarterback for a 6-yard loss at the Georgia Southern 3-yard line ... Posted six tackles vs. Saint Francis ... Finished the season with 21 total tackles, including nine solo.

HIGH SCHOOL: An all-region and all-county first-team choice as a senior ... An all-purpose player who saw action at four different positions: defensive back, wide receiver, running back and quarterback ... Ranked in the top three in the interceptions as a junior and senior with six each year ... DeKalb County Offensive Player of the Week with two TDs, including one on a 24-yard fumble return ... Scored nine TDs as a senior and was selected team MVP ... Registered four tackles, one PBU and a blocked extra point with 25 yards of offense vs. Stephenson ... Gained 165 yards on 12 rushes with two TDs vs. Lakeside-DeKalb ... Selected a co-captain as a senior ... Played in the Georgia North/South All-Star game ... Also a member of the Panther track & field team, competing on the 4X100m relay and sprint medley relay teams as well as the 100m and 200m races ... Member of the A/B Honor Roll.

PERSONAL: Born Robert Darren Brice II on April 13, 1995 in Charlotte, NC . . . Son of Robert and Kimberly Brice . . . Has two older siblings, Toreon Adams and Tavin Brice.

MAJOR: Management/Entrepreneurship and Small Business

ROBERT BRICE II'S CAREER DEFENSIVE STATS

YEAR	G-S	U	Α	TT	TFL	SKS	INT	PBU	QH	BLK	FR-FF
2013	7-0	9	12	21	1.5-6	0.0-0	0	0	0	0	0-0
2014	12-0	11	7	18	0.0-0	0.0-0	1	1	0	0	1-0
2015	3-0	5	0	5	0.0-0	0.0-0	0	0	0	0	0-0
	22-0	25	19	44	1.5-6	0.0-0	1	1	0	0	1-0



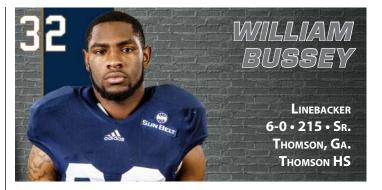
2015-16: Played in four games, seeing action on 52 defensive snaps . . . Tallied three tackles on the season, including half a sack . . . Recorded three tackles against The Citadel . . . Also recorded half a sack for a loss of 4 yards . . . Missed a good portion of the back half of the season with a hand injury . . . Returned to see limited action against Georgia State.

2014-15: Redshirted.

HIGH SCHOOL: Honored as a Class 7A Florida first-team all-state selection by newspaper editors and reporters . . . Named Defensive MVP of the *Charlotte Sun's* All-Area team for second-straight year in 2013 . . . FloridaHSFootball.com staff tabbed him for the All-Southwest Florida regional elite second team . . . Helped Pirates to 7A-3 regional finals and first district championship with a 11-2 overall record . . . Totaled 74 tackles and registered 7.5 sacks as a senior . . . Started for South team in North-South All-Star game . . . Named to South team in South-Central All-Star game . . . Led Port Charlotte in tackles as a junior with 70 and added five sacks to his totals.

PERSONAL: Born Ian J. Bush on October 17, 1995 in Nocatee, FL ... Son of Ian Bush Sr. and Nika Bush ... One of seven children.

MAJOR: Pre-Business



2015-16: Played in all 13 games on the season ... Was on the field for 56 defensive snaps and 141 special teams plays for a total of 197 plays ... Had 11 tackles on the season, including 2.0 for loss ... Recorded a solo tackle against both West Virginia, New Mexico State, South Alabama and Georgia State ... Had one assisted tackle against Western Michigan, The Citadel and UL Monroe ... Had to sit out the first half of the Appalachian State game after being disqualified in the New Mexico State game for targeting ... Recorded two solo tackles in the win over Troy and the loss at Georgia ... Assisted on a tackle against Georgia State.

2014-15: Played in 11 games on special teams.

2013-14: Played in all 11 games in 2013 . . . Saw action on three of the four special teams units . . . Totaled eight tackles on the year with two solo stops against Western Carolina and the top total of three vs. Saint Francis . . . Recorded seven tackles in Blue-White scrimmage (5u, 2a).

HIGH SCHOOL: A first-team all-state pick by the Atlanta Journal-Constitution on defense ... A second-team all-state Associated Press selection ... A valuable two-way player who rushed for 563 yards and seven TDs as a senior while grabbing four interceptions, returning one for 94 yards and a touchdown ... Racked up 88 tackles with six TFL and four forced fumbles ... Rushed for a 95-yard fourth-quarter touchdown in a close win over Dodge County ... Played in the Georgia North/South All-Star game ... Played for Georgia Southern alum, head coach Milan Turner ... Also lettered in basketball and track ... Member of the A Honor Roll.



PERSONAL: Born William Marvin Bussey Jr. on December 14, 1994 in Augusta, GA ... Son of Belinda and William Bussey ... Cousin of former Georgia Southern Eagle and NFL linebacker Darius Eubanks, who is also from Thomson, GA.

MAJOR: Psychology

WILLIAM BUSSEY'S CAREER DEFENSIVE STATS

YEAR	G-S	U	Α	TT	TFL	SKS	INT	PBU	QH	BLK	FR-FF
2013	11-0	3	5	8	0.0-0	0.0-0	0	0	0	0	0-0
2014	11-0	0	0	0	0.0-0	0.0-0	0	0	0	0	0-0
2015	13-0	8	3	11	2.0-5	0.0-0	0	0	0	0	0-0
	35-0	11	8	19	2.0-5	0.0-0	0	0	0	0	0-0



2015-16: Played in 11 games on the season ... Was on the field for 66 defensive plays and 123 special teams plays for a total of 189 total plays . . . Had 10 tackles (6u, 4a) on the season ... Had three total tackles and half a sack for a 3-yard loss against The Citadel ... Returned a blocked punt 26 yards for a touchdown to open the scoring at Idaho . . . Recorded one solo tackle against New Mexico State, Troy and South Alabama . . . Recorded two tackles against Appalachian State . . . Had a tackle in the Eagles' win over Bowling Green in the GoDaddy Bowl.

2014-15: Played in 11 games ... Tallied seven total tackles (4u, 3a) ... Had a season-high three tackles against Troy ... Also had two against UL Monroe and Savannah State ... Tallied one pass breakup against Savannah State ... Member of the Eagle Honor Roll for spring 2015.

2013-14: Named first-team NJCAA All-American on defense at Blinn College ... Also earned First-Team All-Conference SWJCFC at defensive back ... Forced seven fumbles in 2013 and ranked at the top of the NJCAA in that category ... Racked up 73 tackles as the Buccaneers' leading tackler with a team-best 13.5 tackles for loss . . . Registered double-digit tackles with 10 against Tyler and Kilgore ... Posted a career-high 14 vs. Trinity Valley CC ... Forced fumbles in each of the first two games.

2012-13: Redshirted at Blinn College.

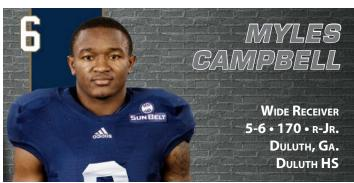
HIGH SCHOOL: A two-time first-team all-state selection . . . Named Defensive Player of the Year and Defensive MVP as a senior ... Cougars finished as Class 4A Region III champions in 2011 with an 11-2 record ... La Marque advanced to the state finals, going 11-2 in 2010 ... Top tackler for La Marque as a sophomore, junior and senior ... Earned all-district and all-county honors as a sophomore, junior and a senior . . . Selected to the Houston Chronicle's All-Greater Houston team in 2010 after earning second-team honors in 2010 ... A three-sport athlete for Cougars who was also a member of the baseball and basketball teams.

PERSONAL: Born Ken E. Butler Jr. . . . Son of Ken Butler Sr. as well as Kimberly and Keith Williams ... Has three sisters and a brother ... Cousin Truman "T.J." Scranton Jr. played football, basketball and ran track at Baylor . . . Played basketball and baseball as a youth and advanced to state competition in AAU.

MAJOR: General Studies

KEN BUTLER'S CAREER DEFENSIVE STATS

YEAR	G-S	U	Α	TT	TFL	SKS	INT	PBU	QH	BLK	FR-FF
2014	11-0	4	3	7	0.0-0	0.0-0	0	1	0	0	0-0
2015	11-0	6	4	10	0.5-3	0.5-3	0	0	0	0	0-0
	22-0	10	7	17	0.5-3	0.5-3	0	1	0	0	0-0



2015-16: Started 10 games, including each of the final nine contests . . . Played in all 13 games \dots Was in for 330 offensive snaps and 127 on special teams \dots Had eight receptions for 130 yards on the season ... Also had 20 yards rushing and six tackles on special teams ... Caught two passes for 37 yards, including a 21-yarder against The Citadel . . . Also had three solo tackles on special teams in that game ... Recorded one reception for 11 yards and had a tackle against UL Monroe . . . Had a catch for 12 yards against New Mexico State . . . Recorded two receptions for 46 yards against Appalachian State ... Had one carry for 20 yards in the win over Troy ... Had one reception against Georgia (17 yds) and South Alabama (7 yds) . . . Had a tackle on special teams in the Eagles' win over Bowling Green in the GoDaddy Bowl ... Made the school's honor roll for his academic work in the fall and made the Dean's List in the spring.

2014-15: Played in all 12 games ... Made one catch against Troy ... Tallied four tackles on special teams with three at Texas State and one against UL Monroe ... Made the Dean's List in spring 2015 . . . Member of the Eagle Honor Roll for 2014-15 . . . Member of the Sun Belt Conference Academic Honor Roll for 2014-15.

2013-14: Redshirted ... Made the school's honor roll for his academic work in the fall ... Made the Dean's List in the spring ... Member of the Sun Belt Conference Academic Honor Roll for

HIGH SCHOOL: A two-time Gwinnett County Specialist of the Year and was selected all-state specialist second team as a junior with two punt returns for touchdowns . . . Replicated that feat as a senior with two punt return touchdowns . . . As a senior, amassed 989 all-purpose yards . . . Posted back-to-back seasons with 1,000 or more all-purpose yards as a sophomore (1,000) and junior (1,500) ... Pulled in 51 receptions and racked up 15 touchdowns as a junior ... Scored six total touchdowns and had 33 receptions as the team's top receiver in his final season ... Finished his career with six touchdowns off return efforts, five on punt returns, one on a kickoff ... Named team MVP as a junior ... A three-sport letterwinner with nine letters earned total (four in track and field, three in football and two in basketball) ... Competed in the sprints and long jump for the Wildcats ... Captained the football team for two years ... Member of the A/B Honor Roll all four years.

PERSONAL: Born Myles A. Campbell on April 14, 1995 in Atlanta, GA ... Son of Richard Campbell and Wendy Gatlin ... Oldest of three brothers.

MAJOR: Finance

MYLES CAMPBELL'S CAREER RECEIVING STATS

Year	G-S	REC	NET	APC	TD	APG	LONG
2014	12-0	1	0	0.0	0	0.0	0 (TROY)
2015	13-9	8	130	16.3	0	10.0	27 (APPST)
	25-9	9	130	14.4	0	5.2	27 (APPST)



2015-16: Worked with the scout team while redshirting.

HIGH SCHOOL: Played for Coach Phil Marino at Columbus High . . . Had 41 receptions for 585 yards his senior season . . . Named Receiver of the Year in 2014 and MVP . . . Received three game balls . . . Also wrestled, ran track and played basketball in high school.

PERSONAL: Born Raymond Cochran III on May 26, 1997 in Columbus, GA . . . Son of Raymond Cochran Jr. and Sonya Cochran . . . Has two siblings, Rayanna and Rachel . . . Cousin is Roderick Hood, who played defensive back for the Arizona Cardinals.

MAJOR: Exercise Science

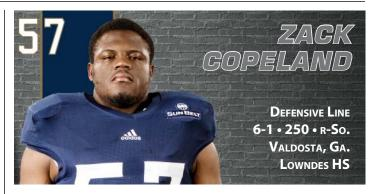


2015-16: Redshirted . . . Made the school's honor roll in the spring.

HIGH SCHOOL: Named all-state as a senior at Parkview High School ... Also claimed offensive lineman and special teams player of the week honors over his career ... Lettered in basketball and track & field.

PERSONAL: Born Jakob Andrew Cooper on October 24, 1996 in Atlanta . . . Son of David and Carla Cooper . . . Has a younger brother, Aaron . . . Uncle Kevin Welniak played football from 1982-86 at Alabama.

MAJOR: Sport Management



2015-16: Played in nine games, seeing action on 40 defensive snaps . . . Tallied five total tackles on the season . . . Recorded three tackles against The Citadel . . . Had two tackles against South Alabama . . . Made the school's honor roll in the spring.

2014-15: Redshirted.

HIGH SCHOOL: Recognized as first-team all-state by the Georgia Sportswriters Association ... Honored as First-Team All-Region 1-6A ... Recorded 75 tackles, including 26 for loss as a senior at Lowndes High ... Credited for 12 quarterback sacks ... Selected MVP in Lowndes vs. Valdosta game ... Totaled 56 tackles in 2013 with 23.5 tackles for loss ... Hails from the same high school as Eagle letterwinners Brad Almon (1989-91), James Carter (1986-87), Chris Wright (1991-93) and Tavaris Williams (2008-09).

PERSONAL: Born Zacchaeus D. Copeland on December 28, 1995 . . . Son of Akilah and Darryl Pickett . . . Has one brother. Dezmon.

MAJOR: General Studies



2015-16: Played in 12 games on the season, seeing action on 146 offensive snaps and 13 special teams plays . . . Recorded one catch on the season, but it was a big one in the bowl game for a score . . . Tallied three kickoff returns for 44 yards (14.7 average per return) with a long of 19 yards against West Virginia . . . Carried the ball one time against UL Monroe . . . Had one rush for 20 yards in the win over South Alabama . . . Had a 31-yard touchdown catch in the GoDaddy Bowl as the Eagles downed Bowling Green . . . Made the Dean's List in the spring.

2014-15: Played in all 12 games and made a start against Troy . . . Ran the ball eight times for 48 yards . . . Caught three passes for 72 yards, including a season-high 37-yard catch at NC State . . . Tallied 12 kickoff returns for 290 total yards (24.17 average per return) with a season-long 46-yarder at Georgia State.

2013-14: Played in all 11 games with four starts ... Only Eagle with both a rushing and receiving touchdown in 2013 ... Hauled in a 50-yard reception from Jerick McKinnon, longest among the receiving corps, for a touchdown against Saint Francis (Pa.) ... Helped the Eagles to the top ranking nationally in yards-per-catch average with position-best 23.2 ypc (4-93) ... Scored his first collegiate rushing TD on a 10-yard reverse vs. Chattanooga ... Caught two passes for 30 yards in his debut against Savannah State ... Also had two kickoff returns in that game with a long of 32 yards.

2012-13: Redshirted ... Honored as scout team player of the year for his efforts in preparing the Eagle defense during fall 2012 ... Made the school's honor roll for his academic work in the spring ... One of 33 members of the Eagle Football team to record GPAs of 3.0 or above.

HIGH SCHOOL: Helped the Stallions to the 2008 and 2011 3A State Championships . . . Selected all-area three times and all-region twice . . . Helped South Pointe to 10 or more wins in three seasons . . . Named all-state in 2011 and selected to the *Charlotte Observer* Second-Team All-Defense squad . . . Served as team captain during the 14-1 State Title run his senior year . . . Caught 27 passes for 605 yards and seven touchdowns that season . . . Averaged 22.41 yards per catch and posted a season-long 82-yard grab against Nation Ford . . . Caught five passes for a season-high 148 yards in a 28-21 win over Rock Hill . . . Lettered four times in football and twice in track & field.

PERSONAL: Born James Montavius Crockett on December 11, 1993 in Rock Hill, SC... Son of James Hemphill and Mary Crockett... Has four older siblings: April Isom, Tony Crockett, Gina Walls and Jaris Hemphill.

MAJOR: Sport Management (graduated)

MONTAY CROCKETT'S CAREER RECEIVING STATS

Year	G-S	REC	NET	APC	TD	APG	LONG
2013	11-4	4	93	23.3	1	8.5	50 (SFU)
2014	12-1	3	72	24.0	0	6.0	37 (NCSU)
2015	12-0	1	31	31.0	1	2.6	31 (BGSU)
	35-5	8	196	24.5	2	5.6	50 (SFU)




2015-16: Started the final 11 games at the left tackle position as a true freshman ... A 2015 Honorable Mention Freshman All-American by Campus Insider ... Was on the field for 768 offensive snaps and 23 special teams plays for 791 total plays in his first season ... Played three snaps in the opener against West Virginia and came off the bench due to an injury to finish the Western Michigan game ... Made his first start against The Citadel, playing 51 snaps on offense ... Played 86 snaps on offense at UL Monroe ... Played 78 snaps at Troy ... Played 76 snaps on offense in the Eagles' win over Bowling Green in the GoDaddy Bowl ... An integral part of the nation's leading rushing offense.

HIGH SCHOOL: Named All-Region 3-6A three times at Hughes High School ... Tallied 178 career tackles with 8.0 sacks while playing both ways ... Also lettered in basketball.

PERSONAL: Born Jeremiah A. Culbreth on December 9, 1996 in Grand Forks, ND ... Son of Jimmie and Kim Culbreth ... Has a younger sister, Kyra ... Both parents attended Georgia Southern.

MAJOR: Psychology



2015 - All-Sun Belt Second Team 2015 - All-Sun Belt Second Team (Phil Steele)

2015-16: Started in 12 games on the season, including the last 10 ... Played in all 13 games ... A Second-Team All-Sun Belt selection along the defensive line ... Was in on 508 defensive snaps and nine on special teams ... Registered 28 total tackles, including 6.0 for loss and 4.0 sacks for a loss of 36 yards ... Also had four quarterback hurries on the season ... Recorded two tackles, including 1.5 sacks for a total loss of 21 yards, against West Virginia ... Had three tackles, including half a sack for a 3-yard loss, against Western Michigan ... Tallied five stops, including a sack for a 5-yard loss, and one quarterback hurry against Idaho ... Tallied three tackles and a quarterback hurry against UL Monroe ... Registered a solo tackle against New Mexico State and Georgia State ... Recorded three tackle against Appalachian State ... Recorded three tackles against Troy. .. Recorded two tackles and a sack against Georgia ... Recorded two solo tackles against South Alabama ... Had one stop against Georgia State and two against Bowling Green in the GoDaddy Bowl ... Had two sacks in the Spring Game.

2014-15: Started all 12 games, recording 35 total tackles ... Had a season-high nine tackles at New Mexico State ... Posted two games with five tackles, South Alabama and Idaho ... Had three sacks and 6.0 tackles for loss, along with two pass breakups on the season ... Member of the Eagle Honor Roll for spring 2015.

2013-14: Played 10 games and earned a start against The Citadel ... Pressured Bulldogs' quarterback in final minutes to keep The Citadel from advancing past midfield on final drive ... Blocked a 32-yard field goal attempt at Appalachian State ... Had two total tackles vs. Furman ... Made the school's honor roll for his academic work in the spring.

HIGH SCHOOL: Earned all-state honors from the Associated Press and Atlanta Journal-Constitution at linebacker as a senior ... Named to the All-Georgia Area and All-CSRA squad ... Honored as a member of the WJBF Football Friday Night/Carolina Panthers All-CSRA Football team on defense ... Leader on a Thomson team that went 12-1 in 2012, winning the Region 3-3A championship ... Had five double-digit tackle games in 2012 with 105 total tackles ... Registered 16 TFL and eight total sacks and a fumble recovery ... As a junior, honored as the Defensive Lineman of the Year with All-Region 3-3A second team and Georgia All-Area third team honors to his credit as Bulldogs were Region 3-3A North Sub-region champions for the second straight year ... Recorded 53 tackles with seven TFL and four sacks, one PBU and two forced fumbles along with nine hurries ... Finished career at Thomson with 157 total tackles, 23 TFL and 12 sacks ... Registered two forced fumbles, a fumble recovery and four PBUs.

PERSONAL: Born Ronald Bernard Dawson on June 4, 1995 in Thomson, GA . . . Son of mother Kathy Sue Davis, and father Bernard and step-mother Rochelle Dawson . . . From the same hometown as former Eagle Darius Eubanks, who played linebacker for the Cleveland Browns . . . Youngest of three with two brothers, Kendrick and Khristopher.

MAJOR: Information Technology

BERNARD DAWSON'S CAREER DEFENSIVE STATS

YEAR	G-S	U	Α	TT	TFL	SKS	INT	PBU	QH	BLK	FR-FF
2013	10-1	3	2	5	0.0	0.0	0	1	2	1	0-0
2014	12-12	16	19	35	6.0-31	3.0-26	0	2	0	0	0-0
2015	13-12	11	17	28	6.0-41	4.0-36	0	0	4	0	0-0
	35-25	30	38	68	12.0-72	7.0-62	0	3	5	1	0-0

GHRIS DELAROSA LINEBACKER 6-1 · 230 · JR. LONGWOOD, FLA. LAKE BRANTLEY HS

2015-16: Started four games, playing in all 13 ... Tallied 43 total tackles with 4.0 tackles for loss and a sack ... Also had two forced fumbles ... Was on the field for 311 defensive snaps and 78 on special teams ... Had four total tackles, including a sack, and a forced fumble against Western Michigan ... Had four total tackles, including one for a loss, against The Citadel ... Recorded nine tackles against Idaho ... Posted eight tackles against Appalachian State ... Had two tackles in five different games ... Had five tackles and a forced fumble against Georgia State ... Got the start and had two stops, including a 5-yard TFL, in the GoDaddy Bowl.

2014-15: Played in 10 games ... Posted 15 tackles ... Had four tackles against both Savannah State and Texas State ... Member of the Eagle Honor Roll for spring 2015.

HIGH SCHOOL: Selected to 8A all-state third team ... Member of the Seminole Athletic Conference first team and all-district squad ... Ranked No. 37 by the *Orlando Sentinel* in its annual Super-60 team ... Top tackler as a senior with 87 solo tackles and 10 assists ... Caused two fumbles and recovered three, one for a touchdown ... Led Lake Brantley in tackles as both a junior and senior ... Named to the *Orlando Sentinel's* 2014 Central Florida Super60 as a senior ... Earned a spot on the All-Seminole Athletic Conference first team.

PERSONAL: Born Christopher L. DeLaRosa . . . Son of Larry DeLaRosa as well as Carol King and stepfather Darrell King . . . Has one sister, Rachelle.

MAJOR: Marketing

CHRIS DELAROSA'S CAREER DEFENSIVE STATS

YEAR	G-S	U	Α	TT	TFL	SKS	INT	PBU	QH	BLK	FR-FF
2014	10-0	10	5	15	0.0-0	0.0-0	0	0	0	0	0-0
2015	13-4	26	17	43	4.0-15	1.0-7	0	0	1	0	2-0
	23-4	36	22	58	4.0-15	1.0-7	0	0	1	0	2-0



2015-16: Redshirted ... Made the Dean's List in both the fall and spring.

HIGH SCHOOL: Played four seasons at Dutch Fork High School . . . Three-time all-state honoree . . . Named all-region three times . . . A Shrine Bowl Selection in 2014 . . . A two-time Region Defensive Player of the Year . . . Midlands Defensive Player of the Year as a senior . . . Tallied 437 career tackles with 39 tackles for loss, nine sacks and seven interceptions . . . Also lettered in baseball and track . . . Graduated with honors.

PERSONAL: Born Jonathan Lane Ecton on November 11, 1996 in Columbia, SC . . . Son of John and Angela Ecton . . . Has a younger brother, Kyle . . . Father played football at Oklahoma State . . . Uncle played at South Carolina.

MAJOR: Sport Management



2015-16: Transferred to Georgia Southern in the summer, but had to sit out the season while fulfilling NCAA transfer requirements . . . Was granted a sixth year of eligibility by the NCAA in August 2015 . . . Made the school's honor roll in the spring.

2014-15: Played in one game at Florida State, but was injured . . . Granted a medical hardship waiver.

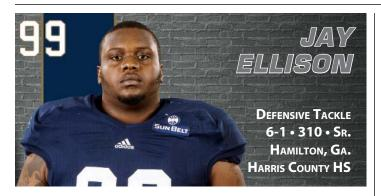
2013-14: Played a key role in 2013, appearing in 13 of 14 games as the Seminoles won a national championship . . . One of the Seminoles' most versatile players . . . Saw action as a linebacker, defensive end and on special teams where he wreaked havoc on the kickoff coverage unit, tying for the team-lead with 10 kick return stops . . . Shared Special Team Newcomer Award at the end-of-year banquet . . . Made his first career tackle for loss and finished with three total tackles against Nevada . . . Had six tackles against Bethune-Cookman . . . Recorded three tackles – including two on kickoff coverage – at Boston College . . . Registered three tackles – including the first sack of his career at Clemson . . . Posted two tackles and 1.0 sacks against NC State . . . Made key stop in BCS National Championship Game, making a solo tackle on Auburn's All-America returner Chris Davis' 17-yard return with nine seconds remaining and FSU clinging to a 34-31 lead.

2012-13: Redshirted while at Florida State University.

HIGH SCHOOL: A consensus top-10 prospect nationally at the linebacker position . . . A U.S. Army All-American A SI.com Second-Team All-American . . . An ESPNU 150 member . . . Both Rivals and 247Sports had him listed as a top 100 prospect . . . Listed at No. 47 nationally by Rivals and No. 96 by 247Sports . . . ESPN listed him as the 116th-best prospect . . . A consensus four-star prospect . . . ESPN had him listed as No. 47 in the region . . . Rivals listed him as the second-best prospect in Georgia his senior year . . . Listed as the eighth-best prospect in Georgia by 247Sports and the 11th-best by ESPN . . . Rivals considered him the second-best linebacker prospect in the nation . . . ESPN listed him No. 3 among linebackers, Scout No. 6 and 247Sports No. 7 . . . Collected more than 25 scholarship offers.

PERSONAL: Born Ukeme Markuss Eligwe on April 27, 1994 in Atlanta . . . Son of Gale and Sam Eligwe . . . Has a son, Liam.

MAJOR: General Studies



2015 - All-Sun Belt Second Team

2015 - All-Sun Belt Second Team (Phil Steele)

2014 - All-Sun Belt Conference Honorable Mention

2015-16: Started all 13 games at the nose tackle position ... A Second-Team All-Sun Belt Conference selection ... Was on the field for 462 defensive snaps ... Tallied 33 total tackles (12u, 21a) with 3.5 tackles for loss and 2.5 sacks and one interception ... Recorded two total tackles against West Virginia ... Tallied two stops against Western Michigan ... Had four total tackles against the Citadel ... Recorded three total tackles and an interception against Idaho ... Had three tackles, including half a sack for a loss of 2 yards, against UL Monroe ... Recorded a solo tackle against New Mexico State and Troy ... Posted two tackles, including half a sack against Appalachian State ... Tallied two solo tackles and a sack against Texas State... Registered four tackles against both Georgia and South Alabama ... Had a stop against Georgia State ... Was in on four tackles in the Eagles' bowl win against Bowling Green ... Made the school's honor roll in the spring.

2014-15: Started all 12 games at nose tackle ... Named All-Sun Belt Conference honorable mention ... Had 36 total tackles (24u, 12a) ... Recorded season-high eight tackles at Georgia Tech ... Posted six tackles at South Alabama ... Had 2.0 sacks with a solo effort at South Alabama and against Appalachian State ... Had 4.0 tackles for loss with a season-high 1.5 at South Alabama.

2013-14: Played in 10 games in 2013, missing only Appalachian State game . . . Had four tackles (2u, 2a) at Wofford . . . Finished the season with 14 total tackles (6u, 8a) . . . Recorded a pass breakup vs. Savannah State in his collegiate debut . . . Assisted on two tackles vs. Saint Francis (Pa.) . . . Credited with three total tackles vs. Furman (2u, 1a) . . . Also had two solo tackles vs. Elon for seven total in final month of play.

HIGH SCHOOL: A four-year varsity starter who was selected for the Georgia North/South All-State game after helping Harris County to Region 1-AAAAA championship ... Rated the nation's No. 34 defensive tackle ... Deemed a three-star prospect by ESPN and Rivals ... Earned first team all-state honors as a senior ... A two-time all-region selection ... Named to the *Columbus Ledger's* Bi-City first-team defense ... Second-team all-region pick as a sophomore ... Presented with the J. Smith Lanier Outstanding Player of the Year Award for 2012 and the Defensive Award for Harris County by the Harris County Touchdown Club ... Two-time Columbus City champion in wrestling at heavyweight ... Tigers' team MVP on the mat as a junior, finished as state 4AAAA runner up ... Placed third in the state as a senior ... Selected the most outstanding underclassmen wrestler as a sophomore ... As a member of the Tiger track & field team, qualified for sectionals in shot put as a sophomore and in discus as a junior.

PERSONAL: Born James M. Ellison on January 6, 1995 ... Son of Carol and Jesse Ellison ... Has an older sister, Kimberly.

MAJOR: General Studies

JAY ELLISON'S CAREER DEFENSIVE STATS

YEAR	G-S	U	Α	TT	TFL	SKS	INT	PBU	QH	BLK	FR-FF
2013	10-0	6	8	14	0.0-0	0.0	0	1	1	0	0-0
2014	12-12	24	12	36	4.0-18	2.0-12	0	0	0	0	0-0
2015	13-13	12	21	33	3.5-12	2.5-11	1	0	2	0	0-0
	35-25	42	41	83	7.5-30	4.5-23	1	1	3	0	0-0



2014 - All-Sun Belt Conference Second Team

2014 - All-Sun Belt Conference Third Team (CollegeSportsMadness.com)

2014 - All-Sun Belt Conference Second Team (Phil Steele)

2013 - All-SoCon Freshman Team

2015-16: Played in and started 11 games ... Ran for 712 yards and eight touchdowns on 114 carries with a long of 67 yards . . . Completed 40 of 89 passes for 597 yards and four touchdowns with 60 yards being his longest pass ... Threw five interceptions ... Was suspended the first two games of the season (academics) ... Returned as the starter against The Citadel ... Rushed for two touchdowns on six attempts for 18 yards while completing 10 for 17 passes for 80 yards against the Bulldogs ... Rushed for two touchdowns and 134 yards on 13 attempts while completing six passes for 105 yards and one interception against Idaho . . . Rushed 13 times for 74 yards against UL Monroe ... Had one interception in that game ... Rushed for 104 yards and a touchdown with a long rush of 67 yards against New Mexico State . . . Hooked up with Wesley Fields for a 60-yard passing score ... Rushed 10 times for 46 yards and a touchdown against Appalachian State ... Had an interception in that game ... Rushed 13 times for 62 yards while completing 2 of 5 passes for 23 yards in the win over Texas State . . . Had 12 carries for 77 yards while completing 2 of 4 passes for 58 yards and a touchdown while also punting once for 33 yards at Troy . . . Had eight carries for 44 yards in the overtime loss at Georgia . . . Rushed for two touchdowns on nine carries for 78 yards while completing 2 of 4 passes for 40 yards and another score in the win over South Alabama ... Threw for 53 yards, but had two interceptions, against Georgia State . . . Carried the ball 13 times for 70 yards with a long of 18 yards in the GoDaddy Bowl . . . Also completed 3 of 5 passes for 60 yards, including a 31-yard touchdown pass, in that game as the Eagles rolled past Bowling Green . . . A big part of the nation's leading rushing attack.

2014-15: Named All-Sun Belt Conference second team and twice picked as Sun Belt Offensive Player of the Week (at Georgia Tech & at South Alabama) ... Rushed for 1,096 yards (172 carries) while passing for 1,001 yards (71 of 128) ... One of four FBS quarterbacks to pass and run for over 1,000 yards ... Ran for a season-high 159 yards at New Mexico State and 151 against Appalachian State ... Ran for a season-high three touchdowns vs. Troy Completed a season-high nine passes for a season-best 184 yards in the season opener at NC State ... Recorded three games with 100+ yards passing: at NC State (184), at Georgia Tech (164) and UL Monroe (136) ... Ran for 100 or more yards in six games.

2013-14: Selected to the SoCon All-Freshman Team Offense . . . Made sixth start of the season at guarterback against Florida in the road upset, playing in all 11 games of 2013 ... Earned a coveted helmet sticker from ESPN commentator Mark May for directing the Eagles' epic win over Florida at "The Swamp" ... Scored two touchdowns and ran for 118 yards as Georgia Southern racked up 429 yards, fourth-highest opponent total versus the Gators ... Averaged 80.5 rushing yards per game and was the Eagles' leader with 149.3 yards per game average of total offense . . . Ranked second on scoring list with eight touchdowns . . . Involved in six of the Eagles' top 10 longest plays of the season ... Averaged 9.8 yards rushing in his first collegiate appearance with a 12-yard touchdown, and long run of 31 yards in season opener vs. Savannah State . . . Threw for 151 yards vs. St. Francis . . . First collegiate 100-yard rushing game came against Wofford, where he picked up 102 yards on 14 carries ... Connected on six passes against the Terriers for 68 yards, including 4 of 5 in the Eagles' final scoring drive ... Was a perfect 7-for-7 passing for 140 yards with two touchdowns against Samford ... Scored gamewinning touchdown with less than two minutes left vs. The Citadel . . . Had a 4-yard TD run and 14-yard carry earlier in drive was part of the 11-play, 86-yard drive that ate 5:59 off the clock ... Totaled 95 yards on 20 carries vs. Appalachian State and completed five passes for 72 yards

... Added a touchdown to his totals with the final score against Western Carolina ... Averaged 9.2 yards per rush with 83 yards on nine attempts against the Catamounts ... Scored two touchdowns against Elon with a 53-yard rush on the second play of a late first-quarter drive to record the game's first touchdown ... Finished the Elon game with a career-best 163 yards rushing, averaging 11.6 yards per gain on 14 carries ... Also threw five passes for 104 yards, his fourth 100-plus yard passing game ... Ranked fifth in the league in rushing with 80.5 yards per game and seventh in total offense (149.3 ypg) ... Earned SoCon Freshman of the Week honors for his victorious outing vs. The Citadel with 135 yards rushing (1TD) and 138 yards passing ... Honored as the SoCon Offensive player of the week for his career-high 163 rushing yards and two-touchdown efforts in win at Elon ... Tabbed Offensive Player of the Week by SouthernPigskin.com after Elon game.

2012-13: Redshirted . . . Scored points in annual spring game with rushes of 33 and 22 yards to spark the White team rally . . . Finished the spring game with 76 yards on eight rushes and handed off to William Banks for only touchdown of the afternoon . . . Member of the Eagle Football Leadership Council.

HIGH SCHOOL: Tallied 5,100 yards and 83 touchdowns on the ground and 1,412 yards and 15 touchdowns passing in his career ... Left high school ranked 10th behind Herschel Walker on the all-time Georgia touchdown list ... Named the 190th-best player in Georgia and ranked as a one-star recruit by ESPN ... AJC Class 4A Offensive Player of the Year for 2011 after rushing for 2,138 yards and 32 touchdowns ... Ranked sixth in the nation for rushing yards his senior season ... Led the 2011 squad to the 4A State Playoffs while averaging nearly 200 yards rushing per game ... Carried the ball 24 times for 214 yards and four touchdowns in the playoffs against Chattahoochee ... Jaycees High School Player of the Week for September 14 ... Named Team MVP twice ... Invited to the North South All-Star game after his senior year ... Four-year letterwinner in football and basketball.

PERSONAL: Born Kevin James Ellison on November 5, 1993 in Toccoa, GA . . . Son of Stella and Randy Hatcher . . . Has four siblings: Ty, Dee, Randy, Jr. and Q . . . Has a son, Cooper.

MAJOR: General Studies

KEVIN ELLISON'S CAREER PASSING STATS

Year	G-S	EFF	C	A		PCT	Yds	TD	YPG	LONG
2013	11-6	133.0	41	79	3	51.9	756	2	68.7	58t (SAM)
2014	12-12	129.4	71	128	3	55.5	1,001	5	83.4	68t (GT)
2015	11-11	109.4	40	89	3	44.9	597	4	54.3	60t (NMSU)
	34-29	124.3	152	296	9	51.4	2,354	11	69.2	68t (GT)

KEVIN ELLISON'S CAREER RUSHING STATS

Year	G-S	ATT.	NET	APR	TD	APG	LONG
2013	11-6	127	886	7.0	8	80.5	56 (ELON)
2014	12-12	172	1,096	6.4	12	91.3	52 (NCSU)
2015	11-11	114	712	6.2	8	64.7	67t (NMSU)
	34-29	413	2,694	6.5	28	29.2	67t (NMSU)





2015 - GoDaddy Bowl Offensive MVP 2015 - All-Sun Belt Conference Newcomer Team

2015-16: Played in all 13 games, starting one . . . A member of the All-Sun Belt Newcomer Team ... Named the Offensive MVP of the GoDaddy Bowl ... Was on the field for 225 offensive snaps and 94 more on special teams ... Rushed for 682 yards and seven touchdowns on 101 attempts with 64 yards being his longest run . . . Averaged 6.8 yards per carry, one of the top averages in program history . . . Also had four receptions for 105 yards and one touchdown with 60 yards being his longest reception on the season ... Made his collegiate debut against West Virginia, rushing for 17 yards on nine attempts ... Rushed for 82 yards on six attempts against Western Michigan . . . Had a touchdown and 62 yards on 10 attempts, as well as a reception for 9 yards against The Citadel ... Rushed for a touchdown and 47 yards on eight attempts, and had one reception for 19 yards against Idaho . . . Recorded two touchdowns and 92 yards rushing on 17 carries against UL Monroe . . . Had 38 yards rushing and a touchdown, as well as a 60-yard scoring reception, against New Mexico State . . . Posted his first 100-yard game against Texas State, rushing for 158 yards and a score on only nine carries . . . Rushed for 40 yards on nine carries in the win at Troy . . . Had 47 yards on five carries in the win over South Alabama . . . Saw limited action in the Georgia State game as he was dealing with a shoulder injury suffered the week before ... Came back strong in the Eagles' win over Bowling Green in the GoDaddy Bowl, carrying the ball nine times for 75 yards and a touchdown while also catching a 17-yard pass ... Scored on a 26-yard run to help him earn offensive MVP honors ... A big part of the nation's leading rushing attack ... Made the school's honor roll in the spring.

HIGH SCHOOL: Played four seasons at Americus-Sumter High, running for 3,781 career yards with 35 touchdowns on the ground ... Went 38-for-67 through the air as a senior with 452 passing yards and three touchdowns ... Named Region 1-4A Offensive Player of the Year ... Three-time All-Region 1-4A selection ... Two-time all-area pick ... Also lettered in basketball and track ... Graduated with honors, and was a member of the Beta Club.

PERSONAL: Born Wesley Phillip Fields on January 10, 1997 in Cordele, GA . . . Son of C. Pam and Willie Fields . . . Has a brother, Pat, who played football at Shorter University.

MAJOR: Sport Management

WESLEY FIELDS' CAREER RUSHING STATS

Year	G-S	ATT.	NET	APR	TD	APG	LONG
2015	13-1	101	682	6.8	7	52.5	64t (TXST)
	13-1	101	682	6.8	7	52.5	64t (TXST)

WESLEY FIELDS' CAREER RECEIVING STATS

Year	G-S	REC	NET	APC	TD	APG	LONG
2015	13-1	4	105	26.3	1	8.1	60t (NMSU)
	13-1	7	105	26.3	1	8.1	60t (NMSU)



2015-16: Played in four games, punting eight times . . . Averaged 41.0 yards per punt with a long of 55 yards . . . Punted four times for a 45.8-yard average at West Virginia . . . Had a 55-yard punt in that game . . . Had two punts for 78 yards (39.0 avg.) and one fair catch against Western Michigan . . . Had a 43-yard punt against Idaho . . . Made the Dean's List in the spring.

2014-15: Did not see any game action ... Earned President's List in fall 2014 and spring 2015 ... Member of the Eagle Honor Roll for 2014-15.

2013-14: Redshirted . . . Member of the Eagle Honor Roll for 2013-14.

HIGH SCHOOL: Earned four letters in football ... Named the Region 8-5A Special Teams Player of the Year ... Also earned two letters as a member of the soccer team and one with golf.

PERSONAL: Born Matthew A. Flynn on October 23, 1994 . . . Son of Richard and Jackie Flynn . . . Has a sister, Katie.

MAJOR: Accounting

MATT FLYNN'S CAREER PUNTING STATS

Year	G	NO.	YDS.	AVG.	TB	FC	120	50 +	LONG
2014	0	0	0	0.0	0	0	0		-
2015	4	8	328	41.0	1	1	1	1	55 (WVU)
	4	8	328	41.0	1	1	1	1	55 (WVU)



2015-16: Dressed and traveled for most of the season, but ended up redshirting . . . Made the school's honor roll for his academic work in the fall.

HIGH SCHOOL: Two-time all-area and all-region selection at Milton High School ... Named Area Player of the Year of a senior as well as Milton's Offensive Player of the Year ... Tallied 1,058 yards receiving with 13 total touchdowns as a senior ... Also played defense with 135 career tackles over four years ... Also lettered in track & field.

PERSONAL: Born Obed Jean-Wesley Fortune on December 18, 1996 in Atlanta . . . Goes by "Obe" . . . Son of Rose Fortune . . . The youngest of nine siblings . . . Sister, Sephora, played softball at Spelman College.

MAJOR: Exercise Science



2015-16: Dressed for every home game, but did not see any game action . . . Made the school's honor roll in the spring.

2014-15: Redshirted . . . Member of the school's honor roll for spring 2015.

2013-14: Played in four games as a freshman at Mars Hill University.

HIGH SCHOOL: Played at Shiloh High School . . . Named the Gwinnett County Player of the Month and earned a spot on Gwinnett County All-Star Team as a senior . . . Played two seasons of baseball . . . Member of Beta Club and National Society of High School Scholars.

PERSONAL: Born John Harold Freeman on May 26, 1995 in Snellville, GA . . . Son of Donna and Kevin Freeman . . . Has an older brother who played football at Davidson . . . Father played baseball at Georgia State, while grandfather played football at Duke.

MAJOR: Exercise Science



2015-16: Battled an injury, but fought through it to dress for several games . . . Saw action in three games, playing six defensive snaps with two tackles . . . Played in the UL Monroe game and recorded one tackle . . . Played in the New Mexico State game . . . Was in briefly at the end of the South Alabama game and was credited with a tackle . . . Made the school's honor roll for his academic work in the fall . . . Moved to offensive line in the spring . . . Made the President's List in the spring for a perfect 4.0 GPA.

2014-15: Played in the Savannah State game, helping Georgia Southern rush for 564 yards and 10 scores on the ground ... Moved from offensive line to defensive line after the spring of 2015 ... Member of the Eagle Honor Roll for 2014-15 ... Member of the Sun Belt Conference Academic Honor Roll for 2014-15.

2013-14: Joined the Eagles during the fall of 2013, but did not see game action . . . Made the Dean's List in the spring . . . Member of the Sun Belt Conference Academic Honor Roll for 2013-14.

2012-13: Redshirted while at Reinhardt College.

HIGH SCHOOL: Three-sport letterwinner who earned four letters each in football and wrestling and two in baseball . . . Led Lakeside High School's offensive line and also played defensive line

for three years ... Started at center as a sophomore when Panthers' recorded a 10-2 mark ... Credited with 64 tackles, four sacks and two forced fumbles as a junior ... Had 66 stops in his final season with four forced fumbles, four sacks and an interception ... Qualified for the state tournament in wrestling three times and placed in the top eight as a junior and senior.

PERSONAL: Born Sean R. Gaddy on December 21, 1993 in Martinez, GA . . . Son of Bruce and Janet Gaddy . . . Has an older brother.

MAJOR: Health and Physical Education (graduated)



2015 - All-Sun Belt Honorable Mention

2015-16: Played in all 13 games, starting 12 ... An honorable mention selection to the All-Sun Belt squad ... Recorded 81 total tackles (39u, 42a) with 1.5 sacks for a loss of 12 yards and two blocked kicks ... Finished second on the team in tackles ... Also had 4.5 tackles for loss, two quarterback hurries and three pass breakups ... Recorded eight total tackles, including half a sack for a loss of 3 yards against West Virginia ... Posted seven total tackles against Western Michigan ... Had seven total tackles against The Citadel ... Had six total tackles, one quarterback hurry and a blocked punt against Idaho ... In the UL Monroe game, blocked a punt that was returned for a touchdown ... Finished the game with 11 tackles, including a tackle for loss ... Posted six tackles against New Mexico State ... Had to sit out the first half of the Appalachian State game after being disqualified in the New Mexico State game for targeting ... Still recorded seven tackles against the Mountaineers ... Had six tackles, five of which were solo, and a quarterback hurry against Texas State ... Registered 10 tackles in the loss at Georgia and five tackles in the loss against Georgia State ... Finished the season strong against Bowling Green in the GoDaddy Bowl, recording three tackles, including a 9-yard sack, in the win ... Had a 31-yard interception for a touchdown in the Spring Game.

2014-15: Played in all 12 games ... Tallied 44 tackles (25u, 19a) ... Had 10 tackles at New Mexico State ... Also had eight stops against Idaho ... Totaled 6.0 tackles for loss on the season with 1.5 against Idaho and Georgia State ... Had 3.0 sacks on the season ... Grabbed his first career interception at New Mexico State, returning it for 24 yards ... Blocked kicks against Appalachian State and UL Monroe.

2013-14: Played in two games . . . Missed the remainder of the season due to injury, granted a medical hardship waiver . . . Credited with three total tackles vs. Saint Francis (Pa.).

2012-13: Saw action in eight games, mostly on special teams . . . Made the cut for a roster spot for all three postseason games . . . Picked off pass during annual spring game and returned it for 27 yards . . . Credited with solo tackles on return coverage vs. Jacksonville and Central Arkansas.

HIGH SCHOOL: Played for head coach Mike Coe at Madison County High School in Madison, FL . . . Finished the season with 125 tackles, four picks and five forced fumbles . . . Rated as a two-star recruit by Rivals . . . Earned 2011 First-Team Class 3A All-State honors . . . Named all-district his senior season . . . Selected to the *Tallahassee Democrat* All-Big Bend Team in 2011 . . . Named to the *Miami Herald* Class 1A-2A-3A-4A All-Tournament Team . . . Recorded nine tackles in the Florida Class 3A State Championship Game against American Heritage . . . Helped team to a 13-2 record that included a perfect 6-0 home mark . . . Lettered four times in football and served as team captain three times . . . Received FHSAA Scholar-Athlete Award . . . Named

Mr. Madison County High School in a vote by the school's faculty.

PERSONAL: Born Deshawntee Gallon on January 18, 1994 in Madison, FL... Nicknamed "Ironhead" as a child by his father... Son of Shawn and Tamecca Gallon... Has five siblings: Jalesa, Davontee, Shawn, Ca'shiya and Davyon.

MAJOR: General Studies

IRONHEAD GALLON'S CAREER DEFENSIVE STATS

YEAR	G-S	U	A	TT	TFL	SKS	INT	PBU	QH	BLK	FR-FF
2012	8-0	2	0	2	0.0-0	0.0-0	0	0	0	0	0-0
2013	2-0	1	2	3	0.0-0	0.0-0	0	0	0	0	0-0
2014	12-0	25	19	44	6.0-19	3.0-15	1	0	1	2	0-0
2015	13-12	39	42	81	4.5-24	1.5-12	0	3	2	2	0-0
	35-12	67	63	130	10.5-43	4.5-27	1	3	3	4	0-0



2015-16: Did not see any game action.

2014-15: Redshirted.

HIGH SCHOOL: Selected Athlete of the Year in back-to-back years by the Talladega County Coaches Association ... Three-time all-county selection at Munford High School who won four letters as a member of the Lion football team ... Named all-state honorable mention ... Led Munford to the AHSAA Class 4A semifinals and a 12-2 record, both firsts for the Lions since 1992 ... A dual-threat quarterback threw for 1,902 yards and 19 touchdowns and ran for more than 1,400 yards with 17 scores ... Accounted for five touchdowns in a win over rival Lincoln, including three rushing for distances of 86, 61 and 55 yards ... Amassed 3,272 all-purpose yards as a junior ... Also earned letters in basketball and track and field ... All-county selection in basketball ... Member of the state champion 4x100m relay team, running the anchor and second leg ... Two-time state runner up in the 100m dash.

PERSONAL: Born Monteo S. Garrett on August 23, 1996 . . . Son of Louketra Curry and Tederral Forbes.

MAJOR: General Studies



2015-16: Played in 12 games, starting three ... Started against UL Monroe, New Mexico State and Appalachian State ... Tallied 18 total tackles (7u, 11a) and 3.5 sacks for a loss of 26 yards on the season ... Had 4.0 tackles for loss ... Was on the field for 238 defensive snaps ... Recorded three total tackles against The Citadel ... Tallied four total tackles, including a sack for a loss of 10 yards against Idaho ... Recorded three total tackles, including 1.5 sacks for a loss of 7 yards against UL Monroe ... Had a tackle, including half a tackle for loss, against New Mexico State ... Posted two stops against Appalachian State ... Registered three tackles and a sack in the loss against Georgia State ... Was in on a tackle in the GoDaddy Bowl against Bowling Green ... Had two sacks in the Spring Game ... Made the school's honor roll in the spring.

2014-15: Played in 11 games . . . Had 12 tackles (6u, 6a) . . . Posted 3.5 tackles for loss with a 1.5 against Savannah State . . . Had 3.5 sacks – Savannah State (1.5), South Alabama (1.0), and Appalachian State (1.0) . . . Member of the Eagle Honor Roll for 2014-15.

2013-14: Redshirted . . . Made the school's honor roll for his academic work in the fall.

HIGH SCHOOL: Second-Team Associated Press All-State selection . . . Member of the Jaguars' team that finished as region runner-up as a senior, transferring to Stephenson High School for his final campaign . . . Earned first-team all-region and first-team all-county honors . . . Recorded 74 total tackles with 11.5 sacks and 14 TFL as a starter at defensive end and outside linebacker . . . Forced three fumbles and had three fumble recoveries, one returned for a 76-yard touchdown . . . Selected as a DeKalb County all-star player . . . Earned starting spot at defensive end as a sophomore and junior at Salem High School in Conyers, GA . . . Earned first-team all-area and all-county for his efforts.

PERSONAL: Born Ryan D. George . . . Son of mother Edwina Pascel, and father and stepmother Anthony and Cheryl George . . . Cousin of former Eagle Darius Eubanks, who spent time in the NFL as a linebacker.

MAJOR: Logistics/Intermodal Transportation





2015-16: Dress for several games, including a few on the road, but did not play . . . Redshirted.

HIGH SCHOOL: Played four seasons at Douglas County High, catching 67 career passes for 984 yards . . . Caught two touchdown passes as a senior . . . Named Second-Team All-Region 3-6A as a senior . . . Also lettered in basketball and track . . . Graduated with honors.

PERSONAL: Born D'Ondre Malik Glenn on December 29, 1997 in Miami . . . Son of Schiwanna Collier and Maurice Glenn . . . Father played football at University of Richmond.

MAJOR: Accounting



2015-16: Played in 10 games, mostly on special teams . . . Was on the field for six offensive snaps and 94 special teams plays . . . Carried the ball twice for 13 yards on the season and had four tackles . . . Recorded two total tackles in the win over ldaho . . . Had two carries for 13 yards in the win over New Mexico State . . . Also had a tackle in that game . . . Registered an assisted tackle in the loss at Georgia . . . Made the school's honor roll for his academic work in the fall.

2014-15: Redshirted . . . Member of the Eagle Honor Roll for spring 2015 . . . Member of the Sun Belt Conference Academic Honor Roll for 2014-15.

HIGH SCHOOL: A valuable two-way player for East Coweta who was the team's leading rusher for his final three seasons ... All-Region 2-5A and All-County Offensive Player of the Year ... Averaged 6.96 yards per carry in his career (2,780 yards on 399 carries) ... Started all 12 games as a senior, with 164 carries for 1,180 yards and 20 TDs for first-team all-region honors ... Also posted 23 receptions for 216 yards and three TDs ... Also had six interceptions ... Played in North/Central All-Star game ... All-region second-team defensive selection as a junior with five interceptions ... Averaged 9.5 yards per carry as a junior with 790 yards and 14 touchdowns ... Averaged 9.6 yards per carry in 2010 for a spot on the *Times-Herald* All-County first team and all-region second team ... Played under QBs coach J.R. Revere, who was the signal caller for GS in its 2000 national championship run ... Also won four letters as a member of the track team.

PERSONAL: Born Demarcus Derrell Godfrey on September 14, 1994 ... Has three younger siblings: Jay, Anayiah and Collin Godfrey ... Several members of family have played sports, including his mom, Chandra Godfrey, a former basketball player, uncles Donald and Gary Godfrey playing football, and uncle Carlos Godfrey who played both football and baseball.

MAJOR: Pre-Education Health & Physical Education



2015 - GoDaddy Bowl Defensive MVP

2015-16: Moved from tight end to defensive end after the spring of 2015 ... Played in 11 games, starting one ... Was on the field for one offensive snap, 196 defensive plays and 16 on special teams ... One of two players to see action on offense, defense and special teams in 2015 ... Recorded eight tackles on the season, including a sack ... Also had one forced fumble, two fumble recoveries and two quarterback hurries ... Had one tackle against West Virginia ... Got the start against Western Michigan and picked up one assisted tackle ... Registered two more assisted tackles against South Alabama ... Was named the defensive MVP of the GoDaddy Bowl after a huge game against Bowling Green ... Recorded four tackles, including a sack, and recovered two fumbles and had a quarterback hurry as the defense shut down the high-flying Falcons ... Made the Dean's List in the fall ... Had a sack in the Spring Game ... Made the school's honor roll in the spring.

2014-15: Made the transition from running back to tight end in the offseason . . . Started the first three games of the season at tight end before missing the remainder of the season due to a knee injury . . . Caught a pass at Georgia Tech for 8 yards . . . Returned a kickoff for 13 yards at Georgia Tech, the play on which he was injured . . . Member of the Eagle Honor Roll for spring 2015.

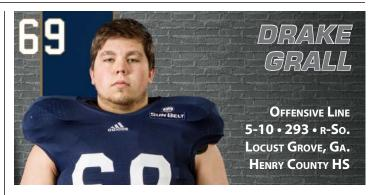
2013-14: Played in eight games . . . First collegiate carry helped set up a Younghoe Koo field goal early vs. Chattanooga . . . Scored first-career touchdown on 1-yard run vs. Furman . . . Finished the afternoon with 64 yards on 12 carries . . . Had back-to-back touchdown weeks with a score the following week vs. Western Carolina on a 2-yard score . . . Had a career-long rush of 49 yards against Elon with total of 86 yards on 11 attempts vs. Phoenix . . . Made third start against Florida at B-Back, and picked up 46 yards on 10 carries against Florida . . . Made the school's honor roll for his academic work in the spring.

2012-13: Redshirted ... Posted a 3.0 grade point average for spring 2013, one of 33 Eagle Football student-athletes with GPAs of 3.0 or above.

HIGH SCHOOL: Ranked as a three-star recruit by Rivals . . . Helped lead Savannah Christian to its first Class A State Title and 15-0 record in 2011 . . . Appeared in three-straight state championships . . . Part of a senior class that went 52-5 in their careers . . . Named Savannah Christian Prep's MVP in 2010 and 2011 . . . Region 3-1A Player of the Year for 2010 and 2011 . . . Earned all-county and all-region honors three straight seasons . . . Named all-state by the Georgia Sportswriters Association . . . Played all over the field on both defense and offense . . . Appeared at running back, wide receiver, tight end and safety . . . Rushed for 510 yards in 41 attempts and found the end zone 10 times his senior year . . . Lettered four times in football and served as team captain his senior year.

PERSONAL: Born Lanard Govan on September 2, 1993 in Charleston, SC ... Goes by "Nardo" ... Son of Lanard and Cynthia Govan ... Has one sibling, LaTusha Anderson.

MAJOR: Sport Management (graduated)



2015-16: Dressed for every home game, but did not play . . . A valuable member of the offensive scout team at the guard position . . . Made the school's honor roll for his academic work in both the fall and in the spring.

2014-15: Redshirted ... Member of the Eagle Honor Roll for spring 2015.

HIGH SCHOOL: Named First-Team All-Region 2-3A on offense and defense at Henry County High School in McDonough, GA ... Also lettered in golf and wrestling ... Finished sixth at the state wrestling tournament.

PERSONAL: Born Drake Thomas Grall on August 31, 1995 . . . Son of Tina and John Grall . . . Has four siblings: Ike, Ross, Lili Grall and Jason McDonald . . . Brother, Ross, played football at Appalachian State.

MAJOR: Mechanical Engineering



Treshman ... Scored a touchdown on his first



2015-16: Played in 12 games of the season, seeing action on 88 defensive snaps . . . Tallied six tackles on the season . . . Had one tackle against Western Michigan, Appalachian State and Texas State . . . Had two tackles against The Citadel . . . Had a solo stop in the Eagles' win over Bowling Green in the GoDaddy Bowl.

2014-15: Did not see game action.

2013-14: Played in five games.

2012-13: Redshirted ... Earned grade point average of 3.08 for Fall 2012.

HIGH SCHOOL: Three-year starter and team sack leader . . . Helped North Cobb advance to the Class 5A State Playoffs after a 5-5 regular season . . . Finished 2011 season with 64 tackles, including 19 tackles for loss and 10.5 sacks . . . Averaged 5.2 tackles per game his junior season . . . Rated as a three-star recruit by ESPN and a two-star recruit by Rivals . . . Cobb County Touchdown Club first team . . . Ranked as the 77th-best player in the state and the 91st-best defensive end . . . Served as team captain his junior and senior seasons.

PERSONAL: Born Herbert Lonzie Griffin III on September 3, 1993 in Atlanta, GA . . . Son of Tamiko and Herb Griffin . . . Has two younger siblings, Ty and Taj.

MAJOR: General Studies (graduated)



2015-16: One of two players to see action on offense, defense and special teams in 2015 ... Played in 11 games ... Was on the field for 42 offensive snaps, nine on defense and 101 on special teams ... Rushed nine times for 58 yards and a touchdown ... Had a long rush of 26 yards ... Totaled two tackles ... Recorded 4 yards rushing against West Virginia and South Alabama from his quarterback position ... Rushed for 14 yards against Idaho ... Had 36 yards on five attempts in the win over New Mexico State ... Saw extensive action on several special teams units in the second half of the season ... Registered a solo tackle in the win over Texas State ... Had a tackle against Bowling Green in the GoDaddy Bowl ... Moved to safety in the spring.

2014-15: Played in 11 games on special teams . . . Recorded six tackles (3u, 3a) . . . Had a season-high four tackles against Savannah State.

2013-14: Played in four games as a redshirt freshman . . . Scored a touchdown on his first collegiate carry against Savannah State . . . Totaled a season-best 71 yards on four attempts including his 31-yard score vs. Tigers.

2012-13: Redshirted.

HIGH SCHOOL: Played for Coach Chad Grabowski at Mount Dora High School in Mount Dora, FL ... Ranked as a three-star recruit by Rivals and ESPN ... Ranked as the 54th best player in the state ... Ranked No. 11 on the *Orlando Sentinel's* Central Florida Super60 list ... Named Lake County Offensive Player of the Year in 2010 ... First-Team All-Central Florida selection ... Earned all-state first-team quarterback and all-district honors in 2011 ... Received all-state honors twice, all-district, all-area, all-county and All-Central Florida three times ... Finished his career with 7,910 yards of total offense in three years at quarterback ... Rushed for 1,384 yards and 16 touchdowns his senior year ... Completed 99 passes for 1,328 yards and 11 scores through the air and made 45 tackles on defense ... Earned Offensive MVP honors at the Florida-Georgia War of the Border after helping Florida rally from a 23-point deficit ... Racked up over 3,000 yards of total offense his junior year and was named Offensive Player of the Year for Lake County.

PERSONAL: Born Vegas L. Harley on June 26, 1993 in Eustis, FL . . . Son of Jacqueline Tate and Greg Harley . . . Has six siblings.

MAJOR: General Studies



2015-16: Played in nine games as a true freshman . . . Was on the field for 86 offensive snaps and 35 special teams plays . . . Caught two passes for 46 yards on the season . . . Had an 11-yard reception against The Citadel . . . Registered two tackles on special teams in the loss at Appalachian State . . . Caught a 35-yard pass at Troy . . . Had one carry for 6 yards against Georgia.

HIGH SCHOOL: Earned all-state honors as a senior as a return specialist and picked up Athlete of the Year honors at Tift County High School ... Earned First-Team All-Region 1-6A as a junior ... Also lettered in track & field, winning the regional championship in the long jump and placing third at the state championships.

PERSONAL: Born Marquavius Malik Henry on April 16, 1997 in Tifton, GA . . . Son of Sabrina and Lionell Drayton . . . Has two brothers, Rashad Daniels and Montreal Henry.

MAJOR: Sport Management

MALIK HENRY'S CAREER RECEIVING STATS

Year	G-S	REC	NET	APC	TD	APG	LONG
2015	9-0	2	46	23.0	0	5.1	35 (TROY)
	9-0	2	46	23.0	0	5.1	35 (TROY)



2015-16: Played in 11 games . . . Was on the field for 13 offensive plays and 68 special teams plays . . . Tallied 65 yards on nine carries for the year . . . Had two tackles on special teams . . . Had one rush and a special teams tackle at Idaho . . . Had 15 rushing yards on four attempts against New Mexico State . . . Broke for a season-long 46 yards on one rush against South Alabama . . . Registered a tackle on special teams against both UL Monroe and Idaho . . . Was on late in the GoDaddy Bowl on kickoff coverage . . . Made the school's honor roll in the spring.

2014-15: Redshirted ... Member of the Eagle Honor Roll for spring 2015.

HIGH SCHOOL: Played one year at Pacelli Catholic before his final three seasons at Carver High ... Ran for 875 yards and helped Carver to a 12-1 record and third-straight region championship as a senior ... Honored with the "Best Back" award after that 2013 season ... Selected for the offensive captain award after gaining 531 yards as a junior ... Voted team captain in 2012 and 2013 ... Scored seven rushing touchdowns as a sophomore.

PERSONAL: Born Byron Noah Hickey on February 29, 1996 . . . Son of Byron and Sandra Hickey . . . Brother, Nico, was a four-year letterwinner for the Eagles from 2008-11.

MAJOR: Pre-Computer Science



2015-16: Played in two games ... Was on the field for five offensive snaps ... Saw late-game action against The Citadel and South Alabama on the offensive line.

2014-15: Redshirted.

HIGH SCHOOL: First-team all-state pick by the Oklahoma Coaches Association . . . Named District 6A-3 Offensive Lineman of the Year . . . Qualified for VYPE Mr. Football Honors . . . Two-year starter at offensive tackle . . . Graded out at 97 percent as a senior . . . Credited for 27 pancakes and allowed only one sack all season . . . Team totaled more than 2,500 yards passing and 2,500 yards rushing, averaging 37 points per game . . . Played defensive tackle as a freshman and was selected all-conference . . . Racked up 72 tackles . . . Team captain as a senior . . . Was on the track & field team, qualifying for the state meet in shot put and discus.

PERSONAL: Born Tristan D. Hill on August 22, 1995 ... Son of Jason and Kristi Hill ... Has three siblings: Jessica, Jalenn and Zack.

MAJOR: Exercise Science



2015-16: Joined the team as a walk-on in January . . . Went through all of spring practice.

HIGH SCHOOL: Played for Coach Shannon Tarvis at Mill Creek High . . . Finished in the top 10 in school history for career tackles and was a three-time member of the Leadership Council . . . Also ran track and played rugby . . . A member of the 4x400m state champion relay team in 2013 . . . His 4x100m relay team placed fourth in the state in 2013 . . . Was the state's leading scorer in rugby in 2013 as a flyhalf . . . Finished as his school's all-time leading scorer, leading his squad to a state runner-up finish in 2013.

PERSONAL: Born Brandon James Holley on December 12, 1994 in Miami, FL... Son of Richard and Cyndi Holley... Has four siblings: Ashley, Robbie, Josh and Kaitlyn.

MAJOR: Political Science



2015-16: Redshirted ... Moved to wide receiver in the spring.

HIGH SCHOOL: Tallied 1,244 career all purpose yards and three touchdowns at Buchholz High School along with two interceptions . . . Also lettered in track & field, winning district championships in 110m hurdles and triple jump.

PERSONAL: Born Naquan Alexander Malik Howard on August 19, 1997 in Gainesville, FL... Son of Alex Howard and Tameka Smith... Related to Terrence Brooks, Florida State alumnus and current free safety for Baltimore Ravens.

MAJOR: General Studies

MEET THE EAGLES



2015-16: A true freshman who played in all 13 games of the season, starting in eight of them ... Started the final six games of the season ... Saw action on 342 defensive snaps and 51 on special teams ... Recorded 30 tackles on the season (14u, 16a) ... Also had a forced fumble ... Rushed for 2 yards against Western Michigan on a fake punt attempt ... Recorded five tackles three times, against The Citadel, Georgia State and in the GoDaddy Bowl against Bowling Green ... Forced a fumble against The Citadel ... Registered three assisted tackles against Western Michigan ... Had two solo tackles against both New Mexico State and Appalachian State ... Recorded four tackles against South Alabama ... Fourteen of his 30 stops for the season came in the final three games ... Made the school's honor roll for his in both the fall and spring.

HIGH SCHOOL: Tallied 17 sacks over his career at Washington County High School . . . Recorded 75 tackles as a senior, and 60 as a junior with 26 total tackles for loss . . . Three-time All-Region 3-3A selection and twice named all-state and all-region . . . Played in 2014 Georgia-South Carolina Border War Game . . . Also lettered in basketball and weightlifting . . . Won a state championship on the basketball court . . . Graduated with honors, member of Foreign Language Honor Society.

PERSONAL: Born Logan Chayse Hunt on April 2, 1997 in Augusta, GA . . . Son of L.C. and Rita Hurst . . . Has three siblings.

MAJOR: Sport Management



2015-16: Was on his way to a big season before suffering an injury ... Played in nine games, starting five ... Was on the field for 309 offensive snaps ... Finished the season with 15 catches for a team-best 249 yards ... Had a tackle against West Virginia ... Totaled a team season-high 93 receiving yards against Idaho ... Broke his clavicle on a diving catch in that game and missed four games ... Returned against Troy and had one catch for 19 yards ... Recorded one more catch against both Georgia (28 yards) and South Alabama (6 yards) ... Recorded four catches for 57 yards against Georgia State ... Had a 17-yard catch in the Eagles' win over Bowling Green in the GoDaddy Bowl ... Made the school's honor roll for his academic work in both the fall and spring ... Caught an 18-yard touchdown pass from Favian Upshaw in the Spring Game.

2014-15: Started all 12 games as a sophomore . . . Led the team in caught passes with 23 for 312 yards . . . Scored three touchdowns via the air . . . Made five catches for 76 yards, including a 48-yard reception against South Alabama . . . Caught a season-long 68-yard pass for a score at Georgia Tech . . . Ran the ball three times for 29 yards including a season-long of 11 against Troy . . . Tallied 20 total points on the season with three touchdowns . . . Also added a two-

point conversion (reception) versus Georgia Tech . . . Member of the Eagle Honor Roll for spring 2015.

2013-14: Top receiver with 12 catches and 216 yards ... Caught three passes against The Citadel, including 45-yard reception from Kevin Ellison ... Totaled 73 yards in that game ... Had two receptions vs. Saint Francis (Pa.) and Appalachian State ... Caught three passes for 40 yards against Wofford with a long of 20 coming on the Eagles' final scoring drive ... Threw perfect 49-yard pass to Devin Scott against Samford ... Made the school's honor roll for his academic work in the spring.

2012-13: Redshirted . . . Made the school's honor roll for his academic work in the spring . . . One of 33 members of the Eagle Football team with GPAs of 3.0 or above.

HIGH SCHOOL: Served as team captain during his senior campaign . . . Finalist for *Spartanburg Herald* Player of the Year award . . . Selected to the Shrine Bowl All-Star Game . . . Two-time all-state and *Spartanburg Herald* All-Area Team Selection . . . Rewrote the Woodruff High School receiving records for both a single-season and career . . . Finished with 165 career receptions for 2,780 yards and 30 touchdowns . . . Named South Carolina Region 2-2A Player of the Year after recording 80 receptions for nearly 1,500 yards and 15 touchdowns his senior year . . . Had 63 receptions for 992 yards and 12 touchdowns as a junior.

PERSONAL: Born Bill Johnson III on February 22, 1993 in Greenville, SC ... Son of Bill and Paulette Johnson ... Has two siblings, Tyrone and Foster.

MAJOR: Sport Management (graduated)

BJ JOHNSON III'S CAREER RECEIVING STATS

Year	G-S	REC	NET	APC	TD	APG	LONG
2013	11-6	12	216	18.0	0	19.6	45 (CITADEL)
2014	12-12	23	312	13.6	3	26.0	68t (GT)
2015	9-5	15	249	16.6	0	27.7	36 (IDAHO)
	32-23	50	777	15.5	3	24.3	68t (GT)



2015-16: Did not see any game action \dots Redshirted \dots Made the school's honor roll for his academic work in both the fall and spring.

2014-15: Ran for the Georgia Southern Track & Field Club before joining the football team.

HIGH SCHOOL: Played four seasons for Coach Robby Pruitt at Coffee High . . . From 2009-2013, was a scholar-athlete (football, wrestling and track) . . . Earned letters in wrestling and track . . . A 2012 Region 1-AAAAA 152-pound champion . . . Part of the 2012 4x100m relay Region 1-AAAAA runner-up . . . State Region AAAAA Runner-Up Overall (track) . . . Ran the 100m dash in 10.86 . . . Finished in the top eight at the GHSA Region AAAAAA State Wrestling Meet . . . Placed third at the 2013 Region 1-AAAAAA Wrestling Meet .

PERSONAL: Born George Diontray Johnson Jr. in Douglas, GA . . . Son of Daisy McRae-Wilcox and Arlando Wilcox, as well as George Johnson Sr. . . . Has three sisters: Kiara Nixon, Jayla Hurd, and Shadasia Wilcox, and four brothers: Zayvion, Ijon, Isaiah and Tazmier Johnson.

MAJOR: Health Education and Promotion



2015-16: Played in all 13 games, starting two ... Was on the field for 395 defensive snaps ... Registered 39 tackles on the season (17u, 22a) ... Included in that total was 6.5 tackles for loss and 3.0 sacks ... Also had a fumble recovery and five pass breakups ... Earned the start against Idaho and Georgia State ... Recorded a tackle in every game ... Had eight tackles, including three for loss, against Appalachian State ... Registered one sack in the contests against New Mexico State, Appalachian State and Georgia ... Had six tackles in the win over Idaho ... Recorded four tackles against Troy, The Citadel and Georgia ... Had two stops, including one for a loss, against Georgia State ... Was credited with two tackles and a quarterback hurry in the GoDaddy Bowl win over Bowling Green ... Had a tackle for loss in the Spring Game.

2014-15: Played in 10 games with starts at tackle against Georgia State, Troy and Texas State ... Had 25 tackles (8u, 17a) on the season ... Had a season-high four tackles against Savannah State, Georgia State and UL Monroe ... Totaled 3.5 tackles for loss with a season-high 1.0 against Troy and UL Monroe ... Included in that total is 3.0 sacks with 1.0 against Troy and UL Monroe ... Blocked a kick against Savannah State ... Member of the Eagle Honor Roll for spring 2015.

2013-14: Played in four games . . . Credited with three assisted tackles on the year despite being hampered by injury . . . Recorded three tackles and a sack in the Blue-White spring scrimmage.

2012-13: Redshirted . . . Saw limited action in spring 2013 while recovering from injury.

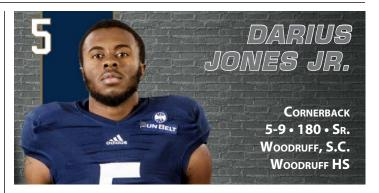
HIGH SCHOOL: First-team all-region tight end in 2011 and second-team all-region defensive line in 2010 . . . Earned a spot on *Statesboro Herald's* All-Area Team in 2011 . . . Southeast Bulloch's Player of the Year in 2010 . . . Ranked as the 197th player in the state and the 250th-best player at his position . . . Played both sides of the ball and a multitude of positions . . . Fought through injuries his junior year and finished strong to lead the team in tackles his senior season with 129 stops . . . 2011 Region 3-2A discus champion and placed fourth in the state . . . Also lettered in basketball and track & field . . . Won the State 3A weight belt and finished sixth in 2011 3-2A discus.

PERSONAL: Born Ingram Jamal Johnson on May 15, 1994 . . . Son of David and Sophia Johnson . . . Two older siblings currently attend Georgia Southern.

MAJOR: Recreation

JAMAL JOHNSON'S CAREER DEFENSIVE STATS

YEAR	G-S	U	A	TT	TFL	SKS	INT	PBU	QH	BLK	FR-FF
2013	4-0	0	3	3	0.0-0	0.0	0	0	0	1	0-0
2014	10-3	8	17	25	3.5-26	3.0-24	0	1	2	0	0-0
2015	13-2	17	22	39	6.5-28	3.0-20	0	0	5	0	1-0
	35-25	25	42	67	10.0-54	6.0-44	0	1	7	1	1-0



2015-16: Played in all 13 games, starting nine . . . Earned nine starts on the year, mostly at the nickel position. . . Totaled 32 tackles (22u, 10a) on the season, including 2.0 tackles for loss for 7 yards . . . Also had two interceptions and four pass breakups . . . Had at least one tackle in all but one game . . . Had a career-high seven tackles against West Virginia . . . Had one interception against both UL Monroe and South Alabama . . . Had four tackles against New Mexico State, Appalachian State and Western Michigan . . . Had two tackles in the Eagles' win over Bowling Green in the GoDaddy Bowl . . . Made the school's honor roll in the spring.

2014-15: Played in 12 games with seven starts . . . Had 27 tackles, including 22 solo . . . Had six tackles against UL Monroe . . . Had three games with four tackles: at NC State, at South Alabama and at New Mexico State . . . Tallied his first career interception with a pick at Georgia State . . . Recorded four passes broken up, two against Appalachian State . . . Member of the Eagle Honor Roll for spring 2015.

2013-14: Played in 10 games ... Recorded season-best five tackles against Western Carolina ... Added two solo tackles vs. Elon, Furman and Savannah State ... Had three total tackles at Appalachian State and a quarterback hurry ... Forced a fumble at Samford and credited with a pass breakup against Saint Francis (Pa.) ... Had two pass breakups in Blue-White spring scrimmage.

HIGH SCHOOL: An all-state selection as a senior with two-time all-area and all-region honors to his name ... Recorded 94 tackles with 14 pass breakups and an interception in his final season ... Returned a punt for a touchdown ... Had 91 tackles and 19 pass breakups with five interceptions as a junior ... One of those PBUs was a critical effort as he broke up a potential game-winning pass vs. Newberry to help Wolverines advance in the playoffs ... Registered 56 tackles with four interceptions and 10 PBUs as a sophomore ... Won MVP honors at SCVarsity All-State Combine in 2012, recording best 40 time (4.39) and vertical jump (37 inches) at the camp ... Spartanburg County champion in 100m dash with 10.5 best time in that event ... Also competed in long jump with 21'6" measurement ... Eagle teammate BJ Johnson played for Woodruff from 2008-11.

PERSONAL: Born Darius Darnell Jones Jr. on December 17, 1994 in Woodruff, SC ... Son of Gloria Green and Darius Jones ... Uncle, Derek Jones, now an assistant football coach at Duke, earned four letters as a cornerback at Ole Miss and played in the Canadian Football League ... Relative Eric Young played collegiately at Tennessee and played in the NFL with the Cleveland Brown, the St. Louis Rams and the San Diego Chargers.

MAJOR: Sport Management

DARIUS JONES' CAREER DEFENSIVE STATS

YEAR	G-S	U	Α	TT	TFL	SKS	INT	PBU	QH	BLK	FR-FF
2013	10-0	12	7	19	0.0-0	0.0-0	0	1	1	0	0-1
2014	12-7	22	5	27	0.0-0	0.0-0	1	4	0	0	0-0
2015	13-9	22	10	32	2.0-7	0.0-0	2	4	0	0	0-0
	35-16	56	22	78	2.0-7	0.0-0	3	9	1	0	0-1



2013 - SoCon All-Freshman Special Teams

2015-16: Played in 10 games . . . Kicked off 67 times with 45 touchbacks . . . Was 7-for-9 on field goals . . . Started kickoff duties in the win over Idaho Began kicking field goals against Texas State . . . Made all 28 extra points on the season . . . Made all three field goals in the win over Texas State . . . Had a season-long 48 yard field goal made to take the lead late at Georgia . . . Made all eight PATs in the GoDaddy Bowl win over Bowling Green . . . Made the school's honor roll for his academic work in the fall . . . Connected on a 37-yard field goal in the Spring Game . . . Made the Dean's List in the spring.

2014-15: Kicked in 12 games, predominantly as the kickoff specialist . . . Delivered 71 kickoffs with 24 touchbacks and just three landing out of bounds . . . Went 6-of-7 on extra point attempts with a perfect 5-for-5 performance against Savannah State . . . Member of the Eagle Honor Roll for spring 2015.

2013-14: SoCon All-Freshman Special Teams selection as voted on by the league's coaches ... Used strong leg to hit 49-yard field goal at Elon to give Eagles at 17-6 lead at the half ... Finished the season with five field goals and 25 PATs for 40 points, third on the Eagles' scoring list ... Connected on a 38-yard field goal, his first collegiate attempt vs. Saint Francis (Pa.) ... Hit three field goals, (32, 40, 26) with two in fourth quarter, vs. Chattanooga to help secure the Eagles' 23-20 win over Mocs ... Voted Special Teams Player of the Week by both the Southern Conference and SouthernPigskin.com after that victory ... Made the school's honor roll for his academic work in the fall and spring ... Member of the Sun Belt Conference Academic Honor Roll for 2013-14.

HIGH SCHOOL: First-Team All-Big North League kicker all four years at Ridgewood High School ... As a senior was 32-32 in PATs with six field goals and a long of 41 ... Recorded touchbacks on 47 of 50 kickoffs with 26 going out of the end zone ... Scored 151 points in kicking game over four-year career ... Won team MVP honors as a senior ... All-county first-team pick as a kicker and first team All-Northern New Jersey as a defensive back as a senior ... Led Maroons with six interceptions in 2012 ... Registered 59 tackles and nine pass deflections as a defensive back ... Selected as North kicker for New Jersey North vs. South All-Star game ... Named to North squad for Chesapeake Bowl All-Star game in Maryland ... As a junior, earned All-Bergen County second team recognition as at placekicker ... Awarded Freshman of the Year honors as a member of the Ridgewood track team and won three letters during his high school career ... Competed in high jump, long jump, triple jump and javelin ... Named all-county honorable mention as a junior in high jump and javelin.

PERSONAL: Born Younghoe Koo on August 3, 1994 in Seoul, South Korea ... Son of Seungmae Choi and Hyunseo Koo.

MAJOR: Logistics/Intermodal Transportation

YOUNGHOE KOO'S CAREER KICKING STATS

YEAR	G	PAT	FG	LONG	KO	TB
2013	10	25-28	5-6	49 (ELON)	3	1
2014	11	6-7	0-0	-	71	24
2015	10	28-28	7-9	48 (UGA)	67	45
	31	59-63	12-15	49 (ELON	141	70



2015-16: Redshirted . . . Had a tackle for loss in the Spring Game.

HIGH SCHOOL: Tallied 180 tackles over junior and senior seasons at Norcross High School . . . Selected to 2014 Florida-Georgia High School All-Star Game . . . First Team All-Region 7-6A . . . Second-team all-county . . . Won state championships in 2012 and 2013 . . . Also lettered in basketball.

PERSONAL: Born JeanBaptiste Kouassi III on October 23, 1996 in Atlanta ... Son of Yvonne and JeanBaptiste Kouassi.

MAJOR: Exercise Science



2015 - All-Sun Belt Second Team

2015 - All-Sun Belt Second Team (Phil Steele)

2015-16: Started all 13 games at center position . . . A second-team all-conference honors for his stellar play this season . . . Was on the field for 831 offensive snaps . . . Made his first career start at West Virginia, playing 66 snaps . . . Played 85 snaps in the win at UL Monroe . . . Was in for 78 snaps in the win at Troy . . . Had a big game in the Eagles' win over Bowling Green in the GoDaddy Bowl as GS scored eight touchdowns . . . A vital part of the nation's leading rushing attack . . . Made the school's honor roll in the spring.

2014-15: Played three games . . . Helped create holes for the Eagle running game that ran for 564 yards against Savannah State and 613 against Georgia State . . . Earned Dean's List in spring 2015 . . . Member of the Eagle Honor Roll for 2014-15 . . . Member of the Sun Belt Conference Academic Honor Roll for 2014-15.

2013-14: Saw action in five games, including the 2013 opener when Eagles ran for an NCAA Division I season best of 576 yards . . . Earned Dean's List in Fall 2013.

HIGH SCHOOL: Started playing football as a sophomore in high school and drew attention from recruiters as a junior after taking over starting role ... Member of the Region 7-A All-Offensive first team and All-Gwinnett County first team ... Selected to play in the 2012 Georgia North/ South All-State football game ... Also played in the 2012 Gwinnett All-County football game ... Earned a blocking grade of 90 percent with 94 pancakes in 2012 ... Helped lead North Gwinnett to 11-2 record in 2012 with a 7-1 mark in 7-6A Region play and average 32.8 points

scored per game . . . Ranked fourth in the state of at his position and in the top 100 nationally by MaxPreps ... Ranked the No. 39 center by 247Sports ... Played basketball as a freshman.

PERSONAL: Born Nam Kyu Kwon on September 30, 1994 in Seoul, South Korea ... Son of Bruce Kwon and Anna Moon ... Goes by "Andy" ... Has one sister, Ashley.

MAJOR: Sport Management



2015-16: Redshirted ... Dressed for several games early on in the season ... Made the school's honor roll for his academic work in the fall.

HIGH SCHOOL: Won the Senators' Player of the Year Award at Fletcher High School . . . Tallied 115 tackles and eight interceptions as a senior with seven interceptions and 86 tackles as a junior . . . Also lettered in basketball and track & field.

PERSONAL: Born Jessie Maurice Liptrot on January 27, 1997 in Jacksonville, FL . . . Son of Vertima Noble . . . Has an older brother, Cortez Noble, and a younger sister, Tamara Liptrot.

MAJOR: Justice Studies



2015-16: Played in five games, starting two ... Was on the field for 116 offensive snaps ... Earned the start in the season opener against West Virginia at left tackle . . . Started against Western Michigan, but suffered an ankle injury . . . Played sparingly the remainder of the season ... Saw action against New Mexico State, Texas State and South Alabama.

2014-15: Named All-Conference NorCal at Feather River College in Quincy, CA.

2013-14: Played freshman season at Feather River College.

HIGH SCHOOL: Earned all-conference and all-league honors at Las Vegas High School in Las Vegas, NV.

PERSONAL: Born Max A. Magaña on September 9, 1994 in Orange County, CA . . . Son of Patricia Leon and Maximo Magaña . . . Has two siblings, Jocelyn and Arnulfo Magaña.

MAJOR: General Studies



2015-16: Joined the team as a walk-on in January . . . Went through all of spring practice with the Eagles.

2014-15: Was not with the program.

HIGH SCHOOL: Played at East Coweta High and finished his career at Sandy Creek . . . As a senior, had 55 tackles, an interception, two fumble recoveries and a pass break-up from his linebacker spot ... Named All-Region 4A honorable mention ... In 2012 at East Coweta, had 92 total tackles, including a pair of sacks, two forced fumbles and a fumble recovery from his defensive end spot ... Earned second-team all-region honors that year ... Also played baseball and wrestled ... A member of the National Honor Society.

PERSONAL: Born Tristan Kade Mann on June 2, 1997 in Birmingham, AL . . . Son of Jason and Savann Mann . . . Has two younger brothers, Troy and Magnus . . . Has two uncles who played football at Alabama and his grandfather, M.H. Trimble, played at Texas A&M.

MAJOR: Biology



2015-16: Redshirted . . . Dressed for several games early in the season.

HIGH SCHOOL: Made 29 catches for 629 yards as a senior with 64 tackles and four interceptions on defense as a senior for Chattahoochee High School ... Second-team all-state and First-Team All-Bi-City as a senior . . . Named Chattahoochee High School Offensive Player of the Year as a sophomore.

PERSONAL: Born Christian L. Matthew on October 26, 1996 in Miami, FL . . . Son of Theresa and Efren Matthew ... Has three siblings.

MAJOR: Business Finance



2015-16: Redshirted.

HIGH SCHOOL: Played four seasons at West Forsyth High School in Cumming, GA ... Named First-Team All-Region 6-6A and all-county at quarterback as a junior and senior ... Named Offensive Player of the Year by *Forsyth County News* as a junior ... Passed for 2,100 yards with 17 touchdowns while running for 900 yards and 13 touchdowns as a senior ... Also threw for 2,300 yards, 15 touchdowns through the air as well as 1,000 yards and 12 touchdowns on the ground ... Played wide receiver as a freshman and sophomore ... Also played baseball, earning first-team all-region 6-6A three straight years.

PERSONAL: Born John Hampton McConnell on September 4, 1996 in Atlanta . . . Son of Bobby and Katie McConnell . . . Has a younger brother, Heath.

MAJOR: Pre-Business



2015-16: Joined the program in March as a walk-on . . . Went through a majority of spring practice . . . Made the Dean's List in the spring.

2014-15: Was not with the program.

HIGH SCHOOL: Played for Coach Howie DeCristofaro at Milton High ... Named the 2012 Fulton County Kicker of the Year ... Was 49 for 49 on extra points as a senior.

OF NOTE: Joined the U.S. Marine Corps as a reservist right out of high school and did not even walk at graduation so he could attend boot camp ... Spent 15 months training at Parris Island, Camp Lejeune, Pensacola and Camp Pendleton as an aviation technician ... Upon graduation, returned home and checked in to his unit in Warner Robins, GA, to work on the electrical systems in the Huey and Cobra helicopters ... While doing that, was attending classes as a mechanical engineer at GS ... Is currently a Corporal in the U.S. Marines Ready Reserve.

PERSONAL: Born Christopher Patrick Mills on September 7, 1994 in Honolulu, HI . . . Son of Maura and Tim Mills . . . Father was stationed in Hawaii serving with the U.S. Navy when he was born . . . Moved to Georgia when he was 12 . . . Has two older brothers, Daryl and Stephen . . . Brother, Stephen, graduated from Georgia Southern ROTC program and is an officer in the Army National Guard.

MAJOR: Economics



2015-16: Redshirted.

HIGH SCHOOL: Played three seasons at Hillgrove High School, tallying more than 1,300 yards of total offense . . . Named honorable mention all-county as a senior . . . Also lettered in basketball as a freshman . . . Member of the Honor Roll.

PERSONAL: Born Eric Shawn Montgomery on March 26, 1997 in Spring Valley, NY ... Son of Kevin and Gina Montgomery ... Has an older sister, Tiffany.

MAJOR: Exercise Science



2015-16: Played in five games . . . Was on the field for one defensive snap and 79 special teams plays . . . Had one tackle for loss in the game against The Citadel . . . Had one solo tackle against the University of Idaho . . . Made the school's honor roll for his academic work in the fall.

HIGH SCHOOL: An all-state honoree as a senior at Creekside High School . . . Named Defensive Player of the Year as a senior, and was a part of the Seminoles' 2013 5A GHSAA State Championship . . . Also lettered in track, winning a state championship in 4x100m relay . . . Member of the Honor Roll . . . Won the Coca-Cola Golden Helmet Award in 2015 for Academic Excellence.

PERSONAL: Born Joshua Gerrod Moon on May 18, 1997 in Atlanta . . . Son of Erick Gerrod and Janice Moon . . . Has five siblings . . . Father played football at Alcorn State, and was named to the program's Top-50 all-time players in 2014.

MAJOR: Sport Management



2015-16: Redshirted.

HIGH SCHOOL: Caught 112 passes on offense over his three seasons at The Bolles School ... Given the Eileen Liesegang Award for "contributing the most spirit on the football team" ... Also lettered in track & field.

PERSONAL: Born Tyrell D. Moorer on February 12, 1997 in Miami, FL . . . Son of Denita and Godfrey Moorer Jr.

MAJOR: Biology



2015-16: Played in eight games . . . Totaled seven tackles (3u, 4a) on the season . . . Was on the field for 49 defensive snaps and 18 special teams plays . . . Recorded a season-high five tackles in the win at home over The Citadel ... Had a tackle against both New Mexico State and South Alabama.

2014-15: Redshirted.

HIGH SCHOOL: Played safety for the Lions of Peachtree Ridge High School.

PERSONAL: Born Roderick J. Murray on November 15, 1994 in Tampa, FL ... Son of Monigue and Rod Murray . . . Has one younger sibling, Malik.

MAJOR: Information Technology



2015-16: Played in 11 games, starting four . . . Earned the starting nod in the final three games ... Started against New Mexico State, South Alabama, Georgia State and Bowling Green at the right guard position . . . Was on the field for 310 offensive snaps and 55 special teams plays ... Played 69 snaps in the win over New Mexico State ... Was in for 63 snaps against South Alabama . . . Started in the GoDaddy Bowl for the win over Bowling Green as the Eagles scored eight touchdowns ... A big part of the nation's leading rushing offense.

2014-15: Redshirted ... Graduated early from high school and joined the Eagles in January 2014.

HIGH SCHOOL: Three-year letterman helped lead Norcross to back-to-back state championships with a 13-2 overall record and 7-1 mark in 2013 and perfect 15-0 record in 2012 ... The Blue Devils ran off 12 straight wins and advanced to the championship game, then scoring 31 unanswered points for the win . . . Honored as the Offensive Player of the Year for the offensive line . . . Started in the last 30 games for the Blue Devils on the offensive line and led the team in pancake blocks (42) and grade percentage ... Named the offensive player of the week six times . . . First-team all-state selection by the Georgia Sportswriters Association and placed on the All-Region 7 first team by the state's coaches.

PERSONAL: Born Ryan D. Northrup on September 29, 1995 . . . Son of Robert and Dixie Northrup . . . Has two older sisters, Amanda and Nicole, who both competed for the West Georgia women's tennis program.

MAJOR: Sport Management



2015-16: Played in eight games along the offensive line ... Was on the field for 48 offensive snaps and 11 special teams plays . . . Saw brief action against West Virginia, Western Michigan and The Citadel . . . Played a season-high 18 snaps in the win over New Mexico State.

HIGH SCHOOL: Tallied more than 200 career pancake blocks at Robert E. Lee High School ... Earned second team all-state honors as a senior along with all-county, All-First Coast and team MVP awards ... Also lettered in basketball and track & field.

PERSONAL: Born Curtis Paul Rainey on December 9, 1996 in Jacksonville . . . Son of Pamela and Pernell Rainey . . . Has three siblings, Davin Rainey, Lamon Rainey and Mikhail Coker.

MAJOR: Pre-Business



2015 - All-Sun Belt Conference Honorable Mention 2014 - All-Sun Belt Conference Newcomer Team

2015-16: Played in all 13 games . . . Earned honorable mention honors from the Sun Belt Conference . . . Carried the ball 165 times for 816 yards and 13 touchdowns . . . Also had four receptions for 14 yards . . . Was on the field for 348 offensive snaps . . . Scored a touchdown in 11 of the Eagles' 13 games, including at least one in each of the final nine contests . . . Rushed 10 times for 28 yards at West Virginia . . . Had 42 yards rushing and a score against Western Michigan . . . Rushed for 60 yards and a touchdown against The Citadel . . . Ran for 64 yards at Idaho . . . Rushed 13 times for 98 yards and two touchdowns at UL Monroe . . . Had two more touchdowns against New Mexico State, rushing for 85 yards . . . Also had a 4-yard reception . . . Had 58 yards rushing and a score at Appalachian State . . . Carried the ball 17 times for 69 yards and a score against Texas State . . . Ran 19 times for 82 yards and a touchdown in the win at Troy . . . Had a touchdown against Georgia and another against South Alabama, rushing for 85 yards . . . Scored a touchdown against Georgia State . . . Scored the first touchdown in Georgia Southern bowl history with an early score against Bowling Green in the GoDaddy Bowl . . . Finished the game with 44 yards rushing in the win . . . A big part of the nation's leading rushing attack.

2014-15: Played in all 12 games off the bench . . . Ran 148 times for 691 yards with 12 touchdowns . . . Had a season-best 18 carries for 136 yards in the win at New Mexico State . . . Ran for 98 yards against Idaho and 92 at Georgia State . . . Scored a touchdown in each of the final 10 games of the year . . . Season-long rush came at New Mexico State with a 46-yard run Caught six total passes for 100 yards, including a career-long of 38 against UL Monroe.

2013-14: Redshirted due to injury ... Made the move from quarterback to running back in spring 2014.

HIGH SCHOOL: The Cincinnati Enquirer Player of the Year and First-Team All-Ohio . . . The AP Cincinnati Area Division I Offensive Player of the Year . . . A first-team all-state and All-Greater Miami Conference pick . . . Earned All-Southwest Ohio honors . . . Rushed for 1,510 yards and 18 touchdowns while throwing for 1,646 yards and 15 TDs . . . As a senior, helped lead Colerain to an undefeated regular season, No. 13 national ranking and No. 2 ranking in the state of Ohio . . . As a junior, had four games with 300-plus rushing yards and 300-plus passing yards . . . Selected to represent Colerain in North/South All-Star Classic, the longest-running high school all-star game in the United States.

PERSONAL: Born Alfred C. Ramsby Jr. on December 14, 1994 ... Nickname "L.A." stands for "Little Al" ... Parents are Alfred Ramsby Sr. and Latoya Cannon.

MAJOR: Sport Management

L.A. RAMSBY'S CAREER RUSHING STATS

Year	G-S	ATT.	NET	APR	TD	APG	LONG
2014	12-0	148	691	4.7	12	57.6	46 (NMSU)
2015	13-0	166	820	4.9	13	63.1	46t (USA)
	25-0	314	1511	4.8	25	60.4	46 (twice)

I A RAMSRY'S CARFFR RECEIVING STATS

L.A. IVA	ווא) כ ו טכוווו	LLIN NECLI	ואוכ טוווי	,			
Year	G-S	REC	NET	APC	TD	APG	LONG
2014	12-0	6	100	16.7	0	8.3	38 (ULM)
2015	13-0	4	14	3.5	0	1.1	5 (CITADEL)
	25-0	10	114	11.4	0	4.6	38 (ULM)



2015-16: Redshirted ... Made the school's honor roll in the spring.

HIGH SCHOOL: Played one season at South Gwinnett for Coach John Small ... The 2014 Student-Athlete of the Year ... Had one touchdown catch.

PERSONAL: Born Colby Ransom in Dunwoody, GA . . . Son of William Ransom and Kisha Lane . . . Has three siblings: Kamil, Kende and William Ransom Jr.

MAJOR: Logistics/Intermodal Transportation





2015-16: Played his second season at ASA for Coach Chris Boden . . . Played in eight games as a sophomore . . . Recorded 23 tackles, including 1.5 sacks and 7.0 tackles for loss . . . Had an interception from his defensive line position \dots Enrolled at Georgia Southern in January 2016.

2014-15: Played at ASA in New York ... Played in five games, recording 15 tackles and two sacks.

2013-14: Redshirted while at Duquesne University.

HIGH SCHOOL: Played at St. Anthony High for Coach Sean Fallon . . . The 2012 HCIAL White Division Defensive Player of the Year ... Racked up 18 sacks and 63 total tackles ... Also forced two fumbles and had a pair of fumble recoveries, helping lead St. Anthony to the NJSIAA, Non-Public, Group 1 semifinals . . . Was a four-year starter at right guard and defensive end . . . Was named All-Hudson County, HCIAL All-Conference White Division First-Team Offense and Defense and White Division Defensive Lineman of the Year after totaling 50 tackles, including 12 sacks as a sophomore ... Turf toe and a knee injury helped limit him to five sacks as a junior ... Helped Team New Jersey to a 14-7 overtime win over Team New York in the NY vs. NJ High School Football Classic in June of 2013 ... Signed with Duquesne out of high school.

PERSONAL: Born Darius Montana Roper on October 22, 1993 in Jersey City, NJ ... Son of Omar Charlton and Tracy Roper . . . Has two older siblings, Jaime and James . . .

MAJOR: General Studies



2015-16: Played in all 13 games ... Totaled four stops on the season ... Was on the field for 52 defensive snaps and 124 special teams plays . . . A versatile special teams player . . . Had two tackles against The Citadel ... Registered one tackle against both Troy and South Alabama ... Made the school's honor roll for his academic work in the fall and the Dean's List in the spring.

2014-15: Played in all 12 games ... Had 13 tackles on the season ... Forced a fumble against Savannah State ... Recovered fumbles against Savannah State and Troy ... Earned Dean's List in spring 2015 ... Member of the Eagle Honor Roll for 2014-15 ... Member of the Sun Belt Conference Academic Honor Roll for 2014-15.

2013-14: Did not see game action . . . Made the Dean's List in the spring.

2012-13: Redshirted at Morehead State before transferring to Georgia Southern.

HIGH SCHOOL: Picked off two interceptions his freshman and sophomore years ... Credited with 46 solo tackles as a junior and senior for the Mustangs with an interception each year . . . Blocked three field goals as a junior and picked up two fumble recoveries with one force fumble his junior year ... Earned the MVC – Most Valuable Cornerback – Award ... Honored as the player of the month twice as an upperclassman.

PERSONAL: Born Rayquan S. Sam on May 29, 1994 in St. Croix, Virgin Islands.

MAJOR: Logistics/Intermodal Transportation (graduated)



2015-16: Played in all 13 games, starting 11 . . . Was on the field for 416 defensive snaps . . . Totaled 23 tackles (7u, 16a), including 1.5 tackles for loss ... Had one quarterback hurry ... Recorded at least one tackle in 11 games . . . Had a season-high five tackles at Appalachian State . . . Registered four tackles in the win over New Mexico State . . . Recorded three tackles at Georgia . . . Was strong in the GoDaddy Bowl, recording two stops against Bowling Green as the Eagles shut down the high-powered offense . . . Had a tackle for loss in the Spring Game.

2014-15: Played 11 games ... Had 10 tackles (6u, 4a) ... Tallied three tackles against NC State and South Alabama.

HIGH SCHOOL: A three-year starter and Associated Press all-state honorable mention selection for the Wildcats . . . Earned all-region accolades in back-to-back years . . . Won the Wright Bazemore Defensive MVP Award from the Valdosta Touchdown Club ... Named to South squad for North-South All-Star game . . . Selected to play for Georgia All-Stars in "Border Wars" game vs. Florida All-Stars . . . Made key play to halt Florida All-Stars on third-and-1 conversion.

PERSONAL: Born Darrius M. Sapp on January 24, 1996 ... Son of Ivory Sapp ... Has two siblings, older brother Dontavis, who played linebacker at Tennessee and signed with the Dallas Cowboys in 2014, and younger sister, Zendeshia.

MAJOR: General Studies

DARRIUS SAPP'S CAREER DEFENSIVE STATS

YEAR	G-S	U	Α	TT	TFL	SKS	INT	PBU	QH	BLK	FR-FF
2014	11-0	6	4	10	0.0-0	0.0-0	0	0	0	0	0-0
2015	13-11	7	16	23	1.5-3	0.0-0	0	0	1	0	0-0
	24-11	13	20	33	1.5-3	0.0-0	0	0	1	0	0-0



2015-16: Played in 11 games, mostly on special teams . . . Saw action on 38 offensive snaps and 47 special teams plays ... A wing blocker on the PAT and field goal teams ... Made the Dean's List in the fall.

2014-15: Redshirted ... Named Dean's List in spring 2015 ... Member of the Sun Belt Conference Academic Honor Roll for 2014-15.

HIGH SCHOOL: Twice named All-Region 4-4A at Jonesboro High School and earned a spot in the East vs. West All-Star Game . . . Also lettered in basketball, soccer and track & field . . . Graduated with honors.

PERSONAL: Born Isaiah Seise on March 22, 1996 in Queens, NY . . . Son of Angle A. and Yveta Seise . . . Has three older siblings.

MAJOR: Electrical Engineering





2015-16: Did not see game action ... Dressed for every home game ... Made the Dean's List in the fall ... Made the President's List in the spring for a perfect 4.0 GPA.

2014-15: Did not see game action ... Earned President's List in spring 2015 and Dean's List in fall 2014 . . . Member of the Eagle Honor Roll for 2014-15 . . . Member of the Sun Belt Conference Commissioner's List for 2014-15.

2013-14: Redshirted ... Earned Dean's List in fall 2013 and spring 2014... Member of the Sun Belt Conference Commissioner's List for 2013-14.

HIGH SCHOOL: Helped Lassiter win 5-6A region championship with a 10-0 record and earn a No. 1 ranking in the state during the regular season . . . Selected for the Cobb All-Star Game . . . Earned multiple recognitions as Special Teams Player of the Week . . . Ranked the 16th-best long snapper by Kohl's Professional Camps ... Awarded the FCA True Champion Award at the 2012-13 at the Trojans' Football banquet ... Elected team captain as a senior.

PERSONAL: Born Nicholas Cammack Sewak on March 14, 1995, in Athens, OH, before moving to Statesboro, GA, in 1997 ... Youngest of three ... Brother, Michael-Robert, graduated from Georgia Tech in 2013 and sister, Olivia, graduated from the Fashion Institute of Technology ... Parents are Robin and Mike Sewak, former Eagle head football coach and current Georgia Tech offensive line coach . . . Both parents are Georgia Southern alumni as mother earned an undergraduate degree and father earned a master's degree from Georgia Southern.

MAJOR: Sport Management (graduated)



2015-16: Played against New Mexico State and South Alabama.

2014-15: Redshirted . . . Moved from defensive back to wide receiver after spring of 2015.

HIGH SCHOOL: Tallied 35 tackles and an interception as a senior along with 1,000 yards rushing ... Also lettered in track & field ... Member of the A-B honor roll.

PERSONAL: Born Troy Lynn Stewart on August 10, 1996 in Atlanta ... Son of Terrance Stewart and India Harris-Stewart . . . Has two siblings, Terrance and Tariq.

MAJOR: Construction Management



2015-16: Played in seven games at Georgia Tech, making seven starts . . . Caught 12 passes for 178 yards and two touchdowns . . . Started vs. Alcorn State . . . Caught a 19-yard touchdown pass, the first score of college career . . . Had a team-high three catches for 45 yards and 30-yard touchdown vs. Tulane . . . Recorded a 10-yard reception at Notre Dame . . . Missed the Duke and UNC games due to injury . . . Started at Clemson, catching one pass for 3 yards . . . Caught two passes for 43 yards vs. Pitt . . . Caught a career-high four passes for 58 yards at Virginia . . . Left the Georgia Tech team in November 2015 . . . Graduated in May 2016 and transferred to Georgia Southern, where he is immediately eliqible to play.

2014-15: Played in all 14 games at Georgia Tech, making eight starts . . . Had seven receptions for 45 yards . . . Was one of only two players to catch a pass in the Orange Bowl . . . Caught two passes for 11 yards in Tech's win over Mississippi State . . . Had one catch for 5 yards vs. Duke . . . Hauled in two catches for 14 yards vs. Miami . . . Had two receptions for 15 yards against Wofford in the season opener.

2013-14: Played in all 13 games at Georgia Tech and started 11 times . . . Had 10 receptions for 211 yards (21.1 yards per reception), helping Georgia Tech lead the nation in yards per pass completion . . . Had two rushing attempts for 19 yards . . . Got his career off to fantastic start with three receptions for 79 yards in season opener vs. Elon . . . Hauled in a 49-yard reception at BYU . . . Had three receptions for 24 yards and an 11-yard rushing attempt at Clemson . . . Caught two passes for 23 yards vs. Georgia.

2012-13: Redshirted at Georgia Tech.

HIGH SCHOOL: Played for Coach Steve Pennington at Statesboro High ... Rated with three stars and ranked No. 85 at safety position by Scout ... Played both sides of ball ... Totaled over 1,400 yards of total offense and scored 13 touchdowns ... A first-team all-region pick ... Played in Georgia North-South All-Star Game.

PERSONAL: Born Micheal Wayne Summers Jr. on January 24, 1994 in Augusta, GA . . . Son of Micheal and Vivian Summers . . . Has one sister, Jasmyne . . . Father played football at South Carolina State (1984-88) and in the NFL for the Colts (1988-89).

MAJOR: Business Administration (graduated; GT); Higher Education (Master's; GS)





2015-16: Played in one game, coming against The Citadel . . . Played five snaps . . . Injured his shoulder and had surgery . . . Granted a medical hardship waiver.

HIGH SCHOOL: Won a state championship as a freshman at The Bolles School in Jacksonville, FL . . . Ranked No. 1 long snapper nationally by Ray Guy ProKicker.com . . . Also lettered in track & field and basketball . . . Three-time all-state performer in track & field and a state champion in discus in his sophomore season.

PERSONAL: Born Jeremiah Wilford Theus on January 30, 1996 in Jacksonville, FL... Son of Paul and Lori Theus... Has two older brothers, Nathan and John Theus, both played football at the University of Georgia and went to NFL camps... Has a an older sister, Laura.

MAJOR: Justice Studies



2015-16: Played in 12 games ... Was on the field for 36 offensive snaps and 32 special teams plays ... Had a 67-yard run against The Citadel ... Scored his first career touchdown at Troy ... Had two carries late in the win over Bowling Green in the GoDaddy Bowl ... Ran for two touchdowns in the Spring Game, including a 45-yarder late in the game.

2014-15: Did not play.

2013-14: Redshirted.

HIGH SCHOOL: Rushed for 6,309 career yards, surpassing Heisman Trophy Winner Herschel Walker's career high school rushing totals to finish sixth all-time in the state standings . . . Captured Region 8-4A Offensive Player of the Year and second team all-state honors after a solid senior season . . . Three-time, all-region, first-team pick . . . Averaged more than 6.0 yards per carry and nearly 160 rushing yards per game with 1,756 in 2012 . . . Scored 24 touchdowns as a senior with two receiving scores . . . An all-state selection by Associated Press, *Atlanta Journal-Constitution* and Georgia Athletic Coaches Association (GACA) following his junior season . . . Also named 8-AAA Player of the Year . . . Ran 100 and 400m races as well as 4X100m relay as a sophomore and junior.

PERSONAL: Born Chaz A. Thornton on October 9, 1994 in Elberton, GA . . . Son of Efrem and Sandra Thornton . . . Youngest of three children.

MAJOR: General Studies



2015-16: Redshirted while sitting out per NCAA transfer rules.

2014-15: Attended Miles College.

HIGH SCHOOL: Lettered four times for Coach Tony Plott at Woodland High . . . A three-time member of the all-county and all-region teams (2010, 2011, 2012) . . . A member of the 2011 *North Metro* Super 7 Selection Team . . . Recorded 52 solo tackles, 61 assisted tackles, 3.0 sacks and four caused fumbles his senior season . . . Also played basketball and wrestled . . . Was the state runner-up in wrestling.

PERSONAL: Born Shelby Jerome Townsend Jr. . . . The son of Shelby Sr. and Margaret Townsend . . . Has three older siblings: Jessica Townsend, Shelishia Taylor and Irenishia Taylor.

MAJOR: Construction Management



2015-16: Sat out the season per NCAA transfer rules . . . Joined the team in January for spring practice.

2014-15: Played in every game as a redshirt freshman at Clark Atlanta . . . Recorded 13 tackles on the season.

2013-14: Redshirted while at Clark Atlanta.

HIGH SCHOOL: Played for Coach Ronnie Millen at Grady High . . . Recorded 70 tackles, including three sacks, as a senior . . . Also ran track and played lacrosse . . . A member of the National Honor Society, the Honor Roll and was a Chick-fil-A Bowl All-Academic nominee.

PERSONAL: Born Kenneth Ike Ukwu on January 13, 1995 in Nashville, TN . . . Son of Susan and Edwin Ukwu . . . Has three older siblings: Kosi, Obi and Tochi.

MAJOR: Pre-Computer Science



2015 - GoDaddy Bowl MVP

2015-16: Played in all 13 games, starting two ... Was on the field for 374 offensive snaps ... Completed 19 of 48 passes for 227 yards ... Carried the ball 80 times for 583 yards and six touchdowns ... Named the MVP of the GoDaddy Bowl ... Got the start against West Virginia and Western Michigan ... Rushed for 103 yards on 16 carries in the Western Michigan game ... Had a 45-yard run in the win over UL Monroe ... Had a 48-yard run in the Georgia game that set up a touchdown ... Had two TDs in the win over New Mexico State on six carries for 51 yards ... Had a monster game against Bowling Green as the Eagles won the GoDaddy Bowl ... Carried the ball 12 times for a career-high 199 yards and four touchdowns ... His 80-yard rushing score in the second half helped put the game away ... A big part of the nation's leading rushing attack ... Made the school's honor roll for his academic work in the fall ... Connected with BJ Johnson III for an 18-yard touchdown pass in the Spring Game.

2014-15: Played in 11 games as the Eagles' backup quarterback . . . Ran 40 times for 385 yards and a pair of touchdowns . . . Season-long rush of 46 yards came against UL Monroe . . . Ran for 96 yards and a touchdown against Troy . . . Ran eight times for 81 yards and a score against Savannah State . . . Was 19-for-27 through the air for 285 yards and a pair of touchdowns . . . Was 4-for-4 for 105 yards and a score against Idaho . . . Went 2-for-3 and 53 yards and a score against Savannah State.

2013-14: Did not see game action due to NCAA transfer rules.

2012-13: Redshirted while at Florida International.

HIGH SCHOOL: A dual-threat quarterback who threw for 1,350 yards and 12 touchdowns as a junior and rushed for 732 yards and 10 scores ... Injury as a senior sidelined him after two games ... Played in the 2011 Central Florida High School All-Star Game ... The 2011 Florida Today All-Space Coast first-team quarterback ... Named Associated Press all-state honorable mention as a junior ... Total of 1,384 yards in 2010 more than doubled previous school-best mark ... Earned a three-star rating from Rivals ... Excelled at two other sports at Astronaut High School, recognized as a Florida Today All-Space Coast selection for basketball and track ... Ranked No. 25 nationally and No. 1 in Florida in the high jump and won 2012 Space Coast Conference title (6-10) ... Earned All-Space Coast track & field first team honors as a senior.

PERSONAL: Born Favian L. Upshaw on January 8, 1994 . . . Son of Wayne and Carol Upshaw . . . Youngest of seven with brothers Jemel, and Wayne Jr., and sisters Tia, Tamara, Toya and Ann.

MAJOR: Sport Management (graduated)

FAVIAN UPSHAW'S CAREER PASSING STATS

Year	G-S	EFF	C	A	I	PCT	Yds	TD	YPG	LONG
2014	11-0	176.1	19	27	1	70.4	285	2	25.9	43t (SAVST)
2015	13-2	58.5	19	48	5	39.6	227	0	17.5	28 (UGA)
	24-2	100.8	38	75	6	50.7	512	2	21.3	43t (SAVST)

FAVIAN UPSHAW'S CAREER RUSHING STATS

Year	G-S	ATT.	NET	APR	TD	APG	LONG
2014	11-0	40	385	9.6	2	35.0	46 (UL Monroe)
2015	13-2	80	583	7.3	6	44.8	80t (BGSU)
	24-2	120	968	8.1	8	40.3	80t (BGSU)



2015-16: Enrolled at Georgia Southern in January.

PREP SCHOOL: Prepped at Atlanta Sports Academy . . . A two-star recruit by Rivals . . . Listed as the No. 19 prep school prospect by Rivals.

HIGH SCHOOL: Played for Coach Terrance Saxby at Hertford County High ... Was named allconference . . . Recorded nine sacks as a senior.

PERSONAL: Born Alvin Lee Ward Jr. on January 9, 1997 in Ahoskie, NC ... Son of Alvin and Darlene Ward . . . Has two older sisters, Sheree and Shenae Ward.

MAJOR: Exercise Science



2015-16: Did not see any game action ... Dressed for every home game ... Made the school's honor roll in the spring.

2014-15: Played against Savannah State . . . Helped the Eagles rush for 564 yards in the win over the Tigers.

2013-14: Redshirted ... Made the school's honor roll for his academic work in the spring.

HIGH SCHOOL: Selected First-Team All-Region 2-4A and second-team all-state by the Associated Press following an 11-2 record at Mary Persons High School . . . Three-year starter and letterwinner for the Bulldogs ... Team captain as a senior ... Helped Mary Persons advance to the second round of the state playoffs in 2011 and third round in 2012 . . . Played in the Georgia Sports Alliance East vs. West All-Star game as a senior.

PERSONAL: Born William Heath Warren on March 17, 1995 ... Son of Jeff and Kaye Warren ... Father played football at Louisville.

MAJOR: Health Education and Promotion



2015-16: Sat out per NCAA rules after transferring . . . Made the Dean's List in the spring.

2014-15: Redshirted.

2013-14: Played for West Georgia as a linebacker.

HIGH SCHOOL: Prepped under Coach Eric Parker at Burke County High School in Waynesboro, GA ... Named Region Defensive Player of the Year in Region 3-AAAA North as a senior in 2012 ... Named first-team all-area by the *Augusta Times* ... Participant in the CSRA Senior Bowl ... Named to the WJBF All-CSRA Team ... Had 147 tackles, including seven sacks, as a senior ... Also played basketball and wrestled . . . A state champion in wrestling.

PERSONAL: Born Christopher Darius Washington in Augusta, GA . . . Son of Chester and Glorida Washington . . . Has seven siblings, including brother Cornelius Washington, a defensive end for the Chicago Bears who played collegiately at Georgia.

MAJOR: Exercise Science



2015-16: Saw his lone action of the season at home against South Alabama ... Was in for three defensive plays that game ... Dressed for every home game.

2014-15: Redshirted.

HIGH SCHOOL: A two-sport letterwinner at Alpharetta High School . . . Earned four letters in both football and track & field for the Raiders ... Named the team's most improved offensive player as a junior ... Member of the 4x100m relay team that set the school record ... Also set an individual record in the triple jump . . . Won the region championship in 2013 as a member of the 4X400m Relay and in the individual triple jump ... Finished second in the 300m hurdles in back-to-back years . . . Captain of the Raider track & field team as a junior and senior as Alpharetta captured the region team championship in 2014.

PERSONAL: Born DeAndre Watkins on August 2, 1995 ... Son of Charlotte and Kevin Watkins ... Has a younger brother, Kevin II ... Mother, Charlotte, owns state records in the 100 and 200 meter sprint races and as a member of the 4x100m and 4x400m relay teams.

MAJOR: Mechanical Engineering



2015-16: Sat out per NCAA rules after transferring.

2014-15: Redshirted season at Eastern Illinois University.

HIGH SCHOOL: Played for Coach Gary Joseph at Katy High ... Rated the No. 88 defensive end prospect in the nation by Scout.com ... Helped team advance to the Texas State 5A D2 Championship game where it lost to Cedar Hill to finish the season at 15-1 ... Helped team win state title as a junior ... Named first-team all-district as a senior, making 61 tackles with seven sacks ... Named honorable mention Texas Class 5A all-state ... Named first-team all-district as a junior with 48 tackles and four sacks ... Also played basketball and ran track.

PERSONAL: Born Timothy Antonia Wilkerson II in Atlanta . . . Son of Tim Wilkerson Sr. and Camille Wilkerson . . . Has two siblings, Kalen and Micah . . . Father played for Georgia Southern under Erk Russell (1988-91) and was apart of the undefeated national championship team . . . Has several relatives who played college and pro football: Rodney Wilkerson (LB, Georgia Tech), Nick Wilkerson (OL, Duke) and Aaron Dobson (WR, Marshall and New England Patriots).

MAJOR: Psychology



2015-16: Did not see any game action ... Dressed for every home game ... A valuable member of the scout team at the center position ... Made the school's honor roll in the spring.

2014-15: Redshirted ... Member of the Eagle Honor Roll for spring 2015.

HIGH SCHOOL: Three-year starter on the Wetumpka offensive line ... First-team all-state pick as a senior at center ... Played both guard and tackle as a junior after starting at guard as sophomore ... Two-time "Outstanding Offensive Lineman" as voted on by the coaches for his junior and senior years ... Second on the offensive line in pancake blocks with 20 his senior year ... Selected to represent Alabama in 27th Alabama-Mississippi All-Star game ... Earned 12 letters at Wetumpka, four in football, five in track and three in wrestling.

PERSONAL: Born Christian E. Williams on February 26, 1996 ... Son of Chris and Jackie Williams ... Both parents were student-athletes as mother, Jackie, played volleyball and threw the shot put at Wiley College and father, Chris, played football at Alabama State ... Brother, Chris, played football at Arkansas-Monticello.

MAJOR: Sport Management



2015-16: Played in 11 games ... Was on the field for 180 offensive snaps and 49 special teams plays ... Caught three passes for 50 yards and had one tackle ... Had a 24-yard catch in the win at UL Monroe ... Caught a 9-yard pass against New Mexico State ... Had a tackle against Appalachian State ... Had a 17-yard catch in the Eagles' GoDaddy Bowl win over Bowling Green.

2014-15: Played in all 12 games on special teams.

2013-14: Played seven games on special teams, assisting on a tackle ... Made the school's honor roll for his academic work in the spring.

2012-13: Redshirted.

HIGH SCHOOL: Played at Metter High School . . . All-Region 3-1A second team as a junior and first team as a senior . . . Also played four years of baseball and one year of basketball . . . Three-time, First-Team All-Region 3-1A baseball player.

PERSONAL: Born Keigan Alan Williams on June 22, 1994 in Statesboro . . . Son of Greg and Kim Williams . . . Father Greg played football at Georgia, starting at cornerback for two years . . . Had an uncle play basketball at Georgia College while a cousin played football at Georgia Tech.

MAJOR: Logistics/Intermodal Transportation



2015-16: Redshirted . . . Made the Dean's List in both the fall and in the spring.

HIGH SCHOOL: Two-time all-region and all-county selection at Georgia Military College Prep ... Tallied 166 total tackles over three seasons with eight sacks and 21 tackles for loss over his career ... Also lettered in basketball and track & field ... Two-time preseason academic all-state selection ... Won the Vince Dooley Award and named to Atlanta Touchdown Club Hall of Fame.

PERSONAL: Born Herbert Parker Williams on December 18, 1996 in Barbourville, KY . . . Son of Bert and Cathy Williams . . . Has a younger brother, Zach . . . Father, Bert, played football at Davidson.

MAJOR: Management



HIGH SCHOOL: Played at Houston County High for Coach Von Lassiter . . . A four-star recruit by ESPN Recruiting who was a member of the ESPN300 . . . The first four-star recruit to ever sign with Georgia Southern . . . Ranked the No. 176 overall player in the country, No. 12 athlete in the country, the No. 17 player in the state and the No. 85 player in the region . . . Named a Semper Fidelis All-American ... Played in the Marines Semper Fidelis All-American Bowl at the StubHub Center in Santa Ana, CA ... Rated a three-star recruit by Rivals, Scout and 247Sports ... Rated the No. 69 player in the state of Georgia by Rivals ... Ranked as the No. 94 wide receiver in the country and the No. 51 player in the state by 247Sports . . . Rated by the 247Sports Composite Rankings as the No. 468 player in the country, the No. 80 wide receiver in the country and the No. 40 player in Georgia . . . Listed as the No. 102 wide receiver in the country, the No. 43 wide receiver in the south and the No. 8 wide receiver in Georgia by Scout ... Earned honorable mention all-state honors as a senior at defensive back ... Caught 22 passes for 432 yards and six touchdowns ... Named a first-team Class AAAAA all-state wide receiver as a junior ... Caught 55 passes for 1,262 yards and 16 touchdowns as a junior ... Named as the Region 2-AAAAAA Player of the Year as a junior ... Was also listed as a first-team wide receiver and defensive back for the All-Middle Georgia team and second-team kick returner . . . Caught 87 passes for 1,981 yards and 28 touchdowns for his career.

PERSONAL: Born Darion A. Anderson on January 4, 1998 in Columbus, GA . . . Son of Timothy and Lasandra Anderson . . . Has three brothers: Darius Anderson, Richard Smalls and Derrick Smalls.



HIGH SCHOOL: Played at Countryside High for Coach Eric Schmitz . . . Ranked the No. 75 tight end in the country by 247Sports . . . Also ranked the No. 218 player in the state by the same outlet . . . Listed as the No. 90 tight end in the country by the 247Sports Composite Rankings . . . Selected for the Pinellas County Senior All-Star Football Game.

PERSONAL: Born Christopher Barrett on May 26, 1998 in Clearwater, FL . . . Son of Wanda Elliott and Wayne Barrett . . . Contemplated major is broadcasting.



HIGH SCHOOL: Played at Valdosta High for Coach Rance Gillespie . . . A three-star recruit as rated by ESPN Recruiting Nation, 247Sports and MaxPreps . . . Rated as the No. 97 outside linebacker in the country and the No. 129 player in the state of Georgia by ESPN Recruiting . . . Ranked as the No. 99 outside linebacker in the country and the No. 116 player in his state by 247Sports . . . Missed a majority of his senior year due to injury . . . Played in the GACA North-South All-Star Classic.

PERSONAL: Born Todd L. Bradley on June 11, 1997 in Valdosta, GA . . . Son of James and Tomiko Glenn . . . Contemplated major is civil engineering.



HIGH SCHOOL: Played at Mays High for Coach Corey Jarvis . . . A three-star recruit as rated by Rivals and 247Sports . . . Rated the No. 38 cornerback in the country and the No. 39 player in the state by Rivals . . . Listed as the No. 84 cornerback in the country and the No. 84 player in Georgia by the 247Sports Composite Rankings . . . Rated by ESPN Recruiting as the No. 101 cornerback in the country and the No. 131 player in the state by ESPN Recruiting . . . Ranked as the No. 107 cornerback in the country and the No. 103 player in the state by 247Sports . . . A first-team all-state selection to the Class AAAAA squad by the Atlanta Journal-Constitution . . . A first-team all-region selection.

PERSONAL: Born Monquavion J. Brinson on December 23, 1997 in Atlanta . . . Son of Nichole Brinson . . . Contemplated major is graphic design.

THE 2016 SIGNING CLASS



HIGH SCHOOL: Played at North Augusta High for Coach Brian Thomas ... Ranked as the No. 119 outside linebacker in the country and the No. 31 player in South Carolina by 247Sports ... Rated the No. 168 outside linebacker in the country and the No. 49 player in the state by 247Sports Composite Rankings ... A 2015 HSSR-SCHSL Division II AAAA All-State Defense first-team selection ... The Augusta Chronicle's All-Area South Carolina football player of the year ... The Aiken Standard Defensive Player of the Year in both 2014 and 2015 ... Won the Deon Grant Player of the Year Award, presented by The Augusta Chronicle and the Augusta Sports Council ... A first-team all-area pick ... Had 172 tackles, five interceptions (returning two for touchdowns), a blocked punt, two sacks and 17 tackles for loss as a senior ... Also threw two touchdown passes ... Tallied 232 tackles as a junior to win his first player of the year award ... Part of the South Carolina roster for the Shrine Bowl of the Carolinas ... Was the All-Area South Carolina baseball player of the year as a junior.

PERSONAL: Born Thomas Rashad Byrd on June 30, 1998 in Augusta, SC . . . Son of Carolyn and Charles Byrd . . . Goes by "Rashad" . . . Contemplated major is biology.



COPIAH-LINCOLN CC: Played two seasons at Co-Lin Community College for Coach Glenn Davis ... A three-star recruit as rated by ESPN Recruiting Nation and Rivals ... Listed as the No. 30 overall JUCO player and the No. 4 JUCO outside linebacker in the country by 247Sports ... Rated as the No. 9 JUCO defensive end in the country by ESPN.

HIGH SCHOOL: Played at Columbia High, helping the program to a 6-4 overall record and to a play-in game against Banneker to qualify for the Class 4A playoffs as a senior ... A three-star recruit according to Scout, Rivals and 247Sports ... Earned a place on the Georgia Sports Writers Association Class AAAA All-State First-Team Defense ... Selected to play in the Georgia-Florida All-Star Game after final season ... Helped defense allow 198 points in 10 games, an average of 19.8 per contest, in 2013 ... Unit posted one shutout (McNair) and held two foes under 10 points during senior year ... Tallied 49 tackles, 17.0 hits for lost yardage, 16.0 sacks, five forced fumbles and one fumble recovery during senior year ... On offense, made 18 receptions for 335 yards and three touchdowns ... As a junior, booked 63 tackles with 6.0 sacks and four forced fumbles and helped the Eagles go 5-5 ... Contributed on offense with 123 receiving yards and two scores ... Defense surrendered 174 points, an average of 17.4 a contest ... Squad limited four opponents to eight or fewer points during the campaign ... Also suited up for the basketball squad at Columbia ... Won the Georgia High School Association Class 4A state championship first two years before falling to Eagle's Landing 61-47 as a junior ... Signed with Mississippi State out of high school.

PERSONAL: Born Deshon Devonta Cooper on July 9, 1995 in Decatur, GA ... Son of Thomas Cooper and Verinda Blakely ... Has one sister, Cyntrall Blakely.

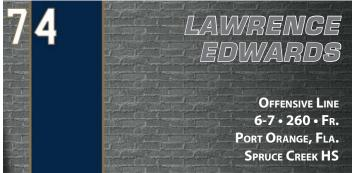
MAJOR: General Studies



HIGH SCHOOL: Played his final two seasons at Hillcrest High for Coach Marquice Cole ...

Named South Carolina's defensive player of the year by USA TODAY High School Sports ... A first-team selection to the 2015 American Family Insurance ALL-USA South Carolina Football Team ... A 2015 HSSR-SCHSL Division I AAAA Defense First-Team selection ... A three-star recruit as rated by 247Sports and MaxPreps ... Ranked as the No. 81 outside linebacker in the country and the No. 22 player in his state by 247Sports ... Played in the Shrine Bowl of the Carolinas ... Ranked among the state leaders in tackles with 148, including 21 for loss and six sacks, as a senior ... Finished his career at Hillcrest High School with 158 total tackles, 90 being solo ... Averaged 13 tackles a game, and totaled 7.0 sacks ... Was awarded Defensive Player of the Game 11 times in his career ... Began his high school career at Wade Hampton High.

PERSONAL: Born Reivyn N'Tori Delesline on December 18, 1997 in Orangeburg, SC . . . Son of Sonya Lawson . . . Goes by "Tori" . . . Contemplated major is industrial engineering.



HIGH SCHOOL: Played at Spruce Creek High for Coach Andy Price . . . A three-star prospect by ESPN . . . Ranked as the No. 59 offensive tackle in the country and the No. 124 player in the state by ESPN Recruiting.

PERSONAL: Born Lawrence Eric Edwards on May 7, 1998 in Jersey City, NJ ... Son of Jacqueline Jones ... Contemplated major is physical therapy.



HIGH SCHOOL: Played at Lambert High for Coach Louis Daniel . . . Ranked as the No. 306 wide receiver in the country and the No. 182 player in his state by 247Sports . . . Named all-county and all-region . . . Had 11 catches for 147 yards and a touchdown in a win over Habersham Central his senior season . . . Caught 26 passes for 504 yards and six touchdowns as a junior.

PERSONAL: Born Tanner Robert Hall on July 15, 1997 in Atlanta . . . Son of Tyler and Melissa Hall . . . Contemplated major is business.



HIGH SCHOOL: Played at Screven County High for Coach Ron Duncan . . . A three-star recruit, as rated by 247Sports . . . Ranked as the No. 66 running back in the country and the No. 92 player in his state by 247Sports . . . Rated as the No. 126 running back in the country, the No. 12 running back in Georgia and the No. 53 running back in the south by Scout . . . A first-team all-state selection at linebacker by the Georgia Sports Writers Association and the *Atlanta Journal-Constitution* . . . Totaled 99 tackles and two interceptions as a linebacker . . . Also, carrying the ball, rushed for 810 yards on 72 carries for 12 TDs . . . Participated in the Border Bowl III, totaling 10 tackles and a fumble recovery . . . The Region 3AA Player of the Year and honorable mention all-state as a junior . . . Had 115 tackles as a junior, including 12 for loss and 6.0 sacks . . . Also forced three fumbles and blocked three kicks . . . Rushed for 227 yards on a just 21 carries and scored four times that year.

PERSONAL: Born Jermany Jerome Hawkins on October 11, 1997 in Statesboro, GA ... Son of Angela Ellison and Gary Hawkins.

MAJOR: Business



HIGH SCHOOL: Played for Coach Brian Allen at Columbia High . . . An honorable mention selection to the *Florida Times-Union's* 2015 All-First Coast football team . . . Had over 50 receptions his senior season, amassing over 1,200 yards of total offense . . . Had 13 total TDs.

PERSONAL: Born Michael Javonté Williams on April 5, 1998 in Lake City, FL . . . Son of Antorria Jackson and Michael Williams . . . Has four siblings: Jada, Jaden, Gianna and Javen.



HIGH SCHOOL: Played at Colquitt County High for Coach Rush Propst ... Helped team to a pair of state championships in his final two seasons, going 30-0 over that span ... Squad was declared national champions his senior season ... A first-team all-state selection to the Class AAAAAA team by the Georgia Sports Writers Association and the *Atlanta Journal-Constitution* ... A four-star kicking recruit by Kohler's Kicking ... Set the state record for consecutive PATs made ... The Special Teams Player of the Year on the Region 1-AAAAAA football team ... Kicked a 41-yard field goal in the Florida-Georgia War of the Border All-Star Game ... Finished his high school career netting 34 field goals ... Also made 164 out 166 PATs.

PERSONAL: Born Luis Abraham Martinez on June 8, 1998 in Moultrie, GA . . . Son of Wendy Martinez and Avelino Martinez . . . Has three siblings: Carlos, Karina and Johnathan.

MAJOR: Exercise Science



HIGH SCHOOL: Played at Tift County High for Coach Ashley Anders . . . Named first-team all-region to the 1-AAAAAA squad as a senior . . . An honorable mention all-region selection as a junior.

PERSONAL: Born Randolph Merriweather Jr., on September 5, 1997 in Beaufort, SC . . . Son of Randolph and Sheila Merriweather . . . Goes by "R.J." . . . Contemplated major is computer science.



2015-16: Prepped at Avon Old Farms in Connecticut for Coach Bill Mella ... Played football, basketball and ran track.

HIGH SCHOOL: Played for Coach Chris Partridge at Paramus Catholic . . . Won a state championship . . . A two-star recruit as rated by Rivals . . . Hauled in 42 receptions for 526 yards and seven touchdowns as a senior.

PERSONAL: Born Mark A. Michaud on February 4, 1997...Son of Wilfred and Marie Michaud ... Contemplated major is sports management.



HIGH SCHOOL: Played at Colquitt County High for Coach Rush Propst . . . Team went 30-0 his final two seasons, winning a pair of state titles and a national championship . . . Named to the All-Region 1-AAAAAA first team . . . Ranked as the No. 171 player in the state of Georgia and 126th defensive tackle in the nation by 247Sports . . . Recorded 48 solo tackles and 67 total tackles, including 2.5 sacks, as a senior . . . In his final game, had 3.5 tackles for loss and broke up a pass in a 30-13 victory over Roswell in the Class AAAAAA final . . . Played in the War of the Border All-Star game.

PERSONAL: Born Ty'Kevious Dre'Quan Phillips on November 29, 1998 in Moultrie, GA ... Son of Connie Phillips ... Goes by "Ty" ... Contemplated major is engineering.



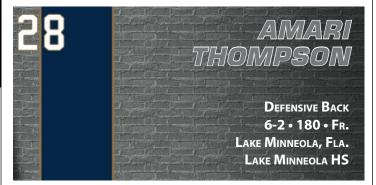
HIGH SCHOOL: Played for Coach Rance Gillespie at Valdosta High . . . A second-team selection to the 2015 Georgia Sports Writers Association All-State Football Team after breaking the Wildcats' single-season passing record . . . Named honorable mention all-state by Atlanta Journal-Constitution . . . An all-region selection . . . Named the co-Offensive Player of the Year in Region 1-6A . . . Participated in the GACA North-South All-Star Classic . . . As a senior, completed 227 of 399 passes . . . Set a new single-season school record by throwing for 3,194 yards . . . Also tossed 25 touchdowns to just three interceptions . . . Also played baseball, earning Region 1-6A Pitcher of the Year honors as a senior . . . Had a 1.53 ERA over 59 innings with 80 strikeouts to just 15 walks . . . Threw a no-hitter against Tift High School . . . Was also named first-team all-region as an infielder for batting .313 with 20 walks to just 13 strikeouts and 27 RBIs . . . Was selected by the Baltimore Orioles 39th round of the 2016 Major League Baseball Draft with the 1,171st pick as a right-handed pitcher.

PERSONAL: Born Griffin Seth Shuman on December 1, 1997 \dots Goes by "Seth" \dots Son of Bart and Becky Shuman.



HIGH SCHOOL: Played for Coach Dave Svehla at Etowah High ... Rated as the No. 185 offensive tackle in the country by 247Sports' Composite Rankings ... A two-star recruit, as rated by Rivals ... An honorable mention all-state selection to the Class AAAAAA team by the Atlanta Journal-Constitution . . . Named to the Cherokee County Gridiron Club's all-county team and the best lineman . . . Selected to the Cherokee County Senior Bowl . . . Named first-team all-region.

PERSONAL: Born Alexander E. Smith on October 25, 1997 in Woodstock, GA ... Son of Kevin Smith and Letitia Smith . . . Contemplated major is business.



HIGH SCHOOL: Played for Coach Walter Banks at Lake Minneola High in Florida ... Named Most Improved Player on his team.

PERSONAL: Born Amari B. Thompson on November 13, 1998 in Washington, DC . . . Son of Lisa and Greg Hardy . . . Contemplated major is communications.



HIGH SCHOOL: Played at North Clayton High for Coach James Soza . . . A three-star recruit as rated by MaxPreps and 247Sports . . . Ranked as the No. 144 safety in the country and the No. 164 player in his state by 247Sports ... Named first-team all-region and all-county ... The Defensive MVP at the Cam Newton 7v7 Camp ... Earned all-region honors as a sophomore and junior . . . Led the team with 892 all-purpose yards and three interceptions as a junior . . . Had 22 tackles, three interceptions, six pass breakups and two fumble recoveries that year, as well ... Had six career interceptions and four fumble recoveries ... Selected to play in the Clayton County Senior Bowl.

PERSONAL: Born Kindle Lee Vildor on December 11, 1997 in DeKalb, GA . . . Son of Merlissa Thompson . . . Contemplated major is journalism.



 $\textbf{HIGH SCHOOL:} \ Played \ at \ Midland \ High \ for \ Coach \ Craig \ Yenzer \dots \ A \ three-star \ recruit \ as$ rated by Scout and 247Sports ... Rated as the No. 79 defensive end in the country, the No. 16 defensive end in the midlands region and the No. 13 defensive end in the state of Texas by Scout ... Listed as the No. 86 strongside defensive end in the country and the No. 233 player in his state by 247Sports ... A defensive honorable mention selection on the Texas Associated Press Sports Editors Class 6A all-state football team ... Named all-district ... Had 61 tackles, including 18 tackles for loss and 7.0 sacks, four fumbles caused and two fumble recoveries for the Bulldogs.

PERSONAL: Born Traver Ty Vliem on September 22, 1997 in Midland, TX . . . Son of Tom Vliem and Kelly Cox ... Contemplated major is business.



HIGH SCHOOL: Played at Early County High for Coach Randy Isom ... Rated as the No. 94 outside linebacker in the country, the No. 8 outside linebacker in Georgia and the No. 33 outside linebacker in the south by Scout ... Ranked as the No. 131 weakside defensive end in the country and the No. 203 player in his state by 247Sports ... A first-team all-state selection to the Class AA team by the Georgia Sports Writers Association and the Atlanta Journal-Constitution.

PERSONAL: Born Randy Wade Jr., on April 20, 1997 in Albany, GA ... Son of Janice Allen and Randy Wade Sr. ... Contemplated major is mathematics.



HIGH SCHOOL: Played at Liberty County High for Coach Kirk Warner . . . Rated a three-star recruit by Scout . . . As a senior, despite playing only seven out of 12 games due to injury, still had 72 solo tackles, two interceptions, 2.0 sacks and a forced fumble.

PERSONAL: Born Martial Mathew Washington on May 18, 1997 in Savannah, GA ... Son of Martial Washington and lives with the White family ... Contemplated major is business management.



HIGH SCHOOL: Played at Newberry High for Coach Phil Strickland ... The 2015 HSSR-SCHSL Division I AA Offensive Player of the Year ... Named to *The State's* All-Midlands football team as an honorable mention selection ... Ranked as the No. 37 dual threat quarterback in the country and the No. 37 player in his state by 247Sports ... Rated as the No. 60 dual threat quarterback in the country and the No. 33 player in the state of South Carolina by ESPN Recruiting Nation ... Played in the Shrine Bowl of the Carolinas ... Had more than 6,000 total yards and 73 touchdowns in his career ... Rushed for 1,308 yards and threw for 1,204 yards and 32 total touchdowns as a senior ... Ran for 126 yards and passed for 106 more in his final prep contest, a state championship game defeat ... A three-time all-region selection ... Named to the all-academic team.

PERSONAL: Born Yafari Werts on October 19, 1997 in Clinton, SC . . . Son of Shona Watts and Forrest Werts . . . Goes by "Shai" . . . Contemplated major is business management.



HIGH SCHOOL: Played at Bamberg-Ehrhardt High for Coach Kevin Crosby . . . Selected to the Semper Fidelis All-American Game . . . A first-team selection to the 2015 American Family Insurance ALL-USA South Carolina Football Team . . . A three-star recruit as rated by ESPN Recruiting Nation, 247Sports, MaxPreps and Rivals . . . Rated as the No. 38 offensive guard in the country and the No. 11 player in the state of South Carolina by ESPN . . . Ranked as the No. 71 offensive guard in the country and the No. 20 player in the state of South Carolina by 247Sports . . . Rated as the No. 96 offensive guard in the country, the No. 2 offensive guard in South Carolina and the No. 34 offensive guard in the south by Scout.

PERSONAL: Born Paul Andrew Wilson on April 23, 1998 in Bamberg, SC \dots Son of Timmy and Rhonda Wilson \dots Goes by "Drew" \dots Contemplated major is sports management.

SIGNING CLASS BREAKDOWN

BY STATE

GEORGIA (15)

Darion Anderson Todd Bradley

Monguavion Brinson

Deshon Cooper

Tanner Hall

Jermany Hawkins

Rakeem Hightower

Luis Martinez

R.J. Merriweather

Ty Phillips

Seth Shuman

Alex Smith

Kindle Vildor

Randy Wade

Trell Washington

FLORIDA (4)

Chris Barrett

Lawrence Edwards

Mike Jackson

Amari Thompson

South Carolina (4)

Rashad Byrd

Tori Delesline

Shai Werts

Drew Wilson

New York (1)

Mark Michaud

Texas (1)

Traver Vliem

BY CITY

Georgia (15)

Moultrie (3)

Rakeem Hightower

Luis Martinez

Ty Phillips

ATLANTA (2)

Monguavion Brinson

Deshon Cooper

Valdosta (2)

Todd Bradley

Seth Shuman

BLAKELY (1)

Trell Washington

College Park (1)

Kindle Vildor

RICEBORO (1)

Randy Wade

SUWANEE (1)

Tanner Hall

Sylvania (1)

Jermany Hawkins

TIFTON (1)

R.J. Merriweather

WARNER ROBINS (1)

Darion Anderson

Woodstock (1)

Alex Smith

FLORIDA (4)

CLEARWATER (1)

Chris Barrett

LAKE CITY (1)

Mike Jackson

LAKE MINNEOLA (1)

Amari Thompson

PORT ORANGE (1)

Lawrence Edwards

South Carolina (4)

Bamberg (1)

Drew Wilson

CLINTON (1)

Shai Werts

HAMPTON (1)

Tori Delesline

North Augusta (1)

Rashad Byrd

New York (1)

Spring Valley (1)

Mark Michaud

Texas (1)

Midland (1)

Traver Vliem

Wide Receiver (4) **Darion Anderson Tanner Hall**

BY POSITION

OFFENSE (12)

Mike Jackson

R.J. Merriweather

OFFENSIVE LINE (3)

Lawrence Edwards

Alex Smith

Drew Wilson

TIGHT END (2)

Chris Barrett Mark Michaud

QUARTERBACK (2)

Seth Shuman Shai Werts

RUNNING BACK (1)

Jermany Hawkins

Defense (12)

DEFENSIVE BACK (5)

Monguavion Brinson Rakeem Hightower **Amari Thompson**

Kindle Vildor

Trell Washington

LINEBACKER (4)

Todd Bradley

Rashad Byrd

Tori Delesline

Randy Wade

DEFENSIVE END (2)

Deshon Cooper Traver Vliem

DEFENSIVE LINE (1)

Ty Phillips

Specialist (1)

Kicker (1)

Luis Martinez





STUDENT-ATHLETE SERVICES AND NCAA COMPLIANCE

Cone Hall is the home to the Academic Enhancement Center in the Office of Student-Athlete Services. The former mid-century residence hall was completely refurbished to provide individual and group study areas, a computer lab, meeting rooms for tutorial work, a lecture room, conference room and offices for support staff.

During the 2015-2016 academic year, Georgia Southern's student-athletes posted the highest combined grade point average in history of the department with a 3.01 for the year.

Two hundred and twenty-seven student-athletes made the Honor Roll in the spring, which accounts for 64 percent of the department. Thirty-eight of those student-athletes posted a 4.0 GPA to earn a spot on the President's List, while 82 students made the Dean's List with a GPA of 3.5-3.99. Two hundred and twenty-two student-athletes made the Honor Roll in the fall. Thirty of those student-athletes posted a 4.0 GPA to earn a spot on the President's List, while 92 students made the Dean's List with a GPA of 3.5-3.99.

The Student-Athlete Services staff is committed to providing all student athletes with the support needed to be successful in the classroom while also preparing them for the life after graduation. Cone Hall also houses the NCAA compliance office which oversees student-athlete eligibility and adherence with NCAA rules and regulations.









STUDENT-ATHLETE SERVICES AND NCAA COMPLIANCE STAFF



REGGIE SIMPKINS Director of Student-Athlete Services



SAM GARRISON Academic Advisor



SARAH GILDERSLEEVE Academic Advisor



KATHRYN KONING Academic Advisor/ Tutor Coordinator



PEACHES NESMITH Academic Advisor



HANNON MAYLEE Learning Specialist



APRIL CALLAWAY Administrative Assistant Student-Athlete Services



KEITH ROUGHTON Associate AD for Compliance and Eligibility



GABE CARTER Assistant Director of Compliance



JOEY
GIAMFORTONE
Compliance
Coordinator







DR. TREDELL DORSEY Director Strength & Conditioning



NIC OBEY Assistant Director
Strength & Conditioning



CODY DUKQUITS Assistant Director
Strength & Conditioning



BRIANA OGLESBY Strength & Conditioning Graduate Assistant



MITCH OKEY Strength & Conditioning Graduate Assistant

Spanning the majority of the field level, the athletic performance area at the Ted Smith Family Football Center factors in heavily to the success of the Eagles. Complete with natural sunlight, the floor-to-ceiling windows across offer an incredible view of Paulson Stadium and Glenn Bryant Field and provides additional motivation.

The strength and conditioning area is nearly four times the size of Iron Works, where all Eagle student-athletes previously conducted their workouts, with ample floor space for equipment and activities with separate coaches' offices, supplement room and storage space. The centerpiece of the

field-level space, the strength and conditioning area is flanked by the Eagles' locker room and athletic training area with the equipment issue area located across the hall.

Access to both sides of the building and to the field is just a few steps away. A turf field is located just outside the doorways for other exercises and functional rehabilitation with athletic

While the space is immense in comparison to Iron Works, equally impressive is the list of new equipment that fill the space. Twelve Power-Lift Multi-Racks and four Power-Lift Half-Racks line the walls with the 16 platforms each stocked

with a Eleiko weightlifting 177.5 kilogram set. The space allows for multiple configurations. Customized in similar fashion as the racks, eight Power-Lift glute-ham machines, six Hammer Strength neck machines, four Louis Simmons reverse hyperextension machines, as well as 10 various Hammer Strength machines complete the current order.

New free weights, made by IronGrip, including 60 pairs of Georgia Southern branded dumbbells, medicine balls and other types of resistance equipment are also available for use. Two Lifefitness treadmills have been installed to assist with conditioning and rehabilitation.



200



ADAM BROOKS Equipment Manager

With the opening of the Ted Smith Family Football Center in 2014, the Georgia Southern Football Program gained a very important piece of the puzzle that rarely gets seen by the general public. The equipment room, which factors in heavily to the success of the Eagles, is the hub of the facility where gear is stored, uniforms are cleaned and lockers are stocked for daily use.

Under the direction of head equipment manager Adam Brooks, the GS program has one of the finest equipment rooms in the region. The new facility is stocked with several high-intensity washers and dryers, space-saving storage areas and an open area that can be used for various tasks such as folding shirts, applying decals on helmets or getting the game-day equipment ready for the team.

The staff, which consists of two full-time employees and a small army of students, attends every practice in case any damage is done or someone needs a quick switch, and also helps out with practice in terms of making sure the equipment is in the right place for each drill.

The outfitting process for the team begins about a season in advance. Brooks meets with an adidas representative every spring the year before to go over the new styles and designs for the future season. He has to send out his lengthy order by the fall that includes thousands of items, not including shoes, and the new items for the fall will begin to arrive in mid-June all the way through mid-August with the bulk of it coming in July. While orders for other sports are also rolling in around the same time, the equipment room could have upwards of 1,000 boxes of equipment and gear to unpack, count and organize.

In 2013, the Eagles signed the department's first all-sports apparel contract with adidas, which provides approximately \$800,000 in product. That contract was renewed in 2016.

On game day, Brooks arrives over five hours before kickoff and his staff will come in about four hours prior to help set up each player's locker with their equipment, a hanging jersey with the name showing from every angle and a shiny helmet on the floor in front.

When the Eagles are on the road, Brooks and his staff pack trunks of extra equipment and uniforms, as well as a travel bag for each player that is expected to be returned after the game, on the 18-wheeler that hits the road at least a day before the team takes off for its destination.



Partnering with one of the top athletic training programs in the nation at Georgia Southern University, student-athletes in all 17 sports receive excellent care and attention both on the field and off. Under the direction of Brandy Clouse, Georgia Southern Sports Medicine provides optimal care for student-athletes as they prepare for practice and competition. Full-time and graduate assistant athletic trainers work with all Eagle teams during their competition seasons and off-season workouts to prevent and rehabilitate injuries. A team of physicians and specialists, including a primary care physician and orthopedic surgeons, are present at all Eagles' games.

Opened in summer 2014, the new Ted Smith Family Football Operations Facility features nearly 2,500-square foot athletic training room for the treatment and rehabilitation of injuries. The new facility incorporates the very latest advances and resources in sports medicine, including a new underwater treadmill with video monitoring system, as staff members constantly research and incorporate new technology to benefit the student-athlete.

The underwater treadmill, which allows for variable water depths and has an adjustable floor, is housed in the expansive hydrotherapy room with hot and cold tubs custom-installed at floor level. The area also contains an industrial ice machine and hydration station for preparing and storing PowerAde, water and ice coolers for practices and game day.

A designated area for rehabilitation, as well as the turf field adjoining the facility, allows for specialized care for sessions specific to the treatment of injuries and for post-surgery recovery. More than a dozen treatment stations and eight taping stations fill the floor space of main football athletic training facility with the ability to handle double the student-athlete capacity of the Hanner Fieldhouse athletic training room.



BRANDY CLOUSE

Associate AD
for Sports Medicine/SWA



BRANDI BOSTON
Assistant Athletic Trainer



RACHEL PLOOR Assistant Athletic Trainer



JACOB SMITH
Assistant Athletic Trainer



NICK SPARACIO
Assistant Athletic Trainer

GEORGIA SOUTHERN ATHLETICS TEAM PHYSICIANS



DR. DON AARON
Orthopedic Surgeon



DR. CHAD ASPLUND
Head Team Physician



DR. HORACE DEAL Optometrist



DR. BRIAN DELOACH

Medical Director
University Health Services



DR. DELAN GAINES
Orthopedic Surgeon

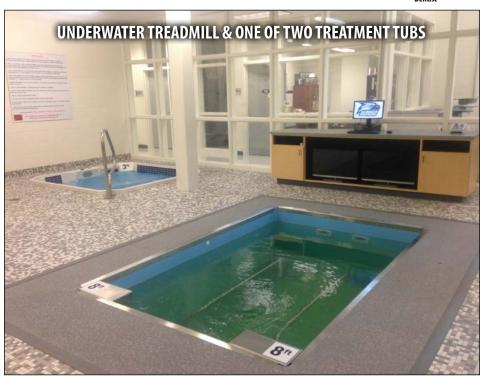


DR. JOHN HODGES
Orthopedic Surgeon



DR. JARRETT WALDEN

Not Pictured: Dr. Harvey Elerson, Dentist



Functional athletic training rooms are also located at the Beautiful Eagle Creek practice facility for football, at the Wiggins Building for baseball, at the softball stadium and at the track/soccer complex to help in providing care to the student-athletes anywhere around the athletic campus.

In summer 2013, Georgia Southern stepped to

the front of both safety and technology as the Eagles employed the Sideline Response System (SRS) in conjunction with the Head Impact Telemetry System (HITS). This patented technology by Riddell records the frequency and severity of impacts received by a player during games and practices allowing for easy and accurate sideline monitoring of on-field impacts.



EAGLES' HELMET TECHNOLOGY FEATURED ON NBC NIGHTLY NEWS

When Georgia Southern started preseason camp in 2013, it joined an elite group of collegiate football teams employing the Helmet Impact Telemetry System (HITS), which measures and records every hit to the head during practices and games.

With funding from the Office of the Vice President for Research and Economic Development, Georgia Southern has equipped 40 helmets with the Riddell HITS system. There are six sensors inside each helmet that measures the severity of a hit to the head.

A typical impact in football lasts about 15 milliseconds, and in that instant, measurements from the sensors will be transmitted in nearly real-time to a laptop computer being monitored on the sidelines of all practices and games.

If a hit reaches a certain threshold, a pager worn by a graduate research student and the head athletics trainer will receive a notification and will follow with appropriate action with attention and, if they display any unusual behavior, a clinical evaluation to see if it is safe for him to continue playing or not.

Each impact is time stamped and can be synchronized with game video so coaches, athletics trainers and researchers can better evaluate the hits.

Less than two dozen schools are using the system around the country. Other schools to use the HITS system in their football programs include Virginia Tech, North Carolina and Oklahoma, putting GS at the forefront of concussion prevention in college football.














GEORGIA SOUTHERN FOOTBALL PLAYERS, WHILE BUSY
WITH ACADEMICS AND ATHLETICS, FIND TIME TO GIVE BACK
TO THE LOCAL COMMUNITY THROUGH SERVICE PROJECTS
LIKE THE LITTLE EAGLES FOOTBALL CAMP, HELPING
FELLOW STUDENTS WITH MOVE-IN, ELEMENTARY SCHOOL VISITS
AND A HOSPITAL VISIT AT THE GODADDY BOWL.





MATT BREIDA, RB

- All-Sun Belt Conference First-Team Running Back
- All-Sun Belt Conference First Team (Phil Steele)
- Doak Walker Award Candidate

BERNARD DAWSON, DL

- All-Sun Belt Conference Second-Team Defensive Line
- All-Sun Belt Conference Second Team (Phil Steele)

JAMES DEAN, TE

• Academic All-District by CoSIDA

MATT DOBSON, FS

- First-Team Academic All-American by CoSIDA
- Academic All-District by CoSIDA
- Freddie Solomon Community Spirit Award
- GoDaddy Bowl Special Teams MVP
- Allstate AFCA Good Works Team Nominee
- Wuerffel Trophy Watch List
- Senior CLASS Award Semifinalist
- Campbell Trophy Semifinalist

JAY ELLISON, DL

- All-Sun Belt Conference Second-Team Defensive Line
- All-Sun Belt Conference Second Team (Phil Steele)

WESLEY FIELDS, RB

- All-Sun Belt Conference Newcomer Team
- GoDaddy Bowl Offensive MVP

DARIEN FOREMAN, OL

- All-Sun Belt Conference First-Team Offensive Line
- All-Sun Belt Conference First Team (Phil Steele)

IRONHEAD GALLON, LB

- All-Sun Belt Conference Honorable Mention
- All-Sun Belt Conference Third Team (Phil Steele)

ANTONIO GLOVER, DB

- All-Sun Belt Conference First-Team Defensive Back
- All-Sun Belt Conference First Team (Phil Steele)

NARDO GOVAN, DE

• GoDaddy Bowl Defensive MVP

DEREK KEATON, RETURN SPECIALIST

- All-Sun Belt Conference First-Team Return Specialist
- All-Sun Belt Conference Second Team (KR, Phil Steele)
- All-Sun Belt Conference Second Team (PR, Phil Steele)

ANDY KWON, OL

- All-Sun Belt Conference Second-Team Offensive Line
- All-Sun Belt Conference Second Team (Phil Steele)
- CBSSports.com All-Bowl Team

L.A. RAMSBY, RB

• All-Sun Belt Conference Honorable Mention

FAVIAN UPSHAW, QB

• GoDaddy Bowl MVP

ANTWIONE WILLIAMS, LB

- All-Sun Belt Conference Second Team (Phil Steele)
- All-Sun Belt Conference Honorable Mention

CALEB WILLIAMS, DB

- All-Sun Belt Conference Honorable Mention
- Associated Press All-Bowl Team

ASSISTANT HEAD COACH/RB COACH DELL MCGEE

• Broyles Award Nominee (Top Assistant Coach)

2015 STARTERS GAME BY GAME

Offense	WR (X)	LT	LG	C	RG	RT	TE	QB	RB	WR (Y)	WR (Z)
West Virginia	Longoria	Magaña	Foreman	Kwon	Byrd	Boynton	Ward	Upshaw	Breida	Keaton	BJ Johnson
Western Michigan	Longoria	Magaña	Foreman	Kwon	Byrd	Boynton	Ward	Upshaw	Breida	Keaton	BJ Johnson
The Citadel	Campbell	Culbreth	Foreman	Kwon	Byrd	Boynton	Dean	K. Ellison	Breida	Keaton	BJ Johnson
Idaho	Longoria	Culbreth	Foreman	Kwon	Byrd	Boynton	Dean	K. Ellison	Breida	Keaton	BJ Johnson
ULM	Longoria	Culbreth	Foreman	Kwon	Byrd	Boynton	Ward	K. Ellison	Breida	Keaton	Campbell
New Mexico State	Longoria	Culbreth	Foreman	Kwon	Northrup	Boynton	Ward	K. Ellison	Breida	Keaton	Campbell
Appalachian State	Longoria	Culbreth	Foreman	Kwon	Byrd	Boynton	Ward	K. Ellison	Breida	Keaton	Campbell
Texas State	Longoria	Culbreth	Foreman	Kwon	Byrd	Boynton	Dean	K. Ellison	Breida	Keaton	Campbell
Troy	Longoria	Culbreth	Foreman	Kwon	Byrd	Boynton	Dean	K. Ellison	Breida	Keaton	Campbell
Georgia	Longoria	Culbreth	Foreman	Kwon	Byrd	Boynton	Dean	K. Ellison	Breida	Keaton	Campbell
South Alabama	Longoria	Culbreth	Foreman	Kwon	Northrup	Boynton	Ward	K. Ellison	Breida	Keaton	Campbell
Georgia State	Longoria	Culbreth	Foreman	Kwon	Northrup	Boynton	Dean	K. Ellison	Breida	Keaton	Campbell
Bowling Green	Campbell	Culbreth	Foreman	Kwon	Northrup	Boynton	Fields (RB)	K. Ellison	Breida	Keaton	BJ Johnson
Defense	DE	DT	NT	DE	LB	LB	LB	СВ	SS	FS	СВ
West Virginia	Dawson	Sapp	J. Ellison	Richardson	DeLaRosa	Gallon	A. Williams	White	Glover	Dobson	C. Williams
Western Michigan	Dawson	Sapp	J. Ellison	Govan	D. Jones (NB)	Gallon	A. Williams	White	Glover	Dobson	C. Williams
The Citadel	L. Hunt	Sapp	J. Ellison	Alexander	Hicklin (NB)	Gallon	A. Williams	D. Jones	Glover	Dobson	C. Williams
Idaho	Dawson	J. Johnson	J. Ellison	L. Hunt	DeLaRosa	Gallon	A. Williams	White	Glover	Dobson	C. Williams
ULM	Dawson	Sapp	J. Ellison	George	D. Jones (NB)	Gallon	A. Williams	White	Glover	Dobson	C. Williams
New Mexico State	Dawson	Sapp	J. Ellison	George	D. Jones (NB)	Gallon	A. Williams	White	Glover	Dobson	C. Williams
Appalachian State	Dawson	Sapp	J. Ellison	George	D. Jones (NB)	DeLaRosa	A. Williams	White	Glover	Hicklin	C. Williams
Texas State	Dawson	Sapp	J. Ellison	L. Hunt	D. Jones (NB)	Gallon	A. Williams	White	Glover	Hicklin	C. Williams
Troy	Dawson	Sapp	J. Ellison	L. Hunt	D. Jones (NB)	Gallon	A. Williams	R. Jones	Glover	Hicklin	C. Williams
Georgia	Dawson	Sapp	J. Ellison	L. Hunt	D. Jones (NB)	Gallon	A. Williams	White	Glover	Dobson	R. Jones
South Alabama	Dawson	Sapp	J. Ellison	L. Hunt	Hicklin (NB)	Gallon	A. Williams	White	Glover	Dobson	C. Williams
						6 11	4 140111	14/1 14	CI.	- I	C MUII:
Georgia State	Dawson	J. Johnson	J. Ellison	L. Hunt	D. Jones (NB)	Gallon	A. Williams	White	Glover	Dobson	C. Williams

2015 TEAM STATISTICS / INDIVIDUAL STATISTICS

RECORD		OVERALL	HOME		AWAY	NE	JTRAL	RUSHING	
ALL GAN		9-4	5-1		3-2	1-0			
CONFER		6-2	3-1		3-1	0-0		Matt Breida L.A. Ramsby	
	NFERENCE	3-2	2-0		0-2	1-0		Kevin Ellison	
RESUL	OPPONENT	RESULT	SCORE	ATTENI	D. TV			Wesley Fields	
DATE Sept. 5	at West Virginia	KESULI	0-44		Fox Sports Rec	nional		Favian Upshaw	
Sept. 12	Western Michiga	an W		23,520	ESPN3	g. 0.1.u.		<u>Chaz Thornton</u>	
Sept. 19	The Citadel	W		24,972	ESPN3			Noah Hickey	
ept. 26	at Idaho	W		14,441	ESPN3			<u>Vegas Harley</u> Myles Campbell	
Oct. 3	at UL Monroe	W	51-31	16.791	ESPN3			Montay Crockett	
Oct. 17	New Mexico St.	W	56-26		ESPN3			Derek Keaton	
Oct. 22 Oct. 29	at Appalachian S Texas St.	St. L W		24,121 14,212	ESPNU ESPNU			Demarcus Godfrey	
Nov. 14	at Troy	W		18,455	ESPN3			Thomas Banks	
Nov. 21	at Georgia	L-OT		92,746	ESPNU			Malik Henry	
Nov. 28	South Alabama	W	55-17		ESPN3			Logan Hunt	
Dec. 5	Georgia State	L	7-34	23,401	ESPN3			Ryan Brown Ryan Longoria	
Dec. 23	Bowling Green	W	58-27	28,656	ESPN			BJ Johnson	
TEAM .	STATISTICS							TEAM	
I LAW	כאווטווכט				GS		OPP	Total	
CORING					474		306	Opponents	
Points Pe	r Game				36.5		23.5		
Points Of	f Turnovers				80		74	PASSING	
FIRST DOV	VNS				250		220		
Rushing					197		91	Kevin Ellison	1
Passing					38		116	Favian Upshaw	1
Penalty RUSHING'	YARDAGF				15 4719		13 1702	Total Opponents	1
	ned rushing				5000		1998	орронентз	
Yards los					281		296	DECEIVING	
Rushing	Attempts				729	1	438	RECEIVING	
Average					6.5		3.9	BJ Johnson	
	Per Game				363.0		130.9	Ryan Longoria	1
TDs Rush	•				54		13	Myles Campbell	1
PASSING Y Comp-At					824 59-137-10		<u>2693</u> 200-365-17	Derek Keaton	1
Average					6.0		7.4	Wesley Fields	1
Average					14.0		13.5	L.A. Ramsby	1
Average	Per Game				63.4		207.2	<u>Keigan Williams</u> Matt Breida	1
TDs Passi					4		22	Malik Henry	
TOTAL OFF					5543		4395	Montay Crockett	-
Total Play Average					866 6.4		803 5.5	James Dean	1
	Per Game				426.4		338.1	<u>Total</u>	1
	IRNS: #-Yards				41-1012		36-525	Opponents	1
	URNS: #-Yards				21-339)	13-66		
	RNS: #-Yards				17-178	;	10-109	TOTAL OFFENS	_
	IRN AVERAGE				24.7		14.6		
	URN AVERAGE				16.1		5.1	Matt Breida	
	N AVERAGE				10.5 20-11		10.9	Kevin Ellison L.A. Ramsby	1
FUMBLES: Penalties					67-629		20-10 63-536	Favian Upshaw	1
	Per Game				48.4		41.2	Wesley Fields	1
PUNTS-Ya					43-1716		58-2432	<u>Chaz Thornton</u>	
Average	Per Punt				39.9		41.9	Noah Hickey	1
Net punt					36.5		34.4	Vegas Harley	
KICKOFFS-					89-5507		64-4006	Myles Campbell	
Average					61.9 41.1		62.6	Montay Crockett Derek Keaton	1
Net kick :	ossession/Game				34:00		37.8 26:00	Demarcus Godfrey	1
	N Conversions				76/181		58/162	Thomas Banks	
3rd-Dow					42%		36%	Malik Henry	
	N Conversions				20/31		6/20	Logan Hunt	1
4th-Dow					65%		30%	Ryan Brown	
SACKS BY-					22-148		8-51	Ryan Longoria	
	WNS SCORED				61 15_10		39_	BJ Johnson TEAM	
ON-SIDE K	ALS-ATTEMPTS CICKS				15-19 0-0		13-16 0-1	Total	1
RED-ZONE					(49-56) 88%		(31-34) 91%	Opponents	1
	TOUCHDOWNS				(37-56) 66%		(22-34) 65%	- PP	
PAT-ATTE <i>l</i>					(59-60) 98%		(31-34) 91%		
ATTENDA					124681		221736		
	vg Per Game				6/20780)	6/36956		
	BY QUARTEI	RS					1/28656		
	•	1st	2nd	3rd		OT O	Total		
Georgia So Opponent		91 56	155 87	110 79		6	474 306		
JUUUNENT	`	ጎሰ	Χ/	/ (, /X	h	วบท	1	

	GP	Att	Gain	Loss	Net	Avg	TD	Long	Avg/G
Matt Breida	13	203	1658	50	1608	7.9	17	87	123.7
L.A. Ramsby	13	166	847	27	820	4.9	13	46	63.1
Kevin Ellison	11	114	782	74	708	6.2	8	67	64.4
Wesley Fields	13	101	698	16	682	6.8	7	64	52.5
Favian Upshaw	13	80	654	71	583	7.3	6	80	44.8
Chaz Thornton	12	20	143	6	137	6.8	1	66	11.4
Noah Hickey	10	9	68	3	65	7.2	0	46	6.5
Vegas Harley	11	9	61	3	58	6.4	1	26	5.3
Myles Campbell	13	1	20	0	20	20.0	1	20	1.5
Montay Crockett	12	2	20	3	17	8.5	0	20	1.4
Derek Keaton	13	1	15	0	15	15.0	0	15	1.2
Demarcus Godfrey	10	2	13	0	13	6.5	0	8	1.3
Thomas Banks	4	7	11	0	11	1.6	0	3	2.8
Malik Henry	9	1	6	0	6	6.0	0	6	0.7
Logan Hunt	13	1	2	0	2	2.0	0	2	0.2
Ryan Brown	7	1	2	0	2	2.0	0	2	0.3
Ryan Longoria	13	1	0	3	-3	-3.0	0	0	-0.2
BJ Johnson	9	1	0	3	-3	-3.0	0	0	-0.3
TEAM	9	9	0	22	-22	-2.4	0	0	-2.4
Total	13	729	5000	281	4719	6.5	54	87	363.0
Opponents	13	438	1998	296	1702	3.9	13	60	130.9

EAGLES GATA

2016 SEASON

COACHING STAFF

MEET THE EAGLES

STUDENT SERVICES

	G	Effic	Cmp-Att-Int	Pct	Yds	TD	Lng	Avg/G
Kevin Ellison	11	104.89	40-89-5	44.9	597	4	60	54.3
Favian Upshaw	13	58.48	19-48-5	39.6	227	0	28	17.5
Total	13	88.62	59-137-10	43.1	824	4	60	63.4
Opponents	13	127.35	200-365-17	54.8	2693	22	69	207.2

RECEIVING								
	G	No.	Yds	Avg	TD	Long	Avg/G	
BJ Johnson	9	15	249	16.6	0	36	27.7	
Ryan Longoria	13	12	121	10.1	0	17	9.3	
Myles Campbell	13	8	130	16.2	0	27	10.0	
Derek Keaton	13	6	49	8.2	1	23	3.8	
Wesley Fields	13	4	105	26.2	1	60	8.1	
L.A. Ramsby	13	4	14	3.5	0	5	1.1	
Keigan Williams	11	3	50	16.7	0	24	4.5	
Matt Breida	13	3	6	2.0	0	10	0.5	
Malik Henry	9	2	46	23.0	0	35	5.1	
Montay Crockett	12	1	31	31.0	1	31	2.6	
James Dean	13	1	23	23.0	1	23	1.8	
Total	13	59	824	14.0	4	60	63.4	
Opponents	13	200	2693	13.5	22	69	207.2	

	G	Plays	Rush	Pass	Total	Avg/G	
Matt Breida	13	203	1608	0	1608	123.7	
Kevin Ellison	11	203	708	597	1305	118.6	
L.A. Ramsby	13	166	820	0	820	63.1	
Favian Upshaw	13	128	583	227	810	62.3	
Wesley Fields	13	101	682	0	682	52.5	
Chaz Thornton	12	20	137	0	137	11.4	
Noah Hickey	10	9	65	0	65	6.5	
Vegas Harley	11	9	58	0	58	5.3	
Myles Campbell	13	1	20	0	20	1.5	
Montay Crockett	12	2	17	0	17	1.4	
Derek Keaton	13	1	15	0	15	1.2	
Demarcus Godfrey	10	2	13	0	13	1.3	
Thomas Banks	4	7	11	0	11	2.8	
Malik Henry	9	11	6	0	6	0.7	
Logan Hunt	13	1	2	0	2	0.2	
Ryan Brown	7	1	2	0	2	0.3	
Ryan Longoria	13	1	-3	0	-3	-0.2	
BJ Johnson	9	1	-3	0	-3	-0.3	
TEAM	9	9	-22	0	-22	-2.4	
Total	13	866	4719	824	5543	426.4	
Opponents	13	803	1702	2693	4395	338.1	

CCODING									
SCORING				P	ATs	I			
	TD	FGs	Kick	Rush	Rcv	Pass	DXP	Saf	Poin
Matt Breida	17	0-0	0-0	0-0	0	0-0	0	0	102
L.A. Ramsby	13	0-0	0-0	0-0	0	0-0	0	0	78
Alex Hanks	0	8-10	31-32	0-0	0	0-0	0	0	55
Younghoe Koo	0	7-9	28-28	0-0	0	0-0	0	0	49
Kevin Ellison	8	0-0	0-0	0-1	0	0-0	0	0	48
Wesley Fields	8	0-0	0-0	0-0	0	0-0	0	0	48
Favian Upshaw	6	0-0	0-0	0-0	0	0-0	0	0	36
<u>Chaz Thornton</u>	1	0-0	0-0	0-0	0	0-0	0	0	6
Derek Keaton	11	0-0	0-0	0-0	0	0-0	0	0	6
Myles Campbell	1	0-0	0-0	0-0	0	0-0	0	0	6
James Dean	11	0-0	0-0	0-0	0	0-0	0	0	6
Vegas Harley	11	0-0	0-0	0-0	0	0-0	0	0	6
Ken Butler Jr.	1	0-0	0-0	0-0 0-0	0	0-0	0	0	6
Montay Crockett Caleb Williams	1	0-0 0-0	0-0 0-0	0-0	0	0-0 0-0	0	0	<u>6</u>
Riyahd Jones	1	0-0	0-0	0-0	0	0-0	0	0	6
TEAM	0	0-0	0-0	0-0	0	0-0	0	1	2
Matt Dobson	0	0-0	0-0	0-0	0	0-0	1	0	2
Total	61	15-19	59-60	0-1	0	0-0	1	1	474
Opponents	39	13-16	31-34	0-0	1	1-4	.	0	306
PUNT RETUR	RNS								
	No.	Yds	Avg	TD	Long				
Derek Keaton	18	276	15.3	0	72				
Ironhead Gallon	2	33	16.5	0	0				
Vegas Harley	1	4	4.0	0	4				
Ken Butler Jr.	^	20		1					
	0	26	0.0		26				
Total	21	339	16.1	1	72				
Total									
Total Opponents	21 13	339	16.1	1	72				
Total Opponents	21 13 URNS	339 66	16.1 5.1	0	72 21				
Total Opponents KICKOFF RET	21 13 TURNS No.	339 66 Yds	16.1 5.1 Avg	1 0	72 21 Long				
Total Opponents KICKOFF RET Derek Keaton	21 13 TURNS No. 36	339 66 Yds 934	16.1 5.1 Avg 25.9	1 0 TD 0	72 21 Long 48				
Total Opponents KICKOFF RET Derek Keaton Montay Crockett	21 13 TURNS No. 36 3	339 66 Yds 934 44	16.1 5.1 Avg 25.9 14.7	1 0 TD 0	72 21 Long 48 19				
Total Opponents KICKOFF RET Derek Keaton Montay Crockett Patrick Flowe	21 13 TURNS No. 36 3 2	339 66 Yds 934 44 34	16.1 5.1 Avg 25.9 14.7 17.0	1 0 TD 0 0	72 21 Long 48 19 20				
Total Opponents KICKOFF RET Derek Keaton Montay Crockett Patrick Flowe Total	21 13 TURNS No. 36 3 2 41	339 66 Yds 934 44 34 1012	16.1 5.1 Avg 25.9 14.7 17.0 24.7	1 0 TD 0 0 0	72 21 Long 48 19 20 48				
Total Opponents KICKOFF RET Derek Keaton Montay Crockett Patrick Flowe Total	21 13 TURNS No. 36 3 2	339 66 Yds 934 44 34	16.1 5.1 Avg 25.9 14.7 17.0	1 0 TD 0 0	72 21 Long 48 19 20				
Total Opponents KICKOFF RET Derek Keaton Montay Crockett Patrick Flowe Total Opponents	21 13 TURNS No. 36 3 2 41 36	339 66 Yds 934 44 34 1012 525	16.1 5.1 Avg 25.9 14.7 17.0 24.7	1 0 TD 0 0 0	72 21 Long 48 19 20 48				
Total Opponents KICKOFF RET Derek Keaton Montay Crockett Patrick Flowe Total Opponents	21 13 TURNS No. 36 3 2 41 36	339 66 Yds 934 44 34 1012 525	Avg 25.9 14.7 17.0 24.7 14.6	1 0 TD 0 0 0	72 21 Long 48 19 20 48 39				
Total Opponents KICKOFF RET Derek Keaton Montay Crockett Patrick Flowe Total Opponents	21 13 FURNS No. 36 3 2 41 36	339 66 Yds 934 44 34 1012 525	16.1 5.1 Avg 25.9 14.7 17.0 24.7	1 0 TD 0 0 0 0	72 21 Long 48 19 20 48				
Total Opponents KICKOFF RET Derek Keaton Montay Crockett Patrick Flowe Total Opponents INTERCEPTIC Antonio Glover	21 13 FURNS No. 36 3 2 41 36 DN RET No.	339 66 Yds 934 44 34 1012 525	16.1 5.1 Avg 25.9 14.7 17.0 24.7 14.6	1 0 0 0 0 0 0 0	72 21 Long 48 19 20 48 39				
Total Opponents KICKOFF RET Derek Keaton Montay Crockett Patrick Flowe Total Opponents INTERCEPTIC Antonio Glover Caleb Williams	21 13 No. 36 3 2 41 36 DN RET No. 6	339 66 Yds 934 44 34 1012 525	16.1 5.1 Avg 25.9 14.7 17.0 24.7 14.6 Avg 8.5	1 0 0 0 0 0 0 0	72 21 Long 48 19 20 48 39 Long 36				
Total Opponents KICKOFF RET Derek Keaton Montay Crockett Patrick Flowe Total Opponents INTERCEPTIC Antonio Glover Caleb Williams Matt Dobson	21 13 No. 36 3 2 41 36 DN RET No. 6	339 66 Yds 934 44 34 1012 525 TURNS Yds 51 35	16.1 5.1 25.9 14.7 17.0 24.7 14.6 Avg 8.5 11.7	1 0 0 0 0 0 0 0 0	72 21 Long 48 19 20 48 39 Long 36 17				
Total Opponents KICKOFF RET Derek Keaton Montay Crockett Patrick Flowe Total Opponents INTERCEPTIC Antonio Glover Caleb Williams Matt Dobson Darrius White	21 13 No. 36 3 2 41 36 No. 6 3	339 66 Yds 934 44 34 1012 525 TURNS Yds 51 35 37	16.1 5.1 25.9 14.7 17.0 24.7 14.6 Avg 8.5 11.7 18.5	1 0 0 0 0 0 0 0 0 0	72 21 21 48 19 20 48 39 Long 36 17 34				
Total Opponents KICKOFF RET Derek Keaton Montay Crockett	21 13 No. 36 3 2 41 36 DN RET No. 6 3 2	339 66 934 44 34 1012 525 TURNS Yds 51 35 37 43	Avg 25.9 14.7 17.0 24.7 14.6 Avg 8.5 11.7 18.5 21.5	1 0 0 0 0 0 0 0 0	72 21 48 19 20 48 39 Long 36 17 34 24				
Total Opponents KICKOFF RET Derek Keaton Montay Crockett Patrick Flowe Total Opponents INTERCEPTIO Antonio Glover Caleb Williams Matt Dobson Darrius White Darius Jones, Jr.	21 13 No. 36 3 2 41 36 DN RET No. 6 3 2 2	339 66 Yds 934 44 34 1012 525 Yds 51 35 37 43 -2	16.1 5.1 25.9 14.7 17.0 24.7 14.6 Avg 8.5 11.7 18.5 21.5 -1.0	10000000000000000000000000000000000000	72 21 48 19 20 48 39 Long 36 17 34 24				
Total Opponents KICKOFF RET Derek Keaton Montay Crockett Patrick Flowe Total Opponents INTERCEPTIC Antonio Glover Caleb Williams Matt Dobson Darrius White Darius Jones, Jr. Ross Alexander	21 13 No. 36 3 2 41 36 DN RET No. 6 3 2 2 2	339 66 934 44 34 1012 525 TURNS Yds 51 35 37 43 -2 11	Avg 25.9 14.7 17.0 24.7 14.6 Avg 8.5 11.7 18.5 21.5 -1.0 11.0	10000000000000000000000000000000000000	72 21 48 19 20 48 39 Long 36 17 34 24 0				
Total Opponents KICKOFF RET Derek Keaton Montay Crockett Patrick Flowe Total Opponents INTERCEPTIC Antonio Glover Caleb Williams Matt Dobson Darrius White Darius Jones, Jr. Ross Alexander Jay Ellison Total	21 13 No. 36 3 2 41 36 ON RET No. 6 3 2 2 2 1	339 66 934 44 1012 525 Yds 51 35 37 43 -2 11 3	Avg 25.9 14.7 17.0 24.7 14.6 Avg 8.5 11.7 18.5 21.5 -1.0 11.0 3.0	TD 0 0 0 0 0 0 0 0 0 0 0 0 0 0 0 0 0 0 0	72 21 48 19 20 48 39 Long 36 17 34 24 0				
Total Opponents KICKOFF RET Derek Keaton Montay Crockett Patrick Flowe Total Opponents INTERCEPTIC Antonio Glover Caleb Williams Matt Dobson Darrius White Darius Jones, Jr. Ross Alexander Jay Ellison Total Opponents	21 13 No. 36 3 2 41 36 DN RET No. 6 3 2 2 2 1 1 17	339 66 934 44 34 1012 525 TURNS Yds 51 35 37 43 -2 11 3	Avg 25.9 14.7 17.0 24.7 14.6 Avg 8.5 11.7 18.5 21.5 -1.0 3.0 10.5	TD 0 0 0 0 0 0 0 0 0 0 0 0 0 0 0 0 0 0 0	72 21 48 19 20 48 39 Long 36 17 34 24 0 11 3 36				
Total Opponents KICKOFF RET Derek Keaton Montay Crockett Patrick Flowe Total Opponents INTERCEPTIC Antonio Glover Caleb Williams Matt Dobson Darrius White Darius Jones, Jr. Ross Alexander Jay Ellison Total Opponents	21 13 No. 36 3 2 41 36 DN RET No. 6 3 2 2 2 2 1 1 17 10	339 66 934 44 34 1012 525 Yds 51 35 37 43 -2 11 3 178	Avg 25.9 14.7 17.0 24.7 14.6 Avg 8.5 11.7 18.5 21.5 -1.0 3.0 10.5	TD 0 0 0 0 0 0 0 0 0 0 0 0 1 1	72 21 48 19 20 48 39 Long 36 17 34 24 0 11 3 36 56				
Total Opponents KICKOFF RET Derek Keaton Montay Crockett Patrick Flowe Total Opponents INTERCEPTIC Antonio Glover Caleb Williams Matt Dobson Darrius White Darius Jones, Jr. Ross Alexander Jay Ellison Total Opponents FUMBLE RET	21 13 No. 36 3 2 41 36 DN RET No. 6 3 2 2 2 1 17 10	339 66 934 44 34 1012 525 TURNS Yds 51 35 37 43 -2 11 3 178 109	Avg 25.9 14.7 17.0 24.7 14.6 Avg 8.5 11.7 18.5 21.5 -1.0 10.5 10.9	TD 0 0 0 0 0 0 0 0 0 0 0 0 0 0 0 0 TD	72 21 Long 48 19 20 48 39 Long 36 17 34 24 0 11 3 36 56				
Total Opponents KICKOFF RET Derek Keaton Montay Crockett Patrick Flowe Total Opponents INTERCEPTIC Antonio Glover Caleb Williams Matt Dobson Darrius White Darius Jones, Jr. Ross Alexander Jay Ellison Total Opponents FUMBLE RET Riyahd Jones	21 13 No. 36 3 2 41 36 DN RET No. 6 3 2 2 2 1 1 17 10 VNS. 8 10 10 10 10 10 10 10 10 10 10 10 10 10	339 66 934 44 34 1012 525 TURNS Yds 51 35 37 43 -2 11 3 178 109	Avg 25.9 14.7 17.0 24.7 14.6 Avg 8.5 11.7 18.5 21.5 -1.0 11.0 3.0 10.5 10.9	TD 0 0 0 0 0 0 0 0 0 0 0 1 1	72 21 Long 48 19 20 48 39 Long 36 17 34 24 0 11 3 36 56				
Total Opponents KICKOFF RET Derek Keaton Montay Crockett Patrick Flowe Total Opponents INTERCEPTIC Antonio Glover Caleb Williams Matt Dobson Darrius White Darius Jones, Jr. Ross Alexander Jay Ellison Total Opponents FUMBLE RET	21 13 No. 36 3 2 41 36 DN RET No. 6 3 2 2 2 1 17 10	339 66 934 44 34 1012 525 TURNS Yds 51 35 37 43 -2 11 3 178 109	Avg 25.9 14.7 17.0 24.7 14.6 Avg 8.5 11.7 18.5 21.5 -1.0 10.5 10.9	TD 0 0 0 0 0 0 0 0 0 0 0 0 0 0 0 0 TD	72 21 Long 48 19 20 48 39 Long 36 17 34 24 0 11 3 36 56				

	G	Rush	Rec	PR	KOR	IR	Tot	Avg/G
Matt Breida	13	1608	6	0	0	0	1614	124.2
Derek Keaton	13	15	49	276	934	0	1274	98.0
L.A. Ramsby	13	820	14	0	0	0	834	64.2
Wesley Fields	13	682	105	0	0	0	787	60.5
Kevin Ellison	11	708	0	0	0	0	708	64.4
Favian Upshaw	13	583	0	0	0	0	583	44.8
BJ Johnson	9	-3	249	0	0	0	246	27.3
Myles Campbell	13	20	130	0	0	0	150	11.5
Chaz Thornton	12	137	0	0	0	0	137	11.4
Ryan Longoria	13	-3	121	0	0	0	118	9.1
Montay Crockett	12	17	31	0	44	0	92	7.7
Noah Hickey	10	65	0	0	0	0	65	6.5
Vegas Harley	11	58	0	4	0	0	62	5.6
Malik Henry	9	6	46	0	0	0	52	5.8
Antonio Glover	13	0	0	0	0	51	51	3.9
Keigan Williams	11	0	50	0	0	0	50	4.5
Darrius White	13	0	0	0	0	43	43	3.3
Matt Dobson	11	0	0	0	0	37	37	3.4
Caleb Williams	12	0	0	0	0	35	35	2.9
Patrick Flowe	12	0	0	0	34	0	34	2.8
Ironhead Gallon	13	0	0	33	0	0	33	2.5
Ken Butler, Jr.	11	0	0	26	0	0	26	2.4
James Dean	13	0	23	0	0	0	23	1.8
Demarcus Godfrey	10	13	0	0	0	0	13	1.3
Thomas Banks	4	11	0	0	0	0	11	2.8
Ross Alexander	13	0	0	0	0	11	11	0.8
Jay Ellison	13	0	0	0	0	3	3	0.2
Ryan Brown	7	2	0	0	0	0	2	0.3
Logan Hunt	13	2	0	0	0	0	2	0.2
Darius Jones, Jr.	13	0	0	0	0	-2	-2	-0.2
TEAM	9	-22	0	0	0	0	-22	-2.4
Total	13	4719	824	339	1012	178	7072	544.0
Opponents	13	1702	2693	66	525	109	5095	391.9

PUNTING									
	No.	Yds	Avg	Long	TB	FC	120	50+	Blkd
Ryan Nowicki	33	1355	41.1	50	3	12	13	1	0
Matt Flynn	8	328	41.0	55	1	1	1	1	0
Kevin Ellison	1	33	33.0	33	0	0	1	0	0
TEAM	1	0	0.0	0	0	0	0	0	1
Total	43	1716	39.9	55	4	13	15	2	1
Opponents	58	2432	41.9	73	5	9	14	18	3

KICKUFFS	No.	Yds	Ava	ТВ	OB	Retn	Net	YdLn
Younghoe Koo	67	4182	62.4	45	0	netii	net	IULII
Alex Hanks	22	1325	60.2	8	0			
Total	89	5507	61.9	53	0	525	41.1	23
Opponents	64	4006	62.6	23	0	1012	37.8	27

FIELD GOAL	LS								
	FGM-FGA	Pct	01-19	20-29	30-39	40-49	50-99	Lg	Blk
Alex Hanks	8-10	80.0	0-0	4-4	3-5	1-1	0-0	40	0
Younghoe Koo	7-9	77.8	0-0	4-4	1-3	2-2	0-0	48	0

G	eorgia Southern	Opponent
West Virginia	-	(26),(32),(22)
estern Michigan	(22),(25)	(34)
e Citadel	(22),(40)	-
Idaho	(32),(30),(35)	(18),(40)
UL Monroe	(29),31	(44)
w Mexico State	-	46
Appalachian State	35	(44), 52
xas State	(44),(21),(25)	(33),(28)
Troy	(23)	(20)
Georgia	31,(48)	48,(43)
uth Alabama	(21),(38)	(24)
orgia State	37	-
wling Green	-	-
	ld Goal was m	-

EAGLES GATA

COACHING STAFF

MEET THE EAGLES

STUDENT SERVICES

2015 DEFENSIVE STATISTICS

	GP-GS	Solo	Ast	Total	TFL/Yds	Sacks-Yds	Int-Yds	PBU	QBH	F. Rcv-Yds	FF	Blocked Kicks	Safety
7 Antwione Williams	13-13	48	59	107	10.5-37	4.0-22		3	2		4		
7 Ironhead Gallon	13-12	39	42	81	4.5-24	1.5-12		3	2			2	
Matt Dobson	11-10	32	24	56	1.5-7	1.0-6	2-37	4					
6 Antonio Glover	13-13	30	26	56	2.0-2		6-51	3		1-0			
4 Chris DeLaRosa	13-4	26	17	43	4.0-15	1.0-7			11		2		
4 Tay Hicklin	13-5	28	12	40	0.5-1			4					
1 Jamal Johnson	13-2	17	22	39	6.5-28	3.0-20			5	1-0			
Darrius White	13-11	25	11	36	1.0-2		2-43	10		1-0	1	1	
9 Jay Ellison	13-13	12	21	33	3.5-12	2.5-11	1-3		2				
Darius Jones, Jr.	13-10	22	10	32	2.0-7		22	4					
1 Logan Hunt	13-8	14	16	30							11		
6 Bernard Dawson	13-12	11	17	28	6.0-41	4.0-36			4				
0 Darrius Sapp	13-11	7	16	23	1.5-3				1				
9 Caleb Williams	12-10	14	7	21			3-35	11		1-62			
0 Ryan George	12-2	7	11	18	4.0-26	3.5-26							
4 Riyahd Jones	11-2	9	2	11	1.5-3	0.5-1				2-74	1		
2 William Bussey	13-1	8	3	11	2.0-5								
8 Ken Butler, Jr.	11-0	6	4	10	0.5-3	0.5-3							
2 Ross Alexander	13-1	3	7	10			1-11		1				
2 Nardo Govan	11-1	3	5	8	1.0-1				2	2-0	1		
R.J. Murray	8-0	3	4	7									
1 Wesley Fields	13-1	4	2	6									
4 Tre Griffin	12-0	1	5	6									
1 Myles Campbell	13-10	4	2	6									
Robert Brice II	3-0	5		5									
7 Zack Copeland	9-0	3	2	5									
Demarcus Godfrey	10-0	2	2	4									
Rayquan Sam	13-0	3	1	4									
B Patrick Flowe	12-0		4	4						1-0			
O Cliff Saggus	3-0	3	1	4									
6 Jalen Green-Stewart	6-0	3		3									
5 Ian Bush	4-0	1	2	3	0.5-4	0.5-4							
Younghoe Koo	10-0	1	2	3									
3 James Dean	13-7	3		3						1-0			
4 Lennie Richardson	5-2	3		3									
0 Noah Hickey	10-0	1	1	2									
2 Joshua Moon	5-0	2		2	1.0-1								
0 Vegas Harley	11-0	2		2									
7 Malik Henry	9-0	1	1	2									
Steve Williams	2-0	2		2									
8 Thomas Banks	4-0	2		2							1		
3 Maurice Hunt	13-0	1	1	2									
2 Sean Gaddy	3-0	1	1	2									
2 BJ Johnson	9-5	1		1									
Ryan Longoria	13-11	1		1									
Christian Williams	1-1	1		1									
Keigan Williams	11-0	1		1									
Kurt Oehlbeck	5-0		1	1									
Zander Yost	4-0		1	1									
Jacob Schofill	4-0	1		1									
7 Jake Banta	13-0	1		1									
Ryan Nowicki	10-0	1		1									
Cody Rediger	13-0		1	1									
M TEAM	9-0											1	1
Total	13-0	419	366	785	54-222	22-148	17-178	42	20	10-136	11	4	1
Opponents	13-0	552	404	956	71.0-255	8-51	10-109	12	13	11-154	13	1	

2015 INDIVIDIIAI CIIMMADIEC

EAGLES GATA

COACHING STAFF

MEET THE EAGLES

STUDENT SERVICES

Test Virginia Testern Michigan The Citadel			OID NOT PLA	Y (SUSPE	NDED)	_	_	_		1	Mr. at VCtt.	43	_			20	_		_
ne Citadel aho											West Virginia	13		4	15.4	29		0 17	
aho	17		OID NOT PLA			21	1	5	00.4		Western Michigan	4 2	11	0	25.0	7 21		0 7 0 11	
	17	10 0 6 1		80 105		21 36	0	0	98.4 91.6		The Citadel Idaho	2	<u>2</u> 1	0	100.0 50.0	22		0 11	
M	9	3 1		48		24	0	0	55.9		ULM	1	0	0	0.0	0		0 22	
w Mexico St.	5	2 0		64		60	0	0	213.5		New Mexico St.	3	2	0	66.7	21		0 12	
palachian State		5 1		64		27	2	8	76.1		Appalachian State	2	0	1	0.0	0		0 0	
ras State	5	2 0		23		13	1	10	78.6		Texas State	1	1	0	100.0	8		0 8	
y	4	2 0	50.0	58	1	35	0	0	254.3		Troy	3	2	0	66.7	27		0 19)
orgia	2	1 0	50.0	-3	0	0	0	0	37.4		Georgia	5	3	0	60.0	47		0 28	3
uth Alabama	4	2 0	50.0	40	1	23	0	0	216.5		South Alabama	3	2	0	66.7	13		0 7	
orgia State	13	4 2	30.8	53	0	20	2	16	34.2		Georgia State	6	2	0	33.3	15		0 12	2
wling Green	5	3 0	60.0	65	1	31	0	0	235.2		Bowling Green	3	1	0	33.3	17		0 17	7
TALS	89	40 5	44.9	597	7 4	60	6	39	104.9		TOTALS	48	19	5	39.6	227		0 28	3
USHING SU	IMMARY																		
	No-Yds/TD	WVU	WM	U	CIT	IDAHO)	ULM	NMSU	APP	TXST	TROY	UGA		USA	GAS	T	BGU	
Breida :	203-1608/17	17-70/0	11-17	6/4 1	13-164/2	12-179/	2	19-149/2	13-137/1	14-78/0	23-205/2	17-84/1	20-66/0	2	1-187/2	8-45,	0	15-68/1	1
Ramsby	166-820/13	10-28/0			10-60/1	11-64/0)	13-98/2	11-85/2	9-58/1	17-69/1	19-82/1	12-36/1	1	14-89/1	15-65	/1	12-44/1	1
Ellison	114-708/8	DNP	DNF)	6-18/2	13-134/	2	13-74/0	6-104/1	10-46/1	13-62/0	12-77/0	8-44/0		9-74/2	11-5,	0	13-70/0)
Fields	101-682/7	9-17/0			11-62/1	8-47/1		17-92/2	5-38/1	4-7/0	9-158/1	9-40/0	5-14/0		5-47/0	4-3/		9-75/1	
Jpshaw	80-583/6	16-64/0			4-5/0	1-2/0		3-46/0	6-51/2	11/0	-	6-19/0	7-67/0		3-8/0	5-20,	0	12-199/	4
Thornton	20-137/1	1-7/0	2-7/		1-67/0	3-7/0		-	5-28/0	-	2-7/0	2-3/1	DNP		2-14/0	-		23/0	
Hickey	9-65/0	DNP	DNF)	1-4/0	13/0		-	4-15/0	-	2-3/0	-	DNP		1-46/0	-		-	
Harley	9-58/1	2-4/0	-		DNP	1-14/0		DNP	5-36/0	-	-	- 20/4	-		1-4/1	-		-	
Campbell	1-20/1	-	-		-	-		- 2 (0	-	-	-	1-20/1	-		- 4 20/0	-		-	
Crockett	2-17/0	-	DNF	,	-	-		13/0	-	-	-	-	-		1-20/0	-		1 15/0	
Keaton	1-15/0	- DND	- DNI	,	- DND	-		-	2 12/0	-	-	-	-		-	-		1-15/0	
Godfrey	2-13/0	DNP	DNF		DNP	1.0/0		- DND	2-13/0	- DND	- DND	- DND	- DAID		- DND	- DNI		- DND	
Banks	7-11/0	2-5/0	2-2/	U	2-4/0	1-0/0		DNP	DNP	DNP	DNP	DNP	DNP		DNP	DNF		DNP	
Henry Junt	1-6/0	-	1 2/	n	-	DNP -		DNP -	-	-	DNP -	-	1-6/0		-	DNF -		-	
Hunt Brown	1-2/0 1-2/0	DNP	1-2/ DNF		DNP				1-2/0	DNP	-	-	DNP			 DNF	,		
Longoria	13/0	DNP -	UNI -		- UNP				1-2/0	UNP -		-	<u> </u>		-	13/			
Longoria Iohnson	13/0				-	13/0		DNP	DNP	DNP	DNP	-			-	13/	U		
AM	922/0	DNP	11/	0	11/0	-		11/0	12/0	DNP	11/0	DNP	DNP		-			416/0)
ECEIVING S	SUMMARY	,																	
	No-Yds/TD	WVU	WM		CIT	IDAHO		ULM	NMSU	APP	TXST	TROY	UGA		USA	GAS		BGU	
Johnson	15-249/0	1-12/0			1-10/0	4-93/0		DNP	DNP	DNP	DNP	1-19/0	1-28/0		1-6/0	4-57	0	1-17/0	
Campbell	8-130/0	-	-		2-37/0	-		1-11/0	1-12/0	2-46/0	-	-	1-17/0		1-7/0	-		-	
Longoria	12-121/0	-	-		5-43/0	1-11/0		1-13/0	1 (0/1	-	2-21/0	1-8/0	-		1-17/0	1-8/	U	1 17/0	
Fields Milliams	4-105/1	-	-		1-9/0	1-19/0		1 24/0	1-60/1	-	- DNP	-	- DND		-	-		1-17/0	
Williams Keaton	3-50/0 6-49/1	1-17/0			114/0	1-4/0		1-24/0	1-9/0	2-19/0		-	DNP -		1-23/1			1-17/0 -	
Henry	2-46/0	1-17/0			1-11/0	DNP		DNP		2-19/0	DNP	1-35/0			-	DNF)		
Crockett	1-31/1		DNF		-	- DINF		- DINF			- DINF	-			-	-		1-31/1	
)ean	1-31/1		- VIVI									1-23/1			-			ا /ا د-ı -	
Ramsby	4-14/0	-			1-5/0			-	1-4/0	-	-	-	1-2/0		-	1-3/	n		
Breida	3-6/0	-	-		-	-		-	-	11/0		-	13/0		-	-		-	
AME-BY-GA	AME PUNT										GAME-BY-GA	ME KICI							
St Virginia		NO YD 4 18		LONG 55	BLK 0	TB I2 0					ALEX HANKS West Virginia		PAT 0	ATT 0	PCT -	FG 0	ATT 0	PCT -	LONG -
stern Michigan		2 78		44	0	0 0					Western Michigan		5	5	100	2	2	100	25
ho		1 43		43	0	0 0					The Citadel		6	6	100	2	2	100	40
И		1 24		24	0	0 1					Idaho		5	5	100	3	3	100	35
TALS		8 32		55	0	1 1					ULM		6	7	85.7	1	2	50	29
											New Mexico St.		8	8	100	0	0	-	-
N NOWICKI		NO YD	S AVG	LONG	BLK	TB 120	0				Appalachian St.		1	1	100	0	1	0	-
st Virginia		1 49		49	0	0 1					TOTALS		31	32	96.7	8	10	80	40
Citadel		3 12		44	0	0 0													
v Mexico St.		3 14		49	0	1 2				I	YOUNGHOE KOO		PAT	ATT	PCT		ATT		LONG
alachian St.		5 21		48	0	0 2					Texas State		4	4	100	3	3	100	44
as State		1 27		27	0	0 0					Troy		6	6	100	1	1_	100	23
<u> </u>		1 37		37	0	0 1					Georgia		2	2	100	1	2	50	48
rgia		7 26		44	0	1 0					South Alabama		7	7	100	2	2	100	38
th Alabama		1 48 7 27		48	0	0 1					Georgia State		1 0	1	100	0	1	-	-
orgia State vling Green		7 <u>27</u> 4 17		45 50	0	0 5					Bowling Green TOTALS		8 28	8 28	100 100	7 7	9	77.8	48
rals		33 130		50 50	0	3 13					IVINES		40	20	100	,	,	11.0	70
AM		NO YD 1 0		LONG 0	BLK 1	TB 120													
uth Alabama TALS		1 0	0.0	0	1	0 0													
th Alabama		1 0 NO YD		LONG		0 0 TB 120													

Effic

-27.4

39.7 188.2 142.4 0.0 125.5 -100.0 167.2 142.3 139.0 103.1 54.3 80.9

58.5

2015 INDIVIDUAL SUMMARIES

EAGLES GATA

2016 SEASON

COACHING STAFF

MEET THE EAGLES

STUDENT SERVICES

ACKLES SUM	UA-A	TOT	WVU	WMU	CIT	IDAHO	ULM	NMSU	APP	TXST	TROY	UGA	USA	GAST	BGU
Williams	48-59	107	4-4	3-4	2-7	4-5	3-4	5-4	2-10	5-1	4-2	6-3	5-2	3-5	2-8
iallon	39-42	81	4-4	4-3	1-6	1-5	5-6	3-3	3-4	5-1	2-1	5-5	2-0	3-2	1-2
Glover	30-26	56	3-0	5-2	1-1	2-4	2-4	4-2	2-4	4-1	3-0	1-5	0-1	3-0	0-2
Dobson	32-24	56	6-2	4-5	1-1	3-3	2-3	1-2	DNP	DNP	2-0	1-3	3-0	6-3	3-2
DeLaRosa	26-17	43	1-0	4-0	2-2	6-3	- 2.1	1-1	4-4	1-1	2-0	0-2	1-1	3-2	1-1
licklin	28-12	40	2-1	1-1	0-4	1-1	2-1	3-1	6-2	7-0	1-0	- 1.3	2-0 1-1	2-0	1-1 0-2
ohnson White	17-22 25-11	39 36	1-0 2-0	1-1 3-4	2-2	0-6 1-1	0-1 1-0	1-0 2-0	5-3 4-2	1-1 1-1	3-1 1-0	1-3 4-1	2-1	1-1 3-1	1-0
Ellison	12-21	33	1-1	0-2	0-4	1-1	0-3	1-0	1-1	2-0	1-0	2-2	2-1	0-1	1-0
Jones	22-10	32	5-2	3-1	2-0	2-0	0-1	4-0	1-3	1-1	2-0	1-0	1-0	-	0-2
Hunt	14-16	30	1-0	0-3	2-3	-	-	2-0	2-0	1-0	0-1	1-0	3-1	1-4	1-4
Dawson	11-17	28	1-1	0-3	-	3-2	0-3	1-0	0-3	2-1	0-1	1-1	2-0	1-0	0-2
Sapp	7-16	23	0-1	1-0	1-1	0-1	0-2	3-1	0-5	-	-	1-2	1-0	0-1	0-2
Williams	14-7	21	DNP	1-0	0-1	1-1	0-2	1-1	2-1	1-0	1-0	0-1	1-0	3-0	3-0
George	7-11	18	-	DNP	1-2	1-3	2-1	0-1	0-2	-	1-0	-	-	2-1	0-1
Bussey	8-3	11	1-0	0-1	0-1	-	0-1	1-0	-	-	2-0	2-0	1-0	1-0	-
ones	9-2	11	- DND	- DND	- 1.2	-	4-0	- 1.0	0-1	2-0	2-0	1-0	0-1	DNP	DNP
Butler	6-4	10 10	DNP	DNP -	1-2 0-1	0-1	0-1	1-0	1-1 0-2	0-1	1-0 -	-	1-0 1-0	0-1	1-0
Alexander Govan	3-7 3-5	8	1-0	0-1	U-1 -	U-1 -	1-1 -	1-0	U-Z -	DNP			0-2	DNP	2-2
Jurray	3-3	<u>o</u>	DNP	DNP	2-3			1-0		DNP		DNP	0-2	DNP	<u>Z-Z</u>
Fields	4-2	6	-	-	-			1-0		-	1-0	-	2-1	-	0-1
Campbell	4-2	6	-	-	3-0	-	0-1	-		-	-	1-0	Z-1 -	-	0-1
riffin	1-5	6	-	0-1	0-2	-	-	-	0-1	0-1	-	DNP	-	-	1-0
opeland	3-2	5	DNP	-	2-1	-	-	-	DNP	DNP	-	DNP	1-1	-	-
Brice	5-0	5	3-0	1-0	1-0	DNP	DNP	DNP							
Sam	3-1	4	-	-	2-0	-	-	-	-	-	1-0	-	0-1	-	-
lowe	0-4	4	-	-	0-3	-	-	-	-	DNP	-	-	0-1	-	-
Godfrey	2-2	4	DNP	DNP	DNP	1-1	-	1-0	-	-	-	0-1	-	-	-
Saggus	3-1	4	DNP	DNP	2-1	DNP	DNP	1-0	DNP	DNP	DNP	DNP	- DND	DNP	DNP
ush	1-2	3	-	-	1-2	DNP	-	DNP							
)ean 'oo	3-0	3	- DND	- DND	1-0	-	- 0.1	1-0	1-0	-	-	- 0.1	-	-	-
loo Richardson	1-2 3-0	3	DNP -	DNP -	DNP 1-0	2-0	0-1 -	1-0 DNP	- DNP	- DNP	DNP	0-1 DNP	- DNP	DNP	- DNP
reen-Stewart	3-0	3	2-0	-	1-0	DNP	DNP	DNP	DNP	DNP	- UNP	DNP	1-0	- DNP	DNP
Villiams	2-0	2	2-0	-	DNP	DNP	DNP								
Hickey	1-1	2	DNP	DNP	-	0-1	1-0	-	-	-	-	DNP	-	-	-
Hunt	1-1	2	-	-	-	-	-	-	-	-	-	1-0	-	-	0-1
Henry	1-1	2	-	-	-	DNP	DNP	-	1-1	DNP	-	-	-	DNP	-
Moon	2-0	2	-	-	1-0	1-0	-	DNP	DNP	DNP	DNP	DNP	DNP	DNP	DNP
Gaddy	1-1	2	DNP	DNP	DNP	DNP	1-0	-	DNP	DNP	DNP	DNP	0-1	DNP	DNP
Banks	2-0	2	-	-	2-0	-	DNP	DNP	DNP						
Harley	2-0	2	-	-	DNP	-	DNP	-	-	1-0	-	-	-	-	1-0
Rediger	0-1	1	-	-	-	-	-	-	-	-	-	-	-	-	0-1
Nowicki	1-0	1	- 1.0	DNP	-	DNP	DNP	- DND	- DND	- DND	-	-	-	-	1-0
<u>Johnson</u> . Williams	1-0 1-0	<u>1</u> 1	1-0	- DNP	- DNP	- DNP	DNP DNP	DNP DNP	DNP DNP	DNP DNP	- DNP	- DNP	- DNP	- DNP	- DNP
chofill	1-0	1	1-0 DNP	DNP	- UNP	DNP	DNP	- UNP	DNP	- UNP	DNP	DNP	1-0	DNP	DNP
Yost	0-1	<u> </u>	DNP	DNP		DNP	DNP		DNP		DNP	DNP	0-1	DNP	DNP
0ehlbeck	0-1	1	DNP	DNP	DNP	DNP	DNP	-	-	-	-	DNP	0-1	DNP	DNP
Longoria	1-0	1	-	1-0	-	-	-	-	-	-	-	-	-	-	-
Williams	1-0	1	-	-	-	-	-	-	1-0	DNP	-	DNP	-	-	-
Banta	1-0	1	-	-	-	-	-	1-0	-	-	-	-	-	-	-
CKLES FOR	I OCC CIIN	IAA A DV													
CULES LOW	UA-A	TOT	WVU	WMU	CIT	IDAHO	ULM	NMSU	APP	TXST	TROY	UGA	USA	GAST	BGU
Villiams	9-3	10.5	1.0-1	0.5-4	-	-	1.5-4	1.0-5	-	3.0-9	-	1.0-1	1.5-11	1.0-2	-
ohnson	6-1	6.5	-	-	-	-	-	1.0-4	3.0-9	-	-	1.5-14	-	1.0-1	-
awson	5-2	6.0	1.5-21	0.5-3	-	1.0-5	-	-	-	1.0-4	-	1.0-7	1.0-1	-	-
allon	3-3	4.5	0.5-3	-	-	-	1.0-2	-	-	-	1.0-7	1.0-3	-	-	1.0-9
<u>eLaRosa</u>	4-0	4.0	-	1.0-7	1.0-2	-	-	-	-	1.0-1	-	-	-	-	1.0-5
ieorge	3-2	4.0	-	DNP	-	1.0-10	1.5-7	0.5-0	-	101	-	- 0.5.1	100	1.0-9	-
llison	2-3	3.5	-	-	-	-	0.5-2	-	0.5-0	1.0-1	102	0.5-1	1.0-8	-	-
Bussey ones	2-0 2-0	2.0	-	-	-	-	-	-	-	1.0-4	1.0-2	-	1.0-3 1.0-3	-	-
llover	1-2	2.0	-	-	1.0-1		1.0-1			1.0-4	-	-	1.0-3	-	
app	0-3	1.5	0.5-1		-		-	0.5-1	0.5-1						
Dobson	1-1	1.5	- 0.5-1	-	-	-	0.5-1	- 0.5-1	DNP	DNP	-	-	1.0-6	-	-
ones	1-1	1.5	-	-	-	-	1.0-2	-	-	-	-	-	0.5-1	DNP	DNP
ovan	1-0	1.0	-	-	-	-	-	-	-	DNP	-	-	-	DNP	1.0-1
Vhite	1-0	1.0	-	-	-	-	-	-	-	-	-	-	-	1.0-2	-
<u>loon</u>	1-0	1.0	-	-	1.0-1	-	-	DNP	DNP	DNP	DNP	DNP	DNP	DNP	DNP
ush	0-1	0.5	-	-	0.5-4	DNP	-	DNP							
utler	0-1	0.5	DNP	DNP	0.5-3	-	-	-	-	-	-	-	-	-	-
icklin	0-1	0.5	0.5-1	-	-	-	-	-	-	-	-	-	-	-	-
CKS SUMM	ARY														
	UA-A	TOT	WVU	WMU	CIT	IDAHO	ULM	NMSU	APP	TXST	TROY	UGA	USA	GAST	BGU
Williams	3-2	4.0	-	0.5-4	-	-	1.0-2	1.0-5	-	-	-	-	1.5-11	-	-
)awson	3-2	4.0	1.5-21	0.5-3	-	1.0-5	-	-	-	-	-	1.0-7	-	-	-
George	3-1	3.5	-	DNP	-	1.0-10	1.5-7	-	-	-	-	-	-	1.0-9	-
ohnson	3-0	3.0	-	-	-	-	-	1.0-4	1.0-3	-	-	1.0-13	-	-	-
llison	2-1	2.5	-	-	-	-	0.5-2	-	-	1.0-1	-	-	1.0-8	-	-
allon	1-1	1.5	0.5-3	-	-	-	-	-	-	-	-	-	-	-	1.0-9
Oobson	1-0	1.0	-	-	-	-	-	-	DNP	DNP	-	-	1.0-6	-	-
eLaRosa	1-0	1.0	-	1.0-7	-	-	-	-	-	-	-	-	-	-	-
nes	0-1	0.5	-	-	-	-	-	-	-	-	-	-	0.5-1	DNP	DNP
ısh	0-1	0.5	- DUD	- DND	0.5-4	DNP	-	DNP							
Butler	0-1	0.5	DNP	DNP	0.5-3	_	-	-	-	-	-	-	-	-	-

GAME	FINAL				UART		1ST DOV	NNS	RUSHING	F	PASSING	<u> </u>	TOT OFF	PUNTS		PEN	3RD	4TH	RED	SACKS	FIELD	-	POSSES	SION TI	ИE	
GM	SCORE	1	2	3	4	OT	R-P-PN	TOT	NO-YDS-TD	C-A-I	YDS	TD	ATT-YDS	NO-AVG	F-FL	NO-YDS	DNS	DNS	ZONE	NO-YDS	GOALS	1	2	3	4	T0
GS	0	0	0	0	0	-	11-2-1	14	57-195-0	2-13-4	29	0	70-224	5-46.4	2-1	1-15	5-16	0-4	0-0	2-24	0-0	8:03	8:13	10:10	7:41	34:0
at WVU	44	10	6	14	14	-	10-11-0	21	10-185-3	16-26-0	215	2	66-544	4-44.2	1-0	5-37	3-11	1-2	6-7	1-4	3-3	6:57	6:47	4:50	7:19	25:5
GS	43	7	16	10	10	-	12-1-1	14	52-413-5	1-4-0	7	0	56-420	2-39.0	1-0	4-35	5-12	0-3	5-5	2-14	2-2	3:20	8:47	7:57	9:17	29:2
VMU	17	3	6	0	0	-	5-14-0	19	26-25-0	24-36-3	227	2	62-252	4-40.0	2-1	6-37	5-12	0-2	3-3	0-0	1-1	11:40	6:13	7:03	5:43	30:3
GS	48	10	21	10	7	-	13-5-0	18	49-383-6	12-19-0	101	0	68-484	3-43.0	3-1	5-45	9-16	2-2	5-5	1-7	2-2	8:44	7:20	10:47	5:10	32:0
IT	13	0	0	7	6	-	13-2-0	15	54-318-2	2-8-2	42	0	62-360	3-45.3	7-3	4-32	5-12	0-2	1-1	1-5	0-0	6:16	7:40	4:13	9:50	27:5
iS	44	10	6	14	14	-	17-6-0	23	52-441-5	7-16-1	127	0	68-568	1-43.0	1-1	4-38	5-12	1-1	6-6	2-10	3-3	4:26	9:17	8:54	9:51	32:3
at IDAHO	20	3	10	7	0	-	8-10-2	20	34-111-0	20-36-2	284	2	70-395	4-33.2	0-0	2-15	1-10	1-3	1-1	0-0	2-2	10:34	5:43	6:06	5:09	27:3
GS	51	10	21	0	20	-	21-3-2	26	64-455-6	3-10-1	48	0	77-503	1-24.0	1-0	12-109	4-13	4-5	6-7	3-11	1-2	7:11	7:07	13:13	10:19	37:5
at ULM	31	0	10	7	14	-	3-11-2	16	26-47-0	21-36-3	232	3	62-279	3-26.0	1-0	10-72	5-14	1-2	3-3	0-0	1-1	7:49	7:53	1:47	4:41	22:1
GS	56	14	21	14	7	-	21-2-1	24	59-507-7	4-8-0	85	1	67-592	3-47.0	2-1	7-86	5-11	1-1	5-6	2-9	0-0	6:36	6:55	8:10	12:43	34:2
NMSU	26	0	7	7	12	-	7-9-3	19	29-133-0	20-37-1	253	3	66-386	5-33.2	1-0	4-40	5-14	0-2	3-3	0-0	0-1	8:24	8:05	6:50	2:17	25:3
SS	13	7	0	0	7	-	11-2-0	13	38-188-2	5-13-2	64	0	51-252	5-43.6	0-0	4-26	4-12	1-1	2-3	1-3	0-1	9:06	6:17	7:18	3:58	26:3
it APP	31	3	14	7	7	-	11-11-0	22	48-231-2	14-20-0	202	2	68-433	4-48.0	0-0	5-40	6-12	1-1	3-4	1-3	1-2	5:54	8:43	7:42	11:02	33:2
S	37	7	7	10	13	-	19-2-1	22	67-503-4	3-6-0	31	0	73-534	1-27.0	3-3	2-30	7-16	3-3	4-5	1-1	3-3	7:31	7:34	11:37	10:31	37:1
EXAS ST	13	0	6	7	0	-	7-5-1	13	31-126-0	10-27-2	87	1	58-213	5-48.6	0-0	2-20	6-14	0-1	2-2	1-10	2-2	7:29	7:26	3:23	4:29	22:4
GS	45	10	14	7	14	-	19-3-3	25	66-325-4	4-7-0	85	1	73-410	2-35.0	1-1	7-70	7-15	4-4	5-5	0-0	1-1	9:09	8:26	13:09	12:11	42:5
at TROY	10	10	0	0	0	-	3-8-0		18-68-0	14-29-1	144	0	47-212	4-47.0	3-2	4-41	3-10	0-1	1-1	0-0	1-1	5:51	6:34	1:51	2:49	
GS	17	0	7	7	3	0	9-2-0	11	53-233-1	4-7-0	44	0	60-277	7-261	1-1	3-25	6-16	0-1	1-3	2-20	1-2	6:23	10:43	6:07	9:32	
at UGA	23		0	7	3	6	9-8-0		30-130-2	16-25-0	183	1	55-313	5-204	2-2	2-15	2-10	1-1	1-1	1-8	1-2	8:37	4:17	8:53	5:28	
GS	55	7	21	17	10	-	18-2-0	20	56-489-6	4-7-0	53	1	63-542	2-24.0	2-2	7-67	5-11	1-2	5-5	4-26	2-2			10:31	5:41	
USA	17		7	3	0	-	4-3-2	9	36-74-1	7-19-2	62	0	55-136	7-43.1	0-0	4-25	3-14	0-0	2-2	0-0	1-1	10:02	3:12	4:29	9:19	
GS	7	0	7	0	0	-	6-4-4		44-135-1	6-19-2	68	3	63-203	7-38.6	1-0	6-38	4-14	1-2	1-2	1-9	0-1		10:42	7:29	3:08	
GAST	34	0	7	13	14	-	8-14-1	23	37-143-2	20-32-1	346	0	69-489	5-40.6	1-0	8-103	8-14	0-0	3-3	2-16	0-0	8:08	4:18		11:52	
GS	58	9	14	21	14	-	20-4-2		68-452-7	4-8-0	82	1	76-534	4-43.8	2-0	5-45	9-16	2-2	4-4	1-9	0-0		12:50		10:37	
3GSU	27	13	14	0	0	-	3-10-2	15	29-116-1	15-34-0	246	3	63-362	5-50.0	2-2	7-59	5-13	1-3	2-3	0-0	0-0	6:37	2:10	6:11	4:23	19:2
GS REI	ZON	E SI	JMI	MAF	RY																					
					TIN	NES IN					RUSH	ı	PASS		-			- FAILE	D TO SCO	RE INSIDE	20					
OPPONE	NT		SCO	RE	RED	ZONE	SCORES	5	POINTS	TDS	TDS		TDS	FGS		FGA	DOWN	IS	INT	FUN	l H	ALF	GAM	E		

GO INED COME 3	CIVIIVIA	<u> </u>													
		TIMES IN				RUSH	PASS			FAIL	ED TO SCOR	E INSIDE 20 -			
OPPONENT	SCORE	RED ZONE	SCORES	POINTS	TDS	TDS	TDS	FGS	FGA	DOWNS	INT	FUM	HALF	GAME	
at West Virginia	0-44	0	0	0	0	0	0	0	0	0	0	0	0	0	
Western Michigan	43-17	5	5	27	3	3	0	2	0	0	0	0	0	0	
The Citadel	48-13	5	5	31	4	4	0	1	0	0	0	0	0	0	
at Idaho	44-20	6	6	30	3	3	0	3	0	0	0	0	0	0	
at UL Monroe	51-31	7	6	37	5	5	0	1	1	0	0	0	0	0	
New Mexico State	56-26	6	5	35	5	5	0	0	0	0	0	0	1	0	
at Appalachian State	13-31	3	2	13	2	2	0	0	1	0	0	0	0	0	
Texas State	37-13	5	4	16	1	1	0	3	0	0	0	1	0	0	
at Troy	45-10	5	5	31	4	4	0	1	0	0	0	0	0	0	
at Georgia	17-23	3	1	7	1	1	0	0	1	1	0	0	0	0	
South Alabama	55-17	5	5	31	4	4	0	1	0	0	0	0	0	0	
Georgia State	7-34	2	1	7	1	1	0	0	1	0	0	0	0	0	
Bowling Green	58-27	4	4	28	4	4	0	0	0	0	0	0	0	0	
Totals		56	49	293	37	37	0	12	4	1	0	1	1	0	

SEASON PCT. (OVERALL): 49 of 56 (88%)

SEASON PCT. (TDS): 37 of 56 (66%)

SEASON PCT. (FGS): 12 of 56 (21%) SEASON PCT. (NO SCORE): 7 of 56 (13%)

OPPONENT RED ZONE SUMMARY

		TIMES IN				RUSH	PASS			FAII	ED TO SCOR	E INSIDE 20 -			
OPPONENT	SCORE	RED ZONE	SCORES	POINTS	TDS	TDS	TDS	FGS	FGA	DOWNS	INT	FUM	HALF	GAME	
at West Virginia	0-44	7	6	30	3	3	0	3	0	1	0	0	0	0	
Western Michigan	43-17	3	3	17	2	0	2	1	0	0	0	0	0	0	
The Citadel	48-13	1	1	6	1	1	0	0	0	0	0	0	0	0	
at Idaho	44-20	1	1	3	0	0	0	1	0	0	0	0	0	0	
at UL Monroe	51-31	3	3	21	3	0	3	0	0	0	0	0	0	0	
New Mexico State	56-26	3	3	20	3	0	3	0	0	0	0	0	0	0	
at Appalachian State	13-31	4	3	21	3	2	1	0	0	0	0	0	1	0	
Texas State	37-13	2	2	6	0	0	0	2	0	0	0	0	0	0	
at Troy	45-10	1	1	3	0	0	0	1	0	0	0	0	0	0	
at Georgia	17-23	1	1	7	1	0	1	0	0	0	0	0	0	0	
South Alabama	55-17	2	2	10	1	1	0	1	0	0	0	0	0	0	
Georgia State	7-34	3	3	20	3	1	2	0	0	0	0	0	0	0	
Bowling Green	58-27	3	2	14	2	1	1	0	0	1	0	0	0	0	
Totals		34	31	178	22	9	13	9	0	2	0	0	1	0	

SEASON PCT. (OVERALL): 31 of 34 (91%)

SEASON PCT. (TDS): 22 of 34 (65%)

SEASON PCT. (FGS): 9 of 34 (26%)

SEASON PCT. (NO SCORE): 3 of 34 (8%)

2015 GAME HIGHS

2016 SEASON

GEORGIA SOUT	THERN S	SUPERLATIVES
Rushes	23	Matt Breida vs Texas State (Oct 29, 2015)
Yards Rushing	205	Matt Breida vs Texas State (Oct 29, 2015)
TD Rushes	4	Matt Breida vs Western Michigan (Sep 12, 2015)
ID Rusiles		Favian Upshaw vs Bowling Green (Dec 23, 2015)
Long Rush	87	Matt Breida vs The Citadel (Sep 19, 2015)
Pass attempts	17	Kevin Ellison vs The Citadel (Sep 19, 2015)
Pass completions	10	Kevin Ellison vs The Citadel (Sep 19, 2015)
Yards Passing	105	Kevin Ellison at Idaho (Sep 26, 2015)
TD Passes	1	Kevin Ellison vs New Mexico St. (Oct 17, 2015)
10 1 03303	- '	Kevin Ellison at Troy (Nov 14, 2015)
-		Kevin Ellison vs South Alabama (Nov 28, 2015)
		Kevin Ellison vs Bowling Green (Dec 23, 2015)
Long Pass	60	Kevin Ellison vs New Mexico St. (Oct 17, 2015)
Receptions	5	Ryan Longoria vs The Citadel (Sep 19, 2015)
Yards Receiving	93	BJ Johnson at Idaho (Sep 26, 2015)
TD Receptions	1	Wesley Fields vs New Mexico St. (Oct 17, 2015)
10 neceptions		James Dean at Troy (Nov 14, 2015)
		Derek Keaton vs South Alabama (Nov 28, 2015)
		Montay Crockett vs Bowling Green (Dec 23, 2015)
Long Reception	60	Wesley Fields vs New Mexico St. (Oct 17, 2015)
Field Goals	3	Alex Hanks at Idaho (Sep 26, 2015)
riciu ddais		Younghoe Koo vs Texas State (Oct 29, 2015)
Long Field Goal	48	Younghoe Koo at Georgia (Nov 21, 2015)
Punts	7	Ryan Nowicki at Georgia (Nov 21, 2015)
ruits		Ryan Nowicki vs Georgia State (Dec 05, 2015)
Punting Avg	49.0	Ryan Nowicki vs Georgia State (Dec 05, 2015) Ryan Nowicki at West Virginia (Sep 5, 2015)
Long Punt	55	Matt Flynn at West Virginia (Sep 5, 2015)
Punts inside 20	5	Ryan Nowicki vs Georgia State (Dec 05, 2015)
Long Punt Return	72	Derek Keaton vs South Alabama (Nov 28, 2015)
Long Kickoff Return	48	Derek Keaton vs Georgia State (Dec 05, 2015)
Tackles	12	Antwione Williams at Appalachian State (Oct 22, 2015)
Sacks	1.5	Bernard Dawson at West Virginia (Sep 5, 2015)
Jacks	1.3	Ryan George at ULM (Oct 03, 2015)
		Antwione Williams vs South Alabama (Nov 28, 2015)
Tackles For Loss	3.0	Jamal Johnson at Appalachian State (Oct 22, 2015)
IdCKIES FUI LUSS	3.0	Antwione Williams vs Texas State (Oct 29, 2015)
Intercentions	3	Antonio Glover vs Western Michigan (Sep 12, 2015)
Interceptions		Alitolilo diover vs western witchigan (Sep 12, 2013)
TEAM		
Rushes	68	vs Bowling Green (Dec 23, 2015)
Yards Rushing	507	vs New Mexico St. (Oct 17, 2015)
Yards Per Rush	8.6	vs New Mexico St. (Oct 17, 2015)
TD Rushes	7	vs New Mexico St. (Oct 17, 2015)
ID Rusiles		vs Bowling Green (Dec 23, 2015)
Pass attempts	19	vs The Citadel (Sep 19, 2015)
r ass accempts	- 17	vs Georgia State (Dec 05, 2015)
Pass completions	12	vs The Citadel (Sep 19, 2015)
Yards Passing	127	at Idaho (Sep 26, 2015)
Yards Per Pass	12.1	at Troy (Nov 14, 2015)
TD Passes	1	vs New Mexico St. (Oct 17, 2015)
נסננט ו עו		at Troy (Nov 14, 2015)
		vs South Alabama (Nov 28, 2015)
-		vs Bowling Green (Dec 23, 2015)
Total Plays	77	at ULM (Oct 03, 2015)
Total Offense	592	vs New Mexico St. (Oct 17, 2015)
Yards Per Play	8.8	vs New Mexico St. (Oct 17, 2015)
Points	58	vs Bowling Green (Dec 23, 2015)
Sacks By	4	vs South Alabama (Nov 28, 2015)
First Downs	26	at ULM (Oct 03, 2015)
נוואנו אינווא	20	vs Bowling Green (Dec 23, 2015)
Penalties	12	at ULM (Oct 03, 2015)
Penalty Yards	109	at ULM (Oct 03, 2015)
Turnovers	5	at West Virginia (Sep 5, 2015)
	3	vs Western Michigan (Sep 12, 2015)
Interceptions By	3	
Dunte	7	at ULM (Oct 03, 2015)
Punts	7	at Georgia (Nov 21, 2015)
Dunting Ave	47.0	vs Georgia State (Dec 05, 2015)
Punting Avg	47.0	vs New Mexico St. (Oct 17, 2015)
Long Punt	55	at West Virginia (Sep 5, 2015)
Punts inside 20	5	vs Georgia State (Dec 05, 2015)
Long Punt Return	72	vs South Alabama (Nov 28, 2015)

INDIVIDUAL		FINE D
Rushes	23	Elijhaa Penny, at Idaho (Sep 26, 2015)
ards Rushing	163	Sony Michel, at Georgia (Nov 21, 2015) Evan McField, vs The Citadel (Sep 19, 2015)
D Rushes	2	Marcus Cox, at Appalachian State (Oct 22, 2015)
D Husiles		Kyler Neal, vs Georgia State (Dec 05, 2015)
ong Rush	60	Evan McField, vs The Citadel (Sep 19, 2015)
ass attempts	37	Andrew Allen, vs New Mexico St. (Oct 17, 2015)
ass completions	24	Zach Terrell, vs Western Michigan (Sep 12, 2015)
ards Passing	359	Skyler Howard, at West Virginia (Sep 5, 2015)
D Passes	3	Garrett Smith, at ULM (Oct 03, 2015)
		Andrew Allen, vs New Mexico St. (Oct 17, 2015)
		Nick Arbuckle, vs Georgia State (Dec 05, 2015)
		Matt Johnson, vs Bowling Green (Dec 23, 2015)
ong Pass	69	Garrett Smith, at ULM (Oct 03, 2015)
Receptions	13	Daniel Braverman, vs Western Michigan (Sep 12, 2015)
'ards Receiving D Receptions	166 2	Ajalen Holley, at ULM (Oct 03, 2015) Dezmon Epps, at Idaho (Sep 26, 2015)
v receptions		Joshua Bowen, vs New Mexico St. (Oct 17, 2015)
ong Reception	69	Ajalen Holley, at ULM (Oct 03, 2015)
ield Goals	3	Josh Lambert, at West Virginia (Sep 5, 2015)
ong Field Goal	44	Craig Ford, at ULM (Oct 03, 2015)
		Zach Matics, at Appalachian State (Oct 22, 2015)
unts	5	Lumi Kaba, vs Texas State (Oct 29, 2015)
		Brice Ramsey, at Georgia (Nov 21, 2015)
		Wil Lutz, vs Georgia State (Dec 05, 2015)
		Joe Davidson, vs Bowling Green (Dec 23, 2015)
unting Avg	50.0	Joe Davidson, vs Bowling Green (Dec 23, 2015)
ong Punt	73	Joe Davidson, vs Bowling Green (Dec 23, 2015)
Punts inside 20	2	Nick O'Toole, at West Virginia (Sep 5, 2015)
		J. Schroeder, vs Western Michigan (Sep 12, 2015) Brice Ramsey, at Georgia (Nov 21, 2015)
		Joe Davidson, vs Bowling Green (Dec 23, 2015)
ong Punt Return	21	Clint Stephens, vs Bowling Green (Dec 23, 2015)
ong Kickoff Return	39	Reggie Davis, at Georgia (Nov 21, 2015)
ackles	14	Derek Ibekwe, vs New Mexico St. (Oct 17, 2015)
acks	1.0	Noble Nwachukwu, , at West Virginia (Sep 5, 2015)
		Mark Thomas, vs The Citadel (Sep 19, 2015)
		Osvaldo Sombo, at Appalachian State (Oct 22, 2015)
		Nate Norwood, at Appalachian State (Oct 22, 2015)
		Aaron Shaw, vs Texas State (Oct 29, 2015)
		Davin Bellamy, at Georgia (Nov 21, 2015)
		Michael Shaw, vs Georgia State (Dec 05, 2015)
Tackles For Loss	3.0	Ben Banogu, at ULM (Oct 03, 2015)
		Osvaldo Sombo, at Appalachian State (Oct 22, 2015)
		Ronald Blair, at Appalachian State (Oct 22, 2015) Tyler Roberts, at Troy (Nov 14, 2015)
		Leonard Floyd, at Georgia (Nov 21, 2015)
nterceptions	3	Karl Joseph, at West Virginia (Sep 5, 2015)
		nan soseph/at trest riigina (sep s/2015)
ГЕАМ		
Rushes	54	vs The Citadel (Sep 19, 2015)
ards Rushing	313	vs The Citadel (Sep 19, 2015)
ards Per Rush	5.8	vs The Citadel (Sep 19, 2015)
D Rushes	3	at West Virginia (Sep 5, 2015)
ass attempts	37	vs New Mexico St. (Oct 17, 2015)
Pass completions	24	vs Western Michigan (Sep 12, 2015)
ards Passing	359	at West Virginia (Sep 5, 2015)
ards Per Pass	13.8	at West Virginia (Sep 5, 2015)
TD Passes	3	at ULM (Oct 03, 2015)
		vs New Mexico St. (Oct 17, 2015)
		vs Georgia State (Dec 05, 2015)
otal Plays	70	vs Bowling Green (Dec 23, 2015) at Idaho (Sep 26, 2015)
otal Offense	544	at West Virginia (Sep 5, 2015)
ards Per Play	8.2	at West Virginia (Sep 5, 2015)
oints	44	at West Virginia (Sep 5, 2015)
acks By	2	at Appalachian State (Oct 22, 2015)
		vs Georgia State (Dec 05, 2015)
irst Downs	23	vs Georgia State (Dec 05, 2015)
enalties	10	at ULM (Oct 03, 2015)
enalty Yards	103	vs Georgia State (Dec 05, 2015)
urnovers	5	vs The Citadel (Sep 19, 2015)
nterceptions By	4	at West Virginia (Sep 5, 2015)
unts	7	vs South Alabama (Nov 28, 2015)
Punting Avg	50.0	vs Bowling Green (Dec 23, 2015)
ong Punt	73	vs Bowling Green (Dec 23, 2015)
ounts inside 20	2	at West Virginia (Sep 5, 2015)
		vs Western Michigan (Sep 12, 2015)
		at Georgia (Nov 21, 2015)
Long Punt Return	21	at Georgia (Nov 21, 2015) vs Bowling Green (Dec 23, 2015) vs Bowling Green (Dec 23, 2015)

SCORING SUMMARIES

EAGLES GATA

			DRIVE	QTR/	DRIVE	SCORING
PPONENT	PLAYS		TIME	CLOCK	START	PLAY
/MU	4	81	1:38	1st-3:21	GS-19	Breida 9 yd run
/MU	-	-	-	2nd-11:10	-	Safety
/MU	11	61	5:58	2nd-5:06	GS-39	Breida 4 yd run
/MU	2	42	0:38	2nd-3:38	WMU-42	Breida 34 yd run
/MU	2	75	0:47	3rd-14:13	GS-25	Breida 70 yd run
/MU	8	32	3:54	3rd-9:31	WMU-36	Hanks 22 yd field goal
/MU	7	75	4:33	4th-6:32	GS-25	Ramsby 1 yd run
/MU	4	3	2:17	4th-4:01	WMU-11	Hanks 25 yd field goal
IT	4	6	1:44	1st-11:46	CIT-11	Hanks 22 yd field goal
IT	16	55	7:00	1st-1:25	GS-45	Ellison 1 yd run
IT	5	66	2:13	2nd-12:35	GS-34	Breida 25 yd run
IT	1	87	0:11		GS-13	Breida 87 yd run
				2nd-8:43		•
<u>IT</u>	7	35	3:24	2nd-3:50	CIT-35	Ellison 9 yd run
<u> T</u>	12	75	5:30	3rd-6:17	GS-25	Ramsby 7 yd run
IT	4	3	0:43	3rd-4:54	CIT-26	Hanks 40 yd field goal
IT	10	65	4:48	4th-12:50	GS-35	Fields 2 yd run
OAHO .	4	-1	1:35	1st-11:38	I-15	Hanks 32 yd field goal
AHO	1	83	0:11	1st-0:47	GS-17	Breida 83 yd run
AH0	10	67	4:11	2nd-9:45	GS-20	Hanks 30 yd fied goal
AHO	9	62	3:34	2nd-5:13	GS-20	Hanks 35 yd field goal
AHO	3	78	1:32	3rd-13:28	GS-22	Breida 66 yd run
AHO	8	76	4:21	3rd-6;14	GS-24	Fields 2 yd run
AHO	3	42	1:16	4th-14:25	I-42	Ellison 5 yd run
AHO .	13	57	6:29	4th-6:51	GS-43	Ellison 13 yd run
.M	-	-	-	1st-12:16	-	Butler Jr. 26 blocked punt return
_M	11	31	5:37	1st-5:22	ULM-43	Hanks 29 yd field goal
.M	9	64	3:36	2nd-12:58	GS-36	Breida 13 yd run
M	4		1:38	2nd-5:29	GS-28	Ramsby 1 yd run
LM	8	69	3:07	2nd -1:31	GS-31	Fields 1 yd run
.M	6	61	3:07	4th-10:59	GS-39	Ramsby 41 yd run
M	5	37	2:49	4th-6:04	ULM-37	Breida 6 yd run
M	8	44	3:29	4th-0:31	ULM-44	Fields 4 yd run
MSU	2	35	0:33	1st-7:23	NMSU-35	Fields 19 yd run
1SU	6	62	2:36	1st-3:23	GS-38	Breida 20 yd run
MSU	2	59	0:29	2nd-10:18	GS-41	Ellison 67 yd run
MSU	6	47	2:46	2nd-5:18	NMSU-47	Ramsby 23 yd run
MSU	3	74	1:11	2nd-2:35	GS-26	Fields 60 pass from Ellison
ASU	4	68	1:51	3rd-6:18	GS-32	Ramsby 5 yd run
	1	5	0:05			Upshaw 5 yd run
<u>ASU</u>				3rd-5:20	NMSU-5	
ISU	10	66	5:10	4th-13:47	GS-34	Upshaw 29 yd run
P	8	86	3:49	1st-11:11	GS-14	Ellison 12 yd run
<u>P</u>	7	75	3:02	4th-3:31	GS-25	Ramsby 19 yd run
ST	5	72	2:18	1st-11:38	GS-28	Breida 37 yd run
ST	6	70	3:00	2nd-11:47	GS-30	Breida 48 yd run
ī	10	75	4:43	3rd-10:17	GS-25	Fields 38 yd run
ST	11	48	4:57	3rd-3:02	GS-25	Koo 44 yd field goal
ST	4	7	2:02	4th-14:55	TXST-11	Koo 21 yd field goal
			1:19			Ramsby 7 yd run
SI	3	/8 00	6:02	4th-12:15	GS-22 GS-04	Koo 25 yd field goal
ST	9	88		4th-3:49	GS-04	
10Y	11		6:09	1st-5:19		Breida 3 yd run
DY	6	12	2:42	1st-1:47		Koo 23 yd field goal
0Y	4		2:14	2nd-11:54	GS-20	Campbell 20 yd run
0Y	3	33	1:20	2nd -1:24	TROY-33	Dean 23 yd pass from Ellison
0Y	15		8:20	3rd-6:40	GS-17	Ramsby 2 yd run
DY	17	75	12:01	4th-1:54	GS-25	Thornton 2 yd run
OY	-	-	-	4th-0:38	-	R. Jones 61 yd fumble return
ORGIA	11	69	6:30	2nd-3:47	GS-31	Ramsby 1 yd run
		-			-	
ORGIA	- 12		7.02	3rd-12:02		Ca. Williams 62 yd fumble return
ORGIA	13	44	7:02	4th-9:21	GS-25	Koo 48 yd field goal
UTH ALABAMA		56	2:56	1st-4:42	GS-44	Ellison 1 yd run
UTH ALABAMA	6	76	1:58	2nd-6:28	GS-24	Breida 1 yd run
JTH ALABAMA	6	62	2:54	2nd-1:36	GS-38	Keaton 23 yd pass from Ellison
UTH ALABAMA		8	0:38	2nd-0:27	USA-08	Ellison 2 yd run
JTH ALABAMA		75	0:13	3rd-11:26	GS-25	Breida 75 yd run
UTH ALABAMA		56	6:11	3rd-4:25	GS-40	Koo 21 yd field goal
JTH ALABAMA		56	2:02	3rd-0:00	GS-44	Ramsby 46 yd run
<u>JTH ALABAMA</u>		26	5:03	4th-7:14	USA-47	Koo 38 yd run
UTH ALABAMA		4	0:05	4th-5:44	USA-04	Harley 4 yd run
ORGIA STATE	8	63	3:30	2nd-10:32	GS-37	Ramsby 1 yd run
WLING GREEN	9	78	4:34	1st-8:52	GS-22	Ramsby 1 yd run
WLING GREEN	-	-	-	1st-7:29	-	Dobson PAT return
WLING GREEN	7	75	3:49	2nd-1:27	GS-25	Fields 26 yd run
						Crockett 31 pass from Ellison
OWLING GREEN	12	92	5:15	2nd-0:36	GS-8	
WLING GREEN	14	75	7:32	3rd-7:28	GS-25	Upshaw 3 yd run
OWLING GREEN	1	80	0:11	3rd-2:55	GS-20	Upshaw 80 yd run
MILINIC CDEEN	2	14	0:23	3rd-1:51	BG-14	Breida 1 yd run
WLING GREEN						Upshaw 8 yd run

GEORGIA SOUTHERN SCORING

78 To	otal Scores (54 Run, 4 Pass, 15 FG, 1 Special Forces, 1 Safety, 3 Defense)	
	16 First Quarter Scores (10 Run, 0 Pass, 4 Field Goals, 1 Special Forces, 0 Safety, 1 Defense)	
	24 Second Quarter Scores (17 Run, 4 Pass, 2 Field Goals, 0 Special Forces, 1 Safety, 0 Defense)	
	18 Third Quarter Scores (13 Run, 0 Pass, 4 Field Goals, 0 Special Forces, 0 Safety, 1 Defense)	
	20 Fourth Quarter Scores (14 Run, O Pass, 5 Field Goals, O Special Forces, O Safety, 1 Defense)	
	0 Overtime Scores (1 drive)	

GEORGIA SOUTHERN

Most Plays in a Scoring Drive:	17 - at Troy (17-75-12:01 TD)
Fewest Plays in a Scoring Drive:	1 -Six Times
Longest Scoring Drive:	92 yards - vs. Bowling Green (12-92-5:15 TD)
Shortest Scoring Drive:	-1 yards - at Idaho (4-(-1)-1:35 FG)
Longest TOP Scoring Drive:	12:01 - at Troy (17-75-12:01 TD)
Shortest TOP Scoring Drive:	0:05 -Twice
Average TOP on offensive scoring drives:	3-13

OPPONENTS

OFFORENTS	
Most Plays in a Scoring Drive:	15 - at Idaho (15-93-7:14 FG)
Fewest Plays in a Scoring Drive:	1 -at Georgia (1-25 TD)
Longest Scoring Drive:	93 - at Idaho (15-93-7:14 FG)
Shortest Scoring Drive:	-3 -vs. Texas State (4-(-3)-1:10 FG)
Longest TOP Scoring Drive:	7:20 - vs. Western Michigan (13-74-7:20 TD)
Shortest TOP Scoring Drive:	0:49 - at West Virginia (3-28-0:49 TD)
Average TOP on offensive scoring drives:	2:52

DRIVE START AVERAGES

ODTAINED	GEORGIA :	SOUTHERN	OPPONENTS		
OBTAINED	#	AVG	#	AVG	
Kickoff	65	27.9	89	23.9	
Punt	58	32.7	43	26.5	
Downs	12	40.8	9	39.8	
Field Goal Missed	3	31.0	4	19.5	
Fumble	10	54.0	11	44.3	
Interception	17	61.9	10	39.7	
ALL DRIVES	165	35.6	166	27.6	

2015 MISCELLANEOUS STATISTICS

							<u>015 n</u>	MIJCL	/\			IAH	<i>311</i> 0
	OWN CONVERSIONS												
DATE			OVERALL 31.2%	2.6	1ST QTR		ND QTR		D QTR		4TH QTR 50.0%		OVERTIME
Sept 5 Sept 12		5-16 5-12	41.7%	3-6 0-1	50.0% 0.0%	0-3 3-4	75.0%	0-3 1-4	0.0% 25.0%	2-4 1-3	33.3%		
Sept 19		9-16	56.2%	4-6	66.7%	1-2	50.0%		50.0%	1-2	50.0%		
Sept 26		5-12	41.7%	1-2	50.0%	1-4	25.0%	0-2	0.0%	3-4	75.0%		
Oct 3		4-13	30.8%	2-3	66.7%	1-2	50.0%		20.0%	0-3	0.0%		
Oct 17		5-11	45.5%	1-2	50.0%	1-2	50.0%		50.0%	2-5	40.0%		
Oct 22		4-12	33.3%	2-3	66.7%	0-3	0.0%	0-3	0.0%	2-3	66.7%		
Oct 29		7-16	43.8%	2-4	50.0%	2-4	50.0%		40.0%	1-3	33.3%		
Nov 14		7-15	46.7%	2-3	66.7%	1-3	33.3%		40.0%	2-4	50.0%		2.00/
Nov 21 Nov 28		6-16 5-11	37.5%	1-3	33.3%	3-5	60.0%	0-2	0.0% 50.0%	2-5	40.0%	0-1	0.0%
Nov 28 Dec 5		4-14	45.5% 28.6%	1-2 1-4	50.0% 25.0%	2-3 2-4	66.7% 50.0%		25.0%	0-2 0-2	0.0%		
Dec. 23		9-16	56.2%	1-3	33.3%	3-6	50.0%		100.0%	2-4	50.0%		
<u> </u>	Georgia Southern	76-181	42.0%	22-43	51.2%	20-45	44.4%			18-44	40.9%	0-1	0.0%
	Opponents	58-162	35.8%	20-50	40.0%	10-42	23.8%			21-42	50.0%	0-0	0.0%
	WN CONVERSIONS												
DATE			OVERALL		1ST QTR		ND QTR		D QTR		4TH QTR		OVERTIME
Sept 5		0-4	0.0%	0-0	0.0%	0-1	0.0%	0-2	0.0%	0-1	0.0%		
Sept 12		0-3	0.0%	0-1	0.0%	0-0	0.0%	0-1	0.0%	0-1	0.0%		
Sept 19 Sept 26		2-2 1-1	100.0% 100.0%	1-1 0-0	100.0%	0-0 0-0	0.0%		100.0%	0-0 0-0	0.0%		
Oct 3		4-5	80.0%	0-0	0.0%	1-1	100.0%		50.0%	2-2	100.0%		
Oct 17		1-1	100.0%	0-0	0.0%	0-0	0.0%	0-0	0.0%	1-1	100.0%		
Oct 22		1-1	100.0%	0-0	0.0%	0-0	0.0%		100.0%	0-0	0.0%		
Oct 29		3-3	100.0%	1-1	100.0%	0-0	0.0%		100.0%	1-1	100.0%		
Nov 14	at Troy	4-4	100.0%	0-0	0.0%	1-1	100.0%	1-1 1	100.0%	2-2	100.0%		
Nov 21		0-1	0.0%	0-0	0.0%	0-0	0.0%	0-0	0.0%	0-0	0.0%	0-1	0.0%
Nov 28		1-2	50.0%	0-0	0.0%	0-1	0.0%	0-0	0.0%	1-1	100.0%		
Dec 5		1-2	50.0%	0-0	0.0%	1-1	100.0%	0-1	0.0%	0-0	0.0%		
Dec 23		2-2	100.0%	0-0	0.0%	2-2	100.0%	0-0	0.0%	0-0	0.0%	• • •	0.00/
	Georgia Southern Opponents	20-31 6-20	64.5% 30.0%	2-3 1-4	66.7% 25.0%	5-7 1-6	71.4% 16.7%		54.5% 40.0%	7-9 2-5	77.8% 40.0%	0-1 0-0	0.0% 0.0%
TIME O	F POSSESSION												
DATE			0'	VERALL		1ST QTR	2ND	QTR	3RD Q	TR		4TH QTR	
DATE Sept 5	OPPONENT		0'	VERALL 34:07		1ST QTR 8:03	2ND	QTR 8:13	3RD Q	TR :10	4	4TH QTR 7:41	
Sept 5 Sept 12	opponent at West Virginia Western Michigan		0	34:07 29:21		8:03 3:20	2ND	8:13 8:47	10 7	:10 :57	4	7:41 9:17	
Sept 5 Sept 12 Sept 19	oPPONENT at West Virginia Western Michigan The Citadel		0'	34:07 29:21 32:01		8:03 3:20 8:44	2ND	8:13 8:47 7:20	10 7 10	:10 :57 :47	4	7:41 9:17 5:10	
Sept 5 Sept 12 Sept 19 Sept 26	opponent at West Virginia Western Michigan The Citadel at Idaho		0'	34:07 29:21 32:01 32:28		8:03 3:20 8:44 4:26		8:13 8:47 7:20 9:17	10 7 10 8	:10 :57 :47 :54		7:41 9:17 5:10 9:51	
Sept 5 Sept 12 Sept 19 Sept 26 Oct 3	OPPONENT at West Virginia Western Michigan The Citadel at Idaho at UL Monroe		0'	34:07 29:21 32:01 32:28 37:50		8:03 3:20 8:44 4:26 7:11		8:13 8:47 7:20 9:17 7:07	10 7 10 8 13	:10 :57 :47 :54 :13	4	7:41 9:17 5:10 9:51 10:19	
Sept 5 Sept 12 Sept 19 Sept 26 Oct 3 Oct 17	OPPONENT at West Virginia Western Michigan The Citadel at Idaho at UL Monroe New Mexico State		0'	34:07 29:21 32:01 32:28 37:50 34:24		8:03 3:20 8:44 4:26 7:11 6:36		8:13 8:47 7:20 9:17 7:07 6:55	10 7 10 8 13	:10 :57 :47 :54 :13		7:41 9:17 5:10 9:51 10:19 12:43	
Sept 5 Sept 12 Sept 19 Sept 26 Oct 3 Oct 17 Oct 22	opponent at West Virginia Western Michigan The Citadel at Idaho at UL Monroe New Mexico State at Appalachian State		0'	34:07 29:21 32:01 32:28 37:50 34:24 26:39		8:03 3:20 8:44 4:26 7:11 6:36 9:06		8:13 8:47 7:20 9:17 7:07 6:55 6:17	10 7 10 8 13 8 7	:10 :57 :47 :54 :13 :10		7:41 9:17 5:10 9:51 10:19 12:43 3:58	
Sept 5 Sept 12 Sept 19 Sept 26 Oct 3 Oct 17 Oct 22 Oct 29	opponent at West Virginia Western Michigan The Citadel at Idaho at UL Monroe New Mexico State at Appalachian State Texas State		0'	34:07 29:21 32:01 32:28 37:50 34:24 26:39 37:13		8:03 3:20 8:44 4:26 7:11 6:36 9:06 7:31		8:13 8:47 7:20 9:17 7:07 6:55 6:17 7:34	10 7 10 8 13 8 7	:10 :57 :47 :54 :13 :10 :18 :37		7:41 9:17 5:10 9:51 10:19 12:43 3:58 10:31	
Sept 5 Sept 12 Sept 19 Sept 26 Oct 3 Oct 17 Oct 22 Oct 29 Nov 14	opponent at West Virginia Western Michigan The Citadel at Idaho at UL Monroe New Mexico State at Appalachian State Texas State at Troy		0'	34:07 29:21 32:01 32:28 37:50 34:24 26:39 37:13 42:55		8:03 3:20 8:44 4:26 7:11 6:36 9:06 7:31		8:13 8:47 7:20 9:17 7:07 6:55 6:17 7:34 8:26	10 7 10 8 13 8 7 11 13	:10 :57 :47 :54 :13 :10 :18 :37		7:41 9:17 5:10 9:51 10:19 12:43 3:58 10:31 12:11	
Sept 5 Sept 12 Sept 19 Sept 26 Oct 3 Oct 17 Oct 22 Oct 29	opponent at West Virginia Western Michigan The Citadel at Idaho at UL Monroe New Mexico State at Appalachian State Texas State at Troy at Georgia		0'	34:07 29:21 32:01 32:28 37:50 34:24 26:39 37:13		8:03 3:20 8:44 4:26 7:11 6:36 9:06 7:31		8:13 8:47 7:20 9:17 7:07 6:55 6:17 7:34	10 7 10 8 13 8 7 11 13	:10 :57 :47 :54 :13 :10 :18 :37 :09		7:41 9:17 5:10 9:51 10:19 12:43 3:58 10:31	
Sept 5 Sept 12 Sept 19 Sept 26 Oct 3 Oct 17 Oct 22 Oct 29 Nov 14 Nov 21 Nov 28 Dec 5	opponent at West Virginia Western Michigan The Citadel at Idaho at UL Monroe New Mexico State at Appalachian State Texas State at Troy at Georgia South Alabama Georgia State		0'	34:07 29:21 32:01 32:28 37:50 34:24 26:39 37:13 42:55 32:45 33:22 28:11		8:03 3:20 8:44 4:26 7:11 6:36 9:06 7:31 9:09 6:23 5:22 6:52		8:13 8:47 7:20 9:17 7:07 6:55 6:17 7:34 8:26 10:43 11:48 10:42	10 7 10 8 13 8 7 11 13 6 10	:10 :57 :47 :54 :13 :10 :18 :37 :09 :07 :31		7:41 9:17 5:10 9:51 10:19 12:43 3:58 10:31 12:11 9:32 5:41 3:08	
Sept 5 Sept 12 Sept 19 Sept 26 Oct 3 Oct 17 Oct 22 Oct 29 Nov 14 Nov 21 Nov 28	opponent at West Virginia Western Michigan The Citadel at Idaho at UL Monroe New Mexico State at Appalachian State Texas State at Troy at Georgia South Alabama Georgia State Bowling Green			34:07 29:21 32:01 32:28 37:50 34:24 26:39 37:13 42:55 32:45 33:22 28:11 40:39		8:03 3:20 8:44 4:26 7:11 6:36 9:06 7:31 9:09 6:23 5:22 6:52 8:23		8:13 8:47 7:20 9:17 7:07 6:55 6:17 7:34 8:26 10:43 11:48 10:42 12:50	10 7 10 8 13 8 7 11 13 6 10 7	:10 :57 :47 :54 :13 :10 :18 :37 :09 :07 :31 :29		7:41 9:17 5:10 9:51 10:19 12:43 3:58 10:31 12:11 9:32 5:41 3:08	
Sept 5 Sept 12 Sept 19 Sept 26 Oct 3 Oct 17 Oct 22 Oct 29 Nov 14 Nov 21 Nov 28 Dec 5	opponent at West Virginia Western Michigan The Citadel at Idaho at UL Monroe New Mexico State at Appalachian State Texas State at Troy at Georgia South Alabama Georgia State		tal	34:07 29:21 32:01 32:28 37:50 34:24 26:39 37:13 42:55 32:45 33:22 28:11 40:39 441:55		8:03 3:20 8:44 4:26 7:11 6:36 9:06 7:31 9:09 6:23 5:22 6:52 8:23 91:06		8:13 8:47 7:20 9:17 7:07 6:55 6:17 7:34 8:26 10:43 11:48 10:42 12:50 5:59	10 7 10 8 13 8 7 11 13 6 10 7 8	:10 :57 :57 :54 :13 :10 :18 :37 :09 :07 :331 :29 :49		7:41 9:17 5:10 9:51 10:19 12:43 3:58 10:31 12:11 9:32 5:41 3:08 10:37 110:39	
Sept 5 Sept 12 Sept 19 Sept 26 Oct 3 Oct 17 Oct 22 Oct 29 Nov 14 Nov 21 Nov 28 Dec 5	opponent at West Virginia Western Michigan The Citadel at Idaho at UL Monroe New Mexico State at Appalachian State Texas State at Troy at Georgia South Alabama Georgia State Bowling Green Georgia Southern	A	tal vg.	34:07 29:21 32:01 32:28 37:50 34:24 26:39 37:13 42:55 32:45 33:22 28:11 40:39 441:55 33:59		8:03 3:20 8:44 4:26 7:11 6:36 9:06 7:31 9:09 6:23 5:22 6:52 8:23 91:06 7:00	11	8:13 8:47 7:20 9:17 7:07 6:55 6:17 7:34 8:26 8:26 8:26 11:48 10:42 12:50 5:59 8:55	10 77 10 8 13 8 7 11 13 6 10 7 8 8 124:	:10 :57 :57 :54 :13 :10 :18 :37 :09 :07 :31 :29 :49		7:41 9:17 5:10 9:51 10:19 12:43 3:58 10:31 12:11 9:32 5:41 3:08 10:37 110:39 8:30	
Sept 5 Sept 12 Sept 19 Sept 26 Oct 3 Oct 17 Oct 22 Oct 29 Nov 14 Nov 21 Nov 28 Dec 5	opponent at West Virginia Western Michigan The Citadel at Idaho at UL Monroe New Mexico State at Appalachian State Texas State at Troy at Georgia South Alabama Georgia State Bowling Green	A To	tal	34:07 29:21 32:01 32:28 37:50 34:24 26:39 37:13 42:55 32:45 33:22 28:11 40:39 441:55		8:03 3:20 8:44 4:26 7:11 6:36 9:06 7:31 9:09 6:23 5:22 6:52 8:23 91:06	11	8:13 8:47 7:20 9:17 7:07 6:55 6:17 7:34 8:26 10:43 11:48 10:42 12:50 5:59	10 77 10 8 13 8 7 11 13 6 10 7 8 124 :	:10 :57 :57 :54 :13 :10 :18 :37 :09 :07 :31 :29 :49		7:41 9:17 5:10 9:51 10:19 12:43 3:58 10:31 12:11 9:32 5:41 3:08 10:37 110:39	
Sept 5 Sept 12 Sept 19 Sept 26 Oct 3 Oct 22 Oct 29 Nov 14 Nov 21 Nov 28 Dec 5 Dec 23	opponent at West Virginia Western Michigan The Citadel at Idaho at UL Monroe New Mexico State at Appalachian State Texas State at Troy at Georgia South Alabama Georgia State Bowling Green Georgia Southern Opponents	A To	tal vg.	34:07 29:21 32:01 32:28 37:50 34:24 26:39 37:13 42:55 32:45 33:22 28:11 40:39 441:55 33:59 338:05		8:03 3:20 8:44 4:26 7:11 6:36 9:06 7:31 9:09 6:23 5:22 6:52 8:23 91:06 7:00 103:54	11	8:13 8:47 7:20 9:17 7:07 6:55 6:17 7:34 8:26 10:43 11:48 10:42 12:50 5:59 8:55 9:01	10 77 10 8 13 8 7 11 13 6 10 7 8 124 :	:10 :57 :57 :54 :13 :10 :18 :37 :09 :07 :31 :29 :49		7:41 9:17 5:10 9:51 10:19 12:43 3:58 10:31 12:11 9:32 5:41 3:08 10:37 110:39 8:30 84:21	
Sept 5 Sept 12 Sept 19 Sept 26 Oct 3 Oct 22 Oct 29 Nov 14 Nov 21 Nov 28 Dec 5 Dec 23	opponent at West Virginia Western Michigan The Citadel at Idaho at UL Monroe New Mexico State at Appalachian State Texas State at Troy at Georgia South Alabama Georgia State Bowling Green Georgia Southern	A To	tal vg.	34:07 29:21 32:01 32:28 37:50 34:24 26:39 37:13 42:55 32:45 33:22 28:11 40:39 441:55 33:59 338:05		8:03 3:20 8:44 4:26 7:11 6:36 9:06 7:31 9:09 6:23 5:22 6:52 8:23 91:06 7:00 103:54	11	8:13 8:47 7:20 9:17 7:07 6:55 6:17 7:34 8:26 10:43 11:48 10:42 12:50 5:59 8:55 9:01	10 77 10 8 13 8 7 11 13 6 10 7 8 124 :	:10 :57 :57 :54 :13 :10 :18 :37 :09 :07 :31 :29 :49		7:41 9:17 5:10 9:51 10:19 12:43 3:58 10:31 12:11 9:32 5:41 3:08 10:37 110:39 8:30 84:21	
Sept 5 Sept 12 Sept 19 Sept 26 Oct 3 Oct 22 Oct 29 Nov 14 Nov 21 Nov 28 Dec 5 Dec 23	opponent at West Virginia Western Michigan The Citadel at Idaho at UL Monroe New Mexico State at Appalachian State Texas State at Troy at Georgia South Alabama Georgia State Bowling Green Georgia Southern Opponents	A To	tal vg.	34:07 29:21 32:01 32:28 37:50 34:24 26:39 37:13 42:55 32:45 33:22 28:11 40:39 441:55 33:59 338:05 26:00	Choice	8:03 3:20 8:44 4:26 7:11 6:36 9:06 7:31 9:09 6:23 5:22 6:52 8:23 91:06 7:00 103:54 7:59	11	8:13 8:47 7:20 9:17 7:07 6:55 6:17 7:34 8:26 10:43 11:48 10:42 12:50 5:59 8:55 9:01 6:04	10 7 10 8 13 8 7 11 13 6 10 7 8 124: 9 70:	:10 :57 :57 :47 :54 :13 :10 :18 :37 :09 :07 :31 :29 :49 :11 :33 :49	Jerseys	7:41 9:17 5:10 9:51 10:19 12:43 3:58 10:31 12:11 9:32 5:41 3:08 10:37 110:39 8:30 84:21	Result
Sept 5 Sept 12 Sept 19 Sept 26 Oct 3 Oct 27 Oct 29 Nov 14 Nov 28 Dec 5 Dec 23	opponent at West Virginia Western Michigan The Citadel at Idaho at UL Monroe New Mexico State at Appalachian State Texas State at Troy at Georgia South Alabama Georgia State Bowling Green Georgia Southern Opponents LANEOUS STATS Captains	A To A	tal vg.	34:07 29:21 32:01 32:28 37:50 34:24 26:39 37:13 42:55 32:45 33:22 28:11 40:39 441:55 33:59 338:05 26:00 Coin Toss	Choice	8:03 3:20 8:44 4:26 7:11 6:36 9:06 7:31 9:09 6:23 5:22 6:52 8:23 91:06 7:00 103:54 7:59	11 7 GSU's First	8:13 8:47 7:20 9:17 7:07 6:55 6:17 7:34 8:26 10:43 11:48 10:42 12:50 5:59 8:55 9:01 6:04 Opp. First Possession	10 7 10 8 13 8 7 11 13 6 10 7 8 124: 9 70: 5	:10 :57 :47 :54 :13 :10 :18 :37 :09 :07 :31 :29 :49 :11 :33 49 :26	Jerseys	7:41 9:17 5:10 9:51 10:19 12:43 3:58 10:31 12:11 9:32 5:41 3:08 10:37 110:39 8:30 84:21 6:29	
Sept 5	opponent at West Virginia Western Michigan The Citadel at Idaho at UL Monroe New Mexico State at Appalachian State Texas State at Troy at Georgia South Alabama Georgia State Bowling Green Georgia Southern Opponents LANEOUS STATS Captains Jones, Richardson, Foremar	A To A n, Ward	tal vg.	34:07 29:21 32:01 32:28 37:50 34:24 26:39 37:13 42:55 32:45 33:22 28:11 40:39 441:55 33:59 338:05 26:00 Coin Toss GS	Choice Defer	8:03 3:20 8:44 4:26 7:11 6:36 9:06 7:31 9:09 6:23 5:22 6:52 8:23 91:06 7:00 103:54 7:59 GSU's First Play Breida 2 run	111 7 GSU's First Possession Punt	8:13 8:47 7:20 9:17 7:07 6:55 6:17 7:34 8:26 10:43 11:48 10:42 12:50 5:59 8:55 9:01 6:04 Opp. First Possession Touchdown	10 7 10 8 13 8 7 111 13 6 10 7 8 124: 9 70: 5	:10 :57 :57 :47 :54 :13 :10 :18 :37 :09 :07 :31 :29 :49 :11 :33 :49 :26	Jerseys White	7:41 9:17 5:10 9:51 10:19 12:43 3:58 10:31 12:11 9:32 5:41 3:08 10:37 110:39 8:30 84:21 6:29 Pants White	L, 0-44
Sept 5	opponent at West Virginia Western Michigan The Citadel at Idaho at UL Monroe New Mexico State at Appalachian State Texas State at Troy at Georgia South Alabama Georgia State Bowling Green Georgia Southern Opponents LANEOUS STATS Captains Jones, Richardson, Foreman Dobson, Longoria, A. Willia	A To A 1, Ward ms, Keaton	tal vg.	34:07 29:21 32:01 32:28 37:50 34:24 26:39 37:13 42:55 32:45 33:22 28:11 40:39 441:55 33:59 338:05 26:00 Coin Toss GS	Choice Defer Defer	8:03 3:20 8:44 4:26 7:11 6:36 9:06 7:31 9:09 6:23 5:22 6:52 8:23 91:06 7:00 103:54 7:59 GSU's First Play Breida 2 run Breida 32 run	GSU's First Possession Punt Downs	8:13 8:47 7:20 9:17 7:07 6:55 6:17 7:34 8:26 10:43 11:48 10:42 12:50 5:59 8:55 9:01 6:04 Opp. First Possession Touchdown Field Goal	10 7 10 8 13 8 7 111 13 6 10 7 8 124: 9 70: 5	:10 :57 :47 :54 :13 :10 :18 :37 :09 :07 :31 :29 :49 :11 :33 :49 :26	Jerseys White Blue	7:41 9:17 5:10 9:51 10:19 12:43 3:58 10:31 12:11 9:32 5:41 3:08 10:37 110:39 8:30 84:21 6:29 Pants White	L, 0-44 W, 43-17
Sept 5	opponent at West Virginia Western Michigan The Citadel at Idaho at UL Monroe New Mexico State at Appalachian State Texas State at Troy at Georgia South Alabama Georgia State Bowling Green Georgia Southern Opponents LANEOUS STATS Captains Jones, Richardson, Foremar Dobson, Longoria, A. Willia Hicklin, Glover, Rediger, Byi	A To A n, Ward ms, Keaton rd	tal vg.	34:07 29:21 32:01 32:28 37:50 34:24 26:39 37:13 42:55 32:45 33:22 28:11 40:39 441:55 33:59 338:05 26:00 Coin Toss GS GS	Choice Defer Defer Defer Defer	8:03 3:20 8:44 4:26 7:11 6:36 9:06 7:31 9:09 6:23 5:22 6:52 8:23 91:06 7:00 103:54 7:59 GSU's First Play Breida 2 run Breida 2 run Breida 2 run	GSU's First Possession Punt Downs Field Goal	8:13 8:47 7:20 9:17 7:07 6:55 6:17 7:34 8:26 10:43 11:48 10:42 12:50 5:59 8:55 9:01 6:04 Opp. First Possession Touchdown Field Goal Interception	10 7 10 8 13 8 7 11 13 6 10 7 8 124: 9 70: 5 Game Time 7:36 pm 6:10 pm 6:10 pm	:10 :57 :47 :57 :47 :59 :10 :13 :10 :18 :37 :09 :07 :31 :29 :49 :11 :33 :49 :26 Game Length 3:12 3:09 3:07	Jerseys White Blue Blue	7:41 9:17 5:10 9:51 10:19 12:43 3:58 10:31 12:11 9:32 5:41 3:08 10:37 110:39 8:30 84:21 6:29 Pants White White	L, 0-44 W, 43-17 W, 48-13
Sept 5	opponent at West Virginia Western Michigan The Citadel at Idaho at UL Monroe New Mexico State at Appalachian State Texas State at Troy at Georgia South Alabama Georgia State Bowling Green Georgia Southern Opponents LANEOUS STATS Captains Jones, Richardson, Foremar Dobson, Longoria, A. Willia Hicklin, Glover, Rediger, Byr Ca. Williams, Nowicki, Hunt	n, Ward ms, Keaton rd ;, Sims	tal vg. tal	34:07 29:21 32:01 32:28 37:50 34:24 26:39 37:13 42:55 32:45 33:22 28:11 40:39 441:55 33:59 338:05 26:00 Coin Toss GS GS GS IDAHO	Choice Defer Defer Defer Receive	8:03 3:20 8:44 4:26 7:11 6:36 9:06 7:31 9:09 6:23 5:22 6:52 8:23 91:06 7:00 103:54 7:59 GSU's First Play Breida 2 run Breida 2 run Ellison 4 run	GSU's First Possession Punt Downs Field Goal Field Goal	8:13 8:47 7:20 9:17 7:07 6:55 6:55 6:17 7:34 8:26 10:43 11:48 10:42 12:50 5:59 8:55 9:01 6:04 Opp. First Possession Touchdown Field Goal Interception Blocked Pun	10 7 10 8 13 8 7 11 13 6 10 7 8 124: 9 70: 5 Game Time 7:36 pm 6:10 pm 6:10 pm 6:05 pm	:10 :57 :47 :59 :47 :59 :10 :118 :37 :09 :07 :31 :29 :49 :11 :33 :49 :26 Game Length 3:12 3:09 3:07 3:08	Jerseys White Blue Blue White	7:41 9:17 5:10 9:51 10:19 12:43 3:58 10:31 12:11 9:32 5:41 3:08 10:37 110:39 8:30 84:21 6:29 Pants White White White	L, 0-44 W, 43-17 W, 48-13 W, 44-20
Sept 5	opponent at West Virginia Western Michigan The Citadel at Idaho at UL Monroe New Mexico State at Appalachian State Texas State at Troy at Georgia South Alabama Georgia State Bowling Green Georgia Southern Opponents LANEOUS STATS Captains Jones, Richardson, Foremar Dobson, Longoria, A. Willia Hicklin, Glover, Rediger, Byi	n, Ward ms, Keaton rd t, Sims	tal vg. tal	34:07 29:21 32:01 32:28 37:50 34:24 26:39 37:13 42:55 32:45 33:22 28:11 40:39 441:55 33:59 338:05 26:00 Coin Toss GS GS	Choice Defer Defer Defer Defer	8:03 3:20 8:44 4:26 7:11 6:36 9:06 7:31 9:09 6:23 5:22 6:52 8:23 91:06 7:00 103:54 7:59 GSU's First Play Breida 2 run Breida 2 run Breida 2 run	GSU's First Possession Punt Downs Field Goal	8:13 8:47 7:20 9:17 7:07 6:55 6:17 7:34 8:26 10:43 11:48 10:42 12:50 5:59 8:55 9:01 6:04 Opp. First Possession Touchdown Field Goal Interception	10 7 10 8 13 8 7 11 13 6 10 7 8 124: 9 70: 5 Game Time 7:36 pm 6:10 pm 6:10 pm 6:05 pm	:10 :57 :47 :57 :47 :59 :10 :13 :10 :18 :37 :09 :07 :31 :29 :49 :11 :33 :49 :26 Game Length 3:12 3:09 3:07	Jerseys White Blue Blue	7:41 9:17 5:10 9:51 10:19 12:43 3:58 10:31 12:11 9:32 5:41 3:08 10:37 110:39 8:30 84:21 6:29 Pants White White	L, 0-44 W, 43-17 W, 48-13

UNIVERSITY/MEDIA

EAGLES GATA

2016 SEASON

COACHING STAFF

MEET THE EAGLES

STUDENT SERVICES

Glover, Dean, A. Williams, Campbell

K. Ellison, Keaton, Dawson, Longoria

Dobson, Hicklin, Dean, Byrd

J. Ellison, Gallon, Foreman, Ward

White, Crockett, Dawson, Kwon

Upshaw, Gallon, Breida, Johnson

Dobson, A. Williams, Foreman, Ward

at APP

TEXAS ST

at TROY

at UGA

USA

GAST

BGSU

APP

GS

GS

GS

GS

GS

BGSU

Defer

Defer

Defer

Defer

Defer

Defer

Receive

Breida 23 run

Breida 1 run

Ellison Fumble

Breida no gain

Ellison 2 run

Breida 1 run

Ellison 13 run

2:53

3:02

3:00

3:11

3:01

3:09

3:34

7:32 pm

7:32 pm

2:34 pm

7:07 pm

2:04 pm

2:04 pm

7:00 pm

Field Goal

Field Goal

Touchdown

Touchdown

Interception

Punt

Punt

Touchdown

Touchdown

Touchdown

Fumble

Punt

Punt

White

White

White

White

White

White

White

L, 13-31

W, 37-13

W, 45-10

W, 55-17

L, 7-34

W, 58-27

L-ot, 17-23

White

Blue

White

White

Blue

Blue

White

25-YARD PLAYS						
YARDS	TYPE	PLAYERS	OPPONENT			
87 (td)	Rush	Matt Breida	The Citadel			
83 (td)	Rush	Matt Breida	Idaho			
00 (+ 1)	n 1	M D	D 1: C			

YARDS	TYPE	PLAYERS	OPPONENT
75 (td)	Rush	Matt Breida	South Alabama
72	Punt Ret.	Derek Keaton	South Alabama
70 (td)	Rush	Matt Breida	W. Michigan

YARDS	TYPE	PLAYERS	OPPONENT
67 (td)	Rush	Kevin Ellison	New Mexico St.
66 (td)	Rush	Matt Breida	Idaho
66	Rush	Chaz Thornton	The Citadel
64	Rush	Wesley Fields	Texas State
62 (td)	Fum. Ret.	Caleb Williams	Georgia
61 (td)	Fum. Ret.	Riyahd Jones	Troy
60	Punt Ret.	Derek Keaton	Texas State
60 (td)	Pass	Wesley Fields from Kevin Ellison	New Mexico St.

YARDS	TYPE	PLAYERS	OPPONENT
56	Rush	Kevin Ellison	South Alabama
55	Rush	Matt Breida	New Mexico St.
53 (td)	Rush	Kevin Ellison	Idaho

YARDS	TYPE	PLAYERS	OPPONENT
48	Kick Ret.	Derek Keaton	Georgia State
48	Rush	Favian Upshaw	Georgia
48 (td)	Rush	Matt Breida	Texas State
46	Rush	L.A. Ramsby	South Alabama
46	Rush	Noah Hickey	South Alabama
45	Rush	Favian Upshaw	ULM
44	Rush	Matt Breida	Texas State
43	Kick Ret.	Derek Keaton	Georgia State
42 (td)	Run	Favian Upshaw	Bowling Green
42	Kick Ret.	Derek Keaton	Texas State
41 (td)	Rush	L.A. Ramsby	ULM
40	Rush	Matt Breida	South Alabama
40	Rush	Favian Upshaw	W. Michigan

YARDS	TYPE	PLAYERS	OPPONENT
38 (td)	Rush	Wesley Fields	Texas State
37 (td)	Rush	Matt Breida	Texas State
36 (td)	Rush	Matt Breida	Bowling Green
36	Int. Ret.	Antonio Glover	New Mexico St.
36	Pass	Kevin Ellison to BJ Johnson	Idaho
35	Pass	Kevin Ellison to Malik Henry	Troy
35	Rush	Wesley Fields	W. Michigan
34	Int. Ret.	Matt Dobson	Georgia State
34 (td)	Rush	Matt Breida	W. Michigan
33	Kick Ret.	Derek Keaton	New Mexico St.
32	Kick Ret.	Derek Keaton	New Mexico St.
32	Kick Ret.	Derek Keaton	ULM
32	Rush	Matt Breida	W. Michigan
31 (td)	Pass	Kevin Ellison to Montay Crockett	Bowling Green
31	Kick Ret.	Derek Keaton	Georgia
31	Rush	Kevin Ellison	Troy
31	Kick Ret.	Derek Keaton	Idaho
31	Kick Ret.	Derek Keaton	The Citadel
30	Kick Ret.	Derek Keaton	Texas State
30	Run	Kevin Ellison	App St.
30	Kick Ret.	Derek Keaton	W. Michigan

YARDS	TYPE	PLAYERS	OPPONENT
29	Kick Ret.	Derek Keaton	South Alabama
29	Rush	Kevin Ellison	Troy
29	Rush	Wesley Fields	Texas State
29 (td)	Rush	Favian Upshaw	New Mexico St.
28	Kick Ret.	Derek Keaton	Georgia State
28	Pass	B.J. Johnson from F. Upshaw	Georgia
27	Rush	Derek Keaton	Troy
27	Pass	Myles Campbell from K. Ellison	App St.
27	Kick Ret.	Derek Keaton	West Virginia
26 (td)	Rush	Wesley Fields	Bowling Green
26	Rush	Kevin Ellison	Texas State
26	Kick Ret.	Derek Keaton	New Mexico St.
26	Rush	L.A. Ramsby	ULM
25	Kick Ret.	Derek Keaton	Troy
25	Rush	Wesley Fields	The Citadel
25 (td)	Rush	Matt Breida	The Citadel
25	Rush	Wesley Fields	W. Michigan
25	Kick Ret.	Derek Keaton	West Virginia

20-YARD PLAYS PER PLAYER

PLAYER	NO	TD	RUSH	PASS	KR	PR	IR	FR
Derek Keaton	34	1	0	1	30	3	0	0
Matt Breida	20	10	20	0	0	0	0	0
Wesley Fields	11	3	10	1	0	0	0	0
Kevin Ellison	9	1	9	0	0	0	0	0
Favian Upshaw	8	3	8	0	0	0	0	0
L.A. Ramsby	6	3	6	0	0	0	0	0
B.J. Johnson	5	0	0	5	0	0	0	0
Myles Campbell	3	1	1	2	0	0	0	0
Montay Crockett	2	1	1	1	0	0	0	0
Caleb Williams	1	1	0	0	0	0	0	1
James Dean	1	1	0	1	0	0	0	0
Riyahd Jones	1	1	0	0	0	0	0	1
Malik Henry	1	0	0	1	0	0	0	0
Matt Dobson	1	0	0	0	0	0	1	0
Antonio Glover	1	0	0	0	0	0	1	0
Chaz Thornton	1	0	1	0	0	0	0	0
Vegas Harley	1	0	1	0	0	0	0	0
Keigan Williams	1	0	0	1	0	0	0	0
Darrius White	1	0	0	0	0	0	1	0
Noah Hickey	1	0	1	0	0	0	0	0
Patrick Flowe	1	0	0	0	1	0	0	0
TOTAL	111	26	58	13	31	3	3	2

LONGEST PLAYS BY THE NUMBERS

PLAYS	NO	TD
100+	0	0
90-99	0	0
80-89	3	3
70-79	3	2
60-69	8	5
50-59	3	0
40-49	13	4
30-39	22	4
20-29	58	8

20+ YARD PLAYS BY TYPE	NO	TD
RUSHING	58	20
PASSING	13	4
PUNT RETURNS	3	0
KICK RETURNS	31	0
INTERCEPTIONS	3	0
FUMBLE RETURNS	2	2
OTHER	0	0
TOTAL	111	26

Sept. 19
Sept. 19
0ct. 17
0ct. 17
Nov. 28
Dec. 5
0ct. 17
Nov. 21

FUMBLE RETURN			
62	Caleb Williams at Georgia	Nov. 21	

PUNT		
55	Matt Flynn at West Virginia	Sept. :

FIELD G	iOAL .	
48	Younghoe Koo at Georgia	Nov. 21

THE LAST TIME IT HAPPENED...

EAGLES GATA

2016 SEASON

COACHING STAFF

MEET THE EAGLES

STUDENT SERVICES

		L LASI IIMIL II IIAI I LIILD
TEAM	THE LAST TIME IT HAPPENED	ADDONENT
TEAM Second 20 20 Points	GEORGIA SOUTHERN	OPPONENT
Scored 30-39 Points Scored 40-49 Points	10-29-15, Texas State (37)	12-5-15, Georgia State (34) 9-5-15, at West Virginia (44)
Scored 50-59 Points	11-14-15, at Troy (45) 12-23-15, vs. Bowling Green (58)	11-15-14, at Navy (52)
Scored 60-69 Points	10-25-14, at Georgia State (69)	11-7-96, at Florida (62)
Scored 70-79 Points	8-31-13, Savannah State (77)	Never
Scored 80+ Points	9-6-14, Savannah State (83)	Never
Scored a Safety	9-12-15, Western Michigan	8-31-13, vs. Savannah State
Recorded multiple Safeties	11-27-10, South Carolina St. (2)	Never
Recorded a Shutout	9-1-12, Jacksonville (58-0)	9-5-15, at West Virginia (0-44)
Rushed for 400+ Yards	12-23-15, vs. Bowling Green (452)	11-4-00, at Furman (404)
Rushed for 300-399 Yards	11-14-15, at Troy (325)	9-19-15. The Citadel (318)
Rushed for 1-50 Yards	10-24-09, at Appalachian St. (15)	11-29-14, UL Monroe (19)
Rushed for 0 yards or less	Never	11-19-09, Western Carolina (-12)
Passed for 400+ Yards	12-21-85, vs. Furman (419) (FCS Champ. Game)	10-25-14, at Georgia State (408)
Passed for 300-399 Yards	11-15-08, at Furman (333)	12-5-15, Georgia State (346)
Passed for 1-50 Yards	11-21-15, at Georgia (44)	10-3-15, ULM (47)
Passed for 0 or less yards	11-23-13, Florida (0)	9-11-93, The Citadel (0)
Gained Over 600 Yards Total Offense	10-25-14, at Georgia State (660)	10-5-13, at Samford (651)
Gained 500-599 Yards Total Offense	12-23-15, vs. Bowling Green (534)	9-5-15, at West Virginia (544)
Gained Less Than 100 Yards Total Offense	12-2-95, at Montana (91)	10-2-99, at VMI (90)
Recorded 25 or More First Downs	12-23-15, vs. Bowling Green (26)	11-8-14, at Texas State (302)
Did not convert a third down	9-29-12, Samford (0-10)	10-30-99, at East Tennessee State (0-9)
Did not punt in the game	9-6-14, Savannah State	12-10-11, Maine
Was Penalized 100+ Yards	10-3-15, at ULM (12-109)	10-5-13, at Samford (7-100)
Was not penalized in the game	11-12-11, at Wofford	11-15-14, at Navy
Defense Intercepted Three Passes	10-3-15, at ULM (3)	9-5-15, at West Virginia (4)
Recorded over 40 minutes of possession	12-23-15, vs. Bowling Green (40:39)	11-14-92, Troy State (43:22)
Blocked multiple extra points	11-5-11, The Citadel (2)	Never
Overcame Halftime Deficit to Win	12-23-15, vs. Bowling Green	8-30-14, at N.C. State
	(GS trailed 27-23 at Half, Won 58-27)	(GS led 17-3 at Half, lost 23-24)
Trailed After Three Quarters, Rallied to Win	11-29-14, UL Monroe	8-30-14, at N.C. State
	(GS trailed 9-13 at end of 3rd, Won 22-16)	(GS led 20-10 at end of 3rd, lost 23-24)
Won Game on Final Offensive Play	9-1-08, at The Citadel (Chattanooga 9-28-13)	11-21-15, Georgia
	(Adam Urbano 3-yard run in third OT)	(Sony Michel 25-yard TD run in OT)
Won Game on Final Defensive Play	11-29-14, UL Monroe (22-16)	12-14-12, North Dakota State (20-23)
Won Game on Final Defensive Play		
·	11-29-14, UL Monroe (22-16) (UL Monroe final pass incomplete on 4th & 5)	12-14-12, North Dakota State (20-23) (NDSU blocked 50-yard field goal attempt)
INDIVIDUAL	11-29-14, UL Monroe (22-16) (UL Monroe final pass incomplete on 4th & 5) GEORGIA SOUTHERN	12-14-12, North Dakota State (20-23) (NDSU blocked 50-yard field goal attempt) OPPONENT
INDIVIDUAL 75+ Yard Run	11-29-14, UL Monroe (22-16) (UL Monroe final pass incomplete on 4th & 5) GEORGIA SOUTHERN Favian Upshaw (80t), 12-23-15, vs. Bowling Green	12-14-12, North Dakota State (20-23) (NDSU blocked 50-yard field goal attempt) OPPONENT Michael Hobbs (99), 11-4-06, Wofford
INDIVIDUAL 75+ Yard Run 100-199 Yards Rushing, Game	11-29-14, UL Monroe (22-16) (UL Monroe final pass incomplete on 4th & 5) GEORGIA SOUTHERN Favian Upshaw (80t), 12-23-15, vs. Bowling Green Favian Upshaw (199), 12-23-15, vs. Bowling Green	12-14-12, North Dakota State (20-23) (NDSU blocked 50-yard field goal attempt) OPPONENT Michael Hobbs (99), 11-4-06, Wofford Evan McField (163), 9-19-15, The Citadel
INDIVIDUAL 75+ Yard Run 100-199 Yards Rushing, Game 200+ Yards Rushing, Game	11-29-14, UL Monroe (22-16) (UL Monroe final pass incomplete on 4th & 5) GEORGIA SOUTHERN Favian Upshaw (80t), 12-23-15, vs. Bowling Green Favian Upshaw (199), 12-23-15, vs. Bowling Green Matt Breida (205), 10-29-15, Texas State	12-14-12, North Dakota State (20-23) (NDSU blocked 50-yard field goal attempt) OPPONENT Michael Hobbs (99), 11-4-06, Wofford Evan McField (163), 9-19-15, The Citadel Keenan Reynolds (277), 11-15-14, at Navy
INDIVIDUAL 75+ Yard Run 100-199 Yards Rushing, Game 200+ Yards Rushing, Game 300+ Yards Rushing, Game	11-29-14, UL Monroe (22-16) (UL Monroe final pass incomplete on 4th & 5) GEORGIA SOUTHERN Favian Upshaw (80t), 12-23-15, vs. Bowling Green Favian Upshaw (199), 12-23-15, vs. Bowling Green Matt Breida (205), 10-29-15, Texas State Jerick McKinnon (316), 12-1-12, Central Arkansas	12-14-12, North Dakota State (20-23) (NDSU blocked 50-yard field goal attempt) OPPONENT Michael Hobbs (99), 11-4-06, Wofford Evan McField (163), 9-19-15, The Citadel Keenan Reynolds (277), 11-15-14, at Navy Never
INDIVIDUAL 75+ Yard Run 100-199 Yards Rushing, Game 200+ Yards Rushing, Game 300+ Yards Rushing, Game Three Rushing TDs, Game	11-29-14, UL Monroe (22-16) (UL Monroe final pass incomplete on 4th & 5) GEORGIA SOUTHERN Favian Upshaw (80t), 12-23-15, vs. Bowling Green Favian Upshaw (199), 12-23-15, vs. Bowling Green Matt Breida (205), 10-29-15, Texas State Jerick McKinnon (316), 12-1-12, Central Arkansas Kevin Ellison (3), 10-30-14, Troy	12-14-12, North Dakota State (20-23) (NDSU blocked 50-yard field goal attempt) OPPONENT Michael Hobbs (99), 11-4-06, Wofford Evan McField (163), 9-19-15, The Citadel Keenan Reynolds (277), 11-15-14, at Navy Never Greg McGhee, 11-10-12, Howard
INDIVIDUAL 75+ Yard Run 100-199 Yards Rushing, Game 200+ Yards Rushing, Game 300+ Yards Rushing, Game Three Rushing TDs, Game Four Rushing TDs, Game	11-29-14, UL Monroe (22-16) (UL Monroe final pass incomplete on 4th & 5) GEORGIA SOUTHERN Favian Upshaw (80t), 12-23-15, vs. Bowling Green Favian Upshaw (199), 12-23-15, vs. Bowling Green Matt Breida (205), 10-29-15, Texas State Jerick McKinnon (316), 12-1-12, Central Arkansas Kevin Ellison (3), 10-30-14, Troy Favian Upshaw (4), 12-23-15, vs. Bowling Green	12-14-12, North Dakota State (20-23) (NDSU blocked 50-yard field goal attempt) OPPONENT Michael Hobbs (99), 11-4-06, Wofford Evan McField (163), 9-19-15, The Citadel Keenan Reynolds (277), 11-15-14, at Navy Never Greg McGhee, 11-10-12, Howard Keenan Reynolds (6), 11-15-14, at Navy
INDIVIDUAL 75+ Yard Run 100-199 Yards Rushing, Game 200+ Yards Rushing, Game 300+ Yards Rushing, Game Three Rushing TDs, Game Four Rushing TDs, Game 80+ Yard Pass Completion	11-29-14, UL Monroe (22-16) (UL Monroe final pass incomplete on 4th & 5) GEORGIA SOUTHERN Favian Upshaw (80t), 12-23-15, vs. Bowling Green Favian Upshaw (199), 12-23-15, vs. Bowling Green Matt Breida (205), 10-29-15, Texas State Jerick McKinnon (316), 12-1-12, Central Arkansas Kevin Ellison (3), 10-30-14, Troy Favian Upshaw (4), 12-23-15, vs. Bowling Green Jayson Foster (81), 9-8-07, West Georgia	12-14-12, North Dakota State (20-23) (NDSU blocked 50-yard field goal attempt) OPPONENT Michael Hobbs (99), 11-4-06, Wofford Evan McField (163), 9-19-15, The Citadel Keenan Reynolds (277), 11-15-14, at Navy Never Greg McGhee, 11-10-12, Howard Keenan Reynolds (6), 11-15-14, at Navy Keenan Reynolds (6), 11-15-14, at Navy
INDIVIDUAL 75+ Yard Run 100-199 Yards Rushing, Game 200+ Yards Rushing, Game 300+ Yards Rushing, Game Three Rushing TDs, Game Four Rushing TDs, Game 80+ Yard Pass Completion 300-399 Yards Passing, Game	11-29-14, UL Monroe (22-16) (UL Monroe final pass incomplete on 4th & 5) GEORGIA SOUTHERN Favian Upshaw (80t), 12-23-15, vs. Bowling Green Favian Upshaw (199), 12-23-15, vs. Bowling Green Matt Breida (205), 10-29-15, Texas State Jerick McKinnon (316), 12-1-12, Central Arkansas Kevin Ellison (3), 10-30-14, Troy Favian Upshaw (4), 12-23-15, vs. Bowling Green Jayson Foster (81), 9-8-07, West Georgia Lee Chapple (323), 11-15-08, at Furman	12-14-12, North Dakota State (20-23) (NDSU blocked 50-yard field goal attempt) OPPONENT Michael Hobbs (99), 11-4-06, Wofford Evan McField (163), 9-19-15, The Citadel Keenan Reynolds (277), 11-15-14, at Navy Never Greg McGhee, 11-10-12, Howard Keenan Reynolds (6), 11-15-14, at Navy Keenan Reynolds (6), 11-15-14, at Navy Nick Arbuckle (346), 12-5-15, Georgia State
INDIVIDUAL 75+ Yard Run 100-199 Yards Rushing, Game 200+ Yards Rushing, Game 300+ Yards Rushing, Game Three Rushing TDs, Game Four Rushing TDs, Game 80+ Yard Pass Completion 300-399 Yards Passing, Game 400+ Yards Passing, Game	11-29-14, UL Monroe (22-16) (UL Monroe final pass incomplete on 4th & 5) GEORGIA SOUTHERN Favian Upshaw (80t), 12-23-15, vs. Bowling Green Favian Upshaw (199), 12-23-15, vs. Bowling Green Matt Breida (205), 10-29-15, Texas State Jerick McKinnon (316), 12-1-12, Central Arkansas Kevin Ellison (3), 10-30-14, Troy Favian Upshaw (4), 12-23-15, vs. Bowling Green Jayson Foster (81), 9-8-07, West Georgia Lee Chapple (323), 11-15-08, at Furman Tracy Ham (419), 12-21-85, vs. Furman	12-14-12, North Dakota State (20-23) (NDSU blocked 50-yard field goal attempt) OPPONENT Michael Hobbs (99), 11-4-06, Wofford Evan McField (163), 9-19-15, The Citadel Keenan Reynolds (277), 11-15-14, at Navy Never Greg McGhee, 11-10-12, Howard Keenan Reynolds (6), 11-15-14, at Navy Keenan Reynolds (6), 11-15-14, at Navy Nick Arbuckle (346), 12-5-15, Georgia State Andy Summerlin (495), 10-5-13, at Samford
INDIVIDUAL 75+ Yard Run 100-199 Yards Rushing, Game 200+ Yards Rushing, Game 300+ Yards Rushing, Game Three Rushing TDs, Game Four Rushing TDs, Game 80+ Yard Pass Completion 300-399 Yards Passing, Game 400+ Yards Passing, Game 20 Pass Completions, Game	11-29-14, UL Monroe (22-16) (UL Monroe final pass incomplete on 4th & 5) GEORGIA SOUTHERN Favian Upshaw (80t), 12-23-15, vs. Bowling Green Favian Upshaw (199), 12-23-15, vs. Bowling Green Matt Breida (205), 10-29-15, Texas State Jerick McKinnon (316), 12-1-12, Central Arkansas Kevin Ellison (3), 10-30-14, Troy Favian Upshaw (4), 12-23-15, vs. Bowling Green Jayson Foster (81), 9-8-07, West Georgia Lee Chapple (323), 11-15-08, at Furman Tracy Ham (419), 12-21-85, vs. Furman Lee Chapple (20), 11-21-09, at The Citadel	12-14-12, North Dakota State (20-23) (NDSU blocked 50-yard field goal attempt) OPPONENT Michael Hobbs (99), 11-4-06, Wofford Evan McField (163), 9-19-15, The Citadel Keenan Reynolds (277), 11-15-14, at Navy Never Greg McGhee, 11-10-12, Howard Keenan Reynolds (6), 11-15-14, at Navy Keenan Reynolds (6), 11-15-14, at Navy Nick Arbuckle (346), 12-5-15, Georgia State Andy Summerlin (495), 10-5-13, at Samford Nick Arbuckle (20), 12-5-15, Georgia State
INDIVIDUAL 75+ Yard Run 100-199 Yards Rushing, Game 200+ Yards Rushing, Game 300+ Yards Rushing, Game Three Rushing TDs, Game Four Rushing TDs, Game 80+ Yard Pass Completion 300-399 Yards Passing, Game 400+ Yards Passing, Game 20 Pass Completions, Game Four TD Passes, Game	11-29-14, UL Monroe (22-16) (UL Monroe final pass incomplete on 4th & 5) GEORGIA SOUTHERN Favian Upshaw (80t), 12-23-15, vs. Bowling Green Favian Upshaw (199), 12-23-15, vs. Bowling Green Matt Breida (205), 10-29-15, Texas State Jerick McKinnon (316), 12-1-12, Central Arkansas Kevin Ellison (3), 10-30-14, Troy Favian Upshaw (4), 12-23-15, vs. Bowling Green Jayson Foster (81), 9-8-07, West Georgia Lee Chapple (323), 11-15-08, at Furman Tracy Ham (419), 12-21-85, vs. Furman Lee Chapple (20), 11-21-09, at The Citadel Chaz Williams (4), 10-2-04, at Elon	12-14-12, North Dakota State (20-23) (NDSU blocked 50-yard field goal attempt) OPPONENT Michael Hobbs (99), 11-4-06, Wofford Evan McField (163), 9-19-15, The Citadel Keenan Reynolds (277), 11-15-14, at Navy Never Greg McGhee, 11-10-12, Howard Keenan Reynolds (6), 11-15-14, at Navy Keenan Reynolds (6), 11-15-14, at Navy Nick Arbuckle (346), 12-5-15, Georgia State Andy Summerlin (495), 10-5-13, at Samford Nick Arbuckle (20), 12-5-15, Georgia State Justin Thomas, 9-13-14, at Georgia Tech
INDIVIDUAL 75+ Yard Run 100-199 Yards Rushing, Game 200+ Yards Rushing, Game 300+ Yards Rushing, Game Three Rushing TDs, Game Four Rushing TDs, Game 80+ Yard Pass Completion 300-399 Yards Passing, Game 400+ Yards Passing, Game 20 Pass Completions, Game Four TD Passes, Game Five TD Passes, Game	11-29-14, UL Monroe (22-16) (UL Monroe final pass incomplete on 4th & 5) GEORGIA SOUTHERN Favian Upshaw (80t), 12-23-15, vs. Bowling Green Favian Upshaw (199), 12-23-15, vs. Bowling Green Matt Breida (205), 10-29-15, Texas State Jerick McKinnon (316), 12-1-12, Central Arkansas Kevin Ellison (3), 10-30-14, Troy Favian Upshaw (4), 12-23-15, vs. Bowling Green Jayson Foster (81), 9-8-07, West Georgia Lee Chapple (323), 11-15-08, at Furman Tracy Ham (419), 12-21-85, vs. Furman Lee Chapple (20), 11-21-09, at The Citadel Chaz Williams (4), 10-2-04, at Elon Never	12-14-12, North Dakota State (20-23) (NDSU blocked 50-yard field goal attempt) OPPONENT Michael Hobbs (99), 11-4-06, Wofford Evan McField (163), 9-19-15, The Citadel Keenan Reynolds (277), 11-15-14, at Navy Never Greg McGhee, 11-10-12, Howard Keenan Reynolds (6), 11-15-14, at Navy Keenan Reynolds (6), 11-15-14, at Navy Nick Arbuckle (346), 12-5-15, Georgia State Andy Summerlin (495), 10-5-13, at Samford Nick Arbuckle (20), 12-5-15, Georgia State Justin Thomas, 9-13-14, at Georgia Tech Taylor Heinicke, 12-3-11, Old Dominion
INDIVIDUAL 75+ Yard Run 100-199 Yards Rushing, Game 200+ Yards Rushing, Game 300+ Yards Rushing, Game Three Rushing TDs, Game Four Rushing TDs, Game 80+ Yard Pass Completion	11-29-14, UL Monroe (22-16) (UL Monroe final pass incomplete on 4th & 5) GEORGIA SOUTHERN Favian Upshaw (80t), 12-23-15, vs. Bowling Green Favian Upshaw (199), 12-23-15, vs. Bowling Green Matt Breida (205), 10-29-15, Texas State Jerick McKinnon (316), 12-1-12, Central Arkansas Kevin Ellison (3), 10-30-14, Troy Favian Upshaw (4), 12-23-15, vs. Bowling Green Jayson Foster (81), 9-8-07, West Georgia Lee Chapple (323), 11-15-08, at Furman Tracy Ham (419), 12-21-85, vs. Furman Lee Chapple (20), 11-21-09, at The Citadel Chaz Williams (4), 10-2-04, at Elon Never Kevin Ellison (300), 9-6-14, Savannah State	12-14-12, North Dakota State (20-23) (NDSU blocked 50-yard field goal attempt) OPPONENT Michael Hobbs (99), 11-4-06, Wofford Evan McField (163), 9-19-15, The Citadel Keenan Reynolds (277), 11-15-14, at Navy Never Greg McGhee, 11-10-12, Howard Keenan Reynolds (6), 11-15-14, at Navy Keenan Reynolds (6), 11-15-14, at Navy Nick Arbuckle (346), 12-5-15, Georgia State Andy Summerlin (495), 10-5-13, at Samford Nick Arbuckle (20), 12-5-15, Georgia State Justin Thomas, 9-13-14, at Georgia Tech
INDIVIDUAL 75+ Yard Run 100-199 Yards Rushing, Game 200+ Yards Rushing, Game 300+ Yards Rushing, Game Three Rushing TDs, Game Four Rushing TDs, Game 80+ Yard Pass Completion 300-399 Yards Passing, Game 400+ Yards Passing, Game 20 Pass Completions, Game Four TD Passes, Game Five TD Passes, Game 300+ Yards Total Offense, Game 400+ Yards Total Offense, Game	11-29-14, UL Monroe (22-16) (UL Monroe final pass incomplete on 4th & 5) GEORGIA SOUTHERN Favian Upshaw (80t), 12-23-15, vs. Bowling Green Favian Upshaw (199), 12-23-15, vs. Bowling Green Matt Breida (205), 10-29-15, Texas State Jerick McKinnon (316), 12-1-12, Central Arkansas Kevin Ellison (3), 10-30-14, Troy Favian Upshaw (4), 12-23-15, vs. Bowling Green Jayson Foster (81), 9-8-07, West Georgia Lee Chapple (323), 11-15-08, at Furman Tracy Ham (419), 12-21-85, vs. Furman Lee Chapple (20), 11-21-09, at The Citadel Chaz Williams (4), 10-2-04, at Elon Never	12-14-12, North Dakota State (20-23) (NDSU blocked 50-yard field goal attempt) OPPONENT Michael Hobbs (99), 11-4-06, Wofford Evan McField (163), 9-19-15, The Citadel Keenan Reynolds (277), 11-15-14, at Navy Never Greg McGhee, 11-10-12, Howard Keenan Reynolds (6), 11-15-14, at Navy Keenan Reynolds (6), 11-15-14, at Navy Nick Arbuckle (346), 12-5-15, Georgia State Andy Summerlin (495), 10-5-13, at Samford Nick Arbuckle (20), 12-5-15, Georgia State Justin Thomas, 9-13-14, at Georgia Tech Taylor Heinicke, 12-3-11, Old Dominion Nick Arbuckle (351), 12-5-15, Georgia State
INDIVIDUAL 75+ Yard Run 100-199 Yards Rushing, Game 200+ Yards Rushing, Game 300+ Yards Rushing, Game Three Rushing TDs, Game Four Rushing TDs, Game 80+ Yard Pass Completion 300-399 Yards Passing, Game 400+ Yards Passing, Game 20 Pass Completions, Game Four TD Passes, Game Five TD Passes, Game 300+ Yards Total Offense, Game 400+ Yards Total Offense, Game	11-29-14, UL Monroe (22-16) (UL Monroe final pass incomplete on 4th & 5) GEORGIA SOUTHERN Favian Upshaw (80t), 12-23-15, vs. Bowling Green Favian Upshaw (199), 12-23-15, vs. Bowling Green Matt Breida (205), 10-29-15, Texas State Jerick McKinnon (316), 12-1-12, Central Arkansas Kevin Ellison (3), 10-30-14, Troy Favian Upshaw (4), 12-23-15, vs. Bowling Green Jayson Foster (81), 9-8-07, West Georgia Lee Chapple (323), 11-15-08, at Furman Tracy Ham (419), 12-21-85, vs. Furman Lee Chapple (20), 11-21-09, at The Citadel Chaz Williams (4), 10-2-04, at Elon Never Kevin Ellison (300), 9-6-14, Savannah State Tracy Ham (509), 12-21-85, vs. Furman	12-14-12, North Dakota State (20-23) (NDSU blocked 50-yard field goal attempt) OPPONENT Michael Hobbs (99), 11-4-06, Wofford Evan McField (163), 9-19-15, The Citadel Keenan Reynolds (277), 11-15-14, at Navy Never Greg McGhee, 11-10-12, Howard Keenan Reynolds (6), 11-15-14, at Navy Keenan Reynolds (6), 11-15-14, at Navy Nick Arbuckle (346), 12-5-15, Georgia State Andy Summerlin (495), 10-5-13, at Samford Nick Arbuckle (20), 12-5-15, Georgia State Justin Thomas, 9-13-14, at Georgia Tech Taylor Heinicke, 12-3-11, Old Dominion Nick Arbuckle (351), 12-5-15, Georgia State Nick Arbuckle (408), 10-25-14, at Georgia State Nick Arbuckle (408), 10-25-14, at Georgia State
INDIVIDUAL 75+ Yard Run 100-199 Yards Rushing, Game 200+ Yards Rushing, Game 300+ Yards Rushing, Game Three Rushing TDs, Game Four Rushing TDs, Game 80+ Yard Pass Completion 300-399 Yards Passing, Game 400+ Yards Passing, Game 20 Pass Completions, Game Four TD Passes, Game Four TD Passes, Game 300+ Yards Total Offense, Game 400+ Yards Total Offense, Game 10 Receptions, Game	11-29-14, UL Monroe (22-16) (UL Monroe final pass incomplete on 4th & 5) GEORGIA SOUTHERN Favian Upshaw (80t), 12-23-15, vs. Bowling Green Favian Upshaw (199), 12-23-15, vs. Bowling Green Matt Breida (205), 10-29-15, Texas State Jerick McKinnon (316), 12-1-12, Central Arkansas Kevin Ellison (3), 10-30-14, Troy Favian Upshaw (4), 12-23-15, vs. Bowling Green Jayson Foster (81), 9-8-07, West Georgia Lee Chapple (323), 11-15-08, at Furman Tracy Ham (419), 12-21-85, vs. Furman Lee Chapple (20), 11-21-09, at The Citadel Chaz Williams (4), 10-2-04, at Elon Never Kevin Ellison (300), 9-6-14, Savannah State Tracy Ham (509), 12-21-85, vs. Furman Raja Andrews (10), 11-8-08, Samford	12-14-12, North Dakota State (20-23) (NDSU blocked 50-yard field goal attempt) OPPONENT Michael Hobbs (99), 11-4-06, Wofford Evan McField (163), 9-19-15, The Citadel Keenan Reynolds (277), 11-15-14, at Navy Never Greg McGhee, 11-10-12, Howard Keenan Reynolds (6), 11-15-14, at Navy Keenan Reynolds (6), 11-15-14, at Navy Nick Arbuckle (346), 12-5-15, Georgia State Andy Summerlin (495), 10-5-13, at Samford Nick Arbuckle (20), 12-5-15, Georgia State Justin Thomas, 9-13-14, at Georgia Tech Taylor Heinicke, 12-3-11, Old Dominion Nick Arbuckle (351), 12-5-15, Georgia State
INDIVIDUAL 75+ Yard Run 100-199 Yards Rushing, Game 200+ Yards Rushing, Game 300+ Yards Rushing, Game Three Rushing TDs, Game Four Rushing TDs, Game 80+ Yard Pass Completion 300-399 Yards Passing, Game 400+ Yards Passing, Game 500 Pass Completions, Game Four TD Passes, Game Five TD Passes, Game 300+ Yards Total Offense, Game 400+ Yards Total Offense, Game 10 Receptions, Game 10 Receptions, Game	11-29-14, UL Monroe (22-16) (UL Monroe final pass incomplete on 4th & 5) GEORGIA SOUTHERN Favian Upshaw (80t), 12-23-15, vs. Bowling Green Favian Upshaw (199), 12-23-15, vs. Bowling Green Matt Breida (205), 10-29-15, Texas State Jerick McKinnon (316), 12-1-12, Central Arkansas Kevin Ellison (3), 10-30-14, Troy Favian Upshaw (4), 12-23-15, vs. Bowling Green Jayson Foster (81), 9-8-07, West Georgia Lee Chapple (323), 11-15-08, at Furman Tracy Ham (419), 12-21-85, vs. Furman Lee Chapple (20), 11-21-09, at The Citadel Chaz Williams (4), 10-2-04, at Elon Never Kevin Ellison (300), 9-6-14, Savannah State Tracy Ham (509), 12-21-85, vs. Furman Raja Andrews (10), 11-8-08, Samford Tray Butler (105), 10-5-13, at Samford	12-14-12, North Dakota State (20-23) (NDSU blocked 50-yard field goal attempt) OPPONENT Michael Hobbs (99), 11-4-06, Wofford Evan McField (163), 9-19-15, The Citadel Keenan Reynolds (277), 11-15-14, at Navy Never Greg McGhee, 11-10-12, Howard Keenan Reynolds (6), 11-15-14, at Navy Keenan Reynolds (6), 11-15-14, at Navy Nick Arbuckle (346), 12-5-15, Georgia State Andy Summerlin (495), 10-5-13, at Samford Nick Arbuckle (20), 12-5-15, Georgia State Justin Thomas, 9-13-14, at Georgia Tech Taylor Heinicke, 12-3-11, Old Dominion Nick Arbuckle (351), 12-5-15, Georgia State Nick Arbuckle (408), 10-25-14, at Georgia State Nick Arbuckle (408), 10-25-14, at Georgia State Nick Arbuckle (408), 10-25-14, at Georgia State Kenzee Jackson (10), 11-29-14, UL Monroe Penny Hart (129), 12-5-15, Georgia State
INDIVIDUAL 75+ Yard Run 100-199 Yards Rushing, Game 200+ Yards Rushing, Game 300+ Yards Rushing, Game Three Rushing TDs, Game Four Rushing TDs, Game 80+ Yard Pass Completion 300-399 Yards Passing, Game 400+ Yards Passing, Game 20 Pass Completions, Game Four TD Passes, Game Five TD Passes, Game 300+ Yards Total Offense, Game 400+ Yards Total Offense, Game 10 Receptions, Game 10 Receiving Yards, Game 150+ Receiving Yards, Game Three Receiving TDs, Game	11-29-14, UL Monroe (22-16) (UL Monroe final pass incomplete on 4th & 5) GEORGIA SOUTHERN Favian Upshaw (80t), 12-23-15, vs. Bowling Green Favian Upshaw (199), 12-23-15, vs. Bowling Green Matt Breida (205), 10-29-15, Texas State Jerick McKinnon (316), 12-1-12, Central Arkansas Kevin Ellison (3), 10-30-14, Troy Favian Upshaw (4), 12-23-15, vs. Bowling Green Jayson Foster (81), 9-8-07, West Georgia Lee Chapple (323), 11-15-08, at Furman Tracy Ham (419), 12-21-85, vs. Furman Lee Chapple (20), 11-21-09, at The Citadel Chaz Williams (4), 10-2-04, at Elon Never Kevin Ellison (300), 9-6-14, Savannah State Tracy Ham (509), 12-21-85, vs. Furman Raja Andrews (10), 11-8-08, Samford Tray Butler (105), 10-5-13, at Samford Reggie McCutchen (191), 10-14-06, Elon	12-14-12, North Dakota State (20-23) (NDSU blocked 50-yard field goal attempt) OPPONENT Michael Hobbs (99), 11-4-06, Wofford Evan McField (163), 9-19-15, The Citadel Keenan Reynolds (277), 11-15-14, at Navy Never Greg McGhee, 11-10-12, Howard Keenan Reynolds (6), 11-15-14, at Navy Keenan Reynolds (6), 11-15-14, at Navy Nick Arbuckle (346), 12-5-15, Georgia State Andy Summerlin (495), 10-5-13, at Samford Nick Arbuckle (20), 12-5-15, Georgia State Justin Thomas, 9-13-14, at Georgia Tech Taylor Heinicke, 12-3-11, Old Dominion Nick Arbuckle (351), 12-5-15, Georgia State Nick Arbuckle (408), 10-25-14, at Georgia State Nick Arbuckle (408), 10-25-14, at Georgia State Nick Arbuckle (408), 10-25-14, at Georgia State Kenzee Jackson (10), 11-29-14, UL Monroe Penny Hart (129), 12-5-15, Georgia State Ajalen Holley (166), 10-3-15, at ULM
INDIVIDUAL 75+ Yard Run 100-199 Yards Rushing, Game 200+ Yards Rushing, Game 300+ Yards Rushing, Game Three Rushing TDs, Game Four Rushing TDs, Game 80+ Yard Pass Completion 300-399 Yards Passing, Game 400+ Yards Passing, Game 20 Pass Completions, Game Four TD Passes, Game 300+ Yards Total Offense, Game 400+ Yards Total Offense, Game 10 Receptions, Game 10 Receiving Yards, Game 150+ Receiving Yards, Game 150+ Receiving TDs, Game Three Receiving TDs, Game	11-29-14, UL Monroe (22-16) (UL Monroe final pass incomplete on 4th & 5) GEORGIA SOUTHERN Favian Upshaw (80t), 12-23-15, vs. Bowling Green Favian Upshaw (199), 12-23-15, vs. Bowling Green Matt Breida (205), 10-29-15, Texas State Jerick McKinnon (316), 12-1-12, Central Arkansas Kevin Ellison (3), 10-30-14, Troy Favian Upshaw (4), 12-23-15, vs. Bowling Green Jayson Foster (81), 9-8-07, West Georgia Lee Chapple (323), 11-15-08, at Furman Tracy Ham (419), 12-21-85, vs. Furman Lee Chapple (20), 11-21-09, at The Citadel Chaz Williams (4), 10-2-04, at Elon Never Kevin Ellison (300), 9-6-14, Savannah State Tracy Ham (509), 12-21-85, vs. Furman Raja Andrews (10), 11-8-08, Samford Tray Butler (105), 10-5-13, at Samford Reggie McCutchen (191), 10-14-06, Elon Corey Joyner, 12-12-98, Western Illinois	12-14-12, North Dakota State (20-23) (NDSU blocked 50-yard field goal attempt) OPPONENT Michael Hobbs (99), 11-4-06, Wofford Evan McField (163), 9-19-15, The Citadel Keenan Reynolds (277), 11-15-14, at Navy Never Greg McGhee, 11-10-12, Howard Keenan Reynolds (6), 11-15-14, at Navy Keenan Reynolds (6), 11-15-14, at Navy Nick Arbuckle (346), 12-5-15, Georgia State Andy Summerlin (495), 10-5-13, at Samford Nick Arbuckle (20), 12-5-15, Georgia State Justin Thomas, 9-13-14, at Georgia Tech Taylor Heinicke, 12-3-11, Old Dominion Nick Arbuckle (351), 12-5-15, Georgia State Nick Arbuckle (408), 10-25-14, at Georgia State Nick Arbuckle (12-3), 12-5-15, Georgia State Ajalen Holley (166), 10-3-15, at ULM Donovan Harden (4), 10-25-14, at Georgia State
INDIVIDUAL 75+ Yard Run 100-199 Yards Rushing, Game 200+ Yards Rushing, Game 300+ Yards Rushing, Game Three Rushing TDs, Game Four Rushing TDs, Game 80+ Yard Pass Completion 300-399 Yards Passing, Game 400+ Yards Passing, Game 20 Pass Completions, Game Four TD Passes, Game Five TD Passes, Game 300+ Yards Total Offense, Game 400+ Yards Total Offense, Game 10 Receptions, Game 10 Receiving Yards, Game 150+ Receiving Yards, Game Three Receiving TDs, Game 50+ Yard Field Goal Made Three Field Goals, Game	11-29-14, UL Monroe (22-16) (UL Monroe final pass incomplete on 4th & 5) GEORGIA SOUTHERN Favian Upshaw (80t), 12-23-15, vs. Bowling Green Favian Upshaw (199), 12-23-15, vs. Bowling Green Matt Breida (205), 10-29-15, Texas State Jerick McKinnon (316), 12-1-12, Central Arkansas Kevin Ellison (3), 10-30-14, Troy Favian Upshaw (4), 12-23-15, vs. Bowling Green Jayson Foster (81), 9-8-07, West Georgia Lee Chapple (323), 11-15-08, at Furman Tracy Ham (419), 12-21-85, vs. Furman Lee Chapple (20), 11-21-09, at The Citadel Chaz Williams (4), 10-2-04, at Elon Never Kevin Ellison (300), 9-6-14, Savannah State Tracy Ham (509), 12-21-85, vs. Furman Raja Andrews (10), 11-8-08, Samford Tray Butler (105), 10-5-13, at Samford Reggie McCutchen (191), 10-14-06, Elon Corey Joyner, 12-12-98, Western Illinois Adrian Mora (50), 10-3-10, at Wofford	12-14-12, North Dakota State (20-23) (NDSU blocked 50-yard field goal attempt) OPPONENT Michael Hobbs (99), 11-4-06, Wofford Evan McField (163), 9-19-15, The Citadel Keenan Reynolds (277), 11-15-14, at Navy Never Greg McGhee, 11-10-12, Howard Keenan Reynolds (6), 11-15-14, at Navy Keenan Reynolds (6), 11-15-14, at Navy Nick Arbuckle (346), 12-5-15, Georgia State Andy Summerlin (495), 10-5-13, at Samford Nick Arbuckle (20), 12-5-15, Georgia State Justin Thomas, 9-13-14, at Georgia Tech Taylor Heinicke, 12-3-11, Old Dominion Nick Arbuckle (351), 12-5-15, Georgia State Nick Arbuckle (408), 10-25-14, at Georgia State Nick Arbuckle (10), 11-29-14, UL Monroe Penny Hart (129), 12-5-15, Georgia State Ajalen Holley (166), 10-3-15, at ULM Donovan Harden (4), 10-25-14, at Georgia State Blair Walsh (52), 8-30-08, at Georgia
INDIVIDUAL 75+ Yard Run 100-199 Yards Rushing, Game 200+ Yards Rushing, Game 300+ Yards Rushing, Game Three Rushing TDs, Game Four Rushing TDs, Game 80+ Yard Pass Completion 300-399 Yards Passing, Game 400+ Yards Passing, Game 20 Pass Completions, Game Four TD Passes, Game Five TD Passes, Game 100+ Yards Total Offense, Game 10 Receptions, Game 10 Receptions, Game 1150+ Receiving Yards, Game 150+ Receiving Yards, Game 150+ Yard Field Goal Made Three Field Goals, Game 170+ Yard Punt	11-29-14, UL Monroe (22-16) (UL Monroe final pass incomplete on 4th & 5) GEORGIA SOUTHERN Favian Upshaw (80t), 12-23-15, vs. Bowling Green Favian Upshaw (199), 12-23-15, vs. Bowling Green Matt Breida (205), 10-29-15, Texas State Jerick McKinnon (316), 12-1-12, Central Arkansas Kevin Ellison (3), 10-30-14, Troy Favian Upshaw (4), 12-23-15, vs. Bowling Green Jayson Foster (81), 9-8-07, West Georgia Lee Chapple (323), 11-15-08, at Furman Tracy Ham (419), 12-21-85, vs. Furman Lee Chapple (20), 11-21-09, at The Citadel Chaz Williams (4), 10-2-04, at Elon Never Kevin Ellison (300), 9-6-14, Savannah State Tracy Ham (509), 12-21-85, vs. Furman Raja Andrews (10), 11-8-08, Samford Tray Butler (105), 10-5-13, at Samford Reggie McCutchen (191), 10-14-06, Elon Corey Joyner, 12-12-98, Western Illinois Adrian Mora (50), 10-3-10, at Wofford Younghoe Koo (3-3), 10-29-15, Texas State	12-14-12, North Dakota State (20-23) (NDSU blocked 50-yard field goal attempt) OPPONENT Michael Hobbs (99), 11-4-06, Wofford Evan McField (163), 9-19-15, The Citadel Keenan Reynolds (277), 11-15-14, at Navy Never Greg McGhee, 11-10-12, Howard Keenan Reynolds (6), 11-15-14, at Navy Keenan Reynolds (6), 11-15-14, at Navy Nick Arbuckle (346), 12-5-15, Georgia State Andy Summerlin (495), 10-5-13, at Samford Nick Arbuckle (20), 12-5-15, Georgia State Justin Thomas, 9-13-14, at Georgia Tech Taylor Heinicke, 12-3-11, Old Dominion Nick Arbuckle (408), 10-25-14, at Georgia State Nick Arbuckle (408), 10-25-14, at Georgia State Kenzee Jackson (10), 11-29-14, UL Monroe Penny Hart (129), 12-5-15, Georgia State Ajalen Holley (166), 10-3-15, at ULM Donovan Harden (4), 10-25-14, at Georgia State Blair Walsh (52), 8-30-08, at Georgia Josh Lambert, (3-3), 9-5-15, at West Virginia
INDIVIDUAL 75+ Yard Run 100-199 Yards Rushing, Game 200+ Yards Rushing, Game 300+ Yards Rushing, Game Three Rushing TDs, Game Four Rushing TDs, Game 80+ Yard Pass Completion 300-399 Yards Passing, Game 400+ Yards Passing, Game 20 Pass Completions, Game Four TD Passes, Game Five TD Passes, Game 300+ Yards Total Offense, Game 400+ Yards Total Offense, Game 10 Receptions, Game 100-149 Receiving Yards, Game 150+ Receiving Yards, Game Three Receiving TDs, Game 50+ Yard Field Goal Made Three Field Goals, Game 70+ Yard Punt Returned Kickoff for TD	11-29-14, UL Monroe (22-16) (UL Monroe final pass incomplete on 4th & 5) GEORGIA SOUTHERN Favian Upshaw (80t), 12-23-15, vs. Bowling Green Favian Upshaw (199), 12-23-15, vs. Bowling Green Matt Breida (205), 10-29-15, Texas State Jerick McKinnon (316), 12-1-12, Central Arkansas Kevin Ellison (3), 10-30-14, Troy Favian Upshaw (4), 12-23-15, vs. Bowling Green Jayson Foster (81), 9-8-07, West Georgia Lee Chapple (323), 11-15-08, at Furman Tracy Ham (419), 12-21-85, vs. Furman Lee Chapple (20), 11-21-09, at The Citadel Chaz Williams (4), 10-2-04, at Elon Never Kevin Ellison (300), 9-6-14, Savannah State Tracy Ham (509), 12-21-85, vs. Furman Raja Andrews (10), 11-8-08, Samford Tray Butler (105), 10-5-13, at Samford Reggie McCutchen (191), 10-14-06, Elon Corey Joyner, 12-12-98, Western Illinois Adrian Mora (50), 10-3-10, at Wofford Younghoe Koo (3-3), 10-29-15, Texas State Kenny Worob (77), 10-21-95, The Citadel	12-14-12, North Dakota State (20-23) (NDSU blocked 50-yard field goal attempt) OPPONENT Michael Hobbs (99), 11-4-06, Wofford Evan McField (163), 9-19-15, The Citadel Keenan Reynolds (277), 11-15-14, at Navy Never Greg McGhee, 11-10-12, Howard Keenan Reynolds (6), 11-15-14, at Navy Keenan Reynolds (6), 11-15-14, at Navy Nick Arbuckle (346), 12-5-15, Georgia State Andy Summerlin (495), 10-5-13, at Samford Nick Arbuckle (20), 12-5-15, Georgia State Justin Thomas, 9-13-14, at Georgia Tech Taylor Heinicke, 12-3-11, Old Dominion Nick Arbuckle (408), 10-25-14, at Georgia State Nick Arbuckle (408), 10-25-14, at Georgia State Kenzee Jackson (10), 11-29-14, UL Monroe Penny Hart (129), 12-5-15, Georgia State Ajalen Holley (166), 10-3-15, at ULM Donovan Harden (4), 10-25-14, at Georgia State Blair Walsh (52), 8-30-08, at Georgia Josh Lambert, (3-3), 9-5-15, at West Virginia Joe Davidson (73), 12-23-15, vs. Bowling Green
INDIVIDUAL 75+ Yard Run 100-199 Yards Rushing, Game 200+ Yards Rushing, Game 300+ Yards Rushing, Game Three Rushing TDs, Game Four Rushing TDs, Game 80+ Yard Pass Completion 300-399 Yards Passing, Game 400+ Yards Passing, Game 20 Pass Completions, Game Four TD Passes, Game Five TD Passes, Game 100+ Yards Total Offense, Game 10 Receptions, Game 100-149 Receiving Yards, Game 150+ Receiving Yards, Game Three Receiving TDs, Game 50+ Yard Field Goal Made Three Field Goals, Game 70+ Yard Punt Returned Kickoff for TD Returned Punt for TD	11-29-14, UL Monroe (22-16) (UL Monroe final pass incomplete on 4th & 5) GEORGIA SOUTHERN Favian Upshaw (80t), 12-23-15, vs. Bowling Green Favian Upshaw (199), 12-23-15, vs. Bowling Green Matt Breida (205), 10-29-15, Texas State Jerick McKinnon (316), 12-1-12, Central Arkansas Kevin Ellison (3), 10-30-14, Troy Favian Upshaw (4), 12-23-15, vs. Bowling Green Jayson Foster (81), 9-8-07, West Georgia Lee Chapple (323), 11-15-08, at Furman Tracy Ham (419), 12-21-85, vs. Furman Lee Chapple (20), 11-21-09, at The Citadel Chaz Williams (4), 10-2-04, at Elon Never Kevin Ellison (300), 9-6-14, Savannah State Tracy Ham (509), 12-21-85, vs. Furman Raja Andrews (10), 11-8-08, Samford Tray Butler (105), 10-5-13, at Samford Reggie McCutchen (191), 10-14-06, Elon Corey Joyner, 12-12-98, Western Illinois Adrian Mora (50), 10-3-10, at Wofford Younghoe Koo (3-3), 10-29-15, Texas State Kenny Worob (77), 10-21-95, The Citadel Laron Scott, 11-19-11, at Alabama	12-14-12, North Dakota State (20-23) (NDSU blocked 50-yard field goal attempt) OPPONENT Michael Hobbs (99), 11-4-06, Wofford Evan McField (163), 9-19-15, The Citadel Keenan Reynolds (277), 11-15-14, at Navy Never Greg McGhee, 11-10-12, Howard Keenan Reynolds (6), 11-15-14, at Navy Keenan Reynolds (6), 11-15-14, at Navy Nick Arbuckle (346), 12-5-15, Georgia State Andy Summerlin (495), 10-5-13, at Samford Nick Arbuckle (20), 12-5-15, Georgia State Justin Thomas, 9-13-14, at Georgia Tech Taylor Heinicke, 12-3-11, Old Dominion Nick Arbuckle (351), 12-5-15, Georgia State Nick Arbuckle (408), 10-25-14, at Georgia State Kenzee Jackson (10), 11-29-14, UL Monroe Penny Hart (129), 12-5-15, Georgia State Ajalen Holley (166), 10-3-15, at ULM Donovan Harden (4), 10-25-14, at Georgia State Blair Walsh (52), 8-30-08, at Georgia Josh Lambert, (3-3), 9-5-15, at West Virginia Joe Davidson (73), 12-23-15, vs. Bowling Green Roosevelt Boone (91), 12-10-11, Maine
INDIVIDUAL 75+ Yard Run 100-199 Yards Rushing, Game 200+ Yards Rushing, Game 300+ Yards Rushing, Game Three Rushing TDs, Game Four Rushing TDs, Game 80+ Yard Pass Completion 300-399 Yards Passing, Game 400+ Yards Passing, Game 20 Pass Completions, Game Four TD Passes, Game Five TD Passes, Game 300+ Yards Total Offense, Game 400+ Yards Total Offense, Game 100-149 Receiving Yards, Game 100-149 Receiving Yards, Game 150+ Receiving TDs, Game 50+ Yard Field Goal Made Three Field Goals, Game 70+ Yard Punt Returned Kickoff for TD Returned Punt for TD Returned Blocked Punt for TD	11-29-14, UL Monroe (22-16) (UL Monroe final pass incomplete on 4th & 5) GEORGIA SOUTHERN Favian Upshaw (80t), 12-23-15, vs. Bowling Green Favian Upshaw (199), 12-23-15, vs. Bowling Green Matt Breida (205), 10-29-15, Texas State Jerick McKinnon (316), 12-1-12, Central Arkansas Kevin Ellison (3), 10-30-14, Troy Favian Upshaw (4), 12-23-15, vs. Bowling Green Jayson Foster (81), 9-8-07, West Georgia Lee Chapple (323), 11-15-08, at Furman Tracy Ham (419), 12-21-85, vs. Furman Lee Chapple (20), 11-21-09, at The Citadel Chaz Williams (4), 10-2-04, at Elon Never Kevin Ellison (300), 9-6-14, Savannah State Tracy Ham (509), 12-21-85, vs. Furman Raja Andrews (10), 11-8-08, Samford Tray Butler (105), 10-5-13, at Samford Reggie McCutchen (191), 10-14-06, Elon Corey Joyner, 12-12-98, Western Illinois Adrian Mora (50), 10-3-10, at Wofford Younghoe Koo (3-3), 10-29-15, Texas State Kenny Worob (77), 10-21-95, The Citadel Laron Scott, 11-19-11, at Alabama Darrieon Robinson, 10-29-11, at Appalachian St.	12-14-12, North Dakota State (20-23) (NDSU blocked 50-yard field goal attempt) OPPONENT Michael Hobbs (99), 11-4-06, Wofford Evan McField (163), 9-19-15, The Citadel Keenan Reynolds (277), 11-15-14, at Navy Never Greg McGhee, 11-10-12, Howard Keenan Reynolds (6), 11-15-14, at Navy Keenan Reynolds (6), 11-15-14, at Navy Nick Arbuckle (346), 12-5-15, Georgia State Andy Summerlin (495), 10-5-13, at Samford Nick Arbuckle (20), 12-5-15, Georgia State Justin Thomas, 9-13-14, at Georgia Tech Taylor Heinicke, 12-3-11, Old Dominion Nick Arbuckle (351), 12-5-15, Georgia State Nick Arbuckle (408), 10-25-14, at Georgia State Kenzee Jackson (10), 11-29-14, UL Monroe Penny Hart (129), 12-5-15, Georgia State Ajalen Holley (166), 10-3-15, at ULM Donovan Harden (4), 10-25-14, at Georgia State Blair Walsh (52), 8-30-08, at Georgia Josh Lambert, (3-3), 9-5-15, at West Virginia Joe Davidson (73), 12-23-15, vs. Bowling Green Roosevelt Boone (91), 12-10-11, Maine Brandon Berry, 11-4-06, Wofford
INDIVIDUAL 75+ Yard Run 100-199 Yards Rushing, Game 200+ Yards Rushing, Game 300+ Yards Rushing, Game Three Rushing TDs, Game Four Rushing TDs, Game 80+ Yard Pass Completion 300-399 Yards Passing, Game 400+ Yards Passing, Game 20 Pass Completions, Game Four TD Passes, Game Five TD Passes, Game 300+ Yards Total Offense, Game 400+ Yards Total Offense, Game 100-149 Receiving Yards, Game 100-149 Receiving Yards, Game 150+ Receiving TDs, Game 50+ Yard Field Goal Made Three Field Goals, Game 70+ Yard Punt Returned Kickoff for TD Returned Blocked Punt for TD Returned Blocked Punt for TD Returned Interception for TD	11-29-14, UL Monroe (22-16) (UL Monroe final pass incomplete on 4th & 5) GEORGIA SOUTHERN Favian Upshaw (80t), 12-23-15, vs. Bowling Green Favian Upshaw (199), 12-23-15, vs. Bowling Green Matt Breida (205), 10-29-15, Texas State Jerick McKinnon (316), 12-1-12, Central Arkansas Kevin Ellison (3), 10-30-14, Troy Favian Upshaw (4), 12-23-15, vs. Bowling Green Jayson Foster (81), 9-8-07, West Georgia Lee Chapple (323), 11-15-08, at Furman Tracy Ham (419), 12-21-85, vs. Furman Lee Chapple (20), 11-21-09, at The Citadel Chaz Williams (4), 10-2-04, at Elon Never Kevin Ellison (300), 9-6-14, Savannah State Tracy Ham (509), 12-21-85, vs. Furman Raja Andrews (10), 11-8-08, Samford Tray Butler (105), 10-5-13, at Samford Reggie McCutchen (191), 10-14-06, Elon Corey Joyner, 12-12-98, Western Illinois Adrian Mora (50), 10-3-10, at Wofford Younghoe Koo (3-3), 10-29-15, Texas State Kenny Worob (77), 10-21-95, The Citadel Laron Scott, 11-19-11, at Alabama Darrieon Robinson, 10-29-11, at Appalachian St. I. Gallon (B), K. Butler (TD), 10-3-15, at ULM	12-14-12, North Dakota State (20-23) (NDSU blocked 50-yard field goal attempt) OPPONENT Michael Hobbs (99), 11-4-06, Wofford Evan McField (163), 9-19-15, The Citadel Keenan Reynolds (277), 11-15-14, at Navy Never Greg McGhee, 11-10-12, Howard Keenan Reynolds (6), 11-15-14, at Navy Keenan Reynolds (6), 11-15-14, at Navy Nick Arbuckle (346), 12-5-15, Georgia State Andy Summerlin (495), 10-5-13, at Samford Nick Arbuckle (20), 12-5-15, Georgia State Justin Thomas, 9-13-14, at Georgia Tech Taylor Heinicke, 12-3-11, Old Dominion Nick Arbuckle (351), 12-5-15, Georgia State Nick Arbuckle (408), 10-25-14, at Georgia State Kenzee Jackson (10), 11-29-14, UL Monroe Penny Hart (129), 12-5-15, Georgia State Ajalen Holley (166), 10-3-15, at ULM Donovan Harden (4), 10-25-14, at Georgia State Blair Walsh (52), 8-30-08, at Georgia Josh Lambert, (3-3), 9-5-15, at West Virginia Joe Davidson (73), 12-23-15, vs. Bowling Green Roosevelt Boone (91), 12-10-11, Maine Brandon Berry, 11-4-06, Wofford G. Sensabaugh (8), Ranier (TD), 11-1-03 at ETSU
INDIVIDUAL 75+ Yard Run 100-199 Yards Rushing, Game 200+ Yards Rushing, Game 300+ Yards Rushing, Game Three Rushing TDs, Game Four Rushing TDs, Game 80+ Yard Pass Completion 300-399 Yards Passing, Game 400+ Yards Passing, Game 20 Pass Completions, Game Four TD Passes, Game Five TD Passes, Game 900+ Yards Total Offense, Game 400+ Yards Total Offense, Game 100-149 Receiving Yards, Game 1150+ Receiving Yards, Game 150+ Receiving TDs, Game 50+ Yard Field Goal Made Three Field Goal	11-29-14, UL Monroe (22-16) (UL Monroe final pass incomplete on 4th & 5) GEORGIA SOUTHERN Favian Upshaw (80t), 12-23-15, vs. Bowling Green Favian Upshaw (199), 12-23-15, vs. Bowling Green Matt Breida (205), 10-29-15, Texas State Jerick McKinnon (316), 12-1-12, Central Arkansas Kevin Ellison (3), 10-30-14, Troy Favian Upshaw (4), 12-23-15, vs. Bowling Green Jayson Foster (81), 9-8-07, West Georgia Lee Chapple (323), 11-15-08, at Furman Tracy Ham (419), 12-21-85, vs. Furman Lee Chapple (20), 11-21-09, at The Citadel Chaz Williams (4), 10-2-04, at Elon Never Kevin Ellison (300), 9-6-14, Savannah State Tracy Ham (509), 12-21-85, vs. Furman Raja Andrews (10), 11-8-08, Samford Tray Butler (105), 10-5-13, at Samford Reggie McCutchen (191), 10-14-06, Elon Corey Joyner, 12-12-98, Western Illinois Adrian Mora (50), 10-3-10, at Wofford Younghoe Koo (3-3), 10-29-15, Texas State Kenny Worob (77), 10-21-95, The Citadel Laron Scott, 11-19-11, at Alabama Darrieon Robinson, 10-29-11, at Appalachian St. I. Gallon (B), K. Butler (TD), 10-3-15, at ULM Matt Dobson (100), 11-8-14, at Texas State	12-14-12, North Dakota State (20-23) (NDSU blocked 50-yard field goal attempt) OPPONENT Michael Hobbs (99), 11-4-06, Wofford Evan McField (163), 9-19-15, The Citadel Keenan Reynolds (277), 11-15-14, at Navy Never Greg McGhee, 11-10-12, Howard Keenan Reynolds (6), 11-15-14, at Navy Keenan Reynolds (6), 11-15-14, at Navy Nick Arbuckle (346), 12-5-15, Georgia State Andy Summerlin (495), 10-5-13, at Samford Nick Arbuckle (20), 12-5-15, Georgia State Justin Thomas, 9-13-14, at Georgia Tech Taylor Heinicke, 12-3-11, Old Dominion Nick Arbuckle (351), 12-5-15, Georgia State Nick Arbuckle (408), 10-25-14, at Georgia State Nick Arbuckle (408), 10-25-14, at Georgia State Kenzee Jackson (10), 11-29-14, UL Monroe Penny Hart (129), 12-5-15, Georgia State Ajalen Holley (166), 10-3-15, at ULM Donovan Harden (4), 10-25-14, at Georgia State Blair Walsh (52), 8-30-08, at Georgia Josh Lambert, (3-3), 9-5-15, at West Virginia Joe Davidson (73), 12-23-15, vs. Bowling Green Roosevelt Boone (91), 12-10-11, Maine Brandon Berry, 11-4-06, Wofford G. Sensabaugh (8), Ranier (TD), 11-10-03 at ETSU Junior Williams, 10-3-15, at ULM
INDIVIDUAL 75+ Yard Run 100-199 Yards Rushing, Game 200+ Yards Rushing, Game 300+ Yards Rushing, Game Three Rushing TDs, Game Four Rushing TDs, Game 80+ Yard Pass Completion 300-399 Yards Passing, Game 400+ Yards Passing, Game 20 Pass Completions, Game Four TD Passes, Game Five TD Passes, Game 100-149 Passes, Game 10 Receiving Yards, Game 10 Receiving Yards, Game 150+ Receiving Yards, Game 50+ Yard Field Goal Made Three Field Goal Made Three Field Goals, Game 70+ Yard Punt Returned Kickoff for TD Returned Punt for TD Returned Interception for TD Returned Fumble for TD Returned Field Goal	11-29-14, UL Monroe (22-16) (UL Monroe final pass incomplete on 4th & 5) GEORGIA SOUTHERN Favian Upshaw (80t), 12-23-15, vs. Bowling Green Favian Upshaw (199), 12-23-15, vs. Bowling Green Matt Breida (205), 10-29-15, Texas State Jerick McKinnon (316), 12-1-12, Central Arkansas Kevin Ellison (3), 10-30-14, Troy Favian Upshaw (4), 12-23-15, vs. Bowling Green Jayson Foster (81), 9-8-07, West Georgia Lee Chapple (323), 11-15-08, at Furman Tracy Ham (419), 12-21-85, vs. Furman Lee Chapple (20), 11-21-09, at The Citadel Chaz Williams (4), 10-2-04, at Elon Never Kevin Ellison (300), 9-6-14, Savannah State Tracy Ham (509), 12-21-85, vs. Furman Raja Andrews (10), 11-8-08, Samford Tray Butler (105), 10-5-13, at Samford Reggie McCutchen (191), 10-14-06, Elon Corey Joyner, 12-12-98, Western Illinois Adrian Mora (50), 10-3-10, at Wofford Younghoe Koo (3-3), 10-29-15, Texas State Kenny Worob (77), 10-21-95, The Citadel Laron Scott, 11-19-11, at Alabama Darrieon Robinson, 10-29-11, at Appalachian St. I. Gallon (B), K. Butler (TD), 10-3-15, at ULM Matt Dobson (100), 11-8-14, at Texas State Caleb Williams (62), 11-21-14, at Texas State	12-14-12, North Dakota State (20-23) (NDSU blocked 50-yard field goal attempt) OPPONENT Michael Hobbs (99), 11-4-06, Wofford Evan McField (163), 9-19-15, The Citadel Keenan Reynolds (277), 11-15-14, at Navy Never Greg McGhee, 11-10-12, Howard Keenan Reynolds (6), 11-15-14, at Navy Keenan Reynolds (6), 11-15-14, at Navy Nick Arbuckle (346), 12-5-15, Georgia State Andy Summerlin (495), 10-5-13, at Samford Nick Arbuckle (20), 12-5-15, Georgia State Justin Thomas, 9-13-14, at Georgia Tech Taylor Heinicke, 12-3-11, Old Dominion Nick Arbuckle (408), 10-25-14, at Georgia State Nick Arbuckle (408), 10-25-14, at Georgia State Kenzee Jackson (10), 11-29-14, UL Monroe Penny Hart (129), 12-5-15, Georgia State Ajalen Holley (166), 10-3-15, at ULM Donovan Harden (4), 10-25-14, at Georgia State Blair Walsh (52), 8-30-08, at Georgia Josh Lambert, (3-3), 9-5-15, at West Virginia Joe Davidson (73), 12-23-15, vs. Bowling Green Roosevelt Boone (91), 12-10-11, Maine Brandon Berry, 11-4-06, Wofford G. Sensabaugh (B), Ranier (TD), 11-1-03 at ETSU Junior Williams, 10-3-15, at ULM Devon Earl, 11-28-15, South Alabama
INDIVIDUAL 75+ Yard Run 100-199 Yards Rushing, Game 200+ Yards Rushing, Game 300+ Yards Rushing, Game Three Rushing TDs, Game Four Rushing TDs, Game 80+ Yard Pass Completion 300-399 Yards Passing, Game 400+ Yards Passing, Game 20 Pass Completions, Game Four TD Passes, Game Five TD Passes, Game 100-149 Passes, Game 10 Receiving Yards, Game 10 Receiving Yards, Game 150+ Receiving Yards, Game 50+ Yard Field Goal Made Three Field Goal Made Three Field Goals, Game 70+ Yard Punt Returned Kickoff for TD Returned Punt for TD Returned Interception for TD Returned Fumble for TD Returned Field Goal	11-29-14, UL Monroe (22-16) (UL Monroe final pass incomplete on 4th & 5) GEORGIA SOUTHERN Favian Upshaw (80t), 12-23-15, vs. Bowling Green Favian Upshaw (199), 12-23-15, vs. Bowling Green Matt Breida (205), 10-29-15, Texas State Jerick McKinnon (316), 12-1-12, Central Arkansas Kevin Ellison (3), 10-30-14, Troy Favian Upshaw (4), 12-23-15, vs. Bowling Green Jayson Foster (81), 9-8-07, West Georgia Lee Chapple (323), 11-15-08, at Furman Tracy Ham (419), 12-21-85, vs. Furman Lee Chapple (20), 11-21-09, at The Citadel Chaz Williams (4), 10-2-04, at Elon Never Kevin Ellison (300), 9-6-14, Savannah State Tracy Ham (509), 12-21-85, vs. Furman Raja Andrews (10), 11-8-08, Samford Tray Butler (105), 10-5-13, at Samford Reggie McCutchen (191), 10-14-06, Elon Corey Joyner, 12-12-98, Western Illinois Adrian Mora (50), 10-3-10, at Wofford Younghoe Koo (3-3), 10-29-15, Texas State Kenny Worob (77), 10-21-95, The Citadel Laron Scott, 11-19-11, at Alabama Darrieon Robinson, 10-29-11, at Appalachian St. 1. Gallon (B), K. Butler (TD), 10-3-15, at ULM Matt Dobson (100), 11-8-14, at Texas State Caleb Williams (62), 11-21-14, at Texas State Tray Butler, 12-8-12, at Old Dominion Valdon Cooper, 11-23-13, at Florida Darrius White, 12-23-15, vs. Bowling Green	12-14-12, North Dakota State (20-23) (NDSU blocked 50-yard field goal attempt) OPPONENT Michael Hobbs (99), 11-4-06, Wofford Evan McField (163), 9-19-15, The Citadel Keenan Reynolds (277), 11-15-14, at Navy Never Greg McGhee, 11-10-12, Howard Keenan Reynolds (6), 11-15-14, at Navy Nick Arbuckle (346), 12-5-15, Georgia State Andy Summerlin (495), 10-5-13, at Samford Nick Arbuckle (20), 12-5-15, Georgia State Justin Thomas, 9-13-14, at Georgia Fech Taylor Heinicke, 12-3-11, Old Dominion Nick Arbuckle (351), 12-5-15, Georgia State Nick Arbuckle (408), 10-25-14, at Georgia State Nick Arbuckle (408), 10-25-14, at Georgia State Kenzee Jackson (10), 11-29-14, UL Monroe Penny Hart (129), 12-5-15, Georgia State Ajalen Holley (166), 10-3-15, at ULM Donovan Harden (4), 10-25-14, at Georgia State Blair Walsh (52), 8-30-08, at Georgia Josh Lambert, (3-3), 9-5-15, at West Virginia Joe Davidson (73), 12-23-15, vs. Bowling Green Roosevelt Boone (91), 12-10-11, Maine Brandon Berry, 11-4-06, Wofford G. Sensabaugh (B), Ranier (TD), 11-1-03 at ETSU Junior Williams, 10-3-15, at ULM Devon Earl, 11-28-15, South Alabama John Rust, 11-5-09, Furman Trevion Ashford, 8-31-13, Savannah State Stephen Meredith, 10-4-14, at New Mexico State
INDIVIDUAL 75+ Yard Run 100-199 Yards Rushing, Game 200+ Yards Rushing, Game 300+ Yards Rushing, Game 300+ Yards Rushing, Game Three Rushing TDs, Game Four Rushing TDs, Game 80+ Yard Pass Completion 300-399 Yards Passing, Game 400+ Yards Passing, Game 20 Pass Completions, Game Four TD Passes, Game Five TD Passes, Game 60+ Yards Total Offense, Game 10 Passes, Game 10 Receptions, Game 10 Passes, Game 10 Receptions Game 10 Receptions Game 10 Receptions Game 10 Receiving Yards, Game 10 Receiving Yards, Game 10 Receiving TDs, Game 50+ Yard Field Goal Made Three Field Goals, Game 70+ Yard Punt Returned Rickoff for TD Returned Punt for TD Returned Interception for TD Returned Fumble in End Zone for TD Blocked a Field Goal Blocked an Extra Point Returned Blocked FG for TD	11-29-14, UL Monroe (22-16) (UL Monroe final pass incomplete on 4th & 5) GEORGIA SOUTHERN Favian Upshaw (80t), 12-23-15, vs. Bowling Green Favian Upshaw (199), 12-23-15, vs. Bowling Green Matt Breida (205), 10-29-15, Texas State Jerick McKinnon (316), 12-1-12, Central Arkansas Kevin Ellison (3), 10-30-14, Troy Favian Upshaw (4), 12-23-15, vs. Bowling Green Jayson Foster (81), 9-8-07, West Georgia Lee Chapple (323), 11-15-08, at Furman Tracy Ham (419), 12-21-85, vs. Furman Lee Chapple (20), 11-21-09, at The Citadel Chaz Williams (4), 10-2-04, at Elon Never Kevin Ellison (300), 9-6-14, Savannah State Tracy Ham (509), 12-21-85, vs. Furman Raja Andrews (10), 11-8-08, Samford Tray Butler (105), 10-5-13, at Samford Reggie McCutchen (191), 10-14-06, Elon Corey Joyner, 12-12-98, Western Illinois Adrian Mora (50), 10-3-10, at Wofford Younghoe Koo (3-3), 10-29-15, Texas State Kenny Worob (77), 10-21-95, The Citadel Laron Scott, 11-19-11, at Alabama Darrieon Robinson, 10-29-11, at Appalachian St. I. Gallon (B), K. Butler (TD), 10-3-15, at ULM Matt Dobson (100), 11-8-14, at Texas State Caleb Williams (62), 11-21-14, at Texas State Tray Butler, 12-8-12, at Old Dominion Valdon Cooper, 11-23-13, at Florida	12-14-12, North Dakota State (20-23) (NDSU blocked 50-yard field goal attempt) OPPONENT Michael Hobbs (99), 11-4-06, Wofford Evan McField (163), 9-19-15, The Citadel Keenan Reynolds (277), 11-15-14, at Navy Never Greg McGhee, 11-10-12, Howard Keenan Reynolds (6), 11-15-14, at Navy Keenan Reynolds (6), 11-15-14, at Navy Nick Arbuckle (346), 12-5-15, Georgia State Andy Summerlin (495), 10-5-13, at Samford Nick Arbuckle (20), 12-5-15, Georgia State Justin Thomas, 9-13-14, at Georgia Tech Taylor Heinicke, 12-3-11, Old Dominion Nick Arbuckle (351), 12-5-15, Georgia State Nick Arbuckle (408), 10-25-14, at Georgia State Nick Arbuckle (408), 10-25-14, at Georgia State Kenzee Jackson (10), 11-29-14, UL Monroe Penny Hart (129), 12-5-15, Georgia State Ajalen Holley (166), 10-3-15, at ULM Donovan Harden (4), 10-25-14, at Georgia State Blair Walsh (52), 8-30-08, at Georgia Josh Lambert, (3-3), 9-5-15, at West Virginia Joe Davidson (73), 12-23-15, vs. Bowling Green Roosevelt Boone (91), 12-10-11, Maine Brandon Berry, 11-4-06, Wofford G. Sensabaugh (B), Ranier (TD), 11-1-03 at ETSU Junior Williams, 10-3-15, at ULM Devon Earl, 11-28-15, South Alabama John Rust, 11-5-09, Furman Trevion Ashford, 8-31-13, Savannah State
INDIVIDUAL 75+ Yard Run 100-199 Yards Rushing, Game 200+ Yards Rushing, Game 300+ Yards Rushing, Game Three Rushing TDs, Game Four Rushing TDs, Game 80+ Yard Pass Completion 300-399 Yards Passing, Game 400+ Yards Passing, Game 20 Pass Completions, Game Four TD Passes, Game Five TD Passes, Game 300+ Yards Total Offense, Game 400+ Yards Total Offense, Game 100-149 Receiving Yards, Game 100-149 Receiving Yards, Game 150+ Receiving TDs, Game 50+ Yard Field Goal Made Three Field Goals, Game 70+ Yard Punt Returned Kickoff for TD Returned Punt for TD Returned Interception for TD Returned Fumble in End Zone for TD Blocked a Field Goal Blocked an Extra Point	11-29-14, UL Monroe (22-16) (UL Monroe final pass incomplete on 4th & 5) GEORGIA SOUTHERN Favian Upshaw (80t), 12-23-15, vs. Bowling Green Favian Upshaw (199), 12-23-15, vs. Bowling Green Matt Breida (205), 10-29-15, Texas State Jerick McKinnon (316), 12-1-12, Central Arkansas Kevin Ellison (3), 10-30-14, Troy Favian Upshaw (4), 12-23-15, vs. Bowling Green Jayson Foster (81), 9-8-07, West Georgia Lee Chapple (323), 11-15-08, at Furman Tracy Ham (419), 12-21-85, vs. Furman Lee Chapple (20), 11-21-09, at The Citadel Chaz Williams (4), 10-2-04, at Elon Never Kevin Ellison (300), 9-6-14, Savannah State Tracy Ham (509), 12-21-85, vs. Furman Raja Andrews (10), 11-8-08, Samford Tray Butler (105), 10-5-13, at Samford Reggie McCutchen (191), 10-14-06, Elon Corey Joyner, 12-12-98, Western Illinois Adrian Mora (50), 10-3-10, at Wofford Younghoe Koo (3-3), 10-29-15, Texas State Kenny Worob (77), 10-21-95, The Citadel Laron Scott, 11-19-11, at Alabama Darrieon Robinson, 10-29-11, at Appalachian St. 1. Gallon (B), K. Butler (TD), 10-3-15, at ULM Matt Dobson (100), 11-8-14, at Texas State Caleb Williams (62), 11-21-14, at Texas State Tray Butler, 12-8-12, at Old Dominion Valdon Cooper, 11-23-13, at Florida Darrius White, 12-23-15, vs. Bowling Green	12-14-12, North Dakota State (20-23) (NDSU blocked 50-yard field goal attempt) OPPONENT Michael Hobbs (99), 11-4-06, Wofford Evan McField (163), 9-19-15, The Citadel Keenan Reynolds (277), 11-15-14, at Navy Never Greg McGhee, 11-10-12, Howard Keenan Reynolds (6), 11-15-14, at Navy Nick Arbuckle (346), 12-5-15, Georgia State Andy Summerlin (495), 10-5-13, at Samford Nick Arbuckle (20), 12-5-15, Georgia State Justin Thomas, 9-13-14, at Georgia Fech Taylor Heinicke, 12-3-11, Old Dominion Nick Arbuckle (351), 12-5-15, Georgia State Nick Arbuckle (408), 10-25-14, at Georgia State Nick Arbuckle (408), 10-25-14, at Georgia State Kenzee Jackson (10), 11-29-14, UL Monroe Penny Hart (129), 12-5-15, Georgia State Ajalen Holley (166), 10-3-15, at ULM Donovan Harden (4), 10-25-14, at Georgia State Blair Walsh (52), 8-30-08, at Georgia Josh Lambert, (3-3), 9-5-15, at West Virginia Joe Davidson (73), 12-23-15, vs. Bowling Green Roosevelt Boone (91), 12-10-11, Maine Brandon Berry, 11-4-06, Wofford G. Sensabaugh (B), Ranier (TD), 11-1-03 at ETSU Junior Williams, 10-3-15, at ULM Devon Earl, 11-28-15, South Alabama John Rust, 11-5-09, Furman Trevion Ashford, 8-31-13, Savannah State Stephen Meredith, 10-4-14, at New Mexico State

EAGLES GATA

16 SEASON

COACHING STAFF

MEET THE EAGLES

STUDENT SERVICES

15 REVIEW

RECORDS

HISTORY

UNIVERSITY/MEDIA

A look at how Georgia Southern ranks in the Sun Belt (out of 11 teams) and how the Eagles compare in the NCAA rankings.

CATEGORY	STAT	FBS	SBC
Scoring Offense	36.5	25	3
Scoring Defense	23.6	38	2
Total Offense	426.4	46	6
Total Defense	338.1	21	2
Rushing Offense	363.0	1	1
Rushing Defense	130.9	26	1
Passing Offense	63.4	127	11
Passing Defense	207.2	40	4
Passing Efficiency	88.6	127	11
Passing Defense Efficiency	127.4	68	4
Pass Completion Percentage			
Passing Yards per Completion			
Kickoff Returns			
Kickoff Return Defense			
Punt Returns			
Punt Return Defense	5.1	28	2
Interceptions			
Interceptions Thrown (fewest)			
Net Punting			
Sacks by			
Sacks against (fewest)			
Tackles for Loss			
Tackles for Loss Allowed (fewest)			
First Downs			
Opponent First Downs			
3rd Down Conversion Percentage			
Opponent 3rd Down Conversion Percentage			
4th Down Conversion Percentage	64.5	19	1
Opponent 4th Down Conversion Percentage	30.0	6	1
Penalties per Game (fewest)	5.2	24	2
Penalty Yards per Game (fewest)			
Time of Possession			
Turnover Gained			
Turnovers Lost			
Turnover Margin			
Fumbles Recovered			
Fumbles Lost			
Red Zone Offense			
Red Zone Defense			



ie in the recoveralitings.			
INDIVIDUAL (Top 115 Only)	Stat	FBS	
ALL PURPOSE			
Matt Breida	124.4	34	
Derek Keaton	98.0	108	
BLOCKED KICKS			
Ironhead Gallon	2	7	
	_		
COMBINED KICK RETURN			
Derek Keaton	1,210	1	
FIELD GOALS PER GAME			
Younghoe Koo	0.70	103	
-			
FORCED FUMBLES			
Antwione Williams	0.31	13	
FUMBLES RECOVERED			
Nardo Govan	2	26	
Riyahd Jones	2	26	
INTERCEPTIONS PER GAM		12	
Antonio Glover Caleb Williams	0.5	12	
Caled Williams	0.2	103	
KICKOFF RETURNS			
Derek Keaton	25.9	28	
DUNT DETUDUE			
PUNT RETURNS Derek Keaton	15.3	6	
Defek keaton	13.3	0	
RUSH YARDS PER CARRY			
Matt Breida	7.9	1	
Kevin Ellison	6.3	25	
L.A. Ramsby	4.9	89	
RUSHING TDs			
Matt Breida	17	12	
L.A. Ramsby	13	27	
Kevin Ellison	8	91	
Wesley Fields	7	113	
DIICHING VARRE			
RUSHING YARDS Matt Breida	1,608	10	
L.A. Ramsby	816	95	
· · · · /		. =	
RUSHING YARDS PER GAM			
Matt Breida	123.7	10	
Kevin Ellison	64.7	100	
L.A. Ramsby	62.8	110	
SCORING			
Matt Breida	7.8	57	
TATAL INTERACTOR			
TOTAL INTERCEPTIONS Antonio Glover	4	7	
Caleb Williams	6 3	7 76	
Calch Miligiliz	3	70	
TOTAL TACKLES			
Antwione Williams	8.2	67	


- Durante 41 pass from Howard (Lambert kick)

GAME 1 • SEPT. 5, 2015 • MILAN PUSKAR STADIUM • MORGANTOWN, W.VA.

GEORGIA SOUTHERN WEST VIRGINIA

SCORING SUMMARY	1	2	3	4	OT	F
EAGLES (0-1)	0	0	0	0	-	0
MOUNTAINEERS (1-0)	10	6	14	14	-	44

ATTENDANCE • 55,182



EAGLES SHUT OUT ON THE ROAD BY WEST VIRGINIA

by Georgia Southern AMR

MORGANTOWN, W.Va. — Karl Joseph picked off three passes, and Skyler Howard threw for 359 yards and a pair of touchdowns to lead West Virginia to a 44-0 victory over Georgia Southern before 55,182 fans at Milan Puskar Stadium in both team's season opener.

It was Georgia Southern's first meeting against West Virginia on the gridiron and first game against a Big 12 opponent.

Matt Breida led Georgia Southern with 70 rushing yards on 17 carries, and quarterback Favian Upshaw gained 64 yards on 16 carries.

Howard completed 16-of-25 passes, and two Mountaineers had over 100 receiving yards. Shelton Gibson

caught three passes for 130 yards and a touchdown, and Javon Durante had three receptions for 121 yards and a score. Wendell Smallwood finished with 11 carries for 96 yards and a touchdown, and Joseph tallied

Five turnovers and chunk plays over the top doomed the Eagles. The Mountaineers had four pass plays over 40 yards, including a 57-yard completion to Durante and a 57-yard reception by Gibson. Four interceptions and a fumble put the Eagle defense on its heels most of the night — Georgia Southern's average field position was its own 20-yard line while West Virginia's was its 37.

Despite giving up some big pass plays, the Eagle defense held strong for the first 32 minutes of the contest before wearing down. West Virginia moved the ball inside the Eagle 20-yard line four times in the first half and came away with just nine points. In addition, the Mountaineers took over inside the Eagle 45-yard line twice and were forced to punt. Matt Dobson, Antwione Williams and Ironhead Gallon all posted eight tackles on the night, and Bernard Dawson collected 1.5 sacks.

Trailing 16-0 at halftime, the Eagles turned it over on their first two possessions of the second half, and West Virginia made Georgia Southern pay on the second. After Joseph picked off an Upshaw pass at the West Virginia 28-yard line, Howard hit Daikiel Shorts for a 19-yard completing to set up a 6-yard TD run by Rushel Shell and a 23-0 lead.

After the Eagles turned it over on downs at the Mountaineer 30-yard-line, West Virginia went the distance in four plays to open an insurmountable 30-0 cushion with 4:19 to go in the third guarter. Howard hit Durante with a 23-yard pass to start the drive and capped it with a 26-yard strike to Gibson in the corner of the end zone. A 19-yard run by Smallwood 1:37 into the fourth quarter put the game away.

It was the first time the Eagles were kept off the scoreboard since a 45-0 loss at Montana in the 1995 I-AA playoffs, a streak of 242 games. The Eagles did not move the ball into West Virginia territory until their third possession of the second half.

SCORING SUMMARY

WWU	(10:54 re 1st)
WVU	(8:05 re 1st)
WVU	(14:08 re 2nd)
WVU	(3:04 re 3rd)
WVU	(9:12 re 3rd)
WVU	(4:19 re 3rd)
WVII	(13·23 re 4th)

- FG Lambert 22 - Shell 6 rush (Lambert kick)

- Gibson 26 pass from Howard (Lambert kick) - Smallwood 19 rush (Lambert kick) WVU (2:26 re 4th)

- FG Lambert 26 - FG Lambert 32

- Crest 2 rush (Lambert kick)

TEAM STATISTICS	GS	WVU
First downs	14	21
Rushing yds.	57-195	40-185
Passing yds.	29	359
Passes	2-13-4	16-26-0
Total Offense	224	544
Punts-avg.	5-46.4	4-44.2
Fumbles-lost	2-1	1-0
Penalties-yds.	1-15	5-37
Time of poss.	34:07	25:53
Sacks by	2-24	1-4

INDIVIDUAL TOTALS

RUSHING — **GS** - Breida 17-70, Upshaw 16-64, Ramsby 10-28, Fields 9-17, Thornton 1-7, T. Banks 2-5, Harley 2-4; WVU - Smallwood 11-96, Shell 8-42, Crest 4-24, Thomas-Williams 7-19, Howard 9-7, Team 1-(-3).

PASSING — **GS** - Upshaw 2-13-4-29; **WVU** - Howard 16-25-0-359, Crest 0-1-0-0.

RECEIVING — GS - Keaton 1-17, Johnson 1-12; WVU - Gibson 3-130, Durante 3-121, Shorts 3-55, Thompson 3-30, Smallwood 4-23.

INTERCEPTIONS — GS - None; WVU - Joseph 3-0, Askew-Henry 1-0.

FUMBLES — GS - Upshaw 2-1; WVU - Thomas-Williams 1-0.

KICKOFF TIME - 7:36 pm **END OF GAME - 10:48 pm TOTAL ELAPSED TIME - 3:12**

WEATHER - Partly Cloudy TEMPERATURE - 77 deg WIND - NNE 5 mph

OFFICIALS

REFEREE - John McDaid **UMPIRE** - Tom Quick LINESMAN - Gary Jayroe LINE JUDGE - David Oliver **BACK JUDGE - Clay Brownlee** FIELD JUDGE - Phil. Davenport SIDE JUDGE - Chris Conley



GAME 2 • SEPT. 12, 2015 • PAULSON STADIUM • STATESBORO, GA.

WESTERN MICHIGAN GEORGIA SOUTHERN

SCORING SUMMARY	1	2	3	4	OT	F
BRONCOS (0-2)	3	6	0	8	-	17
EAGLES (1-1)	7	16	10	10	-	43

ATTENDANCE • 23,520



BREIDA, GLOVER STAR IN HOME OPENER **AS EAGLES ROLL PAST BRONCOS**

by Georgia Southern AMR

STATESBORO, Ga. – A week after getting shut out for the first time in nearly two decades, Georgia Southern rolled past Western Michigan with a 43-17 win in the Eagles' home opener at Paulson Stadium.

Matt Breida rushed for 176 yards and four touchdowns, averaging 16 yards a clip, and the offensive line helped the Eagles roll up 413 yards and five touchdowns on the ground, including 103 yards from quarterback Favian Upshaw, 82 from Wesley fields and 43 yards and a score from L.A. Ramsby.

The defense and special teams turned in an excellent performances as well, and two interceptions by Antonio Glover in Bronco territory turned into 10 points for Georgia Southern. The senior safety added a third for good measure,

tying the Paulson Stadium record for interceptions by an Eagle, and made seven tackles. Matt Dobson led the Eagles with nine stops and a breakup, and Georgia Southern gave up just 25 rushing yards.

Zach Terrell threw for 227 yards and two touchdowns and connected with Daniel Braverman 13 times for 122 yards and a score to lead Western Michigan.

After Western Michigan scored late in the first half, Breida put a damper on any thoughts of a comeback on the second play of the third quarter when he took a handoff, veered right and raced down the sideline for a 70-yard touchdown. It was the eighth time in the junior's career that he has rushed for a touchdown of 50 yards or more and put the Eagles on top 30-9.

Upshaw closed the door for good in the fourth quarter after Western Michigan scored a touchdown and added a two-point conversion to cut the margin to 33-17. The junior's 40-yard scamper set up a 1-yard touchdown run for Ramsby, extending the cushion to 40-17 with 6:32 left in the game.

After Western Michigan capped its first drive of the game with an Andrew Haldeman 34-yard field goal, Georgia Southern got on the scoreboard when Breida ran up the middle for a 9-yard touchdown with 3:21 left in the first quarter.

The Terrell to Braverman show took over right before the end of the half as the two connected on pass plays six times for 68 yards. The last completion was a 7-yard touchdown with 28 seconds left, but the Broncos missed the extra point, making the margin 23-9 at halftime.

It was the Eagles' first home game against a non-conference FBS opponent and their first contest against any team from the state of Michigan.

SCORING SUMMARY

VMU	(7:40 re 1st)	- FG Haldeman 34
iS	(3:21 re 1st)	- Breida 9 rush (Hanks kick)
iS	(11:10 re 2nd)	- Team safety
iS	(5:06 re 2nd)	- Breida 4 rush (Hanks kick)
iS	(3:38 re 2nd)	- Breida 34 rush (Hanks kick)
VMU	(0:28 re 2nd)	- Braverman 7 pass from Terrel
		(Haldeman kick failed)
S	(14:13 re 3rd)	- Breida 70 rush (Hanks kick)
?	(9·31 re 3rd)	- FG Hanks 22

WMU (10:51 re 4th)

(6:32 re 4th) (04:01 re 4th) - Thompson 13 pass from Terrell (Mullinax pass from Terrell)

- Ramsby 1 rush (Hanks kick)

- FG Hanks 25

TEAM STATISTICS	WMU	GS
First downs	19	14
Rushing yds.	26-25	52-413
Passing yds.	227	7
Passes	24-36-3	1-4-0
Total Offense	252	420
Punts-avg.	4-40.0	2-39.0
Fumbles-lost	1-1	0-0
Penalties-yds.	6-37	4-35
Time of poss.	30:39	29:21
Sacks by	0-0	2-14

INDIVIDUAL TOTALS

RUSHING — WMU - Franklin 17-58, Bogan 3-14, Bellamy 1-0, Terrell 4-(-12), Team 1-(-35); GS - Breida 11-176, Upshaw 16-103, Fields, 6-82, Ramsby 13-42, Thornton 2-7, T. Banks 2-2, L. Hunt 1-2, Team 1-(-1).

PASSING — **WMU** - Terrell 24-36-3-227; **GSU** - Upshaw 1-4-0-7.

RECEIVING — WMU - Braverman 13-122, Franklin 4-43, Thompson 3-32, Davis 2-16, Roberts 1-10, Henry 1-3, Bellamy 0-1; GS - Johnson 1-7.

INTERCEPTIONS — WMU - None; GS - Glover 3-18.

FUMBLES — WMU - Bellamy 2-1, Berry 1-1; GS - Upshaw 1-0.

KICKOFF TIME - 6:10 pm END OF GAME - 9:01 pm **TOTAL ELAPSED TIME - 2:51**

WEATHER - Misty TEMPERATURE - 75 deg WIND - 5 mph

OFFICIALS

REFEREE - Charles Lewis UMPIRE - Chad Walker LINESMAN- Ralph Green LINE JUDGE- Peter Tao **BACK JUDGE** - Matt Hollifield FIELD JUDGE - J. Middlebrooks SIDE JUDGE - Scott Solomon




GAME 3 · SEPT. 19, 2015 · PAULSON STADIUM · STATESBORO, GA.

THE CITADEL GEORGIA SOUTHERN

13 48

SCORING SUMMARY	1	2	3	4	OT	F
BULLDOGS (2-1)	0	0	7	6	-	13
EAGLES (2-1)	10	21	10	7	-	48

ATTENDANCE • 24,872



GEORGIA SOUTHERN HANDLES THE CITADEL AT HOME

by Georgia Southern AMR

STATESBORO, Ga. — Matt Breida rushed for 164 yards, including an 87-yard touchdown in the second quarter, and Georgia Southern forced five Citadel turnovers as the Eagles topped the Bulldogs 48-13 before a record crowd on Military Appreciation Day at Paulson Stadium.

Breida took the handoff on the first play after a Bulldog punt in the second quarter and was untouched as he went straight up the middle. The Eagle receivers locked their men up on the outside for the junior to breeze up the field all alone to tie to fourth-longest touchdown run in school history.

Kevin Ellison also made a little history, becoming the 14th Eagle to rush for over 2,000 career yards with a 9-yard

touchdown scamper in the second quarter. Breida and Ellison each rushed for two scores, while L.A. Ramsby and true freshman Wesley Fields added touchdown runs.

Fields finished with 62 yards on 10 carries, and Ramsby added 60 yards on 10 carries. Chaz Thornton also ripped off a 66-yard run. The Eagle offense unleashed a bit of an aerial attack with 12 completions for 101 yards between Ellison and Favian Upshaw. Ryan Longoria had five receptions for 43 yards.

Ross Alexander and Darrius White each picked off passes, and Antwione Williams led the Eagles with nine tackles. Thomas Banks had a forced fumble on special teams, and Logan Hunt added a forced fumble and five tackles.

Evan McField led The Citadel with 163 yards and a touchdown on 18 carries. The attendance of 24,872 was the largest regular-season crowd in Paulson Stadium history.

The Eagles scored on their first five possessions of the night and tallied 13 points off of turnovers in the game. Alexander set the Eagles up deep in Bulldog territory with his first career interception on the third play of the contest, and Alex hanks nailed a 22-yard field goal to give the Eagles an early 3-0 cushion.

Georgia Southern took seven minutes off the clock with a 16-play drive on its next possession, and Ellison plunged into the end zone from a yard out for a 10-0 lead at the end of the first quarter. Fields ripped off a 25-yard run and three plays later, Breida found daylight for a 35-yard touchdown run and a 17-0 lead early in the second.

Breida's long run put the Eagles on top 24-0 midway through the second, and Darrius White's interception and return set the Eagles up at the Bulldog 35-yard line. Ellison scrambled 13 yards to The Citadel 9-yard line and found a seam for a touchdown run on the next play for a 31-0 lead at halftime.

SCORING SUMMARY

GS	(11:46 re 1st)	- FG Hanks 22
GS	(1:25 re 1st)	- K. Ellison rush (Hanks kick)
GS	(12:35 re 2nd)	- Breida 25 rush (Hanks kick)
GS	(8:43 re 2nd)	- Breida 87 rush (Hanks kick)
GS	(3:50 re 2nd)	- K. Ellison 9 rush (Hanks kick)
C	(11:47 re 3rd)	- McField 60 rush (Goins kick)
GS	(6:17 re 3rd)	- Ramsby 7 rush (Hanks kick)
GS	(4:54 re 3rd)	- FG Hanks 40
GS	(12:50 re 4th)	- Fields 2 rush (Hanks kick)
C	(4:11 re 4th)	- Jackson 6 rush (Allen pass failed)

TEAM STATISTICS	c	GS
First downs	15	18
Rushing yds.	54-318	49-383
Passing yds.	42	101
Passes	2-8-2	12-19-0
Total Offense	360	484
Punts-avg.	3-45.3	3-43.0
Fumbles-lost	7-3	3-1
Penalties-yds.	4-32	5-40
Time of poss.	27:59	32:01
Sacks by	1-5	1-7

INDIVIDUAL TOTALS

RUSHING — **C** - McField 18-163, Allen 21-63, Jackson 4-47, Renew 7-24, Miller 3-14, Williams 1-7; **GS** - Breida 14-164, Thornton 1-67, Fields 10-62, Ramsby 10-60, K. Ellison 6-18, Upshaw 4-5, Hickey 1-4, Banks 1-4, Team 1-(-1).

PASSING — **C** - Allen 2-8-2-42; **GS** - K. Ellison 10-17-0-80, Upshaw 2-2-0-21.

RECEIVING — **C** - Miller 1-29, Jordan 1-13; **GS** - Longoria 5-43, Campbell 2-37, Henry 1-11, Johnson 1-10, Fields 1-9, Ramsby 1-5, Keaton 1-(-14).

INTERCEPTIONS — C - None; **GS** - White 1-9, Alexander 1-11.

FUMBLES — **C** - Allen 3-2, McField, 1-1, Renew 1-0, Shoultz 1-0, Washington 1-0; **GS** - Thornton 1-1, Breida 1-0, Ramsby 1-0.

KICKOFF TIME - 6:10 pm END OF GAME - 9:17 pm TOTAL ELAPSED TIME - 3:07

WEATHER - Partly Cloudy **TEMPERATURE** - 88 deg **WIND** - NNE 5 mph

OFFICIALS

REFEREE - Jason McArthur UMPIRE - Chad Walker LINESMAN - Keith Johnson LINE JUDGE - Jeff Chandler BACK JUDGE - Lance Bobbitt FIELD JUDGE - Duval West SIDE JUDGE - Bart Horne



SATA

2016 SEASON

COACHING STAFF

MEET THE EAGLES

STUDENT SERVICES

2015 REVIEW

RECORD:

HISTOR

GAME 4 • SEPT. 29, 2015 • KIBBIE DOME • MOSCOW, IDAHO

GEORGIA SOUTHERN IDAHO

SCORING SUMMARY	1	2	3	4	OT	F
EAGLES (3-1, 1-0)	10	6	14	14	-	44
VANDALS (1-3, 0-1)	3	10	7	0	-	20

ATTENDANCE • 14,441



EAGLES OPEN SUN BELT PLAY WITH TOUGH ROAD WIN AT IDAHO

by Georgia Southern AMR

MOSCOW, Idaho – Matt Breida rushed 12 times for 179 yards and two scores, and Georgia Southern pounded out 441 yards and five touchdowns on the ground in a 44-20 Sun Belt Conference football victory over Idaho in the Kibbie Dome.

It was the Sun Belt opener for both teams, and the Eagles won their ninth straight SBC contest.

Kevin Ellison ran for 134 yards and two scores on 13 carries and threw for 105 yards for the Eagles, and L.A. Ramsby rushed for 64 yards on 11 attempts. BJ Johnson caught four passes for 93 yards, and Alex Hanks matched his career-high with three field goals.

The Eagles held Idaho to 1-of-11 on 3rd down through the first 54 minutes of the contest, forced two turnovers and

blocked a punt. Ironhead Gallon blocked the third kick of his career, while Jay Ellison and Caleb Williams each had interceptions. Chris DeLaRosa and Antwione Williams each had nine tackles.

Matt Linehan completed 20-of-35 passes for 284 yards and two scores for Idaho, and Dezmon Epps caught eight passes for 165 yards and a pair of touchdowns.

After clinging to a three-point lead at halftime, Georgia Southern scored touchdowns on its first two possessions of the second half to open a 30-13 cushion. Breida sparked the Eagles with a 66-yard touchdown run on the third play from scrimmage of the third quarter.

The junior took a pitch from Ellison and ran down the right sideline, got a block from Ryan Longoria, cut back to the left, avoided two Vandals and turned on the jets, running all the way to the left sideline and diving into the end zone, where he laid on the carpet for a breather. It was the 11th touchdown run of 50-plus yards in his career.

Ellison keyed the next scoring drive with a 53-yard run as the junior faked a pitch to the right and scampered through a big hole and down the right sideline. Ramsby kept the drive alive with a 10-yard run on 4th-and-3 from the Idaho 12-yard line, and Wesley Fields finished it off with a 2-yard touchdown run two plays later.

Alex Hanks connected on all three field goal attempts and the Eagles churned out 568 yards of total offense in the game.

SCORI	NG SUMMARY	
GS	(11:38 re 1st)	- FG Hanks 32
1	(1:03 re 1st)	- FG Rehkow 18
GS	(0:47 re 1st)	- Breida 83 rush (Hanks kick)
GS	(9:45 re 2nd)	- FG Hanks 30
1	(8:52 re 2nd)	- Epps 60 pass from Linehan (Rehkow kick)
GS	(5:13 re 2nd)	- FG Hanks 35
1	(1:27 re 2nd)	- FG Rehkow 40
GS	(13:28 re 3rd)	- Breida 66 rush (Hanks kick)
GS	(6:14 re 3rd)	- Fields 2 rush (Hanks kick)
1	(4:19 re 3rd)	- Epps 44 pass from Linehan (Rehkow kick)
GS	(14:25 re 4th)	- Ellison 5 rush (Hanks kick)
GS	(6:51 re 4th)	- Ellison 13 rush (Hanks kick)

TEAM STATISTICS	GS	ı
First downs	23	20
Rushing yds.	52-441	34-111
Passing yds.	127	284
Passes	7-16-1	20-36-2
Total Offense	568	395
Punts-avg.	1-43.0	4-33.2
Fumbles-lost	1-1	0-0
Penalties-yds.	4-38	2-15
Time of poss.	32:28	27:32
Sacks by	2-15	0-0

INDIVIDUAL TOTALS

RUSHING — **GSU** - Breida 12-179, K. Ellison 13-134, Ramsby 11-64, Fields 11-47, Harley 1-14, Thornton 3-7, Upshaw 1-2, Banks 1-0, Hickey 1-(-3), Johnson 1(-3); **I** - Penny 23-84, Duckworth 3-14, Millan 1-7, Linehan 7-6.

PASSING — GSU - K. Ellison 6-14-1-105, Upshaw 1-2-0-22; **I** - Linehan 20-35-2-284, Rehkow 0-1-0-0.

RECEIVING — **GS** - Johnson 4-93, Fields 1-19, Longoria 1-11, Keaton 1-4; **I** - Epps 8-165, Penny 4-50, Hightower 1-16, Duckworth 1-12, Mwehla 3-12, Cowan 1-11, Manley 1-9, Watson 1-9.

INTERCEPTIONS — GS - C. Williams 1-17, J. Ellison 1-3; I - Clark 1-0.

FUMBLES — GS - Keaton 1-1; I - None.

KICKOFF TIME - 6:05 pm END OF GAME - 9:13 pm TOTAL ELAPSED TIME - 3:08

WEATHER - Dome TEMPERATURE - Indoors WIND - N/A

OFFICIALS

WHERES - Kevin Stine
UMPIRE - John Short
LINESMAN - S. Petersen
LINE JUDGE - Dion Quinn
BACK JUDGE - Jay Brown
FIELD JUDGE - Jamie Grant
SIDE JUDGE - Bart Horne



- Butler 28 blocked punt return (Hanks kick)

- Breida 13 rush (Hanks kick)

- FG Ford 46

- Ramsby 1 rush (Hanks kick)

- Fields 1 rush (Hanks kick)

- Scioneaux 2 pass from Smith (Ford kick)

12-109

37:50

3-11

10-72

22:10

0-0

MEET THE EAGLES

STUDENT SERVICES

	ULM	(6:57 re 3rd)	- Mapps 12 pass from Smith (Ford kick)				
	ULM	(14:06 re 4th)	- Williams 56 interception return (Ford kick)				
	GS	(10:59 re 4th)	- Ramsby 41 rush (Hanks kick)				
	GS	(6:04 re 4th)	- Breida 6 rush (Hanks kick)				
	ULM	(4:00 re 4th)	- Gillespie 10 pass from Smith (Ford kick)				
	GS	(0:31 re 4th)	- Fields 4 rush (Hanks kick failed)				
	TEAM	STATISTICS	GS	ULM			
First downs		owns	26	16			
Rushing yds.		ng yds.	67-455	26-47			
Passing yds.		g yds.	48	232			
Passes		5	3-10-1	21-36-3			
	Total (Offense	503	279			
	Punts-	-avg.	1-24.0	3-26.0			
Fumbles-lost			1-0	1-0			

INDIVIDUAL TOTALS

Penalties-yds.

Time of poss.

Sacks by

(12:16 re 1st)

(5:22 re 1st)

(12:58 re 2nd)

(7:07 re 2nd)

(5:29 re 2nd)

(1:31 re 2nd)

(0:20 re 2nd)

GS

GS

RUSHING — **GS** - Breida 19-149, Ramsby 13-98, Fields 17-92, K. Ellison 13-74, Upshaw 3-46, Team 1-(-1), Crockett 1-(-3); ULM - Watson 10-32, Smith 12-28, McNeal 2-5, Luckett 1-3, Team 1-(-21).

PASSING — GS - K. Ellison 3-9-1-48, Upshaw 0-1-0-0; ULM - Smith 21-36-

RECEIVING — GS - K. Williams 1-24, Longoria 1-13, Campbell 1-11; ULM -Holley 8-166, Mapps 5-30, Scioneaux 3-20, Green 3-2, Gillespie 2-14.

INTERCEPTIONS — GS - Dobson 1-3, Jones 1-0, Glover 1-(-3); ULM - Williams 1-56.

FUMBLES — GS - K. Ellison 1-0; ULM - Team 1-0.

KICKOFF TIME - 6:04 pm **END OF GAME - 9:33 pm TOTAL ELAPSED TIME - 3:29**

WEATHER - Clear TEMPERATURE - 69 deg WIND - NE 12-19 mph

OFFICIALS

REFEREE - Jeff Hilver **UMPIRE** - Ken Huffhines LINESMAN - Greg LeFils, Sr. LINE JUDGE - Terry Allgeier BACK JUDGE - Bill Sorah FIELD JUDGE - Tom McCarter SIDE JUDGE - Chip Shields


t		
	II.(a)	COMMAN
		Matt Dobson

GEORGIA SOUTHERN UL MONROE

SCORING SUMMARY OT. F **EAGLES (4-1, 2-0)** 10 21 0 20 51 **WARHAWKS (1-3, 0-1)** 0 10 7 14 31

GAME 5 • OCT. 3, 2015 • MALONE STADIUM • MONROE, ALA.

ATTENDANCE • 16,791



LATE GEORGIA SOUTHERN PUSH LIFTS EAGLES PAST WARHAWKS

by Georgia Southern AMR

MONROE, La. – L.A. Ramsby's 41-yard touchdown run early in the fourth quarter thwarted UL Monroe's comeback bid, and Georgia Southern earned its 10th consecutive Sun Belt Conference victory with a 51-31 decision over the Warhawks at Malone Stadium.

After UL Monroe trimmed a 31-3 deficit to seven points early in the fourth quarter, the Eagles faced 4th-and-inches from the UL Monroe 41-yard line with all the momentum headed toward the Warhawks. Kevin Ellison turned and handed it off to Ramsby, who scooted through a hole on the left side and took it the distance to make the lead 38-24 and put the momentum back on the side of Georgia Southern.

The Eagle defense forced a 3-and-out with the aid of an errant snap on third down that rolled down to the UL Monroe 5-yard line before it was recovered. A 32-yard punt into the

wind gave Georgia Southern the ball at the Warhawk 37-yard line, and the Eagles drove down to the UL Monroe 6-yard line, where Breida ran around right end for his second touchdown of the game to open a 45-24 advantage.

UL Monroe wasn't quite finished, and Garrett Smith connected with Ajalen Holley for a 28-yard pass to key a 75-yard drive that took just two minutes off the clock. Smith connected with D'Marius Gillespie on a 10-yard touchdown pass with four minutes left to make the score 45-31.

The Warhawks tried the on-side kick, but Matt Dobson attacked the football and recovered it for the Eagles. Wesley Fields took over from there, rushing eight times for 44 yards and running it in from four yards out to make the score 51-31 with 31 seconds left and put the game away.

Ramsby finished with 98 yards on 13 carries and two touchdowns, while Breida toted the rock 19 times for 149 yards and a pair of scores. Fields logged 92 yards and two touchdowns on 17 carries, and Ellison rushed for 74 yards and completed three passes for 48 yards. Georgia Southern rushed 67 times in the game, the most in a game under head coach Willie Fritz at GS.

Ironhead Gallon had a career-high 11 tackles and blocked a punt, while Dobson, Darius Jones and Antonio Glover each intercepted Smith.

Smith completed 21-of-36 passes for 232 yards and three touchdowns for UL Monroe, and Holley finished with eight receptions for 166 yards.


GAME 6 • OCT. 17, 2015 • PAULSON STADIUM • STATESBORO, GA.

NEW MEXICO STATE GEORGIA SOUTHERN

26 56

SCORING SUMMARY	1	2	3	4	OT	F
AGGIES (0-6, 0-2)	0	7	7	12	-	26
EAGLES (5-1, 3-0)	14	21	14	7	-	56

ATTENDANCE • 23,551



EAGLES MOVE TO 3-0 IN SUN BELT WITH WIN OVER NEW MEXICO STATE

by Georgia Southern AMR

STATESBORO, Ga. – Kevin Ellison rushed for 104 yards and a touchdown and threw for 64 yards and a score to lead Georgia Southern to its 11th straight Sun Belt Conference victory, a 56-26 decision over New Mexico State before a crowd of 23.551 at Paulson Stadium.

Matt Breida carried 13 times for 137 yards and a touchdown for the Eagles, and L.A. Ramsby rushed 11 times for 85 yards and two touchdowns. Favian Upshaw and Wesley Fields each scored two touchdowns in the contest. Georgia Southern rolled up 507 yards on the ground.

Andrew Allen completed 20-of-37 passes for 253 yards and three touchdowns to lead New Mexico State, and Larry Rose III rushed for 83 yards and caught five passes for 31

yards in the losing effort.

Georgia Southern built a 28-0 lead midway through the second quarter and led 35-7 at halftime. Ellison provided a bulk of the offense with both his legs and arm in the half. With the Eagles leading 14-0, the junior signal caller ran the keeper around the right side and down the sideline for a 67-yard touchdown run, the longest of his career.

After New Mexico State trimmed the deficit to 28-7 late in the second quarter, Ellison connected with Fields for a 60-yard touchdown pass. It was Georgia Southern's first touchdown pass in over a year and helped Ellison become the sixth Eagle to throw for over 2,000 career yards.

The Eagles blocked a punt for the third straight contest to set up the opening score of the game, a 19-yard touchdown run by Fields. Breida notched his 11th rushing touchdown of the season, a 20-yard run, to give the Eagles a 14-0 lead late in the first quarter.

After Ellison's long scoring run, Matt Dobson broke up a pass on 4th-and-3 to give Georgia Southern the ball at the New Mexico State 47-yard line. Upshaw threw to Myles Campbell for a 12-yard pickup, and Ramsby ran 23 yards for a touchdown and a 28-0 lead midway through the second. After Allen found Rose Ill for a 3-yard touchdown pass, Breida scampered 55 yards to set up a 5-yard touchdown run by Ramsby. Antonio Glover's fifth pick of the season set up a 5-yard touchdown run for Upshaw with 5:20 left in the third quarter, and the junior quarterback capped a 14-play, 56-yard drive with a 29-yard run early in the fourth that made the score 56-14.

SCORING SUMMARY

GS	(7:23 re 1st)
GS	(3:23 re 1st)
GS	(10:18 re 2nd)
GS	(5:18 re 2nd)
NMSU	(3:53 re 2nd)
GS	(2:35 re 2nd)
NMSU	(8:19 re 3rd)
GS	(6:18 re 3rd)
GS	(5:20 re 3rd)
GS	(13:47 re 4th)
NMSU	(11:30 re 4th)

NMSU (6:43 re 4th)

- Fields 19 rush (Hanks kick)
- Breida 20 rush (Hanks kick)
- K. Ellison 67 rush (Hanks kick)
- Ramsby 23 rush (Hanks kick)
- Bergstrom 3 pass from Allen (Davidson kick)
- Fields 60 pass from Ellison (Hanks kick)
- Bowen 3 pass from Allen (Davidson kick)
- Ramsby 5 rush (Hanks kick)
- Upshaw 5 rush (Hanks kick)
- Upshaw 29 rush (Hanks kick)
- Bowen 8 pass from Allen (Davidson kick failed)
- Clement 74 fumble recovery (pass failed)

TEAM STATISTICS	NMSU	GS
First downs	19	24
Rushing yds.	29-133	59-507
Passing yds.	253	85
Passes	30-37-1	4-8-0
Total Offense	386	592
Punts-avg.	5-30.8	3-47.0
Fumbles-lost	1-0	2-1
Penalties-yds.	4-40	7-86
Time of poss.	25:36	34:24
Sacks by	0-0	2-9

INDIVIDUAL TOTALS

RUSHING — **NMSU** - Rose III 13-82, Hall 6-29, Allen 9-18, Morgan 1-4; **GS** - Breida 13-137, K. Ellison 6-104, Ramsby 11-85, Upshaw 6-51, Fields 5-38, Harley 5-36, Thornton 5-28, Hickey 4-15, Godfrey 2-13, Brown, 1-2, Team 1-(-2).

PASSING — NMSU - Allen 20-37-1-253; **GS -** K. Ellison 2-5-0-64, Upshaw 2-3-0-21.

RECEIVING — **NMSU** - Rose III 5-31, Bowen 4-15, Bergstrom 3-46, Caldwell 2-67, Taylor 2-46, Hall 2-19, Granch 1-21, Morgan 1-8; **GS** - Fields 1-60, Campbell 1-12, K. Williams 1-9, Ramsby 1-4.

INTERCEPTIONS — NMSU - None; GS - Glover 1-36.

FUMBLES — NMSU - Allen 1-0; GS - Harley 1-1, Breida 1-0.

KICKOFF TIME - 6:04 pm END OF GAME - 9:23 pm TOTAL ELAPSED TIME - 3:19

WEATHER - Clear TEMPERATURE - 73 deg WIND - N, 7 mph

OFFICIALS

REFEREE - Jason McArthur UMPIRE - S. Jackson LINESMAN - Keith Johnson LINE JUDGE - Jeff Chandler BACK JUDGE - Lance Bobbitt FIELD JUDGE - DuVal West SIDE JUDGE - Bart Horne



GAME 7 • OCT. 22, 2015 • KIDD BREWER STADIUM • BOONE, N.C.

GEORGIA SOUTHERN APPALACHIAN STATE

13 31

SCORING SUMMARY	1	2	3	4	OT	F
EAGLES (5-2, 3-1)	7	0	0	6	-	13
MOUNTAINEERS (6-1, 3-0)	3	14	7	7	-	31

ATTENDANCE • 24,121



MOUNTAINEERS STUFF EAGLES IN **PRIMETIME ACTION**

by Georgia Southern AMR

BOONE, N.C. - Taylor Lamb completed 14-of-20 passes for 202 yards and two touchdowns to lead Appalachian State to a 31-13 Sun Belt Conference football victory over Georgia Southern in Thursday night action at Kidd Brewer Stadium.

The Mountaineers picked off two passes, recorded 10 tackles for loss and held the Eagles to 2-for-10 on third down through the first three and a half guarters. The Eagles came into the game leading the country in rushing with 399 yards a game, but the ASU defense held Georgia Southern to 252 total yards, including 188 on the ground.

Matt Breida ran for 78 yards on 14 carries for Georgia Southern and L.A. Ramsby ran nine times for 58 yards and a touchdown. Kevin Ellison rushed for 46 yards and a

highlight-reel touchdown and threw for 64 yards.

Marcus Cox ran for 90 yards and two scores and caught two passes for 36 yards for Appalachian State. Sims McElfresh caught six balls for 66 yards and a touchdown.

Georgia Southern saw its 11-game Sun Belt Conference win streak come to an end and suffered its first league loss since joining the conference last season. It was the Mountaineers' eighth consecutive Sun Belt

With Appalachian State leading 17-7 in the third guarter, Mando Williams picked off an Ellison pass and returned it 11 yards to the Mountaineer 48-yard line. Lamb fired a 33-yard touchdown pass to Barrett Burns three plays later, and App took control of the contest by extending the margin to 24-7 with four minutes left in the frame.

Alex Gray picked off a Favian Upshaw pass on the Eagles' first possession of the fourth quarter, and the Mountaineers took 7:16 off the clock with a 13-play drive. Cox made the score 31-7 with a 6-yard touchdown run with 6:33 remaining.

Georgia Southern took the game's opening kickoff and promptly went 86 yards in eight plays to open an early lead. Ellison faked the pitch, went around the right side and leaped over Williams, somersaulting into the end zone for the 12-yard touchdown run and a 7-0 cushion 3:49 into the game. Breida had carries of 23 and 21 yards to key the drive.

It was all Appalachian State from there as the Mountaineers scored the next 31 points of the game. Zach Matics put Appalachian State on the scoreboard with a 44-yard field goal on the Mountaineers' ensuing possession. Cox rattled off a 22-yard run to open the drive, and Lamb hit lke Lewis with a 19-yard pass to move the ball into Georgia Southern territory.

The Mountaineers made use of a short field to take their first lead of the contest. App gobbled up 41 yards in five plays, and Cox broke three tackles and went down the sideline for an 18-yard touchdown run to give the Mountaineers a 10-7 lead with 4:12 gone in the second quarter.

L.A. Ramsby scored on an 19-yard run late in the game to complete the Eagles' scoring.

SCORING SUMMARY

כט	(TI:TTIE ISU)
ASU	(8:35 re 1st)
ASU	(10:48 re 2nd)
ASU	(3:48 re 2nd)
ASU	(4:00 re 3rd)
ASU	(6:33 re 3rd)
GS	(3:31 re 4th)

- K. Ellison 12 rush (Hanks kick)
- FG Matics 44
- Cox 18 rush (Matics kick)
- McElfresh 9 pass from Lamb (Matics kick)
- Burns 33 pass from Lamb (Matics kick)
- Cox 6 rush (Matics kick)
- Ramsby 19 rush (K. Ellison rush failed)

TEAM STATISTICS	GS	ASU
First downs	13	22
Rushing yds.	38-188	48-231
Passing yds.	64	202
Passes	5-13-2	14-20-0
Total Offense	252	433
Punts-avg.	5-43.6	4-48.0
Fumbles-lost	0-0	0-0
Penalties-yds.	4-26	5-40
Time of poss.	26:39	33:21
Sacks by	1-3	1-3

INDIVIDUAL TOTALS

RUSHING — GS - Breida 14-78, Ramsby 9-58, K. Ellison 10-46, Fields 4-7, Upshaw 1-(-1); ASU - Cox 21-90, Moore 11-53, Upshaw 6-48, McElfresh 2-22, Lamb 7-21, Team 1-(-3).

PASSING — GS - K. Ellison 5-11-1-64, Upshaw 0-2-1-0; ASU - Lamb 14-20-

RECEIVING - GS - Campbell 2-46, Keaton 2-19, Breida 1-(-1); ASU -McElfresh 6-66, Cox 2-36, Lewis 2-33, Burns 1-33, Beathard 1-16, Meadors 1-11, McGuire 1-8.

INTERCEPTIONS — GS - None; ASU - Williams 1-19, Gray 1-0.

FUMBLES - GS - None; ASU - None.

KICKOFF TIME - 7:32 pm END OF GAME - 10:25 pm **TOTAL ELAPSED TIME - 2:53**

WEATHER - Clear TEMPERATURE - 64 dea WIND - W 3 mph

OFFICIALS

REFEREE - Jason Autrey **UMPIRE** - Tyrone Blanks LINESMAN - Jim Kelley LINE JUDGE - Chris Conway **BACK JUDGE** - Wayne Gautney FIELD JUDGE - Dan Moore SIDE JUDGE - Chad Hill




GAME 8 • OCT. 29, 2015 • PAULSON STADIUM • STATESBORO, GA.

TEXAS STATE GEORGIA SOUTHERN

13 37

SCORING SUMMARY	1	2	3	4	OT	F
BOBCATS (2-5, 1-2)	0	6	7	0	-	13
EAGLES (6-2, 4-1)	7	7	10	13	-	37

ATTENDANCE • 14,212



GEORGIA SOUTHERN RUMBLES PAST TEXAS STATE FOR BOWL ELIGIBILITY

by Georgia Southern AMR

STATESBORO, Ga. — Matt Breida and Wesley Fields combined to run for 363 yards and three touchdowns, and Younghoe Koo kicked three field goals to lead Georgia Southern to a 37-13 Sun Belt Conference football victory over Texas State in Thursday night action at Paulson Stadium. With the win, the Eagles became bowl eligible in their first full-fledged season in FBS.

Breida finished with 205 yards on 23 carries and two touchdowns. It was the third time in the junior's career that he has rushed for over 200 yards, and he went over 1,000 yards for the season. Fields ran nine times for 158 yards and a score. L.A. Ramsby ran for 69 yards and a touchdown, and Kevin Ellison rushed for 62 yards. Derek Keaton logged 144

return yards.

The Eagle defense had seven tackles for loss and picked off two passes. Antonio Glover and Caleb Williams had the interceptions, and Antwione Williams tallied three tackles for loss. Georgia Southern held Texas State to 213 total yards.

After Texas State trimmed the Georgia Southern lead to 21-13 with a 23-yard touchdown pass from Jones to Jafus Gaines in the third quarter, the Eagles scored 16 straight points to take control of the game. On its next drive, Georgia Southern drove down to the Texas State 12-yard line but stalled after a 15-yard unsportsmanlike conduct penalty. Koo nailed a 44-yard field goal, his first of the season and the longest of the year for Georgia Southern, to increase the lead to 24-13. The Eagle defense forced a 3-and-out, and Keaton took the punt back 60 yards to the Texas State 11-yard line. That set up another field goal by Koo, this time a 21-yard kick that made the score 27-13 early in the fourth quarter.

The Eagles forced another 3-and-out, and Fields ripped off a 64-yard run down the left sideline to move the ball to the Bobcat 7-yard line. Ramsby started right, cut back left, picked up a block from Ellison and ran into the end zone two plays later to extend the lead to 34-13 with 12:15 remaining. Texas State moved the ball into Georgia Southern territory on its next drive, but Glover picked off a Jones pass at the Eagle 4-yard line. It was the senior's sixth interception of the season, which tied the school record. Fields picked up 29 yards down the left sideline, and Breida shook off three tackles near the line of scrimmage to race for a 44-yard pickup. That set up a 25-yard field goal by Koo that made the score 37-13 with 3:49 left.

The Eagles rolled the dice on their first possession of the game by going for it on 4th-and-1 from their own 37-yard line, and it paid off. Ellison faked the handoff up the middle and went around the left side for a 26-yard gain, and Breida took it to the house for a 37-yard touchdown run a play later.

SCORING SUMMARY

(12:15 re 4th)

(3:49 re 4th)

GS	(11:38 re 1st)	- Breida 17 rush (Koo kick)
GS	(11:47 re 2nd)	- Breida 48 rush (Koo kick)
TXST	(7:19 re 2nd)	- FG Kaba 33
TXST	(2:27 re 2nd)	- FG Kaba 28
GS	(10:17 re 3rd)	- Fields 38 rush (Koo kick)
TXST	(7:59 re 3d)	- Gaines 23 pass from Jones (Kaba kick)
GS	(3:02 re 3rd)	- FG Koo 44
GS	(14:55 re 4th)	- FG Koo 21

- FG Koo 25

TEAM STATISTICS	TXST	GS
First downs	13	22
Rushing yds.	31-126	67-503
Passing yds.	87	31
Passes	10-27-2	3-6-0
Total Offense	213	534
Punts-avg.	5-48.6	1-27.0
Fumbles-lost	0-0	3-3
Penalties-yds.	2-20	2-30
Time of poss.	22:47	37:13
Sacks by	1-10	1-1

- Ramsby 7 rush (Koo kick)

INDIVIDUAL TOTALS

RUSHING — **TXST** - Lowe 20-91, Jones 7-27, Siudzinski 3-10, Team 1-(-2); **GS** - Breida 23-205, Fields 9-158, Ramsby 17-69, K. Ellison 13-62, Thornton 2-7, Hickey 2-3, Team 1-(-1).

PASSING — **TXST** - Jones 10-25-2-87, White 0-1-1-0, Rhoades 0-1-0-0; **GS** - K. Ellison 2-5-0-23, Upshaw 1-1-0-8.

RECEIVING — **TXST** - Gaines 2-38, Carden 5-27, Smith 1-16, Mercer 1-5, Lowe 1-1; **GS** - Longoria 2-21, Breida 1-10.

INTERCEPTIONS — TXST - None; GS - C. Williams 1-2, Glover 1-0.

FUMBLES — TXST - None; GS - K. Ellison 2-2, Breida 1-1.

KICKOFF TIME - 7:32 pm END OF GAME - 10:34 pm TOTAL ELAPSED TIME - 3:02

WEATHER - Clear TEMPERATURE - 75 deg WIND - 0 mph

OFFICIALS

REFEREE - Charles Lewis
UMPIRE - Chad Walker
LINESMAN - Ralph Green
LINE JUDGE - Pete Tao
BACK JUDGE - Matt Hollifield
FIELD JUDGE - J. Middlebrooks
SIDE JUDGE - Scott Solomon




GAME 9 • NOV. 14, 2015 • VETERANS MEMORIAL STADIUM • TROY, ALA.

GEORGIA SOUTHERN TROY

SCORING SUMMARY	1	2	3	4	OT	F
EAGLES (7-2, 5-1)	10	14	7	14	-	45
TROJANS (3-7, 2-4)	10	0	0	0	-	10

ATTENDANCE • 18,455



GEORGIA SOUTHERN PLAYS KEEP-AWAY FROM TROJANS IN SUN BELT WIN

by Georgia Southern AMR

TROY, Ala. – Georgia Southern rushed for 305 yards and held possession of the ball for over 25 minutes in the second half to post a 45-10 Sun Belt Conference football victory over Troy at Veterans Memorial Stadium.

The Eagles, who had 16 days between games, shook off a little rust and a 10-0 deficit early and scored 45 unanswered points in the win. The Eagle defense had three takeaways with an interception and two fumble recoveries and gave up just three points and 238 total yards. Caleb Williams tallied an interception, while Jamal Johnson recovered a Trojan fumble, forced by Antwione Williams and Riyahd Jones forced, recovered and returned a fumble for a touchdown late in the game.

Matt Breida ran for 84 yards and a touchdown, and L.A. Ramsby rushed for 82 yards and a score for Georgia Southern (7-2, 5-1). Kevin Ellison ran for 77 yards and threw for 58 yards and a touchdown. For the game, the Eagles had the ball for 42 minutes, and Troy had it for 18 and ran just 18 offensive plays in the second half.

Brandon Silvers threw for 134 yards for Troy, and Brandon Burks ran for 50 yards.

The Eagles dug themselves a 10-0 hole just 3:32 into the contest. The Trojans marched down to the Eagle 3-yard line on the opening possession of the game and after an incomplete pass on 3rd-and-goal, put three points on the board with a Jed Solomon field goal.

Ellison misfired on a pitch to the right on Georgia Southern's first play from scrimmage, and Demetrius Cain scooped the ball up at the Eagle 19-yard line and ran it in for a touchdown and a 10-0 Troy lead.

It was all Georgia Southern from there, and the Eagles built a 24-10 cushion at halftime. Georgia Southern got the ball to start the second half and bled 8:20 off the clock with a 15-play, 83-yard touchdown drive. The Blue and White converted three third downs and two fourth downs, and capped the drive with a 2-yard touchdown run by Ramsby to open a 31-10 advantage.

The Eagles put the game away with another long drive in the fourth quarter. This time, Georgia Southern melted 12:01 off the clock with a 17-play, 75-yard drive, capped by a Chaz Thornton 2-yard touchdown run. Georgia Southern converted two fourth downs during the possession, including one on its own 46-yard line.

Riyahd Jones added the final margin with a 61-yard fumble return for touchdown inside the final minute. The senior took it away from the Troy receiver and scampered down the left sideline for the score.

SCORING SUMMARY

	(11.46 == 1=4)	FC Calaman 20
	(11:46 re 1st)	- FG Solomon 20
	(11:28 re 1st)	 Cain 19 fumble return (Solomon kick)
iS	(5:19 re 1st)	- Breida 3 rush (Koo kick)
iS	(1:47 re 1st)	- FG Koo 23
iS	(11:54 re 2nd)	- Campbell 20 rush (Koo kick)
iS	(1:24 re 2nd)	- Dean 23 pass from K. Ellison (Koo kick)
iS	(6:40 re 3rd)	- Rambsy 2 rush (Koo kick)
iS	(1:54 re 4th)	- Thornton 2 rush (Koo kick)
iS	(0:38 re 4th)	- Jones 61 fumble return (Koo kick)

TEAM STATISTICS	GS	T
First downs	25	11
Rushing yds.	66-325	18-68
Passing yds.	85	170
Passes	4-4-0	15-29-1
Total Offense	410	238
Punts-avg.	2-35.0	4-47.0
Fumbles-lost	1-1	3-2
Penalties-yds.	7-70	4-41
Time of poss.	42:55	17:05
Sacks by	0-0	0-0

INDIVIDUAL TOTALS

RUSHING — GS - Breida 17-84, Ramsby 19-82, K. Ellison 12-77, Fields 9-40, Campbell 1-20, Upshaw 6-19, Thornton 2-3; **T** - Burks 12-50, Silvers 3-14, Flakes 3-4.

PASSING — GS - K. Ellison 2-4-0-58, Upshaw 2-3-0-27; T - Silvers 12-25-1-134, Tidwell 3-4-0-36.

RECEIVING — GS - Henry 1-35, Dean 1-23, Johnson 1-19, Longoria 1-8; T - Ruben 4-51, Thompson 2-25, Burks 2-18, Johnson 2-12, Quisenberry 1-26, Holmes 1-26, Saleem 1-7, Douglas 1-3, Edenfield 1-2.

INTERCEPTIONS - GS - C. Williams 1-16; T - None.

FUMBLES — GS - K. Ellison 1-1; T - Flakes 2-1, Tidwell 1-0.

KICKOFF TIME - 2:34 pm END OF GAME - 5:34 pm **TOTAL ELAPSED TIME - 3:00**

WEATHER - Clear TEMPERATURE - 63 deg WIND - Calm

OFFICIALS

REFEREE - Jason Autrey **UMPIRE** - Tyrone Blanks LINESMAN - Jim Kelley LINE JUDGE - Chris Conway BACK JUDGE - Wayne Gautney FIELD JUDGE - Jamie Grant SIDE JUDGE - Fred Wiedower



COACHING STAFF




GAME 10 · NOV. 21, 2015 · SANFORD STADIUM · ATHENS, GA.

GEORGIA SOUTHERN GEORGIA

1/

SCORING SUMMARY	1	2	3	4	OT	F
EAGLES (7-3)	0	7	7	3	0	17
BULLDOGS (8-3)	7	0	7	3	6	23

ATTENDANCE • 92,746



EAGLES FALL SHORT IN HEARTBREAKING OVERTIME LOSS AT GEORGIA

by Georgia Southern AMR

ATHENS, Ga. – Sony Michel scored from 25 yards out to lift the Georgia Bulldogs to a 23-17 come-from-behind victory in overtime over Georgia Southern at Sanford Stadium in front of 92,746 fans.

The Bulldogs took a quick lead, scoring a touchdown within the first four minutes of the game off of a 23-yard sweep by receiver Isaiah McKenzie to bring the Sanford Stadium faithful to their feet. But after a rocky first drive, the Eagle defense buckled down in holding Georgia scoreless for the rest of the half.

Darrius White's forced fumble in the red zone prevented another UGA scoring opportunity and fueled an Eagle offensive drive. After the teams traded missed field goals,

Georgia Southern got its offense on the move.

After being held in check for the first quarter, junior Matt Breida finally broke loose with a 23-yard run in which he started to the right, reversed course, picked up some blocks and took it to the 1-yard line where Wesley Fields finished it off with a leaping effort to tie the game at 7-7.

On the second play of the second half, linebacker Antwione Williams nearly decapitated Michel, delivering a thunderous blow that forced a fumble and was picked up by Caleb Williams and returned for a 65-yard touchdown score.

Georgia fired back with points of its own off of a turnover, picking up a fumble of a muffed punt and tied the game at 14-all when Greyson Lambert connected with Terry Godwin for a 12-yard touchdown pass.

The Eagles took the lead back in the fourth quarter when Younghoe Koo launched a 48-yard field goal, but Marshall Morgan tied it back up with 6:06 left on a 43-yard field goal of his own. Neither team could mount a scoring effort late and the game went to overtime. It marked the 13th overtime in GS history, but the first as an FBS program.

Michel's heroics came on the Bulldogs' first play of overtime after the UGA defense snuffed out a 4th and 1 from the 16-yard line as Georgia Southern head coach Willie Fritz elected to go for it instead of trying the field goal.

The Eagles were limited on the ground except for a few big runs as Georgia (8-3) held them to 233 yards. Quarterback Favian Upshaw led the way with 67 yards on seven carries while Breida ran for 66 yards on 20 carries.

Ironhead Gallon led a fierce defensive effort with 10 tackles.

SCORING SUMMARY

GA	(11:08 re 1st)	- McKenzie 23 rush (Morgan kick)
GS	(3:47 re 2nd)	- Ramsby 1 rush (Koo kick)
GS	(12:02 re 3rd)	- Williams 62 fumble return (Koo kick)
GA	(1:23 re 3rd)	- Godwin 12 pass from Lambert (Morgan kick)
GS	(9:21 re 4th)	- FG Koo 48
GA	(6:06 re 4th)	- FG Morgan 43

TEAM STATISTICS	GS	UGA
First downs	11	17
Rushing yds.	53-233	30-130
Passing yds.	44	183
Passes	4-7-0	16-25-0
Total Offense	277	313
Punts-avg.	7-37.3	5-40.8
Fumbles-lost	1-1	2-2
Penalties-yds.	3-25	2-15
Time of poss.	32:45	27:15
Sacks by	2-20	1-8

- Michel 25 rush

INDIVIDUAL TOTALS

RUSHING — **GS** - Upshaw 7-67, Breida 20-66, Ellison 8-44, Ramsby 12-36, Fields 5-14, Henry 1-6; **UGA** - Michel 23-132, McKenzie 2-19, Douglas 2-0, Team 1-(-1), Lambert 2-(-20).

PASSING — **GS** - Upshaw 3-5-0-47, K. Ellison 1-2-0-(-3); **UGA** - Lambert 16-25-0-183.

RECEIVING — **GS** - Johnson 1-28, Campbell 1-17, Ramsby 1-2, Breida 1-(-3); **UGA** - Mitchell 5-73, Godwin 2-22, Rome 2-17, Michel 2-13, Chigbu 2-12, Davis 1-24, Blazevich 1-13, McKenzie 1-9.

INTERCEPTIONS — GS - None; UGA - None.

FUMBLES — GS - Keaton 1-1; UGA - McKenzie 1-1, Mitchell 1-1.

KICKOFF TIME - 7:07 pm END OF GAME - 10:18 pm TOTAL ELAPSED TIME - 3:11

WEATHER - Overcast TEMPERATURE - 52 deg WIND - Calm

OFFICIALS

REFEREE - DAVID SMITH
UMPIRE - Jeff Roberson
LINESMAN - Lane Thomas
LINE JUDGE - Mickey Bryson
BACK JUDGE - Roy Potts
FIELD JUDGE - Andy Britton
SIDE JUDGE - Anthony Jeffries




SOUTH ALABAMA GEORGIA SOUTHERN

1755

SCORING SUMMARY	11	2	3	4	OT	F	_
JAGUARS (5-6, 3-4)	7	7	3	0	-	17	
EAGLES (8-3, 6-1)	7	21	17	10	-	55	

ATTENDANCE • 15,125



BIG PLAYS POWER GEORGIA SOUTHERN PAST JAGUARS, 55-17

by Georgia Southern AMR

STATESBORO, Ga. — Matt Breida rushed for 187 yards and two touchdowns, and the Georgia Southern defense gave up just 136 yards of offense in a 55-17 Sun Belt Conference football victory over South Alabama at Paulson Stadium.

The Eagles capitalized on five big plays over 40 yards in winning their 11th consecutive home game. Breida had a 75-yard touchdown run along with a 40-yard jaunt, and L.A. Ramsby scored on a 46-yard scamper. Kevin Ellison broke off a 56-yard run that set up a touchdown, and Derek Keaton returned a punt 72 yards to set up another score.

Meanwhile, the Eagle defense was stout, recording two interceptions, four sacks, seven tackles for loss and five pass breakups. After giving up a 75-yard scoring drive on South

Alabama's first series of the contest, the Eagles allowed just 61 yards for the rest of the game and held the Jaquars to 0 for 11 on 3rd-down conversions.

Ramsby finished with 85 yards on 13 carries, and Ellison rushed nine times for 78 yards and two touchdowns and threw for another score. Keaton finished with 111 yards on four punt returns and caught a 23-yard touchdown pass. Williams led the Eagles with seven tackles and 1.5 sacks, while Darrius White and Darius Jones each picked off a pass.

Xavier Johnson was held to 29 yards on 10 carries for South Alabama, and Cody Clements threw for 64 yards after completing 5 of 12 passes.

Trailing 14-7, Georgia Southern scored 21 points in the final 6:28 of the first half to take control of the game. Ellison set up a short touchdown run for Breida by keeping the ball on an option play to the right and running 56 yards down to the South Alabama 1-yard line.

The Eagle defense forced a 3-and-out on the Jaguars' ensuing possession, and Ellison hit Ryan Longoria for a 17-yard pickup to start the Georgia Southern march down the field. Wesley Fields logged two carries for 21 yards before Ellison hit Keaton with a 23-yard touchdown pass in the corner of the end zone with 1:36 left on the clock.

The Eagles extended their lead on the next play from scrimmage as Breida took the handoff, cut right and then back left and raced 75 yards for a touchdown and a 35-17 Georgia Southern cushion. The Eagle defense gave up just 17 yards from scrimmage on South Alabama's next two possessions, and Georgia Southern tacked on a 21-yard field goal by Younghoe Koo and a nifty, 46-yard touchdown run by Ramsby to run the score to 45-17 at the end of the third quarter.

GS would add 10 more points in the final stanza to account for the final score.

SCORING SUMMARY

USA	(10:58 re 1st)	- Thomas 2 rush (Sunanon kick)
GS	(4:42 re 1st)	- K. Ellison 1 rush (Koo kick)
USA	(8:33 re 2nd)	- Earl 62 fumble return (Sunanon kick)
GS	(6:28 re 2nd)	- Breida 1 rush (Koo kick)
GS	(1:36 re 2nd)	- Keaton 23 pass from K. Ellison (Koo kick)
GS	(0:27 re 2nd)	- K. Ellison 2 rush (Koo kick)
USA	(11:39 re 3rd)	- FG Sunanon 24
GS	(11:26 re 3rd)	- Breida 75 rush (Koo kick)
GS	(4:25 re 3rd)	- FG Koo 21
GS	(0:00 re 3rd)	- Ramsby 46 rush (Koo kick)
GS	(7:14 re 4th)	- FG Koo 38
GS	(5:44 re 4th)	- Harley 4 rush (Koo kick)

TEAM STATISTICS	USA	GS
First downs	9	20
Rushing yds.	36-74	56-489
Passing yds.	62	53
Passes	7-19-2	4-7-0
Total Offense	136	542
Punts-avg.	7-43.1	2-24.0
Fumbles-lost	0-0	2-2
Penalties-yds.	4-25	7-67
Time of poss.	26:36	33:24
Sacks by	0-0	4-26

INDIVIDUAL TOTALS

RUSHING — **USA** - Thomas 8-37, Johnson 10-29, Ayoola 7-19, Timmons, 1-3, Team 1-(-1), Clements 6-(-2), Davis 3-(-11); **GS** - Breida 21-187, Ramsby 13-85, K. Ellison 9-78, Fields 5-47, Hickey 1-46, Crockett 1-20, Thornton 2-14, Upshaw 3-8, Harley 1-4.

PASSING — **USA** - Clements 5-12-1-64, Davis 2-7-1-(-2); **GS** - K. Ellison 2-4-0-40, Upshaw 2-3-0-13.

RECEIVING — **USA** - Magee 3-3, Everett 1-35, Kutchera 1-13, Woodson 1-8, Johnson 1-3; **GS** - Keaton 1-23, Longoria 1-17, Campbell 1-7, Johnson 1-6.

INTERCEPTIONS — USA - None; GS - D. White 1-24, Jones 1-(-2).

FUMBLES — USA - None; GS - Hickey 1-1, Ramsby 1-1.

KICKOFF TIME - 2:04 pm END OF GAME - 5:01 pm TOTAL ELAPSED TIME - 2:57

WEATHER - Sunny TEMPERATURE - 73 deg WIND - NNE 3 mph

OFFICIALS

REFEREE - Jeff Hilyer UMPIRE - K. Huffhines LINESMAN - Greg LeFils, Sr. LINE JUDGE - Jeff Chandler BACK JUDGE - Bill Sorah FIELD JUDGE - Tom McCarter SIDE JUDGE - Chip Shields



GAME 12 • DEC. 5, 2015 • PAULSON STADIUM • STATESBORO, GA.

GEORGIA STATE GEORGIA SOUTHERN

SCORING SUMMARY	1	2	3	4	OT	F
PANTHERS (6-6, 5-3)	0	7	13	14	-	34
EAGLES (8-4, 6-2)	0	7	0	0	-	7

ATTENDANCE • 23,401



PANTHERS BECOME BOWL ELIGIBLE WITH WIN OVER GEORGIA SOUTHERN

by Georgia Southern AMR

STATESBORO, Ga. — Nick Arbuckle completed 20-of-32 passes for 346 yards and three touchdowns, and Georgia State became bowl eligible for the first time in school history with a 34-7 Sun Belt Conference football victory over Georgia Southern at Paulson Stadium.

The win also earned the Panthers two points in the Southern vs. State Rivalry Series, and Georgia State took a 5-2 lead.

L.A. Ramsby ran 15 times for 65 yards and a touchdown to lead Georgia Southern, which saw its 11-game winning streak in Paulson Stadium come to an end. BJ Johnson caught four passes for 57 yards.

Penny Hart caught seven passes for 129 yards and a

touchdown, and Donovan Harden had three receptions for 60 yards for Georgia State. Glenn Smith logged 13 carries for 83 yards, and Kyler Neal ran for two scores.

Georgia State held the Eagles to a season low in total yards (203) and rushing yards (135), and Tarris Batiste led the way with eight tackles, two interceptions and two tackles for loss.

Georgia State broke a 7-7 tie early in the third quarter when Arbuckle found an open Robert Davis over the middle for an 18-yard touchdown. Smith started the drive with a 22-yard run, and Arbuckle also completed a 21-yard pass to Davis.

After the Panther defense forced a 3-and-out, Arbuckle completed passes of 27 and 29 yards to move Georgia State to the Eagle 4-yard line. The senior hit Keith Rucker for a 4-yard touchdown pass, and the Panthers opened a 20-7 lead with 5:10 left in the third.

The Eagles moved into Georgia State territory on their next series, but on 4th-and-4, Favian Upshaw's pass to Johnson, which would have been good for a first down, was ruled incomplete after a replay review.

Arbuckle hit Hart with a 28-yard pass to start the Panthers down the field, and on 3rd-and-goal from the 1-yard line, Neal dove in for the score and an insurmountable 27-7 cushion 46 seconds into the fourth

After the Panthers converted a first down with consecutive offside penalties on Georgia Southern, Arbuckle hit Hart over the top for a 63-yard touchdown and a 7-0 Georgia State lead early in the second

In the spirit of the season, the Panthers gifted the Eagles 38 yards worth of unsportsmanlike conduct penalties on their next possession, and a 1-yard Ramsby run tied the score 7-7 with 10:32 left in the half.

The Eagles were driving late in the half, but Batiste intercepted Kevin Ellison at the 5-yard line to end the threat, and the score remained tied 7-7 at the break.

It was Senior Day and the final game in Paulson Stadium for 23 seniors.

SCORING SUMMARY

GAST	(14:07 re 2nd)
GS	(10:32 re 2nd)
GAST	(9:57 re 3rd)
GAST	(5:10 re 3rd)
GAST	(14:14 re 4th)
GAST	(8:31 re 4th)

- Hart 63 pass from Arbuckle (Lutz kick)
- Ramsby 1 rush (Koo kick)
- Davis 18 pass from Arbuckle (Chastain pass failed)
- Rucker 4 pass from Arbuckle (Lutz kick)
- Neal 1 rush (Lutz kick)
- Neal 28 rush (Lutz kick)

GAST	GS
23	14
37-143	44-135
346	68
20-32-1	6-19-2
489	203
5-40.6	7-38.6
1-0	1-0
8-103	6-38
31:49	28:11
2-16	1-9
	23 37-143 346 20-32-1 489 5-40.6 1-0 8-103 31:49

INDIVIDUAL TOTALS

RUSHING — GAST - Smith 13-83, Neal 6-37, Bateman 8-24, Arbuckle 5-5, Harden 1-(-2), Team 4-(-4); GS - Ramsby 15-65, Breida 8-45, Upshaw 5-20, Ellison 11-5, Fields 4-3, Longoria 1-(-3).

PASSING — GAST - Arbuckle 20-32-1-346; GS - K. Ellison 4-13-2-53, Upshaw 2-6-0-15.

RECEIVING — GAST - Hart 7-129, Harden 3-60, Rucker 3-48, Davis 3-47, Bateman 2-52, Neal 1-7, Smith 1-3; GS - Johnson 4-57, Longoria 1-8, Ramsby

INTERCEPTIONS — GAST - Batiste 2-34; GS - Dobson 1-34.

FUMBLES — GAST - Bateman 1-0; GS - K. Ellison 1-0.

KICKOFF TIME - 2:04 pm END OF GAME - 5:13 pm **TOTAL ELAPSED TIME - 3:09**

WEATHER - Partly Cloudy TEMPERATURE - 60 deg WIND - NNE 9 mph

OFFICIALS

REFEREE - Charles Lewis UMPIRE - Chad Walker LINESMAN - Ralph Green LINE JUDGE - Pete Tao **BACK JUDGE - Matt Hollifield** FIELD JUDGE - Jamie Grant SIDE JUDGE - Scott Solomon



(7:29 re 1st)

(0:33 re 1st)

(11:42 re 2nd)

(7:53 re 2nd)

(1:27 re 2nd)

(0:36 re 2nd)

(7:28 re 3rd)

GS

BG

BG

GS

GS

GS

EAGLES GATA

2016 SEASON

COACHING STAFF

MEET THE EAGLES

STUDENT SERVICES

- Dobson 98 PAT return

- Moore 15 pass from Johnson (Tate kick)

- Dieter 51 pass from Johnson (Tate kick)

- Fields 26 rush (Koo kick)

- Crockett 31 pass from K. Ellison (Koo kick)

- Greene 5 rush (Tate kick)

- Upshaw 3 rush (Koo kick)

- Upshaw 80 rush (Koo kick)

(2:55 re 3rd) (1:51 re 3rd) - Breida 1 rush (Koo kick) (14:55 re 4th) - Upshaw 8 rush (Koo kick) (5:25 re 4th) - Upshaw 42 rush (Koo kick)

TEAM STATISTICS	GS	BG
		
First downs	26	15
Rushing yds.	68-452	29-116
Passing yds.	82	246
Passes	4-8-0	15-34-0
Total Offense	534	362
Punts-avg.	4-43.8	5-50.0
Fumbles-lost	2-0	2-2
Penalties-yds.	5-45	7-59
Time of poss.	40:39	19:21
Sacks by	1-9	0-0

INDIVIDUAL TOTALS

RUSHING — GS - Upshaw 12-199, Fields 9-75, K. Ellison 13-70, Breida 15-68, Ramsby 12-44, Keaton 1-15, Thornton 2-(-3), Team 4-(-16); BG - Green 10-79, Coppet 10-29, Moore 1-6, Johnson 8-2.

PASSING — **GS** - K. Ellison 3-5-0-65, Upshaw 1-3-0-17; **BG** - Johnson 15-34-0-246.

RECEIVING — **GS** - Crockett 1-31, Fields 1-17, Johnson 1-17, K. Williams 1-17; **BG** - Moore 5-83, Dieter 5-76, Lewis 3-68, Redding 1-24, Miller 1-(-5).

INTERCEPTIONS - GS - None; BG - None.

FUMBLES — GS - Team 1-0, Upshaw 1-0; BG - Johnson 2-2.

KICKOFF TIME - 7:00 pm END OF GAME - 10:34 pm **TOTAL ELAPSED TIME - 3:34**

WEATHER - Cloudy and rainy TEMPERATURE - 72 deg **WIND -** S 19 mph

OFFICIALS

REFEREE - Scott Campbell **UMPIRE** - M Henderson LINESMAN - Greg Downum LINE JUDGE - Steve Hoslett **BACK JUDGE - Robert Lewis** FIELD JUDGE - Kirk Wisneski SIDE JUDGE - Rick Ockey




GEORGIA SOUTHERN BOWLING GREEN

SCORING SUMMARY EAGLES (9-3) 14 21 58 **FALCONS (10-4)** 13 14 0 27

GODADDY BOWL • DEC. 23, 2015 • LADD-PEEBLES STADIUM • MOBILE, ALA.

ATTENDANCE • 28,656



GEORGIA SOUTHERN RUNS PAST BOWLING GREEN 58-27 IN GODADDY BOWL

by Georgia Southern AMR

MOBILE, Ala. – Quarterback Favian Upshaw ran for a careerhigh 199 yards and four touchdowns, and Georgia Southern scored 35 unanswered points and rushed for 452 yards to power past Bowling Green, 58-27, in the GoDaddy Bowl at Ladd-Peebles Stadium for its first bowl win in program history.

Upshaw averaged 16.5 yards on 11 carries and completed a pass for 17 yards to earn the game's overall MVP honors. Wesley Fields rushed nine times for 75 yards and a score, and Kevin Ellison ran for 70 yards and threw for 65 yards and a touchdown. Matt Breida ran for 68 yards and a touchdown, and L.A. Ramsby gained 44 yards and scored a touchdown.

Much was made prior to the contest that the Georgia Southern defense would be overmatched against Bowling Green, and that turned out not to be the case. The Eagles pitched a

shutout in the second half, had two takeaways and forced the Falcons to turn the ball over on downs twice. Nardo Govan had two fumble recoveries and a quarterback hurry, and Caleb Williams broke up five passes.

Fields was named the Offensive MVP, Dobson was named Special Teams MVP and Govan was named Defensive MVP.

Matt Johnson threw for 246 yards and three touchdowns for Bowling Green (10-4), and Travis Greene finished with 79 yards and a touchdown on 10 carries. Ronnie Moore caught five passes for 83 yards and a touchdown.

Trailing 27-23 at halftime, the Eagles began their 35-point barrage with a methodical 75-yard, 14-play scoring drive that chewed up 7:30 to open the second half, and Upshaw capped it with a 3-yard touchdown run to give Georgia Southern the lead back. Upshaw keyed the drive with an 18-yard run and a 17-yard pass to Keigan Williams, and Fields put the Eagles in scoring position with an 18-yard run in which the freshman broke a tackle at the line of scrimmage.

Bowling Green drove deep inside Georgia Southern territory on its ensuing possession and elected to go for it on 4th-and-9 from the Eagle 21-yard line. Govan and Antwione Williams shot through the line and stopped Greene for a 1-yard gain to turn the ball back over to the Eagles. Upshaw then faked a handoff to Matt Breida, pulled it back, went up the middle and split the safeties with breakneck speed for an 80-yard quick-strike touchdown on the next play of the game, giving the Eagles a 37-27 lead with 2:55 left in the third guarter.

The Eagles got the first turnover of the game when Govan fell on a Johnson fumble at the Falcon 14-yard line. Upshaw took it to the 1-yard line with an option keeper on the next play, and followed that with a pitch to Breida who easily found pay dirt with the help of a tremendous block by senior James Dean. Younghoe Koo's extra point made the score 44-27 with 1:51 left in the third quarter.


Govan recovered another Johnson fumble on Bowling Green's next series, this time at the Falcon 10-yard line. Breida took it two yards to the 8-yard line, and Upshaw finished the job with another keeper and the aid of a big block by senior Darien Foreman to make the score 51-27. Upshaw broke another one for 42 yards down the left sideline to seal the victory with 5:25 remaining in the contest.

To start off the game, Ramsby scored his 13th rushing touchdown of the season with a 1-yard run on the Eagles' first drive of the game - the first touchdown in Georgia Southern bowl history. Johnson hit Roger Lewis with a 45-yard touchdown pass just over a minute later, making the score 7-6, but Darrius White blocked the extra point attempt.

Dobson scooped the ball up at the 5-yard line, tore down the right sideline, got a couple blocks and went the distance for two points and a 9-6 GS lead. Bowling Green scored on its next two possessions to take a 20-9 lead, but the Eagles scored twice on a Fields 26-yard run and a 31-yard pass from Ellison to Montay Crockett to regain the lead 23-20.

The Falcons scored a touchdown less than a minute later with the help of a 52-yard run by Greene, and Greene finished it off with a 1-yard run, giving Bowling Green a 27-23 lead at halftime.





RUSHING YARDS – GAME				
PI.	# ATD	NameYear (Playoffs)		
1.	333325	Adrian Peterson vs. Massachusetts 12/4/99 (P)		
2.	316342	Jerick McKinnon vs. Central Arkansas 12/1/12 (P)		
3.	280243	Joe Ross vs. Marshall11/18/89		
4.	279283	Jayson Foster at Wofford11/3/07		
5.	255312	Dominique Swope vs. Old Dominion 12/3/11 (P)		
6.	253286	Jayson Foster at Coastal Carolina9/15/07		
7.	247253	Adrian Peterson vs. Youngstown St 12/18/99 (P)		

9. 232334	Adrian Peterson vs. Connecticut	12/5/98 (P
10. 231113	Jayson Foster vs. West Georgia	9/8/07
231225	Adrian Peterson at The Citadel	10/24/98
Full listing of Eagle	e 100-yard rushers listed on page 112.	

RUSHING YARDS - SEASON

1.	1,932 Adrian Peterson	1998
2.	1,844 Jayson Foster	2007
3.	1,817Jerick McKinnon	2012
4.	1,807 Adrian Peterson	1999
5.	1,608Matt Breida	2015
6.	1,546Jermaine Austin	2005
7.	1,485 Matt Breida	2014
8.	1,481 Jayson Foster	2005
9.	1,461Jermaine Austin	2003
0.	1,459 Adrian Peterson	2001
1.	1,422 Chaz Williams	2002
2.	1,416Jermaine Austin	2002
3.	1,361 Adrian Peterson	2000
4.	1,354Joe Ross	1989
5.	1,251 Dominique Swope	2012
6.	1,238Roderick Russell	1996
7.	1,172Roderick Russell	1997
8.	1,096 Kevin Ellison	2014
9.	1,084 Greg Hill	1999
20.	1,061 Greg Hill	1998
21.	1,050Jerick McKinnon	2013
22.	1,048Tracy Ham	1986
23.	1,023 Dominique Swope	2011
24.	1,018 Joe Ross	
25.	1,004 Robert Brown	2010

RUSHING YARDS - CAREER

1.	6,559 Adrian Peterson
2.	5,411Jermaine Austin
3.	3,899 Jerick McKinnon
4.	3,876 Joe Ross
5.	3,835 Jayson Foster
6.	3,326 Roderick Russell
7.	3,309 Greg Hill 1996-99
8.	3,212 Tracy Ham 1983-86
9.	3,108Matt Breida2013-
0.	2,768 Chaz Williams
0. 1.	
	2,768Chaz Williams
1.	2,768Chaz Williams
1. 2.	2,768 Chaz Williams 2001-04 2,690 Kevin Ellison 2013 - 2,379 Gerald Harris 1983-86
1. 2. 3.	2,768 Chaz Williams 2001-04 2,690 Kevin Ellison 2013- 2,379 Gerald Harris 1983-86 2,290 Raymond Gross 1987-90
1. 2. 3. 4.	2,768 Chaz Williams 2001-04 2,690 Kevin Ellison 2013- 2,379 Gerald Harris 1983-86 2,290 Raymond Gross 1987-90 2,274 Dominique Swope 2011-13
1. 2. 3. 4.	2,768 Chaz Williams 2001-04 2,690 Kevin Ellison 2013- 2,379 Gerald Harris 1983-86 2,290 Raymond Gross 1987-90 2,274 Dominique Swope 2011-13 2,161 Ricky Harris 1983-86

RUSHING YARDS - FRESHMAN

Game	255, Domnique Swope vs. Old Dominion, 12/3/11 (P)
Season	1,932, Adrian Peterson, 1998

RUSHING YARDS - QUARTERBACK

Game	316, Jerick McKinnon vs. Central Arkansas, 12/1/12 (P)
Season	1,844, Jayson Foster, 2007
Career	3,309, Greg Hill, 1996-1999

RUSHING YARDS - SEASON OPENER

CONSECUTIVE 1,000 YARD RUSHING SEASONS

Career......4, Adrian Peterson (1998,'99, 2000, '01)

SINGLE SEASON 100-YARD RUSHING GAMES

PI.	OVRR-S	NAME	YEAR
1.	15*11	Adrian Peterson	1998
	15*11	Adrian Peterson	1999
3.	14*10	Adrian Peterson	2000
4.	12*10	Adrian Peterson	2001
5.	11	Chaz Williams	2002
6.	10	Jermaine Austin	2005
	10*8	Joe Ross	1989
	10*6	Tracy Ham	1986
9.	9	Jayson Foster	2005
	9	Jermaine Austin	2003

CAREER 100-YARD RUSHING GAMES

PI.	OVRR-S	NAME	YEARS
1.	54*40	Adrian Peterson	1998-01
2.	33	Jermaine Austin	2002-05
3.	21*15	Greg Hill	1996-99
4.	20*17	Joe Ross	1987-90
5.	18	Jayson Foster	2004-07
	18*13	Tracy Ham	1983-96
7.	17	Jerrick McKinnon	2010-13
8.	16	Chaz Williams	2001-04
9.	14	Matt Breida	2013-
10.	12*8	Raymond Gross	1987-90
	12*11	Roderick Russell	1994-97

CONSECUTIVE 100-YARD RUSHING GAMES

Season	15, Adrian Peterson, 1998, 1999
Career	.36 (48 w/playoffs), Adrian Peterson, 1998-01

100 YARD RUSHING GAMES - QB

200-YARD RUSHING GAMES

Season5 (6 with playoffs), Adrian Peterson, 1998 Career......8 (12 with playoffs), Adrian Peterson, 1998-01

RUSHING ATTEMPTS - GAME

1	. 36 Jaybo Shaw at Furman11/20/10
2	. 35 Jerick McKinnon at Citadel10/23/10
3	. 34 Jerick McKinnon vs. Central Arkansas 12/1/12 (P)
	34 Adrian Peterson at Delaware 12/9/00 (P)
	34 Charles Bostick at Eastern Kentucky10/5/91
6	. 33 Seven Times
	Last time Jerick McKinnon at Samford10/5/13
13	. 32 Five Times
	Last time Jerick McKinnon vs. Citadel10/12/13
18	. 31Six Times
	Last timeJerick McKinnon at North Dakota St12/14/12 (P)

RUSHING ATTEMPTS - SEASON

1.	290 Chaz Williams	2002
2.	269 Jerick McKinnon	2012
3.	261 Jayson Foster	2007
	261 Adrian Peterson	2001
5.	257 Adrian Peterson	1998
6.	248 Adrian Peterson	1999
7.	244 Jermaine Austin	2002
8.	239 Jayson Foster	2005
9.	233 Jermaine Austin	2005
10.	230 Adrian Peterson	2000

RUSHING ATTEMPTS - CAREER

1.	996 Adrian Peterson	. 1998-01
2.	857 Jermaine Austin	. 2002-05
3.	695Raymond Gross	. 1987-90
4.	687 Joe Ross	. 1987-90
5.	643 Tracy Ham	. 1983-86
6.	619 Jerick McKinnon	. 2010-13
7.	603 Chaz Williams	. 2001-05
8.	575 Greg Hill	. 1996-99
9.	569 Jayson Foster	. 2004-07
10.	535Roderick Russell	. 1994-97

NCAA STATISTICAL POLICY

Before 2002, postseason games were not included in NCAA final football season statistics and records. Georgia Southern's record books maintain consistency with the NCAA and Southern Conference record books by not including postseason stats in season and career totals prior to 2002, except when specifically noted.

INDIVIDUAL RECORDS - RUSHING

RUSH	IING TOUCHDOWNS – GAME	
1.	6 Jayson Foster at Coastal Carolina	9/15/07
2.	5 Adrian Peterson vs. Massachuset	
	5 Adrian Peterson at The Citadel	10/24/98
	5 Gerald Harris vs. North Carolina /	A&T11/29/86 (P)
5.	418 Times	•••••
Las	t timeFavian Upshaw vs. Bowling G	reen 12/23/15
RUSH	IING TOUCHDOWNS – SEASON	
1.	28 Adrian Peterson	1999
2.	27 Chaz Williams	2002
3.	25 Chaz Williams	2004
	25 Adrian Peterson	1998
5.	24 Jayson Foster	2007
6.	21 Jayson Foster	2005
7.	20 Jerick McKinnon	2012
8.	19 Ernest Thompson	1988
9.	18 Adrian Peterson	2001
	18Tracy Ham	1986
RUSH	IING TOUCHDOWNS – CAREER	
1.	84 Adrian Peterson	1998-2001
2.	62 Chaz Williams	2001-04
3.	54 Jayson Foster	2004-07
4.	53Gerald Harris	1983-86
5.	49Greg Hill	1996-99
6.	42 Jerick McKinnon	2010-13

CONSECUTIVE GAMES SCORING A RUSHING TD

41.... Tracy Ham.....

36.... Joe Ross ...

8.

9.

Season	12, Jayson Foster, 2005
	14, Adrian Peterson, 1998-2001
	(regular season only)

YARDS PER RUSH - SEASON MINIMUM 100 ATTEMPTS

1.	8.68Matt Breida (171-1,485)	2014
2.	7.92Matt Breida (203-1,608)	2015
3.	7.52 Adrian Peterson (257-1,932)	1998
4.	7.43 Ricky Harris (111-825)	1985
5.	7.29 Adrian Peterson (248-1,807)	1999
6.	7.13Greg Hill (152-1,084)	1999
7.	7.00 Kevin Ellison (127-886)	2013
8.	7.07 Jayson Foster (261-1,844)	2007
9.	6.91Wesley Fields (101-682)	2015
0.	6.89 Robert Brown (136-937)	

YARDS PER RUSH - CAREER

MINIMUM	300 ATTEMPTS	

1.	8.29Matt Breida (375-3108)	2013-
2.	6.75Ricky Harris (320-2,161)	83-86
3.	6.74 Jayson Foster (569-3,835)	04-07
4.	6.59 Adrian Peterson (996-6,559) 19	98-01
5.	6.31 Jermaine Austin (857-5,411)	02-05
6.	6.30 Jerick McKinnon (619-3,899)	10-13
7.	6.22 Roderick Russell (535-3,326)	94-97
8.	6.05 Dominique Swope (404-2,443)	11-13
9.	5.75Greg Hill (575-3,309)19	96-99
10.	5.68 Robert Brown (363-2063)	10-12
11.	5.64Joe Ross (687-3,876)	87-90

SINGLE-SEASON RUSHING YARDS BY CLASS SENIOR

1.	1,844 Jayson Foster	2007
2.	1,546 Jermaine Austin	2005
3.	1,459 Adrian Peterson	2001
4.	1,172Roderick Russell	1997
5.	1,084Greg Hill	1999
6.	1,050 Jerick McKinnon	2013
7.	1,048Tracy Ham	1986
8.	955 Lamar Lewis	2007
9.	954Gerald Harris	1986
10.	952Lester Efford	1991

JUNIOR

1.	1,817 Jerick McKinnon	2012
2.	1,608Matt Breida	2015
3.	1,361 Adrian Peterson	2000
4.	1,354 Joe Ross	1989
5.	1,238 Roderick Russell	1996
6.	1,061Greg Hill	1998
7.	988Jermaine Austin	2004
8.	825 Ricky Harris	1985
9.	782 Lamar Lewis	2006
10.	773 Raymond Gross	1989

СОРНОМОВЕ

OPI	HUMUKE	
1.	1,807 Adrian Peterson	1999
2.	1,485 Matt Breida	2014
3.	1,481 Jayson Foster	2005
4.	1,461 Jermaine Austin	2003
5.	1,422 Chaz Williams	2002
6.	1,251 Dominique Swope	2012
7.	1,187 Kevin Ellison	2014
8.	937 Robert Brown	2011
9.	898 Greg Hill	1997
10.	824 Chris Covington	2006

FRESHMAN

1.	1,932 Adrian Peterson	199
2.	1,416Jermaine Austin	2002
3.	1,023 Dominique Swope	201
4.	1,018Joe Ross	1987
5.	1,004 Robert Brown	2010
6.	886Kevin Ellison	2013
7.	706 Tracy Ham	1983
8.	691L.A. Ramsby	2014
9.	682Wesley Fields	201
10.	628 Antonio Henton	200



100-YARD RUSHING GAMES - MODERN ERA

Pl. #ATD Name/Opponent	Pl. #ATD Name/OpponentYear (Playoffs)	Pl. #ATD Name/OpponentYear (Playoffs)
 333 32 5 Adrian Peterson vs. Massachusetts 12/4/99 (P) 316 34 2 Jerick McKinnon vs. Central Arkansas 12/1/12 (P) 	178 17 2 Gerald Harris at Northern Iowa 12/14/85 (P) 178 25 1 Clint Harper at Savannah St	151 29 2 Greg Hill vs. Furman
3. 280 24 3 Joe Ross vs. Marshall11/18/89	65. 176 11 4 Matt Breida vs. Western Michigan . 9/12/15	150 28 1 Greg Hill vs. Appalachian St10/17/98
4. 279 28 3 Jayson Foster at Wofford	66. 175 20 1 Jayson Foster at Appalachian St	150 4 2 Frank Johnson vs. Samford
5. 255 31 2 Dominique Swope vs. Old Dominion 12/3/11 (P)	175 23 3 Adrian Peterson at VMI	129. 14919 2 Matt Breida at ULM
6. 253 28 6 Jayson Foster at Coastal Carolina9/15/07	175 23 1 James Williams at East Tennessee St11/20/93	149 15 2 Jayson Foster vs. Western Carolina10/8/05
7. 247 25 3 Adrian Peterson vs. Youngstown St 12/18/99 (P)	69. 174 29 1 Roderick Russell at South Florida11/15/97	149 15 1 Joe Ross vs. The Citadel
8. 238 26 4 Greg Hill vs. Florida A&M	174 20 2 Roderick Russell vs. Liberty	132. 148 23 2 Adrian Peterson vs. Montana 12/16/00 (P)
9. 232 33 4 Adrian Peterson vs. Connecticut 12/5/98 (P)	71. 173 18 1 Raymond Gross vs. Maine	148 16 2 J.R. Revere vs. East Tennessee St
10. 231 113 Jayson Foster vs. West Georgia9/8/07	72. 172 25 1 Jerick McKinnon vs. Chattanooga	148 27 O Adrian Peterson at Appalachian St 10/16/99
231 22 5 Adrian Peterson at The Citadel	172 15 1 Lamar Lewis vs. Coastal Carolina	148 30 3 Gerald Harris at Middle Tennessee St 12/7/85 (P)
12. 228 29 2 Greg Hill vs. Massachusetts	172 28 2 Adrian Peterson at Oregon St	148 11 2 Tracy Ham vs. Newberry
13. 222 21 4 Adrian Peterson vs. Chattanooga9/25/99	75. 171 29 4 Jerick McKinnon at Old Dominion 12/8/12 (P)	137. 147 23 1 Jermaine Austin at Texas St
14. 221 29 4 Adrian Peterson at Chattanooga9/26/1998	171 32 2 Chaz Williams at Western Carolina10/12/02	147 24 0 Jermaine Austin at Florida International 11/13/04
221 24 1 Roderick Russell at The Citadel	77. 170 23 1 Gerald Harris at Middle Tenn. St	147 24 2 J.R. Revere vs. Appalachian St
16. 219 28 1 Greg Hill vs. Furman	78. 169 18 0 Robert Brown vs. Chattanooga	140. 146 29 4 Jermaine Austin at South Dakota St10/29/05
219 19 4 Greg Hill at Furman11/7/98	169 16 1 Gerald Harris vs. South Carolina St 11/22/86	146 32 2 Adrian Peterson vs. Hofstra
219 21 4 Adrian Peterson vs. Jacksonville St9/12/98	80. 168 31 1 Jerick McKinnon at North Dakota St 12/14/12 (P)	142. 145 32 2 Adrian Peterson vs. Wofford9/16/00
19. 216 29 1 Chris Covington vs. Central Connecticut St 9/9/06	168 18 1 Adrian Peterson at Jacksonville St	145 31 1 Raymond Gross vs. Nevada 12/15/90 (P)
216 33 4 Adrian Peterson at East Tennessee St 10/30/99	82. 167 8 2 Jermaine Austin at Chattanooga	144. 144 30 3 Greg Hill at Western Carolina
216 25 2 Adrian Peterson vs. Appalachian St10/17/98	83. 166 16 2 Roderick Russell vs. The Citadel	144 17 0 Melvin Bell vs. Newberry
22. 211 23 3 Adrian Peterson at VMI	84. 165 27 0 Dominique Swope at Wofford	146. 143 27 1 Jermaine Austin vs. Maine
23. 210 17 2 Matt Breida at Navy	85. 164132 Matt Breida vs. The Citadel 9/19/15	143 32 3 Charles Bostick vs. James Madison 10/17/92
210 26 3 Jayson Foster vs. Chattanooga9/22/07	164 11 3 Ezayi Youyoute vs. Jacksonville9/1/12	143 21 0 Joe Ross vs. Western Kentucky
25. 209 18 2 Adrian Peterson vs. East Tennessee St 10/31/98	87. 163 14 2 Kevin Ellison at Elon11/16/13	149. 142 24 3 Jermaine Austin vs. Furman11/5/05
26. 207 33 1 Jermaine Austin vs. Florida International 10/4/03	163 32 4 Trey Hunter vs. Western Carolina10/11/03	142 24 2 Jayson Foster at Northeastern9/3/05
27. 206 18 0 Lamar Lewis at Coastal Carolina9/15/07	89. 162 13 2 Jerick McKinnon vs. Samford9/29/12	142 24 2 Chaz Williams vs. East Tennessee St11/2/02
28. 20523 2 Matt Breida vs. Texas St 10/29/15	162 17 3 Adrian Peterson vs. Johnson C. Smith9/9/00	142 24 1 Lester Efford vs. Central Florida
29. 203 19 1 Adrian Peterson vs. McNeese St 11/25/00 (P)	162 26 2 Tracy Ham at Nevada	153. 141 28 3 Jerick McKinnon at Chattanooga
30. 201 12 4 Matt Breida at Georgia St10/25/14	162 33 2 Gerald Harris at Nevada	141 19 1 Jermaine Austin at Western Carolina 10/9/04
31. 199124 Favian Upshaw vs. Bowling Green 12/23/15	93. 161 28 2 Adrian Peterson vs. Massachusetts 12/19/98 (P)	141 5 1 Mark Myers vs. Jacksonville St11/16/02
199 20 1 Jermaine Austin at Northeastern9/3/05	161 32 0 Raymond Gross vs. Stephen F. Austin 12/3/88 (P)	141 27 1 Adrian Peterson at Chattanooga9/23/00
199 28 2 Tracy Ham at East Carolina10/18/86	95. 160 24 0 Jermaine Austin vs. The Citadel	141 21 2 Greg Hill at Appalachian St10/18/97
34. 198 32 2 Jerick McKinnon vs. The Citadel	160 142 Jermaine Austin vs. Gardner-Webb9/7/02	141 13 2 Chad Holmes vs. East Tennessee St10/22/94
198 16 3 Jerick McKinnon vs. Howard	160 21 1 Roderick Russell vs. Chattanooga9/27/97	141 27 2 Tracy Ham at Middle Tennessee St9/20/86
198 34 1 Adrian Peterson at Delaware 12/9/00 (P)	160 24 2 Joe Ross vs. Florida A&M9/16/89	160. 140 20 1 Robert Brown at Samford9/3/11
37. 197 144 Greg Hill vs. Northern Arizona 11/27/99 (P)	99. 159 18 2 Kevin Ellison at New Mexico St10/4/14	161. 140 13 1 Lance Turner vs. Johnson C. Smith9/11/04
197 24 3 Adrian Peterson vs. Furman11/6/99	159 33 2 Chaz Williams vs. New Hampshire 11/27/04 (P)	140 21 0 Jermaine Austin at McNeese St
39. 195 27 3 Jayson Foster at Colorado St11/17/07	159 7 0 Zzream Walden at Western Carolina 10/12/02	140 28 1 Adrian Peterson vs. The Citadel10/20/01
40. 194 15 1 J.R. Revere vs. Western Carolina	159 31 0 Adrian Peterson at East Tennessee St 10/27/01	140 13 1 Ricky Harris vs. Valdosta St10/27/84
41. 192 22 4 Adrian Peterson vs. Savannah St9/1/01	103. 1589 1 Wesley Fields vs. Texas St 10/29/15	165. 139 182 Kenny Robinson vs. Glenville St11/12/94
42. 191 22 2 Dominique Swope at Old Dominion 12/8/12 (P)	158 15 0 Jermaine Austin vs. Chattanooga9/27/03	139 25 0 Joe Ross at James Madison11/5/88
191 33 1 Jayson Foster vs. Furman	158 24 0 Adrian Peterson vs. Furman11/3/01	167. 137131 Matt Breida vs. New Mexico St 10/17/15
191 18 2 Tracy Ham vs. Nicholls St 12/6/86 (P)	106. 157 23 2 Jayson Foster vs. The Citadel10/27/07	137 25 2 Dominique Swope vs. Wofford10/13/12
45. 190 25 2 Joe Ross vs. Villanova	157 21 1 Jayson Foster at Furman11/11/06	137 18 0 Jermaine Austin vs. The Citadel 10/22/05
46. 18721 2 Matt Breida vs. South Alabama 11/28/15	157 25 0 Joe Ross at Middle Tennessee St9/24/88	170. 136 181 L.A. Ramsby at New Mexico St10/4/14
187 21 2 Matt Breida at South Alabama9/20/14	157 21 2 Tracy Ham at Northern Iowa 12/14/85 (P)	136 25 0 Jermaine Austin at Elon11/15/03
48. 186 31 1 Adrian Peterson vs. Appalachian St 10/14/00	110. 156 22 4 Adrian Peterson at Wofford9/11/99	136 25 1 Jermaine Austin vs. Furman11/8/03
49. 183 31 3 Adrian Peterson vs. Illinois St 12/11/99 (P)	156 20 3 Gerald Harris at South Carolina St11/23/85	136 27 3 Greg Hill vs. Liberty11/16/96
183 31 1 Adrian Peterson at Furman11/7/98	112. 155 19 0 Matt Breida vs. Idaho10/11/14	174. 135 12 1 Matt Breida vs. Appalachian St9/25/14
51. 182 35 1 Jerick McKinnon at The Citadel10/23/10	113. 154 22 1 Roderick Russell vs. Appalachian St10/19/96	135 23 1 Kevin Ellison vs. The Citadel10/12/13
182 25 4 Adrian Peterson vs. VMI9/30/00	154 14 2 Ricky Harris vs. Bethune-Cookman10/12/85	135 20 2 Adrian Peterson vs. Elon9/5/98
182 32 0 Joe Ross vs. Middle Tennessee St9/21/89	115. 153 18 1 Dominique Swope at Alabama11/19/11	135 19 1 Tracy Ham vs. Bethune-Cookman10/6/84
54. 181 33 2 Jerick McKinnon at Samford10/5/13	116. 153 17 1 Robert Brown at Western Carolina11/13/10	178. 134132 Kevin Ellison at Idaho 9/26/15
181 29 1 Adrian Peterson at Western Carolina10/7/00	153 20 2 Adrian Peterson vs. Florida A&M 12/1/01 (P)	134 26 1 Dominique Swope at The Citadel9/8/12
181 18 5 Gerald Harris vs. North Carolina A&T 11/29/86 (P)	153 25 1 Charles Bostick at VMI10/23/93	134 213 Jayson Foster vs. Chattanooga9/24/05
57. 180 24 3 Tracy Ham vs. Arkansas St 12/20/86 (P)	153 32 2 Adam Urbano vs. Chattanooga10/17/09	134 17 1 Adrian Peterson vs. Northern Arizona 11/27/99 (P)
58. 17912 2 Matt Breida at Idaho 9/26/15	120. 152 27 0 Adrian Peterson at Georgia9/2/00	134 62 Chris Wright at Western Carolina10/8/94
59. 178 24 1 Robert Brown at William & Mary 12/4/10 (P)	152 31 1 Joe Ross vs. Stephen F. Austin 12/16/89 (P)	183. 133 21 2 Dominique Swope vs. Samford9/29/12
178 27 3 Jayson Foster at South Dakota St10/29/05	152 29 1 Raymond Gross vs. Eastern Kentucky 12/10/88 (P)	133 13 4 Chaz Williams at The Citadel10/23/04
178 26 3 Adrian Peterson vs. Colgate 11/28/98 (P)	123. 151 21 1 Kevin Ellison vs. Appalachian St9/25/14	133 12 0 Kevin Davis at McNeese St9/13/03
178 32 1 Adrian Peterson at Western Carolina10/10/98	151 21 2 Jayson Foster at Texas St 11/26/05 (P)	133 18 0 Jermaine Austin vs. Appalachian St10/19/02

100-YARD RUSHING GAMES - MODERN ERA

PI.		Name / OpponentYear (Playoffs)	<u>PI.</u>		Name / OpponentYear (Playoffs)	PI.		Name / OpponentYear (Playoffs)	
		J.R. Revere vs. McNeese St			Raymond Gross vs. Florida A&M9/10/88			Adrian Peterson vs. The Citadel10/23/99	
		Andre Weathers vs. Western Carolina10/9/99	250.		Ezayi Youyoute vs. Western Carolina9/24/11			Roderick Russell vs. Glenville St11/12/94	
		Greg Hill at South Florida11/15/97			Lester Efford vs. Samford11/17/90			Raymond Gross vs. Central Florida10/21/89	EAGLES
190.		Charles Bostick vs. Furman11/4/95	252.		Kevin Ellison at Florida11/23/13	314.		Kevin Ellison at Georgia Tech9/13/14	ES GATA
102		Tracy Ham at Wofford11/5/83			Jermaine Austin vs. Morehead St11/12/05			Jerick McKinnon vs. Savannah St8/31/13	7
192.		Chris Covington vs. Coastal Carolina9/16/06			Joe Ross vs. Savannah St			Chaz Williams vs. The Citadel	
		Roderick Russell vs. Florida A&M 11/29/97 (P)	256		Tracy Ham at Western Kentucky11/1/86			Trey Hunter at Appalachian St	
105		Kenny Robinson vs. William & Mary9/6/97	250.		Brandon Thomas vs. Savannah St9/6/14	210		Tracy Ham at Florida	
195.		Chad Holmes vs. South Carolina St9/2/95 Joe Ross at Bethune-Cookman10/10/87			Dominique Swope at Western Carolina10/6/12 Jermaine Austin vs. Western Carolina10/8/05	319.		Ezayi Youyoute vs. Elon9/22/12 Chris Covington at Western Carolina9/30/06	
		Tracy Ham vs. Valdosta St10/27/84			Chaz Williams vs. Appalachian St10/19/02			Jermaine Austin vs. Savannah St9/6/03	
		Melvin Bell vs. Central Florida10/10/83			J.R. Revere vs. Delaware9/8/01			Chaz Williams vs. Maine12/7/02 (P)	20
199		William Banks vs. Appalachian St11/3/12			Charles Bostick vs. Western Carolina10/7/95			Hakim Ford vs. Gardner-Webb9/7/02	2016 SEASON
177.		Jayson Foster at Elon10/1/05			Joe Ross vs. Catawba9/5/87			Adrian Peterson vs. East Tennessee St10/28/00	I SO
		Jermaine Austin vs. McNeese St9/10/05			Frank Johnson vs. Tennessee Tech10/5/85			Adrian Peterson at The Citadel10/21/00	=
		Bennie Cunningham vs. Youngstown St 12/18/99 (P)			Ricky Harris vs. Florida A&M9/7/85			Zzream Walden vs. Johnson C. Smith9/9/00	
		Joe Ross at Samford10/28/89	265.		Kevin Ellison at NC State8/30/14			Roderick Russell vs. William & Mary9/6/97	
		Joe Ross vs. James Madison11/7/87			Robert Brown vs. Elon10/1/11			Charles Bostick vs. Valdosta St9/12/92	
		Gerald Harris at Tennessee Tech10/4/86			Darreion Robinson vs. Wofford10/9/10			Joe Ross at James Madison11/4/89	
		Tracy Ham at Troy9/21/85			Mark Myers vs. Hofstra12/2/00 (P)			Ricky Harris at Nevada 12/13/86 (P)	
		Tracy Ham vs. Troy9/24/83			Jevon Sullivan vs. VMI10/3/98	331.		Chaz Williams vs. Furman11/8/03	<u>8</u>
208.		Jermaine Austin at East Tennessee St11/1/03	270.	115 15 1	Kevin Ellison at Georgia St10/25/14			Jermaine Austin at Furman11/9/02	COACHING STAFF
	128 18 1	Jermaine Austin vs. Western Kentucky12/14/02 (P)			J.J. Wilcox vs. Western Carolina9/24/11		105 41	Mark Myers vs. Appalachian St10/19/02	A.S.
	128 29 0	Joe Dupree vs. Middle Tennessee St10/31/92		115 24 1	Lamar Lewis at Colorado St11/17/07		105 22 2	Adrian Peterson vs. Western Carolina10/6/01	#
	128 20 0	Lester Efford vs. Nicholls St11/23/91		115 16 0	Jermaine Austin vs. South Dakota St 10/30/04		105 16 1	Greg Hill vs. Connecticut 12/5/98 (P)	
	128 12 1	Tracy Ham vs. North Carolina A&T 11/29/86 (P)		115 6 2	Zzream Walden vs. VMI10/5/02		105 23 2	Greg Hill vs. South Florida11/14/98	
213.	127 11 1	Jermaine Austin vs. Chattanooga9/24/05		115 23 1	Adrian Peterson vs. Appalachian St 12/8/01 (P)		105 16 0	Greg Hill at Western Carolina10/12/96	
	127 19 1	Chaz Williams vs. VMI10/5/02		115 142	Adrian Peterson vs. Western Carolina10/9/99		105 140	Garry Miller at Appalachian St 12/5/87 (P)	
215.	126 10 2	Greg Hill vs. Western Carolina10/9/99		115 12 3	Adrian Peterson vs. Fayetteville St9/4/99	339.	104 20 1	Kevin Ellison vs. UL Monroe11/29/14	≥
216.	125 9 1	Jerick McKinnon at Florida11/23/13		115 143	Raymond Gross at Western Carolina10/24/87		104 13 3	Dominique Swope vs. Jacksonville9/1/12	=
	125 11 2	Jermaine Austin at Elon10/1/05		115 18 3	Gerald Harris vs. Central Florida11/9/85		104 23 0	Jermaine Austin vs. Appalachian St10/16/04	置
	125 15 3	Greg Hill vs. Colgate11/28/98 (P)	280.	114 19 2	Jerick McKinnon at Wofford9/14/13		104 21 0	Jermaine Austin at Wofford9/20/03	MEET THE EAGLES
	125 31 1	Raymond Gross at Chattanooga9/17/88		114 10 2	Jerick McKinnon vs. Western Carolina9/24/11		104 14 1	Jermaine Austin vs. Bethune-Cookman 11/30/02 (P)	Ις.
	125 15 2	Raymond Gross at South Carolina St11/21/87		114 25 0	Jermaine Austin at Furman11/6/04		104 16 3	Charles Bostick vs. Western Carolina10/12/91	
221.	124 11 1	Darreion Robinson vs. Western Carolina 10/6/12			Jermaine Austin at Chattanooga9/28/02		104 26 0	Lester Efford vs. Florida A&M9/21/91	-
	124 25 4	J.R. Revere at Appalachian St10/13/01		114 11 1	Greg Hill at Wofford9/20/97		104 21 1	Joe Ross vs. Central Florida10/21/89	
		Roderick Russell at Western Carolina10/12/96	285.		Chaz Williams vs. Bethune-Cookman 11/30/02 (P)			Tracy Ham vs. South Carolina St11/23/85	
		Roderick Russell at South Carolina St8/31/96			James Williams vs. James Madison10/17/92			Melvin Bell vs. Liberty9/29/84	2
		Marlow Warthen at Furman11/5/94			Joe Ross at Central Florida12/8/90	349.		Favian Upshaw vs. Western Michigan 9/12/15	2015 F
226.		Jermaine Austin vs. New Hampshire11/27/04 (P)			Melvin Bell at Central Florida9/15/84			Antonio Henton vs. Austin Peay9/6/08	REVIEW
		Roderick Russell at East Tennessee St11/1/97	289.		Ean Days vs. Savannah St9/6/14			Lamar Lewis at Elon10/13/07	1
220		Lester Efford vs. Middle Tennessee St 9/21/89 (P)			Bryce Carter vs. Elon10/2/04			Chaz Williams vs. Jacksonville St11/16/02	
229.		Robert Brown vs. Savannah St9/4/10			James Williams vs. Furman			Greg Hill vs. Chattanooga9/25/99	
		Adrian Peterson vs. Chattanooga9/22/01			Joe Ross at Middle Tennessee State9/8/90		103 21 0		
		Andre Weathers at Delaware			Gerald Harris at Central Florida11/8/86 Clint Harper at Catawba10/29/83		103 26 1	·	
		Adrian Peterson vs. South Florida11/14/98	205		•	257		Frank Johnson vs. The Citadel11/26/88 (P) Kevin Ellison at Wofford9/14/13	
23/		Adrian Peterson vs. VMI10/3/98 Jerick McKinnon vs. Appalachian St11/3/12	293.		Matt Breida at Georgia Tech9/13/14 Greg Hill vs. Youngstown St12/18/99 (P)	337.			æ
234.		Lee Banks vs. Elon9/25/10			Carl Small at VMI10/4/97			Tobi Akinnirayne at Chattanooga10/16/10 Chaz Williams vs. South Dakota St10/30/04	RECORDS
		Jayson Foster at Wofford9/17/05			Kenny Robinson at South Carolina St8/31/96			Adrian Peterson vs. Wofford9/19/98	ŝ
		Adrian Peterson vs. Delaware9/8/01			Lester Efford at Eastern Kentucky10/5/91			Ricky Harris vs. Central Florida9/10/83	
		Mark Myers vs. Elon11/11/00			Raymond Gross vs. Middle Tennessee St9/21/89	362		William Banks at Western Carolina10/6/12	
		Greg Hill at VMI10/2/99			Joe Ross vs. Samford11/12/88	302.		Ezayi Youyoute at The Citadel9/8/12	
		Bennie Cunningham vs. Connecticut 12/5/98 (P)	302		Chaz Williams at Furman11/9/02			Jerick McKinnon at Delaware 12/18/10 (P)	
		Marlow Warthen at Western Carolina10/8/94	552.		Chris Wright vs. Glenville St11/12/94			Jaybo Shaw at Furman11/20/10	
		Tracy Ham vs. James Madison11/15/86			James Williams vs. Savannah St10/3/92			Melvin Cox vs. The Citadel10/20/01	
243.		Matt Breida at Texas St11/8/14			Joe Ross vs. Middle Tennessee St9/19/87			Tracy Ham vs. Bethune-Cookman10/11/86	I≡
		Chaz Williams at Chattanooga9/28/02			Ricky Harris at James Madison11/2/85	368.		Dominique Swope vs. Savannah St8/31/13	HISTORY
		Chaz Williams vs. Gardner-Webb9/7/02	307.		Jerick McKinnon at Georgia11/17/12			Raymond Gross vs. Middle Tennessee St 12/2/89 (P)	~
		Adrian Peterson at Elon11/10/01			Jayson Foster vs. Johnson C. Smith9/11/04			Gerald Harris vs. Valdosta St10/27/84	
		J.R. Revere at Western Carolina10/7/00	309.		Jayson Foster vs. McNeese St9/10/05				
	120 18 1	Joe Ross vs. Chattanooga11/11/89			Chaz Williams vs. The Citadel10/26/02	1			
200		NDV DOWL CHAMDIONS				FAR	CIA COUT	HEDNERGLES FOOTBALL 112	



PASS EFFICIENCY – CAREER (Minimum 200 attempts) 1. 153.14.... Jayson Foster 2004-07 YARDS PER COMPLETION - SEASON (Minimum 100 attempts) 22.71.... Chaz Williams (45-1,022).......2002 20.03....Greg Hill (63-1,262)......1999 17.56....J.R. Revere (71-1,247)2000 17.04.... Greg Hill (70-1,193)......1998 YARDS PER COMPLETION – CAREER (Minimum 200 attempts) 15.49 ...Kevin Ellison (152-2,354)2013-YARDS PER GAME – SEASON (Minimum 8 games) 164.4....Travis Clark (1,808-11)......2006 154.0....Tracy Ham (1,694-11)1984 127.7.... Tracy Ham (1,405-11)1985 7. 114.7.... Greg Hill (1,262-11).......1999 109.4... Jayson Foster (1,203-11)2007 YARDS PER GAME – CAREER (Minimum 15 games) 93.41.... Jaybo Shaw (2,709-29)...... 2010-11 4. 69.24 ...Kevin Ellison (2,354-34)......2013-7.

100-YARD PASSING GAMES

PI. #C-ATDName/OpponentYear 1. 41923-37 4Tracy Ham vs. Furman12/21/85 (P)	PI. #C-ATD Name/Opponent	PI. #C-ATD Name/Opponent
2. 40226-52 2Tracy Ham at East Carolina9/22/84	16011-12 1Charles Bostick at VMI10/23/93	136. 1257-12 1 Chaz Williams at Chattanooga9/25/04
3. 37527-39 1Travis Clark vs. Elon10/14/06	16016-30 0Ken Burnette at East Carolina9/26/87	1255-14 0J.R. Revere at VMI
4. 32339-56 2Lee Chapple at Furman11/15/08 5. 30612-21 1Tracy Ham vs. Arkansas St 12/20/86 (P)	71. 15910-15 2Raymond Gross vs. Central Florida 10/20/90 (P) 15910-20 1Tracy Ham vs. Newberry10/26/85	1257-12 1J.R. Revere vs. East Tennessee St10/28/00 12511-16 0Raymond Gross vs. Valdosta St9/1/90
6. 29816-27 2 Antonio Henton vs. Northeastern9/13/08	73. 1586-8 2 Chaz Williams vs. Wofford9/18/04	1259-13 0Raymond Gross at Chattanooga9/17/88
7. 29216-38 1Antonio Henton vs. Appalachian St10/18/08	1586-8 1Greg Hill vs. Liberty11/16/96	1258-18 0Tracy Ham vs. Mid. Tennessee St9/20/85
8. 26711-22 2Tracy Ham at Central Florida	15810-20 1 Kenny Robinson at Furman	142. 12413-22 1Kyle Collins vs. Furman11/14/09
9. 26121-35 3Antonio Henton at The Citadel11/1/08	76. 1578-12 0Greg Hill vs. Jacksonville St9/12/98	1246-9 1Jayson Foster vs. West Georgia9/8/07
10. 25930-43 2Lee Chapple vs. Albany9/5/09	77. 15620-34 0Lee Chapple at Appalachian St10/24/09	1243-9 1Joe Dupree vs. Savannah St9/4/93
11. 25812-18 2Tracy Ham vs. James Madison11/15/86	1566-8 4Chaz Williams vs. Elon10/2/04	145. 1236-7 1Jayson Foster vs. The Citadel10/22/05
12. 25611-17 1Tracy Ham at South Carolina St11/23/85	1566-10 3 Chaz Williams at Western Carolina10/6/02	1235-12 0J.R. Revere at The Citadel10/21/00
13. 24926-38 2Lee Chapple vs. Western Carolina9/19/09	80. 1557-14 1 Chaz Williams at Western Carolina10/9/04	1237-11 2 Raymond Gross vs. Idaho 12/1/90 (P)
14. 24615-34 1Raymond Gross vs. Eastern Kentucky9/22/90 15. 23220-40 1Antonio Henton vs. Elon9/20/08	1553-7 3Joe Dupree vs. Concord	1238-20 1Tracy Ham at Troy
16. 2268-11 2 Greg Hill vs. Wofford	83. 1515-6 1Kevin Ellison vs. Saint Francis (Pa.)9/7/13	150. 1216-7 1 Greg Hill vs. The Citadel
22612-18 2Raymond Gross vs. UL Monroe9/29/90	1517-13 1 Raymond Gross vs. Chattanooga11/11/89	151. 1204-7 0Jaybo Shaw vs. Presbyterian10/22/11
18. 22523-31 1Jayson Foster vs. South Dakota St10/6/07	85. 1505-8 2 Trey Hunter vs. Florida International10/4/03	120 17-20 0Jayson Foster vs. Chattanooga9/22/07
19. 22216-27 1Tracy Ham at Chattanooga10/13/84	15010-19 0 Kenny Robinson vs. VMI10/5/96	153. 1193-5 1Jerick McKinnon at Furman10/20/12
20. 22013-32 1Travis Clark at The Citadel10/28/06	87. 14910-17 0Trey Hunter vs. Western Carolina10/11/03	154. 1185-11 0Raymond Gross at James Madison11/4/89
21. 21915-26 1Tracy Ham at Western Kentucky11/1/86	1493-5 2Chaz Williams vs. The Citadel10/26/02	155. 1178-14 2Raymond Gross vs. Middle Tennessee St 12/2/89 (P)
22. 21710-18 2Derrick McGrady at James Madison10/19/91	14911-18 1Kenny Robinson vs. The Citadel10/21/95	1178-20 1Steve Lomastro vs. Newberry10/22/83
23. 21229-43 0Lee Chapple at Samford	90. 14710-10 1Jayson Foster vs. Western Carolina9/29/07	157. 1167-8 1Jaybo Shaw vs. Maine
24. 21015-23 1Raymond Gross at Chattanooga11/10/90 25. 20819-29 1Travis Clark at Chattanooga10/4/06	1474-7 2Trey Hunter vs. Chattanooga9/27/03 1478-16 2Tracy Ham at Nevada12/13/86 (P)	1163-5 1Chaz Williams at Chattanooga9/28/02 1169-22 1Raymond Gross at UL Monroe10/17/87
20813-22 1Kenny Robinson vs. Chattanooga9/28/96	93. 14613-19 1Tracy Ham at Chattanooga9/28/85	160. 1145-6 2J.R. Revere vs. VMI
27. 20711-16 2Tracy Ham at Central Florida9/15/84	94. 1455-6 0J.R. Revere vs. Western Carolina10/6/01	11412-14 0Kenny Robinson at Appalachian St10/14/95
28. 20227-44 2Antonio Henton vs. Samford	1456-10 2Tracy Ham vs. Jackson St 11/30/85 (P)	1146-13 1Tracy Ham vs. Newberry10/20/84
20215-22 2Lee Chapple vs. Wofford9/27/08	96. 14410-27 0Greg Hill at Appalachian St10/18/97	163. 1135-8 1J.R. Revere vs. Montana 12/16/00 (P)
2028-12 2Kenny Robinson vs. Valdosta St9/30/97	14414-23 0 Kenny Robinson at East Tennessee St10/28/95	1137-15 0 Raymond Gross vs. Stephen F. Austin 12/16/89 (P)
20213-24 0Tracy Ham at Valdosta St11/19/83	98. 14320-32 1Lee Chapple vs. The Citadel	165. 1128-11 Tracy Ham at Presbyterian
32. 19512-22 1 Travis Clark at Western Carolina9/30/06 33. 1949-18 1 Charles Bostick vs. Mississippi College11/7/92	14310-15 1Greg Hill at Furman11/7/98 100. 1428-12 2J.R. Revere at Wofford11/24/01	166. 1116-12 1Jaybo Shaw at Wofford
33. 1949-10 1 Craries bostick vs. Mississippi College 11///92 34. 19111-19 1 Tracy Ham at Middle Tennessee St9/20/86	1424-5 2J.R. Revere vs. Chattanooga9/22/01	1118-16 1 Greg Hill vs. Massachusetts 12/19/98 (P) 1119-11 0 Tracy Ham vs. Central Florida11/9/85
35. 19010-22 3Jayson Foster vs. Furman	1426-8 1Greg Hill vs. Furman11/6/99	169. 1106-10 3Jaybo Shaw at Elon
19011-21 1 Tracy Ham vs. Bethune-Cookman10/6/84	14210-21 0Tracy Ham vs. Troy9/24/83	1106-13 1J.R. Revere vs. McNeese St 11/25/00 (P)
37. 18725-28 1Lee Chapple at Wofford	104. 1419-14 0Tracy Ham vs. East Carolina10/18/86	1107-13 2Tracy Ham vs. Gardner Webb10/1/83
38. 18510-19 1Tracy Ham vs. Florida A&M9/13/86	105. 1407-7 2Kevin Ellison at Samford10/5/13	172. 1097-10 0Jaybo Shaw vs. Savannah St9/4/10
39. 1849-16 1Kevin Ellison at NC State	14010-14 1Lee Chapple at Western Carolina10/25/08	173. 1086-14 0Chaz Williams at Furman
40. 1828-16 J.R. Revere at Chattanooga	1408-123Chaz Williams vs. Appalachian St10/16/04	174. 10711-17 0Jayson Foster vs. Colorado St11/17/07
41. 1816-911aybo Shaw vs. Tusculum	1404-6 2Greg Hill vs. Fayetteville St	175. 1063-5 0Jerick McKinnon vs. Appalachian St11/3/12 1069-21 0Jaybo Shaw vs. Appalachian St11/6/10
43. 17912-18 1Greg Hill at East Tennessee St11/1/97	110. 1394-10 1Tracy Ham vs. Presbyterian College9/17/83	10611-16 0Jayson Foster vs. The Citadel10/27/07
1799-16 2Kenny Robinson vs. VMI10/4/97	111. 1387-10 0Kevin Ellison vs. The Citadel10/12/13	106 12-24 1 Travis Clark vs. Central Connecticut St9/9/06
17912-18 0Kenny Robinson at Chattanooga9/24/94	112. 1368-19 0Kevin Ellison vs. UL Monroe11/29/14	1063-4 1 Albert Huntley vs. Savannah St10/27/90
46. 17717-24 2Antonio Henton at Chattanooga10/4/08	1367-10 0Jaybo Shaw at Western Carolina11/13/10	1067-15 1Raymond Gross at Nicholls St10/14/89
1778-20 1Travis Clark vs. Central Arkansas11/18/06	1364-7 1Jaybo Shaw at Chattanooga10/16/10	1067-10 0Tracy Ham vs. Liberty9/29/84
17717-26 0Kenny Robinson vs. Marshall9/21/96	13610-19 0J.R. Revere at Furman	182.1056-14 1 Kevin Ellison at Idaho
1769-14 9Tracy Ham vs. Chattanooga9/27/86 50. 17425-39 0Lee Chapple at South Dakota St9/12/09	1363-6 1 Greg Hill vs. Western Carolina10/9/99 1366-13 1 Raymond Gross vs. Stephen F. Austin 12/3/88 (P)	1054-4 1Fabian Upshaw vs. Idaho10/11/14 1056-9 2Raymond Gross vs. Savannah St9/27/90
51. 17310-13 1Raymond Gross vs. The Citadel 11/24/90 (P)	1363-5 2	1058-14 0Raymond Gross vs. West Georgia9/9/89
52. 1729-11 1Greg Hill at East Tennessee St10/30/99	1357-9 1 Charles Bostick vs. Western Carolina10/12/91	1054-7 2 Raymond Gross vs. South Carolina St 11/19/88
53. 1716-9 0Jaybo Shaw vs. Furman10/15/11	120. 13411-18 0Jaybo Shaw at North Dakota St 12/17/11 (P)	1058-14 1Kenny Bullock vs. Catawba
54. 17112-20 2Tracy Ham vs. East Tennessee St11/16/85	13410-27 0Greg Hill at Appalachian St10/18/97	188. 1045-11 0Kevin Ellison at Elon11/16/13
55. 1699-16 1Tracy Ham vs. Florida A&M9/7/85	1346-9 2 Kenny Robinson vs. Middle Tennessee St9/9/95	1047-10 0Joe Dupree vs. Middle Tennessee St10/31/92
56. 1689-14 2Greg Hill at Wofford9/11/99	123. 13216-24 1Lee Chapple vs. Chattanooga10/17/09	10416-30 0Ken Burnette at East Carolina9/26/87
57. 16715-24 0Raymond Gross vs. Samford11/17/90	13216-14 2Greg Hill vs. The Citadel	191. 1037-21 0Kenny Robinson vs. Marshall9/17/94
58. 1665-9 1Raymond Gross vs. UL Monroe10/15/88 59. 1655-13 2J.R. Revere at Western Carolina10/7/00	125. 1314-7 0Jayson Foster at South Dakota St10/29/05 126. 1307-11 1Jaybo Shaw vs. Old Dominion 10/3/11 (P)	1035-10 0Tracy Ham vs. North Carolina A&T 11/29/86 (P) 193. 10210-18 1Antonio Henton at Georgia
60. 1647-10 1Kevin Ellison at Georgia Tech9/13/14	13010-19 0Tracy Ham vs. Bethune-Cookman10/12/85	193. 10210-18 1Antonio Henton at Georgia
16415-27 0Travis Clark vs. North Dakota St10/7/06	128. 1294-7 1Jaybo Shaw vs. The Citadel	1025-10 1
1649-16 1 Derrick McGrady vs. Nicholls St11/23/91	1298-12 0Jaybo Shaw vs. Elon9/25/10	196. 1014-6 O Chaz Williams vs. South Dakota St 10/30/04
63. 16212-23 0Derrick McGrady vs. Troy11/16/91	1298-14 1Charles Bostick vs. VMI11/18/95	197. 1004-6 2Greg Hill vs. Northern Arizona 11/27/99 (P)
64. 1615-10 1J.R. Revere vs. Florida A&M 12/1/01 (P)	1295-10 0Raymond Gross vs. Villanova 11/25/89 (P)	1003-4 0Charles Bostick vs. Western Carolina 10/7/95
65. 16111-20 1J.R. Revere vs. Elon11/11/00	132. 1278-15 1Travis Clark vs. Coastal Carolina9/16/06	
66. 1607-12 Jaybo Shaw at Coastal Carolina9/18/10	1279-20 1Donnie Allen vs. Catawba	
1609-18 2 Chaz Williams vs. Western Kentucky 12/14/02 (P)	134. 1265-6 0Jaybo Shaw at Furman11/20/10	<u> </u>

RECEP	TIONS - GAME	
1.	10Raja Andrews at The Citadel	11/1/08
	10 Raja Andrews vs. Samford	
3.	9 Adam Urbano at Samford	11/7/09
	9 Darreion Robinson at SDSU	9/12/09
	9 Jayson Foster vs. Elon	10/14/06
	9 Robert Baker at East Carolina	
RECEP	TIONS - SEASON	
1.	64Raja Andrews	2008
2.	51Jamere Valentine	
3.	45 Adam Urbano	
4.	40Patrick Barker	
5.	39 Maurice Bing	
6.	38Raja Andrews	
7.	37 Karl Miller	
8.	36Tim Camp	
9.	35 Tony Belser	
10.	33 Jayson Foster	
DECED	TIONS - CAREER	
1.	127 Raja Andrews	2005-09
2.	92Monty Sharpe	
3.	80Tony Belser	
3. 4.	71Corey Joyner	
4. 5.	70Terrence Sorrell	
5. 6.	69Chris Johnson	
	64 Maurica Pina	1997-UU 1005-06
7.	64 Maurice Bing	
8.	59 Tim Camp	
9.	53Tyler Sumner	
11	53Mitch Williford	
11.	52 Darreion Robinson	
	52Deryl Belser	
13.	51Jamere Valentine	2009
MOST	RECEPTIONS BY A RUNNING BACK	
Season	45 Adam Urbano	2009
RECEI	VING YARDS - GAME	
1.	191 Reggie McCutchen vs. Elon	10/14/06
RECEI	VING YARDS - SEASON	
1.	873Raja Andrews	2008
2.	673Chris Johnson	
3.	654Monty Sharpe	
4.	595Corey Joyner	
5.	582Frank Johnson	
6.	561Tony Belser	
7.	551J.J. Wilcox	
8.	541 Maurice Bing	
		-

The same of the sa		Raja Andrews
		180
44		
	A CONTRACTOR OF THE PROPERTY O	
		- W
	The state of the s	

9.	531 Tim Camp	2008
10.	•	1998
	, ,	
RECE	IVING YARDS - CAREI	ER .
1.		1983-86
2.		2005-08
3.	1,472Tony Belser	1985-88
4.	1,332 Corey Joyner	1994-98
5.	1,316 Chris Johnson	1997-00
6.	1,302 Terrence Sorrell	1989-92
7.	1,087 Teddy Craft	2003-05
8.	898 J.J. Wilcox (played s	afety 2012) 2009-11
9.	883 Maurice Bing	1995-96
10.	868 Derrick Owens	1999-02
100-	/ARD RECEIVING GAN	NES
Season	5Raja Andrews	2008
	(123 at Northeastern	143 vs. Elon 121 at Western Carolina
		102 at The Citadel 114 vs. Samford)
Career	5Raja Andrews	2005-08
RECE	IVING TOUCHDOWNS	
1.	3 Corey Joyner, Weste	ern III12/12/98 (P)
RECE	IVING TOUCHDOWNS	S - SEASON
1.		2000
2.	7Teddy Craft	2004
	, ,	1997
4.	•	2008
	,	2005
	, ,	1986
	, ,	1985
		1984
9.		2009
	•	2008
		2008
		2005
	4 IOHY DEISEI	1987
DECE	IVING TOUCHDOWNS	- CADEED
1.		
2.	,	2003-05 1997-00
4.		1997-00
4.		1985-88
6.	•	2010-14
0.		2010-14
8.	,	
9.		
٦.		
	o beiner owells	1777-02
2000	ASSESSMENT OF THE PARTY OF THE	

YAR	DS PER	CATCH - SEASON
(MI	NIMUM	20 RECEPTIONS)
4	25.05	L L W:L (22 FF1)

١.	25.05J.J. WIICOX (22-551)	2010
2.	24.10Teddy Craft (20-482)	2004
3.	23.21 Chris Johnson (29-673)	2000
4.	22.38 Frank Johnson (26-582)	1986
5.	22.25Terrence Sorrell (20-445)	1990
6.	21.80 Monty Sharpe (30-654)	1984
7.	20.58 Corey Joyner (24-494)	1998
8.	19.40 Monty Sharpe (20-388)	1986
9.	19.19Corey Joyner (31-595)	1997
10.	18.90 Deryl Belser (21-397)	1990

YARDS PER CATCH - CAREER (MINIMUM 40 RECEPTIONS)

1.	24.16 Teddy Craft (45-1,087)	2003-05
2.	19.96J.J. Wilcox (45-898)	2009-12
3.	19.83 Monty Sharpe (92-1,824)	1983-86
4.	19.07 Chris Johnson (69-1,316)	1997-00
5.	18.76 Corey Joyner (71-1,332)	1994-98
6.	18.60 Terrence Sorrell (70-1,302)	1989-93
7.	18.40 Tony Belser (80-1,472)	1985-88
8.	17.34 Delano Little (47-815)	1983-86
9.	16.88 Frank Johnson (50-844)	1985-88
0.	16.88 Herman Barron (40-675)	1985-87

100-YARD RECEIVING GAMES

ıvv	-IAND RECEIVING GAMES
	Yds RecTD Name, OpponentDate
1.	19170Reggie McCutchen vs. Elon10/14/06
2.	17072Deryl Belser at James Madison10/19/91
3.	15332Corey Joyner vs. Valdosta St8/30/97
4.	14872Frank Johnson vs. Furman
5.	14390Raja Andrews vs. Elon9/20/08
	143 3 1 Ricky Harris vs. Arkansas St 12/20/86 (P)
7.	142 4 0 Herman Barron at South Carolina St 11/23/85 (P)
8.	130 6 3 Corey Joyner vs. Western Illinois 12/12/98 (P)
9.	127 4 2 Chris Johnson at Western Carolina
10.	126 5 2 Monty Sharpe vs. James Madison
11.	124 8 1 Tony Belser at East Carolina9/26/87
12.	12370Raja Andrews vs. Northeastern9/13/08
	12371Maurice Bing at Chattanooga9/28/96
14.	12271Irving Campbell vs. South Dakota St10/6/07
15.	12291Robert Baker at East Carolina9/22/84
16.	12121J.J. Wilcox at Chattanooga10/16/10
	121 8 2 Raja Andrews at Western Carolina10/25/08
	121 4 0 Frank Johnson vs. Chattanooga9/27/86
19.	12031Darius Smiley vs. Central Arkansas11/18/06
20.	11931Demarcus Watts vs. Wofford9/27/08
21.	117 4 2 Teddy Craft vs. Wofford9/18/04
	11770Monty Sharpe at East Carolina9/22/84
23.	114 10 1 Raja Andrews vs. Samford11/8/08
24.	10730J.J. Wilcox at Furman11/20/10
25.	10532Tray Butler at Samford10/5/13
26.	102 10 2Raja Andrews at The Citadel11/1/08

POIN 1.					
1.	TS - GAME		TOUCHDOWNS - GAME		TOUCHDOWNS - CAREER
_	36Jayson Foster at Coastal Carolina (6TD)9/15/07	1.	6r Jayson Foster at Coastal Carolina		1. 87 Adrian Peterson
2.	32 Adrian Peterson vs. UMass (5 TD, 2 PXT)12/19/99 (P)	2.	5r Adrian Peterson vs. VMI		2. 62Jayson Foster
3.	30 Adrian Peterson vs. VMI (5 TD)10/30/00		5r Adrian Peterson vs. Massachusetts		62 Chaz Williams 2001-04
	30 Adrian Peterson vs. The Citadel (5 TD) 10/24/98		5r Adrian Peterson vs. The Citadel	10/24/98	4. 55 Gerald Harris
	30 Gerald Harris vs. North Carolina A&T (5 TD)11/29/86 (P)		5r Gerald Harris vs. North Carolina A&T	11/29/86 (P)	5. 49Greg Hill1996-99
5.	24 17 times, last by:	6.	4rFavian Upshaw vs. Bowling Green	12/23/15	6. 44 Ernest Thompson
	Favian Upshaw vs. Bowling Green (4 TD) 12/23/15		4rMatt Breida vs. Western Michigan	9/12/15	7. 43 Jerick McKinnon
	•		4r Matt Breida vs. Georgia St	10/25/14	8. 41 Tracy Ham 1983-86
POIN.	TS - SEASON		4r Jerick McKinnon at Old Dominion		9. 36J.R. Revere
1.	174 Adrian Peterson (29 TD)		4r Jermaine Austin at South Dakota St	10/29/05	36 Kenny Robinson1994-97
2.	162 Chaz Williams (27 TD)		4r Chaz Williams at The Citadel	10/23/04	36Joe Ross
3.	156 Adrian Peterson (26 TD)		4r Adrian Peterson vs. Savannah St	9/1/01	
4.	152 Chaz Williams (25 TD, 1 PAT)2004		4r Adrian Peterson at East Tennessee St		TOUCHDOWN RESPONSIBILITY - SEASON
5.	144 Jayson Foster (24 TD)2007		4r Adrian Peterson at Wofford		RUSHING AND PASSING TOUCHDOWNS
6.	126 Jayson Foster (21 TD)2005		4r Adrian Peterson vs. Chattanooga		1. 38Chaz Williams (25r, 13p)2004
7.	122 Jerick McKinnon (20 TD, 1 PAT)2012		4r Adrian Peterson vs. Jacksonville St		2. 36Chaz Williams (27r, 9p)2002
8.	116 Ernest Thompson (19 TD, 1 PAT)		4r Adrian Peterson at Chattanooga		3. 30Jayson Foster (24r, 6 p)
9.	110 Adrian Peterson (18 TD, 1 PAT)2001		4r Greg Hill at Furman		4. 29Jayson Foster (21r, 8p)200
7.	110Tracy Ham (18 TD, 1 PAT)1986		4rGreg Hill vs. Florida A&M		28Adrian Peterson (28r, 0 p)
	170 Hacy Halli (10 10, 11711)		4r Charles Bostick vs. Florida A&M		6. 272erick McKinnon (20r, 7p)
РОІИ:	TS - CAREER	1	4r Ernest Thompson vs. West Georgia		27Tracy Ham (18r, 9 p)
1.	524 Adrian Peterson (87 TD, 1 PAT)	1	4r Ernest Thompson vs. Florida A&M		8. 25Adrian Peterson (25r, 0p)
	374 Chaz Williams (62 TD, 1 PAT)	1	TI LITICSE HIUHIPSUH VS. FIUHUA MANI	7/ 10/00	8. 25Adrian Peterson (25r, up)
2.		TOU	HDOWNS - SEASON		10. 24Antonio Henton (9r, 15p)
4	374Jayson Foster (62 TD, 1 PAT)			1000	10. 24AITROTTO TETILOTT (91, 134)
4. 5	338 Gerald Harris (55 TD. 4 PAT)	1.	29 Adrian Peterson		TOUCHDOWN RESPONSIBILITY - CAREER
5.	328Adrian Mora (157 XPT, 57 FG)	2.	27 Chaz Williams		RUSHING AND PASSING TOUCHDOWNS
6.	301Tim Foley (151 XPT, 50 FG)	3.	26 Adrian Peterson		
7.	294Greg Hill (49 TD)	4.	25 Chaz Williams		1. 85Adrian Peterson (84r, 1p)
8.	266 Ernest Thompson (44 TD, 1 PAT)	5.	24 Jayson Foster		85 Chaz Williams (62r, 23p)
9.	260 Jerick McKinnon (43 TD, 1 PAT)	6.	21 Jayson Foster		3. 77 Tracy Ham (43r, 34p)
10.	250 Tracy Ham (41 TD, 2 PAT) 1983-86	7.	20Jerick McKinnon		4. 75 Greg Hill (53r, 22p) 1996-99
		8.	19 Ernest Thompson		5. 70 Jayson Foster (54r, 16p)
		9.	18 Matt Breida		6. 54 Jerick McKinnon (42r, 12p)
			18 Adrian Peterson		7. 53 Gerald Harris (53r, 0p)
			18 Tracy Ham		53J.R. Revere (35r, 18p)
			18 Ernest Thompson	1989	9. 50 Kenny Robinson (36r, 14p)
					10. 42 Ernest Thompson (42r, 0p)
PLAY:	S - GAME	TOTA	L OFFENSE - CAREER		TOTAL OFFENSE PER PLAY - SEASON
	65 Tracy Ham at East Tennessee St11/3/84	1.	8,969Tracy Ham	1983-86	(MINIMUM 100 PLAYS)
	,	2.	6,678 Greg Hill		9.09 Greg Hill (258-2,343)1999
PLAYS	S - SEASON	3.			
			6.589 Adrian Peterson	1998-01	
1.	438. Lee Channle 2009		6,589 Adrian Peterson		TOTAL OFFENSE PER PLAY - CAREER
1.	438Lee Chapple	4.	6,096 Raymond Gross	1987-90	TOTAL OFFENSE PER PLAY - CAREER (MINIMUM 300 PLAYS)
	438 Antonio Henton	4. 5.	6,096 Raymond Gross	1987-90 2004-07	(MINIMUM 300 PLAYS)
3.	438 Antonio Henton	4. 5. 6.	6,096 Raymond Gross	1987-90 2004-07 2002-05	(MINIMUM 300 PLAYS) 1. 7.40Jayson Foster (802-5,934)
3. 4.	438 Antonio Henton 2008 431 Jayson Foster 2007 390 Chaz Williams 2002	4. 5. 6. 7.	6,096Raymond Gross		(MINIMUM 300 PLAYS) 1. 7.40Jayson Foster (802-5,934)
3. 4. 5.	438 Antonio Henton 2008 431 Jayson Foster 2007 390 Chaz Williams 2002 384 Tracy Ham 1986	4. 5. 6. 7.	6,096Raymond Gross		(MINIMUM 300 PLAYS) 1. 7.40Jayson Foster (802-5,934)
3. 4. 5. 6.	438 Antonio Henton 2008 431 Jayson Foster 2007 390 Chaz Williams 2002 384 Tracy Ham 1986 368 Tracy Ham 1984	4. 5. 6. 7. 8. 9.	6,096Raymond Gross		(MINIMUM 300 PLAYS) 1. 7.40Jayson Foster (802-5,934)
3. 4. 5.	438 Antonio Henton 2008 431 Jayson Foster 2007 390 Chaz Williams 2002 384 Tracy Ham 1986 368 Tracy Ham 1984 349 Jaybo Shaw 2010	4. 5. 6. 7.	6,096Raymond Gross		(MINIMUM 300 PLAYS) 1. 7.40Jayson Foster (802-5,934)
3. 4. 5. 6. 7.	438 Antonio Henton 2008 431 Jayson Foster 2007 390 Chaz Williams 2002 384 Tracy Ham 1986 368 Tracy Ham 1984 349 Jaybo Shaw 2010 349 Kenny Robinson 1996	4. 5. 6. 7. 8. 9.	6,096 Raymond Gross		(MINIMUM 300 PLAYS) 2004-07 1. 7.40Jayson Foster (802-5,934) 2004-07 2. 7.28Greg Hill (917-6,678) 1996-99 3. 7.11Kevin Ellison (709-5,044) 2013 4. 6.82Tracy Ham (1,316-8,969) 1983-80 5. 6.75Jerick McKinnon (700-4728) 2010-13 6.75Ricky Harris (320-2,161) 1983-80
3. 4. 5. 6.	438 Antonio Henton 2008 431 Jayson Foster 2007 390 Chaz Williams 2002 384 Tracy Ham 1986 368 Tracy Ham 1984 349 Jaybo Shaw 2010	4. 5. 6. 7. 8. 9. 10.	6,096 Raymond Gross		(MINIMUM 300 PLAYS) 2004-07 1. 7.40Jayson Foster (802-5,934) 2004-07 2. 7.28Greg Hill (917-6,678) 1996-99 3. 7.11Kevin Ellison (709-5,044) 2013 4. 6.82Tracy Ham (1,316-8,969) 1983-80 5. 6.75Jerick McKinnon (700-4728) 2010-11 6.75Ricky Harris (320-2,161) 1983-80 7. 6.60Adrian Peterson (998-6,589) 1998-01
3. 4. 5. 6. 7.	438 Antonio Henton	4. 5. 6. 7. 8. 9. 10. TOTA	6,096 Raymond Gross		(MINIMUM 300 PLAYS) 2004-07 1. 7.40Jayson Foster (802-5,934) 2004-07 2. 7.28Greg Hill (917-6,678) 1996-99 3. 7.11Kevin Ellison (709-5,044) 2013 4. 6.82Tracy Ham (1,316-8,969) 1983-86 5. 6.75Jerick McKinnon (700-4728) 2010-13 6.75Ricky Harris (320-2,161) 1983-86 7. 6.60Adrian Peterson (998-6,589) 1998-07 8. 6.37J.R. Revere (675-4,302) 1998-07
3. 4. 5. 6. 7. 9.	438 Antonio Henton	4. 5. 6. 7. 8. 9. 10. TOTA (MINII) 1.	6,096Raymond Gross		(MINIMUM 300 PLAYS) 2004-07 1. 7.40Jayson Foster (802-5,934) 2004-07 2. 7.28Greg Hill (917-6,678) 1996-99 3. 7.11Kevin Ellison (709-5,044) 2013 4. 6.82Tracy Ham (1,316-8,969) 1983-86 5. 6.75Jerick McKinnon (700-4728) 2010-11 6.75Ricky Harris (320-2,161) 1983-86 7. 6.60Adrian Peterson (998-6,589) 1998-0 8. 6.37J.R. Revere (675-4,302) 1998-0 9. 6.31Jermaine Austin (857-5,411) 2002-05
3. 4. 5. 6. 7. 9.	438 Antonio Henton	4. 5. 6. 7. 8. 9. 10. TOTA (MINII 1. 2.	6,096 Raymond Gross		(MINIMUM 300 PLAYS) 2004-07 1. 7.40Jayson Foster (802-5,934) 2004-07 2. 7.28Greg Hill (917-6,678) 1996-99 3. 7.11Kevin Ellison (709-5,044) 2013 4. 6.82Tracy Ham (1,316-8,969) 1983-86 5. 6.75Jerick McKinnon (700-4728) 2010-13 6.75Ricky Harris (320-2,161) 1983-86 7. 6.60Adrian Peterson (998-6,589) 1998-07 8. 6.37J.R. Revere (675-4,302) 1998-07
3. 4. 5. 6. 7. 9.	438 Antonio Henton	4. 5. 6. 7. 8. 9. 10. TOTA (MINII 1. 2. 3.	6,096Raymond Gross		(MINIMUM 300 PLAYS) 2004-07 1. 7.40Jayson Foster (802-5,934)
3. 4. 5. 6. 7. 9.	438 Antonio Henton	4. 5. 6. 7. 8. 9. 10. TOTA (MINI) 1. 2. 3. 4.	6,096Raymond Gross		(MINIMUM 300 PLAYS) 1. 7.40Jayson Foster (802-5,934)
3. 4. 5. 6. 7. 9.	438 Antonio Henton	4. 5. 6. 7. 8. 9. 10. TOTA (MINI) 1. 2. 3. 4. 5.	6,096Raymond Gross		(MINIMUM 300 PLAYS) 1. 7.40 Jayson Foster (802-5,934)
3. 4. 5. 6. 7. 9. PLAYS	438 Antonio Henton	4. 5. 6. 7. 8. 9. 10. TOTA (MINII 1. 2. 3. 4. 5. 6.	6,096Raymond Gross		(MINIMUM 300 PLAYS) 1. 7.40Jayson Foster (802-5,934)
3. 4. 5. 6. 7. 9. PLAYS	438 Antonio Henton	4. 5. 6. 7. 8. 9. 10. TOTA (MINII 1. 2. 3. 4. 5. 6. 7.	6,096Raymond Gross		(MINIMUM 300 PLAYS) 1. 7.40 Jayson Foster (802-5,934)
3. 4. 5. 6. 7. 9. PLAYS	438 Antonio Henton	4. 5. 6. 7. 8. 9. 10. TOTA (MINII 1. 2. 3. 4. 5. 6. 7. 8.	6,096 Raymond Gross		(MINIMUM 300 PLAYS) 1. 7.40 Jayson Foster (802-5,934)
3. 4. 5. 6. 7. 9. PLAY:	438 Antonio Henton	4. 5. 6. 7. 8. 9. 10. TOTA (MINII) 1. 2. 3. 4. 5. 6. 7. 8. 9.	6,096 Raymond Gross		(MINIMUM 300 PLAYS) 1. 7.40 Jayson Foster (802-5,934)
3. 4. 5. 6. 7. 9. PLAY: TOTAL	438 Antonio Henton	4. 5. 6. 7. 8. 9. 10. TOTA (MINII 1. 2. 3. 4. 5. 6. 7. 8.	6,096 Raymond Gross		(MINIMUM 300 PLAYS) 1. 7.40Jayson Foster (802-5,934)
3. 4. 5. 6. 7. 9. PLAY: TOTAL TOTAL TOTAL 1.	438 Antonio Henton	4. 5. 6. 7. 8. 9. 10. TOTA (MINII 1. 2. 3. 4. 5. 6. 7. 8. 9. 10.	6,096 Raymond Gross		(MINIMUM 300 PLAYS) 1. 7.40Jayson Foster (802-5,934)
3. 4. 5. 6. 7. 9. PLAY: TOTAL TOTAL 1. 2.	438 Antonio Henton	4. 5. 6. 7. 8. 9. 10. TOTA (MINII 1. 2. 3. 4. 5. 6. 7. 8. 9. 10. TOTA	6,096 Raymond Gross		(MINIMUM 300 PLAYS) 1. 7.40Jayson Foster (802-5,934)
3. 4. 5. 6. 7. 9. PLAY: TOTAL TOTAL 1. 2. 3.	438 Antonio Henton	4. 5. 6. 7. 8. 9. 10. TOTA (MINII) 1. 2. 3. 4. 5. 6. 7. 8. 9. 10. TOTA (MINII)	6,096 Raymond Gross		(MINIMUM 300 PLAYS) 1. 7.40Jayson Foster (802-5,934)
3. 4. 5. 6. 7. 9. PLAYS TOTAL TOTAL 1. 2. 3. 4.	438 Antonio Henton	4. 5. 6. 7. 8. 9. 10. TOTA (MINII) 1. 2. 3. 4. 5. 6. 7. 8. 9. 10. TOTA (MINII) 1.	6,096Raymond Gross		(MINIMUM 300 PLAYS) 1. 7.40Jayson Foster (802-5,934)
3. 4. 5. 6. 7. 9. PLAYS TOTAL TOTAL 1. 2. 3. 4. 5.	438 Antonio Henton	4. 5. 6. 7. 8. 9. 10. TOTA (MINII 1. 2. 3. 4. 5. 6. 7. 8. 9. 10. TOTA (MINII 1. 2.	6,096 Raymond Gross		MINIMUM 300 PLAYS 1.
3. 4. 5. 6. 7. 9. PLAYS TOTAL TOTAL 1. 2. 3. 4. 5. 6.	438 Antonio Henton	4. 5. 6. 7. 8. 9. 10. TOTA (MINII 1. 2. 3. 4. 5. 6. 7. 8. 9. 10. TOTA (MINII 1. 2. 3.	6,096Raymond Gross		MINIMUM 300 PLAYS 1.
3. 4. 5. 6. 7. 9. PLAYS TOTAL TOTAL 1. 2. 3. 4. 5. 6.	438 Antonio Henton	4. 5. 6. 7. 8. 9. 10. TOTA (MINII 1. 2. 3. 4. 5. 6. 7. 8. 9. 10. TOTA (MINII 1. 2.	6,096 Raymond Gross		MINIMUM 300 PLAYS 1.
3. 4. 5. 6. 7. 9. PLAY: TOTAL TOTAL 1. 2. 3. 4. 5. 6. 7. 8.	438 Antonio Henton	4. 5. 6. 7. 8. 9. 10. TOTA (MINII 1. 2. 3. 4. 5. 6. 7. 8. 9. 10. TOTA (MINII 1. 2. 3.	6,096Raymond Gross		(MINIMUM 300 PLAYS) 1. 7.40Jayson Foster (802-5,934)
3. 4. 5. 6. 7. 9. PLAY: TOTAL TOTAL 1. 2. 3. 4. 5. 6. 7. 8.	438 Antonio Henton	4. 5. 6. 7. 8. 9. 10. TOTA (MINII) 1. 2. 3. 4. 5. 6. 7. 8. 9. 10. TOTA (MINII) 1. 2. 3. 4.	6,096 Raymond Gross		MINIMUM 300 PLAYS 1.
3. 4. 5. 6. 7. 9. PLAY: TOTAL 1. 2. 3. 4. 5. 6. 7. 8. 9.	438 Antonio Henton	4. 5. 6. 7. 8. 9. 10. TOTA (MINII) 1. 2. 3. 4. 5. 6. 7. 8. 9. 10. TOTA (MINII) 1. 2. 3. 4. 5.	6,096 Raymond Gross		(MINIMUM 300 PLAYS) 1. 7.40Jayson Foster (802-5,934)
3. 4. 5. 6. 7. 9. PLAYS TOTAL TOTAL 1. 2. 3. 4. 5. 6. 7. 8. 9. 10.	438 Antonio Henton	4. 5. 6. 7. 8. 9. 10. TOTA (MINII 1. 2. 3. 4. 5. 6. 7. 8. 9. 10. TOTA (MINII 1. 2. 3. 4. 5. 6. 6.	6,096 Raymond Gross		MINIMUM 300 PLAYS 1.
3. 4. 5. 6. 7. 9. PLAYS TOTAL TOTAL 1. 2. 3. 4. 5. 6. 7. 8. 9. 10.	438 Antonio Henton	4. 5. 6. 7. 8. 9. 10. TOTA (MINII 1. 2. 3. 4. 5. 6. 7. 8. 9. 10. TOTA (MINII 1. 2. 3. 4. 5. 6. 7.	6,096 Raymond Gross		(MINIMUM 300 PLAYS) 1. 7.40Jayson Foster (802-5,934)
3. 4. 5. 6. 7. 9. PLAY: TOTAL TOTAL 1. 2. 3. 4. 5. 6. 7. 8. 9. 10.	438 Antonio Henton	4. 5. 6. 7. 8. 9. 10. TOTA (MINII 1. 2. 3. 4. 5. 6. 7. 8. 9. 10. TOTA (MINII 1. 2. 3. 4. 5. 6. 7. 8. 9. 10.	6,096 Raymond Gross		MINIMUM 300 PLAYS 1.

INDIVIDUAL RECORDS - PUNTING

					<i>,</i>
MOS	T PUNTS - GAME	PUN	ITING AVERAGE - GAME	PUN	ITING YARDS - GAN
	11 Eric Smith at Miami (Fla.)	(MIN	IIMUM 3 ATTEMPTS)	1.	490 Eric Smith (11
	11 Bill Thatcher vs. Jacksonville State 10/24/92		50.8 Ryan Nowicki (4-203) at NC State8/30/14		
				PUN	ITING YARDS - SEA
MOS	T PUNTS - SEASON	PUN	ITING AVERAGE - SEASON	1.	2,980 Don Norton
1.	73 Don Norton1991	(MIN	IIMUM 15 ATTEMPTS)	2.	2,551 Bill Thatcher
2.	69 Bill Thatcher1992	1.	43.05Ryan Nowicki (19-818)2013	3.	2,540 Daniel Jordan.
3.	62 Daniel Jordan2006	2.	42.69Scott Shelton (16-683)1999	4.	2,417 Charlie Edward
	62Terry Harvin1990	3.	42.10Charlie Edwards (30-1,263)2011	5.	2,398 Terry Harvin
5.	61Charlie Edwards	4.	41.06Ryan Nowicki (33-1,355)2015	6.	2,298 Charlie Edward
6.	58 Bill Thatcher1993		41.06 Daniel Jordan (34-1,396)2004	7.	2,287 Bill Thatcher
7.	56Charlie Edwards2010	6.	41.04 Charlie Edwards (56-2,298)2010	8.	2,182 Eric Smith
8.	55 Eric Smith1994	7.	40.97 Daniel Jordan (62-2,540)2006	9.	2,012 Daniel Jordan.
9.	51Scott Shelton2002	8.	40.82 Don Norton (73-2,980)1991	10.	1,918 Charlie Edward
10.	50 Daniel Jordan2007	9.	40.24 Daniel Jordan (50-2,012)2007		
		10.	40.18Scott Shelton (38-1,527)2001	PUN	ITING YARDS - CAR
MOST	T PUNTS - CAREER			1.	7,896 Charlie Edward
1.	195 Charlie Edwards	PUN	ITING AVERAGE - CAREER	2.	7,253 Daniel Jordan
2.	179 Daniel Jordan		IMUM 40 ATTEMPTS)	3.	6,737 Terry Harvin
3.	178Terry Harvin	1.	41.15Ryan Nowicki (86-3,359) 2012-15	4.	6,303 Kenny Worob
4.	162Kenny Worob 1995-98	2.	40.82 Don Norton (73-2,980)	5.	5,337 Scott Shelton
5.	138 Scott Shelton	3.	40.52 Daniel Jordan (179-7,253)	6.	4,838 Bill Thatcher
6.	127 Bill Thatcher	4.	40.49 Charlie Edwards (195-7,896)	7.	3,539Ryan Nowick
7.	86Ryan Nowicki2012-15	5.	39.67 Eric Smith (55-2,182)	8.	3,042 Pat Parker
8.	81 Pat Parker	6.	38.91 Kenny Worob (162-6,303)	9.	2,980 Don Norton
9.	73 Don Norton	7.	38.67 Scott Shelton (138-5,337)	10.	2,242 Luke Cherry
10.	60 Luke Cherry	8.	38.09 Bill Thatcher (127-4,838)		•

NG YARDS - SEASON	
,980 Don Norton	.1991
,551 Bill Thatcher	.1992
,540 Daniel Jordan	.2006
,417Charlie Edwards	.2009
,398 Terry Harvin	.1990
,298Charlie Edwards	.2010
,287Bill Thatcher	.1993
,182Eric Smith	.1994
,012 Daniel Jordan	.2007
,918 Charlie Edwards	.2008
NG YARDS - CAREER	
.896 Charlie Edwards	ΛO 11
.253 Daniel Jordan	
,737 Terry Harvin	
.337 Scott Shelton	
,838Bill Thatcher	
,000 DIII IIIdlCiiei 193	
E20 Duan Maurielri 201	
539Ryan Nowicki	
,042Pat Parker198	ソリーソー
	11 17



38.08.... Brit Barker (44-1,637)..... 37.85.... Terry Harvin (178-6,737)


LONGE	ST FIELD GOAL	HIC	GHEST FIELD GOAL PERCENTAGE - SE	ASON	EXT	RA POINTS MADE - GAME	
	63 Tim Foley vs. James Madison11/7/8	7 (MII	NIMUM 8 ATTEMPTS)			10 Chris Chambers vs. Northern Arizo	ona11/27/99 (P)
		1.	1.000Jonathan Dudley (9-9)	2004		10 Chris Chambers vs. Western Carol	ina10/9/99
LONGE	ST FIELD GOAL - FRESHMAN	2.	94.1Tim Foley (16-17)	1985			
LUNGE	60 David Cool at James Madison11/5/8	3.	90.9 Tim Foley (10-11)	1986	FYTE	RA POINTS MADE - SEASON	
	OU David Cool at Jailles Madisoli 11/3/6	4.	-		1.	69 Chris Chambers	1000
		5.	, , , , , , , , , , , , , , , , , , , ,				
CONSE	CUTIVE FIELD GOALS - SEASON	_ 6.			2.	62 Adrian Mora	
	12 Tim Foley198	; 0.	85.7 Chris Chambers (12-14)		3.	61 Scott Shelton	
					4.	57 Chris Chambers	
CONSE	CUTIVE FIELD GOALS - CAREER		85.7 Eric Meng (12-14)		5.	56Johnathan Dudley	
CONSE	19 Tim Foley 1985-8	9.	, , , , , , , , , , , , , , , , , , , ,		6.	54Johnathan Dudley	
	(last 12 of 1985 & first 7 of 1986		83.3 Michael Dowis (10-12)	1990	7.	50Tim Foley	1986
	(1851 12 01 1965 & 11151 / 01 1960	´			8.	47 Alex Hanks	2014
		HIG	GHEST FG PERCENTAGE - CAREER			47 Alex Hanks	2012
FIELD (GOAL ATTEMPTS - GAME		NIMUM 15 ATTEMPTS)			47Jesse Hartley	
	7 Reed Haley at The Citadel11/19/9			2008-11		47 Michael Dowis	
		2.				17Michael Dowls	
EIEI D	GOAL ATTEMPTS - SEASON	3.			6011		CEACON
			, , , , , , , , , , , , , , , , , , , ,		CON	SECUTIVE EXTRA POINTS MADE	
1.	24Jesse Hartley					56 Adrian Mora	2011
2.	22 Adrian Mora200		, ,				
	22 Tim Foley198		3, ,	1995-97	FXTE	RA POINTS MADE - CAREER	
4.	21 Adrian Mora201	0 7.	68.2Johnathan Dudley (15-22)	2003-06	1.	157 Adrian Mora	2000 11
	21Reed Haley199	3 8.	67.7 Chris Chambers (21-31)	1996-99	1		
6.	20Reed Haley199		, ,		2.	151 Tim Foley	
7.	19 Scott Shelton		, , , , , , , , , , , , , , , , , , , ,		3.	136 Chris Chambers	1996-99
					4.	129Alex Hanks	2012-15
8.	17 Alex Hanks201		63.2Reed Haley (36-57)	1992-94	5.	127 Scott Shelton	1999-02
	17 Scott Shelton				6.	121 Michael Dowis	
	17 David Cool199	∣ EXT	TRA POINTS ATTEMPTED - GAME		7.		
	17 Tim Foley198		10 Alex Hanks at Georgia State	10/25/14	1	118Johnathan Dudley	
	····		10 Chris Chambers vs. Northern Arizona.		8.	103Reed Haley	
FIFI D	COAL ATTEMPTS CAREER				9.	67 Eric Meng	1995-97
	GOAL ATTEMPTS - CAREER		10 Chris Chambers vs. Western Carolina	10/9/99	10.	58Jesse Hartley	2007-08
1.	69 Adrian Mora 2008-1						
2.	62 Tim Foley 1984-8	¹ EXT	TRA POINTS ATTEMPTED - SEASON		CON	SECUTIVE EXTRA POINTS MADE	- CADEED
3.	57Reed Haley1992-9			1000	CON		
4.	44Alex Hanks 2012-1	- ''				151 Adrian Mora	9/20/08-12/3/11
5.	43 Scott Shelton	, l -·					
					FXTE	RA POINT PERCENTAGE - SEASO	N
6.	41 David Cool		62Scott Shelton	2002	1	IMUM 25 ATTEMPTS)	•
7.	33 Mike Dowis	0 5.	60Chris Chambers	1998	1 '		2015
8.	31 Chris Chambers	9 6.	57Johnathan Dudley	2005	1.	1.000Younghoe Koo (28-28)	
9.	30 Eric Meng	7 7.				1.000 Adrian Mora (45-45)	
10.	27Jesse Hartley					1.000 Adrian Mora (31-31)	
	27 2007	0.	,			1.000Tim Foley (33-33)	1985
		9.				1.000Reed Haley (40-40)	1993
FIELD (GOALS MADE - GAME	10.	48Michael Dowis	1989		1.000Jesse Hartley (47-47)	
	5 Sean Holland vs. Furman11/8/0	3			۱ ,		
	5 Reed Haley at The Citadel11/19/9	1 FYT	TRA POINTS ATTEMPTED - CAREER		7.	98.4 Scott Shelton (61-62)	
	,	1		2000 11	8.	97.9Michael Dowis (47-48)	
FIFI D	CONIC MADE CEACON	1.	159 Adrian Mora		9.	97.7Reed Haley (42-43)	1994
FIELD (GOALS MADE - SEASON	2.	•		10.	97.6Michael Dowis (47-48)	1989
1.	19 Adrian Mora201						
2.	17Jesse Hartley200	7 4.	137Alex Hanks	2012-15	EVT	RA POINT PERCENTAGE - CAREE	D
	17Tim Foley		134 Scott Shelton	1999-02	1		n
4.	16 Adrian Mora200				1 '	IMUM 35 ATTEMPTS)	
	16Tim Foley		,		1.	99.0Reed Haley (103-104)	
6	•				2.	98.7 Adrian Mora (157-159)	2008-11
6.	15 Reed Haley		•		3.	96.8 Michael Dowis (121-125)	1988-90
7.	14 David Cool199		3		4.	96.8Tim Foley (151-156)	
8.	13 Sean Holland200	3 10.	60Jesse Hartley	2007-08	5.	96.7 Jesse Hartley (58-60)	
9.	12 Adrian Mora201	[]			1		
	12Scott Shelton	ı			6.	95.8 Chris Chambers (136-142)	
	12Eric Meng				7.	94.8 Scott Shelton (127-134)	
	12 Chris Chambers				8.	94.7 Sean Holland (36-38)	
	12 CIIII3 CIIdIIIDCI3	'			9.	94.2Alex Hanks (129-137)	2012-15
					10.	93.7Younghoe Koo (59-63)	
FIELD (GOALS MADE - CAREER				11.	93.1Eric Meng (67-72)	
1.	57 Adrian Mora	ı I			'''	23.1 Enc meny (07-72)	1775*37
2.	50 Tim Foley						
3.	36 Reed Haley						
4.	28 Scott Shelton						
5.	27Alex Hanks 2012-1	<i>i</i>					
	27 Mike Dowis)					
	27 David Cool						
8.	21 Eric Meng						
0.							
16	21 Chris Chambers						
10.	17 Jesse Hartley 2001-0	ز			1		

LONGEST FIELD GOALS

I	Dist. 63	PLAYER Opponent (Quarter, Time) Tim Foley vs. James Madison (Q3, 0:46)	
2.	60	David Cool at James Madison (Q2, 10:16)	1988
3.	57	Chris Chambers at Oregon St. (Q2, 0:00)	1999
	57	Tim Foley vs. Western Kentucky (Q2, 0:14)	1987
5.	55	David Cool vs. Furman (Q1, 7:13)	1988 (P)
6.	54	Jesse Hartley vs. South Dakota St. (Q4, 0:00)	2007
	54	David Cool at James Madison (Q1, 0:00)	1988
	54	Tim Foley vs. Central Florida (Q1, 7:33)	1987
	54	Tim Foley at Chattanooga (Q1)	1985
10.	53	Reed Haley vs. Chattanooga (Q2, 0:26)	1993
	53	Reed Haley vs. Jacksonville St. (Q4, 11:25)	1992
	53	Reed Haley at Youngstown St. (Q2, 14:55)	1992
	53	David Cool vs. Western Carolina (Q4, 8:34)	1991
14.	52	David Cool vs. Savannah St. (Q1, 10:46)	1991
	52	Tim Foley at East Carolina (Q1, 1:21)	1991
	52	Tim Foley vs. Western Kentucky (Q2, 3:11)	1987
17.	51	Scott Shelton vs. Bethune-Cookman (Q2,14:50)	2002
	51	Reed Haley at The Citadel (Q4 8:11)	2002
	51	Tim Foley vs. Newberry (Q2, 1:28)	1984
20.	50	Adrian Mora at Wofford (Q3, 6:13)	2009
	50	David Cool at Chattanooga (Q2, 4:15)	1988
	50	Tim Foley at Florida A&M (Q2, 0:02)	1985
	50	Tim Foley vs. Bethune-Cookman (Q2, 0:06)	1985
	50	Tim Foley at James Madison (Q1, 1:18)	1985
25.	49	Younghoe Koo at Elon (Q2, 0:10)	2013
	49	Adrian Mora vs. Furman (Q3, 10:43)	2011
	49	Jesse Hartley at Elon (Q2, 11:32)	2007
	49	Eric Meng vs. Western Carolina (Q2, 5:55)	1997
	49	David Cool vs. West Georgia (Q1, 5:06)	
30.	48	Younghoe Koo at Georgia (Q4, 9:21)	2015
	48	Alex Hanks vs. Wofford, 2012 (Q2, 11:52)	2012
	48	Adrian Mora at Wofford (Q2, 9:59)	2009
	48	Jonathan Dudley vs. Appalachian St. (Q2,9:01)	2004
	48	Reed Haley vs. Concord (Q2, 0:05)	
	48	David Cool vs. Central Florida (Q1, 1:58)	1990
	48	David Cool vs. Furman (Q3, 5:07)	1988 (P)
37.	47	Eric Meng vs. Furman (Q4, 13:34)	
	47	Reed Haley at Marshall (Q2, 1:21)	
	47	Reed Haley at East Tennessee St. (Q3, 12:18)	1993
	47	Tim Foley at Central Florida (O4 8:57)	1985

	Dist.	PLAYER Opponent (Quarter, Time)	Date
41.		Adrian Mora at South Dakota St. (Q1, 2:56)	
	46	Reed Haley vs. Concord (Q4,10:59)	1993
	46	David Cool vs. Nicholls St. (Q1, 5:18)	1991
	46	David Cool vs. Valdosta St. (Q4, 8:57)	1990
	46	David Cool vs. West Georgia (Q2, 6:34)	1989
	46	David Cool at Samford (Q3, 9:26)	1989
	46	David Cool vs. Central Florida (Q2, 7:57)	1988
48.	. 45	Alex Hanks at New Mexico St. (Q2, 0:02)	2014
	45	Adrian Mora vs. South Carolina St. (Q3, 0:00)	2010 (P)
	45	Adrian Mora at Chattanooga (Q2, 0:03)	2010
	45	Scott Shelton vs. East Tennessee St. (Q2, 0:00)	2002
	45	Scott Shelton at Elon (Q1, 1:33)	2001
	45	Rob Bironas vs. East Tennessee St. (Q2, 0:00)	2000
	45	Chris Chambers vs. Appalachian St. (Q1, 3:26)	1998
	45	Reed Haley vs. The Citadel (Q2, 9:08)	1993
	45	David Cool vs. South Carolina St. (Q3, 7:35)	1988
	45	Tim Foley vs. Central Florida (Q1, 6:06)	1985
	45	Tim Foley vs. East Tennessee St. (Q3, 3:38)	1985
59.	44	Younghoe Koo vs. Texas St. (Q3, 3:02)	2015
	44	Adrian Mora vs. Albany (Q4, 0:40)	2009
	44	Jesse Hartley at Wofford (Q4, 8:58)	2007
	44	Scott Shelton vs. Florida A&M (Q2, 13:29)	2001 (P)
	44	Reed Haley vs. Middle Tennessee St. (Q3, 9:18)	1992
	44	David Cool vs. UL Monroe (Q2, 0:31)	1990
	44	David Cool vs. UL Monroe (Q4, 8:40)	1990
	44	David Cool vs. UCF (Q2, 1:07)	
	44	David Cool vs. Middle Tennessee St. (Q1, 4:22)	1989
	44	Tim Foley at Furman (Q2, 13:33)	1985
	44	Tim Foley vs. Valdosta St. (Q2, 0:25)	1984
	44	David Simmons at Valdosta St. (Q2, 0:00)	1983
71.	. 43	Scott Shelton vs. Bethune-Cookman (Q2, 4:10)	2002
	43	David Cool at Florida St. (Q1, 2:51)	
	43	David Cool vs. The Citadel (Q2, 0:18)	
	43	Tim Foley vs. Bethume-Cookman (02, 2:27)	1985

75.	Dist. 42	PLAYER Opponent (Quarter, Time)	
	42	Scott Shelton vs. Delaware (Q2, 0:00)	2001
	42	Scott Shelton vs. Western Carolina (Q3, 0:57)	2001
	42	Scott Shelton vs. Furman (Q4, 2:28)	. 2001 (P)
	42	Chris Chambers vs. The Citadel (Q1, 1:38)	1999
	42	Chris Chambers at The Citadel (Q4, 7:14)	1998
	42	Reed Haley vs. East Tennessee St. (Q4, 6:23)	1994
	42	Tim Foley vs. Tennessee Tech (Q3, 7:27)	1985
83.	41	Adrian Mora at Samford (Q3, 11:26)	2011
	41	Adrian Mora at Furman (Q2, 9:37)	2010
	41	Adrian Mora at Coastal Carolina (Q2, 14:20)	2010
	41	Adrian Mora vs. Elon (Q1, 10:57)	2008
	41	Adrian Mora at Chattanooga (Q1, 1:50)	2008
	41	Jesse Hartley at Elon (1 OT)	2007
	41	Jonathan Dudley at Western Carolina (Q3, 11:02)	2004
	41	Rob Bironas at The Citadel (Q4, 11:58)	2000
	41	Rob Bironas at Furman (Q3, 12:34)	2000
	41	David Cool at UL Monroe (Q1, 1:47)	1990
	41	Mike Dowis vs. Nevada (Q4, 1:06)	. 1990 (P)
94.	40	Alex Hanks vs. The Citadel (Q3, 4:54)	2015
	40	Alex Hanks vs. Central Arkansas (Q2, 2:31)	. 2012 (P)
	40	Adrian Mora at Delaware, (Q3, 11:59)	. 2010 (P)
	40	Bo Galvin at Furman (Q2, 3:47)	2006
	40	Jonathan Dudley at Furman (Q4, 11:14)	2004
	40	Scott Shelton vs. Furman (Q1, 0:49)	2001
	40	Chris Chambers at Furman (Q3, 3:09)	1998
	40	Eric Meng at Appalachian St. (Q2, 14:19)	1995
	40	Reed Haley at Western Carolina (Q2, 5:28)	1994
	40	Mike Dowis at James Madison (Q1, 10:53)	
	40	Mike Dowis at James Madison (Q2, 2:32)	1989
	40	Tim Foley at Middle Tennessee St. (Q3, 11:39)	
	40	Tim Foley at Bethume-Cookman (Q2, 0:04)	1986



MEET THE EAGLES

INDIVIDUAL RECORDS - PUNT/KICK RETURNS

MOST	r Kickoff Returns - Game		KICK	OFF RETURN YARDS - GAME		1	KOFF RETURN AVG SEASON	
	6Derek Keaton vs. Georgia State			195Derek Keaton vs. Georgia State	12/5/15	1 '	IMUM 15 RETURNS)	
	Laron Scott at Delaware					1.	30.59 Laron Scott (34-1041)	
	Laron Scott vs. Wofford		KICK	OFF RETURN YARDS - SEASON		2.	29.90Lewis Barr (20-598)	
	Darrell Pasco vs. Furman		1.	1,161Laron Scott	2010	3.	27.81 Derek Keaton (16-445)	
	Melvin Bell vs. Bethune-Cookman	10/6/84	2.	1,040Laron Scott	2011	4.	27.33 Chris Wright (15-410)	
			3.	934Derek Keaton	2015	5.	26.39 Laron Scott (44-1,161)	
KICK	OFF RETURNS - SEASON		4.	780 J.J. Wilcox	2012	6.	26.11 Anthony J. Williams (18-470)	
1.	44Laron Scott	2010	5.	715 Nay Young	1986	7.	26.20 Samair Baker (15-393-1TD)	
2.	36Derek Keaton	2015	6.	598Lewis Barr	2003	8.	25.94Derek Keaton (36-934)	
3.	34 Laron Scott	2011	7.	570 Karl Miller	1990	9.	25.93 Dexter Dawson (15-389)	
4.	33 Nay Young	1986	8.	495 Karl Miller		10.	25.16J.J. Wilcox (31-780)	2012
5.	31J.J. Wilcox	2012	9.	470 Anthony J. Williams	2002			
6.	25Karl Miller		10.	460Melvin Bell	1983	KICI	KOFF RETURN AVG CAREER	
7.	22Karl Miller						IMUM 25 RETURNS)	
	22 Melvin Bell	1983	KICK	OFF RETURN YARDS - CAREER		1.	27.86Laron Scott (81-2,257)	2009-11
9.	21 Raja Andrews		1.	2,257 Laron Scott	2009_11	2.	26.52Derek Keaton (52-1,379)	
10.	20 Darrell Pasco		2.	1,430Chris Wright		3.	26.23 Lewis Barr (30-787)	2002-05
	20Lewis Barr		3.	1,386 Karl Miller		4.	25.93Corey Joyner (27-700)	
			4.	1,379Derek Keaton		5.	23.97J.J. Wilcox (31-780)	
MOST	KICKOFF RETURNS - CAREER		5.	984 Nay Young		6.	23.28 Darrell Pasco (39-908)	
1.	81Laron Scott	2000 11	6.	908 Darrell Pasco		7.	22.46 Melvin Bell (64-1,386)	
1. 2.	68 Chris Wright		7.			8.	21.66 Karl Miller (64-1,386	
2. 3.	64 Karl Miller		8.	890 Anthony J. Williams 876 Melvin Bell		9.	21.39 Nay Young (46-984)	
			9.			10.	21.03 Chris Wright (68-1,430)	
4.	46 Nay Young		10.	791 J.J. Wilcox			2	
5.	43 Anthony J. Williams		10.	/8/ Lewis barr	2002-05	VIC	KOFF RETURN TOUCHDOWNS	
6.	39Melvin Bell					1		
	39 Darrell Pasco					1.	1by 11 players on 12 times (last by:)	11/10/11
8.	34Raja Andrews						Laron Scott vs. Alabama (95 yds)	11/19/11
9. 10.	33 J.J. Wilcox							
					• • • • • • •			• • • • •
PUNI	RETURNS - GAME	10/23/93	 PUN	T RETURN YARDS - GAME	9/2/01		IT RETURN AVERAGE - SEASON	• • • • • •
PUNI	F RETURNS - GAME 9 Dexter Dawson vs. VMI	10/23/93	PUN	T RETURN YARDS - GAME 143 Anthony Williams vs. Chattanooga	9/2/01		IT RETURN AVERAGE - SEASON IMUM 15 RETURNS) 15.94 Dexter Dawson (17-271)	1995
	9 Dexter Dawson vs. VMI	10/23/93			9/2/01	(MIN	IMUM 15 RETURNS) 15.94 Dexter Dawson (17-271)	2015
PUNT	9 Dexter Dawson vs. VMI			143 Anthony Williams vs. Chattanooga T RETURN YARDS - SEASON		(MIN 1.	IMUM 15 RETURNS) 15.94 Dexter Dawson (17-271)	2015
PUN1 1.	9 Dexter Dawson vs. VMI F RETURNS - SEASON 44 Anthony J. Williams	2002	PUN 1.	143Anthony Williams vs. Chattanooga T RETURN YARDS - SEASON 474Anthony Williams	2002	(MIN 1. 2.	1MUM 15 RETURNS) 15.94 Dexter Dawson (17-271)	1998 2008
PUN1 1. 2.	9 Dexter Dawson vs. VMI	2002	PUN' 1. 2.	143Anthony Williams vs. Chattanooga T RETURN YARDS - SEASON 474Anthony Williams	2002	(MIN 1. 2. 3.	1MUM 15 RETURNS) 15.94 Dexter Dawson (17-271)	1998 2008
PUN1 1. 2. 3.	9 Dexter Dawson vs. VMI	2002 1992 1989	PUN' 1. 2. 3.	T RETURN YARDS - SEASON 474 Anthony Williams vs. Chattanooga 366 Dexter Dawson	2002 1993 1989	(MIN 1. 2. 3.	1MUM 15 RETURNS) 15.94 Dexter Dawson (17-271)	2015 1998 2008 1984
PUN1 1. 2. 3. 4.	9 Dexter Dawson vs. VMI	2002 1992 1989 1993	PUN' 1. 2. 3. 4.	T RETURN YARDS - SEASON 474 Anthony Williams	2002 1993 1989 2001	(MIN 1. 2. 3. 4.	1MUM 15 RETURNS) 15.94 Dexter Dawson (17-271)	2015
PUN1 1. 2. 3. 4. 5.	9 Dexter Dawson vs. VMI FRETURNS - SEASON 44 Anthony J. Williams 37 Brandon Rozzelle	2002 1992 1989 1993 2001	PUN' 1. 2. 3. 4. 5.	T RETURN YARDS - SEASON 474 Anthony Williams 366 Dexter Dawson 347 Rodney Oglesby 282 Anthony Williams 280 Raja Andrews	2002 1993 1989 2001	(MIN 1. 2. 3. 4.	1MUM 15 RETURNS) 15.94 Dexter Dawson (17-271)	2015
PUN1 1. 2. 3. 4.	9 Dexter Dawson vs. VMI FRETURNS - SEASON 44 Anthony J. Williams 37 Brandon Rozzelle	2002 1992 1989 1993 2001 1997	PUN' 1. 2. 3. 4. 5. 6.	T RETURN YARDS - SEASON 474 Anthony Williams 366 Dexter Dawson 347 Rodney Oglesby 282 Anthony Williams 280 Raja Andrews 276 Derek Keaton		(MIN 1. 2. 3. 4. 6. 7.	1MUM 15 RETURNS) 15.94 Dexter Dawson (17-271)	201519982008198419932004
PUN1 1. 2. 3. 4. 5.	9 Dexter Dawson vs. VMI FRETURNS - SEASON 44 Anthony J. Williams 37 Brandon Rozzelle 34 Rodney Oglesby 32 Dexter Dawson 28 Anthony J. Williams 25 Reico Tutt 25 Shawn Austin		PUN' 1. 2. 3. 4. 5. 6. 7.	T RETURN YARDS - SEASON 474 Anthony Williams 366 Dexter Dawson 347 Rodney Oglesby		(MIN 1. 2. 3. 4. 6. 7. 8.	1MUM 15 RETURNS) 15.94 Dexter Dawson (17-271)	
PUN1 1. 2. 3. 4. 5. 6.	9 Dexter Dawson vs. VMI FRETURNS - SEASON 44 Anthony J. Williams 37 Brandon Rozzelle 34 Rodney Oglesby 32 Dexter Dawson 28 Anthony J. Williams 25 Reico Tutt 25 Shawn Austin 25 Rodney Oglesby		PUN 1. 2. 3. 4. 5. 6. 7. 8.	T RETURN YARDS - SEASON 474 Anthony Williams 366 Dexter Dawson 347 Rodney Oglesby 282 Anthony Williams 280 Raja Andrews 276 Derek Keaton 271 Dexter Dawson 253 Corey Joyner		(MIN 1. 2. 3. 4. 6. 7. 8. 9.	1MUM 15 RETURNS) 15.94 Dexter Dawson (17-271)	
PUN1 1. 2. 3. 4. 5.	9 Dexter Dawson vs. VMI FRETURNS - SEASON 44 Anthony J. Williams 37 Brandon Rozzelle 34 Rodney Oglesby 32 Dexter Dawson 28 Anthony J. Williams 25 Reico Tutt 25 Shawn Austin		PUN' 1. 2. 3. 4. 5. 6. 7.	T RETURN YARDS - SEASON 474 Anthony Williams 366 Dexter Dawson 347 Rodney Oglesby		(MIN 1. 2. 3. 4. 6. 7. 8. 9. 10.	15.94 Dexter Dawson (17-271)	
PUN1 1. 2. 3. 4. 5. 6.	9 Dexter Dawson vs. VMI FRETURNS - SEASON 44 Anthony J. Williams 37 Brandon Rozzelle 34 Rodney Oglesby 32 Dexter Dawson 28 Anthony J. Williams 25 Reico Tutt 25 Shawn Austin 25 Rodney Oglesby 24 Jayson Foster 24 Anthony J. Williams		PUN' 1. 2. 3. 4. 5. 6. 7. 8. 9.	TRETURN YARDS - SEASON 474 Anthony Williams 366 Dexter Dawson 347 Rodney Oglesby 282 Anthony Williams 280 Raja Andrews 276 Derek Keaton 271 Dexter Dawson 253 Corey Joyner 252 Melvin Bell 250 Jayson Foster		(MIN 1. 2. 3. 4. 6. 7. 8. 9. 10.	IMUM 15 RETURNS) 15.94 Dexter Dawson (17-271)	2015
PUN1 1. 2. 3. 4. 5. 6.	9 Dexter Dawson vs. VMI FRETURNS - SEASON 44 Anthony J. Williams 37 Brandon Rozzelle 34 Rodney Oglesby 32 Dexter Dawson 28 Anthony J. Williams 25 Reico Tutt 25 Shawn Austin 25 Rodney Oglesby 24 Jayson Foster 24 Anthony J. Williams		PUN' 1. 2. 3. 4. 5. 6. 7. 8. 9. 10.	143 Anthony Williams vs. Chattanooga T RETURN YARDS - SEASON 474 Anthony Williams		(MIN 1. 2. 3. 4. 6. 7. 8. 9. 10. PUN (MIN 1.	15.94 Dexter Dawson (17-271)	2015
PUNT 1. 2. 3. 4. 5. 6. 9.	9 Dexter Dawson vs. VMI FRETURNS - SEASON 44 Anthony J. Williams 37 Brandon Rozzelle 34 Rodney Oglesby 32 Dexter Dawson 28 Anthony J. Williams 25 Reico Tutt 25 Shawn Austin 25 Rodney Oglesby 24 Jayson Foster 24 Anthony J. Williams		PUN' 1. 2. 3. 4. 5. 6. 7. 8. 9. 10. PUN' 1.	143 Anthony Williams vs. Chattanooga T RETURN YARDS - SEASON 474 Anthony Williams		(MIN 1. 2. 3. 4. 6. 7. 8. 9. 10. PUN (MIN 1. 2.	15.94 Dexter Dawson (17-271)	2015
PUNT 1. 2. 3. 4. 5. 6. 9.	9 Dexter Dawson vs. VMI I RETURNS - SEASON 44 Anthony J. Williams 37 Brandon Rozzelle 34 Rodney Oglesby 32 Dexter Dawson 28 Anthony J. Williams 25 Reico Tutt 25 Shawn Austin 25 Rodney Oglesby 24 Jayson Foster 24 Anthony J. Williams I RETURNS - CAREER 118 Anthony J. Williams 97 Rodney Oglesby 97 Rodney Oglesby		PUN' 1. 2. 3. 4. 5. 6. 7. 8. 9. 10. PUN' 1. 2.	143 Anthony Williams vs. Chattanooga T RETURN YARDS - SEASON 474 Anthony Williams 366 Dexter Dawson 347 Rodney Oglesby 282 Anthony Williams 280 Raja Andrews 276 Derek Keaton 271 Dexter Dawson 253 Corey Joyner 252 Melvin Bell 250 Jayson Foster T RETURN YARDS - CAREER 1,126 Anthony Williams 864 Dexter Dawson		(MIN 1. 2. 3. 4. 6. 7. 8. 9. 10. PUN (MIN 1. 2. 3.	15.94 Dexter Dawson (17-271)	2015
PUNT 1. 2. 3. 4. 5. 6. PUNT 1. 2. 3. 3.	9 Dexter Dawson vs. VMI I RETURNS - SEASON 44 Anthony J. Williams 37 Brandon Rozzelle 34 Rodney Oglesby 32 Dexter Dawson 28 Anthony J. Williams 25 Reico Tutt 25 Shawn Austin 25 Rodney Oglesby 24 Jayson Foster 24 Anthony J. Williams I RETURNS - CAREER 118 Anthony J. Williams 97 Rodney Oglesby 73 Dexter Dawson		PUN' 1. 2. 3. 4. 5. 6. 7. 8. 9. 10. PUN' 1. 2. 3.	143 Anthony Williams vs. Chattanooga T RETURN YARDS - SEASON 474 Anthony Williams 366 Dexter Dawson 347 Rodney Oglesby 282 Anthony Williams 280 Raja Andrews 276 Derek Keaton 271 Dexter Dawson 253 Corey Joyner 252 Melvin Bell 250 Jayson Foster T RETURN YARDS - CAREER 1,126 Anthony Williams 864 Dexter Dawson 767 Rodney Oglesby		(MIN 1. 2. 3. 4. 6. 7. 8. 9. 10. PUN (MIN 1. 2. 3. 4.	15.94 Dexter Dawson (17-271)	2015
PUN1 1. 2. 3. 4. 5. 6. PUN1 1. 2. 3. 4. 4. 5. 6.	9 Dexter Dawson vs. VMI I RETURNS - SEASON 44 Anthony J. Williams 37 Brandon Rozzelle 34 Rodney Oglesby 32 Dexter Dawson 28 Anthony J. Williams 25 Reico Tutt 25 Shawn Austin 25 Rodney Oglesby 24 Jayson Foster 24 Anthony J. Williams I RETURNS - CAREER 118 Anthony J. Williams 97 Rodney Oglesby 73 Dexter Dawson 48 Darreion Robinson		PUN' 1. 2. 3. 4. 5. 6. 7. 8. 9. 10. PUN' 1. 2. 3. 4.	143 Anthony Williams vs. Chattanooga T RETURN YARDS - SEASON 474 Anthony Williams 366 Dexter Dawson 347 Rodney Oglesby 282 Anthony Williams 280 Raja Andrews 276 Derek Keaton 271 Dexter Dawson 253 Corey Joyner 252 Melvin Bell 250 Jayson Foster T RETURN YARDS - CAREER 1,126 Anthony Williams 864 Dexter Dawson 767 Rodney Oglesby 509 Jayson Foster		(MIN 1. 2. 3. 4. 6. 7. 8. 9. 10. PUN (MIN 1. 2. 3. 4. 5.	15.94 Dexter Dawson (17-271)	2015
PUNT 1. 2. 3. 4. 5. 6. 9.	9 Dexter Dawson vs. VMI I RETURNS - SEASON 44 Anthony J. Williams 37 Brandon Rozzelle 34 Rodney Oglesby 32 Dexter Dawson 28 Anthony J. Williams 25 Reico Tutt 25 Shawn Austin 25 Rodney Oglesby 24 Jayson Foster 24 Anthony J. Williams I RETURNS - CAREER 118 Anthony J. Williams 97 Rodney Oglesby 73 Dexter Dawson 48 Darreion Robinson 48 Jayson Foster		PUN' 1. 2. 3. 4. 5. 6. 7. 8. 9. 10. PUN' 1. 2. 3. 4. 5.	143 Anthony Williams vs. Chattanooga T RETURN YARDS - SEASON 474 Anthony Williams 366 Dexter Dawson 347 Rodney Oglesby 282 Anthony Williams 280 Raja Andrews 276 Derek Keaton 271 Dexter Dawson 253 Corey Joyner 252 Melvin Bell 250 Jayson Foster T RETURN YARDS - CAREER 1,126 Anthony Williams 864 Dexter Dawson 767 Rodney Oglesby 509 Jayson Foster 408 Teddy Craft		(MIN 1. 2. 3. 4. 6. 7. 8. 9. 10. PUN (MIN 1. 2. 3. 4. 5. 6. 6.	15.94 Dexter Dawson (17-271)	2015
PUN1 1. 2. 3. 4. 5. 6. PUN1 1. 2. 3. 4. 5.	9 Dexter Dawson vs. VMI FRETURNS - SEASON 44 Anthony J. Williams 37 Brandon Rozzelle		PUN' 1. 2. 3. 4. 5. 6. 7. 8. 9. 10. PUN' 1. 2. 3. 4. 5. 6.	143 Anthony Williams vs. Chattanooga T RETURN YARDS - SEASON 474 Anthony Williams		(MIN 1. 2. 3. 4. 6. 7. 8. 9. 10. PUN (MIN 1. 2. 3. 4. 5. 6. 7. 7. 9. 10. 9. 10. 10. 10. 10. 10. 10. 10. 10. 10. 10	15.94 Dexter Dawson (17-271)	2015
PUN1 1. 2. 3. 4. 5. 6. PUN1 1. 2. 3. 4. 4.	9 Dexter Dawson vs. VMI FRETURNS - SEASON 44 Anthony J. Williams 37 Brandon Rozzelle 34 Rodney Oglesby 32 Dexter Dawson 28 Anthony J. Williams 25 Reico Tutt 25 Shawn Austin 25 Rodney Oglesby 24 Jayson Foster 24 Anthony J. Williams FRETURNS - CAREER 118 Anthony J. Williams 97 Rodney Oglesby 73 Dexter Dawson 48 Darreion Robinson 45 Jayson Foster 45 Brandon Rozelle 44 Tony Belser		PUN' 1. 2. 3. 4. 5. 6. 7. 8. 9. 10. PUN' 1. 2. 3. 4. 5. 6. 7.	143 Anthony Williams vs. Chattanooga T RETURN YARDS - SEASON 474 Anthony Williams		(MIN 1. 2. 3. 4. 6. 7. 8. 9. 10. PUN (MIN 1. 2. 3. 4. 5. 6. 7. 8. 9. 10.	15.94 Dexter Dawson (17-271)	2015
PUNT 1. 2. 3. 4. 5. 6. 9. PUNT 1. 2. 3. 4. 5. 7.	9 Dexter Dawson vs. VMI FRETURNS - SEASON 44 Anthony J. Williams 37 Brandon Rozzelle 34 Rodney Oglesby 32 Dexter Dawson 28 Anthony J. Williams 25 Reico Tutt 25 Shawn Austin 25 Rodney Oglesby 24 Jayson Foster 24 Anthony J. Williams FRETURNS - CAREER 118 Anthony J. Williams 97 Rodney Oglesby 73 Dexter Dawson 48 Darreion Robinson 45 Jayson Foster 45 Brandon Rozelle 44 Tony Belser 44 Teddy Craft		PUN' 1. 2. 3. 4. 5. 6. 7. 8. 9. 10. PUN' 1. 2. 3. 4. 5. 6. 7. 8.	143 Anthony Williams vs. Chattanooga T RETURN YARDS - SEASON 474 Anthony Williams		(MIN 1. 2. 3. 4. 6. 7. 8. 9. 10. PUN (MIN 1. 2. 3. 4. 5. 6. 7. 8. 9. 9. 10.	15.94 Dexter Dawson (17-271)	
PUNT 1. 2. 3. 4. 5. 6. 9. PUNT 1. 2. 3. 4. 5. 7.	9 Dexter Dawson vs. VMI FRETURNS - SEASON 44 Anthony J. Williams 37 Brandon Rozzelle 34 Rodney Oglesby 32 Dexter Dawson 28 Anthony J. Williams 25 Reico Tutt 25 Shawn Austin 25 Rodney Oglesby 24 Jayson Foster 24 Anthony J. Williams FRETURNS - CAREER 118 Anthony J. Williams 97 Rodney Oglesby 73 Dexter Dawson 48 Darreion Robinson 48 Jayson Foster 45 Jayson Foster 45 Brandon Rozelle 44 Tony Belser 44 Teddy Craft 40 Reico Tutt		PUN' 1. 2. 3. 4. 5. 6. 7. 8. 9. 10. PUN' 1. 2. 3. 4. 5. 6. 7.	143 Anthony Williams vs. Chattanooga T RETURN YARDS - SEASON 474 Anthony Williams 366 Dexter Dawson 347 Rodney Oglesby		(MIN 1. 2. 3. 4. 6. 7. 8. 9. 10. PUN (MIN 1. 2. 3. 4. 5. 6. 7. 8. 9. 10.	15.94 Dexter Dawson (17-271)	
PUNT 1. 2. 3. 4. 5. 6. 9. PUNT 1. 2. 3. 4. 5. 7.	9 Dexter Dawson vs. VMI FRETURNS - SEASON 44 Anthony J. Williams 37 Brandon Rozzelle 34 Rodney Oglesby 32 Dexter Dawson 28 Anthony J. Williams 25 Reico Tutt 25 Shawn Austin 25 Rodney Oglesby 24 Jayson Foster 24 Anthony J. Williams FRETURNS - CAREER 118 Anthony J. Williams 97 Rodney Oglesby 48 Darreion Robinson 48 Darreion Robinson 45 Jayson Foster 45 Brandon Rozelle 44 Tony Belser 44 Teddy Craft 40 Reico Tutt 36 Melvin Bell		PUN' 1. 2. 3. 4. 5. 6. 7. 8. 9. 10. PUN' 1. 2. 3. 4. 5. 6. 7. 8.	143 Anthony Williams vs. Chattanooga T RETURN YARDS - SEASON 474 Anthony Williams		(MIN 1. 2. 3. 4. 6. 7. 8. 9. 10. PUN (MIN 1. 2. 3. 4. 5. 6. 7. 8. 9. 10.	15.94 Dexter Dawson (17-271)	
PUNT 1. 2. 3. 4. 5. 6. 9. PUNT 1. 2. 3. 4. 5. 7.	9 Dexter Dawson vs. VMI FRETURNS - SEASON 44 Anthony J. Williams 37 Brandon Rozzelle 34 Rodney Oglesby 32 Dexter Dawson 28 Anthony J. Williams 25 Reico Tutt 25 Shawn Austin 25 Rodney Oglesby 24 Jayson Foster 24 Anthony J. Williams FRETURNS - CAREER 118 Anthony J. Williams 97 Rodney Oglesby 73 Dexter Dawson 48 Darreion Robinson 48 Jayson Foster 45 Jayson Foster 45 Brandon Rozelle 44 Tony Belser 44 Teddy Craft 40 Reico Tutt		PUN' 1. 2. 3. 4. 5. 6. 7. 8. 9. 10. PUN' 1. 2. 3. 4. 5. 6. 7. 8.	143 Anthony Williams vs. Chattanooga T RETURN YARDS - SEASON 474 Anthony Williams 366 Dexter Dawson 347 Rodney Oglesby		(MIN 1. 2. 3. 4. 6. 7. 8. 9. 10. PUN 1. 2. 3. 4. 5. 6. 7. 8. 9. 10. PUN 1. 2. 7. 8. 9. 10. PUN 1. 7. 8. 9. 10. PUN	15.94 Dexter Dawson (17-271)	2015
PUNT 1. 2. 3. 4. 5. 6. 9. PUNT 1. 2. 3. 4. 5. 7.	9 Dexter Dawson vs. VMI FRETURNS - SEASON 44 Anthony J. Williams 37 Brandon Rozzelle 34 Rodney Oglesby 32 Dexter Dawson 28 Anthony J. Williams 25 Reico Tutt 25 Shawn Austin 25 Rodney Oglesby 24 Jayson Foster 24 Anthony J. Williams FRETURNS - CAREER 118 Anthony J. Williams 97 Rodney Oglesby 48 Darreion Robinson 48 Darreion Robinson 45 Jayson Foster 45 Brandon Rozelle 44 Tony Belser 44 Teddy Craft 40 Reico Tutt 36 Melvin Bell		PUN' 1. 2. 3. 4. 5. 6. 7. 8. 9. 10. PUN' 1. 2. 3. 4. 5. 6. 7. 8.	143 Anthony Williams vs. Chattanooga T RETURN YARDS - SEASON 474 Anthony Williams 366 Dexter Dawson 347 Rodney Oglesby		(MIN 1. 2. 3. 4. 6. 7. 8. 9. 10. PUN (MIN 1. 2. 3. 4. 5. 6. 7. 8. 9. 10.	15.94 Dexter Dawson (17-271)	2015
PUNT 1. 2. 3. 4. 5. 6. 9. PUNT 1. 2. 3. 4. 5. 7.	9 Dexter Dawson vs. VMI FRETURNS - SEASON 44 Anthony J. Williams 37 Brandon Rozzelle 34 Rodney Oglesby 32 Dexter Dawson 28 Anthony J. Williams 25 Reico Tutt 25 Shawn Austin 25 Rodney Oglesby 24 Jayson Foster 24 Anthony J. Williams FRETURNS - CAREER 118 Anthony J. Williams 97 Rodney Oglesby 48 Darreion Robinson 48 Darreion Robinson 45 Jayson Foster 45 Brandon Rozelle 44 Tony Belser 44 Teddy Craft 40 Reico Tutt 36 Melvin Bell		PUN' 1. 2. 3. 4. 5. 6. 7. 8. 9. 10. PUN' 1. 2. 3. 4. 5. 6. 7. 8.	143 Anthony Williams vs. Chattanooga T RETURN YARDS - SEASON 474 Anthony Williams 366 Dexter Dawson 347 Rodney Oglesby		(MIN 1. 2. 3. 4. 6. 7. 8. 9. 10. PUN 1. 2. 3. 4. 9. 10. PUN 1. 1. 2. 10. PUN 1. 1. 10. PUN 1. 1. 10. PUN 1. 1. 10. PUN 1. 1. PUN 1. 1. 10. PUN 1. 1. 10. PUN 1. 1. 10. PUN 1. 1. 10. PUN 1. PUN	15.94 Dexter Dawson (17-271)	2015
PUNT 1. 2. 3. 4. 5. 6. 9. PUNT 1. 2. 3. 4. 5. 7.	9 Dexter Dawson vs. VMI FRETURNS - SEASON 44 Anthony J. Williams 37 Brandon Rozzelle 34 Rodney Oglesby 32 Dexter Dawson 28 Anthony J. Williams 25 Reico Tutt 25 Shawn Austin 25 Rodney Oglesby 24 Jayson Foster 24 Anthony J. Williams FRETURNS - CAREER 118 Anthony J. Williams 97 Rodney Oglesby 48 Darreion Robinson 48 Darreion Robinson 45 Jayson Foster 45 Brandon Rozelle 44 Tony Belser 44 Teddy Craft 40 Reico Tutt 36 Melvin Bell		PUN' 1. 2. 3. 4. 5. 6. 7. 8. 9. 10. PUN' 1. 2. 3. 4. 5. 6. 7. 8.	143 Anthony Williams vs. Chattanooga T RETURN YARDS - SEASON 474 Anthony Williams 366 Dexter Dawson 347 Rodney Oglesby		(MIN 1. 2. 3. 4. 6. 7. 8. 9. 10. PUN 1. 2. 3. 4. 9. 10. PUN 1. 1. 2. 10. PUN 1. 1. 10. PUN 1. 1. 10. PUN 1. 1. 10. PUN 1. 1. PUN 1. 1. 10. PUN 1. 1. 10. PUN 1. 1. 10. PUN 1. 1. 10. PUN 1. PUN	15.94 Dexter Dawson (17-271)	2015

 2.... Anthony Williams
 1999-02

 2.... Rodney Oglesby
 1988-91

BLOCK	(ED KICKS - SEASON	
1.	3 Aaron Whitaker	2003
	3 Larry Beard	2008
	3 David Young	2001
	3 Brent Russell	2009
5.	2Ironhead Gallon	2015
	2Ironhead Gallon	2014
	2Jonathan Battle	2013
	2Laron Scott	2011
	2 Tim Camp	2005
	2 Eric McIntire	2002
	2 David Young	2002
	2 Nate Gates	2000
	2 Voncellis Allen	1998
	2 Lavar Rainey	1999
BLOCK	(ED KICKS - CAREER	
1.	6 David Young	1999-02
2.	5 Brent Russell	2008-12
3.	4Ironhead Gallon	2012-
	4Larry Beard	2005-08
5.	3 Aaron Whitaker	2001-03
	3 Tim Camp	2005-08
7.	2Jonathan Battle	2012-14
	2Laron Scott	2009-11
	2 Roderick Tinsley	2008-11
	2John Mohring	
	2Robert Hadley	2001-04
	2Eric McIntire	
	2Johnathan Woodham	2001-03
	2Lavar Rainey	1996-00
	2 Nate Gates	
	2 Voncellies Allen	
	2 Earthwind Moreland	

ANNUAL LEADERS


YEAR	PLAYER (LONG)	POS	CL	ATT	YARDS	Y/C	TD	Y/G
2015	Matt Breida (87t)	RB	Jr.	203	1,608	7.9	17	123.7
2014	Matt Breida (88t)	RB	So.	171	1,485	8.7	17	123.8
2013	Jerick McKinnon (66t, 66)	RB/QB	Sr.	161	1,050	6.5	12	105.0
2012	Jerick McKinnon (87t)	RB/QB	Jr.	269	1,817	6.8	20	129.8
2011	Dominique Swope (82t)	RB	Fr	168	1,023	6.1	7	78.7
2010	Robert Brown (80t)	RB	Fr.	213	1,004	4.7	7	77.2
2009	Adam Urbano (45t)	RB	So.	141	622	4.4	6	56.5
2008	Antonio Henton (25t, 25, 25)	QB	So.	159	628	3.9	9	57.1
2007	Jayson Foster (82t)	QB	Sr.	261	1,844	7.1	24	167.6
2006	Chris Covington (75)	RB	So.	164	824	5.0	8	74.9
2005	Jermaine Austin (60t)	RB	Sr.	233	1,546	6.6	14	128.8
2004	Jermaine Austin (63t)	RB	Jr.	154	988	6.4	5	98.8
2003	Jermaine Austin (78t)	RB	So.	224	1,461	6.5	6	132.8
2002	Chaz Williams (71t)	RB	So.	290	1,422	4.9	*27	101.6
2001	Adrian Peterson (54)	RB	Sr.	261	1,459	5.6	18	132.6
2000	Adrian Peterson (49)	RB	Jr.	230	1,361	5.9	13	151.2
1999	Adrian Peterson (73t)	RB	So.	248	1,807	7.3	28	164.3
1998	Adrian Peterson (91t)	RB	RFr.	258	#1,932	7.5	25	175.6
1997	Roderick Russell (56t)	FB	Sr.	215	1,171	5.4	10	106.5
1996	Roderick Russell (69)	RB	Jr.	184	1,238	6.7	5	112.6
1995	Charles Bostick (45)	QB	Sr.	158	587	3.7	7	53.4
1994	Marlow Warthen (78t)	SB	Jr.	69	658	9.5	5	59.8
1993	James Williams (50t)	FB	Sr.	151	839	5.6	2	76.3
1992	James Williams (34)	FB	Jr.	157	737	4.7	3	67.0
1991	Lester Efford (34)	FB	Sr.	208	952	4.6	5	86.5
1990	Joe Ross (46)	FB	Sr.	199	868	4.4	13	78.9
1989	Joe Ross (62)	FB	Jr.	212	1,354	6.4	13	135.4
1988	Raymond Gross (48t, 48t)	QB	So.	194	772	4.0	4	70.2
1987	Joe Ross (75)	FB	Fr.	165	1,018	6.2	4	92.5
1986	Tracy Ham (55t)	QB	Sr.	207	1,048	5.1	18	95.3
1985	Ricky Harris (33t)	RB	Jr	111	825	7.4	5	75.0
1984	Tracy Ham (72)	QB	So.	148	707	4.8	5	64.3
1983	Melvin Bell (73t)	RB	So.	121	712	5.9	2	64.7

^{*}NCAA record for rushing touchdowns by a quarterback

#NCAA record for rushing yards by a freshman

PASSI	NG YARDS								
YEAR	PLAYER (LONG)	CL	ATT	COM	YARDS	PCT.	INT	TD	EFF
2015	Kevin Ellison (60t)	Jr.	89	40	597	44.9	5	4	104.89
2014	Kevin Ellison (68t)	So.	128	71	1001	55.5	3	5	129.36
2013	Kevin Ellison (58t)	RFr.	79	41	756	51.9	3	2	133.04
2012	Jerick McKinnon (75t)	Jr.	49	20	597	40.8	3	7	178.06
2011	Jaybo Shaw (63t)	Sr.	134	75	1,476	56.0	3	10	168.64
2010	Jaybo Shaw (63t)	Jr.	141	70	1,233	50.7	5	5	129.34
2009	Lee Chapple (46)	So.	360	233	1,774	64.7	14	8	105.67
2008	Antonio Henton (67)	So.	279	156	1,852	55.9	12	15	120.81
2007	Jayson Foster (81t)	Sr.	170	109	1,203	64.1	4	6	158.00
2006	Travis Clark (85t)	So.	283	147	1,808	51.9	4	8	112.11
2005	Jayson Foster (60)	So.	62	33	842	53.2	4	8	196.98
2004	Chaz Williams (64)	Sr.	115	59	1,178	51.3	2	13	171.18
2003	Trey Hunter (80t)	Jr.	53	26	535	49.1	6	4	137.11
2002	Chaz Williams (64)	So.	72	34	801	47.2	2	7	167.2
2001	J.R. Revere (69t)	Sr.	80	34	830	42.5	2	5	145.3
2000	J.R. Revere (70)	Jr.	138	71	1,247	51.4	7	11	143.51
1999	Greg Hill (73t)	Sr.	106	63	1,262	59.4	7	9	174.25
1998	Greg Hill (80t)	Jr.	119	70	1,193	58.8	7	6	147.9
1997	Greg Hill (62)	So.	100	48	654	48.0	7	5	105.44
1996	Kenny Robinson (52)	Jr.	156	86	1,130	55.1	7	2	111.2
1995	Kenny Robinson (55)	So.	104	67	741	64.4	3	5	134.37
1994	Kenny Robinson (61)	Fr.	104	51	706	49.0	3	0	100.29
1993	Joe Dupree (74	Jr.	78	26	542	33.3	4	6	106.83
1992	Charles Bostick (39)	Fr.	90	37	550	41.1	4	1	87.22
1991	Derrick McGrady (77)	Jr.	98	49	743	50.0	3	4	121.03
1990	Raymond Gross (64)	Sr,	189	108	1,534	57.1	6	8	132.94
1989	Raymond Gross (64)	Jr.	110	53	930	48.2	2	5	130.56
1988	Raymond Gross (67)	So.	119	62	861	52.1	5	3	112.79
1987	Raymond Gross (50)	Fr.	89	42	481	47.2	4	2	91.02
1986	Tracy Ham (75)	Sr.	177	98	1,772	55.4	10	9	144.94
1985	Tracy Ham (54)	Jr.	171	94	1,405	55.0	8	8	130.07
1984	Tracy Ham (47)	So.	220	109	1,694	49.5	13	12	120.41
1983	Tracy Ham (42)	Fr.	105	51	886	45.8	6	5	128.78

RECEIV	ING YARDS						
YEAR	PLAYER (LONG)	CL	REC.	YARDS	AVG.	TD	A/G
2015	BJ Johnson (36)	Jr.	15	249	16.6	0	27.7
2014	BJ Johnson (68t)	So.	23	312	13.6	3	26.0
2013	BJ Johnson (45)	RFr	12	216	18.0	0	19.6
2012	Zach Walker (75t)	So.	9	343	38.1	3	24.5
2011	Johnathan Bryant (57)	So.	13	355	27.3	2	25.4
2010	J.J. Wilcox (63t)	So.	22	551	25.0	3	36.7
2009	Jamere Valentine (49)	Fr.	51	487	9.5	4	44.3
2008	Raja Andrews (55)	Sr.	64	873	13.6	5	87.3
2007	Raja Andrews (48)	Jr.	38	388	10.2	3	35.3
2006	Reggie McCutchen (62)	Sr.	24	374	15.6	0	34.0
2005	Teddy Craft (82)	Jr.	10	319	31.9	5	31.9
2004	Teddy Craft (52)	So.	20	482	24.1	7	48.2
2003	Teddy Craft (47)	Fr.	15	289	19.3	1	26.3
2002	Carl Kearney (79t)	Jr.	15	287	19.1	1	20.5
2001	Derrick Owens (69t)	Jr.	11	400	36.4	3	44.4
2000	Chris Johnson (70)	Sr.	29	673	23.2	8	61.2
1999	Chris Johnson (57)	Jr.	24	414	17.3	4	37.6
1998	Corey Joyner (80t)	Sr.	24	494	20.6	3	44.9
1997	Corey Joyner (68)	Jr.	31	595	19.2	7	54.2
1996	Maurice Bing (47)	Sr.	39	541	13.9	2	49.2
1995	Maurice Bing (56)	Jr.	25	342	13.7	2	31.1
1994	Dexter Dawson (55)	Jr.	25	306	12.2	0	27.8
1993	Dexter Dawson (74t)	So.	13	295	22.7	3	26.8
1992	Shafton Fraley (37)	So.	12	211	17.6	0	19.2
1991	Terrence Sorrell (44t)	Jr.	24	409	17.3	3	37.1
1990	Terrence Sorrell (64)	So.	20	445	22.3	3	40.4
1989	Donnie Allen (41t)	Sr.	18	300	16.7	2	33.3
1988	Tony Belser (55)	Sr.	25	412	16.5	3	41.2
1987	Tony Belser (64)	Jr.	35	561	16.0	4	62.3
1986	Frank Johnson (73)	So.	26	582	22.4	2	52.9
1985	Monty Sharpe (45)	Jr.	20	368	18.4	5	36.8
1984	Monty Sharpe (54)	So.	30	654	21.8	5	72.6
1983	Monty Sharne (47)	Fr.	23	444	19.3	4	55.5



ANNUAL LEADERS

YEAR	PLAYER	PLAYS	RUSH	REC	PR	KR	IR	TOTAL	Y/G
2015	Matt Breida	206	1608	6	-	-	-	1614	124.2
2014	Matt Breida	181	1485	97	-	24	-	1606	133.8
2013	Jerick McKinnon	167	1050	23	-	33	-	1106	110.6
2012	Jerick McKinnon	270	1817	15	-	-	-	1832	130.9
2011	Dominique Swope	174	1023	17	78	-	-	1118	86.0
2010	Laron Scott	50	-	-	-	1161	75	1236	82.4
2009	Adam Urbano	186	622	315	-	-	-	937	85.2
2008	Raja Andrews	90	13	873	280	89	-	1255	125.5
2007	Jayson Foster	285	1844	65	133	38	-	2080	189.1
2006	Jayson Foster	112	346	368	250	323	-	1287	117.0
2005	Jermaine Austin	234	1546	4	-	-	-	1550	129.2
2004	Jermaine Austin	226	988	15	-	-	-	1003	100.3
2003	Jermaine Austin	225	1461	8	-	-	-	1469	133.5
2002	Chaz Williams	229	1187	-	-	-	-	1187	107.9
2001	Adrian Peterson	265	1459	12	-	-	-	1471	133.7
2000	Adrian Peterson	232	1361	17	-	-	-	1378	153.1
1999	Adrian Peterson	257	1,807	163	-	-	-	1970	179.1
1998	Adrian Peterson	262	1932	33	-	-	-	1965	178.6
1997	Roderick Russell	223	1171	90	-	-	-	1261	114.6
1996	Roderick Russell	193	1238	80	-	5	-	1323	120.3
1995	Dexter Dawson	105	334	262	271	389	-	1256	125.6
1994	Marlow Warthen	101	658	195	24	252	-	1129	102.6
1993	Chris Wright	85	461	66	-	350	-	877	79.7
1992	James Williams	159	737	1	-	23	-	761	69.2
1991	Lester Efford	208	952	-	-	-	-	952	86.5
1990	Karl Miller	103	284	396	-	570	-	1250	113.6
1989	Joe Ross	215	1354	58	-	-	-	1412	141.2
1988	Karl Miller	62	249	128	-	495	-	872	79.3
1987	Joe Ross	169	1018	-13	-	-	-	1015	101.5
1986	Tracy Ham	207	1048	-	-	-	-	1048	95.3
1985	Ricky Harris	138	825	125	-	53	-	1003	91.2
1984	Melvin Bell	92	565	142	252	416	-	1375	125.0
1983	Melvin Bell	143	712	-	-	490	-	1202	109.3

YEAR	PLAYER	POS	CL	TD	FG	PAT	2PT	PTS
2015	Matt Breida	RB	Jr.	17	-	-	-	102
2014	Matt Breida	RB	So.	18	-	-	-	108
2013	Jerick McKinnon	RB/QB	Sr.	12	-	-	-	72
2012	Jerick McKinnon	QB	Jr.	20	-	-	1	122
2011	Adrian Mora	PK	Sr.	-	12-14	62-64	-	98
2010	Adrian Mora	PK	Jr.	-	19-21	45-45	-	102
2009	Adrian Mora	PK	So.	-	16-22	19-19	-	67
2008	Adrian Mora	PK	Fr.	-	10-12	31-31	0	61
2007	Jayson Foster	QB	Sr.	24	-	-	-	144
2006	Jayson Foster	WR	Jr.	9	-	-	1	56
2005	Jayson Foster	QB	So.	21	-	-	-	126
2004	Chaz Williams	QB	Sr.	25	-	-	0-1	152
2003	Sean Holland	PK	Jr.	-	13-17	36-38	-	75
2002	Chaz Williams	QB	So.	27	-	-	0-1	162
2001	Adrian Peterson	RB	Sr.	18	-	-	1-1	110
2000	Adrian Peterson	RB	Jr.	14	-	-	-	84
1999	Adrian Peterson	RB	So.	29	-	-	-	174
1998	Adrian Peterson	RB	r-Fr.	26	-	-	-	156
1997	Greg Hill	QB	So.	14	-	-	0-2	84
1996	Kenny Robinson	QB	Jr.	14	-	-	-	84
1995	Eric Meng	PK	So.	-	9-16	33-34	-	60
1994	Reed Haley	PK	Sr.	-	11-20	42-43	-	75
1993	Reed Haley	PK	Jr.	-	15-21	40-40	-	85
1992	Charles Bostick	QB	So.	9	-	-	-	54
1991	David Cool	PK	Sr.	-	14-17	25-28	-	67
1990	Joe Ross	RB	Sr.	14	-	-	-	84
1989	Ernest Thompson	RB	Sr.	18	-	-	-	108
1988	Ernest Thompson	RB	Jr.	19	-	-	1	116
1987	Tim Foley	PK	Sr.	-	17-22	25-26	-	76
1986	Tracy Ham	QB	Sr.	18	-	-	1	110
1985	Tim Foley	PK	So.	-	16-17	33-33	-	81
1984	Gerald Harris	RB	So.	17	-	-	-	102
1983	Gerald Harris	RB	Fr.	10	-	-	4	68

	OFFENSE								
YEAR	PLAYER	CL	PLAYS	RUN	PASS	TOTAL	TD	Y/G	Y/P
2015	Matt Breida	Jr.	203	1608	-	1608	17	123.7	7.92
2014	Kevin Ellison	So.	300	1096	1001	2097	17	174.8	6.99
2013	Kevin Ellison	r-Fr.	206	886	756	1642	10	149.3	7.97
2012	Jerick McKinnon	Jr.	318	1817	597	2414	20	172.4	7.59
2011	Jaybo Shaw	Sr.	302	420	1476	1896	24	135.4	6.27
2010	Jaybo Shaw	Jr.	349	514	1233	1747	21	116.5	5.00
2009	Lee Chapple	So.	438	-80	1774	1694	10	154.0	3.86
2008	Antonio Henton	So.	438	628	1852	2480	24	225.5	5.67
2007	Jayson Foster	Sr.	431	1844	1203	3047	30	277.0	7.06
2006	Travis Clark	So.	311	18	1808	1826	8	166.0	5.87
2005	Jayson Foster	So.	301	1481	842	2323	21	193.6	7.71
2004	Chaz Williams	Sr.	294	737	1178	1915	25	147.3	6.51
2003	Jermaine Austin	So.	224	1461	-	1461	6	132.8	6.52
2002	Chaz Williams	So.	301	1187	801	1988	21	180.7	6.60
2001	J.R. Revere	Sr.	233	802	830	1632	14	163.2	7.00
2000	J.R. Revere	Jr.	323	730	1247	1977	12	179.7	6.12
1999	Greg Hill	Sr.	258	1084	1262	2346	25	213.3	9.09
1998	Greg Hill	Jr.	321	1061	1193	2254	22	204.9	7.02
1997	Greg Hill	So.	260	898	654	1552	19	141.1	5.96
1996	Kenny Robinson	Jr.	349	508	1130	1638	16	148.9	4.69
1995	Kenny Robinson	So.	198	319	741	1060	11	132.5	5.35
1994	Kenny Robinson	Fr.	258	399	706	1105	11	100.45	4.28
1993	Joe Dupree	Jr.	211	298	542	840	11	76.36	3.98
1992	Charles Bostick	So.	277	575	550	1125	10	102.27	4.06
1991	Lester Efford	Sr.	208	952	-	952	5	86.5	4.57
1990	Raymond Gross	Sr.	376	216	1534	1750	11	159.1	4.65
1989	Raymond Gross	Jr.	294	773	930	1703	10	154.8	5.79
1988	Raymond Gross	So.	313	772	861	1633	7	148.5	5.21
1987	Joe Ross	Fr.	165	1018	-	1018	4	127.3	6.16
1986	Tracy Ham	Sr.	384	1048	1772	2820	27	256.4	7.34
1985	Tracy Ham	Jr.	327	751	1405	2156	17	196.0	6.59
1984	Tracy Ham	So.	368	707	1694	2401	17	218.3	6.52
1983	Tracy Ham	Fr.	236	706	886	1592	16	176.9	6.74



YEAR 2015 2014 2013	GOALS								RETURNS				,		
2014	PLAYER	CL	FGM	FGA	PCT.	LG	BL	YEAR	PLAYER	CL.	RET	YARDS	AVG.	TD	LG
	Alex Hanks	Sr.	8	10	80.0	40	0	2015	Derek Keaton	Sr.	18	276	15.3	0	72
2013	Alex Hanks	Jr.	10	14	71.4	45	0	2014	Tray Butler	Sr.	15	90	6.0	0	21
	Younghoe Koo	Fr.	5	6	83.3	49	0	2013	Brandan Thomas	Jr.	19	133	7.0	0	42
2012	Alex Hanks	Fr.	7	17	41.2	48	3	2012	Darreion Robinson	Sr.	22	128	5.8	0	37
2011	Adrian Mora	Sr.	12	14	85.7	49	1	2011	Darreion Robinson	Jr.	10	87	8.7	1	46t
2010	Adrian Mora	Jr.	19	21	90.5	45	0	2010	Darreion Robinson	So.	16	91	5.7	0	29
2009	Adrian Mora	So.	16	22	72.7	50	1	2009	Ronnie Wiggins	Sr.	11	54	4.9	0	*15
2008	Adrian Mora	Fr.	10	12	83.3	42	0	2008	Raja Andrews	Sr.	20	280	14.0	1	84t_
2007	Jesse Hartley	Jr.	17	24	70.8	54	0	2007	Jayson Foster	Sr.	17	133	7.8	0	17
2006	Patrick Bolen	So.	6	11	54.5	39	0	2006	Jayson Foster	Jr.	24	250	10.4	1	78t
2005	Jonathan Dudley	Jr.	4	8	50.0	37	0	2005	Teddy Craft	Jr.	13	81	6.2	0	23
2004	Jonathan Dudley	So.	9	9	1.000	47	0	2004	Teddy Craft	So.	17	193	11.4	1	53t
2003	Sean Holland	Jr.	13	17	76.5	38	0	2003	Lewis Barr	So.	21	197	9.4	0	85
2002	Scott Shelton	Sr.	11	17	64.7	51	0	2002	Ant Williams	Sr.	44	474	10.8	1	87t
2001	Scott Shelton	Jr.	12	19	63.2	45	0	2001	Ant Williams	Jr.	28	282	10.1	11	74
2000	Rob Bironas	Sr.	7	13	53.8	45	0	2000	Ant Williams	So.	13	177	13.6	0	34
1999	Chris Chambers	Sr.	6	14	42.9	57	0	1999	Ant Williams	r-Fr.	24	210	8.8	0	23
1998	Chris Chambers	Jr.	12	14	85.7	45	1	1998	Corey Joyner	Sr.	17	253	14.9	1	64t
1997	Eric Meng	Sr.	12	14	85.7	49	0	1997	Recio Tutt	So.	25	179	7.2	0	52
1996	Chris Chambers	Fr.	1	1	1.000	34		1996	Recio Tutt	Fr.	15	53	3.5	0	22
1995	Eric Meng	So.	9	16	56.3	40		1995	Dexter Dawson	Sr.	17	271	15.9	1	85t
1994	Reed Haley	Sr.	11	20	55.0	51		1994	Dexter Dawson	Jr.	22	211	9.6	0	23
199 4 1993	Reed Haley	Jr.	15	21	71.4	53	<u>-</u>	1993	Dexter Dawson	So.	32	366	11.4	0	57
1993	Reed Haley	So.	10	16	62.5	53		1992	Brandon Rozzelle	Jr.	37	201	5.4	0	41
						53		1991	Rodney Oglesby	Sr.	20	155	7.8	1	51t
1991	David Cool Mike Dowis	Sr. Sr.	14 12	17 15	82.4 80.0	*40		1990	Rodney Oglesby	Jr.	33	215	6.5	0	29
1990								1989	Rodney Oglesby	So.	34	370	10.9	1	69t
1989	Mike Dowis	Jr.	9	11	81.8	40		1988	Rodney Oglesby	Fr.	25	161	6.4	0	20
1988	Mike Dowis	So.	8	10	80.0	40		1987	Tony Belser	Jr.	22	148	6.7	0	46
1987	Tim Foley	Sr.	17	22	77.3	63		1986	Tony Belser	So.	18	136	7.5	0	41
1986	Tim Foley	Jr.	10	11	90.9	47		1985	Nay Young	So.	18	201	11.2	0	44
1985	Tim Foley	So.	16	17	94.1	54		1984	Melvin Bell	Jr.	18	252	14.0	1	76t
1984	Tim Foley	Fr.	7	12	58.3	44	_	1983	Melvin Bell	So.	19	132	6.9	0	- 701
1983	David Simmons	Fr.	8	9	88.9	44			nt return that season was 41 yar				0.7	U	
*long mad	de that season for Eagles was 4	14 twice by Da	vid Cool					long pun	it return that season was 41 yar	us by Laivii 300	LL UII IIIS UI	II y r n			
PUNTII	NG							KICK RI	ETURNS						
YEAR	PLAYER	CL	PUNTS	YARDS	AVG. TB	FC 120	LG	YEAR	PLAYER	CI.	RET	YDS	AVG	TD	LG
2015	Ryan Nowicki	Sr.	33	1355	41.1 3	12 13	50	2015	Derek Keaton	Sr.	36	934	25.9	0	48
2014	Ryan Nowicki	Jr.	34	1366	40.2 2	16 16	60	2013	Derek Keaton	Sr.	16	445	27.8	0	60
2013	Ryan Nowicki	So.	19	818	43.1 2	6 5	57	2014	Matt Breida	Fr.	13	266	20.5	0	43
2012	Luke Cherry	Jr.	45	1688	37.5 1	12 14	54								
2012	Charlie Edwards	Sr.	30	1263	42.1 4	13 8	52	2012	J.J. Wilcox	Sr.	31 34	780	25.2	0	57
2011	Charlie Edwards	Jr.	56	2298	41.0 3	24 19	62	2011	Laron Scott	Sr.		1040	30.6	2	99t
								2010	Laron Scott	Jr.	44	1161	26.4	0	76
2009	Charlie Edwards	So.	61	2417	39.6 4	18 18	68	2009	Darrell Pasco	Sr.	19	455	23.9	0	47
2008	Charlie Edwards	Fr	48	1918	40.0 5	6 14	59	2008	Darrell Pasco	Jr.	20	453	22.6	0	45
2007	Daniel Jordan	Sr.	50	2012	40.2 3	8 16	62	2007	Raja Andrews	Jr.	21	443	21.1	0	
2006	Daniel Jordan	Jr.	62	2540	41.0 11	8 18	58	2006							46
2005	Daniel Jordan								Maurice Maynard	Jr.	14	298	21.3	0	46 57
	Daniel Jordan	So.	33	1305	39.5 2	6 7	69	2005	Maurice Maynard Teddy Craft		14 19	345	21.3 18.2	0	46
2004			34	1396	41.1 2	6 7 2 9	69 68		Maurice Maynard	Jr.	14				46 57
2004	Sean Holland	So.						2005	Maurice Maynard Teddy Craft	Jr. Jr.	14 19	345	18.2	0	46 57 43
		So. Fr.	34	1396	41.1 2	2 9	68	2005 2004	Maurice Maynard Teddy Craft Roger King	Jr. Jr. Fr.	14 19 13	345 240	18.2 18.5	0	46 57 43 43
2004 2003	Sean Holland	So. Fr. Jr.	34 38	1396 1427	41.1 2 37.6 3	2 9 5 6	68 58	2005 2004 2003	Maurice Maynard Teddy Craft Roger King Lewis Barr Ant Williams	Jr. Jr. Fr. So.	14 19 13 20	345 240 598	18.2 18.5 29.9	0 0 0	46 57 43 43 62
2004 2003 2002 2001	Sean Holland Scott Shelton	So. Fr. Jr. Sr.	34 38 51	1396 1427 1903	41.1 2 37.6 3 37.3 5	2 9 5 6 9 23 6 12	68 58 56	2005 2004 2003 2002 2001	Maurice Maynard Teddy Craft Roger King Lewis Barr Ant Williams Kevin Davis	Jr. Jr. Fr. So. Sr. r-Fr.	14 19 13 20 18 9	345 240 598 470 159	18.2 18.5 29.9 26.1 17.7	0 0 0 1	46 57 43 43 62 93t 30
2004 2003 2002 2001 2000	Sean Holland Scott Shelton Scott Shelton Scott Shelton	So. Fr. Jr. Sr. Jr.	34 38 51 38	1396 1427 1903 1527 1224	41.1 2 37.6 3 37.3 5 40.2 5 37.1 5	2 9 5 6 9 23 6 12 5 15	68 58 56 61 56	2005 2004 2003 2002 2001 2000	Maurice Maynard Teddy Craft Roger King Lewis Barr Ant Williams Kevin Davis Ant Williams	Jr. Jr. Fr. So. Sr. r-Fr. So.	14 19 13 20 18 9	345 240 598 470 159 160	18.2 18.5 29.9 26.1 17.7 7.3	0 0 0 1 0	46 57 43 43 62 93t 30 20
2004 2003 2002 2001 2000 999	Sean Holland Scott Shelton Scott Shelton Scott Shelton Scott Shelton	So. Fr. Jr. Sr. Jr. So. Fr.	34 38 51 38 33 16	1396 1427 1903 1527 1224 682	41.1 2 37.6 3 37.3 5 40.2 5 37.1 5 42.7 1	2 9 5 6 9 23 6 12 5 15 2 5	68 58 56 61 56 57	2005 2004 2003 2002 2001 2000 1999	Maurice Maynard Teddy Craft Roger King Lewis Barr Ant Williams Kevin Davis Ant Williams Ant Williams	Jr. Jr. Fr. So. Sr. r-Fr. So. r-Fr.	14 19 13 20 18 9 22	345 240 598 470 159 160 210	18.2 18.5 29.9 26.1 17.7 7.3 21	0 0 0 1 0 0 0	46 57 43 43 62 93t 30 20
2004 2003 2002 2001 2000 999 998	Sean Holland Scott Shelton Scott Shelton Scott Shelton Scott Shelton Scott Shelton Kenny Worob	So. Fr. Jr. Sr. Jr. So. Fr. So.	34 38 51 38 33 16 32	1396 1427 1903 1527 1224 682 1229	41.1 2 37.6 3 37.3 5 40.2 5 37.1 5 42.7 1 38.4 4	2 9 5 6 9 23 6 12 5 15 2 5 6 2	68 58 56 61 56 57 52	2005 2004 2003 2002 2001 2000 1999 1998	Maurice Maynard Teddy Craft Roger King Lewis Barr Ant Williams Kevin Davis Ant Williams Ant Williams Corey Joyner	Jr. Jr. Fr. So. Sr. r-Fr. So. r-Fr. Sr.	14 19 13 20 18 9 22 10	345 240 598 470 159 160 210 295	18.2 18.5 29.9 26.1 17.7 7.3 21 26.8	0 0 0 1 0 0 0	46 57 43 43 62 93t 30 20 50
2004 2003 2002 2001 2000 999 998 997	Sean Holland Scott Shelton Scott Shelton Scott Shelton Scott Shelton Scott Shelton Kenny Worob Kenny Worob	So. Fr. Jr. Sr. Jr. So. Fr. Jr. Jr.	34 38 51 38 33 16 32 48	1396 1427 1903 1527 1224 682 1229 1915	41.1 2 37.6 3 37.3 5 40.2 5 37.1 5 42.7 1 38.4 4 39.9 1	2 9 5 6 9 23 6 12 5 15 2 5 6 2 8 16	68 58 56 61 56 57 52	2005 2004 2003 2002 2001 2000 1999 1998 1997	Maurice Maynard Teddy Craft Roger King Lewis Barr Ant Williams Kevin Davis Ant Williams Ant Williams Corey Joyner James Banks	Jr. Jr. Fr. So. Sr. r-Fr. So. r-Fr. So. sr. Sr. So.	14 19 13 20 18 9 22 10 11	345 240 598 470 159 160 210 295 335	18.2 18.5 29.9 26.1 17.7 7.3 21 26.8 27.9	0 0 0 1 0 0 0 0	46 57 43 43 62 93t 30 20 50 40
2004 2003 2002 2001 2000 999 998 997 996	Sean Holland Scott Shelton Scott Shelton Scott Shelton Scott Shelton Scott Shelton Kenny Worob Kenny Worob Kenny Worob	So. Fr. Jr. Sr. Jr. So. Fr. Jr. So. Fr. So. Fr. Sr. Jr.	34 38 51 38 33 16 32 48 48	1396 1427 1903 1527 1224 682 1229 1915 1820	41.1 2 37.6 3 37.3 5 40.2 5 37.1 5 42.7 1 38.4 4 39.9 1 37.9 -	2 9 5 6 9 23 6 12 5 15 2 5 6 2 8 16 - 11	68 58 56 61 56 57 52 54 60	2005 2004 2003 2002 2001 2000 1999 1998 1997 1996	Maurice Maynard Teddy Craft Roger King Lewis Barr Ant Williams Kevin Davis Ant Williams Corey Joyner James Banks Recio Tutt	Jr. Jr. Fr. So. Sr. r-Fr. So. r-Fr. Sr. Fr.	14 19 13 20 18 9 22 10 11 12	345 240 598 470 159 160 210 295 335 290	18.2 18.5 29.9 26.1 17.7 7.3 21 26.8 27.9 20.7	0 0 0 1 0 0 0 0 0	46 57 43 43 62 93t 30 20 50 40 94t
2004 2003 2002 2001 2000 999 998 997 996 995	Sean Holland Scott Shelton Scott Shelton Scott Shelton Scott Shelton Scott Shelton Kenny Worob Kenny Worob Kenny Worob Kenny Worob	So. Fr. Jr. Sr. Jr. So. Fr. Jr. So. Fr. Sr. Fr. Fr. Fr. Fr.	34 38 51 38 33 16 32 48 48	1396 1427 1903 1527 1224 682 1229 1915 1820 1339	41.1 2 37.6 3 37.3 5 40.2 5 37.1 5 42.7 1 38.4 4 39.9 1 37.9 - 39.4 -	2 9 5 6 9 23 6 12 5 15 2 5 6 2 8 16 - 11 - 8	58 56 61 56 57 52 54 60	2005 2004 2003 2002 2001 2000 1999 1998 1997 1996 1995	Maurice Maynard Teddy Craft Roger King Lewis Barr Ant Williams Kevin Davis Ant Williams Corey Joyner James Banks Recio Tutt Dexter Dawson	Jr. Jr. Fr. So. Sr. r-Fr. So. r-Fr. Sr. Sr. Sr.	14 19 13 20 18 9 22 10 11 12 14	345 240 598 470 159 160 210 295 335 290 389	18.2 18.5 29.9 26.1 17.7 7.3 21 26.8 27.9 20.7 25.9	0 0 0 1 0 0 0 0 0 0	46 57 43 43 62 93t 30 20 50 40 94t 34
004 0003 0002 0001 0000 999 998 997 996 995	Sean Holland Scott Shelton Scott Shelton Scott Shelton Scott Shelton Kenny Worob Kenny Worob Kenny Worob Kenny Worob Kenny Worob Eric Smith	So. Fr. Jr. Sr. Jr. So. Fr. Sr. Fr. Sr. Sr. Sr. Sr. Sr. Sr.	34 38 51 38 33 16 32 48 48 34	1396 1427 1903 1527 1224 682 1229 1915 1820 1339 2182	41.1 2 37.6 3 37.3 5 40.2 5 37.1 5 42.7 1 38.4 4 39.9 1 37.9 - 39.4 - 39.7 -	2 9 5 6 9 23 6 12 5 15 2 5 6 2 8 16 - 11 - 8 - 13	58 56 61 56 57 52 54 60 75 60	2005 2004 2003 2002 2001 2000 1999 1998 1997 1996 1995 1994	Maurice Maynard Teddy Craft Roger King Lewis Barr Ant Williams Kevin Davis Ant Williams Corey Joyner James Banks Recio Tutt Dexter Dawson Chris Wright	Jr. Jr. Fr. So. Sr. r-Fr. So. r-Fr. Sr. Sr. Sr. Sr. Sr.	14 19 13 20 18 9 22 10 11 12 14 15	345 240 598 470 159 160 210 295 335 290 389 327	18.2 18.5 29.9 26.1 17.7 7.3 21 26.8 27.9 20.7 25.9	0 0 0 1 0 0 0 0 0 0 1 1 0	46 57 43 43 62 93t 30 20 50 40 94t 34 55
2004 2003 2002 2001 2000 1999 1998 1997 1996 1995 1994	Sean Holland Scott Shelton Scott Shelton Scott Shelton Scott Shelton Kenny Worob Kenny Worob Kenny Worob Kenny Worob Kenny Worob Eric Smith Bill Thatcher	So. Fr. Jr. Sr. Jr. So. Fr. St. Jr. So. Fr. St. Jr. So. Fr. St. St.	34 38 51 38 33 16 32 48 48 34 55	1396 1427 1903 1527 1224 682 1229 1915 1820 1339 2182 2287	41.1 2 37.6 3 37.3 5 40.2 5 37.1 5 42.7 1 38.4 4 39.9 1 37.9 - 39.4 - 39.7 - 39.4 -	2 9 5 6 9 23 6 12 5 15 2 5 6 2 8 16 - 11 - 8 - 13	58 56 61 56 57 52 54 60 75 60	2005 2004 2003 2002 2001 2000 1999 1998 1997 1996 1995 1994 1993	Maurice Maynard Teddy Craft Roger King Lewis Barr Ant Williams Kevin Davis Ant Williams Corey Joyner James Banks Recio Tutt Dexter Dawson Chris Wright	Jr. Jr. Fr. So. Sr. r-Fr. So. r-Fr. Sr. Sr. Fr. Sr. Jr.	14 19 13 20 18 9 22 10 11 12 14 15 19	345 240 598 470 159 160 210 295 335 290 389 327 350	18.2 18.5 29.9 26.1 17.7 7.3 21 26.8 27.9 20.7 25.9 17.2 21.9	0 0 0 1 0 0 0 0 0 1 0 0	46 57 43 43 62 93t 30 20 50 40 94t 34 55 47
2004 2003 2002 2001 2000 999 998 997 996 995 994 993	Sean Holland Scott Shelton Scott Shelton Scott Shelton Scott Shelton Scott Shelton Kenny Worob Kenny Worob Kenny Worob Kenny Worob Eric Smith Bill Thatcher Bill Thatcher	\$0. Fr. Jr. \$r. Jr. \$0. Fr. \$1. \$50. Fr. \$51. Jr. \$50. Fr. \$51. Jr. \$50. Fr. \$51. Jr. \$51. Jr. \$51. Jr. \$51.	34 38 51 38 33 16 32 48 48 34 55 58	1396 1427 1903 1527 1224 682 1229 1915 1820 1339 2182 2287 2551	41.1 2 37.6 3 37.3 5 40.2 5 37.1 5 42.7 1 38.4 4 39.9 1 37.9 - 39.4 - 39.7 - 39.4 - 37.0 -	2 9 5 6 9 23 6 12 5 15 2 5 6 2 8 16 - 11 - 8 - 13 - 14 - 19	68 58 56 61 56 57 52 54 60 75 60 59	2005 2004 2003 2002 2001 2000 1999 1998 1997 1996 1995 1994 1993 1992	Maurice Maynard Teddy Craft Roger King Lewis Barr Ant Williams Kevin Davis Ant Williams Corey Joyner James Banks Recio Tutt Dexter Dawson Chris Wright Chris Wright	Jr. Jr. Fr. So. Sr. r-Fr. So. r-Fr. Sr. Sr. Fr. Sr. Sr. Sr. Sr. Sr. Sr. Sr. Sr.	14 19 13 20 18 9 22 10 11 12 14 15 19 16	345 240 598 470 159 160 210 295 335 290 389 327 350 410	18.2 18.5 29.9 26.1 17.7 7.3 21 26.8 27.9 20.7 25.9 17.2 21.9 27.3	0 0 0 1 0 0 0 0 0 0 0 0 0 0 0 0 0 0	46 57 43 43 62 93t 30 20 50 40 94t 34 55 47 38
2004 2003 2002 2001 2000 999 998 997 996 995 994 993 992	Sean Holland Scott Shelton Scott Shelton Scott Shelton Scott Shelton Kenny Worob Kenny Worob Kenny Worob Kenny Worob Eric Smith Bill Thatcher Don Norton	\$0. Fr. Jr. \$r. Jr. \$0. Fr. \$1. \$50. Fr. \$51. Jr. \$50. Fr. \$51. Jr. \$50. Fr. \$51. Jr. \$51. \$51.	34 38 51 38 33 16 32 48 48 34 55 58 69	1396 1427 1903 1527 1224 682 1229 1915 1820 1339 2182 2287 2551	41.1 2 37.6 3 37.3 5 40.2 5 37.1 5 42.7 1 38.4 4 39.9 1 37.9 - 39.4 - 39.7 - 39.4 - 37.0 - 40.8 -	2 9 5 6 9 23 6 12 5 15 2 5 6 2 8 16 - 11 - 8 - 13 - 14 - 19	68 58 56 61 56 57 52 54 60 75 60 59 49 63	2005 2004 2003 2002 2001 2000 1999 1998 1997 1996 1995 1994 1993	Maurice Maynard Teddy Craft Roger King Lewis Barr Ant Williams Kevin Davis Ant Williams Corey Joyner James Banks Recio Tutt Dexter Dawson Chris Wright Chris Wright Chris Wright Chris Wright	Jr. Jr. Fr. So. Sr. r-Fr. So. r-Fr. Sr. Sr. Fr. Sr. Sr. Fr. Sr. Fr. Fr. Fr. Fr. Fr. Fr. Fr. Fr. Fr. F	14 19 13 20 18 9 22 10 11 12 14 15 19 16 15	345 240 598 470 159 160 210 295 335 290 389 327 350 410	18.2 18.5 29.9 26.1 17.7 7.3 21 26.8 27.9 20.7 25.9 17.2 21.9 27.3 19.1	0 0 0 1 0 0 0 0 0 1 0 0	46 57 43 43 62 93t 30 20 50 40 94t 34 55 47 38 94t 37
2004 2003 2002 2001 2000 999 998 997 996 995 994 993 992	Sean Holland Scott Shelton Scott Shelton Scott Shelton Scott Shelton Scott Shelton Kenny Worob Kenny Worob Kenny Worob Kenny Worob Eric Smith Bill Thatcher Bill Thatcher	\$0. Fr. Jr. \$r. Jr. \$0. Fr. \$1. \$50. Fr. \$51. Jr. \$50. Fr. \$51. Jr. \$50. Fr. \$51. Jr. \$51. Jr. \$51. Jr. \$51.	34 38 51 38 33 16 32 48 48 34 55 58 69 73 75	1396 1427 1903 1527 1224 682 1229 1915 1820 1339 2182 2287 2551 2980 2968	41.1 2 37.6 3 37.3 5 40.2 5 37.1 5 42.7 1 38.4 4 39.9 1 37.9 - 39.4 - 39.7 - 39.4 - 39.6 -	2 9 5 6 9 23 6 12 5 15 2 5 6 2 8 16 - 11 - 8 - 13 - 14 - 19 - 17 - 15	68 58 56 61 56 57 52 54 60 75 60 59	2005 2004 2003 2002 2001 2000 1999 1998 1997 1996 1995 1994 1993 1992	Maurice Maynard Teddy Craft Roger King Lewis Barr Ant Williams Kevin Davis Ant Williams Corey Joyner James Banks Recio Tutt Dexter Dawson Chris Wright Chris Wright	Jr. Jr. Fr. So. Sr. r-Fr. So. r-Fr. Sr. Sr. Fr. Sr. Sr. Sr. Sr. Sr. Sr. Sr. Sr.	14 19 13 20 18 9 22 10 11 12 14 15 19 16	345 240 598 470 159 160 210 295 335 290 389 327 350 410	18.2 18.5 29.9 26.1 17.7 7.3 21 26.8 27.9 20.7 25.9 17.2 21.9 27.3	0 0 0 1 0 0 0 0 0 0 0 0 0 0 0 0 0 0	46 57 43 43 62 93t 30 20 50 40 94t 34 55 47 38
2004 2003 2002 2001 2000 999 998 997 996 995 994 993 992 991	Sean Holland Scott Shelton Scott Shelton Scott Shelton Scott Shelton Kenny Worob Kenny Worob Kenny Worob Kenny Worob Eric Smith Bill Thatcher Don Norton	\$0. Fr. Jr. \$r. Jr. \$0. Fr. \$1. \$50. Fr. \$51. Jr. \$50. Fr. \$51. Jr. \$50. Fr. \$51. Jr. \$51. \$51.	34 38 51 38 33 16 32 48 48 34 55 58 69	1396 1427 1903 1527 1224 682 1229 1915 1820 1339 2182 2287 2551	41.1 2 37.6 3 37.3 5 40.2 5 37.1 5 42.7 1 38.4 4 39.9 1 37.9 - 39.4 - 39.7 - 39.4 - 37.0 - 40.8 - 39.6 -	2 9 5 6 9 23 6 12 5 15 2 5 6 2 8 16 - 11 - 8 - 13 - 14 - 19	68 58 56 61 56 57 52 54 60 75 60 59 49 63	2005 2004 2003 2002 2001 2000 1999 1998 1997 1996 1995 1994 1993 1992 1991	Maurice Maynard Teddy Craft Roger King Lewis Barr Ant Williams Kevin Davis Ant Williams Corey Joyner James Banks Recio Tutt Dexter Dawson Chris Wright Chris Wright Chris Wright Chris Wright	Jr. Jr. Fr. So. Sr. r-Fr. So. r-Fr. Sr. Sr. Fr. Sr. Sr. Fr. Sr. Fr. Fr. Fr. Fr. Fr. Fr. Fr. Fr. Fr. F	14 19 13 20 18 9 22 10 11 12 14 15 19 16 15	345 240 598 470 159 160 210 295 335 290 389 327 350 410	18.2 18.5 29.9 26.1 17.7 7.3 21 26.8 27.9 20.7 25.9 17.2 21.9 27.3 19.1	0 0 0 1 0 0 0 0 0 0 0 0 0 0 0 0 0 0 0	46 57 43 43 62 93t 30 20 50 40 94t 34 55 47 38 94t 37
0004 0003 0002 0001 0000 999 998 997 996 995 994 993 992 991 990 989	Sean Holland Scott Shelton Scott Shelton Scott Shelton Scott Shelton Kenny Worob Kenny Worob Kenny Worob Kenny Worob Eric Smith Bill Thatcher Don Norton Terry Harvin	\$0. Fr. Jr. \$r. Jr. \$0. Fr. \$1. \$50. Fr. \$51. Jr. \$50. Fr. \$51. Jr. \$50. Fr. \$51. \$51. \$51. \$51. \$51.	34 38 51 38 33 16 32 48 48 34 55 58 69 73 75	1396 1427 1903 1527 1224 682 1229 1915 1820 1339 2182 2287 2551 2980 2968	41.1 2 37.6 3 37.3 5 40.2 5 37.1 5 42.7 1 38.4 4 39.9 1 37.9 - 39.4 - 39.7 - 39.4 - 39.6 -	2 9 5 6 9 23 6 12 5 15 2 5 6 2 8 16 - 11 - 8 - 13 - 14 - 19 - 17 - 15	68 58 56 61 56 57 52 54 60 75 60 59 49 63 62	2005 2004 2003 2002 2001 2000 1999 1998 1997 1996 1995 1994 1993 1992 1991 1990	Maurice Maynard Teddy Craft Roger King Lewis Barr Ant Williams Kevin Davis Ant Williams Corey Joyner James Banks Recio Tutt Dexter Dawson Chris Wright Chris Wright Chris Wright Karl Miller	Jr. Jr. Fr. So. Sr. r-Fr. So. r-Fr. Sr. Sr. Fr. Sr. Sr. Sr. Sr. Sr. Sr. Sr. Sr. Sr. S	14 19 13 20 18 9 22 10 11 12 14 15 19 16 15 18 25	345 240 598 470 159 160 210 295 335 290 389 327 350 410 343 570	18.2 18.5 29.9 26.1 17.7 7.3 21 26.8 27.9 20.7 25.9 17.2 21.9 27.3 19.1 22.8	0 0 0 1 0 0 0 0 0 1 0 0 0 0 0 0 0 0 0 0	46 57 43 43 62 93t 30 20 50 40 94t 34 55 47 38 94t 37 51
2004 2003 2002 2001 2000 999 998 997 996 995 994	Sean Holland Scott Shelton Scott Shelton Scott Shelton Scott Shelton Kenny Worob Kenny Worob Kenny Worob Kenny Worob Eric Smith Bill Thatcher Don Norton Terry Harvin	\$0. Fr. Jr. \$0. Jr. \$0. Fr. \$0. Fr. \$1. \$50. Fr. \$51. Jt. \$50. Fr. \$51. \$51. \$51. Jt. \$51. \$51. \$51. \$51. \$51. \$51. \$51. \$51. \$51. \$51.	34 38 51 38 33 16 32 48 48 34 55 58 69 73 75 41	1396 1427 1903 1527 1224 682 1229 1915 1820 1339 2182 2287 2551 2980 2968 1492	41.1 2 37.6 3 37.3 5 40.2 5 37.1 5 42.7 1 38.4 4 39.9 1 37.9 - 39.4 - 39.7 - 39.4 - 39.6 - 36.4 -	2 9 5 6 9 23 6 12 5 15 2 5 6 2 8 16 - 11 - 8 - 13 - 14 - 19 - 17 - 15 - 15	68 58 56 61 56 57 52 54 60 75 60 59 49 63 62 51	2005 2004 2003 2002 2001 2000 1999 1998 1997 1996 1995 1994 1993 1992 1991 1990 1989 1988	Maurice Maynard Teddy Craft Roger King Lewis Barr Ant Williams Kevin Davis Ant Williams Corey Joyner James Banks Recio Tutt Dexter Dawson Chris Wright Chris Wright Chris Wright Karl Miller Karl Miller Karl Miller	Jr. Jr. Fr. So. Sr. r-Fr. So. r-Fr. Sr. Sr. Fr. Sr. Sr. Jr. So. Fr. Sr. Sr. Jr. So.	14 19 13 20 18 9 22 10 11 12 14 15 19 16 15 18 25 17	345 240 598 470 159 160 210 295 335 290 389 327 350 410 343 570 321	18.2 18.5 29.9 26.1 17.7 7.3 21 26.8 27.9 20.7 25.9 17.2 21.9 27.3 19.1 22.8 18.9 22.5	0 0 0 1 0 0 0 0 0 1 0 0 0 0 0 0 0 0 0 0	46 57 43 43 62 93t 30 20 50 40 94t 34 55 47 38 94t 37 51 41
0004 0003 0002 0001 0000 9999 9998 9997 9996 9995 9994 9993 9992 9991 9990 9988 9988 9987	Sean Holland Scott Shelton Scott Shelton Scott Shelton Scott Shelton Kenny Worob Kenny Worob Kenny Worob Eric Smith Bill Thatcher Bill Thatcher Don Norton Terry Harvin Terry Harvin Terry Harvin	\$0. Fr. Jr. \$0. Jr. \$0. Fr. \$1. \$50. Fr. \$51. Jr. \$50. Fr. \$51. \$51. \$51. \$51. \$51. \$51. \$51. \$51	34 38 51 38 33 16 32 48 48 34 55 58 69 73 75 41 43 32	1396 1427 1903 1527 1224 682 1229 1915 1820 2182 2287 2551 2980 2968 1492 1598	41.1 2 37.6 3 37.3 5 40.2 5 37.1 5 42.7 1 38.4 4 39.9 1 37.9 - 39.4 - 39.7 - 39.4 - 39.6 - 36.4 - 37.2 - 39.0 -	2 9 5 6 9 23 6 12 5 15 2 5 6 2 8 16 - 11 - 8 - 13 - 14 - 19 - 17 - 15 - 15	68 58 56 61 56 57 52 54 60 59 49 63 62 51 60 66	2005 2004 2003 2002 2001 2000 1999 1998 1997 1996 1995 1994 1993 1992 1991 1990 1989 1988 1987	Maurice Maynard Teddy Craft Roger King Lewis Barr Ant Williams Kevin Davis Ant Williams Corey Joyner James Banks Recio Tutt Dexter Dawson Chris Wright Chris Wright Chris Wright Karl Miller Karl Miller Karl Miller Darren Chandler	Jr. Jr. Jr. Fr. So. Sr. r-Fr. So. r-Fr. Sr. Sr. Fr. Sr. Sr. Jr. So. Fr. Sr. Jr.	14 19 13 20 18 9 22 10 11 12 14 15 19 16 15 18 25 17 22	345 240 598 470 159 160 210 295 335 290 389 327 350 410 343 570 321 495 253	18.2 18.5 29.9 26.1 17.7 7.3 21 26.8 27.9 20.7 25.9 27.2 21.9 27.3 19.1 22.8 18.9 22.5 16.9	0 0 0 1 0 0 0 0 0 1 0 0 0 0 0 0 0 0 0 0	46 57 43 43 62 93t 30 20 50 40 94t 34 55 47 38 94t 37 51 41 42
2004 2003 2002 2000 2000 2000 2000 2000	Sean Holland Scott Shelton Scott Shelton Scott Shelton Scott Shelton Scott Shelton Kenny Worob Kenny Worob Kenny Worob Eric Smith Bill Thatcher Bill Thatcher Don Norton Terry Harvin Terry Harvin	\$0. Fr. Jr. \$c.	34 38 51 38 33 16 32 48 48 34 55 58 69 73 75 41	1396 1427 1903 1527 1224 682 1229 1915 1820 1339 2182 2287 2551 2980 2968 1492 1598	41.1 2 37.6 3 37.3 5 40.2 5 37.1 5 42.7 1 38.4 4 39.9 1 37.9 - 39.4 - 39.7 - 39.4 - 39.6 - 36.4 - 37.2 - 39.0 -	2 9 5 6 9 23 6 12 5 15 2 5 6 2 8 16 - 11 - 8 - 13 - 14 - 19 - 17 - 15 - 15	68 58 56 61 56 57 52 54 60 75 60 59 49 63 62 51 60	2005 2004 2003 2002 2001 2000 1999 1998 1997 1996 1995 1994 1993 1992 1991 1990 1989 1988	Maurice Maynard Teddy Craft Roger King Lewis Barr Ant Williams Kevin Davis Ant Williams Corey Joyner James Banks Recio Tutt Dexter Dawson Chris Wright Chris Wright Chris Wright Karl Miller Karl Miller Karl Miller	Jr. Jr. Fr. So. Sr. r-Fr. So. r-Fr. Sr. Sr. Fr. Sr. Sr. Jr. So. Fr. Sr. Sr. Jr. So.	14 19 13 20 18 9 22 10 11 12 14 15 19 16 15 18 25 17	345 240 598 470 159 160 210 295 335 290 389 327 350 410 343 570 321	18.2 18.5 29.9 26.1 17.7 7.3 21 26.8 27.9 20.7 25.9 17.2 21.9 27.3 19.1 22.8 18.9 22.5	0 0 0 1 0 0 0 0 0 1 0 0 0 0 0 0 0 0 0 0	46 57 43 43 62 93t 30 20 50 40 94t 34 55 47 38 94t 37 51 41

Fr.

So.

26

40

962

1505

35.6

37.6

62

55

1984

1983

Melvin Bell

Melvin Bell

David Simmons

Brit Barker

1984

1983

416

490

17

22

So.

24.5

22.3

ANNUAL LEADERS

TACKI YEAR	LES Player	POS	CL	UA-A	TOTAL	TACKI YEAR	ES FOR LOSS PLAYER	POS	CL	TFL	YDS	SACKS YEAR	PLAYER	POS	CL	SACKS	YDS
2015	Antwione Williams	LB	Sr.	48-59		2015	Antwione Williams	LB	Sr.	10.5	37	2015	A. Williams/B. Dawson	ru3		4.0	22/36
2014	Edwin Jackson	LB	Sr.	58-42		2013	Antwione Williams	LB	Sr.	8.0	29	2013	Ryan George	DE	r-Fr.	3.5	30
2013	Edwin Jackson	LB	Jr.	52-40		2013	Kyle Oehlbeck	LB	Sr.	9.0	27	2013	Jonathan Battle	DT	So.	3.0	15
2012	John Stevenson	LB	Sr.	52-51	103	2012	Dion DuBose	DE	Sr.	11.0	58	2012	DuBose/Mention			6.5	45/44
2011	Deion Stanley	DB	r-Fr.	59-27	86	2011	Brent Russell	NT	Jr.	16.5	72	2011	Brent Russell	NT	Jr.	6.5	40
2010	Josh Rowe	LB	Jr.	56-48		2010	Brent Russell	NT	So.	18.5	96	2010	Brent Russell	NT	So.	8	60
2009	Dion DuBose	LB	So.	47-38		2009	Russell /Wylie			11.0	52/49	2009	Brent Russell	NT	r-Fr.	6	46
2008	Quentin Taylor	LB	Sr.	49-49		2008	Dakota Walker	LB	Sr.	17.5	81	2008	Dakota Walker	LB	Sr.	8.5	66
2007	Chris Covington	DB	Jr.	46-21	67	2007	Dakota Walker	LB	Jr.	8.0	37	2007	Larry Beard	DE	Jr.	4.0	29
2006	John Mohring John Mohring	LB	Sr.	61-32		2006	John Mohring	LB	Sr.	14.0	31	2006	Branden Daniel	DE	So.	4.5	20
2005 2004	Derrick Butler	LB LB	Jr. Sr.	55-57 43-25		2005 2004	John Mohring Eric Hadley	LB DT	Jr. Sr.	13.0 12.0	35 32	2005 2004	Charrod Taylor Mohring /Jude	DT	Jr.	3.5 4.0	33/39
2004	Derrick Butler	LB	Jr	41-36		2004	Eric Hadley	DT	Jr.	14.5	62	2004	Eric Hadley	DT	Jr.	5.0	33/39
2002	Joe Scott	LB	Sr.	68-48		2003	Freddy Pesqueira	DT	Sr.	19.0	55	2003	Freddy Pesqueira	DT	Sr.	7.0	29
2001	Joe Scott	LB	Jr.	72-40		2001	Freddy Pesqueira	DT	Jr.	12.5	33	2001	Victor Cabral	DT	r-Fr.	3	15
2000	Freddy Pesqueira	DT	So.	42-45		2000	Jamar Jones	LB	Jr.	13	41	2000	Freddy Pesqueira	DE	So.	5.5	22
1999	Jason Neese	LB	So.	49-30		1999	Voncellies Allen	DT	Sr.	22	45	1999	Freddy Pesqueira	DE	Fr.	5.0	28
1998	Arkee Thompson	SS	Fr.	55-54		1998	Eric Davis	DE	Sr.	21	96	1998	Eric Davis	DE	Sr.	11	60
1997	James Dickerson	SS	So.	65-56	121	1997	Eric Davis	DE	Jr.	17	74	1997	Voncellies Allen	DT	So.	5.5	38
1996	Edward Thomas	DE	Sr.	86-44	130	1996	Lee Brooks	DT	Sr.	15	38	1996	Edward Thomas	DE	Sr.	15.0	
1995	Chad Nighbert	LB	So.	52-45		1995	Lee Brooks	DT	Jr.	7	14	1995	Edward Thomas	DE	Jr.	8	
1994	Paul Carroll	LB	Sr.	71-56		1994	Michael Morris	DE	Sr.	6		1994	Michael Morris	DE	Sr.	7	
1993	Paul Carroll	LB	Jr.	57-45		1993	Alex Mash	DT	Sr.	11		1993	Alex Mash	DT	Sr.	10.5	
1992	Paul Carroll	LB	So.	59-48		1992	Alex Mash	DT	Jr.	8	-	1992	R. Johnson	DE		6	
1991	Paul Sikkelee	LB	Sr.	61-47	108	1991	Alex Mash	DT	So.	7		1991	Alex Mash	DT	So.	7.0	
1990	Mike West	LB	Sr.	73-60		1990	4 tied			4	-	1990	Steve Bussolletti	DE	Jr.	8.0	
1989	Darrell Hendrix	LB	Sr.	70-23		1989	Giff Smith	DE	Jr.	12		1989	Steve Bussolletti	DE	So.	10.0	
1988	Darrell Hendrix	LB	Jr.	69-28		1988	Giff Smith	DE	So.	12.5		1988	Darren Alford	DE	Sr.	15.5	
1987 1986	Flint Matthews Robert Underwood	LB	Sr.	65-30 70-30		1987	n/a					1987	James Carter Donnie Allen	DG DG	So. Sr.	7 5	
1900		LB DG	Jr. Sr.	70-30	117	1986 1985	n/a n/a					1986 1985	Richardson/Jenkins	νu	5 each		
1005					11/	1 1900	II/d					1900	KICHATUSOH/JEHKIHS				
1985	Jessie Jenkins Charles Carper											109/	Roau Brown	I R	Cr	5	
1984 1983	Charles Carper Theoria Ward	LB DG	Jr. Jr.	77-29		1984 1983	n/a n/a					1984 1983	Beau Brown n/a	LB	Sr.	5	
1984 1983	Charles Carper	LB DG POS	Jr. Jr.	77-29	106	1984 1983	n/a		POS CB	CL Sr.	PBU	1983		LB POS	Sr.	FR 2	YDS
1984 1983 INTER YEAR	Charles Carper Theoria Ward RCEPTIONS PLAYER	LB DG POS	Jr. Jr. CL II Sr. Jr.	77-29 NT YDS 6 51 3 153	106 89 AVG TD	1984 1983 PASS YEAR	n/a n/a BREAKUPS PLAYER		CB	CL Sr. Sr.		1983 FUMBL YEAR	n/a E RECOVERIES PLAYER			FR	
1984 1983 INTER YEAR 2015 2014 2013	Charles Carper Theoria Ward RCEPTIONS PLAYER Antonio Glover Matt Dobson Deion Stanley	LB DG POS S S S	Jr. Jr. CL II Sr. Jr.	77-29 NT YDS 6 51 3 153 3 15	106 89 AVG TD 8.5 0	1984 1983 PASS YEAR 2015 2014 2013	n/a n/a BREAKUPS PLAYER Caleb Williams Nick Wright Lavelle Westbrooks		СВ	Sr.	11 8 7	1983 FUMBL YEAR 2015 2014 2013	n/a E RECOVERIES PLAYER N. Govan/R. Jones Rayquan Sam Jackson/Hardee	POS	α	FR 2 3 1	YDS
1984 1983 INTER YEAR 2015 2014 2013 2012	Charles Carper Theoria Ward RCEPTIONS PLAYER Antonio Glover Matt Dobson Deion Stanley Westbrooks/Cooper/W	LB DG POS S S S	Jr. Jr. CL II Sr. Jr.	77-29 NT YDS 6 51 3 153 3 15 2	106 89 AVG TD 8.5 0 51.0 2	1984 1983 PASS YEAR 2015 2014 2013 2012	n/a n/a BREAKUPS PLAYER Caleb Williams Nick Wright Lavelle Westbrooks Wilcox/Westbooks/Coo	oper	CB CB	Sr. Sr. Sr.	11 8 7 7	1983 FUMBL YEAR 2015 2014 2013 2012	n/a E RECOVERIES PLAYER N. Govan/R. Jones Rayquan Sam Jackson/Hardee DuBose/Stevenson	POS	α	FR 2 3 1 2	YDS
1984 1983 INTEF YEAR 2015 2014 2013 2012 2011	Charles Carper Theoria Ward RCEPTIONS PLAYER Antonio Glover Matt Dobson Deion Stanley Westbrooks/Cooper/W Presume/Scott	POS S S S Vilcox	Jr. Jr. CL II Sr. Jr. Jr.	77-29 - NT YDS 6 51 3 153 3 15 2 3	106 89 AVG TD 8.5 0 51.0 2 5.0 0	1984 1983 PASS YEAR 2015 2014 2013 2012 2011	n/a n/a RREAKUPS PLAYER Caleb Williams Nick Wright Lavelle Westbrooks Wilcox/Westbooks/Coo	oper	CB CB CB	Sr. Sr. Sr. Sr.	11 8 7 7 18	FUMBL YEAR 2015 2014 2013 2012 2011	n/a E RECOVERIES PLAYER N. Govan/R. Jones Rayquan Sam Jackson/Hardee DuBose/Stevenson Six Tied	POS CB	CL Jr.	FR 2 3 1 2 1	YDS 0
1984 1983 INTEF YEAR 2015 2014 2013 2012 2011 2010	Charles Carper Theoria Ward RCEPTIONS PLAYER Antonio Glover Matt Dobson Deion Stanley Westbrooks/Cooper/W Presume/Scott Laron Scott	POS S S S Vilcox	Jr. Jr. CL II Sr. Jr. Jr. Jr.	77-29 NT YDS 6 51 3 153 3 15 2 3 6 75	106 89 AVG TD 8.5 0 51.0 2 5.0 0	PASS YEAR 2015 2014 2013 2012 2011 2010	n/a n/a n/a BREAKUPS PLAYER Caleb Williams Nick Wright Lavelle Westbrooks Wilcox/Westbooks/Coo Laron Scott Laron Scott	oper	CB CB CB CB	Sr. Sr. Sr. Sr. Jr.	11 8 7 7 7 18 10	FUMBL YEAR 2015 2014 2013 2012 2011 2010	n/a E RECOVERIES PLAYER N. Govan/R. Jones Rayquan Sam Jackson/Hardee DuBose/Stevenson Six Tied E.J. Webb	POS CB	Jr.	FR 2 3 1 2 1 3	YDS 0
1984 1983 INTEF YEAR 2015 2014 2013 2012 2011 2010 2009	Charles Carper Theoria Ward RCEPTIONS PLAYER Antonio Glover Matt Dobson Deion Stanley Westbrooks/Cooper/W Presume/Scott Laron Scott Laron Scott	POS S S S Vilcox CB	Jr. Jr. Sr. Jr. Jr. Jr. So.	77-29 NT YDS 6 51 3 153 3 15 2 3 6 75 3 15	106 89 AVG TD 8.5 0 51.0 2 5.0 0	PASS YEAR 2015 2014 2013 2012 2011 2009	n/a n/a n/a BREAKUPS PLAYER Caleb Williams Nick Wright Lavelle Westbrooks Wilcox/Westbooks/Coo Laron Scott Laron Scott Darius Eubanks	oper	CB CB CB CB LB	Sr. Sr. Sr. Sr. Jr. So.	11 8 7 7 18 10 8	FUMBL YEAR 2015 2014 2013 2012 2011 2010 2009	n/a E RECOVERIES PLAYER N. Govan/R. Jones Rayquan Sam Jackson/Hardee DuBose/Stevenson Six Tied E.J. Webb Markeith Wylie	POS CB LB DL	Jr. Sr. Sr.	FR 2 3 1 2 1 3 3 3	YDS 0
1984 1983 INTEF YEAR 2015 2014 2013 2012 2011 2010 2009 2008	Charles Carper Theoria Ward RCEPTIONS PLAYER Antonio Glover Matt Dobson Deion Stanley Westbrooks/Cooper/W Presume/Scott Laron Scott Laron Scott R. Wiggins	POS S S S Vilcox CB DB	Jr. Jr. Sr. Jr. Jr. Jr. So. Jr.	77-29 NT YDS 6 51 3 153 3 15 2 3 6 75 3 15 3 37	106 89 AVG TD 8.5 0 51.0 2 5.0 0 12.5 1 5.0 1 12.3 0	PASS YEAR 2015 2014 2013 2012 2010 2009 2008	n/a n/a n/a BREAKUPS PLAYER Caleb Williams Nick Wright Lavelle Westbrooks Wilcox/Westbooks/Coo Laron Scott Laron Scott Darius Eubanks Carson Hill	oper	CB CB CB CB CB DB	Sr. Sr. Sr. Sr. Sr. Sr. Jr. So. Jr.	11 8 7 7 18 10 8	FUMBL YEAR 2015 2014 2013 2012 2011 2010 2009 2008	n/a E RECOVERIES PLAYER N. Govan/R. Jones Rayquan Sam Jackson/Hardee DuBose/Stevenson Six Tied E.J. Webb Markeith Wylie J.B. Shippy	POS CB LB DL LB	Jr. Sr. Sr. Fr.	FR 2 3 1 1 2 1 3 3 3 2	YDS 0
1984 1983 INTEF YEAR 2015 2014 2013 2012 2011 2010 2009 2008 2007	Charles Carper Theoria Ward RCEPTIONS PLAYER Antonio Glover Matt Dobson Deion Stanley Westbrooks/Cooper/W Presume/Scott Laron Scott Laron Scott R. Wiggins C. Covington	POS S S S Viicox CB CB DB DB	Jr. CL II Sr. Jr. Jr. So. Jr. Jr.	77-29 NT YDS 6 51 3 153 3 15 2 3 6 75 3 15 3 37 4 91	106 89 89 8.5 0 51.0 2 5.0 0 12.5 1 5.0 1 12.3 0 22.8 0	PASS YEAR 2015 2014 2013 2010 2009 2008 2007	n/a n/a n/a BREAKUPS PLAYER Caleb Williams Nick Wright Lavelle Westbrooks Wilcox/Westbooks/Coo Laron Scott Laron Scott Darius Eubanks Carson Hill Brandon Jackson	oper	CB CB CB CB CB DB	Sr. Sr. Sr. Sr. Jr. So. Jr. Jr	11 8 7 7 18 10 8 10	FUMBL YEAR 2015 2014 2013 2012 2011 2010 2009 2008 2007	n/a E RECOVERIES PLAYER N. Govan/R. Jones Rayquan Sam Jackson/Hardee DuBose/Stevenson Six Tied E.J. Webb Markeith Wylie J.B. Shippy Larry Beard	POS CB LB DL	Jr. Sr. Sr.	FR 2 3 1 2 1 3 3 3 2 3	YDS
1984 1983 INTEF YEAR 2015 2014 2013 2012 2011 2010 2009 2008 2007 2006	Charles Carper Theoria Ward RCEPTIONS PLAYER Antonio Glover Matt Dobson Deion Stanley Westbrooks/Cooper/W Presume/Scott Laron Scott Laron Scott R. Wiggins C. Covington B. Jackson	POS S S S Vilcox CB CB DB DB	Jr. Jr. CL II Sr. Jr. Jr. Jr. Jr. So. Jr. So.	77-29 NT YDS 6 51 3 153 3 15 2 3 6 75 3 15 3 37 4 91 5 17	106 89 8.5 0 51.0 2 5.0 0 12.5 1 5.0 1 12.3 0 22.8 0 3.4 0	PASS YEAR 2015 2014 2010 2009 2008 2007 2006	n/a n/a n/a BREAKUPS PLAYER Caleb Williams Nick Wright Lavelle Westbrooks Wilcox/Westbooks/Coo Laron Scott Laron Scott Darius Eubanks Carson Hill Brandon Jackson Brandon Jackson	oper	CB CB CB CB CB CB DB DB DB	Sr. Sr. Sr. Sr. Jr. So. Jr. Jr. So.	11 8 7 7 18 10 8 10 11 4	FUMBL YEAR 2015 2014 2013 2012 2011 2010 2009 2008 2007 2006	n/a E RECOVERIES PLAYER N. Govan/R. Jones Rayquan Sam Jackson/Hardee DuBose/Stevenson Six Tied E.J. Webb Markeith Wylie J.B. Shippy Larry Beard Wiggins/Daniel	POS CB LB DL LB	Jr. Sr. Sr. Fr.	FR 2 3 1 2 1 3 3 2 2 3 2 2	YDS 0
1984 1983 INTEF YEAR 2015 2014 2013 2012 2011 2010 2009 2008 2007 2006 2005	Charles Carper Theoria Ward RCEPTIONS PLAYER Antonio Glover Matt Dobson Deion Stanley Westbrooks/Cooper/W Presume/Scott Laron Scott Laron Scott R. Wiggins C. Covington B. Jackson A.J. Bryant	POS S S S S S Wilcox CB CB DB DB DB FS	Jr. Jr. CL II Sr. Jr. Jr. Jr. So. Jr. Jr. So. Sr. So. Sr.	77-29 NT YDS 6 51 3 153 3 15 2 3 6 75 3 15 3 37 4 91 5 17 4 95	106 89 8.5 0 51.0 2 5.0 0 12.5 1 5.0 1 12.3 0 22.8 0 3.4 0 23.8	PASS YEAR 2015 2014 2010 2009 2008 2007 2006 2005	n/a n/a n/a BREAKUPS PLAYER Caleb Williams Nick Wright Lavelle Westbrooks Wilcox/Westbooks/Coo Laron Scott Laron Scott Darius Eubanks Carson Hill Brandon Jackson Brandon Jackson Lewis Barr	oper	CB CB CB CB CB DB	Sr. Sr. Sr. Sr. Jr. So. Jr. Jr	11 8 7 7 18 10 8 10 11 4 6	FUMBL YEAR 2015 2014 2013 2012 2011 2010 2009 2008 2007 2006 2005	n/a E RECOVERIES PLAYER N. Govan/R. Jones Rayquan Sam Jackson/Hardee DuBose/Stevenson Six Tied E.J. Webb Markeith Wylie J.B. Shippy Larry Beard Wiggins/Daniel Bynum/Reddick/Taylor	POS CB LB DL LB DE	Sr. Sr. Fr. Jr.	FR 2 3 1 2 1 3 3 3 2 2 2 2	YDS
1984 1983 INTEF YEAR 2015 2014 2013 2012 2011 2010 2009 2008 2007 2006 2005 2004	Charles Carper Theoria Ward RCEPTIONS PLAYER Antonio Glover Matt Dobson Deino Stanley Westbrooks/Cooper/W Presume/Scott Laron Scott Laron Scott R. Wiggins C. Covington B. Jackson A.J. Bryant	POS S S S S S Wilcox CB CB DB DB DB FS	Jr. Jr. CL II Sr. Jr. Jr. Jr. Jr. So. Jr. So.	77-29 NT YDS 6 51 3 153 3 15 2 3 6 75 3 15 3 37 4 91 5 17	106 89 8.5 0 51.0 2 5.0 0 12.5 1 5.0 1 12.3 0 22.8 0 3.4 0	PASS YEAR 2015 2014 2010 2009 2008 2007 2006 2005 2004	n/a n/a n/a REAKUPS PLAYER Caleb Williams Nick Wright Lavelle Westbrooks Wilcox/Westbooks/Coo Laron Scott Laron Scott Darius Eubanks Carson Hill Brandon Jackson Brandon Jackson Lewis Barr Bryant/Muhammed	oper	CB CB CB CB CB DB DB DB CB	Sr. Sr. Sr. Sr. Jr. So. Jr. Jr. So.	11 8 7 7 18 10 8 10 11 4	FUMBL YEAR 2015 2014 2013 2012 2011 2010 2009 2008 2007 2006 2005 2004	n/a E RECOVERIES PLAYER N. Govan/R. Jones Rayquan Sam Jackson/Hardee DuBose/Stevenson Six Tied E.J. Webb Markeith Wylie J.B. Shippy Larry Beard Wiggins/Daniel Bynum/Reddick/Taylor John Mohring	POS CB LB DL LB	Sr. Sr. Fr. Jr.	FR 2 3 1 2 1 3 3 2 2 3 2 2	YDS 0 0 0 0 0 29
1984 1983 INTEF YEAR 2015 2014 2013 2012 2011 2010 2009 2008 2007 2006 2005	Charles Carper Theoria Ward RCEPTIONS PLAYER Antonio Glover Matt Dobson Deion Stanley Westbrooks/Cooper/W Presume/Scott Laron Scott Laron Scott R. Wiggins C. Covington B. Jackson A.J. Bryant	POS S S S S S Wilcox CB CB DB DB DB FS	Jr. Jr. CL II Sr. Jr. Jr. Jr. So. Jr. Jr. So. Sr. So. Sr.	77-29 NT YDS 6 51 3 153 3 15 2 3 6 75 3 15 3 37 4 91 5 17 4 95 6 165	106 89 8.5 0 51.0 2 5.0 0 12.5 1 5.0 1 12.3 0 22.8 0 3.4 0 23.8	PASS YEAR 2015 2014 2010 2009 2008 2007 2006 2005	n/a n/a n/a BREAKUPS PLAYER Caleb Williams Nick Wright Lavelle Westbrooks Wilcox/Westbooks/Coo Laron Scott Laron Scott Darius Eubanks Carson Hill Brandon Jackson Brandon Jackson Lewis Barr	oper	CB CB CB CB CB CB DB DB DB	Sr. Sr. Sr. Sr. Jr. So. Jr. So. Sr.	11 8 7 7 18 10 8 10 11 4 6 4	FUMBL YEAR 2015 2014 2013 2012 2011 2010 2009 2008 2007 2006 2005	n/a E RECOVERIES PLAYER N. Govan/R. Jones Rayquan Sam Jackson/Hardee DuBose/Stevenson Six Tied E.J. Webb Markeith Wylie J.B. Shippy Larry Beard Wiggins/Daniel Bynum/Reddick/Taylor	POS CB LB DL LB DE	Sr. Sr. Fr. Jr.	FR 2 3 1 1 2 1 1 3 3 3 2 2 2 2 2	YDS 0 0 0 0 0 29
1984 1983 INTEF YEAR 2015 2014 2013 2012 2011 2010 2009 2008 2007 2006 2005 2004 2003	Charles Carper Theoria Ward RCEPTIONS PLAYER Antonio Glover Matt Dobson Deino Stanley Westbrooks/Cooper/W Presume/Scott Laron Scott Laron Scott R. Wiggins C. Covington B. Jackson A.J. Bryant McBride/Muhammad	POS S S S S S Wilcox CB CB DB DB DB FS	Jr. Jr. CL II Sr. Jr. Jr. Jr. So. Jr. Jr. So. Sr. So. Sr.	77-29 NT YDS 6 51 3 153 3 15 2 3 6 75 3 15 3 37 4 91 5 17 4 95 6 165 3	106 89 8.5 0 51.0 2 5.0 0 12.5 1 5.0 1 12.3 0 22.8 0 3.4 0 23.8	PASS YEAR 2015 2014 2013 2010 2009 2008 2007 2006 2005 2004 2003	n/a n/a n/a n/a BREAKUPS PLAYER Caleb Williams Nick Wright Lavelle Westbrooks Wilcox/Westbooks/Coo Laron Scott Laron Scott Darius Eubanks Carson Hill Brandon Jackson Brandon Jackson Lewis Barr Bryant/Muhammed Aaron Whitaker	oper	CB CB CB CB CB CB CB CB CCB CCB CCB CCB	Sr. Sr. Sr. Jr. So. Jr. So. Sr. Jr. So. Jr. Jr. So. Sr.	11 8 7 7 18 10 8 10 11 4 6 4	FUMBL YEAR 2015 2014 2013 2012 2011 2010 2009 2008 2007 2006 2005 2004 2003	n/a E RECOVERIES PLAYER N. Govan/R. Jones Rayquan Sam Jackson/Hardee DuBose/Stevenson Six Tied E.J. Webb Markeith Wylie J.B. Shippy Larry Beard Wiggins/Daniel Bynum/Reddick/Taylor John Mohring Victor Cabral Eight tied	POS CB LB DL LB DE	Sr. Sr. Fr. Jr.	FR 2 3 1 2 1 3 3 2 2 3 2 2 2 3 3	YDS 0 0 0 0 0 29
1984 1983 INTEF YEAR 2015 2014 2013 2012 2011 2010 2009 2008 2007 2006 2005 2004 2003 2002	Charles Carper Theoria Ward RCEPTIONS PLAYER Antonio Glover Matt Dobson Deion Stanley Westbrooks/Cooper/W Presume/Scott Laron Scott Laron Scott R. Wiggins C. Covington B. Jackson A.J. Bryant McBride/Muhammad Young/Whitaker	POS S S S S Vilcox CB CB DB DB DB FS FS	Jr. Jr. CL II Sr. Jr. Jr. Jr. So. Jr. Jr. So. Sr. So. Sr.	77-29 NT YDS 6 51 3 153 3 15 2 3 6 75 3 15 3 37 4 91 5 17 4 95 6 165 3 3 3 2 5 107	106 89 8.5 0 51.0 2 5.0 0 12.5 1 5.0 1 12.3 0 22.8 0 3.4 0 23.8	PASS YEAR 2015 2014 2013 2012 2010 2009 2008 2007 2006 2005 2004 2003 2002	n/a n/a n/a n/a BREAKUPS PLAYER Caleb Williams Nick Wright Lavelle Westbrooks Wilcox/Westbooks/Coo Laron Scott Laron Scott Darius Eubanks Carson Hill Brandon Jackson Brandon Jackson Lewis Barr Bryant/Muhammed Aaron Whitaker James Young	oper	CB C	Sr. Sr. Sr. Jr. So. Jr. Sr. Jr. So. Jr. So. Sr. So. Sr.	11 8 7 7 18 10 8 10 11 4 6 4 9	FUMBL YEAR 2015 2014 2013 2012 2011 2010 2009 2008 2007 2006 2005 2004 2003 2002	n/a E RECOVERIES PLAYER N. Govan/R. Jones Rayquan Sam Jackson/Hardee DuBose/Stevenson Six Tied E.J. Webb Markeith Wylie J.B. Shippy Larry Beard Wiggins/Daniel Bynum/Reddick/Taylor John Mohring Victor Cabral	POS CB LB DL LB DE	Sr. Sr. Fr. Jr.	FR 2 3 1 2 1 3 3 2 2 2 2 2 3 1 1	YDS 0 0 0 0 0 29
1984 1983 INTEF YEAR 2015 2014 2013 2012 2010 2009 2008 2007 2006 2005 2004 2003 2002 2001	Charles Carper Theoria Ward RCEPTIONS PLAYER Antonio Glover Matt Dobson Deion Stanley Westbrooks/Cooper/M Presume/Scott Laron Scott Laron Scott R. Wiggins C. Covington B. Jackson A.J. Bryant A.J. Bryant McBride/Muhammad Young/Whitaker Cooper/Young	POS S S S S Vilcox CB DB DB FS FS FS CB	Jr. Jr. Sr. Jr. Jr. Jr. So. Jr. Jr. So. Sr. Jr. Jr. So. Sr. Jr. Jr. So. Sr. Jr. Sr. Jr. So. Sr. Jr. Sr. Jr. Sr. Sr. Sr. Jr. Sr. Sr. Sr. Jr. Sr. Sr. Sr. Sr. Sr. Sr. Sr. Sr. Sr. S	77-29 NT YDS 6 51 3 153 3 15 2 2 3 6 75 3 15 3 37 4 91 5 17 4 95 6 165 3 3 2	106 89 8.5 0 51.0 2 5.0 0 12.5 1 5.0 1 12.3 0 22.8 0 3.4 0 23.8 27.5 1	PASS YEAR 2015 2014 2013 2012 2006 2005 2004 2003 2002 2001	n/a n/a n/a n/a n/a BREAKUPS PLAYER Caleb Williams Nick Wright Lavelle Westbrooks Wilcox/Westbooks/Coc Laron Scott Laron Scott Darius Eubanks Carson Hill Brandon Jackson Brandon Jackson Lewis Barr Bryant/Muhammed Aaron Whitaker James Young Dreck Cooper Nate Gates David Young	pper	CB CB CB CB LB DB DB CB CB CCB CCB CCB CCB CCB CCB CC	Sr. Sr. Sr. Jr. So. Jr. So. Sr. Jr. So. Sr.	11 8 7 7 18 10 8 10 11 4 6 4 9 10 9	FUMBL YEAR 2015 2014 2013 2012 2011 2010 2009 2008 2007 2006 2005 2004 2003 2002 2001	n/a E RECOVERIES PLAYER N. Govan/R. Jones Rayquan Sam Jackson/Hardee DuBose/Stevenson Six Tied E.J. Webb Markeith Wylie J.B. Shippy Larry Beard Wiggins/Daniel Bynum/Reddick/Taylor John Mohring Victor Cabral Eight tied Middlebrooks/Scott	POS CB LB DL LB DE	Sr. Sr. Fr. Jr.	FR 2 3 1 2 1 3 3 2 2 2 2 3 1 1 2	00 00 00 00 29
1984 1983 INTEF YEAR 2015 2014 2013 2012 2010 2009 2008 2007 2006 2005 2004 2003 2002 2001 2000	Charles Carper Theoria Ward RCEPTIONS PLAYER Antonio Glover Matt Dobson Deion Stanley Westbrooks/Cooper/M Presume/Scott Laron Scott Laron Scott R. Wiggins C. Covington B. Jackson A.J. Bryant A.J. Bryant McBride/Muhammad Young/Whitaker Cooper/Young Lavar Rainey	POS S S S S Vilcox CB DB DB FS FS FS CB	Jr. Jr. Sr. Jr. Jr. Jr. So. Jr. Jr. So. Sr. Jr. Sr. Sr. Sr. Sr. Sr. Sr. Sr. Sr. Sr. S	77-29 NT YDS 6 51 3 153 3 15 2 3 6 75 3 15 3 37 4 91 5 17 4 95 6 165 3 3 2 5 107 5 74 6 47	106 89 85 10 8.5 0 51.0 2 5.0 0 12.5 1 5.0 1 12.3 0 22.8 0 3.4 0 23.8 27.5 1 1 21.4 - 14.8 - 7.8	PASS YEAR 2015 2014 2013 2012 2006 2005 2004 2003 2000 2000 2000 2000 2000 2000	n/a n/a n/a n/a n/a BREAKUPS PLAYER Caleb Williams Nick Wright Lavelle Westbrooks Wilcox/Westbooks/Coo Laron Scott Laron Scott Darius Eubanks Carson Hill Brandon Jackson Brandon Jackson Lewis Barr Bryant/Muhammed Aaron Whitaker James Young Dreck Cooper Nate Gates	pper	CB C	Sr. Sr. Sr. Sr. Jr. So. Jr. So. Sr. Sr. Jr. So. Fr. Jr. So. Sr.	11 8 7 7 18 10 8 10 11 4 6 4 9 10 9	FUMBL YEAR 2015 2014 2013 2012 2011 2010 2009 2008 2007 2006 2005 2004 2003 2002 2001 2000	n/a E RECOVERIES PLAYER N. Govan/R. Jones Rayquan Sam Jackson/Hardee DuBose/Stevenson Six Tied E.J. Webb Markeith Wylie J.B. Shippy Larry Beard Wiggins/Daniel Bynum/Reddick/Taylor John Mohring Victor Cabral Eight tied Middlebrooks/Scott Three tied	POS CB LB DL LB DE LB DF	Sr. Sr. Fr. Jr. So. Jr.	FR 2 3 1 2 1 3 3 2 2 3 1 2 2 2 2 2 2 2 2 2	00 00 00 00 29
1984 1983 INTEF YEAR 2015 2014 2013 2012 2011 2009 2008 2007 2006 2005 2004 2003 2002 2001 2000 1999	Charles Carper Theoria Ward RCEPTIONS PLAYER Antonio Glover Matt Dobson Deion Stanley Westbrooks/Cooper/W Presume/Scott Laron Scott Laron Scott A. Wiggins C. Covington B. Jackson A.J. Bryant A.J. Bryant McBride/Muhammad Young/Whitaker Cooper/Young Lavar Rainey Arkee Thompson Arkee Thompson Andrae Rogers	POS S S S S S Vilicox CB CB DB DB DB FS FS FS CB FS FS	Jr. Jr. CL II Sr. Jr. Jr. So. Jr. Jr. So. Jr. Jr. So. Sr. Jr. So. Sr. Sr.	77-29 NT YDS 6 51 3 153 3 15 2 3 6 75 3 15 3 37 4 91 5 17 4 95 6 165 3 3 3 3 2 5 107 5 74	106 89 8.5 0 51.0 2 5.0 0 12.5 1 22.8 0 22.8 0 3.4 0 23.8 27.5 1	PASS YEAR 2015 2014 2013 2012 2011 2010 2009 2008 2007 2006 2005 2004 2003 2002 2001 2000 1999 1998 1997	n/a n/a n/a n/a n/a n/a n/a BREAKUPS PLAYER Caleb Williams Nick Wright Lavelle Westbrooks Wilcox/Westbooks/Coo Laron Scott Laron Scott Darius Eubanks Carson Hill Brandon Jackson Brandon Jackson Lewis Barr Bryant/Muhammed Aaron Whitaker James Young Dreck Cooper Nate Gates David Young Earthwind Moreland James Dickerson	pper	CB C	Sr. Sr. Sr. Jr. So. Jr. So. Sr. Jr. So. Sr. Fr.	11 8 7 7 18 10 8 10 11 4 6 4 9 10 9 9 7 6 9	FUMBL YEAR 2015 2014 2013 2012 2011 2010 2009 2008 2007 2006 2005 2004 2003 2002 2001 2000 1999 1998 1997	n/a E RECOVERIES PLAYER N. Govan/R. Jones Rayquan Sam Jackson/Hardee DuBose/Stevenson Six Tied E.J. Webb Markeith Wylie J.B. Shippy Larry Beard Wiggins/Daniel Bynum/Reddick/Taylor John Mohring Victor Cabral Eight tied Middlebrooks/Scott Three tied Eugene Phillips Smithers/Wilson Daryl Morrell	POS CB LB DL LB DE DT DT	Sr. Sr. Fr. Jr. So. Jr.	FR 2 3 1 2 1 3 3 2 2 2 2 3 1 1 2 2 2 3 3	YDS
1984 1983 INTEF YEAR 2015 2014 2013 2012 2011 2010 2009 2008 2007 2006 2005 2004 2003 2002 2001 2000 1999 1998 1997 1996	Charles Carper Theoria Ward RCEPTIONS PLAYER Antonio Glover Matt Dobson Deion Stanley Westbrooks/Cooper/W Presume/Scott Laron Scott Laron Scott R. Wiggins C. Covington B. Jackson A.J. Bryant A.J. Bryant A.J. Bryant McBride/Muhammad Young/Whitaker Cooper/Young Lavar Rainey Arkee Thompson Andrae Rogers Hal Carter, Jr.	LB DG POS S S S S Vilicox CB DB DB DB FS FS FS CB FS SS SS	Jr. Jr. CL II Sr. Jr. Jr. Jr. Sso. Jr. Jr. Sso. Jr. Jr. Jr. Sso. Jr. Jr. Jr. Jr. Jr. Jr. Jr. Jr. Jr. Jr	77-29 NT YDS 6 51 3 153 3 15 2 3 6 75 3 15 3 37 4 91 5 17 4 95 6 165 3 3 2 5 107 5 74 6 47 2 29 3 -	106 89 89 85 0 51.0 2 5.0 0 12.5 1 5.0 1 12.3 0 22.8 0 3.4 0 23.8 27.5 1 21.4 - 14.8 - 7.8 -	PASS YEAR 2015 2014 2013 2012 2011 2010 2009 2008 2007 2006 2005 2004 2003 2002 2001 2000 1999 1998 1997	n/a n/a n/a n/a n/a n/a n/a BREAKUPS PLAYER Caleb Williams Nick Wright Lavelle Westbrooks Wilcox/Westbooks/Coo Laron Scott Laron Scott Darius Eubanks Carson Hill Brandon Jackson Brandon Jackson Lewis Barr Bryant/Muhammed Aaron Whitaker James Young Dreck Cooper Nate Gates David Young Earthwind Moreland James Dickerson Travis Taylor	pper	CB C	Sr. Sr. Sr. Sr. Jr. So. Jr. So. Sr. Jr. So. Sr. Jr. So. Sr. Sr. Sr. Sr. Sr. Sr. Sr. Sr. Sr. Sr	11 8 7 7 18 10 8 10 11 4 6 4 9 10 9 9 7	FUMBL YEAR 2015 2014 2013 2012 2011 2010 2009 2008 2007 2006 2005 2004 2003 2002 2001 2000 1999 1998 1997 1996	n/a E RECOVERIES PLAYER N. Govan/R. Jones Rayquan Sam Jackson/Hardee DuBose/Stevenson Six Tied E.J. Webb Markeith Wylie J.B. Shippy Larry Beard Wiggins/Daniel Bynum/Reddick/Taylor John Mohring Victor Cabral Eight tied Middlebrooks/Scott Three tied Eugene Phillips Smithers/Wilson Daryl Morrell Eric Thigpen	POS CB LB DL LB DE DE DT	Sr. Sr. Fr. Jr. So. Jr. Sr.	FR 2 3 1 1 2 1 3 3 2 2 2 2 2 3 3 1 2 2 2 4 4 2 2	00 00 00 02 29
1984 1983 INTEF YEAR 2015 2014 2013 2012 2011 2010 2009 2008 2007 2006 2005 2004 2003 2002 2001 2000 1999 1998 1997 1996	Charles Carper Theoria Ward RCEPTIONS PLAYER Antonio Glover Matt Dobson Deion Stanley Westbrooks/Cooper/W Presume/Scott Laron Scott Laron Scott R. Wiggins C. Covington B. Jackson A.J. Bryant A.J. Bryant McBride/Muhammad Young/Whitaker Cooper/Young Lavar Rainey Arkee Thompson Andrae Rogers Hal Carter, Jr. Brancis Williams	POS S S S S Vilicox CB CB DB DB FS FS FS CB FS CB	Jr. Jr. CL II Sr. Jr. Jr. Jr. So. Jr. Jr. Jr. Jr. Jr. Jr. Jr. Jr. So. Jr. Jr. Jr. Sr. Sr. Jr. Jr. Sr. Sr. Jr. Jr. Sr.	77-29 NT YDS 6 51 3 153 3 15 2 3 6 75 3 15 3 37 4 91 5 17 4 95 6 165 3 3 2 5 107 5 74 6 47 2 29 3 5	106 89 89 85 0 51.0 2 5.0 0 12.5 1 5.0 1 12.3 0 22.8 0 3.4 0 23.8 27.5 1 21.4 - 14.8 - 7.8 - 14.5 -	PASS YEAR 2015 2014 2013 2012 2011 2010 2009 2008 2007 2006 2005 2004 2003 2002 2001 2000 1999 1998 1997 1996	n/a	oper	CB C	Sr. Sr. Sr. Sr. Jr. So. Jr. So. Sr. Jr. So. Sr. Sr. Sr. Sr. Sr. Sr. Sr. Sr. Sr. Sr	11 8 7 7 18 10 8 10 11 4 6 4 9 10 9 9 7 6 9 7 8	FUMBL YEAR 2015 2014 2013 2012 2011 2010 2009 2008 2007 2006 2005 2004 2003 2002 2001 2000 1999 1998 1997 1996 1995	n/a E RECOVERIES PLAYER N. Govan/R. Jones Rayquan Sam Jackson/Hardee DuBose/Stevenson Six Tied E.J. Webb Markeith Wylie J.B. Shippy Larry Beard Wigqins/Daniel Bynum/Reddick/Taylor John Mohring Victor Cabral Eight tied Middlebrooks/Scott Three tied Eugene Phillips Smithers/Wilson Daryl Morrell Eric Thigpen Williams/Stockton	POS CB LB DL LB DE LB DT DT LB SS	Sr. Sr. Fr. Jr. So. Jr. Fr. Sr. Sr.	FR 2 3 1 1 2 1 3 3 2 2 2 2 3 3 1 2 2 2 4 4 2 2 2 2	00 00 00 00 29 00 00
1984 1983 INTEF YEAR 2015 2014 2013 2012 2011 2010 2009 2008 2007 2006 2005 2004 2003 2002 2001 2000 1999 1998 1997 1996 1995	Charles Carper Theoria Ward RCEPTIONS PLAYER Antonio Glover Matt Dobson Deion Stanley Westbrooks/Cooper/W Presume/Scott Laron Scott Laron Scott R. Wiggins C. Covington B. Jackson A.J. Bryant A.J. Bryant A.J. Bryant McBride/Muhammad Young/Whitaker Cooper/Young Lavar Rainey Arkee Thompson Arkee Thompson Andrae Rogers Hal Carter, Jr. Brancis Williams Marco Bradham	POS S S S S Vilcox CB CB DB DB FS FS FS CB	Jr. Jr. Sr. Jr. Jr. Sso. Jr. Jr. Jr. Sso. Jr. Jr. Jr. Sso. Jr. Sso. Jr. Jr. Sso. Sso. Jr. Jr. Sso. Sso. Jr. Jr. Sso. Jr. Jr. Sso. Sso. Jr. Jr. Sso. Sso. Jr. Jr. Sso. Sso. Sso. Jr. Jr. Sso. Sso. Jr. Jr. Sso. Sso.	77-29 NT YDS 6 51 3 153 3 15 2 3 6 75 3 15 3 37 4 91 5 17 4 95 6 165 3 3 2 5 107 5 74 6 47 2 29 3 - 5 - 4	106 89 85 10 10 10 10 10 11 10 10 10 10	PASS YEAR 2015 2014 2013 2012 2011 2010 2009 2008 2007 2006 2005 2004 2003 2002 2001 2000 1999 1998 1997 1996 1995	n/a n/a n/a n/a n/a n/a n/a n/a n/a BREAKUPS PLAYER Caleb Williams Nick Wright Lavelle Westbrooks Wilcox/Westbooks/Coc Laron Scott Laron Scott Darius Eubanks Carson Hill Brandon Jackson Brandon Jackson Lewis Barr Bryant/Muhammed Aaron Whitaker James Young Dreck Cooper Nate Gates David Young Earthwind Moreland James Dickerson Travis Taylor Brancis Williams Marco Bradham	oper	CB C	Sr. Sr. Sr. Sr. Jr. So. Jr. So. Sr. Jr. So. Sr. Sr. Sr. Jr. So. Sr. Sr. Fr. Jr. So. Sr. Fr. Jr.	11 8 7 7 18 10 8 10 11 4 6 4 9 10 9 9 7 6 9 7 8	FUMBL YEAR 2015 2014 2013 2012 2011 2010 2009 2008 2007 2006 2005 2004 2003 2002 2001 2000 1999 1998 1997 1996 1995 1994	n/a E RECOVERIES PLAYER N. Govan/R. Jones Rayquan Sam Jackson/Hardee DuBose/Stevenson Six Tied E.J. Webb Markeith Wylie J.B. Shippy Larry Beard Wiggins/Daniel Bynum/Reddick/Taylor John Mohring Victor Cabral Eight tied Middlebrooks/Scott Three tied Eugene Phillips Smithers/Wilson Daryl Morrell Eric Thigpen Williams/Stockton Marco Bradham	POS CB LB DL LB DE DT DT LB SS	Sr. Sr. Fr. Jr. So. Jr. Sr. Sr. Fr. Jr.	FR 2 3 1 2 1 3 3 2 2 2 2 2 3 3 1 2 2 2 2 3 3 2 2 2 2	00 00 00 00 29 00 00
1984 1983 2015 2014 2013 2012 2011 2010 2009 2008 2007 2006 2005 2004 2003 2002 2001 2000 1999 1998 1997 1996 1995 1994 1993	Charles Carper Theoria Ward RCEPTIONS PLAYER Antonio Glover Matt Dobson Deion Stanley Westbrooks/Cooper/W Presume/Scott Laron Scott Laron Scott A.J. Bryant A.J. Bryant A.J. Bryant McBride/Muhammad Young/Whitaker Cooper/Young Lavar Rainey Arkee Thompson Andrae Rogers Hal Carter, Jr. Brancis Williams Marco Bradham Alton Hitson	LB DG POS S S S S S Vilcox CB DB DB DB FS FS CB CB FS FS CB CB CB FS FS CB	Jr. Jr. Sr. Jr. Jr. Sso. Sr. Jr. Jr. Fr.	77-29 NT YDS 6 51 3 153 3 15 2 3 6 75 3 15 3 37 4 91 5 17 4 95 6 165 3 3 2 5 107 5 74 6 47 2 29 3 - 5 - 4 - 3 -	106 89 85 10 10 10 10 11 10 11 10 10 11 11	PASS YEAR 2015 2014 2013 2012 2011 2010 2009 2008 2007 2006 2005 2004 2003 2002 2001 2000 1999 1998 1997 1996 1995 1994	n/a	oper	CB C	Sr. Sr. Sr. Sr. Jr. So. Jr. So. Sr. Jr. So. Sr. Jr. So. Sr. Sr. Fr. Jr. So. Sr. Sr. Fr. Jr. So.	11 8 7 7 18 10 8 10 11 4 6 4 9 10 9 9 7 6 9 7	FUMBL YEAR 2015 2014 2013 2012 2011 2010 2009 2008 2007 2006 2005 2004 2003 2002 2001 2000 1999 1998 1997 1996 1995 1994 1993	n/a E RECOVERIES PLAYER N. Govan/R. Jones Rayquan Sam Jackson/Hardee DuBose/Stevenson Six Tied E.J. Webb Markeith Wylie J.B. Shippy Larry Beard Wiggins/Daniel Bynum/Reddick/Taylor John Mohring Victor Cabral Eight tied Middlebrooks/Scott Three tied Eugene Phillips Smithers/Wilson Daryl Morrell Eric Thigpen Williams/Stockton Marco Bradham Dexter Dawson	LB DL LB DT DT LB SS CB LB	Sr. Sr. Fr. Jr. So. Jr. Fr. Sr. Sr. So. Jr.	FR 2 3 1 2 1 3 3 2 2 2 2 3 3 1 2 2 2 2 3 3 5 5	00 00 00 00 29 00 00
1984 1983 2015 2014 2013 2012 2011 2010 2009 2008 2007 2006 2005 2004 2003 2002 2001 2000 1999 1998 1997 1996 1995 1994 1993	Charles Carper Theoria Ward RCEPTIONS PLAYER Antonio Glover Matt Dobson Deion Stanley Westbrooks/Cooper/W Presume/Scott Laron Scott Laron Scott A.J. Bryant A.J. Bryant A.J. Bryant McBride/Muhammad Young/Whitaker Cooper/Young Lavar Rainey Arkee Thompson Ander Rogers Hal Carter, Jr. Brancis Williams Marco Bradham Alton Hitson Brandon Rozzelle	LB DG POS S S S S S Vilcox CB CB DB DB DB FS FS CB	Jr. Jr. Sr. Jr. Jr. Jr. Jr. Jr. Jr. Jr. Jr. So. Jr. Jr. Jr. So. Sr. Jr. Jr. Jr. Jr. Jr. Jr. Jr. Jr. Jr. J	77-29 NT YDS 6 51 3 153 3 15 2 3 6 75 3 15 3 37 4 91 5 17 4 95 6 165 3 3 2 5 107 5 74 6 47 2 29 3 - 5 - 4 - 3 - 4 -	106 89 85 10 10 10 10 10 11 10 10 10 10	PASS YEAR 2015 2014 2013 2012 2011 2010 2009 2008 2007 2006 2005 2004 2003 2002 2001 2000 1999 1998 1997 1996 1995 1994 1993 1992	n/a	oper	CB C	Sr. Sr. Sr. Sr. Jr. So. Jr. So. Sr. Jr. So. Sr. Jr. So. Sr. Jr. So. Sr. Fr. Jr. So. Sr. Fr. Jr. So. Sr. Sr. Fr. Jr. So.	11 8 7 7 18 10 8 10 11 4 6 4 9 10 9 9 7 6 9 7 8	FUMBL YEAR 2015 2014 2013 2012 2011 2010 2009 2008 2007 2006 2005 2004 2003 2002 2001 2000 1999 1998 1997 1996 1995 1994 1993 1992	n/a E RECOVERIES PLAYER N. Govan/R. Jones Rayquan Sam Jackson/Hardee DuBose/Stevenson Six Tied E.J. Webb Markeith Wylie J.B. Shippy Larry Beard Wiggins/Daniel Bynum/Reddick/Taylor John Mohring Victor Cabral Eight tied Middlebrooks/Scott Three tied Eugene Phillips Smithers/Wilson Daryl Morrell Eric Thigpen Williams/Stockton Marco Bradham Dexter Dawson Ronald Johnson	POS CB LB DL LB DE DT DT LB SS	Sr. Sr. Fr. Jr. So. Jr. Sr. Sr. Fr. Jr.	FR 2 3 1 2 1 3 3 2 2 2 2 2 3 3 1 2 2 2 2 3 3 5 5 2 2	00 00 00 00 00 00 00 00 00
1984 1983 2015 2014 2013 2012 2011 2010 2009 2008 2007 2006 2005 2004 2003 2002 2001 2000 1999 1998 1997 1996 1995 1994 1993 1992	Charles Carper Theoria Ward RCEPTIONS PLAYER Antonio Glover Matt Dobson Deion Stanley Westbrooks/Cooper/W Presume/Scott Laron Scott Laron Scott A. Wiggins C. Covington B. Jackson A.J. Bryant A.J. Bryant McBride/Muhammad Young/Whitaker Cooper/Young Lavar Rainey Arkee Thompson Arkee Thompson Andrae Rogers Hal Carter, Jr. Brancis Williams Marco Bradham Alton Hitson Brandon Rozzelle Jim Mutimer	LB DG POS S S S S S Vilcox CB CB DB DB DB FS FS CB	Jr. Jr. Sr. Jr. Sr. Jr. Sr. Jr. Sr. Sr.	77-29 NT YDS 6 51 3 153 3 15 2 3 6 75 3 15 3 37 4 91 5 17 4 95 6 165 3 3 2 5 107 5 74 6 47 2 29 3 5 4 3 6	106 89 85 10 10 10 10 10 11 10 10 11 10 10	PASS YEAR 2015 2014 2013 2012 2011 2010 2009 2008 2007 2006 2005 2004 2003 2002 2001 2000 1999 1998 1997 1996 1995 1994 1993 1992	n/a n/a n/a n/a n/a n/a n/a n/a BREAKUPS PLAYER Caleb Williams Nick Wright Lavelle Westbrooks Wilcox/Westbooks/Coo Laron Scott Darius Eubanks Carson Hill Brandon Jackson Brandon Jackson Lewis Barr Bryant/Muhammed Aaron Whitaker James Young Dreck Cooper Nate Gates David Young Earthwind Moreland James Dickerson Travis Taylor Brancis Williams Marco Bradham Shawn Austin Don Hudson Kevin Whitley	oper	CB C	Sr. Sr. Sr. Sr. Jr. So. Jr. So. Sr. Jr. So. Sr. Jr. So. Sr. Sr. Fr. Jr. So. Sr. Fr. Jr. So. Sr. Sr. Sr. Sr. Sr. Sr. Sr. Sr.	11 8 7 7 18 10 8 10 11 4 6 4 9 10 9 9 7 6 9 7 8 9 7 12 6	FUMBL YEAR 2015 2014 2013 2012 2011 2010 2009 2008 2007 2006 2005 2004 2003 2002 2001 2000 1999 1998 1997 1996 1995 1994 1993 1992 1991	n/a E RECOVERIES PLAYER N. Govan/R. Jones Rayquan Sam Jackson/Hardee DuBose/Stevenson Six Tied E.J. Webb Markeith Wylie J.B. Shippy Larry Beard Wiggins/Daniel Bynum/Reddick/Taylor John Mohring Victor Cabral Eight tied Middlebrooks/Scott Three tied Eugene Phillips Smithers/Wilson Daryl Morrell Eric Thigpen Williams/Stockton Marco Bradham Dexter Dawson Ronald Johnson Mash/Berry/Bussolletti	LB DL LB DT DT LB SS CB LB DE	Sr. Sr. Fr. Jr. So. Jr. Fr. Sr. Sr. Fr. Sr.	FR 2 3 1 2 1 3 3 2 2 2 2 3 3 1 2 2 2 3 3 5 5 2 2 2 2 2 2 3 3 5 5 2 2 2 2	00 00 00 00 29 00 00
1984 1983 2015 2014 2013 2012 2011 2010 2009 2008 2007 2006 2005 2004 2003 2002 2001 2000 1999 1998 1997 1996 1995 1994 1993 1992 1991	Charles Carper Theoria Ward RCEPTIONS PLAYER Antonio Glover Matt Dobson Deion Stanley Westbrooks/Cooper/W Presume/Scott Laron Scott Laron Scott A. Wiggins C. Covington B. Jackson A.J. Bryant A.J. Bryant McBride/Muhammad Young/Whitaker Cooper/Young Lavar Rainey Arkee Thompson Andrae Rogers Hal Carter, Jr. Brancis Williams Marco Bradham Alton Hitson Brandon Rozzelle Jim Mutimer Rodney Oglesby	LB DG POS S S S S S Vilcox CB DB DB DB FS FS FS CB	Jr. Jr.	77-29 NT YDS 6 51 3 153 3 15 2 3 6 75 3 15 3 37 4 91 5 17 4 95 6 165 3 3 2 5 107 5 74 6 47 2 29 3 3 - 5 74 6 47 3 3 - 4 - 4 - 3 - 4 - 4 -	106 89 85 100 110 110 110 110 110 110 11	PASS YEAR 2015 2014 2013 2012 2011 2010 2009 2008 2007 2006 2005 2004 2003 2002 2001 2000 1999 1998 1997 1996 1995 1994 1993 1992 1991	n/a	oper	CB C	Sr. Sr. Sr. Sr. Jr. So. Jr. So. Sr. Jr. So. Sr. Jr. So. Sr. Sr. Sr. Sr. Sr. Jr. So. Sr. Sr. Jr. Jr. So. Sr. Sr. Jr. Jr. So. Sr. Sr. Jr. Jr. So. Sr. Jr. Jr. So. Sr. Jr. Jr. So. Sr. Jr. Jr. So.	11 8 7 7 18 10 8 10 11 4 6 4 9 10 9 9 7 6 9 7 8 9 7 12 6 18	FUMBL YEAR 2015 2014 2013 2012 2011 2010 2009 2008 2007 2006 2005 2004 2003 2002 2001 2000 1999 1998 1997 1996 1995 1994 1993 1992 1991 1990	n/a E RECOVERIES PLAYER N. Govan/R. Jones Rayquan Sam Jackson/Hardee DuBose/Stevenson Six Tied E.J. Webb Markeith Wylie J.B. Shippy Larry Beard Wiggins/Daniel Bynum/Reddick/Taylor John Mohring Victor Cabral Eight tied Middlebrooks/Scott Three tied Eugene Phillips Smithers/Wilson Daryl Morrell Eric Thigpen Williams/Stockton Marco Bradham Dexter Dawson Ronald Johnson Mash/Berry/Bussolletti Mark Giles	POS CB LB DL LB DT DT LB SS CB LB DE	Sr. Sr. Fr. Jr. So. Jr. Sr. Sr. Fr. Jr. Jr. Jr. Jr. So. Jr. Jr. Jr.	FR 2 3 1 2 1 3 3 2 2 2 2 3 3 1 2 2 2 3 3 2 2 2 2	00 00 00 00 00 00 00 00 00 00 00 00 00
1984 1983 2015 2014 2013 2012 2011 2010 2009 2008 2007 2006 2005 2004 2003 2002 2001 2000 1999 1998 1997 1996 1995 1994 1993 1992 1991 1990 1989	Charles Carper Theoria Ward RCEPTIONS PLAYER Antonio Glover Matt Dobson Deion Stanley Westbrooks/Cooper/W Presume/Scott Laron Scott Laron Scott A. Wiggins C. Covington B. Jackson A.J. Bryant A.J. Bryant McBride/Muhammad Young/Whitaker Cooper/Young Lavar Rainey Arkee Thompson Arkee Thompson Andrae Rogers Hal Carter, Jr. Brancis Williams Marco Bradham Alton Hitson Brandon Rozzelle Jim Mutimer Rodney Oglesby Randall Boone	LB	Jr. So. Jr. Jr. So. Jr. Jr. So. Jr. Jr. So. Jr. So. Jr. So. So.	77-29 NT YDS 6 51 3 153 3 15 2 3 6 75 3 15 3 37 4 91 5 17 4 95 6 165 3 3 2 5 107 5 74 6 47 2 29 3 6 47 2 29 3 6 47 4 6 47 6 47 6 6 -	106 89 85 100 110 110 110 110 110 110 11	PASS YEAR 2015 2014 2013 2012 2011 2010 2009 2008 2007 2006 2005 2004 2003 2002 2001 2000 1999 1998 1997 1996 1995 1994 1993 1992 1991 1990 1989	n/a	oper	CB C	Sr. Sr. Sr. Sr. Jr. So. Jr. So. Sr. Jr. So. Sr. Jr. So. Sr. Sr. Sr. Jr. So. Sr. Sr. Jr. So. Sr. Sr. Sr. Jr. So. Sr. Sr. Sr. Sr. Sr. Sr. Sr. Sr. Sr. Sr	11 8 7 7 18 10 8 10 11 4 6 4 9 10 9 9 7 6 9 7 8 9 7 12 6 18	FUMBL YEAR 2015 2014 2013 2012 2011 2010 2009 2008 2007 2006 2005 2004 2003 2002 2001 2000 1999 1998 1997 1996 1995 1994 1993 1992 1991 1990 1989	RECOVERIES PLAYER N. Govan/R. Jones Rayquan Sam Jackson/Hardee DuBose/Stevenson Six Tied E.J. Webb Markeith Wylie J.B. Shippy Larry Beard Wiggins/Daniel Bynum/Reddick/Taylor John Mohring Victor Cabral Eight tied Middlebrooks/Scott Three tied Eugene Phillips Smithers/Wilson Daryl Morrell Eric Thigpen Williams/Stockton Marco Bradham Dexter Dawson Ronald Johnson Mash/Berry/Bussolletti Mark Giles Steve Bussolletti	LB DL LB DT DT LB SS CB LB DE	Sr. Sr. Fr. Jr. So. Jr. Sr. Sr. Fr. Sr. Sr. Fr. So. Sr. Sr. Sr.	FR 2 3 1 2 1 3 3 2 2 2 2 3 3 1 2 2 2 3 3 5 5 2 2 2 2 3 3 1 5 5 2 2 2 3 3 5 5 2 2 2 3 3 5 5 5 5 5 5	(C)
1984 1983 2015 2014 2013 2012 2011 2010 2009 2008 2007 2006 2005 2004 2003 2002 2001 2000 1999 1998 1997 1996 1995 1994 1993 1992 1991 1990 1989 1988	Charles Carper Theoria Ward RCEPTIONS PLAYER Antonio Glover Matt Dobson Deion Stanley Westbrooks/Cooper/W Presume/Scott Laron Scott Laron Scott A. Wiggins C. Covington B. Jackson A.J. Bryant A.J. Bryant A.J. Bryant McBride/Muhammad Young/Whitaker Cooper/Young Lavar Rainey Arkee Thompson Arkee Thompson Andrae Rogers Hal Carter, Jr. Brancis Williams Marco Bradham Alton Hitson Brandon Rozzelle Jim Mutimer Rodney Oglesby Randall Boone Rodney Oglesby	LB	Jr. Jr. CL II Jr. Jr. Jr. Jr. So. Jr. Jr. Jr. So. Sr. Jr. Jr. Jr. Sr. Sr. Jr. Jr. Sr. Sr. Jr. Jr. Sr. Sr. Jr. Sr. Sr. Sr. Jr. Jr. Sr. Sr. Sr. Sr. Sr. Sr. Sr. Sr. Sr. S	77-29 NT YDS 6 51 3 153 3 15 2 3 6 75 3 15 3 37 4 91 5 17 4 95 6 165 3 3 2 5 107 5 74 6 47 2 29 3 6 47 2 29 3 6 47 2 29 4 6 47 4 6 47 4 6 47 4 6 47 4 6 47 4 6 47 4 6 6 6 6 6 6 6 6 6 6 6 6 6 6 6 6 6 6 6	106 89 85 100 110 110 110 110 110 110 11	PASS YEAR 2015 2014 2013 2012 2011 2010 2009 2008 2007 2006 2005 2004 2003 2002 2001 2000 1999 1998 1997 1996 1995 1994 1993 1992 1991 1990 1989 1988	n/a	oper	CB C	Sr. Sr. Sr. Sr. Jr. So. Jr. So. Sr. Jr. So. Sr. Jr. So. Sr. Sr. Fr. Jr. So. Fr. Jr. So. Fr. Fr. So. Fr. Fr.	11 8 7 7 18 10 8 10 11 4 6 4 9 10 9 9 7 6 9 7 8 9 7 12 6 18 10 7	FUMBL YEAR 2015 2014 2013 2012 2011 2010 2009 2008 2007 2006 2005 2004 2003 2002 2001 2000 1999 1998 1997 1996 1995 1994 1993 1992 1991 1990 1989 1988	n/a E RECOVERIES PLAYER N. Govan/R. Jones Rayquan Sam Jackson/Hardee DuBose/Stevenson Six Tied E.J. Webb Markeith Wylie J.B. Shippy Larry Beard Wiggins/Daniel Bynum/Reddick/Taylor John Mohring Victor Cabral Eight tied Middlebrooks/Scott Three tied Eugene Phillips Smithers/Wilson Daryl Morrell Eric Thigpen Williams/Stockton Marco Bradham Dexter Dawson Ronald Johnson Mash/Berry/Bussolletti Mark Giles Steve Bussolletti Michael Berry	LB DL LB DT DT LB LB DE LB DE LB DE LB DE LB DE LB DE LB	Sr.	FR 2 3 1 1 2 1 1 3 3 3 2 2 2 2 2 3 3 1 2 2 2 2	(C)
1984 1983 2015 2014 2013 2012 2011 2010 2009 2008 2007 2006 2005 2004 2003 2002 2001 2000 1999 1998 1997 1996 1995 1994 1993 1992 1991 1990 1988 1988	Charles Carper Theoria Ward RCEPTIONS PLAYER Antonio Glover Matt Dobson Deion Stanley Westbrooks/Cooper/W Presume/Scott Laron Scott Laron Scott R. Wiggins C. Covington B. Jackson A.J. Bryant A.J. Bryant McBride/Muhammad Young/Whitaker Cooper/Young Lavar Rainey Arkee Thompson	LB	Jr. So. Jr. Jr. So. Jr. Jr. So. Jr. Jr. So. Jr. So. Jr. So. So.	77-29 NT YDS 6 51 3 153 3 15 2 3 6 75 3 15 3 37 4 91 5 17 4 95 6 165 3 3 2 2 5 107 5 74 6 47 2 29 3 5 74 6 47 2 29 3 4 3 4 6 4 5 5	106 89 85 100 110 110 110 110 110 110 11	PASS YEAR 2015 2014 2013 2012 2011 2010 2009 2008 2007 2006 2005 2004 2003 2002 2001 2000 1999 1998 1997 1996 1995 1994 1993 1992 1991 1990 1988 1987	n/a	oper	CB C	Sr. Sr. Sr. Sr. Jr. So. Jr. So. Sr. Jr. So. Sr. Jr. So. Sr. Fr. Jr. So. Fr. Sr. Sr. Sr. Sr. Sr. Sr. Sr. Sr. Sr. S	11 8 7 7 18 10 8 10 11 4 6 4 9 10 9 9 7 6 9 7 8 9 7 12 6 18 10 7	FUMBL YEAR 2015 2014 2013 2012 2011 2010 2009 2008 2007 2006 2005 2004 2003 2002 2001 2000 1999 1998 1997 1996 1995 1994 1993 1992 1991 1990 1989 1988 1987	n/a E RECOVERIES PLAYER N. Govan/R. Jones Rayquan Sam Jackson/Hardee DuBose/Stevenson Six Tied E.J. Webb Markeith Wylie J.B. Shippy Larry Beard Wiggins/Daniel Bynum/Reddick/Taylor John Mohring Victor Cabral Eight tied Middlebrooks/Scott Three tied Eugene Phillips Smithers/Wilson Daryl Morrell Eric Thigpen Williams/Stockton Marco Bradham Dexter Dawson Ronald Johnson Mash/Berry/Bussolletti Mark Giles Steve Bussolletti Michael Berry Nay Young	LB DL LB DT DT LB SS CB LB DE	Sr. Sr. Fr. Jr. So. Jr. Sr. Sr. Fr. Sr. Sr. Fr. So. Sr. Sr. Sr.	FR 2 3 1 2 1 3 3 3 2 2 2 2 3 3 1 2 2 2 3 3 5 5 2 2 2 2 3 3 3 3 4	(C)
1984 1983 1NTEF YEAR 2015 2014 2010 2009 2008 2007 2006 2005 2004 2003 2002 2001 2000 1999 1998 1997 1996 1995 1994 1993 1992 1991 1990 1988 1987 1986	Charles Carper Theoria Ward RCEPTIONS PLAYER Antonio Glover Matt Dobson Deion Stanley Westbrooks/Cooper/W Presume/Scott Laron Scott Laron Scott A. Wiggins C. Covington B. Jackson A.J. Bryant A.J. Bryant McBride/Muhammad Young/Whitaker Cooper/Young Lavar Rainey Arkee Thompson Arkee Thompson Andrae Rogers Hal Carter, Jr. Brancis Williams Marco Bradham Alton Hitson Brandon Rozzelle Jim Mutimer Rodney Oglesby Randall Boone Rodney Oglesby Terry Young Aiken/Young	POS S S S S S Vilicox CB CB DB DB FS FS FS CB	Jr. Jr. CL II Jr. Jr. Jr. Jr. So. Jr. Jr. Jr. So. Sr. Jr. Jr. Jr. Sr. Jr. Jr. Jr. Sr. Jr. Jr. Jr. Jr. Jr. Jr. Jr. Jr. Jr. J	77-29 NT YDS 6 51 3 153 3 15 2 3 6 75 3 15 3 37 4 91 5 17 4 95 6 165 3 3 2 2 5 107 5 74 6 47 2 29 3 5 74 6 47 2 29 3 4 3 4 6 4 5 3 3	106 89 89 85 100 110 110 110 110 110 110 11	PASS YEAR 2015 2014 2013 2012 2011 2010 2009 2008 2007 2006 2005 2004 2002 2001 2000 1999 1998 1997 1996 1995 1994 1993 1999 1999 1998 1999 1998 1999 1998 1997 1996 1995 1994 1993 1999 1988 1987 1986	n/a	oper	CB C	Sr. Sr. Sr. Sr. Sr. Jr. So. Jr. So. Sr. Sr. Sr. Sr. Sr. Fr. Jr. So. Sr. Sr. Fr. Jr. So. Sr. Sr. Fr. Jr. So. Sr. Sr. Sr. Sr. Sr. Sr. Sr. Jr. Sr. Sr. Sr. Jr. Sr. Sr. Sr. Jr. Sr. Sr. Sr. Jr. Sr. Sr. Jr. Sr. Sr. Sr. Jr.	11 8 7 7 18 10 8 10 11 4 6 4 9 10 9 9 7 6 9 7 8 9 7 12 6 18 10 7 7	FUMBL YEAR 2015 2014 2013 2012 2011 2010 2009 2008 2007 2006 2005 2004 2003 2002 2001 2000 1999 1998 1997 1996 1995 1994 1993 1992 1991 1990 1988 1987 1986	RECOVERIES PLAYER N. Govan/R. Jones Rayquan Sam Jackson/Hardee DuBose/Stevenson Six Tied E.J. Webb Markeith Wylie J.B. Shippy Larry Beard Wiggins/Daniel Bynum/Reddick/Taylor John Mohring Victor Cabral Eight tied Middlebrooks/Scott Three tied Eugene Phillips Smithers/Wilson Daryl Morrell Eric Thigpen Williams/Stockton Marco Bradham Dexter Dawson Ronald Johnson Mash/Berry/Bussolletti Mark Giles Steve Bussolletti Michael Berry Nay Young Multiple tied	LB DE LB DT DT LB LB DE LB LB DE LB LB DE LB CB DE LB CB DE LB CB	Sr. Sr. Fr. Jr. So. Jr. Sr. Fr. Sr. Fr. Sr. Fr. Sr. Sr. Fr. Sr. Sr.	FR 2 3 1 2 1 3 3 2 2 2 2 3 3 1 2 2 2 2 3 3 5 5 2 2 2 2 3 3 3 4 4 1 1	(C)
1984 1983 2015 2014 2013 2012 2011 2010 2009 2008 2007 2006 2005 2004 2003 2002 2001 2000 1999 1998 1997 1996 1995 1994 1993 1992 1991 1990 1988 1988	Charles Carper Theoria Ward RCEPTIONS PLAYER Antonio Glover Matt Dobson Deion Stanley Westbrooks/Cooper/W Presume/Scott Laron Scott Laron Scott R. Wiggins C. Covington B. Jackson A.J. Bryant A.J. Bryant McBride/Muhammad Young/Whitaker Cooper/Young Lavar Rainey Arkee Thompson	LB	Jr. Jr. CL II Jr. Jr. Jr. Jr. So. Jr. Jr. Jr. So. Sr. Jr. Jr. Jr. Sr. Sr. Jr. Jr. Sr. Sr. Jr. Jr. Sr. Sr. Jr. Sr. Sr. Sr. Jr. Jr. Sr. Sr. Sr. Sr. Sr. Sr. Sr. Sr. Sr. S	77-29 NT YDS 6 51 3 153 3 15 2 3 6 75 3 15 3 37 4 91 5 17 4 95 6 165 3 3 2 2 5 107 5 74 6 47 2 29 3 5 74 6 47 2 29 3 4 3 4 6 4 5 5	106 89 85 100 110 110 110 110 110 110 11	PASS YEAR 2015 2014 2013 2012 2011 2010 2009 2008 2007 2006 2005 2004 2003 2002 2001 2000 1999 1998 1997 1996 1995 1994 1993 1992 1991 1990 1988 1987	n/a	oper	CB C	Sr. Sr. Sr. Sr. Jr. So. Jr. So. Sr. Jr. So. Sr. Jr. So. Sr. Fr. Jr. So. Fr. Sr. Sr. Sr. Sr. Sr. Sr. Sr. Sr. Sr. S	11 8 7 7 18 10 8 10 11 4 6 4 9 10 9 9 7 6 9 7 8 9 7 12 6 18 10 7	FUMBL YEAR 2015 2014 2013 2012 2011 2010 2009 2008 2007 2006 2005 2004 2003 2002 2001 2000 1999 1998 1997 1996 1995 1994 1993 1992 1991 1990 1989 1988 1987	n/a E RECOVERIES PLAYER N. Govan/R. Jones Rayquan Sam Jackson/Hardee DuBose/Stevenson Six Tied E.J. Webb Markeith Wylie J.B. Shippy Larry Beard Wiggins/Daniel Bynum/Reddick/Taylor John Mohring Victor Cabral Eight tied Middlebrooks/Scott Three tied Eugene Phillips Smithers/Wilson Daryl Morrell Eric Thigpen Williams/Stockton Marco Bradham Dexter Dawson Ronald Johnson Mash/Berry/Bussolletti Mark Giles Steve Bussolletti Michael Berry Nay Young	LB DL LB DT DT LB LB DE LB DE LB DE LB DE LB DE LB DE LB	Sr.	FR 2 3 1 2 1 3 3 3 2 2 2 2 3 3 1 2 2 2 3 3 5 5 2 2 2 2 3 3 3 3 4	(C)

								LUNGESI PLAYS
ALL PI	AVC			PUNT				
ALL PI		Dia	Onnanant Data	PUNI	Vda Nama	cı.		Onnenent Date
1			Opponent, Date	1				Opponent, Date
1.			at Texas St., 11/8/14 at East Tennessee St., 11/1/97	1. 2.				vs. The Citadel, 10/21/95 vs. Morehead St., 11/12/05
3.			at East leffilessee St., 11/1/97	3.	69 Charlie Edwards		•••••	
3. 4.			vs. Chattanooga, 9/25/99	٥.				at Appaiacilian 3t., 10/24/09
4. 5.			vs. Chattanooga, 9/23/99	5.				at Western Carolina, 10/24/87
5. 6.			at Valdosta St., 11/19/83	6.				vs. Bethune-Cookman, 10/12/85
7.			at Alabama, 11/19/11	7.				vs. bethune-cookhlan, 10/12/83
7.	95t Hugo Rossianol	Intercention Return	vs. Mars Hill, 11/12/83	8.				vs. Central Florida, 10/26/91
9.			vs. Wars Hill, 117, 127,03	9.				at Western Carolina, 11/13/10
,.			vs. William & Mary, 9/6/97	,				vs. Chattanooga, 10/17/09
			at Furman, 9/26/92					at Coastal Carolina, 9/15/07
			vs. Appalachian St., 10/16/04					vs. Idaho, 12/1/90 (P)
13.			vs. Appalachian St., 10/19/02					vs. Eastern Kentucky, 9/22/90
			vs. Chattanooga, 9/22/01					vs. Furman, 12/17/88 (P)
15.			vs. Appalachian St., 10/19/02					vs. Florida A&M, 9/1/84
16.	91t Terence McBride	Interception Return	at East Tennessee St., 11/1/03					
	91t Adrian Peterson	Rush	vs. East Tennessee St., 10/31/98	KICKO	FF RETURN			
				,		Pos	(l	Opponent, Date
LONG	EST RUN FROM SCRIMMAG	iE		1.				at East Tennessee St., 11/1/97
			Opponent, Date	2.				at Samford, 9/3/11
1.			vs. Appalachian St.,10/19/02	3.				at Valdosta St, 11/19/83
2.			vs. East Tennessee St., 10/31/98	4.	95t Laron Scott	СВ	Sr	at Alabama, 11/19/11
3			at Navy, 11/15/14	5.	94t Samair Baker	WR	Fr	vs. Elon, 9/20/08
4.			vs. The Citadel, 9/19/15					vs. William & Mary, 9/6/97
			vs. Howard, 11/10/12					at Furman, 9/26/92
6.			at Western Carolina, 10/8/94	8.	93t Anthony Williams	WR	Sr	vs. Appalachian St., 10/19/02
7.	84t Anthony Williams	So	vs. Johnson C. Smith, 9/9/00	9.	89t Bennie Cunningham	SB	Sr	at Oregon St., 9/18/99
8.	83t Ezayi Youyoute	RFr	vs. Western Carolina, 9/24/11	10.	83t Jayson Foster	QB/RS .	Fr	vs. Wofford, 9/18/04
	83t Jayson Foster	Jr	at Furman, 11/11/06					
10.	82t Dominique Swope	Fr	at Alabama, 11/17/11	PUNT	RETURN			
	82t Jayson Foster	SrSr	at Wofford, 11/3/07			Pos	(I	Opponent, Date
12.			vs. Bowling Green, 12/23/15	1.				vs. Appalachian St., 10/16/04
			vs. Savannah St., 9/6/14	2.				vs. VMI, 10/5/02
			at Western Carolina, 11/13/10	3.				vs. The Citadel, 10/21/95
			vs. The Citadel, 10/27/07	4.				vs. Chattanooga, 9/27/03
	80t Jayson Foster	Fr	vs. Johnson C. Smith, 9/11/04	5.	84t Raja Andrews	WR	Sr	vs. Appalachian St.,10/18/08
15.			vs. Jacksonville, 9/1/12	6.	78t Jayson Foster	WR	Jr	vs. Central Arkansas, 11/18/06
16.			vs. Wofford, 10/9/10	7.	76t Melvin Bell	RB	Jr	vs. Presbyterian College, 9/8/84
	78t Johnathan Bryant	ABJr	vs. Elon, 9/22/12	8.	74t Anthony Williams	WR	Jr	vs. Chattanooga, 9/22/2001
	/8t Jermaine Austin	KB	at East Tennessee St., 11/1/03	9.	72 Derek Keaton	WR	Sr	vs. South Alabama, 11/28/15
	/8t Marlow Warthen	SBJr	at Furman, 11/5/94		72t Anthony Williams	WR	Fr	vs. Youngstown St., 12/18/99 (P)
PASSI	NG COMPLETION			INTER	CEPTION RETURN			
	Yds Receiver	Passer	Opponent, Date			Pos	Cl	Opponent, Date
1.			at The Citadel, 10/28/06	1.				at Texas St., 11/8/14
2.			at Elon, 10/1/05	2.				vs. Chattanooga, 9/25/99
3.			vs. West Georgia, 9/8/07	3.				vs. Mars Hill, 11/12/83
4.			vs. Chattanooga, 9/27/03	4.				vs. Chattanooga, 9/22/01
			vs. Chattanooga, 9/26/98	5.	91t Terence McBride	СВ	So	at East Tennessee St., 11/1/03
_			vs. Liberty, 11/16/96	6.	84t Michael Berry	LB	Jr	vs. Central Florida, 10/20/90
7.			vs. Arkansas St., 12/20/86	7.	78t Mike Youngblood	LB	Jr	at The Citadel, 10/21/00
	/9t Carl Kearney	Chaz Williams	vs. The Citadel, 10/26/02	8.	74t A.J. Bryant	FS	Sr	vs. Morehead St., 11/12/05
				9.	73t A.J. Bryant	FS	Jr	at Florida International, 11/13/04
FIELD				10.	72t Lavelle Westbrooks	СВ	Jr	vs. Samford, 9/29/12
			Opponent, Date					
1.			vs. James Madison 11/7/87	FUMB	LE RETURN			
2.			at James Madison 11/5/88			P0S	Cl	Opponent, Date
3.			at Oregon St. 9/18/99	1.				vs. Valdosta St., 9/1/90
			vs. Western Kentucky 10/31/87	2.				at Elon, 9/26/09
5.			vs. Furman 12/17/88 (P)	3.				vs. Wofford, 9/27/08
6.			vs. South Dakota St. 10/6/07	4.				vs. Idaho, 12/1/90 (P)
			at James Madison 11/5/88	5.	62t Caleb Williams	СВ	Sr	at Georgia, 11/21/15
			vs. Central Florida 10/3/87	6.	61t Riyahd Jones	СВ	Sr	at Troy, 11/14/15
			at Chattanooga 9/28/85	7.				vs. Delaware, 9/8/01
10.			vs. Chattanooga 9/25/93	8.				vs. Western Carolina, 9/19/09
			vs. Jacksonville St. 10/24/92	9.				at Appalachian St., 10/18/97
			at Youngstown St. 12/4/92 (P)	10.	46t Chris Rogers	DB	So	vs. South Dakota St., 10/6/07
	22 David C001 (U4, 8:34)		vs. Western Carolina 10/12/91	1				

RUSHING	ALL-PURPOSE YARDS
RUSHES	Season
Game 80 vs. Furman, 11/5/05	Yards per Game
Both Teams, Gm133, at Wofford	
(GS-66, W-67) 9/14/13	TOTAL OFFENSE
Season859, 2002	PLAYS
Per Game61.3, 2001	Game 103, at Ea
	Both Teams, Game 170, at Ea
RUSHING YARDS	Season
Game665, Glenville St., 11/12/94	Per Game
Both Teams,801, vs. Youngstown St.	
(GS-638, YSU-163) 12/20/99 (P)	FIRST DOWNS
Season	Total, Game35 vs. Sa
Per Game419.0, 1999	at Ea
	Rushing, Game31 vs. Gle
RUSHING YARDS PER ATTEMPT	Passing, Game 20 at Ea
Game 11.3 vs. Savannah St. (53-599), 9/6/14	Penalty, Game4
Season7.17, 2014	4 vs. Sa
	4 at
PASSING	Total, Season
MOST ATTEMPTS Game57, at Furman, 11/15/08	Rushing, Season
	Passing, Season
Both Teams92, at Furman, 11/15/2008 (GS-57, F-35)	Penalty, Season
Season412, 2009	
Per Game	FIRST DOWNS, BOTH TEAMS
	Total, Game61 vs.
MOST COMPLETIONS	Rushing, Game 38 vs.
Game 40, at Furman, 11/15/08	Passing, Game31 at 7
Both Teams59, at Furman	

Both Teams,	801, vs. Youngstown St.
	(GS-638, YSU-163) 12/20/99 (P)
Season	5,591, 2012
	419.0, 1999
RUSHING YARD	S PER ATTEMPT
Game 11.3	vs. Savannah St. (53-599), 9/6/14
Season	7.17, 2014
PASSING	
MOST ATTEMPT	S
Game	57, at Furman, 11/15/08
Both Teams92, a	at Furman, 11/15/2008 (GS-57, F-35)
Season	412, 2009
Per Game	37.5, 2009
MOST COMPLET	TIONS
Game	40, at Furman, 11/15/08
Both Teams	59, at Furman
	11/15/08 (GS-40, F-19)
Season	261, 2009
Per Game	23.7, 2008
FEWEST ATTEM	
Game0,	several, last vs. Wofford, 10/13/12
Season	92, 2005
Per Game	7.7, 2005
FEWEST COMPL	ETIONS
Game 0, N	ine times, last at Florida, 11/23/13

Game	103, at East Carolina, 9/22
	170, at East Carolina, 9/22
Season	859, 20
Per Game	74.6, 20
FIRST DOWNS	
Total, Game	35 vs. Savannah St., 8/31,
	at East Carolina, 9/22
Rushing, Game	31 vs. Glenville St., 11/12
Passing, Game	20 at East Carolina, 9/22
Penalty, Game	4 at Wofford, 9/14
	4 vs. Savannah St. 8/31
	4 at Oregon St., 9/18/
Total, Season	308, 20
Rushing, Season	272, 20
Passing, Season	112, 20
Penalty, Season	21, 19
FIRST DOWNS, B	OTH TEAMS
Total, Game	61 vs. Marshall, 11/18,
Rushing, Game	38 vs. Hofstra, 12/2/00
Passing, Game	31 at The Citadel, 11/1,
	31 at UCF, 9/15/
Penalty, Game	7 vs. Western Carolina, 11/9
	vs. East Tennessee St., 10/31,
TOTAL YARDS OF	
Game	732 at Western Carolina, 10/9/
Both Teams, Game	1,216, vs. Northern Arizo
((NAU 557, GSU 659) 11/27/99
	6,575, 20
Per Game	551.7, 19
YARDS PER PLAY	
Game 12.2 vs. We	estern Carolina (60-732), 10/9
Season	7.63, 19
FEWEST TURNOV	'ERS
	, last vs. Bowling Green, 12/23
Season	11, 19

3, 2002 4, 1999	SCO POIN Game Large Large
9/22/84 9/22/84 9, 2002 6, 2004	Large (3 Both Seaso Per G
3/31/13 9/22/84 1/12/94 9/22/84 9/14/13 3/31/13 9/18/99 8, 2012 2, 2012 2, 2008 1, 1988	MOS' Game Both Seaso Per Go MOS' Game
1/18/89 2/00 (P)	MOS' Game
11/1/08 0/15/84 11/9/13 0/31/98	Seaso Per Ga FIEL Game
10/9/99 Arizona, 7/99 (P) 5, 2002 7, 1999	Seaso Per Ga EXT
10/9/99 3, 1999	Both ⁻

LL-PURPOSE YARDS	SCORING
ason	POINTS SCORED
rds per Game	Game
•	Largest Margin, (W) 81 (84-3) vs. J.C. Smith, 9/11/04
OTAL OFFENSE	Largest Margin, (L)56, (0-56) at Miami (FL), 9/3/94
AYS	Largest 4Q Comeback28 points at WCU
me 103, at East Carolina, 9/22/84	(31-3 w/11 minutes remaining in 4Q), 10/25/08
th Teams, Game 170, at East Carolina, 9/22/84	Both Teams, Game 103, vs. Old Dominion, 12/3/11 (P)
ason859, 2002	Season564, 2004
r Game74.6, 2004	Per Game50.0, 1999
RST DOWNS	MOST TOUCHDOWNS
tal, Game35 vs. Savannah St., 8/31/13	Game 12, Twice, last vs. Savannah St. (10r, 2p), 9/6/14
at East Carolina, 9/22/84	Both Teams, Game 15 vs ODU (GS-8, ODU-7), 12/3/11 (P)
shing, Game31 vs. Glenville St., 11/12/94	Season
ssing, Game 20 at East Carolina, 9/22/84	Per Game7.0
nalty, Game4 at Wofford, 9/14/13	
4 vs. Savannah St. 8/31/13	MOST RUSHING TOUCHDOWNS
4 at Oregon St., 9/18/99	Game 11 vs. Savannah State, 8/31/13
tal, Season308, 2012	vs. Johnson C. Smith, 9/11/04
shing, Season272, 2012	Season61, 1999
ssing, Season112, 2008	Per Game5.54, 1999
nalty, Season21, 1988	
	MOST PASSING TOUCHDOWNS
RST DOWNS, BOTH TEAMS	Game 4 vs. Elon, 10/2/04;
tal, Game61 vs. Marshall, 11/18/89	4 vs. Western Illinois, 12/12/98 (P);
shing, Game 38 vs. Hofstra, 12/2/00 (P)	4 vs. Furman, 12/21/85 (P)
ssing, Game31 at The Citadel, 11/1/08	Season20, 2008
31 at UCF, 9/15/84	Per Game1.8, 2008
nalty, Game7 vs. Western Carolina, 11/9/13	
vs. East Tennessee St., 10/31/98	FIELD GOALS
	Game5 vs. Furman, 11/8/03
TAL YARDS OFFENSE	5 at The Citadel, 11/19/94
me732 at Western Carolina, 10/9/99	Both Teams, Game9 (GS-4, Elon-5), at Elon, 10/13/07
th Teams, Game 1,216, vs. Northern Arizona,	(Tied NCAA FCS record)
(NAU 557, GSU 659) 11/27/99 (P)	Season 19, 2010
ason6,575, 2002	Per Game1.54, 2007 & 1987
r Game 551.7, 1999	EVEDA DAINES
	EXTRA POINTS
RDS PER PLAY	Game11 vs. Savannah St., 8/31/13
me 12.2 vs. Western Carolina (60-732), 10/9/99	Both Teams, Game 13, at Georgia St., 10/25/14
ason 7.63.1999	13. at South Dakota St., 10/29/05

Game 12, Twi	ce, last vs. Savannah St. (10r, 2p), 9/6/14
Both Teams, Ga	me15 vs ODU (GS-8, ODU-7), 12/3/11 (P)
Season	77, 2004
Per Game	7.0
MOST RUSHIN	NG TOUCHDOWNS
Game	11 vs. Savannah State, 8/31/13
	vs. Johnson C. Smith, 9/11/04
Season	61, 1999
Per Game	5.54, 1999
MOST PASSIN	G TOUCHDOWNS
Game	4 vs. Elon, 10/2/04;
	4 vs. Western Illinois, 12/12/98 (P);
	4 vs. Furman, 12/21/85 (P)
Cascan	20 2000
Jeasuii	20, 2008
	1.8, 2008
Per Game	1.8, 2008
Per Game	1.8, 2008
Per Game FIELD GOA Game	
Per Game FIELD GOA Game	LS5 vs. Furman, 11/8/03 5 at The Citadel, 11/19/94
Per Game FIELD GOA Game Both Teams, Ga	LS
Per Game FIELD GOA Game Both Teams, Ga Season	LS
Per Game FIELD GOA Game Both Teams, Ga Season Per Game	LS
Per Game FIELD GOA Game Both Teams, Ga Season Per Game EXTRA POI	LS
Per Game FIELD GOA Game Both Teams, Ga Season Per Game EXTRA POI Game	LS
Per Game FIELD GOA Game Both Teams, Ga Season Per Game EXTRA POI Game	LS
Per Game FIELD GOA Game Both Teams, Ga Season Per Game EXTRA POI Game	LS

MOST PUNT RETURNS 10 at VMI 10_22_1002

RETURNS

dailic 10 at vivil, 10-23-1773
Most, Season48, 2002
Least, Season18, 2005
Most Touchdowns, Game 1 on 17 occasions,
last: 46 yards at Appalachian State, 10-29-11
Most Touchdowns, Season3, 1991

MOST PUNT RET	URN YARDS
Game	143 vs. Chattanooga, 9-22-2001
Season	530, 2002
Per Return	15.9, 1984

KICKOFF RETURNS	
Game9	vs. UMass, 12-19-1998 (P)
Most, Season	58, 2010
Least, Season	21, 1984
Most Touchdowns, Game	
last: 95 y	ards at Alabama, 11-19-11
Most Touchdowns, Seaso	n 2, 2011 and 1997

MOSI KICKUFF KEI	UNN TANUS
Game	382 at Samford, 9-3-2011
Season	1,362, 2010
Per Return	25.5, 1997



Game	:RCENTAGE 1.000, severa
last vs.	. South Alabama, (2-2) 11/28/15
Season	1.000, (9-9), 2004
EXTRA POINTS	
Game	11, vs. Savannah St., 8/31/13
Season	72, 1999
EXTRA POINT	PERCENTAGE
Game	1.000, severa
last	8-8 vs. Bowling Green, 12/23/15
Season	1.000, (45-45), 2010
PUNTS	41 -+ M:: (FL) 0/2/0
Most, Game	11 at Miami (FL) 9/3/94
	11 vs. Jacksonville St., 10/24/92
Fewest, Game	0, 10 Times
Fewest by Both	Teams0 vs. James Madison, 11/15/86
	72 1001
•	
Most, Season	73, 1991 31, 2011
Most, Season Fewest, Season.	31, 2011
Most, Season Fewest, Season. PUNTING YAR	· · · · · · · · · · · · · · · · · · ·
Most, Season Fewest, Season. PUNTING YARI Season	DAGE2,980, 1991
Most, Season Fewest, Season. PUNTING YARI Season PUNTING AVE	DAGE2,980, 1991

DEFENSE	
FEWEST FIRST DOWNS	ALLOWED
Total, Game4,vs.	
	4 at VMI, 10/23
Season	
Rushing, Game	0, Three Ti
	last vs. Elon, 9/25
Rushing, Season	66, 1
Passing, Game 0, Six tim	es (last) vs. Troy, 10/30
Passing, Season	55, 1
FEWEST RUSHING YARI	DS ALLOWED
Game	19 at Elon, 10/13
Season	
Per Game	98.0, 1
FEWEST RUSHING ATTE	MPTS
Game1	0 vs. Valdosta St., 9/12
Season	392, 2
Per Game	34.4, 2
FEWEST RUSHING YARI	DS PER ATTEMPT
Season	
FEWEST PASSING YARD	S ALLOWED
Game	. 0 vs. The Citadel, 9/11
Season	1,341, 1
Per Game	121.9, 1
FEWEST PASS COMPLET	TIONS ALLOWED
Game	. 0 vs. The Citadel, 9/11
Season	92, 2
Per Game	

DEFENSE	TURNOVERS
FEWEST FIRST DOWNS ALLOWED	Fumbles Caused, Game 7, at The Citadel, 10/23/10
Total, Game4,vs. Western Carolina, 9/19/09	7, vs. Savannah St., 11/24/83
4 at VMI, 10/23/93	Fumbles Caused, Season36, 1987
Season	Recovered, Game 6, at The Citadel, 10/23/10
Rushing, Game	6 vs. Furman, 11/8/97
last vs. Elon, 9/25/10	Recovered, Season21, 1997
Rushing, Season	Turnovers Caused, Game
Passing, Game 0, Six times (last) vs. Troy, 10/30/14	at The Citadel, 10/23/10
Passing, Season	Most Interceptions, Game 7, vs. Savannah St., 9/7/91
1 ussing, season	7, vs. Chattanooga , 9/26/86
FEWEST RUSHING YARDS ALLOWED	Most Interceptions, Season22, 1984
Game19 at Elon, 10/13/07	Yards on INT ret., Game142, vs. Chattanooga, 9/22/01
Season	Yards on INT ret., Season334, 1999
Per Game	Most TDs on INTs, Game 1 on 14 occasions,
	last: 72 yards vs. Samford, 9/29/12
FEWEST RUSHING ATTEMPTS	Most Touchdowns on INTs, Season 3, 1999 & 2000
Game 10 vs. Valdosta St., 9/12/92	
Season	MOST SACKS
Per Game34.4, 2004	Season51.5, 1988
,	Per Game4.7, 1988
FEWEST RUSHING YARDS PER ATTEMPT	
Season2.7, 1988	FEWEST PLAYS ALLOWED
	Game 43 vs. South Carolina St., 11/27/10
FEWEST PASSING YARDS ALLOWED	Season497, 2007
Game 0 vs. The Citadel, 9/11/93	Per Game45.18, 2007
Season	
Per Game121.9, 1991	FEWEST YARDS ALLOWED
	Game 55 vs. South Carolina State, 11/19/88
FEWEST PASS COMPLETIONS ALLOWED	Season2,638, 1988
Game 0 vs. The Citadel, 9/11/93	Per Play3.8, 1988
Season92, 2000	Per Game
Per Game8.4, 2000	
	MOST YARDS ALLOWED
FEWEST PASS ATTEMPTS ALLOWED	Total712, at Appalachian State, 10/24/09
Game3 vs. The Citadel, 11/17/94	Rushing415, at Miami (Fla.), 9/3/94
Season	Passing527, vs. Bethune-Cookman, 10/6/84
Per Game14.6, 2000	
	FEWEST POINTS ALLOWED
FEWEST YARDS PER COMPLETION	Game 0, multiple times, last at The Citadel, 2010 (20-0)
Season10.2, 2001	Season 132, 2001
	Per Game12.0, 2001
LOWEST COMPLETION PERCENTAGE	Fewest Rushing Touchdowns, season
Spacon //3 0 1083	Fewest Passing Touchdowns, season

ARDS ALLOWED712, at Appalachian State, 10/24/09 415, at Miami (Fla.), 9/3/94527, vs. Bethune-Cookman, 10/6/84 POINTS ALLOWED), multiple times, last at The Citadel, 2010 (20-0)132, 200112.0, 2001 Fewest Passing Touchdowns, season............6, 1989

MISCELLANEOUS
FUMBLES

Game 9 on three occasions, last at UTC, 11/10/90
Both Teams, Game 16 at Savannah St., 11/24/83
Lost, Game6 vs. UMass, 12/19/98 (P)
Lost Both Teams 8 on 3 occasions (last) vs. UMass,
12/19/98 (P)
Fewest, Season
Fewest Lost, Season
Most, Season49, 1987
Most Lost, Season25, 1987

PENALTIES

Fewest Penalties, Game 0, at Wofford, 11/12/11
0 vs. Delaware, 12/6/97 (P)
Fewest Penalties, Season56, 1995
Most, Game 19, vs. Johnson C. Smith, 9/9/00
Both Teams, Game .29 at E. Tennessee St., 10/15/83
Most, Season103, 2000

......4.7, 1988 | PENALTY YARDS

I EITHEI I IMILES	
Most, Game	179, at Elon, 11/15/03
179, vs	Johnson C. Smith, 9/9/00
Most, Season	877, 2000
Both Teams, Game	270, at Elon, 11/15/03
Fewest, Game	. 0, at Wofford, 11/12/11
0 \	rs. Delaware, 12/6/97 (P)
Fewest, Season	474, 1995
1	

OVERTIME RESULTS

Overall Record: 7-6 Home: 3-4 Neutral: 0-0 Away: 4-2

DATE 11/21/15 10/27/12 11/6/10 11/1/08 10/25/08 9/27/08 9/13/08 10/13/07 9/22/07 11/18/06	OPPONENT DURATION RESULT at Georgia .OT L, 17-23 at Chattanooga .30T .W, 39-31 Appalachian St. .OT .W, 21-14 at The Citadel .30T .W, 44-41 at Western Carolina .OT .W, 38-31 Wofford .OT .L, 37-38 Northeastern .OT .W, 34-27 at Elon .20T .L, 33-36 Chattanooga .OT .L, 38-45 Central Arkansas .OT .L, 31-34	TO GO TO OT UGA's Marshall Morgan's hits 43 FG with 6:06 left Hanks' 24 FG ties game at 24 in 4th GS 16-play, 9:27 TD drive to tie opens 2nd half Mora's 37 FG ties game at 24 in 4th NCAA record 28-pt 4th qtr comeback Mora hits 25 FG with :06 in regulation Camp catches first TD with 1:01 to go Elon ties game at 30 with 5:36 left Eagle TD with 1:17 remaining ties game at 38 UCA adds 7, GS scoreless in 4th with FG miss	FOR THE FINAL Michel 25-yd run on UGA's first play following GS possession Sack by Wilcox & Eubanks Mountaineer fumble ends game Urbano 3-yd TD run after Citadel FG Sack by D. Walker on WCU 4-18 GS 2-point conversion pass inc Northeastern pass incomplete on 4-1 GS 39 FG attempt short GS pass on 4-9 sails high in endzone GS pass on 4-3 incomplete
9/22/07	Chattanooga	Eagle TD with 1:17 remaining ties game at 38	GS pass on 4-9 sails high in endzone

YEAR-BY-YEAR TEAM STATISTICS

March Marc		Vone	Dogoval	Dointe	A	Dlave	Vaude/Aug	V/D	TD	l ED	EDD	rnn-	FDP	Duchas	Vande/Asse	VDC	TD	Com Att Int	TD	0/	F.44	Vaude/Aum	VDC
Page		Year 2015	9-4/6-2	Points 474		Plays 865	Yards/Avg.	Y/P 6.4	TD	FD 250	FDR 197	FDPa 37		Rushes	Yards/Avg. 4719/363.0	YPC	TD	Com-Att-Int 59-137-10	TD 4	% 43.1	88 62	Yards/Avg. 824/63.4	13 Q
Page			7 4/0 2																				
Mathematical Properties Mathematical Pr			9-3/8-0																				
Page	Ã	_											14										
Page	픻	2013	7-4/4-4	368	33.5	728	4966/451.5	6.8	50	234	182	36	16	626	3964/360.4	6.3	44	52-102-4	6	51.0	145.07	1002/91.1	19.3
Mathematical Conting	25	Орр		255	23.2	709	3965/360.5	5.6	32	201	90	91	20	400	1764/160.4	4.4	15	167-309-10	16	54.0	124.49	2201/200.1	13.2
Marcha M		2012	10-4/6-2	483	34.5	944	6536/466.9	6.9	66	308	272	29	7	850	5591/399.4	6.6	55	40-94-5	9	42.6	147.96	945/67.5	23.6
Mary Part						1																	
Marcha M		_																					
March Marc						1																	
Page																							
March Marc	_					1																	
Page	ASO.	_																					
Page	16.5		6-5/5-3	350	31.8	787	4219/383.5	5.4	46	233	101	112	20	379	1498/136.2	4.0	21	236-408-17	20	57.8	121.71	2721/247.4	11.5
Page	20	Орр		326	29.6	847	4536/412.4	5.4	41	248	103	113	32	476	1897/172.5	4.0	21	209-371-5	18	56.3	129.40	2639/239.9	12.6
Page		2007	7-4/4-3	402	36.5	815	5019/456.3	6.2	50	233	161	64	8	613	3589/326.3	5.9	38	126-202-4	8	62.4	130.95	1430/130.0	11.3
Part						1																	
Page	_																						
Page																							
March Sept		_																					
Marcha M	当																						
Marcha M	6 ST	_																					
Marcha M	Ĭ		7-4/5-3			1								664	3692/335.6								
Marcha M	COA	Орр		232	21.1	741	3855/350.5	5.2	31	194	96	82	16	446	1889/171.7	4.2	19	157-295-11	10	53.2	112.93	1966/178.7	12.5
Page		2002	11-3/7-1	493	35.2	981	6575/469.6	6.7	66	285	239	36	10	859	5407/386.2	6.3	54	54-122-4	9	44.3	142.47	1168/83.4	21.6
No. Page P									24	220	94	102	24	526	1972/140.9	3.7	13	180-385-15	10	46.8	94.53	2154/153.9	12.0
No. Page P						T				210	101	20	0	(1)	25(0/222 (г о	42	40 101 2		20.5	121.07	045/05 0	22.6
Page		_	12-2/8-1																				
March Marc			13-2/7-1																				
May May	EB	_																					
May May	E	1999	13-2/7-1	550	50.0	795	6069/551.7	7.6	76	274	205	55	14	654	4609/419.0	7.0	61	79-141-9	10	56.0	153.65	1460/132.7	18.5
May May	ĔΙ	Орр		171	15.5	728	3208/291.6	4.4	22	179	89	76	14	436	1444/131.3	3.3	13	137-292-15	7	46.9	95.30	1764/160.4	
Page 1997 10-3/7-1 364 33.1 770 4400403.6 5.8 48 216 156 53 7 592 3087/280.6 52 31 89-178-8 12 50.0 127.11 1353/123.0 15.2 15.0 15.2 15.0 15.2 15.0 15.2 15.0 15.2 15.0 15.2 15.0 15.2	W	_	14-1/8-0																				
Mag Mag																							
Page 4-7/2-6 225 23.2 774 4361/3965 5.6 36 228 155 60 13 599 2931/2665 4.9 31 98-175-8 5 560 124.93 1430/130.0 14.6																							
Page						1																	
Page		_																					
Page 1994		1995	9-4/5-3	270	24.5	749	3750/340.9	5.0	35	198	150	42	6	589	2572/233.8	4.4	24	91-160-7	8	56.9	126.47	1178/107.1	12.9
Page 6-5/5-3 333 303 666 3956/539.6 60 42 185 145 34 6 522 3121/283.7 6.0 38 63-136-4 1 46.3 94.44 8357/5.9 13.3	>	Орр		171	15.5	697	3464/314.9	5.0	20	177	95	75	7	421	1662/151.1	3.9	8	153-263-18	11	55.4	115.84	1802/163.8	11.8
Parish P		1994	6-5/5-3										6			6.0			1				
Parish P	115					1																	
Page 1992 7-4 177 16.1 712 3091/281.0 4.0 21 165 118 40 7 566 2270/281.0 4.0 17 55-146-4 2 37.7 83.95 821/74.6 14.9	7	_																					
Parison Pari						1																	
Page 1991 7-4 257 23.4 731 3351/304.6 4.6 31 164 105 47 14 559 2068/188.0 3.7 19 90-172-6 8 52.3 123.36 1283/116.6 14.3																							
Page 12-3 297 27.0 805 3922/356.5 4.9 37 211 126 70 15 608 2282/207.5 3.8 26 113-197-6 9 57.3 136.21 1640/149.1 14.5			7-4			_																	
Page		Орр		160	14.5	732	3112/282.9	3.5	19	167	102	55	10	502	1771/161.0	3.5	11	101-217-21	6	46.5	88.22	1341/121.9	13.3
Fig. 1889 15-0 405 36.8 782 4671/424.6 6.0 52 241 183 43 15 657 3621/329.2 5.5 43 60-125-2 6 48.0 131.20 1050/95.5 17.5		1990	12-3		27.0			4.9		211	126	70		608		3.8							14.5
1988 12-3 371 33.7 7/8 4358/396.2 5.6 47 219 149 53 21 617 3204/291.3 5.2 37 84-161-9 7 52.1 115.55 1154/104.9 13.7	S					+																	
1988 12-3 371 33.7 7/8 4358/396.2 5.6 47 219 149 53 21 617 3204/291.3 5.2 37 84-161-9 7 52.1 115.55 1154/104.9 13.7	ORD																						
Part	꾩					_																	
Fig. 1987 9-4 252 22.9 812 4034/366.7 5.0 29 220 147 59 14 610 2873/261.2 4.7 23 95-202-10 6 47.0 95.21 1161/105.5 12.2		_																					
1986 13-2 416 37.8 755 5286/480.5 7.0 55 257 171 73 13 568 3385/307.7 6.0 43 103-187-10 11 55.0 149.19 1901/172.8 18.5			9-4			1							14				23						
Page		Орр		173	15.7	721	3095/281.4	4.3	18	160	71	73	16	405	1235/112.3	3.0	9	151-316-14	7	47.8	95.68	1860/169.1	12.3
1985 13-2 321 29.2 737 4276/388.7 5.8 39 203 128 64 11 514 2676/243.3 5.2 28 114-223-11 10 51.1 116.32 1600/145.5 14.0		1986	13-2							257													18.5
Fee Opp 197 17.9 792 3588/326.2 4.5 27 200 95 89 16 471 1572/143.9 3.3 10 155-321-19 17 48.3 106.68 2016/183.3 13.0 1984 8-3 342 31.1 775 4644/422.2 6.0 46 226 77 134 15 549 2914/264.9 5.3 32 113-227-13 12 49.8 119.79 1730/157.3 15.3 Opp 215 19.5 804 3757/341.5 4.7 26 210 78 110 22 435 1413/128.5 3.2 8 193-369-22 17 52.3 108.94 2344/213.1 12.1 1983 6-5 263 23.9 781 4089/371.1 5.2 33 214 147 53 14 621 2938/267.1 4.7 25 71-160-9 6 44.3 105.93 1151/104.6 16.2 <th></th> <th></th> <th></th> <th></th> <th></th> <th>_</th> <th></th>						_																	
Fig.																							
Ep Opp 215 19.5 804 3757/341.5 4.7 26 210 78 110 22 435 1413/128.5 3.2 8 193-369-22 17 52.3 108.94 2344/213.1 12.1 1983 6-5 263 23.9 781 4089/371.1 5.2 33 214 147 53 14 621 2938/267.1 4.7 25 71-160-9 6 44.3 105.93 1151/104.6 16.2 0pp 206 18.7 696 3412/310.1 4.9 25 169 95 60 14 480 1880/170.1 3.9 11 95-216-9 13 44.0 115.09 1532/139.2 16.1 1982 7-3-1 290 26.4 746 3941/358.2 5.3 40 211 152 45 14 637 3112/282.9 4.9 28 66-153-12 8 43.1 90.22 829/75.6 12.6	_					1																	
1983 6-3 263 25.9 781 4089/37.1. 5.2 33 214 147 53 14 621 2938/267.1 4.7 25 71-160-9 6 44.3 105.93 1151/104.6 16.2 Opp 206 18.7 696 3412/310.1 4.9 25 169 95 60 14 480 1880/170.1 3.9 11 95-216-9 13 44.0 115.09 1532/139.2 16.1 1982 7-3-1 290 26.4 746 3941/358.2 5.3 40 211 152 45 14 637 3112/282.9 4.9 28 66-153-12 8 43.1 90.22 829/75.6 12.6	210R	_																					
Opp 206 18.7 696 3412/310.1 4.9 25 169 95 60 14 480 1880/170.1 3.9 11 95-216-9 13 44.0 115.09 1532/139.2 16.1 1982 7-3-1 290 26.4 746 3941/358.2 5.3 40 211 152 45 14 637 3112/282.9 4.9 28 66-153-12 8 43.1 90.22 829/75.6 12.6	≢					1																	
		Орр																					
Opp 190 17.3 762 3332/302.9 4.4 24 190 65 110 15 394 1078/98.0 2.7 5 174-368-16 18 47.2 106.18 2254/204.9 12.9		1982	7-3-1	290		746	3941/358.2	5.3	40	211	152	45	14	637	3112/282.9	4.9		66-153-12	8	43.1	90.22	829/75.6	12.6
		0рр		190	17.3	762	3332/302.9	4.4	24	190	65	110	15	394	1078/98.0	2.7	5	174-368-16	18	47.2	106.18	2254/204.9	12.9

YEAR-BY-YEAR TEAM STATISTICS

Year	KOR	PR	F-FL	Pen.	Punts	Net	TOP	3rd Dn.	4th Dn.	FG-A	PAT	2XP	Tack.	UT	TFL	Sacks	Int.	PBU	FR	Blk	Saf	Г
2015	41-24.7	21-16.1	20-11	67-629	43-39.9	38.4	34:00	75-180	20-31	15-19	59-60	0-1	793	423	54-222	22-148	17-178	44	10-136	4	1	
Орр	36-14.6	13-5.0	20-10	63-536	58-41.9	40.8	26:00	58-162	6-20	13-16	31-34	1-3	956	552	71-255	8-51	10-109	12	11-154	1	0	
2014	32-24.6	25-5.1	20-8	57-556	39-38.3	35.6	32:18	73-148	10-16	10-14	53-61	1-3	788	477	66-266	24-180	13-277	37	7-0	3	0	2
<u>Орр</u> 2013	48-21.4 32-15.9	48-8.8 30-8.4	17-7 31-13	51-406 67-638	53-41.2 33-40.7	37.2 36.6	27:42 31:34	67-166 71-140	9-23 11-19	8-13 7-11	31-33 43-46	2-3 1-4	928 712	482 388	42-146 51-165	5-29 12-68	4-73 10-94	17 39	8-0 2-0	4	0 1	EAULES UA
Opp	40-20.8	5-6.8	7-2	71-588	57-38.3	32.1	28:26	57-155	10-19	11-15	24-27	2-5	890	442	61-189	8-37	4-16	19	13-36	2	1	AA
2012	42-23.9	25-5.8	36-17	94-867	45-37.5	36.9	33:28	74-164	13-21	8-22	57-61	3-5	903	505	68-312	31-219	8-66	51	11-58	1	0	
Орр	70-19.4	6-1.5	21-11	79-586	64-41.7	37.9	26:32	68-183	7-21	18-23	32-35	0-2	1157	553	59-182	8-53	5-73	6	17-109	7	0	
2011	50-23.1	22-10.7	41-18	72-616	31-41.7	38.0	33:36	81-164	12-25	12-15	62-64	1-1	863	549	66-272	25-160	16-85	43	6-27	6	0	
Орр	77-21.1	6-5.7	13-7	79-649	55-37.5	31.7	26:24	77-173	12-23	5-12	37-42	1-4	1004	631	52-157	10-68	3-18	23	17-4	2	0	
2010	58-23.5	23-6.9	45-22	81-653	56-41.0	39.2	33:13	92-214	22-35	19-21	45-45	1-4	910	560	98-405	25-192	15-143	43	16-65	3	3	
0pp	68-18.8	12-3.8	29-16	86-657	66-37.3	33.4	26:42	76-192	8-19	15-18	28-32	0-2	1135	705	89-294	23-133	7-54	12	22-163	0	0	
2009	50-20.3	19-6.7	12-8 19-14	72-643 73-527	62-39.5 54-40.4	37.1 35.8	31:17	64-171 58-155	6-17 11-20	16-22	19-19	1-3 0-0	730 799	446 456	68-248	21-133 43-305	11-98 17-225	27 29	14-182	3	1 1	010
<u>Орр</u> 2008	48-18.8 51-21.3	14-4.7 29-14.0	21-14	78-735	49-39.1	31.9	28:43 26:51	52-148	13-23	13-14 10-15	34-38 42-44	0-0	887	491	92-446 26-185	26-185	5-37	44	8-63 9-75	7	1	
Орр	44-18.1	22-11.5	18-9	86-668	61-38.3	30.0	32:57	59-169	11-26	13-18	35-39	2-2	802	437	68-309	29-229	17-201	51	14-10	2	1	
2007	49-20.3	22-11.8	19-8	72-618	51-39.5	34.6	32:00	64-168	20-24	17-24	47-47	2-3	791	479	84-253	19-148	11-135	56	12-75	1	0	
Орр	62-20.2	26-7.2	21-13	58-465	54-38.2	33.4	28:00	67-166	15-20	11-14	43-44	1-1	945	536	104-314	14-84	4-109	21	8-63	1	0	
2006	37-22.4	24-10.4	14-7	71-615	62-41.0	33.1	30:04	48-158	9-21	9-18	20-25	4-4	699	417	64-196	11-61	14-36	24	9-17	2	0	
Орр	39-23.5	29-9.2	18-9	46-378	57-41.4	37.0	29:56	58-151	6-17	10-14	30-31	1-2	760	424	53-183	6-49	6-105	34	7-16	2	0	
2005	44-15.8	18-7.9	23-11	71-526	33-39.5	37.2	31:31	78-161	25-36	4-8	60-63	0-1	805	433	82-299	20-143	14-227	36	9-15	3	-	
Opp	45-22.2	10-7.6	17-9	66-491	48-33.9	30.9	28:02	74-163	5-18	7-10	32-35	1-2	1075	493	63-177	14-84	7-112	10	11-7	0	0	-
2004	41-20.8	31-14.5	29-10	73-588 52-433	36-39.1 79-36.6	32.3 30.9	32:25 27:24	81-165 44-158	24-35	9-9 9-12	65-73	2-4 3-5	766 982	469 579	107-367 47-86	28-179	15-255	36 12	7-2	3 2	3	COACHINGS
<u>Орр</u> 2003	61-21.5 36-24.9	19-10.7 40-9.2	18-7 29-15	91-808	41-34.8	29.6	31:11	66-157	7-18 10-20	13-17	20-23 36-38	0-1	763	424	54-188	2-15 16-124	7-8	42	10-7 5-6	9	1	
Орр	43-23.5	21-10.1	21-5	67-597	64-35.9	30.2	29:39	58-167	12-21	7-12	25-26	0-5	922	519	41-129	9-56	9-66	13	15-37	3	0	¥
2002	29-21.3	48-11.0	43-16	95-832	51-37.3	35.1	31:02	88-191	15-31	11-17	62-63	0-3	1146	683	91-302	29-155	15-99	54	8-34	7	1	-
Орр	73-16.3	18-6.2	16-8	77-669	97-41.2	35.7	28:58	59-206	15-29	8-12	18-22	2-2	984	740	48-149	7-36	4-14	16	16-2	0	0	
(Season t	otals for 1982 t	hrough 2001	include reg	jular-season g	games only)																	
2001	29-16.2	29-10.0	36-14	71-663	40-39.2	38.8	28:26	52-136	14-19	13-20	47-49		1021	587	74-294	23-157	13-271	44	12-60	3	1	
Орр	59-17.5	14-1.4	26-12	64-586	71-36.9	32.8	31:34	41-162	16-31	5-8	13-16	0-1	754	484	56-189	12-75	3-3	17	14-95	0	1	
2000	36-18.0	23-7.5	22-9	103-877	34-36.0	34.6	30:37	67-150	11-19	12-20	40-45	1-2	897	498	75-258	23-123	16-206	43	11-0	5	1	3
Орр 1999	39-9.8 36-22.7	11-4.3 31-8.9	19-11 23-11	52-412 95-788	53-32.9 23-41.1	29.7 38.7	29:23 30:59	60-151 77-140	4-14 13-19	7-11 6-14	21-25 72-75	0-0 0-1	780 898	542 562	67-262 89-326	14-116 22-144	7-134 15-334	16 49	9-0 8-3	1 5	1	N S
Орр	63-16.0	9-6.1	25-8	68-566	69-38.3	34.3	29:01	45-158	9-24	6-9	21-21	0-1	850	484	43-156	5-36	9-135	18	11-60	0	0	7
1998	34-17.6	27-14.6	23-10	86-730	33-37.2	31.0	30:19	69-133	8-13	12-14	58-61	1-1	1055	626	92-397	34-206	10-157	46	12-0	7	0	
Орр	62-19.8	14-14.7	25-12	59-544	54-38.8	31.4	29:41	58-159	14-25	6-9	18-25	1-8	1003	605	72-272	9-57	7-4	15	9-4	2	0	5
1997	28-25.2	27-7.6	25-14	79-739	48-39.9	37.2	30:27	66-156	9-21	14-16	34-40	0-8	1140	676	82-359	26.5-187	13-198	49	21-47	3	0	
0рр	54-18.7	23-5.7	28-21	73-598	64-35.9	32.7	29:33	54-164	11-25	7-11	15-18	1-5	782	557	69-238	18.5-110	8-47	20	14-25	0	0	
1996	41-20.2	30-5.2	33-14	69-576	55-37.9	36.6	30:13	55-148	12-25	2-5	33-35	0-1	1069	625	61-256	27-177	8	24	10	-	0	
0pp	43-18.9	24-3.0	19-10	64-566	56-38.9	36.1	29:47	63-150	8-11	6-13	35-39	1-1	1062				8			n/a	0	
1995 Opp	32-19.7 42-19.3	25-13.9 12-3.6	24-11 24-11	56-474 46-366	49-37.2 50-40.2	36.3 33.3	30:47 29:13	72-168 57-152	13-20 8-22	9-16 11-14	33-34 14-15	0-1 2-5	1062	611			18 7	33		n/a 	0	
<u>Орр</u> 1994	48-19.1	27-9.2	27-15	90-794	55-39.7	37.6	29:13	47-138	6-11	11-14	42-43	0-0	1078	654	37-find	25	13	39	13	0		2010
Орр	37-18.8	23-5.0	23-12	70-558	52-33.5	28.7	30:28	67-163	9-24	8-9	28-32	1-4			37 IIIIu		4				0	5
1993	29-18.3	46-10.6	33-16	88-727	46-39.4	38.1	n/a	55-153	n/a	15-21	40-40	0-0	1052	607	32-find	22.5	17	29	15		2	N N
Орр	34-17.0	25-3.5	27-18	71-576	65-33.8	26.0	n/a	42-159	n/a	11-14	11-13	1-5					4				0	
1992	27-22.3	43-7.3	23-7	81-815	69-37.0	34.6	n/a	57-163	n/a	10-16	21-21	0-0	930	547	35-98	17-121	11	43	7		0	
Орр	37-14.5	22-7.3	20-7	73-662	68-37.4	32.8	n/a	50-164	n/a	4-12	19-19	0-1					4				0	
1991	27-16.8	25-9.1	28-21	81-672	73-40.8	36.6	n/a	60-163	n/a	14-17	25-28	1-3	1075	597	61-143	32-184	20	36	13		1	
Opp	37-16.8	31-10.0	23-13	60-551	72-33.9	30.8	n/a	39-153	n/a	10-18	12-14	2-5	1026			40.5.250	6				0	
1990 Onn	36-21.5 36-14.3	21-6.0 24-6.1	48-17 35-11	70-593 50-480	63-38.3 67-37.5	36.0 35.6	n/a n/a	73-178 54-155	n/a n/a	13-19	34-36 27-27	0-1 0-0	1036	631	35-110	40.5-258	19 6	72 	11		1	
<u>Орр</u> 1989	36-14.3 27-19.7	24-6.1 37-9.7	35-11 34-19	50-480 70-633	67-37.5 41-36.4	35.6 34.1	n/a n/a	54-155 68-153	n/a n/a	12-12 14-18	27-27 49-50	0-0 1-2	900	585	39	43	6 21	36	14		0	z
Орр	60-17.2	15-6.2	30-15	72-623	72-37.4	32.5	n/a	57-163	n/a	7-7	14-15	0-0					2				0	ġ
1988	29-22.8	34-6.9	43-17	78-639	43-37.2	35.0	n/a	74-162	n/a	13-20	43-44	2-2	865	552	60	51.5	18	50	8		1	Ŝ
Орр	58-18.9	13-7.3	25-10	66-624	70-36.5	33.2	n/a	43-156	n/a	7-15	15-17	2-2					2				0	
1987	35-16.3	32-6.9	49-25	77-670	55-36.3	33.8	n/a	68-176	n/a	17-22	25-26	0-3	868	516	n/a	34	14	44	10		1	
0рр	44-18.2	14-9.7	36-13	62-492	69-38.8	35.6	n/a	45-155	n/a	15-22	14-15	0-3					10				0	
1986	49-20.0	27-7.0	41-12	81-797	40-38.0	35.1	n/a	74-132	n/a	10-11	50-52	3-3	1056	671	n/a	21	18	45	5		0	
0pp	72-21.3	13-8.8	21-8	76-602	49-39.4	35.6	n/a	68-154	n/a	15-17	26-27	4-5	1160		 n/a		10	 4E			0	
1985 Opp	30-17.9 20.17.2	24-10.8	33-12	90-829	55-33.1	31.7	n/a	57-144 67 160	n/a	16-17	34-35	3-4	1160	691	n/a	29	19	45	9		0	
<u>Орр</u> 1984	30-17.2 21-22.5	16-4.8 20-15.9	23-11 36-16	65-470 83-837	53-38.6 42-35.4	33.7	n/a n/a	67-169 54-138	n/a n/a	4-13 7-12	23-25 43-45	0-2 1-1	980	624	n/a	26	22	34	8		0	,
0pp	45-20.0	16-10.1	27-11	73-662	51-40.2	34.0	n/a	62-161	n/a	9-15	19-22	3-5	700		11/a 		13				1	
1983	25-20.9	22-6.5	41-20	68-609	49-37.3	33.9	n/a	71-164	n/a	8-9	25-27	5-7	n/a	n/a	n/a	n/a	9	n/a	n/a		0	3
Орр	50-17.4	25-6.6	34-15	68-599	51-38.6	35.8	n/a	57-152	n/a	9-14	21-21	2-4					9				2	
1982	34-16.0	28-8.1	52-30	74-627	51-35.0	34.9	n/a	43-135	n/a	4-10	30-36	3-4	667	424	n/a	n/a	16	n/a	10	n/a	1	
Орр	63-8.1	17-0.4	32-20	62-514	66-36.9	33.5	n/a	42-136	n/a	8-13	14-17	4-7					12				0	
																						- 1

MOST	ALL GAMES	HOME	ROAD	SUN BELT GAMES	FBS ERA	PLAYOFFS/BOWLS
POINTS	84, vs. Johnson C. Smith, 2004	84, vs. Johnson C. Smith, 2004	69, at Georgia St., 2014	69, at Georgia St., 2014	83, vs. Savannah St., 2014	72, vs. Northern Arizona, 1999
POINTS/QUARTER	37, vs. Johnson C. Smith, 2004	37, vs. Johnson C. Smith, 2004	28, Three Times	21, Twice	27, vs. Savannah St., 2014	35, vs. Florida A&M, 1997
POINTS/HALF	58, vs. Johnson C. Smith, 2004	58, vs. Johnson C. Smith, 2004	44, at The Citadel, 1998	42, at Georgia St., 2014	48, vs. Savannah St., 2014	42, vs. Florida A&M, 1997
TOUCHDOWNS	12, Twice	12, Twice	10, at Georgia St., 2014	10, at Georgia St., 2014	12, vs. Savannah St., 2014	10, vs. Northern Arizona, 1999
RUSH ATTEMPTS	80, vs. Furman, 2005	80, vs. Furman, 2005	79, at Western Carolina, 2012	67, at ULM, 2015	67, at ULM, 2015	77, vs. South Carolina St., 2010
RUSHING YARDS	655, vs. Glenville St., 1994	655, vs. Glenville St., 1994	602, at Old Dominion, 2012	613, at Georgia St., 2014	613, at Georgia St., 2014	638, vs. Youngstown St., 1999
RUSHING TDS	11, vs. Johnson C. Smith, 2011	11, vs. Johnson C. Smith, 2011	10, at Georgia St., 2014	10, at Georgia St., 2014	10, Twice	8, vs. Northern Arizona, 1999
PASS ATTEMPTS	57, at Furman, 2008	48, vs. Samford, 2008	57, at Furman, 2008	19, vs. UL Monroe, 2014	22, at Georgia Tech, 2014	37, vs. Furman, 1985
PASS COMPLETIONS	40, at Furman, 2008	28, vs. Samford, 2008	40, at Furman, 2008	11, vs. Idaho, 2014	13, at Georgia Tech, 2014	23, vs. Furman, 1985
PASSING YARDS	419, vs. Furman, 1985	375, vs. Elon, 2006	419, vs. Furman, 1985	201, vs. Idaho, 2014	245, at Ga. Tech, 2014	419, vs. Furman, 1985
INT THROWN	6, at ETSU, 1984	3, Twice	6, at ETSU, 1984	2, Twice	4, at West Virginia, 2015	3, Twice
PASSING TDS	4, Three Times	4, Twice	4, vs. Furman, 1985	2, vs. Idaho, 2014	2, vs. Savannah St., 2014	4, Twice
TOTAL OFFENSE	732, vs. Western Carolina, 1999	732, vs. Western Carolina, 1999	685, at ETSU, 1999	660, at Georgia St., 2014	684, vs. Savannah St., 2014	659, vs. Northern Arizona, 1999
TOTAL PLAYS	103, at East Carolina, 1984	96, vs. Samford, 1990	103, at East Carolina, 1984	78, vs. UL Monroe, 2014	78, vs. UL Monroe, 2014	86, vs. Massachusetts, 1998
FIELD GOALS	5, Twice	5, vs. Furman, 2003	5, at The Citadel, 1994	3, Three Times	3, Four Times	4, Twice
FIELD GOAL ATTEMPTS	7, at The Citadel, 1994	6, vs. Furman, 2004	7, at The Citadel, 1994	3, Three Times	3, Four Times	4, vs. Florida A&M, 2001
FIRST DOWNS	35, vs. Savannah St., 2013	35, vs. Savannah St., 2013	35, at East Carolina, 1984	30, at Georgia St., 2014	30, at Georgia St., 2014	32, vs. Old Dominion, 2012
FIRST DOWNS RUSHING	31, Twice	31, vs. Glenville St., 1994	31, at Western Carolina, 2012	28, at Georgia St., 2014	28, at Georgia St., 2014	29, vs. Old Dominion, 2012
FIRST DOWNS PASSING	20, vs. East Carolina, 1984	14, Twice	20, at East Carolina, 1984	7, vs. Idaho, 2014	9, at Georgia Tech, 2014	18, vs. Furman, 1985
FUMBLES	9, Three Times	7, vs. Catawba, 1987	9, Three Times	3, Texas State, 2015	4, at North Carolina St., 2014	6, Three Times
FUMBLES LOST	6, vs. Massachusetts, 1998	5, vs. Central Florida, 1983	6, vs. Massachusetts, 1998	3, Texas State, 2015	3, Texas State, 2015	6, vs. Massachusetts, 1998
PENALTIES	19, vs. Johnson C. Smith, 2000	19, vs. Johnson C. Smith, 2000	16, at Elon, 2003	12, at ULM, 2015	12, at ULM, 2015	14, vs. Nicholls St., 1986
PENALTY YARDS	179, Twice	179, vs. Johnson C. Smith, 2000	179, at Elon, 2003	109, at ULM., 2015	109, at ULM., 2015	106, vs. North Carolina A&T, 1986
PUNTS	11, Twice	11, vs. Jacksonville St., 1992	11, at Miami, 1994	8, at Texas St., 2014	8, at Texas St., 2014	9, at Montana, 1995
PUNT RETURNS	10, at VMI, 1993	9, Twice	10, at VMI, 1993	3, Twice	5, vs. Savannah St., 2014	7, vs. Youngstown St., 1999
PUNT RETURN YARDS	143, vs. Chattanooga, 2001	143, vs. Chattanooga, 2001	131, at VMI, 1993	72, vs. Texas St., 2015	72, vs. Texas St., 2015	99, vs. Youngstown St., 1999
KICKOFF RETURNS	9, Twice	7, Three Times	9, Twice	4, twice	9, vs. Navy, 2014	9, vs. Massachusetts, 1998
KO RETURN YARDS	239, at Navy, 2014	170, vs. Elon, 2008	239, at Navy, 2014	127, at Georgia St., 2014	239, at Navy, 2014	169, vs. Massachusetts, 1998
INT CAUGHT	7, Twice	7, Twice	5, Twice	3, twice	3, twice	4, vs. Jackson St., 1985
INT RETURN YARDS	142, vs. Chattanooga, 2001	142, vs. Chattanooga, 2001	104, at Central Florida, 1990	100, at Texas St., 2014	100, at Texas St., 2014	60, Twice
POSSESSION TIME	43:08, vs. Newberry, 1982	43:08, vs. Newberry, 1982	47:59, at South Dakota St., 2005	42:55, Troy, 2015	42:55, Troy, 2015	42:24, vs. Maine, 2011
DEFENSIVE TDS	3, vs. Florida A&M, 20001	3, vs. Florida A&M, 20001	2, Twice	1, Three Times	1, Three Times	3, vs. Florida A&M, 2001
NON-OFFENSE TDS	3, Three Times	3, Twice	3, at Chattanooga, 1994	1, Four Times	1, Five Times	3, vs. Florida A&M, 2001
RUSH YARDS ALLOWED	415, vs. Miami, 1994	323, vs. Eastern Kentucky, 1993	415, at Miami, 1994	394, at Navy, 2014	394, at Navy, 2014	343, vs. Arkansas St., 1986
PASS YARDS ALLOWED	527, at Bethune-Cookman, 1984	481 vs. Nicholls St., 1986	527, at Betune-Cookman, 1984	408, at Georgia St., 2014	408, at Georgia St., 2014	
TOTAL OFF. ALLOWED	712, at Appalachian St., 2009				,	481, vs. Nicholls St., 1986
PASS ATT. ALLOWED	,	583, vs. Florida A&M, 1997	712, at Appalachian St., 2009	517, at New Mexico St., 2014	536, at Georgia St., 2014	481, vs. Nicholls St., 1986 629, at Montana, 1995
	66, at Bethune-Cookman, 1984	583, vs. Florida A&M, 1997 63, vs. Florida A&M, 1997	712, at Appalachian St., 2009 66, at Bethune-Cookman, 1984	517, at New Mexico St., 2014 51, at Texas St., 2014	-	
PASS COMP. ALLOWED					536, at Georgia St., 2014	629, at Montana, 1995
	66, at Bethune-Cookman, 1984	63, vs. Florida A&M, 1997	66, at Bethune-Cookman, 1984	51, at Texas St., 2014	536, at Georgia St., 2014 51, at Texas St., 2014	629, at Montana, 1995 63, vs. Florida A&M, 1997
PASS COMP. ALLOWED	66, at Bethune-Cookman, 1984 42, at Montana, 1995	63, vs. Florida A&M, 1997 37, vs. Florida A&M, 1997	66, at Bethune-Cookman, 1984 42, at Montana, 1995	51, at Texas St., 2014 35, at New Mexico St., 2014	536, at Georgia St., 2014 51, at Texas St., 2014 35, at New Mexico St., 2014	629, at Montana, 1995 63, vs. Florida A&M, 1997 42, at Montana, 1995
PASS COMP. ALLOWED FEWEST	66, at Bethune-Cookman, 1984 42, at Montana, 1995 ALL GAMES	63, vs. Florida A&M, 1997 37, vs. Florida A&M, 1997 HOME	66, at Bethune-Cookman, 1984 42, at Montana, 1995 ROAD	51, at Texas St., 2014 35, at New Mexico St., 2014 SUN BELT GAMES	536, at Georgia St., 2014 51, at Texas St., 2014 35, at New Mexico St., 2014 FBS	629, at Montana, 1995 63, vs. Florida A&M, 1997 42, at Montana, 1995 POSTSEASON
PASS COMP. ALLOWED FEWEST POINTS	66, at Bethune-Cookman, 1984 42, at Montana, 1995 ALL GAMES 0, Five Times	63, vs. Florida A&M, 1997 37, vs. Florida A&M, 1997 HOME 0, vs. Troy, 1992	66, at Bethune-Cookman, 1984 42, at Montana, 1995 ROAD 0, Four Times	51, at Texas St., 2014 35, at New Mexico St., 2014 SUN BELT GAMES 7, Georgia State, 2015	536, at Georgia St., 2014 51, at Texas St., 2014 35, at New Mexico St., 2014 FBS 0, at West Virginia, 2015	629, at Montana, 1995 63, vs. Florida A&M, 1997 42, at Montana, 1995 20STSEASON 0, Twice
PASS COMP. ALLOWED FEWEST POINTS FIRST DOWNS	66, at Bethune-Cookman, 1984 42, at Montana, 1995 ALL GAMES 0, Five Times 5, Twice	63, vs. Florida A&M, 1997 37, vs. Florida A&M, 1997 HOME 0, vs. Troy, 1992 8, vs. Florida A&M, 1992	66, at Bethune-Cookman, 1984 42, at Montana, 1995 ROAD 0, Four Times 5, Twice	51, at Texas St., 2014 35, at New Mexico St., 2014 SUN BELT GAMES 7, Georgia State, 2015 9, at Texas St., 2014	536, at Georgia St., 2014 51, at Texas St., 2014 35, at New Mexico St., 2014 FBS 0, at West Virginia, 2015 9, at Texas St., 2014	629, at Montana, 1995 63, vs. Florida A&M, 1997 42, at Montana, 1995 POSTSEASON 0, Twice 5, at Montana, 1995
PASS COMP. ALLOWED FEWEST POINTS FIRST DOWNS TOTAL OFFENSE	66, at Bethune-Cookman, 1984 42, at Montana, 1995 ALL GAMES 0, Five Times 5, Twice 54, at Miami, 1994	63, vs. Florida A&M, 1997 37, vs. Florida A&M, 1997 HOME 0, vs. Troy, 1992 8, vs. Florida A&M, 1992 175, vs. Troy, 1992	66, at Bethune-Cookman, 1984 42, at Montana, 1995 ROAD 0, Four Times 5, Twice 54, at Miami, 1994	51, at Texas St., 2014 35, at New Mexico St., 2014 SUN BELT GAMES 7, Georgia State, 2015 9, at Texas St., 2014 252, at Appalachian St., 2015	536, at Georgia St., 2014 51, at Texas St., 2014 35, at New Mexico St., 2014 FBS 0, at West Virginia, 2015 9, at Texas St., 2014 224, at West Virginia, 2015	629, at Montana, 1995 63, vs. Florida A&M, 1997 42, at Montana, 1995 POSTSEASON 0, Twice 5, at Montana, 1995 91, vs. Montana, 1995
PASS COMP. ALLOWED FEWEST POINTS FIRST DOWNS TOTAL OFFENSE RUSHING ATTEMPTS	66, at Bethune-Cookman, 1984 42, at Montana, 1995 ALL GAMES 0, Five Times 5, Twice 54, at Miami, 1994 19, at Furman, 2008	63, vs. Florida A&M, 1997 37, vs. Florida A&M, 1997 HOME 0, vs. Troy, 1992 8, vs. Florida A&M, 1992 175, vs. Troy, 1992 21, vs. Albany, 2009	66, at Bethune-Cookman, 1984 42, at Montana, 1995 ROAD 0, Four Times 5, Twice 54, at Miami, 1994 19, at Furman, 2008	51, at Texas St., 2014 35, at New Mexico St., 2014 SUN BELT GAMES 7, Georgia State, 2015 9, at Texas St., 2014 252, at Appalachian St., 2015 38, at Appalachian St., 2015	536, at Georgia St., 2014 51, at Texas St., 2014 35, at New Mexico St., 2014 FBS 0, at West Virginia, 2015 9, at Texas St., 2014 224, at West Virginia, 2015 38, twice	629, at Montana, 1995 63, vs. Florida A&M, 1997 42, at Montana, 1995 POSTSEASON 0, Twice 5, at Montana, 1995 91, vs. Montana, 1995 40, vs. Furman, 1985
PASS COMP. ALLOWED FEWEST POINTS FIRST DOWNS TOTAL OFFENSE RUSHING ATTEMPTS RUSHING YARDS	66, at Bethune-Cookman, 1984 42, at Montana, 1995 ALL GAMES 0, Five Times 5, Twice 54, at Miami, 1994 19, at Furman, 2008 11, at South Dakota St., 2009	63, vs. Florida A&M, 1997 37, vs. Florida A&M, 1997 HOME 0, vs. Troy, 1992 8, vs. Florida A&M, 1992 175, vs. Troy, 1992 21, vs. Albany, 2009 58, vs. Albany, 2009	66, at Bethune-Cookman, 1984 42, at Montana, 1995 ROAD 0, Four Times 5, Twice 54, at Miami, 1994 19, at Furman, 2008 11, at South Dakota St., 2009	51, at Texas St., 2014 35, at New Mexico St., 2014 SUN EIELT GAMES 7, Georgia State, 2015 9, at Texas St., 2014 252, at Appalachian St., 2015 38, at Appalachian St., 2015	536, at Georgia St., 2014 51, at Texas St., 2014 35, at New Mexico St., 2014 FBS 0, at West Virginia, 2015 9, at Texas St., 2014 224, at West Virginia, 2015 38, twice 188, at Appalachian St., 2015	629, at Montana, 1995 63, vs. Florida A&M, 1997 42, at Montana, 1995 205151A5ON 0, Twice 5, at Montana, 1995 91, vs. Montana, 1995 40, vs. Furman, 1985 70, vs. Montana, 1995
PASS COMP. ALLOWED FEWEST POINTS FIRST DOWNS TOTAL OFFENSE RUSHING ATTEMPTS RUSHING YARDS PASS ATTEMPTS	66, at Bethune-Cookman, 1984 42, at Montana, 1995 ALL GAMES 0, Five Times 5, Twice 54, at Miami, 1994 19, at Furman, 2008 11, at South Dakota St., 2009 0, vs. Wofford, 2012	63, vs. Florida A&M, 1997 37, vs. Florida A&M, 1997 HOME 0, vs. Troy, 1992 8, vs. Florida A&M, 1992 175, vs. Troy, 1992 21, vs. Albany, 2009 58, vs. Albany, 2009 0, vs. Wofford, 2012	66, at Bethune-Cookman, 1984 42, at Montana, 1995 ROAD 0, Four Times 5, Twice 54, at Miami, 1994 19, at Furman, 2008 11, at South Dakota St., 2009 3, Three Times	51, at Texas St., 2014 35, at New Mexico St., 2014 SUN BELT GAMES 7, Georgia State, 2015 9, at Texas St., 2014 252, at Appalachian St., 2015 38, at Appalachian St., 2015 188, at Appalachian St., 2015 6, Twice	536, at Georgia St., 2014 51, at Texas St., 2014 35, at New Mexico St., 2014 FBS 0, at West Virginia, 2015 9, at Texas St., 2014 224, at West Virginia, 2015 38, twice 188, at Appalachian St., 2014 5, vs. Savannah St., 2014	629, at Montana, 1995 63, vs. Florida A&M, 1997 42, at Montana, 1995 POSTSEASON 0, Twice 5, at Montana, 1995 91, vs. Montana, 1995 40, vs. Furman, 1985 70, vs. Montana, 1995 3, vs. Maine, 2002
PASS COMP. ALLOWED FEWEST POINTS FIRST DOWNS TOTAL OFFENSE RUSHING ATTEMPTS RUSHING YARDS PASS ATTEMPTS PASS COMPLETIONS	66, at Bethune-Cookman, 1984 42, at Montana, 1995 ALL GAMES 0, Five Times 5, Twice 54, at Miami, 1994 19, at Furman, 2008 11, at South Dakota St., 2009 0, vs. Wofford, 2012 0, Nine Times	63, vs. Florida A&M, 1997 37, vs. Florida A&M, 1997 HOME 0, vs. Troy, 1992 8, vs. Florida A&M, 1992 175, vs. Troy, 1992 21, vs. Albany, 2009 58, vs. Albany, 2009 0, vs. Wofford, 2012 0, Five Times	66, at Bethune-Cookman, 1984 42, at Montana, 1995 ROAD 0, Four Times 5, Twice 54, at Miami, 1994 19, at Furman, 2008 11, at South Dakota St., 2009 3, Three Times 0, Four Times	51, at Texas St., 2014 35, at New Mexico St., 2014 SUN BELT GAMES 7, Georgia State, 2015 9, at Texas St., 2014 252, at Appalachian St., 2015 38, at Appalachian St., 2015 188, at Appalachian St., 2015 6, Twice	536, at Georgia St., 2014 51, at Texas St., 2014 35, at New Mexico St., 2014 FBS 0, at West Virginia, 2015 9, at Texas St., 2014 224, at West Virginia, 2015 38, twice 188, at Appalachian St., 2014 2, at West Virginia, 2015	629, at Montana, 1995 63, vs. Florida A&M, 1997 42, at Montana, 1995 POSTSEASON 0, Twice 5, at Montana, 1995 91, vs. Montana, 1995 40, vs. Furman, 1985 70, vs. Montana, 1995 3, vs. Maine, 2002 1, Three Times
PASS COMP. ALLOWED FEWEST POINTS FIRST DOWNS TOTAL OFFENSE RUSHING ATTEMPTS RUSHING YARDS PASS ATTEMPTS PASS COMPLETIONS PASSING YARDS	66, at Bethune-Cookman, 1984 42, at Montana, 1995 ALL GAMES 0, Five Times 5, Twice 54, at Miami, 1994 19, at Furman, 2008 11, at South Dakota St., 2009 0, vs. Wofford, 2012 0, Nine Times 0, Ten Times	63, vs. Florida A&M, 1997 37, vs. Florida A&M, 1997 HOME 0, vs. Troy, 1992 8, vs. Florida A&M, 1992 175, vs. Troy, 1992 21, vs. Albany, 2009 58, vs. Albany, 2009 0, vs. Wofford, 2012 0, Five Times 0, Six Times	66, at Bethune-Cookman, 1984 42, at Montana, 1995 ROAD 0, Four Times 5, Twice 54, at Miami, 1994 19, at Furman, 2008 11, at South Dakota St., 2009 3, Three Times 0, Four Times	51, at Texas St., 2014 35, at New Mexico St., 2014 SUN BELT GAMES 7, Georgia State, 2015 9, at Texas St., 2014 252, at Appalachian St., 2015 38, at Appalachian St., 2015 188, at Appalachian St., 2015 6, Twice 31, vs. Texas St., 2015	536, at Georgia St., 2014 51, at Texas St., 2014 35, at New Mexico St., 2014 FBS 0, at West Virginia, 2015 9, at Texas St., 2014 224, at West Virginia, 2015 38, twice 188, at Appalachian St., 2014 2, at West Virginia, 2015 7, Western Michigan, 2015	629, at Montana, 1995 63, vs. Florida A&M, 1997 42, at Montana, 1995 POSTSEASON 0, Twice 5, at Montana, 1995 91, vs. Montana, 1995 40, vs. Furman, 1985 70, vs. Montana, 1995 3, vs. Maine, 2002 1, Three Times 17, vs. Youngstown St., 1999
PASS COMP. ALLOWED FEWEST POINTS FIRST DOWNS TOTAL OFFENSE RUSHING ATTEMPTS RUSHING YARDS PASS ATTEMPTS PASS COMPLETIONS PASSING YARDS PENALTIES	66, at Bethune-Cookman, 1984 42, at Montana, 1995 ALL GAMES 0, Five Times 5, Twice 54, at Miami, 1994 19, at Furman, 2008 11, at South Dakota St., 2009 0, vs. Wofford, 2012 0, Nine Times 0, Ten Times 0, Twice	63, vs. Florida A&M, 1997 37, vs. Florida A&M, 1997 HOME 0, vs. Troy, 1992 8, vs. Florida A&M, 1992 175, vs. Troy, 1992 21, vs. Albany, 2009 58, vs. Albany, 2009 0, vs. Wofford, 2012 0, Five Times 0, vs. Wofford, 2011	66, at Bethune-Cookman, 1984 42, at Montana, 1995 ROAD 0, Four Times 5, Twice 54, at Miami, 1994 19, at Furman, 2008 11, at South Dakota St., 2009 3, Three Times 0, Four Times 0, Four Times 0, at Delaware, 1997	51, at Texas St., 2014 35, at New Mexico St., 2014 SUN BELT GAMES 7, Georgia State, 2015 9, at Texas St., 2014 252, at Appalachian St., 2015 38, at Appalachian St., 2015 188, at Appalachian St., 2015 6, Twice 31, vs. Texas St., 2014 1, at South Alabama, 2014	536, at Georgia St., 2014 51, at Texas St., 2014 35, at New Mexico St., 2014 FBS 0, at West Virginia, 2015 9, at Texas St., 2014 224, at West Virginia, 2015 38, twice 188, at Appalachian St., 2014 2, at West Virginia, 2015 7, Western Michigan, 2015 1, Twice	629, at Montana, 1995 63, vs. Florida A&M, 1997 42, at Montana, 1995 POSTSEASON 0, Twice 5, at Montana, 1995 91, vs. Montana, 1995 40, vs. Furman, 1985 70, vs. Montana, 1995 3, vs. Maine, 2002 1, Three Times 17, vs. Youngstown St., 1999 0, at Delaware, 1997
PASS COMP. ALLOWED FEWEST POINTS FIRST DOWNS TOTAL OFFENSE RUSHING ATTEMPTS RUSHING YATDS PASS ATTEMPTS PASS COMPLETIONS PASSING YARDS PENALTIES PENALTY YARDS	66, at Bethune-Cookman, 1984 42, at Montana, 1995 ALL GAMES 0, Five Times 5, Twice 54, at Miami, 1994 19, at Furman, 2008 11, at South Dakota St., 2009 0, vs. Wofford, 2012 0, Nine Times 0, Twice 0, Twice	63, vs. Florida A&M, 1997 37, vs. Florida A&M, 1997 HOME 0, vs. Troy, 1992 8, vs. Florida A&M, 1992 175, vs. Troy, 1992 21, vs. Albany, 2009 58, vs. Albany, 2009 0, vs. Wofford, 2012 0, Five Times 0, vs. Wofford, 2011 0, vs. Wofford, 2011	66, at Bethune-Cookman, 1984 42, at Montana, 1995 ROAD 0, Four Times 5, Twice 54, at Miami, 1994 19, at Furman, 2008 11, at South Dakota St., 2009 3, Three Times 0, Four Times 0, four Times 0, at Delaware, 1997 0, at Delaware, 1997	51, at Texas St., 2014 35, at New Mexico St., 2014 SUN BELT GAMES 7, Georgia State, 2015 9, at Texas St., 2014 252, at Appalachian St., 2015 38, at Appalachian St., 2015 188, at Appalachian St., 2015 6, Twice 31, vs. Texas St., 2015 1, at South Alabama, 2014 10, at South Alabama, 2014	536, at Georgia St., 2014 51, at Texas St., 2014 35, at New Mexico St., 2014 FBS 0, at West Virginia, 2015 9, at Texas St., 2014 224, at West Virginia, 2015 38, twice 188, at Appalachian St., 2014 2, at West Virginia, 2015 7, Western Michigan, 2015 1, Twice 10, at South Alabama, 2014	629, at Montana, 1995 63, vs. Florida A&M, 1997 42, at Montana, 1995 POSTSEASON 0, Twice 5, at Montana, 1995 91, vs. Montana, 1995 40, vs. Furman, 1985 70, vs. Montana, 1995 3, vs. Maine, 2002 1, Three Times 17, vs. Youngstown St., 1999 0, at Delaware, 1997 0, at Delaware, 1997
PASS COMP. ALLOWED FEWEST POINTS FIRST DOWNS TOTAL OFFENSE RUSHING ATTEMPTS RUSHING YARDS PASS ATTEMPTS PASS COMPLETIONS PASSING YARDS PENALTY YARDS PUNTS	66, at Bethune-Cookman, 1984 42, at Montana, 1995 ALL GAMES 0, Five Times 5, Twice 54, at Miami, 1994 19, at Furman, 2008 11, at South Dakota St., 2009 0, vs. Wofford, 2012 0, Nine Times 0, Ten Times 0, Twice 0, Twice 0, Ten Times	63, vs. Florida A&M, 1997 37, vs. Florida A&M, 1997 HOME 0, vs. Troy, 1992 8, vs. Florida A&M, 1992 175, vs. Troy, 1992 21, vs. Albany, 2009 58, vs. Albany, 2009 0, vs. Wofford, 2012 0, Five Times 0, vs. Wofford, 2011 0, vs. Wofford, 2011 0, vs. Wofford, 2011 0, Nine Times	66, at Bethune-Cookman, 1984 42, at Montana, 1995 ROAD 0, Four Times 5, Twice 54, at Miami, 1994 19, at Furman, 2008 11, at South Dakota St., 2009 3, Three Times 0, Four Times 0, Four Times 0, at Delaware, 1997 0, at Delaware, 1997 0, at South Florida, 1997	51, at Texas St., 2014 35, at New Mexico St., 2014 SUN EIELT GAMES 7, Georgia State, 2015 9, at Texas St., 2014 252, at Appalachian St., 2015 38, at Appalachian St., 2015 188, at Appalachian St., 2015 6, Twice 31, vs. Texas St., 2015 1, at South Alabama, 2014 10, at South Alabama, 2014 1, Four Times	536, at Georgia St., 2014 51, at Texas St., 2014 35, at New Mexico St., 2014 FBS 0, at West Virginia, 2015 9, at Texas St., 2014 224, at West Virginia, 2015 38, twice 188, at Appalachian St., 2014 2, at West Virginia, 2015 5, vs. Savannah St., 2014 2, at West Virginia, 2015 7, Western Michigan, 2015 1, Twice 10, at South Alabama, 2014 0, vs. Savannah St., 2014	629, at Montana, 1995 63, vs. Florida A&M, 1997 42, at Montana, 1995 POSTSEASON 0, Twice 5, at Montana, 1995 91, vs. Montana, 1995 40, vs. Furman, 1985 70, vs. Montana, 1995 3, vs. Maine, 2002 1, Three Times 17, vs. Youngstown St., 1999 0, at Delaware, 1997 0, vs. Old Dominion, 2011
PASS COMP. ALLOWED FEWEST POINTS FIRST DOWNS TOTAL OFFENSE RUSHING ATTEMPTS RUSHING YARDS PASS ATTEMPTS PASS COMPLETIONS PASSING YARDS PENALTIES PENALTY YARDS PUNTS POSSESSION TIME	66, at Bethune-Cookman, 1984 42, at Montana, 1995 ALL GAMES 0, Five Times 5, Twice 54, at Miami, 1994 19, at Furman, 2008 11, at South Dakota St., 2009 0, vs. Wofford, 2012 0, Nine Times 0, Ten Times 0, Twice 0, Twice 0, Ten Times	63, vs. Florida A&M, 1997 37, vs. Florida A&M, 1997 HOME 0, vs. Troy, 1992 8, vs. Florida A&M, 1992 175, vs. Troy, 1992 21, vs. Albany, 2009 58, vs. Albany, 2009 0, vs. Wofford, 2012 0, Five Times 0, vs. Wofford, 2011 0, vs. Wofford, 2011 0, vs. Wofford, 2011 0, Nine Times 16:38, vs. Troy, 1992	66, at Bethune-Cookman, 1984 42, at Montana, 1995 ROAD 0, Four Times 5, Twice 54, at Miami, 1994 19, at Furman, 2008 11, at South Dakota St., 2009 3, Three Times 0, Four Times 0, Four Times 0, at Delaware, 1997 0, at Delaware, 1997 0, at South Florida, 1997 23-44, at The Citadel, 2008	51, at Texas St., 2014 35, at New Mexico St., 2014 SUN BELT GAMES 7, Georgia State, 2015 9, at Texas St., 2014 252, at Appalachian St., 2015 38, at Appalachian St., 2015 188, at Appalachian St., 2015 6, Twice 31, vs. Texas St., 2015 1, at South Alabama, 2014 10, at South Alabama, 2014 1, Four Times 26:39, at Appalachian St., 2015	536, at Georgia St., 2014 51, at Texas St., 2014 35, at New Mexico St., 2014 FBS 0, at West Virginia, 2015 9, at Texas St., 2014 224, at West Virginia, 2015 38, twice 188, at Appalachian St., 2014 2, at West Virginia, 2015 7, Western Michigan, 2015 1, Twice 10, at South Alabama, 2014 0, vs. Savannah St., 2014 25:18, at Georgia Tech, 2014	629, at Montana, 1995 63, vs. Florida A&M, 1997 42, at Montana, 1995 POSTSEASON 0, Twice 5, at Montana, 1995 91, vs. Montana, 1995 40, vs. Furman, 1985 70, vs. Montana, 1995 3, vs. Maine, 2002 1, Three Times 17, vs. Youngstown St., 1999 0, at Delaware, 1997 0, vs. Old Dominion, 2011 21:28, vs. Eastern Kentucky, 2002
PASS COMP. ALLOWED FEWEST POINTS FIRST DOWNS TOTAL OFFENSE RUSHING ATTEMPTS RUSHING YARDS PASS ATTEMPTS PASS COMPLETIONS PASSING YARDS PENALTIES PENALTY YARDS PUNTS POSSESSION TIME RUSH YARDS ALLOWED	66, at Bethune-Cookman, 1984 42, at Montana, 1995 ALL GAMES 0, Five Times 5, Twice 54, at Miami, 1994 19, at Furman, 2008 11, at South Dakota St., 2009 0, vs. Wofford, 2012 0, Nine Times 0, Ten Times 0, Twice 0, Twice 0, Twice 16:38, vs. Troy, 1992 -19, at Elon, 2007	63, vs. Florida A&M, 1997 37, vs. Florida A&M, 1997 HOME 0, vs. Troy, 1992 8, vs. Florida A&M, 1992 175, vs. Troy, 1992 21, vs. Albany, 2009 58, vs. Albany, 2009 0, vs. Wofford, 2012 0, Five Times 0, vs. Wofford, 2011 0, Nine Times 16:38, vs. Troy, 1992 -12, vs. Western Carolina, 2009	66, at Bethune-Cookman, 1984 42, at Montana, 1995 ROAD 0, Four Times 5, Twice 54, at Miami, 1994 19, at Furman, 2008 11, at South Dakota St., 2009 3, Three Times 0, Four Times 0, Four Times 0, at Delaware, 1997 0, at Delaware, 1997 0, at South Florida, 1997 23:44, at The Citadel, 2008 –19, at Elon, 2007	51, at Texas St., 2014 35, at New Mexico St., 2014 SUN BELT GAMES 7, Georgia State, 2015 9, at Texas St., 2014 252, at Appalachian St., 2015 38, at Appalachian St., 2015 188, at Appalachian St., 2015 6, Twice 31, vs. Texas St., 2014 10, at South Alabama, 2014 11, Four Times 26:39, at Appalachian St., 2015 19, vs. UL Monroe, 2014	536, at Georgia St., 2014 51, at Texas St., 2014 35, at New Mexico St., 2014 FBS 0, at West Virginia, 2015 9, at Texas St., 2014 224, at West Virginia, 2015 38, twice 188, at Appalachian St., 2014 2, at West Virginia, 2015 7, Western Michigan, 2015 1, Twice 10, at South Alabama, 2014 0, vs. Savannah St., 2014 25:18, at Georgia Tech, 2014 19, vs. UL Monroe, 2014	629, at Montana, 1995 63, vs. Florida A&M, 1997 42, at Montana, 1995 POSTSEASON 0, Twice 5, at Montana, 1995 91, vs. Montana, 1995 40, vs. Furman, 1985 70, vs. Montana, 1995 3, vs. Maine, 2002 1, Three Times 17, vs. Youngstown St., 1999 0, at Delaware, 1997 0, vs. Old Dominion, 2011 21:28, vs. Eastern Kentucky, 2002 51, vs. Central Florida, 1990
PASS COMP. ALLOWED FEWEST POINTS FIRST DOWNS TOTAL OFFENSE RUSHING ATTEMPTS RUSHING YARDS PASS ATTEMPTS PASS COMPLETIONS PASSING YARDS PENALTIES PENALTY YARDS PUNTS POSSESSION TIME RUSH YARDS ALLOWED PASS YARDS ALLOWED	66, at Bethune-Cookman, 1984 42, at Montana, 1995 ALL GAMES 0, Five Times 5, Twice 54, at Miami, 1994 19, at Furman, 2008 11, at South Dakota St., 2009 0, vs. Wofford, 2012 0, Nine Times 0, Ten Times 0, Twice 0, Twice 0, Ten Times 16:38, vs. Troy, 1992 -19, at Elon, 2007 0, at The Citadel, 1993	63, vs. Florida A&M, 1997 37, vs. Florida A&M, 1997 HOME 0, vs. Troy, 1992 8, vs. Florida A&M, 1992 175, vs. Troy, 1992 21, vs. Albany, 2009 58, vs. Albany, 2009 0, vs. Wofford, 2012 0, Five Times 0, vs. Wofford, 2011 0, vs. Wofford, 2011 0, vs. Wofford, 2011 0, Nine Times 16:38, vs. Troy, 1992 -12, vs. Western Carolina, 2009 0, vs. The Citadel, 1993	66, at Bethune-Cookman, 1984 42, at Montana, 1995 ROAD 0, Four Times 5, Twice 54, at Miami, 1994 19, at Furman, 2008 11, at South Dakota St., 2009 3, Three Times 0, Four Times 0, Four Times 0, at Delaware, 1997 0, at Delaware, 1997 0, at South Florida, 1997 23:44, at The Citadel, 2008 -19, at Elon, 2007 7, at The Citadel, 1994	51, at Texas St., 2014 35, at New Mexico St., 2014 SUN BELT GAMES 7, Georgia State, 2015 9, at Texas St., 2014 252, at Appalachian St., 2015 38, at Appalachian St., 2015 188, at Appalachian St., 2015 6, Twice 31, vs. Texas St., 2014 10, at South Alabama, 2014 11, Four Times 26:39, at Appalachian St., 2015 19, vs. UL Monroe, 2014 13, vs. Troy, 2014	536, at Georgia St., 2014 51, at Texas St., 2014 35, at New Mexico St., 2014 FBS 0, at West Virginia, 2015 9, at Texas St., 2014 224, at West Virginia, 2015 38, twice 188, at Appalachian St., 2014 2, at West Virginia, 2015 7, Western Michigan, 2015 1, Twice 10, at South Alabama, 2014 0, vs. Savannah St., 2014 25:18, at Georgia Tech, 2014 19, vs. UL Monroe, 2014 13, vs. Troy, 2014	629, at Montana, 1995 63, vs. Florida A&M, 1997 42, at Montana, 1995 POSTSEASON 0, Twice 5, at Montana, 1995 91, vs. Montana, 1995 40, vs. Furman, 1985 70, vs. Montana, 1995 3, vs. Maine, 2002 1, Three Times 17, vs. Youngstown St., 1999 0, at Delaware, 1997 0, at Delaware, 1997 0, vs. Old Dominion, 2011 21:28, vs. Eastern Kentucky, 2002 51, vs. Central Florida, 1990 11, vs. The Citadel, 1990

INDIVIDUAL DIICHING VADDS	
RUSHING YARDS Opponent	
• •	
RUSHING ATTEMPTS	
	37, Brandon Walker (East Tennessee State), 11/2/96
3	34, Jerick McKinnon vs. Central Arkansas, 12/1/12
RUSHING TOUCHDOWNS	
deorgia Southern	5, Gerald Harris vs North Carolina A&T, 11/29/86 (P)
PASSING COMPLETIONS	3, default fluiffs v3 Not til Calolina /(x1, 11/25/00 (1)
• •	30, Lee Chapple vs. Albany, 9/5/09
PASSING ATTEMPTS	
• •	63, Otteman Sampson (Florida A&M), 11/29/97 (P)
•	
PASSING YARDS	
• •	
•	
PASSING TOUCHDOWNS	5, Taylor Heineicke (Old Dominion), 12/3/11
• •	
ocorgia Jouthern	4, Greg Hill vs. W. Illinois, 12/12/98
RECEIVING YARDS	7, Grey Hill V3. W. Hilliol3, 12/12/70
	231 (7), Sean Price (Appalachian State), 11/3/12
• •	
RECEPTIONS	
	15, Scott Dahlquist (Idaho), 12/1/90 (P)
	10, Raja Andrews vs. Samford, 11/8/08
RECEIVING TOUCHDOWNS	
	4, Remi Watson (Bethune-Cookman), 10/11/86
•	
PUNTING AVERAGE (MIN. 3)	51.0 Dec Feele (Feelers as) 11/2/12
	51.0, Ray Early (Furman) 11/2/13 48.2, Charlie Edwards vs. Chattanooga, 9/17/09
TACKLES	
IACKELS	
Onnonent	22 Marcus Bradley (Western Carolina) 10/11/97
• •	
• •	
Georgia SouthernINTERCEPTIONS	• • • • • • • • • • • • • • • • • • • •
Georgia Southern INTERCEPTIONS Opponent	ght times, last by Tarris Batiste (Georgia State), 12/5/153, Rodney Oglesby vs. Savannah State, 9/7/91
Georgia SouthernINTERCEPTIONS Opponent	22, Edward Thomas vs. VMI, 10/5/96 ght times, last by Tarris Batiste (Georgia State), 12/5/15
Georgia Southern	ght times, last by Tarris Batiste (Georgia State), 12/5/153, Rodney Oglesby vs. Savannah State, 9/7/91
Georgia Southern	ght times, last by Tarris Batiste (Georgia State), 12/5/153, Rodney Oglesby vs. Savannah State, 9/7/91 Antonio Glover vs. Western Michigan, 9/12/15
Georgia Southern	ght times, last by Tarris Batiste (Georgia State), 12/5/15
Georgia Southern	ght times, last by Tarris Batiste (Georgia State), 12/5/15
Georgia Southern	ght times, last by Tarris Batiste (Georgia State), 12/5/15
Georgia Southern	ght times, last by Tarris Batiste (Georgia State), 12/5/15
Georgia Southern	ght times, last by Tarris Batiste (Georgia State), 12/5/15
Georgia Southern INTERCEPTIONS Opponent	ght times, last by Tarris Batiste (Georgia State), 12/5/15
Georgia Southern	ght times, last by Tarris Batiste (Georgia State), 12/5/15
Georgia Southern	22, Edward Thomas vs. VMI, 10/5/96 ght times, last by Tarris Batiste (Georgia State), 12/5/15
Georgia Southern	
Georgia Southern INTERCEPTIONS Deponent Georgia Southern FEAM FIRST DOWNS Deponent Georgia Southern MOST RUSHING YARDS Deponent Georgia Southern FEWEST RUSHING YARDS Deponent Georgia Southern FEWEST RUSHING YARDS Deponent Georgia Southern Georgia Southern MOST PASSING YARDS Deponent Georgia Southern MOST PASSING YARDS Deponent Georgia Southern MOST PASSING YARDS Deponent Georgia Southern	
Georgia Southern INTERCEPTIONS Opponent	
Georgia Southern INTERCEPTIONS Deponent Georgia Southern FERAM FIRST DOWNS Deponent Georgia Southern MOST RUSHING YARDS Deponent Georgia Southern MOST RUSHING YARDS Deponent Georgia Southern MOST PASSING YARDS Deponent Georgia Southern MOST PASSING YARDS Deponent Georgia Southern MOST PASSING YARDS Deponent Georgia Southern FEWEST PASSING YARDS Deponent	22, Edward Thomas vs. VMI, 10/5/96 ght times, last by Tarris Batiste (Georgia State), 12/5/15
Georgia Southern INTERCEPTIONS Deponent Georgia Southern FEAM FIRST DOWNS Deponent Georgia Southern MOST RUSHING YARDS Deponent Georgia Southern MOST RUSHING YARDS Deponent Georgia Southern MOST PASSING YARDS Deponent Georgia Southern MOST PASSING YARDS Deponent Georgia Southern Georgia Southern	
Georgia Southern INTERCEPTIONS Opponent	22, Edward Thomas vs. VMI, 10/5/96 ght times, last by Tarris Batiste (Georgia State), 12/5/15
Georgia Southern INTERCEPTIONS Opponent	22, Edward Thomas vs. VMI, 10/5/96 ght times, last by Tarris Batiste (Georgia State), 12/5/15
Georgia Southern INTERCEPTIONS Opponent	22, Edward Thomas vs. VMI, 10/5/96 ght times, last by Tarris Batiste (Georgia State), 12/5/15
Georgia Southern	22, Edward Thomas vs. VMI, 10/5/96 ght times, last by Tarris Batiste (Georgia State), 12/5/15
Georgia Southern	22, Edward Thomas vs. VMI, 10/5/96 ght times, last by Tarris Batiste (Georgia State), 12/5/15 3, Rodney Oglesby vs. Savannah State, 9/7/91 Antonio Glover vs. Western Michigan, 9/12/15
Georgia Southern	22, Edward Thomas vs. VMI, 10/5/96 ght times, last by Tarris Batiste (Georgia State), 12/5/15
Georgia Southern	22, Edward Thomas vs. VMI, 10/5/96 ght times, last by Tarris Batiste (Georgia State), 12/5/15
Georgia Southern	22, Edward Thomas vs. VMI, 10/5/96 ght times, last by Tarris Batiste (Georgia State), 12/5/15 3, Rodney Oglesby vs. Savannah State, 9/7/91 Antonio Glover vs. Western Michigan, 9/12/15 4, (Western Carolina), 9/19/09 35, vs. Savannah Sate, 8/31/13 323, by Eastern Kentucky, 11/27/93 634, vs. Western Carolina, 9/24/11
Georgia Southern INTERCEPTIONS Opponent	22, Edward Thomas vs. VMI, 10/5/96 ght times, last by Tarris Batiste (Georgia State), 12/5/15 3, Rodney Oglesby vs. Savannah State, 9/7/91 Antonio Glover vs. Western Michigan, 9/12/15 4, (Western Carolina), 9/19/09 35, vs. Savannah Sate, 8/31/13 323, by Eastern Kentucky, 11/27/93 634, vs. Western Carolina, 9/24/11
Georgia Southern INTERCEPTIONS Opponent	22, Edward Thomas vs. VMI, 10/5/96 ght times, last by Tarris Batiste (Georgia State), 12/5/15 3, Rodney Oglesby vs. Savannah State, 9/7/91 Antonio Glover vs. Western Michigan, 9/12/15 4, (Western Carolina), 9/19/09 35, vs. Savannah Sate, 8/31/13 323, by Eastern Kentucky, 11/27/93 634, vs. Western Carolina, 9/24/11

MOST F	POINTS					
• • •						
Georgia	Southern		84,	vs. Johnso	n C. Smith, 9	/11/04
LONGE	ST PLAYS					
RUSH			99t by Mich	ael Hobbs	(Wofford), 1	1/4/06
PASS		94t by Stefpon	Hawkins from Brian Han	npton (Cha	ttanooga), 9	/27/97
FIELD G	0AL		63 by Tim Fole	y vs. Jame	s Madison, 1	1/7/87
PUNT			79 by Bo	b Hooper	(Samford), 1	1/8/08
KICKOFI	F RETURN		,	•		
			100t by Xavier Godard			
		JRN				
RECOVE	RED FUMBL	E RETURN	97t by Rodney Ogle	esby vs. Va	dosta State,	9/1/90
DAIII C	ON CTADIII	M ATTENDANCE RECORD	•			
		Opponent		W-L	Score	
1.		Stephen F. Austin		W	37-34	NC
2.	24,872	The Citadel	9/19/15	W	48-13	
3.	24,535	Appalachian State	9/25/14	W	34-14	
4.		Chattanooga		W	34-13	
5.	•	New Mexico State		W	56-26	
6.		Western Michigan		W	43-17	
7.		Georgia State		L	7-34	
8.		Furman		L	22-24	
9.		Idaho		W	47-24	NC
10.		Nevada		W	36-13	NC
11. 12.		Savannah State		W W	69-6 83-9	
13.		Savannah State Appalachian State		W	63-9 54-7	
14.	,	Appalachian State		VV L	28-31	
15.		Appalachian State		W	34-28	
16.		Tusculum		W	62-21	-
17.		Furman		W	20-10	
18.		West Georgia		W	45-21	
19.		Wofford		L	31-33	
20.	21,067	James Madison	11/3/90	W	31-13	
21.	20,983	Wofford	10/13/12	W	17-9	
22.		Appalachian State		L	36-37	
23.		Samford		W	35-16	
24.		McNeese State		L	20-23	
25.		Chattanooga		W	28-27	
26. 27.		Savannah State Savannah State		W W	35-14 48-3	ļ
27.		Appalachian State		W	40-3 37-24	
26. 29.		Samford		W	49-21	
30.		UL Monroe		W	43-11	
31.		Central Connecticut Stat		ï	13-17	
32.		Jacksonville		W	58-0	
33.		Appalachian State		W-OT	21-14	
34.	19,808	Furman	11/5/05	W	27-24	
35.	19,640	UCF	10/21/89	W	31-17	
WINNI	NG AT PAUL	.SON				
Overall	Record				1	81-33 (.845)
Overall I	NCAA Playof	f Record				33-3 (.917)
	DEAVE					
WIN ST		li-		20	0/27/07	7+- 12/15/01
Longest	winning Str	eaks				
				-		I FCS record) 35 to 9/22/90
						10 to 11/3/12
						to 11/28/15
						00 to 11/2/91
						94 to 9/21/95
						• • • •

EAGLES ON TELEVISION/ONLINE

0/17/92	WICI	Drochytorian College	W 25 21	I 0/4/04	TCM Courth	at Coordia	1 20 40
9/17/83 12/13/85	WJCL WJCL	Presbyterian College at Northern Iowa	W, 35-21 W, 40-33	9/4/04 9/18/04	FSN-South FSN-South	at Georgia Wofford	L, 28-48 W, 58-14
12/13/85	ESPN (national)	vs. Furman	W, 44-42	9/25/04	CSS	at Chattanooga	W, 51-17
8/30/86	WJCL	at Florida	L, 14-38	10/16/04	CSS	Appalachian State	W, 54-7
12/13/86	WJCL	at Nevada	W, 48-38	11/6/04	C-SET	at Furman	L, 22-29
12/19/86	ESPN (national)	vs. Arkansas State	W, 48-21	11/13/04	NBC-Miami	at Florida International	W, 53-32
11/28/87	WJCL	Maine	W-0T, 31-28	11/27/04	ESPN2 (national)	New Hampshire	L, 23-27
12/5/87	WJCL	at Appalachian State	L, 0-19	9/3/05	CSS-CN8	at Northeastern	W-0T, 41-38
9/17/88	WJCL	at Chattanooga	W, 13-3	9/17/05	CSS	at Wofford	L, 17-21
10/8/88	SportSouth	Eastern Kentucky	L, 6-10	9/24/05	CSS	Chattanooga	W, 48-10
12/17/88	ESPN (national)	vs. Furman Middle Tennessee	L, 12-17	10/8/05 10/15/05	CSS FSN-South	Western Carolina	W, 45-7
9/21/89 11/4/89	ESPN (national) GS Sports Network	at James Madison	W, 26-0 W, 36-21	10/15/05	CSS	at Appalachian State The Citadel	L, 7-24 W, 49-14
11/18/89	GS Sports Network	Marshall	W, 63-31	11/5/05	FSN-South	Furman	W, 27-24
12/16/89	ESPN (national)	Stephen F. Austin	W, 37-34	11/26/05	ESPN2 (national)	at Texas State	L, 35-50
9/15/90	Sunshine Network	at Florida State	L, 6-48	9/9/06	CSS	Central Connecticut State	L, 13-17
10/6/90	GS Sports Network	at Marshall	W, 17-14	9/16/06	CSS	Coastal Carolina	W, 38-21
10/20/90	GS Sports Network	at UCF	W, 38-17	10/21/06	SportSouth	Appalachian State	L-20T, 20-27
11/3/90	GS Sports Network	James Madison	W, 31-13	11/4/06	CSS	Wofford	L, 10-28
11/10/90	GS Sports Network	at Chattanooga	W, 23-20	11/11/06	CSS	at Furman	L, 10-13
12/15/90	CBS (national)	Nevada	W, 36-19	9/15/07	SportSouth	at Coastal Carolina	W, 42-34
9/14/91	GS Sports Network	at UL Monroe	L, 13-21	9/22/07	CSS	Chattanooga	L-0T, 38-45
10/5/91	SportSouth	at Eastern Kentucky UCF	L, 6-10	9/29/07 10/13/07	CSS	Western Carolina at Elon	W, 50-21
10/26/91 11/2/91	GS Sports Network GS Sports Network	Youngstown State	W, 20-6 L, 17-19	10/13/07	SportSouth MASN	at Appalachian State	L-20T, 33-36 W, 38-35
9/5/92	SportSouth	Florida A&M	L, 17-19 L, 17-28	10/20/07	CSS	The Citadel	W, 36-33 W, 21-17
9/19/92	SportSouth	at Furman	W, 21-0	11/10/07	SportSouth	Furman	L, 22-24
10/10/92	PPV	at Georgia	L, 7-34	8/30/08	PPV	at Georgia	L, 21-45
10/17/92	SportSouth	James Madison	W, 24-17	9/20/08	CSS	Elon	L, 20-22
9/11/93	SportSouth	The Citadel	W, 16-6	9/27/08	CSS	Wofford	L-0T, 37-38
9/18/93	SportSouth	at Marshall	L, 3-13	10/18/08	SportSouth	Appalachian State	L, 36-37
10/16/93	SportSouth	at Appalachian State	W, 34-28	11/8/08	CSS	Samford	L, 17-27
12/4/93	SportSouth	at Youngstown State	L, 14-34	11/15/08	SportSouth	at Furman	W, 17-10
9/3/94	SportSouth	at Miami	L, 0-56	10/14/09	SportSouth	at Appalachian State	L, 16-52
9/17/94 9/24/94	SportSouth SportSouth	Marshall at Chattanooga	L, 13-34 W, 56-20	9/11/10 9/25/10	CBS College Sports (national) CSS	at Navy Elon	L, 7-13 W, 38-21
10/22/94	SportSouth	East Tennessee State	W, 24-23	11/27/10	NCAA.com	South Carolina State	W, 41-16
9/16/95	SportSouth	at Marshall	L,7-37	12/4/10	NCAA.com	at William & Mary	W, 41-10 W, 31-15
9/23/95	SportSouth	Chattanooga	W, 35-9	12/11/10	ESPN3.com	at Wofford	W, 23-20
10/14/95	SportSouth	at Appalachian State	L, 17-27	12/18/10	ESPNU	at Delaware	L, 10-27
9/1/96	SportSouth / Sunshine Network	at Florida	L, 14-62	10/24/11	PBS-ESPN3	Chattanooga	W, 28-27
9/21/96	WSAZ (Huntington, W.Va.)	Marshall	L, 13-29	10/15/11	PBS-ESPN3	Furman	W, 50-20
10/26/96	SportSouth	at The Citadel	L, 20-35	10/29/11	PBS-ESPN3	at Appalachian State	L, 17-24
11/1/97	SportSouth	at East Tennessee State	W, 38-30	11/19/11	PPV-ESPN3	at Alabama	L, 21-45
11/15/97	SportsChannel Fla.	at South Florida	W, 24-23	12/3/11	ESPN3	Old Dominion	W, 55-48
9/26/98	SportSouth	at Chattanooga	W, 42-25	12/10/11	ESPN3	Maine	W, 35-23
10/31/98 11/14/98	SportSouth SportsChannel Fla.	East Tennessee State South Florida	W, 47-26 W, 28-23	12/17/11 11/19/12	ESPNU (national) WSB-TV Atlanta	at North Dakota State at Georgia	L, 7-35 L, 14-45
12/19/98	ESPN (national)	vs. Massachusetts	vv, 20-23 L, 43-55	12/8/12	ESPN (national)	at Old Dominion	L, 14-45 W, 49-35
9/18/99	Fox Sports	at Oregon State	L, 41-48	12/14/12	ESPN2 (national)	at North Dakota State	L, 20-23
10/16/99	FSN-South	at Appalachian State	L, 16-17	10/26/13	ESPN3	at Appalachian State	L, 14-38
10/23/99	FSN-South	The Citadel	W, 34-17	11/23/13	PPV-ESPN3	at Florida	W, 26-20
11/6/99	FSN-South	Furman	W, 41-38	8/30/14	ACC Network	at NC State	L, 23-24
12/11/99	ESPN (regional)	Illinois State	W, 28-17	9/6/14	ESPN3	Savannah State	W, 83-9
12/18/99	ESPN (national)	vs. Youngstown State	W, 59-24	9/13/14	ACC Network	at Georgia Tech	L, 38-42
9/2/00	PPV	at Georgia	L, 7-29	9/20/14	ESPN3	at South Alabama	W, 28-6
10/14/00	CSS	Appalachian State	W, 34-28	9/25/14	ESPNU (national)	Appalachian State	W, 34-14
10/21/00	CSS	at The Citadel	W, 27-10	10/4/14	ESPN3	at New Mexico State	W, 36-28
11/4/00 12/9/00	CSS ESPN (regional)	at Furman at Delaware	L, 10-45 W, 27-18	10/11/14 10/25/14	ESPN3 ESPN3	Idaho at Georgia State	W, 47-24 W, 69-31
12/16/00	ESPN (regional)	vs. Montana	W, 27-16 W, 27-25	10/23/14	ESPNU (national)	Troy	W, 69-31 W, 42-10
9/8/01	CSS	Delaware	W, 27-23 W, 38-7	11/8/14	ESPN3	at Texas State	W, 42-10 W, 28-25
9/29/01	CSS	at VMI	W, 31-14	11/15/14	CBS Sports Network (national)	at Navy	L, 19-52
10/13/01	FSNS	at Appalachian State	W, 27-18	11/29/14	ESPN3	ULM	W, 22-16
10/27/01	CSS	at East Tennessee State	L, 16-19	9/5/15	Fox Sports Net (national)	at West Virginia	L, 0-44
11/3/01	FSNS	Furman	W, 20-10	9/12/15	ESPN3	Western Michigan	W, 43-17
12/15/01	ESPN (regional)	Furman	L, 17-24	9/19/15	ESPN3	The Citadel	W, 48-13
10/19/02	FSNS	Appalachian State	W, 36-20	9/26/15	ESPN3	at Idaho	W, 44-20
11/2/02	FSNS	East Tennessee State	W, 40-7	10/3/15	ESPN3	at ULM	W, 51-31
11/9/02	FSNS	at Furman	W, 42-21	10/17/15	ESPN3	New Mexico State	W, 56-26
13/7/03	WABI (Orono, Maine)	Maine	W, 31-7	10/22/15	ESPNU (national)	at Appalachian State	L, 13-31
12/7/02			L, 28-31	10/29/15	ESPNU (national)	Texas State	W, 37-13
12/14/02	ESPN2 (regional)	Western Kentucky	10 34	11/1/1/15	FCDN3	at Trov	\N AE 10
12/14/02 9/13/03	ESPN2 (regional) FSN-South	at McNeese State	L, 15-34	11/14/15	ESPN3 ESPNII (national)	at Troy	W, 45-10
12/14/02 9/13/03 9/20/03	ESPN2 (regional) FSN-South FSN-South	at McNeese State at Wofford	L, 14-20	11/21/15	ESPNU (national)	at Georgia	L, 17-23
12/14/02 9/13/03 9/20/03 10/18/03	ESPN2 (regional) FSN-South FSN-South FSN-South	at McNeese State at Wofford at Appalachian State	L, 14-20 L, 21-28	11/21/15 11/28/15	ESPNU (national) ESPN3	at Georgia South Alabama	L, 17-23 W, 55-17
12/14/02 9/13/03 9/20/03	ESPN2 (regional) FSN-South FSN-South	at McNeese State at Wofford	L, 14-20	11/21/15	ESPNU (national)	at Georgia	L, 17-23

ALL-TIME RESULTS

GEORGIA NORMAL	. SCH00	<u>)L</u>	SOUTH GEORG TEACHERS COLL			1934 B.L. 'Crook' Smith • 5-6			GEORGIA TEACH	IERS	
1924						Jacksonville Tech	W	19-13			
E.G. Cromartie • 1-0			1929			Brewton-Parker	L	0-6	1939		
Parris Island Marines		NA	B.L. 'Crook' Smith • 2-1-2			Stetson	L	0-19	B.L. 'Crook' Smith • 6-5		
			Richmond Academy	L	13-19	Tampa	W	21-13	Stetson	1	0-19
Savannah High School	W	NA 6-0	Brewton-Parker	W	62-0	Appalachian State	W	22-13	Troy Tech	Ĺ	6-7
Douglas A&M	VV	0-0	Middle Georgia	T	7-7	Middle Georgia	W	6-0	Havana	W	14-0
			South Georgia A&M		NA	South Georgia State	W	19-0	Snead	W	13-7
1925			Piedmont	T		Georgia Military	L	0-19	Armstrong State	W	7-0
E.G. Cromartie • 1-2				- 1	0-0	Newberry	L	20-21	J		
Richmond Academy	L	NA	Norman Park	-	NA	Troy	L	12-19	Jacksonville Tech	W	13-0
Benedictine	Ĺ	NA	South Georgia J.C.	-	NA	Appalachian State	L	6-7	Havana	W	14-0
Brewton-Parker	W	NA	Brewton-Parker	-	NA	, ipparaeman state	-	• •	South Georgia	L	6-12
Siewton-i arkei	vv	INA	Tifton	W	13-6	1035			Middle Georgia	L	7-13
						1935			Appalachian State	L	0-59
1926			1930			B.L. 'Crook' Smith • 3-3-2			Havana	W	27-7
E.G. Cromartie • 5-3-1			B.L. 'Crook' Smith • 3-3-2			Abraham Baldwin A.C.	W	13-0			
Douglas A&M	W	6-0	South Georgia J.C.	L	0-6	South Georgia State	T	14-14	1940		
Piedmont Institute	Ţ	0-0	Newberry	Ţ	0-0	Tampa	L	0-19	B.L. 'Crook' Smith • 3-5		
Benedictine	W	13-0		- !		Georgia Military	W	25-12			0.10
Georgia Military	ï	0-12	Middle Georgia	L	0-14	Troy	L	26-28	Erskine	L	0-19
lifton	ī	0-6	Piedmont	W	7-6	Appalachian State	T	0-0	South Georgia	L	7-19
Richmond Academy	Ī	6-54	Norman Park	L	0-7	Middle Georgia	W	14-7	Fort Benning	W	17-13
Brewton-Parker	W	12-0	Brewton-Parker	W	26-0	Stetson	ı	6-9	Troy State	L	0-14
			Mercer	-	NA	Sicison	L	0 7	Tampa	L	14-66
Fort Screven	W	14-0	New Year's Day Benefit	T	0-0				Middle Georgia	W	14-6
Brewton-Parker	W	7-6	Georgia State Teachers	W	13-0	1936			Pensacola	L	6-46
			_			B.L. 'Crook' Smith • 2-9			Armstrong State	W	43-0
1927			1931			Miami	L	0-44	J		
1.A. Woodle • 6-1-1						Mercer	Ī	0-40	1941		
Oouglas A&M	W	2-0	B.L. 'Crook' Smith • 3-6			Troy	ī	0-14			
South Georgia A&M	W	6-0	Bowdon	L	7-24	Stetson	ī	0-24	B.L. 'Crook' Smith • 2-8		
			Norman Park	L	0-7	Tampa	i.	0-27	Western Carolina	L	7-14
Benedictine	W	25-6	Middle Georgia	L	0-7		L		Mississippi Southern	L	0-70
ort Screven	W	6-0	Parris Island	L	0-19	Appalachian State	L	0-27	South Georgia State	L	0-7
Richmond Academy	L	0-16	Piedmont	L	0-16	Middle Georgia	W	14-7	Mercer	L	0-25
Brewton-Parker	W	25-7	Millen Athletic Club	W	68-0	Gordon Military	L	7-13	Troy State	L	0-25
Piedmont Institute	W	26-13	Brewton-Parker	W	7-0	Brewton-Parker	W	14-7	Erskine	L	0-7
Brewton-Parker	T	0-0	Graymont A.C.	W	47-0	Newberry	L	10-13	Middle Georgia	W	16-0
			Newberry	1	13-19	Rollins	L	0-26	Oglethorpe	Ľ	0-53
1928			Newberry	L	13-17				South Georgia State	W	14-7
						1937				L	0-21
H.A. Woodle • 5-5			1932			B.L. 'Crook' Smith • 2-9			Camp Croft	L	0-21
Waynesboro J.C.	W	26-0	B.L. 'Crook' Smith • 7-3					0.77			
Brewton-Parker	L	2-6	Rollon	L	0-12	Mercer	L	0-77			
Cochran A&M	L	6-24	Tifton	W	27-0	Miami	L	0-40			
Benedictine	W	7-6	Gordon Military	W	19-0	Tampa	L	0-20			
lifton	L	NA	Norman Park	W	8-0	Stetson	L	0-24			
Mercer	W	7-0	Georgia Military	Ľ	6-27	Troy Tech	L	6-12			
Piedmont	L	0-12	1			Erskine	L	0-46			
Norman Park	L	0-6	Piedmont Middle Council	W	33-12	Georgia Military	L	6-7			
Douglas	W	7-0	Middle Georgia	W	26-0	South Georgia State	W	26-6			
Brewton-Parker	W	NA	Miami	W	19-6	Gordon Military	Ĺ	0-19			
DICTOUT I GINCI	vv	INA	Rollins	L	13-20	Middle Georgia	Ĺ	0-7			
			Appalachian State	W	33-0	Armstrong State	W	20-14			
						Airiistiong State	**	20 17			
			1933			4020					
			B.L. 'Crook' Smith • 5-4			1938					
			Norman Park	W	46-0	B.L. 'Crook' Smith • 3-5-1					
						Tampa	L	0-40			
			Gordon Military	W	39-0	Wingate	W	6-0			
			Brewton-Parker	W	39-13	Troy Tech	L	0-7			
			Middle Georgia	L	0-6	Stetson	Ī	0-28			
			Rollins	L	0-13	South Georgia State	Ī	6-7			
			South Georgia State	W	25-0	Armstrong State	Ĺ	7-12			
			Georgia Military	W	12-9	Snead	W	7-12 7-0			
			Newberry	L	6-14	Middle Georgia	W	7-0 3-0			
			Stetson	L	0-20						
						Erskine	T	6-6			
			l .			1			I		

	GEORGIA SOUTHER	N CO	LLE	GE		1986	.II NCAAD 444	43.3				1989	.U NCAAR 441	15.0			
1002							ell • NCAA D-1AA •						ell • NCAA D-1AA •				
1982	ell • NAIA • 7-3-1					I-AA NAI Aug. 30 (1)	IONAL CHAMPIONS		_	14.20	74 221		IONAL CHAMPION		14/	21 10	16.00
Sept. 11	UCF	N1	W	16-9	7,350	Sept. 13 (1)		N1	L W		74,221 21,982	Sept. 2 Sept. 9	Valdosta State West Georgia	Н	W W		16,00 11,93
Sept. 18	Baptist Christian College	N2		42-0		Sept. 13 (1)		(4) A	W		11,000	Sept. 16	Florida A&M		W		13.48
Sept. 25	Valdosta State	Н	T	27-27	7,724	Sept. 27 (4		Ϋ́H	W		15,235	Sept. 21	Middle Tennessee	Н	W	26-0	16,44
Oct. 2	Gardner-Webb	Α	L	6-44	2,051	Oct. 4 (4)	Tennessee Tech	Α	W	59-13	6,211	0ct. 7	Savannah State	Н	W	35-14	20,50
0ct. 9	Fort Benning	Н	W	56-6		Oct. 11 (3		H	W		14,321	0ct. 14	Nicholls State	A		21-13	,
Oct. 23	Newberry	Н	W	36-14		Oct. 18 (2)		A	L		27,121	0ct. 21	UCF	Н			19,64
Oct. 30 Nov. 6	Catawba Wofford	H H	L L	7-10 7-28	8,219 5,127	Nov. 1 (9) Nov. 8 (5)		A A	W W		13,000 11,137	Oct. 28 Nov. 4	Samford James Madison	A A		52-7 26 21	6,042 11,685
Nov. 13	Mars Hill	A	W	17-3	1,000	Nov. 15 (5		Н	W		16,135	Nov. 4 Nov. 11	Chattanooga	H			24,078
Nov. 20	Valdosta State	A	W	45-29	9,000		South Carolina State	Н.			12,585	Nov. 18	Marshall				16,323
Nov. 27	Florida State J.V.	N3		31-20		NCAA I-AA					,		PLAYOFFS	•			,
	Bowl - Jacksonville, Fla.					Nov. 29 (4)	North Carolina A&T	(20) H	W	52-21	7,767	Nov. 25	Villanova	Н		52-36	10,16
	rial Stadium - Savannah, Ga.	_				Dec. 6 (4)		(12) H		55-31		Dec. 2	Middle Tennessee	Н			11,272
N3 - Interna	ational Stadium - Warner Robii	ns, Ga.				Dec. 13 (4		(1) A			15,100	Dec. 9	Montana	H			10,421
1983							Arkansas State Sowl - Jacksonville, Fla.	(2) N2	VV	48-21	4,419	Dec. 16	Stephen F. Austin Bowl - Jacksonville, Fla.	н	W	3/-34	25,725
	ell • NCAA Unclassifie	4.6	_				i Dome - Tacoma, Wash.					NI - Galori	oowi - Jacksonville, ria.				
Sept. 10	UCF	<u>и•о</u> Н		29-33	5,815	142 Ideomic	Donie Tacoma, Wash.						GEORGIA SOUTHI	ERN UNI	VER	SITY	
Sept. 17	Presbyterian College	N1		35-21	7,913	1987											
Sept. 17	Troy	Н	Ľ	27-28	7,378	Erk Russ	ell • NCAA D-1AA •	9-4				1990					
0ct. 1	Gardner-Webb	Н	W	25-11	6,278		YOFF QUARTERFII						wers • NCAA D-1AA				
Oct. 15	East Tennessee State	Α	L	7-24	7,248	Sept. 5	Catawba	Н	W	27-0	9,128	I-AA NAT	TONAL CHAMPION	S			
Oct. 22	Newberry	N2	L	24-27	4,500	Sept. 12	Florida A&M		L		17,268	Sept. 1 (1	•		W		15,180
Oct. 29	Catawba	A	W	10-3	3,917	Sept. 19	Middle Tennessee	H	W	17-13	4,527	Sept. 8 (1		(4) A			15,000
Nov. 5 Nov. 12	Wofford Mars Hill	A H	W W	27-16 35-9	5,894 9,385	Sept. 26	East Carolina	A	L		27,411	Sept. 15 (6		(3) A			62,111
Nov. 12 Nov. 19	Valdosta State	A	L	29-34	8,000	0ct. 3 0ct. 10	UCF Bethune-Cookman	H A	W W	34-32 14-13	15,540 5,100	Sept. 22 (9) Eastern Kentucky 7) UL Monroe	(3) H (15) H			17,373 16,048
Nov. 24	Savannah State	A	W	15-0		Oct. 10	UL Monroe	A	L		17,231		4) Marshall	(13) H (11) A			17,039
	rial Stadium - Savannah, Ga.				.,	Oct. 17	Western Carolina	A	W		13,460	Oct. 20 (1		(11) A			16,258
N2 - Butler	Stadium - Augusta, Ga.					0ct. 31	Western Kentucky	Н	W		13,066		2) Savannah State	Н			19,331
						Nov. 7	James Madison	Н		26-7	16,734	Nov. 3 (9		Н	W	31-13	21,067
1984						Nov. 21	South Carolina State	A	W	30-13	10,048	Nov. 10 (8		A			5,710
	<u>sell • NCAA D-1AA • 8-3</u>					NCAA I-AA			14/	21.20	0.440) Samford	НН	W	31-24	18,271
Sept. 1 Sept. 8	Florida A&M	N1 A		14-0 41-6	12,743	Nov. 28 Dec. 5	Maine Appalachian State	H	W	31-28 0-19	9,440 9,229		PLAYOFFS) The Citadel	(15) H	\ <i>\</i> /	31_0	11,881
Sept. 15	Presbyterian College UCF	A	W	42-28	2,464 7,124		owl - Jacksonville, Fla.	Λ_		0-13	7,227	Dec. 1 (3	•	(13) H			11,571
Sept. 13	East Carolina	A	L		25,137	I Gutor E	owi sucksonvine, ria.) UCF	(18) H			13,183
Sept. 29	Liberty	Н	W		12,097	1988						Dec. 15 (3) Nevada	(4) H	W	36-13	23,204
0ct. 6	Bethune-Cookman	N2	W	43-33	4,700	Erk Russ	ell • NCAA D-1AA •	12-3									
Oct. 13	Chattanooga	Н	W	24-17	9,087	I-AA PLA	YOFF CHAMPIONS	HIP GA	ME			1991					
Oct. 20	Newberry	Н	W		11,420	Sept. 3	Newberry	Н			12,084		wers • NCAA D-1A/				
Oct. 27 Nov. 3	Valdosta State East Tennessee State	H A	W L	38-8	8,656 10,112	Sept. 10	Florida A&M	N1			18,556	Aug. 31 (1		(18) A	L		79,124
	Middle Tennessee		Ĺ	7-42		Sept. 17	Chattanooga	A	W	13-3		1 - 1 - 1 - 1 - 1 - 1) Savannah State	Н			14,312
	rial Stadium - Savannah, Ga.		_	, 12	0,000	Sept. 24 Oct. 8	Middle Tennessee Florida State	A A	L		6,800 59,109	Sept. 14 (1 Sept. 21 (8		A A			16,281 12,525
N2 - Gator B	Bowl - Jacksonville, Fla.					Oct. 15	UL Monroe	Н	W		20,228	Oct. 5 (7		(3) A			16,200
						Oct. 22	Bethune-Cookman	Н	W		16,592		5) Western Carolina	H			19,190
1985						0ct. 29	UCF	Α	W	31-17	28,682		5) James Madison	(9) A			12,119
	ell • NCAA D-1AA • 13-	∙2				Nov. 5	James Madison	Α	W		10,126	Oct. 26 (1		H			19,063
	TIONAL CHAMPIONS					Nov. 12	Samford	H	W		20,340		4) Youngstown State	Н			16,461
Sept. 7	Florida A&M	N1			18,086	Nov. 19	South Carolina State PLAYOFFS	Н	W	53-0	17,034	Nov. 16 Nov. 23	Troy Nicholls State	H H			18,590 14,493
Sept. 14 Sept. 21	Middle Tennessee Troy	H A	W	10-35 17-10		Nov. 26	The Citadel	Н	W	38-20	11,011	100.25	Micholis State	"	٧٧	70 0	נלד,דו
Sept. 21	Chattanooga	A	W	19-14		Dec. 3	Stephen F. Austin	н	W		12,289	1992					
Oct. 5	Tennessee Tech	Н	W	34-0	9,152	Dec. 10	Eastern Kentucky	Н			14,023		wers • NCAA D-1AA	• 7-4			
Oct. 12	Bethune-Cookman	H	W	46-24		<u>Dec. 17</u>	Furman				9,714		4) Florida A&M	Н	L	17-28	12,708
0ct. 26	Newberry	Н	W		12,831		owl - Jacksonville, Fla.					Sept. 12	Valdosta State	Н	W		12,586
Nov. 2	James Madison	Α	L	6-21	5,000	N2 - Holt Ar	ena - Pocatello, Idaho					Sept. 19	Furman	(13) A			14,879
Nov. 9	UCF	Н	W	35-18									7) Savannah State	H			16,706
Nov. 16	East Tennessee State	Н			8,142								6) Georgia	(13) A			85,434
Nov. 23	South Carolina State A PLAYOFFS	A	W	43-30	6,543								 James Madison Jacksonville State 	H H			13,714 16,366
Nov. 30	Jackson State	Н	W	27-0	4,128								Middle Tennessee	(3) H			14,077
Dec. 7		1) A			9,500) Mississippi College		W		16,740
Dec. 14	Northern Iowa		W		12,300							Nov. 14 (6		H			15,665
Dec. 21	Furman	N2	W		5,306								2) Youngstown State	(6) A			8,984
	Bowl - Jacksonville, Fla.																
N2 - Tacoma	a Dome - Tacoma, Wash.																
						1						1					

(10) A L

7-29 86,520

28-31 6,573

1993 Tim Stowers • NCAA D-1AA • 10-3, 7-1 SoCon I-AA PLAYOFF QUARTERFINALS SOUTHERN CONFERENCE CHAMPIONS

Sept. 4	(11)	Savannah State		Н	W	35-3	11,645
Sept. 11	(8)	 The Citadel 	(24)	Н	W	16-6	12,921
Sept. 18	(7)	 Marshall 	(1)	Α	L	3-13	29,464
Sept. 25	(8)	 Chattanooga 		Н	W	45-0	13,771
Oct. 2	(7)	Miami (Fla.)	(3)	Α	L	7-30	43,147
0ct. 9	(8)	 Western Carolina 	(20)	Н	W	19-18	14,133
0ct. 16	(6)	 Appalachian State 		Α	W	34-28	10,939
Oct. 23	(6)	• VMI		Α	W	57-0	5,600
Nov. 6	(3)	• Furman		Н	W	31-19	17,984
Nov. 13	(3)	Concord		Н	W	51-13	12,706
Nov. 20	(2)	• East Tennessee State		Α	W	31-24	4,615
NCAA I-	AA PI	LAYOFFS					
Nov. 27	(2)	Eastern Kentucky	(18)	Н	W	14-12	7,278
Dec. 4	(2)	Youngstown State	(7)	Α	L	14-34	9,503

• Southern Conference game

1994

Sept. 3	(3)	Miami (Fla.)	(6)	Α	L	0-56	54,058
Sept. 10	(9)	West Georgia		Н	L	14-15	12,159
Sept. 17	(21)	 Marshall 	(1)	Н	L	13-34	14,411
Sept. 24		 Chattanooga 		Α	W	56-20	7,324
0ct. 1		• VMI		Н	W	49-0	13,072
0ct. 8		 Western Carolina 	(17)	Α	L	31-35	10,212
Oct. 15		 Appalachian State 	(18)	Н	W	34-31	12,552
Oct. 22		• East Tennessee State		Н	W	24-23	15,894

A W 31-26 12,161

H W 66-13 13,197

15-17 18,559

Tim Stowers • NCAA D-1AA • 6-5, 5-3 SoCon

Nov. 5 (25) • Furman

1995

Tim Stowers • NCAA D-1AA • 9-4, 5-3 SoCon I-AA PLAYOFF QUARTERFINALS

Sept. 2	(24)	South Carolina State		Н	W	27-12	13,084
Sept. 9	(17)	Middle Tennessee		N1	W	34-26	9,529
Sept. 16	(13)	 Marshall 	(4)	Α	L	7-37	19,983
Sept. 23	(18)	 Chattanooga 		Н	W	35-9	13,503
0ct. 7	(14)	 Western Carolina 		Н	W	42-0	11,430
Oct. 14	(13)	 Appalachian State 	(2)	Α	L	17-27	8,797
Oct. 21	(17)	 The Citadel 		Н	W	27-0	14,201
Oct. 28	(13)	• East Tennessee State		Α	L	16-21	4,977
Nov. 4	(22)	• Furman		Н	W	27-20	15,305
Nov. 11	(21)	Liberty		Α	W	7-6	3,325
Nov. 18	(17)	• VMI		N2	W	31-13	18,559
NCAA I-	AA PI	LAYOFFS					
Nov. 25	(15)	Troy	(3)	Α	W	24-21	6,000
Dec 2	(15)	Montana	(8)	Δ	- 1	0-45	18 518

^{• -} Southern Conference game

- N1 Georgia Dome Atlanta, Ga.
- N2 Oyster Bowl Norfolk, Va.

1996

Frank Ellwood • NCAA D-1AA • 4-7, 2-6 SoCon

Aug. 31	(18)	South Carolina State		Α	W	28-14	9,526
Sept. 7	(18)	Florida	(4)	Α	L	14-62	84,963
Sept. 21	(13)	 Marshall 	(1)	Н	L	13-29	13,977
Sept. 28	(23)	 Chattanooga 		Α	L	21-23	6,324
Oct. 5	(25)	• VMI		Н	W	20-17	12,041
Oct. 12		 Western Carolina 		Α	W	38-28	7,678
Oct. 19		 Appalachian State 	(21)	Н	L	28-35	11,074
0ct. 26		 The Citadel 		Α	L	20-35	9,427
Nov. 2		• East Tennessee State	(9)	Н	L	14-17	12,611
Nov. 9		• Furman	(15)	Α	L	14-21	11,616
Nov 16		Liherty		Н	W	45-14	10 959

[•] Southern Conference game

Paul Johnson • NCAA D-1AA • 10-3, 7-1 SoCon I-AA PLAYOFF QUARTERFINALS SOUTHERN CONFERENCE CHAMPIONS

Aug. 30		Valdosta State		Н	W	45-26	10,572
Sept. 6	(23)	William & Mary	(3)	Н	L	28-29	10,329
Sept. 20	(20)	 Wofford 		Α	W	22-7	7,236
Sept. 27	(20)	 Chattanooga 	(22)	Н	W	37-10	10,128
0ct. 4	(17)	• VMI		Α	W	49-0	5,208
0ct. 11	(11)	 Western Carolina 		Н	W	30-7	11,368
Oct. 18	(9)	 Appalachian State 		Α	L	12-24	13,887
Oct. 25	(16)	 The Citadel 		Н	W	49-7	14,731
Nov. 1	(14)	• East Tennessee State	(12)	Α	W	38-30	5,629
Nov. 8	(11)	• Furman		Н	W	30-13	18,269
Nov. 15	(8)	South Florida		Α	W	24-23	30,470
NCAA I-	AA P	LAYOFFS					
Nov. 29	(8)	Florida A&M	(10)	Н	W	52-37	10,409
Dec. 6	(8)	Delaware	(3)	Α	L	7-16	11,203
 Southe 	rn Cor	nference game					

- Journal Controller gar

1998

Paul Johnson • NCAA D-1AA • 14-1, 8-0 SoCon I-AA PLAYOFF CHAMPIONSHIP GAME SOUTHERN CONFERENCE CHAMPIONS

SOUTHERN CONFERENCE CHAMPIONS										
Sept. 5	(6)	Elon		Н	W	31-17	13,233			
Sept. 12	(6)	Jacksonville State		Н	W	51-32	10,803			
Sept. 19	(3)	 Wofford 		Н	W	45-10	8,649			
Sept. 26	(3)	 Chattanooga 		Α	W	42-25	6,574			
Oct. 3	(3)	• VMI		Н	W	63-7	9,687			
Oct. 10	(2)	 Western Carolina 		Α	W	28-21	9,671			
Oct. 17	(2)	 Appalachian State 	(3)	Н	W	37-24	20,353			
Oct. 24	(1)	 The Citadel 	W	51-34	14,222					
Oct. 31	(1)	• East Tennessee State	W	47-26	15,189					
Nov. 7	(1)	 Furman 		Α	W	45-17	10,201			
Nov. 14	(1)	South Florida	(19)	Н	W	28-23	14,161			
NCAA I-	AA PI	LAYOFFS								
Nov. 28	(1)	Colgate		Н	W	49-28	7,676			
Dec. 5	(1)	Connecticut	(8)	Н	W	52-30	9,762			
Dec. 12	(1)	Western Illinois	(4)	Н	W	42-14	11,140			
Dec. 19	(1)	Massachusetts	(12)	N1	L	43-55	17,501			
Southern Conference game										

N1 - Findlay Stadium - Chattanooga, Tenn.

1999

Paul Johnson • NCAA D-1AA • 13-2, 7-1 SoCon I-AA NATIONAL CHAMPIONS SOUTHERN CONFERENCE CHAMPIONS

Sept. 4 (1)	Fayetteville State	Н	W	76-0	15,876				
Sept. 11 (1)	Wofford	Α	W	55-14	8,048				
Sept. 18 (1)	Oregon State	Α	L	41-48	27,031				
Sept. 25 (1)	 Chattanooga 	Н	W	49-10	14,746				
Oct. 2 (1)	• VMI	Α	W	62-0	5,967				
Oct. 9 (1)	 Western Carolina 	Н	W	70-7	16,406				
Oct. 16 (1)	 Appalachian State 	(11) A	L	16-17	19,891				
Oct. 23 (5)	 The Citadel 	Н	W	34-17	18,536				
Oct. 30 (4)	• East Tennessee State	(19) A	W	55-6	5,953				
Nov. 6 (4)	 Furman 	(7) H	W	41-38	18,636				
Nov. 13 (3)	Jacksonville State	Α	W	51-14	8,639				
NCAA I-AA PLAYOFFS									
Nov. 27 (2)	Northern Arizona	(17) H	W	72-29	7,140				
Dec. 4 (2)	Massachusetts	(10) H	W	38-21	13,121				
Dec. 11 (2)	Illinois State	(5) H	W	28-17	12,299				
Dec. 18 (2)	Youngstown State	(9) N1	W	59-24	20,052				
C + l C									

[•] Southern Conference game

| 2000 | Paul Johnson • NCAA D-1AA • 13-2, 7-1 SoCon | NATIONAL CHAMPIONS | SOUTHERN CONFERENCE CHAMPIONS

(/		(/		_		,
Sept. 9 ((1)	Johnson C. Smith		Н	W	57-12	16,684
Sept. 16 ((2)	 Wofford 		Н	W	24-17	14,055
Sept. 23 ((2)	 Chattanooga 		Α	W	31-10	15,072
Sept. 30 ((2)	• VMI		Н	W	56-3	13,794
0ct. 7 ((1)	 Western Carolina 		Α	W	42-24	7,114
Oct. 14 ((1)	 Appalachian State 	(5)	Н	W	34-28	21,899
Oct. 21 ((1)	 The Citadel 		Α	W	27-10	12,391
Oct. 28 ((1)	• East Tennessee State		Н	W	42-7	17,008
Nov. 4 ((1)	• Furman	(11)	Α	L	10-45	15,127
Nov. 11 ((6)	Elon		Н	W	32-9	14,084
NCAA I-A							
Nov. 25 ((5)	McNeese State	(16)	Н	W	42-17	5,350
Dec. 2 ((5)	Hofstra	(12)	Н	W	48-20	7,139
Dec. 9 ((5)	Delaware	(2)	Α	W	27-18	15,035
Dec. 16 ((5)	Montana	(1)	N1	W	27-25	17,156
C		£					

Southern Conference game

Sept. 2 (1) Georgia

N1 - Findlay Stadium - Chattanooga, Tenn.

2001 Paul Johnson • NCAA D-1AA • 12-2, 8-1 SoCon I-AA PLAYOFF SEMIFINALS SOUTHERN CONFERENCE CHAMPIONS

SOUTHERIN CONTENENCE CHAMILIONS											
Sept. 1	(1)	Savannah State		Н	W	69-6	23,167				
Sept. 8	(1)	Delaware	(15)	Н	W	38-7	16,105				
Sept. 22	(1)	 Chattanooga 		Н	W	70-7	14,656				
Sept. 29	(1)	• VMI		Α	W	31-14	4,952				
0ct. 6	(1)	 Western Carolina 		Н	W	50-14	17,804				
Oct. 13	(1)	 Appalachian State 	(8)	Α	W	27-18	15,331				
Oct. 20	(1)	 The Citadel 		Н	W	14-6	18,637				
Oct. 27	(1)	• East Tennessee State		Α	L	16-19	5,543				
Nov. 3	(4)	• Furman	(2)	Н	W	20-10	21,593				
Nov. 10	(2)	• Elon		Α	W	27-21	10,632				
Nov. 24	(2)	Wofford		Α	W	48-10	6,685				
NCAA I-AA PLAYOFFS											
Dec. 1	(2)	Florida A&M	(22)	Н	W	60-35	9,884				
Dec. 8	(2)	Appalachian State	(8)	Н	W	38-24	9,352				
Dec. 15	(2)	Furman	(4)	Н	L	17-24	11,827				
Southern Conference game											

2002

Mike Sewak • NCAA D-1AA • 11-3, 7-1 SoCon I-AA PLAYOFF SEMIFINALS SOUTHERN CONFERENCE CHAMPIONS

500 THERN CONTENED CHAMITIONS											
Aug. 29	(5)	Delaware	(22)	Α	L	19-22	19,056				
Sept. 7	(12)	Gardner-Webb		Н	W	56-0	18,895				
Sept. 21	(9)	 Wofford 		Н	L	7-14	15,564				
Sept. 28	(18)	 Chattanooga 		Α	W	38-10	8,566				
0ct. 5	(18)	• VMI		Н	W	52-7	15,621				
Oct. 12	(18)	 Western Carolina 		Α	W	41-24	7,749				
Oct. 19	(13)	 Appalachian State 	(3)	Α	W	36-20	15,146				
0ct. 26	(10)	 The Citadel 		Н	W	28-24	16,427				
Nov. 2	(9)	• East Tennessee State		Н	W	40-7	16,106				
Nov. 9	(9)	 Furman 	(4)	Α	W	42-21	15,794				
Nov. 16	(4)	Jacksonville State		Н	W	41-3	8,544				
NCAA I-AA PLAYOFFS											
Nov. 30	(2)	Bethune-Cookman	(11)	Н	W	34-0	7,395				
Dec. 7	(2)	Maine	(7)	Н	W	31-7	6,708				

(15) H

Nov. 12 (24) Glenville State

Nov. 19 (24) • The Citadel

• Southern Conference game

N1 - Findlay Stadium - Chattanooga, Tenn.

Dec. 14 (2) Western Kentucky

• Southern Conference game

EAGLES VS. CURRENT CONFERENCE MEMBERSHIP

AMERICAN ATHLE	TIC (13-6)				NORTHEAST	(1-1)					
	MEETING	LAST MEETING	LAST WIN	LAST LOSS	RECORD	OPPONENT	FIRST MEETING	LAST MEETING	LAST WIN	LAST LOSS	RECORD	
Connecticut	1998	1998	12/5/98 - 52-30	N/A	1-0	Central Connect	icut St. 2006	2006	N/A	9/9/06 - 13-17	0-1	
East Carolina	1984	1987		9/26/87 - 13-16	0-3	Saint Francis (Pa	1.) 2013	2013	9/7/13 - 59-17	N/A	1-0	١,
Navy South Florida	2010	2014		11/15/14 - 19-52	0-2	OHIO VALLE	V (0-2)					
South Florida UCF	1997 1982	1998 1991	11/14/98 - 28-23 9/8/90 - 44-7	N/A 9/10/83 - 29-33	2-0 10-1	OPPONENT	FIRST MEETING	LAST MEETING	LAST WIN	LAST LOSS	RECORD	3
oci	1702	1331	370730 117)/ 10/03 E) 33	10 1	Austin Peay	2008	2008	9/6/08 - 34-20	N/A	1-0	5
ATLANTIC COAST (Eastern Kentuck		1993	11/27/93 - 14-12	10/5/91 - 6-10	2-2	
	MEETING	LAST MEETING	LAST WIN	LAST LOSS	RECORD	Jacksonville Stat		2002	11/16/02 - 41-3	N/A	4-0	
Florida State Georgia Tech	1988 2014	1990 2014	N/A N/A	9/15/90 - 6-48 9/13/14 - 38-42	0-2 0-1	Tennessee Tech	1985	1986	10/4/86 - 59-13	N/A	2-0	
Miami (Fla.)	1932	1994	1932 - 19-16	9/3/94 - 0-56	1-4	PATRIOT (1-	0)					r
North Carolina	2009	2009		10/10/09 - 12-42	0-1	OPPONENT	FIRST MEETING	LAST MEETING	LAST WIN	LAST LOSS	RECORD	
NC State	2014	2014	N/A	8/30/14 - 23-24	0-1	Colgate	1998	1998	11/28/98 - 49-28	N/A	1-0	
BIG 12 (0-1)						PACIFIC 12 (n_1)					. ا
	MEETING	LAST MEETING	LAST WIN	LAST LOSS	RECORD	OPPONENT	FIRST MEETING	LAST MEETING	LAST WIN	LAST LOSS	RECORD	
West Virginia	2014	2014	N/A	9/5/15 - 0-44	0-1	Oregon State	1999	1999	N/A		0-1	
DIC CVV (2.4)						DIONEED (2	۵)					
BIG SKY (3-1) OPPONENT FIRST	MEETING	LAST MEETING	LAST WIN	LAST LOSS	RECORD	PIONEER (2- OPPONENT		LAST MEETING	LAST WIN	LAST LOSS	RECORD	
Montana FIRST	1989	2000	12/16/00 - 27-25	12/2/95 - 0-45	2-1	Jacksonville	2012	2012	9/1/12 - 58-0	N/A	1-0	
Northern Arizona	1999	1999	11/27/99 - 72-29	N/A	1-0	Morehead State		2005	11/12/05 - 63-17	N/A	1-0	
DIC COUTU (5.4)						COUTUES	(110.35)					
BIG SOUTH (8-1)	MEETING	I ACT MEETING	I ACT WILL	LACTIOCC	DECORD	SOUTHERN OPPONENT		LAST MEETING	I ACT WILL	LACTIOCC	DECORD	
OPPONENT FIRST	MEETING 1982	LAST MEETING 2002	9/7/02 - 56-0	LAST LOSS 10/2/82 - 6-44	RECORD 2-1	Chattanooga	FIRST MEETING 1984	2013	9/25/13 - 23-21	LAST LOSS 10/16/10 - 27-35	23-4	
Liberty	1984	1996	11/16/96 - 45-14	N/A	3-0	The Citadel	1988	2015	9/19/15 - 48-13	9/8/12 - 21-23	19-5	1
Presbyterian College	1983	2011	10/22/11 - 48-14	N/A	3-0	East Tennessee S		2003	11/1/03 - 34-22	10/27/01 - 16-19	9-5	
COLONIAL ATULET	ור (סב ייי					Furman	1985	2013	10/20/12 - 38-17		16-9	
COLONIAL ATHLET OPPONENT FIRST	IC (25-9) MEETING	LAST MEETING	LAST WIN	LAST LOSS	RECORD	Mercer Samford	1928 1988	1941 2013	1928 - 7-0 9/29/12 - 35-16	1941 - 0-25 10/5/13 - 34-44	1-3 5-4	
Albany (N.Y.)	2009	2009	9/5/2009 - 29-26	N/A	1-0	VMI	1993	2002	10/5/02 - 52-7	N/A	10-0	
Delaware	1997	2010		12/18/10 - 10-27	2-3	Western Carolin		2013		10/8/94 - 31-35	22-2	
Elon	1998	2013	11/16/13 - 38-20		11-3	Wofford	1982	2013	10/13/12 - 19-17	9/14/13 - 20-30	12-8	
James Madison Maine	1985 1987	1992 2011	10/17/92 - 24-17 12/10/11 - 35-23	11/2/85 - 6-21 N/A	7-1 2-0	SOUTHEAST	FRN (1-10)					
New Hampshire	2004	2004		11/27/04 - 23-27	0-1	OPPONENT	FIRST MEETING	LAST MEETING	LAST WIN	LAST LOSS	RECORD	
Villanova	1989	1989	11/25/89 - 52-36	N/A	1-0	Alabama	2011	2011	N/A	11/19/11 - 21-45	0-1	١.
William & Mary	1997	2010	12/4/10 - 31-15	N/A	1-1	Auburn	1991	1991		8/31/91 - 17-32	0-1	
CONFERENCE USA	(15-9)					Florida Georgia	1986 1992	2013 2015 (ot)	11/23/13 - 26-20	8/7/96 - 14-62 11/21/15 - 17-23	1-2 0-6	
	MEETING	LAST MEETING	LAST WIN	LAST LOSS	RECORD	deolyla	1992	2013 (01)	N/A	11/21/13 - 17-23	0-0	
FIU	2003	2004	11/13/04 - 53-32	N/A	2-0	SOUTHLAND	(7-3)					
Marshall	1989	1996	10/6/90 - 17-14		2-4	OPPONENT	FIRST MEETING	LAST MEETING	LAST WIN	LAST LOSS	RECORD	- []
Middle Tennessee	1984 2011	1995	9/9/95 - 34-26 12/8/12 - 49-35	9/8/90 - 13-16	7-4 2-0	Central Arkansa:	s 2006 2000	2012		11/18/06 - 31-34	1-1	
Old Dominion Western Kentucky	1986	2012 2002	10/31/87 - 23-20	N/A 12/14/02 - 28-31	2-0 2-1	McNeese State Nicholls State	1986	2005 1991	11/25/00 - 42-17 11/23/91 - 40-6	9/10/03 - 20-23 N/A	1-2 3-0	L
·		2002	10/51/0/ 25 20	.2,, 02 20 3 .		Stephen F. Austi		1989	12/16/89 - 37-34	N/A	2-0	
FBS INDEPENDENT	, ,			LACTIONS	DECORD	CWAC (1 A)						
OPPONENT FIRST	MEETING 1998	LAST MEETING 1999	LAST WIN 12/4/99 - 38-21	12/10/08 - 43-55	RECORD 1-1	SWAC (1-0) OPPONENT	EIDST MEETING	LAST MEETING	LAST WIN	LAST LOSS	RECORD	
Massaciinsetts	1990	1999	12/4/33 - 30-21	12/ 13/30 - 43-33	1-1	Jackson State	1985	1985	11/30/85 - 27-0	N/A	1-0	
FCS INDEPENDENT									.,,,,,,,,			
	MEETING	LAST MEETING	LAST WIN	LAST LOSS	RECORD	SUN BELT (3				14571055	DECARR	
Coastal Carolina	2006	2010	9/18/10 - 43-26	N/A	3-0	OPPONENT Appalachian Sta	te 1932	2015	9/25/14 - 3/1-14	LAST LOSS 10/22/15 - 13-31	13-17-1	•
MID-AMERICAN (3	3-1)					Arkansas State	1986	1986	12/20/86 - 48-21	N/A	1-0	
OPPONENT FIRST	MEETING	LAST MEETING	LAST WIN	LAST LOSS	RECORD	Georgia State	2014	2015	10/25/14 - 69-31	12/5/15 - 7-34	1-1	
Bowling Green	2015	2015	12/23/15 - 58-27	- N/A	1-0	Idaho	1990	2015	9/27/15 - 48-20	N/A	3-0	
Western Michigan	2015	2015	9/12/15 - 43-17	N/A	1-0	UL Monroe New Mexico Sta	1987 te 2014	2015 2015	10/3/15 - 51-31 10/17/15 - 56-26	9/14/91 - 13-21 N/A	4-2 2-0	
MID-EASTERN ATH	ILETIC (3	4-2)				South Alabama	2014	2015	11/28/15 - 55-17	N/A N/A	2-0	
OPPONENT FIRST	MEETING	LAST MEETING	LAST WIN	LAST LOSS	RECORD	Texas State	2005	2015	10/27/15 - 37-13	11/26/05 - 35-50	2-1	
Bethune-Cookman	1984	2002	11/30/02 - 34-0	N/A	6-0	Troy	1934	2015	11/14/15 - 45-10	11/14/92 - 0-21	5-10	
Florida A&M Howard	1984 2012	2001 2012	12/1/01 - 60-35 11/10/12 - 69-26	9/5/92 - 17-28 N/A	8-2 1-0	OTHER						ı
North Carolina A&T	1986	1986	11/29/86 - 52-21	N/A N/A	1-0	OPPONENT	FIRST MEETING	LAST MEETING	LAST WIN	LAST LOSS	RECORD	
Savannah State	1983	2013	9/6/14 - 83-9	N/A	11-0	Baptist Christian		1982	9/18/82 - 42-0	N/A	1-0	
South Carolina State	1985	2010	11/27/10 - 41-16	N/A	7-0	Catawba	1982	1987		10/30/82 - 7-10	2-1	
MISSOURI VALLEY	(7-7)					Concord	1993 e 1999	1993 1999	11/13/93 - 51-13	N/A N/A	1-0 1-0	
	MEETING	LAST MEETING	LAST WIN	LAST LOSS	RECORD	Fayetteville Stat Glenville State	1999	1999	9/4/99 - 76-0 11/12/94 - 66-13	N/A N/A	1-0	F
Illinois State	1999	1999	12/11/99 - 28-17	N/A	1-0	Hofstra	2000	2000	12/2/00 - 48-20	N/A	1-0	
North Dakota State	2006	2012		12/14/12 - 20-23	0-3	Johnson C. Smit	h 2000	2004	9/11/04 - 84-3	N/A	2-0	
Northern Iowa	1985	1985	12/14/85 - 40-33	N/A	1-0	Mars Hill	1982	1983	11/12/83 - 35-9	N/A	2-0	
South Dakota State Western Illinois	2004 1998	2009 1998	10-6-07 - 41-38 12/12/98 - 42-14	9/12/09 - 6-44 N/A	3-1 1-0	Mississippi Colle Newberry	ge 1992 1930	1992 1988	11/7/92 - 30-0 9/3/88 - 55-7	N/A 10/22/83 - 24-27	1-0 4-5-1	:
Youngstown State	1991	1999	12, 12, 70 - 72-14	II/A	1-3	Northeastern	2005	2005	9/13/08 - 34-27	N/A	2-0	
•	(2.5)					Stetson	1933	1939	N/A	1939 - 0-19	0-7	
MOUNTAIN WEST		I ACT MEETING	LACTWIN	LACTIOCC	DECORD	Tusculum	2011	2011	9/10/11 - 62-21	N/A	1-0	
OPPONENT FIRST	MEETING 2007	LAST MEETING 2007	LAST WIN N/A	LAST LOSS	RECORD 0-1	Valdosta State West Georgia	1982 1989	1997 2007		11/19/83 - 29-34 9/10/94 - 14-15	6-1-1 2-1	
Nevada	1986	1990	12/15/90 - 36-13	N/A	2-0	**CSC GCOIGIA	1707	2007	2/3/07 - 4 3-21	2/ TO/ 2T - 14-13	Z-1	
			55 .5			İ						

SERIES RESULTS

ALABAMA // 0-1			CENTRAL FLORID					ST. // 9-5		
11/19/11 2*/3	Tuscaloosa, Ala. (Bryant-Denney) L 21-45	9/11/82 -/-	Jacksonville, Fla. (Gator Bowl)	W 16-9	10/15/83		Johnson City, Tenn. (MiniDome)	L	7-24
ALDANV/N V \ // 1	-^		9/10/83 -/-	Statesboro (Womack)	L 29-33	11/3/84		Johnson City, Tenn. (MiniDome)	L	17-20
ALBANY (N.Y.) // 1 9/5/09 -/-	Statesboro (Paulson)	W 29-26	9/15/84 -/- 11/9/85 -/-	Orlando, Fla. (Citrus Bowl) Statesboro (Paulson)	W 42-28 W 35-18	11/16/85		Statesboro (Paulson) Johnson City, Tenn. (MiniDome)	W	46-7 31-24
3/3/09 -/	otalespoio (rauisoii)	W 29-20	11/8/86 5/-	Orlando, Fla. (Citrus Bowl)	W 33-18 W 33-23			Statesboro (Paulson)		24-23
APPALACHIAN ST.	// 13-17-1		10/3/87 -/-	Statesboro (Paulson)	W 34-32			Johnson City, Tenn. (MiniDome)	Ľ	
	Statesboro (Langley Field)	W 33-0	10/29/88 -/-	Orlando, Fla. (Citrus Bowl)	W 31-17			Statesboro (Paulson)	Ĺ	
10/26/34 -/-	Statesboro	W 22-13	10/21/89 -/-	Statesboro (Paulson)	W 31-17			Johnson City, Tenn. (MiniDome)	W	38-30
	Statesboro	L 6-7	10/20/90 12/-	Orlando, Fla. (Citrus Bowl)	W 38-17			Statesboro (Paulson)	W	
	Boone, N.C.	T 0-0	12/8/90 3/18 I-AA SF	, ,	W 44-7			Johnson City, Tenn. (MiniDome)	W	55-6
	Boone, N.C.	L 0-27	10/26/91 15/-	Statesboro (Paulson)	W 20-6			Statesboro (Paulson)	W	42-7
	Boone, N.C. Boone, N.C. (Kidd-Brewer)	L 0-59 L 0-19	CHATTANOOGA //	/ 22-/				Johnson City, Tenn. (MiniDome) Statesboro (Paulson)	L W	16-19 40-7
·	Boone, N.C. (Kidd-Brewer)	W 34-28	10/13/84 -/-	Statesboro (Paulson)	W 24-17	1		Johnson City, Tenn. (MiniDome)		34-22
10/15/94 -/18 SoCon !	, , ,	W 34-31	9/28/85 -/-	Chattanooga, Tenn. (Chamberl		11/1/03	25/ 500011	Johnson City, Telini. (Minibolne)	••	3122
	Boone, N.C. (Kidd-Brewer)	L 17-27	9/27/86 4/-	Statesboro (Paulson)	W 34-14	EASTER	N KENTU	CKY // 2-2		
10/19/96 -/21 SoCon :	Statesboro (Paulson)	L 28-35	9/17/88 -/-	Chattanooga, Tenn. (Chamberl	lain) W 13-3	12/10/88	-/- I-AA SF	Statesboro (Paulson)	W	21-17
	Boone, N.C. (Kidd-Brewer)	L 12-24	11/11/89 -/-	Statesboro (Paulson)	W 34-13	9/22/90		Statesboro (Paulson)	L	
10/17/98 2/3 SoCon !		W 37-24	11/10/90 8/-	Chattanooga, Tenn. (Chamberl		10/5/91		Richmond, Ky. (Roy Kidd)	L	6-10
	Boone, N.C. (Kidd-Brewer)	L 16-17		Statesboro (Paulson)	W 45-0	11/2//93 2	2/181-AA K16	6 Statesboro (Paulson)	W	14-12
10/14/00 1/5 SoCon 5	Boone, N.C. (Kidd-Brewer)	W 34-28 W 27-18	9/24/94 -/- SoCon 9/23/95 18/- SoCon		W 35-9	ELON //	11-3			
12/8/01 2/8 I-AA QF		W 38-24	9/28/96 23/- SoCon				6/-	Statesboro (Paulson)	W	31-17
	Boone, N.C. (Kidd-Brewer)	W 36-20	9/27/97 20/22 SoCon		W 37-10	11/11/00		Statesboro (Paulson)	W	32-9
	Boone, N.C. (Kidd-Brewer)	L 21-28	9/26/98 3/- SoCon	Chattanooga, Tenn. (Finley)	W 42-25	11/10/01	2/- SoCon	Elon, N.C. (Rhodes)	W	
10/16/04 2/15 SoCon S		W 54-7	9/25/99 1/- SoCon		W 49-10			Elon, N.C. (Rhodes)	W	
	Boone, N.C. (Kidd-Brewer)	L 7-24	9/23/00 2/- SoCon		W 31-10			Statesboro (Paulson)	W	48-14
10/21/06 -/1 SoCon !		L-20T 20-27	9/22/01 1/- SoCon		W 70-7	1		Elon, N.C. (Rhodes)	W	49-7
10/18/08 25/2 SoCon 1	Boone, N.C. (Kidd-Brewer)	W 38-35 L 36-37	9/28/02 18/- SoCon 9/27/03 16/- SoCon	3	W 38-10 W 34-3			Statesboro (Paulson) Elon, N.C. (Rhodes)		28-21 T 33-36
	Boone, N.C. (Kidd-Brewer)	L 16-52	9/25/04 3/- SoCon		W 51-17			Statesboro (Paulson)	L-20 L	
11/6/10 -/1 SoCon !		W-0T 21-14		Statesboro (Paulson)	W 48-10			Elon, N.C. (Rhodes)	Ĺ	14-28
10/29/11 1/5 SoCon I	Boone, N.C. (Kidd-Brewer)	L 17-21	9/23/06 19/- SoCon	Chattanooga, Tenn. (Finley)	L 26-27	925/10 2	4/10 SoCon	Statesboro (Paulson)	W	38-21
11/3/12 2/15 SoCon S		L 28-31		Statesboro (Paulson)	L-OT 38-45			Elon, N.C. (Rhodes)	W	
	Boone, N.C. (Kidd-Brewer)	L 14-38		Chattanooga, Tenn. (Finley)	W 52-28			Statesboro (Paulson)	W	
9/25/14 -/- Sun Belt !		W 34-14	10/17/09 -/- SoCon		W 30-20	11/16/13	-/- SoCon	Elon, N.C. (Rhodes)	W	38-20
10/22/15 Sun Belt	Boone, N.C. (Kidd-Brewer)	L 13-31	10/16/10 18/- 50C011 10/8/11 1/23 SoCon	Chattanooga, Tenn. (Finley)	L 27-35 W 28-27	FAVETTE	EVILLE ST	Γ // 1-0		
ARKANSAS ST. // 1	-0			Chattanooga, Tenn. (Finley)	W-30T39-31		1/-	Statesboro (Paulson)	W	76-0
	Tacoma, Wash. (Tacoma Dome)	W 48-21	9/25/13 15/- SoCon	3 , .	W 23-21			,		
						FLORID/				
AUBURN // 0-1			COASTAL CAROLI			8/30/86 1		Gainesville, Fla. (Ben Hill Griffin)		14-38
8/31/91 1*/18	Auburn, Ala. (Jordan-Hare)	L 17-32	9/16/06 24/- 9/15/07 -/-	Statesboro (Paulson) Conway, S.C. (Brooks)	W 38-21 W 42-34	8/7/96 13 11/23/13		Gainesville, Fla. (Ben Hill Griffin) Gainesville, Fla. (Ben Hill Griffin)		14-62
AUSTIN PEAY // 1-	0		9/18/10 -/-	Conway, S.C. (Brooks)	W 42-34 W 43-26	11/23/13	-/-	daniesvine, ria. (Den riii diniiii)	vv	20-20
	Statesboro (Paulson)	W 34-20	7,10,10	connay, s.c. (brooks)	11 15 20	FLORID/	A A&M //	8-2		
			COLGATE // 1-0				-/-	Savannah, Ga. (Memorial)	W	14-0
BAPTIST CHRISTIA			11/28/98 1/- I-AA R16	5 Statesboro (Paulson)	W 49-28		-/-	Jacksonville, Fla. (Gator Bowl)		27-21
9/18/82 -/-	Savannah, Ga. (Memorial)	W 42-0	COLODADO CT //	0.1		9/13/86		Jacksonville, Fla. (Gator Bowl)		35-12
BETHUNE COOKMA	NN // 6-0		COLORADO ST. //		1 24 42	1	-/-	Jacksonville, Fla. (Gator Bowl) Jacksonville, Fla. (Gator Bowl)		14-17
	lacksonville Fla. (Gator Bowl)	W 43-33	11/17/07 16*/-	Fort Collins, Colo. (Hughes)	L 34-42	1	-/- -/-	Jacksonville, Fla. (Gator Bowl)	W	42-14 28-0
	Statesboro (Paulson)	W 45-33 W 46-24	CONCORD // 1-0			9/21/91		Tallahassee, Fla. (Bragg)		28-21
	Statesboro (Paulson)	W 52-31	11/13/93 3/-	Statesboro (Paulson)	W 51-13		14/-	Statesboro (Paulson)		17-28
	Daytona Beach, Fla. (Municipal)			,				6 Statesboro (Paulson)		52-37
	Statesboro (Paulson)	W 38-14	CONNECTICUT //			12/1/01 2	2/22I-AA R16	6 Statesboro (Paulson)	W	60-35
11/30/02 2/11I-AA R16 :	Statesboro (Paulson)	W 34-0	12/5/98 1/8 I-AA QF	Statesboro (Paulson)	W 52-30	FLADIDA	LINTERN	IATIONAL //2 A		
BOWLING GREEN	// 1-0		DELAWADE // 2-2	•				IATIONAL // 2-0 Statesboro (Paulson)	14/	27.25
	Mobile, Ala. (Ladd-Peebles)	W 58-27	DELAWARE // 2-3	Newark, Del. (Delaware)	L 7-16	10/4/03 1 11/13/04		Miami, Fla. (FIU)		37-35 53-32
12/23/13 -/-	viobile, Ala. (Lauu-i eebies)	W 30-27		Newark, Del. (Delaware)	W 27-18	11/13/04	0/-	ivilalili, i la. (i lo)	vv	JJ-JZ
CATAWBA // 2-1			9/8/01 1/15	Statesboro (Paulson)	W 38-7	FLORID/	A ST. // 0-	-2		
	Statesboro, Ga.	L 7-10	8/29/02 5/22	Newark, Del. (Delaware)	L 19-22	10/8/88		Tallahassee, Fla. (Doak Campbell)) L	10-28
	Salisbury, N.C. (Shuford)	W 10-3	12/18/10 22/5 FCS SF	Newark, Del. (Delaware)	L 10-27	9/15/90 6	5*/3	Tallahassee, Fla. (Doak Campbell)) L	6-48
9/5/87 -/-	Statesboro (Paulson)	W 27-0	EACT CADOLINA	// 0-2						
CENTRAL ARKANS	Δς // 1-1		9/22/84 -/-	Greenville, N.C. (Ficklen)	L 27-34					
	Statesboro (Paulson)	L-0T 31-34	10/18/86 2/-	Greenville, N.C. (Ficklen)	L 27-34 L 33-35					
12/1/12 6/10 FCS R16 S	, ,	W 24-16	9/26/87 -/-	Greenville, N.C. (Ficklen)	L 13-16					
				y , ,						
CENTRAL CONNEC		1 42 :=								
9/9/06 13/-	Statesboro (Paulson)	L 13-17								
						1				
						* ;	atos Coo	aia Southorn's national ra		ina !

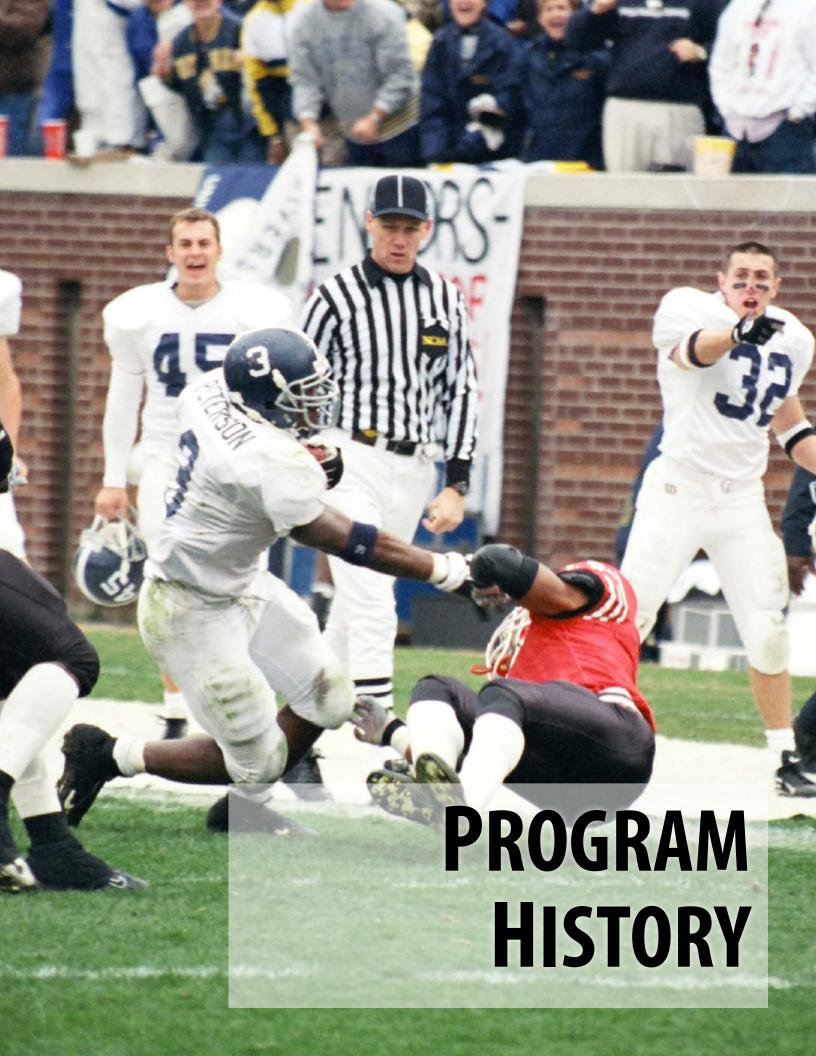
^{*-} indicates Georgia Southern's national ranking in the FCS/I-AA poll when playing an FBS/I-A school

SERIES RESULTS

FURNAN //16 O			LIAMEC	MADICON	//7.1			MIDDLE TENNECO	TECT // 7 A			
FURMAN // 16-9	Tacoma, Wash. (Tacoma Dome)	W 44-42	JAMES 11/2/85	MADISON	Harrisonburg, Va. (Bridgeforth)	_	6-21	MIDDLE TENNESS	Murfreesboro, Tenn. (Floyd)	L	7-42	
	Pocatello, Idaho (Holt Arena)	W 44-42 L 12-17	11/2/63		Statesboro (Paulson)	L W		9/14/85 -/-	Statesboro (Paulson)		7- 4 2 10-35	
	Greenville, S.C. (Paladin)	W 21-0	11/7/87		Statesboro (Paulson)	W	26-7		Murfreesboro, Tenn. (Floyd)		28-21	
11/6/93 3/- SoCon		W 31-19	11/5/88		Harrisonburg, Va. (Bridgeforth)	W		9/20/86 1/4	Murfreesboro, Tenn. (Floyd)		34-31	EAGLES GATA
	Greenville, S.C. (Paladin)	W 31-26	11/4/89	-/-	Harrisonburg, Va. (Bridgeforth)	W		9/19/87 -/-	Statesboro (Paulson)		17-13	2
11/4/95 22/- SoCon		W 27-20	11/3/90		Statesboro (Paulson)		31-13	9/24/88 -/-	Murfreesboro, Tenn. (Floyd)		10-26	I AT
	Greenville, S.C. (Paladin)	L 14-21	10/19/91	15/-	Harrisonburg, Va. (Bridgeforth)		24-21	9/21/89 -/-	Statesboro (Paulson)	W	26-0	-
11/8/97 11/- SoCon	Statesboro (Paulson)	W 30-13	10/17/92	15/-	Statesboro (Paulson)	W	24-17	12/2/89 -/- I-AA QF	Statesboro (Paulson)	W	45-3	
11/7/98 1/- SoCon	Greenville, S.C. (Paladin)	W 45-17						9/8/90 1/4	Murfreesboro, Tenn. (Floyd)	L	13-16	
	Statesboro (Paulson)	W 41-38		ON C. SMI				10/31/92 11/3	Statesboro (Paulson)		13-10	
	Greenville, S.C. (Paladin)	L 10-45	1	1/-	Statesboro (Paulson)		57-12	9/9/95 17/-	Atlanta, Ga. (Georgia Dome)	W	34-26	
11/3/01 4/2 SoCon		W 20-10	9/11/04	10/-	Statesboro (Paulson)	W	84-3	MICCICCIDDI COL	IFCF //4 A			
12/15/01 2/4 I-AA SF		L 17-24	LIDED	TV // 2 A				MISSISSIPPI COL		147		
	Greenville, S.C. (Paladin)	W 42-21		ΓΥ // 3-0	Chatania and (Danilana)	14/	40.11	11/7/92 8/-	Statesboro (Paulson)	W	30-0	8
11/8/03 -/18 SoCon		W 29-24	9/29/84		Statesboro (Paulson)	W		MONTANA // 2-1				2016 SEASON
11/5/04 2/3 30Con 11/5/05 14/1 SoCon	Greenville, S.C. (Paladin)	L 22-29 W 27-24	11/11/95 11/16/96		Lynchburg, Va. (Williams) Statesboro (Paulson)	W	7-6 45-14	12/9/89 -/- I-AA SF	Ctatachara (Daulcan)	14/	45-15	₹
	Greenville, S.C. (Paladin)	W 27-24 L 10-13	11/10/90	-/-	Statesporo (Paulson)	VV	45-14		Missoula, Mont. (Washington)	VV L	45-15 0-45	2
11/11/06 -/10 30C011 11/10/07 11/- SoCon		L 10-13 L 22-24	וחוווכו	ΛΝΛ-ΜΩΝ	ROE // 4-2				Chattanooga, Tenn. (Findley)		0 -4 5 27-25	
	Greenville, S.C. (Paladin)	W 17-10	10/17/87		Monroe, La. (Malone)	_	17-26	12/10/00 3/1 1-AA CG	Chattanooga, Tehn. (Findley)	VV	27-23	
11/14/09 -/- SoCon		L 22-30	10/17/8/		Statesboro (Paulson)	W		MOREHEAD ST. //	1-0			
	Greenville, S.C. (Paladin)	W 32-28	9/29/90		Statesboro (Paulson)		33-14	11/12/05 10/-	Statesboro (Paulson)	W	63-17	
10/15/11 1/- SoCon		W 50-20	9/14/91		Monroe, La. (Malone)	L		11/12/03 10/-	Statesboro (Fauison)	**	05-17	
	Greenville, S.C. (Paladin)	W 38-17			Statesboro (Paulson)		22-16	NAVY // 0-2				
11/2/13 -/- SoCon		L 14-16	10/3/15		: Monroe, La. (Malone)		51-31	9/11/10 -/-	Annapolis, Md. (Navy-Marine)	L	7-13	
11/2/13 -/- 300011	Statesboro (Fauison)	L 1 1 10	10/3/13	Juli Deli	. Montoc, La. (Maioric)	٧v	31-31	11/15/14 -/-	Annapolis, Md. (Navy-Marine)		19-52	18
GARDNER-WEBB	// 2-1		MAINE	// 3-0				11/13/14 /	Alliapolis, Ma. (Navy Marine)	-	17 32	COACHING STAFF
	Boiling Springs, N.C. (Spangler)	L 6-44			Statesboro (Paulson)	W	31-28	NC STATE // 0-1				S 9
	Statesboro (Paulson)	W 25-11			Statesboro (Paulson)	W	31-7	8/30/14 -/-	Raleigh, N.C. (Carter-Finley)		23-24	₹
	Statesboro (Paulson)	W 56-0			Statesboro (Paulson)		35-23	0,50,1.	nareign, mer (earter rime),	-	25 2 .	''
7,7,02 12,	stateszoro (r aaison)	500	12, 10, 11	2, 13 . 63 Q.	statesporo (radisori)		33 23	NEVADA // 2-0				
GEORGIA // 0-6			MARS	HILL // 2-0				12/23/86 4/1 I-AA SF	Reno, Nev. (Mackay)	W	48-38	
	Athens, Ga. (Sanford)	L 7-34	11/13/82		Mars Hill, N.C. (Meares)	W	17-3	12/15/90 3/4 I-AA CG		W	36-13	
	Athens, Ga. (Sanford)	L 7-29	11/12/83	-/-	Statesboro (Paulson)	W	35-9					
9/4/04 10/4*	Athens, Ga. (Sanford)	L 28-48						NEW HAMPSHIRI	// 0-1			
8/30/08 17/1*	Athens, Ga. (Sanford)	L 21-45	MARSI	1ALL // 2-4				11/27/04 4/5 I-AA R16	Statesboro (Paulson)	L	23-27	≥
11/17/12 5/5*	Athens, Ga. (Sanford)	L 14-45	11/18/89	-/-	Statesboro (Paulson)	W	63-31					🖺
11/21/15	Athens, Ga. (Sanford)	L-OT 17-23	10/6/90		Huntington, W.Va. (Fairfield)		17-14	NEW MEXICO ST.				MEET THE EAGLES
	_				Huntington, W.Va. (Joan Edward		3-13		Las Cruces, N.M. (Aggie Memori			돌
GEORGIA ST. // 1-					Statesboro (Paulson)		13-34	10/17/15 Sun Belt	Statesboro (Paulson)	W	56-26	E
	Atlanta, Ga. (Georgia Dome)	W 69-31			Huntington, W.Va. (Joan Edward		7-37	NEWDEDDY // 4 -				
12/5/15 Sun Belt	Statesboro (Paulson)	L 7-34	9/21/96	13/1 SoCon	Statesboro (Paulson)	L	13-29	NEWBERRY // 4-5	-1			
CEODCIA TECH //	۸.1		MACCI	CHUCETT	. // 4 . 4			1930 -/-	-	Ţ	0-0	
GEORGIA TECH //		1 20 42		CHUSETTS			42.55	1931 -/-	-	L	13-19	
9/13/14 -/-	Atlanta, Ga. (Bobby-Dodd)	L 38-42			Chattanooga, Tenn. (Finley)	L	43-55	1933 -/-	-	L	6-14	
GLENNVILLE ST. /	//1_0		12/4/99	2/10 I-AA QF	Statesboro (Paulson)	W	38-21	1934 -/-	-		20-21	
		W 66 12	Mane	SE ST. // 1	.)			1936 -/-	- Ctatachara Ca (Mamack)	L	10-13	
11/12/94 24/-	Statesboro (Paulson)	W 66-13			Statesboro (Paulson)	W	42-17	10/23/82 -/- 10/22/83 -/-	Statesboro, Ga. (Womack) Augusta, Ga. (Butler)		36-14 24-27	2015 REVIEW
HOFSTRA // 1-0			9/13/03		Lake Charles, La. (Cowboy)		15-34	10/20/84 -/-	Statesboro (Paulson)		41-16	層
12/2/00 5/12 I-AA QF	Statechere (Paulcon)	W 48-20	9/10/05		Statesboro (Paulson)	L		10/26/85 -/-	Statesboro (Paulson)	W	38-17	₩
12/2/00 3/12 I-MA QI	Statesboio (Lauisoii)	W 40-20	3/10/03	J/-	Statespoio (Lauisoii)	-	20-23	9/3/88 -/-	Statesboro (Paulson)	W	55-7	-
HOWARD // 1-0			MFRCE	R // 1-3				7/3/00 /	Statesboro (Faulson)	**	33 1	
	Statesboro (Paulson)	W 69-26	1928	-/-	-	W	7-0	NICHOLLS ST. // 3	-0			
,,	stateszoro (radison)	0, 20	1930	, -/-	-	-	-	12/6/86 4/12 I-AA QF		W	55-31	
IDAHO // 3-0			1936	-/-	-	L	0-40	10/14/89 -/-	Thibodaux, La. (Guidry)		21-13	
12/1/90 3/13 I-AA QF	Statesboro (Paulson)	W 28-27	1937	-/-	-	L	0-77	11/23/91 -/-	Statesboro (Paulson)	W	40-6	
10/11/14 -/- Sun Belt		W 47-24	1941	-/-	-	L	0-25		,			
	Moscow, Idaho (Kibbie Dome)	W 44-20						NORTH CAROLINA	A // 0-1			
			MIAM	(FLA.) // 1	-4			10/10/09 -/-	Chapel Hill, N.C. (Keenan)	L	12-42	쯢
ILLINOIS ST. // 1-0	0		1932	-/-	Statesboro, Ga.	W	19-6					ECORDS
12/11/99 2/5 I-AA SF	Statesboro (Paulson)	W 28-17	1936	-/-	Miami, Fla. (Moore Park)	L	0-44	NORTH CAROLINA	A A&T // 1-0			Σ
			1937	-/-	Miami, Fla. (Orange Bowl)	L	0-40	11/29/86 4/20I-AA R16	Statesboro (Paulson)	W	52-21	
JACKSON ST. // 1-0			10/2/93	7*/3	Miami, Fla. (Orange Bowl)	L	7-30					
11/30/85 -/- I-AA R16	Statesboro (Paulson)	W 27-0	9/3/94	3*/6	Miami, Fla. (Orange Bowl)	L	0-56	NORTH DAKOTA S				
								10/7/06 21/11	Statesboro (Paulson)		14-34	
JACKSONVILLE UN									Fargo, N.D. (Fargodome)	L	7-35	
9/1/12 3/-	Statesboro (Paulson)	W 58-0						12/14/12 6/1 FCS SF	Fargo, N.D. (Fargodome)	L	20-23	
JACKSONVILLE ST								NORTHEASTERN /				
	Statesboro (Paulson)	W 10-0						9/3/05 6/-	Boston, Mass. (Parsons)		41-38	동
	Statesboro (Paulson)	W 51-32						9/13/08 15/-	Statesboro (Paulson)	W-01	34-27	HISTORY
	Jacksonville, Ala. (JSU)	W 51-14						NODTHERN ACCO	NA //4 A			~
11/16/02 4/-	Statesboro (Paulson)	W 41-3						NORTHERN ARIZO			72.2	
								11/27/99 2/17I-AA R16	Statesboro (Paulson)	W	72-29	
								1				

SERIES RESULTS

NORTHERN IOWA	// 1-0			TENNE	SSEI	TECH				WEST (EOR	GIA/	/ 2-1		
12/14/85 -/- I-AA SF	Cedar Falls, Iowa (UNI Dome)	W	40-33	10/5/85			Statesboro (Paulson)	W	34-0	9/9/89	-/-		Statesboro (Paulson)	W	
OLD DOMINION //	2-0			10/4/86	4/-		Cookeville, Tenn. (Tucker)	W	59-13	9/10/94 9/8/07	9/- -/-		Statesboro (Paulson)	L	14-1. 45-2
12/3/11 2/10 FCS R16		W	55-48	TEXAS	ST./	/ 2-1				9/8/0/	-/-		Statesboro (Paulson)	VV	45-2
12/8/12 6/3 FCS QF			49-35				San Marcos, Texas (Bobcat)	L	35-50	WEST \	/IRG	INIA/	/ 0-1		
							San Marcos, Texas (Bobcat)	W		2015	-/-		Morgantown, W.Va. (Milan Puska	ar) L	0-4
OREGON ST. // 0-1	C		41.40	10/29/15	1	SUn Belt	Statesboro (Pauslon)	W	37-13	WECTE	DN C	ADAI	INA // 22-2		
9/18/99 1*/-	Corvallis, Ore. (Reser)	L	41-48	THE CI	TAD	FI // 19	9-5			WESTE 1941	<u>-/-</u>	AKUL	.INA // 22-2	L	7-1
PRESBYTERIAN CO	OLLEGE // 3-0						Statesboro (Paulson)	W	38-20	10/24/87			Cullowhee, N.C. (E.J. Whitmire)	W	
	Savannah, Ga. (Memorial)		35-21				Statesboro (Paulson)	W	31-0	10/12/91	15/-		Statesboro (Paulson)	W	44-
	Clinton, S.C. (Old Bailey)	W	41-6				Statesboro (Paulson)	1/ I M	16-6				Statesboro (Paulson)	W	
10/22/11 1/-	Statesboro (Paulson)	W	48-14				Charleston, S.C. (Johnson Hagood Statesboro (Paulson)	u) L W	15-17 27-0				Cullowhee, N.C. (E.J. Whitmire) Statesboro (Paulson)	L W	
SAMFORD // 5-4							Charleston, S.C. (Johnson Hagood						Cullowhee, N.C. (E.J. Whitmire)	W	
11/12/88 -/-	Statesboro (Paulson)	W	49-21				Statesboro (Paulson)	W	49-7	10/11/97	11/-	SoCon	Statesboro (Paulson)	W	
	Birmingham, Ala. (Seibert)	W	52-7	10/24/98									Cullowhee, N.C. (E.J. Whitmire)	W	
	Statesboro (Paulson)	W		10/23/99			Statesboro (Paulson) Charleston, S.C. (Johnson Hagood	W/F					Statesboro (Paulson)	W	
	Statesboro (Paulson) Birmingham, Ala. (Seibert)	L	17-27 10-31	10/20/01			Statesboro (Paulson)	W	14-6				Cullowhee, N.C. (E.J. Whitmire) Statesboro (Paulson)	W	
10/30/10 -/- SoCon				10/26/02			Statesboro (Paulson)	W					Cullowhee, N.C. (E.J. Whitmire)	W	
	Birmingham, Ala. (Seibert)	W					Statesboro (Paulson)	L	24-28				Statesboro (Paulson)		31-2
9/29/12 10/25 SoCon			35-16	10/23/04 10/22/05			Charleston, S.C. (Johnson Hagood Statesboro (Paulson)		42-7 49-14				Cullowhee, N.C. (E.J. Whitmire)	W	
10/5/13 16/- SoCon	Birmingham, Ala. (Seibert)	L	34-44	10/22/03			Charleston, S.C. (Johnson Hagood						Statesboro (Paulson) Cullowhee, N.C. (E.J. Whitmire)	W	
SAVANNAH ST. // 1	11-0			10/27/07			Statesboro (Paulson)	W	21-17				Statesboro (Paulson)		50-2
11/24/83 -/-	Savannah, Ga. (Wright)	W	15-0	11/1/08			Charleston, S.C. (Johnson Hagood)			10/25/08	-/-	SoCon	Cullowhee, N.C. (E.J. Whitmire)	W-0)T 38-3
	Statesboro (Paulson)	W	35-14	11/21/09 10/23/10				W	13-6 20-0				Statesboro (Paulson)	W	
	Statesboro (Paulson)	W W	54-7 29-6				Statesboro (Paulson)		14-12				Cullowhee, N.C. (E.J. Whitmire) Statesboro (Paulson)	W	28-0 52-20
	Statesboro (Paulson) Statesboro (Paulson)	W	29-0 21-7	9/8/12	3/-	SoCon	Charleston, S.C. (Johnson Hagood	d) L	21-23				Cullowhee, N.C. (E.J. Whitmire)	W	
	Statesboro (Paulson)	W	35-3	10/12/13		SoCon			28-21	11/9/13			Statesboro (Paulson)	W	
	Statesboro (Paulson)	W	69-6	9/19/15	-/-		Statesboro (Paulson)	W	48-13						
	Statesboro (Paulson)	W	35-0	TROY /	/ 5-1	0							OIS // 1-0	147	
	Statesboro (Paulson) Statesboro (Paulson)	W	48-3 77-9	1934	-/-		Troy, Ala.	L	12-19	12/12/98	1/4	I-AA SF	Statesboro (Paulson)	W	42-14
	Statesboro (Paulson)	W	83-9	1935	-/-		Statesboro, Ga.	L	26-28	WESTE	RN K	ENTU	ICKY // 2-1		
				1936 1937	-/-		Troy, Ala.	L	0-14	11/1/86	9/-		Bowling Green, Ky. (L.T. Smith)	W	49-32
SOUTH ALABAMA				1937	-/- -/-		Statesboro, Ga. Statesboro, Ga.	L	6-12 0-7	10/31/87			Statesboro (Paulson)		23-20
	Mobile, Ala. (Ladd-Peebles) Statesboro (Paulson)	W	28-6 55-17	1939	-/-		Troy, Ala.	Ĺ	6-7	12/14/02	2/15	I-AA SF	Statesboro (Paulson)	L	28-3
11/20/13 Sull belt	Statesporo (Paulsoli)	VV	33-17	1940	-/-		Statesboro, Ga.	L	0-14	WESTE	RN A	AICHI	GAN // 1-0		
SOUTH CAROLINA	ST. // 7-0			1941	-/-		Troy, Ala. Statesboro, Ga. (Womack)	L	0-25	2015	-/-		Staesboro (Paulson)	W	43-17
	Orangeburg, S.C. (Dawson)	W	43-30	9/24/83 9/21/85	-/- -/-		Troy, Ala. (Veterans Memorial)	L W	27-28 17-10						
	Statesboro (Paulson)	W	28-7	11/16/91			Statesboro (Paulson)	W		WILLIA		MAK	Y // 1-1 Statesboro (Paulson)		28-29
	Orangeburg, S.C. (Dawson) Statesboro (Paulson)	W W	30-13 53-0	11/14/92			Statesboro (Paulson)	L	0-21	9/6/97 12/4/10		FCS R16	Williamsburg, Va. (Zable)		31-1
	Statesboro (Paulson)	W	27-12				Troy, Ala. (Veterans Memorial)	W	24-21	12/ 1/ 10	<i>LL</i> / ¬	COMIO	williamsburg, va. (Zabic)	"	J1 1.
8/31/96 18/-	Orangeburg, S.C. (Dawson)		28-14	10/30/14			Statesboro (Paulson) Troy, Ala. (Veterans Memorial)	W	42-10 45-10	WOFFO	RD/	/ 12-8			
11/27/1022/11 FCS FR	Statesboro (Paulson)	W	41-16	11,14,13		Juli Dele	noy, ma. (veterans memorial)	**	15 10		-/-		Statesboro, Ga. (Womack)	L	
SOUTH DAKOTA ST	Γ // 3-1			TUSCU		// 1-0					-/- 20/-	SoCon	Spartanburg, S.C. (Snider) Spartanburg, S.C. (Gibbs)	W	27-16 22-7
	Statesboro (Paulson)	W	63-7	9/10/11	2/-		Statesboro (Paulson)	W	62-21	9/19/98			Statesboro (Paulson)	W	
	Brookings, S.D. (Coughlin—Alumni)			VALDO	STA	ST. //	5-1-1			9/11/99	1/-	SoCon	Spartanburg, S.C. (Gibbs)	W	
	Statesboro (Paulson)		41-38	9/25/82		// \	Statesboro, Ga. (Womack)	T	27-27				Statesboro (Paulson)	W	
9/12/09 -/25	Brookings, S.D. (Coughlin—Alumni)	L	6-44	11/20/82			Valdosta, Ga. (Bazemoor-Hyder)	W	45-29				Spartanburg, S.C. (Gibbs) Statesboro (Paulson)	W L	48-10 7-14
SOUTH FLORIDA //	/ 2-0			11/19/83			Valdosta, Ga. (Bazemoor-Hyder)	L	29-34				Spartanburg, S.C. (Gibbs)	Ī	14-2
	Tampa, Fla. (Houlihan's)	W	24-23	10/27/84 9/2/89	-/- -/-		Statesboro (Paulson) Statesboro (Paulson)	W	38-8 31-10				Statesboro (Paulson)	W	
11/14/98 1/19	Statesboro (Paulson)	W	28-23	9/1/90	1/-		Statesboro (Paulson)		17-10	9/17/05	14/-	SoCon	Spartanburg, S.C. (Gibbs)	L	17-2
CT FDANCIC (DA)	//1.0			9/12/92			Statesboro (Paulson)	W					Statesboro (Paulson)	L	
ST. FRANCIS (PA.) 9/7/13 10/-	// 1-U Statesboro (Paulson)	۱۸/	59-17	8/30/97	-/-		Statesboro (Paulson)	W	45-26				Spartanburg, S.C. (Gibbs) Statesboro (Paulson)		38-38 T 37-38
3///13 10/-	Statespoio (Fauisoii)	VV	33-17	VILLAN	MOV.	1//1-0	\						Spartanburg, S.C. (Gibbs)		26-2
STEPHEN F. AUSTI	N // 2-0						Statesboro (Paulson)	W	52-36				Statesboro (Paulson)	L	
12/3/88 -/- I-AA QF		W	27-6					••	J_ J0				Spartanburg, S.C. (Gibbs)		23-20
12/16/89 -/- I-AA CG	Statesboro (Paulson)	W	37-34	<u>VMI //</u>									Spartanburg, S.C. (Gibbs)		31-10
STETSON // 0-7							Lexington, Va. (Foster)	W	57-0				Statesboro (Paulson) Spartanburg, S.C. (Gibbs)		17-19 20-30
	-	L	0-20	10/1/94			Statesboro (Paulson) Norfolk, Va. (Ballard)	W W	49-0 31-13	// IT/ IJ	10/10	JUCUII	spartanoury, s.c. (dibbs)	L	20-3
1934 -/-	-	L	0-19	10/5/96			Statesboro (Paulson)	W	20-17	YOUNG	STO	WN S1	Г. // 1-3		
1935 -/-	-	L	6-9	10/4/97	17/-	SoCon	Lexington, Va. (Foster)	W	49-0	11/2/91			Statesboro (Paulson)		17-19
1750 /	-	L	0-24			SoCon	Statesboro (Paulson)	W	63-7	11/21/92		I AA OF	Youngstown, Ohio (Stambaugh) Youngstown, Ohio (Stambaugh)		
	-	L 	0-24 0-28	10/2/99 9/30/00		SoCon SoCon	Lexington, Va. (Foster) Statesboro (Paulson)	W W	62-0 56-3				Chattanooga, Tenn. (Finley)		14-34 59-24
1939 -/-	-	Ĺ	0-19	9/30/00		SoCon	Lexington, Va. (Foster)	W	31-14	, .0, , ,	-17			"	J, 2
							Statesboro (Paulson)	W	52-7						



First District Agricultural & Mechanical School founded with four faculty members and 15 students.

The school's name is changed to Georgia Normal School as a training ground for educators.

1924

First football team at Georgia Normal School under the direction of E.G. Cromartie.

The school's name is changed to South Georgia Teacher's College.

The school's name is changed to Georgia Teacher's College.

Shortly after the final game of the 1941 season, the United States becomes involved in World War II and all sports are discontinued.

The school's name is changed to Georgia Southern College.

February, 1980

Georgia Southern College President Dale Lick establishes a community-wide committee to report on "Football at Georgia Southern, A Feasibility Study."

January 21, 1981

Committee makes final report that football is feasible at Georgia Southern, and recommends it be started.

Dr. Dale Lick announces that Georgia Southern will begin an intercollegiate football program in the fall of 1981 with the first game scheduled for the fall of 1982.

Georgia Southern announces the hiring of Erskine (Erk) Russell as head coach.

July 1, 1981

Russell assumes his duties as head coach.

September 28, 1981

Football practice begins at Georgia Southern for the first time in 40 years with 126 players, all walk-ons.

October 31, 1981

Football intrasquad scrimmage is played in Dublin, Georgia, at the Shamrock Bowl.

January 30, 1982

Stadium site on the southwest quarter of campus is announced.

September 11, 1982

FOOTBALL RETURNS TO GEORGIA SOUTHERN

Eagles play Central Florida in Jacksonville's Gator Bowl, taking a 16-9 win over the Knights in front of 7,350

September 25, 1982

First collegiate football game in Statesboro in 41 years as the Eagles face Valdosta State at Statesboro High School. The teams played to a 27-27 tie, the only tie in program history.

September 1, 1984

Georgia Southern plays its first game as a member of the NCAA Division I-AA, beating Florida A&M 14-0 in Savannah.

September 19, 1984

Georgia Southern opens Allen E. Paulson Stadium with a 48-11 win over Liberty.

October 5, 1985

Georgia Southern rebounds from a Paulson Stadium loss to Middle Tennessee St. three weeks earlier with a 34-0 drubbing of Tennessee Tech. The win initiates a streak of 38-straight home wins to set an FCS Record.

December 21, 1985

NCAA I-AA NATIONAL CHAMPIONS

Georgia Southern defeats Furman 44-42 in Tacoma, Washington, behind 419 yards passing from Tracy Ham. A 13-yard pass from Ham to Frank Johnson with 10 seconds remaining gives the Eagles' the win.

December 19, 1986

NCAA I-AA NATIONAL CHAMPIONS

Georgia Southern defeats Arkansas State 48-21 to win the program's second-straight national championship. Ham threw for 306 yards and ran for 180 and three touchdowns as the Eagles became the first team in I-AA history to repeat as champions.

December 17, 1988

Georgia Southern makes its third NCAA Division I-AA National Championship Game appearance, falling to Furman 17-12 in Pocatello, Idaho.

February 23, 1989

The NCAA awards Georgia Southern, Statesboro and Savannah the rights to host the NCAA Division I-AA National Championship Game for a three-year period (1989, 1990, 1991) at Paulson Stadium.

September 13, 1989

The Board of Regents of the University System of Georgia votes to change the name of Georgia Southern College to Georgia Southern University.

September 21, 1989

Georgia Southern defeats arch rival Middle Tennessee St. 26-0 in a nationally televised game on ESPN. The game, played only 180 miles from the eye of Category 4 Hurricane Hugo, was also the first night game at Paulson Stadium. For safety, an open phone-line existed from the Paulson Stadium press box to the National Hurricane Center in Coral Gables, Florida, where updated reports were continuously fed to game

December 16, 1989

NCAA I-AA NATIONAL CHAMPIONS

Georgia Southern captures its third NCAA Division I-AA National Championship in five years with a 37-34 win over Stephen F. Austin. A record crowd of 25,725 saw the Eagles score the game's final 10 points in the win to cap a 15-0 season.

December 20, 1989

Head coach Erk Russell announces his retirement from coaching. He follows by accepting a promotion to $Assistant\ Athletic\ Director\ for\ Football\ Operations.\ Tim\ Stowers\ is\ named\ the\ next\ head\ coach\ of\ the\ Georgia$ Southern Eagles.

July 1, 1990

Georgia Southern officially receives University status and the name is changed for a fifth time.

September 22, 1990

Georgia Southern's record 38-game home winning streak comes to an end as Eastern Kentucky drops the Eagles 42-34 in Paulson Stadium. The loss is just the second for the Eagles inside "the friendly confines."

December 15, 1990

NCAA I-AA NATIONAL CHAMPIONS

Georgia Southern wins its fourth National Championship with a 36-13 victory over Nevada at Paulson Stadium. Raymond Gross rushed for 145 yards while the defense made a crucial goalline stand early in the third quarter en route to the win.

September 11, 1993

No. 8 Georgia Southern posts a 16-6 victory over No. 24 The Citadel in its inaugural Southern Conference game. A crowd of 12,921 witnessed the excitement of a new era in Eagle Football.

November 21, 1993

Georgia Southern becomes the 11th school in Division I history to win a conference championship in its first season of membership when it defeated East Tennessee St., 31-24, in Johnson City. With the title comes an automatic bid to the NCAA I-AA playoffs (the first automatic bid for Georgia Southern), where the topseeded advance to the quarterfinals, losing to eventual champion Youngstown St.

April 1, 1996

Assistant Athletics Director Frank Ellwood named Interim Head Coach of the Georgia Southern Eagles following the dismissal of Tim Stowers by athletics director Sam Baker. Stowers had a 53-23 overall record in six seasons including the 1990 I-AA National Championship. Ellwood previously served as head coach at Marshall University from 1975-78 and was an assistant at Ohio State, Ohio University and the Air Force

November 14, 1996

Georgia Southern hires former assistant coach and then-Navy offensive coordinator Paul Johnson as the program's fourth head coach in the modern era. He proceeds to post a 62-10 record and wins two national championships.

September 27, 1997

Georgia Southern bounces back from a Paulson Stadium loss to No. 2 William & Mary three weeks earlier with a 37-10 win over Chattanooga. The win starts a run of 39 consecutive home wins.

November 8, 1997

The Eagles return to national prominence and the I-AA playoffs under the direction of first-year head coach Paul Johnson. Georgia Southern captures its second Southern Conference title by defeating Furman 30-13 in front of 18,269 fans at Paulson Stadium - the largest crowd to watch Eagle Football in Statesboro since Nov. 16, 1991 (a span of 39 home games). Johnson became only the second SoCon Coach to that point to win a league title in his first season.

October 17, 1998

In front of a Paulson Stadium crowd of 20,353, Georgia Southern's largest since the 1990 I-AA National Championship Game win over Nevada, the Eagles defeat Appalachian St. 37-24 and subsequently move to first place both The Sports Network and ESPN/*USA Today* polls.

November 7, 1998

The Eagles' 45-17 rout of Furman in Greenville earns Georgia Southern its second-consecutive Southern Conference Championship. Georgia Southern was just the third team in the 1990s to post a perfect 8-0 league record.

December 19, 1998

Georgia Southern makes its sixth NCAA Division I-AA National Championship Game appearance, falling to Massachusetts 55-43 in Chattanooga, Tennessee.

November 6, 1999

Georgia Southern records its 100th win in Paulson Stadium in just its 111th game at the 15-year old facility with a thrilling 41-38 win over Southern Conference rival Furman.

December 6, 1999

Sophomore fullback Adrian Peterson becomes the first Georgia Southern player to earn the Walter Payton Award, the honor recognizing him as the most outstanding I-AA player in the nation.

December 18, 1999

NCAA I-AA NATIONAL CHAMPIONS

Georgia Southern captures its unprecedented fifth NCAA I-AA National Championship with a runaway win over Youngstown State, 59-24. Adrian Peterson scored three touchdowns with 247 yards rushing in the game that was over at halftime.

December 16, 2000

NCAA I-AA NATIONAL CHAMPIONS

Georgia Southern wins its sixth NCAA I-AA National Championship with a 27-25 victory over Montana in Chattanooga. The Eagles withstood a late Grizzly run with Montana scoring 21 second-half points. A 57-yard touchdown run by Adrian Peterson with 11:29 remaining in the game put the Eagles ahead for good.

December 15, 2001

The Eagles' NCAA I-AA record 39-game home winning streak comes to a halt as Furman stuns Georgia Southern 24-17 during the semifinal round of the I-AA playoffs at Paulson Stadium. The loss also served as Georgia Southern's first home playoff setback after 27-straight postseason wins at home.

December 16, 2001

Less than 24 hours after suffering a devastating home playoff loss to rival Furman, Georgia Southern moves forward and prepares for the future by promoting offensive coordinator Mike Sewak to head coach after Paul Johnson accepted the position at Navy just one week earlier. The announcement is made by Georgia Southern Director of Athletics Sam Baker and welcomed by a full-capacity crowd at the Lupton Building.

November 9, 2002

Despite starting the season with an 1-3 record, first-year head coach Mike Sewak guides Georgia Southern to its sixth-straight Southern Conference Championship with a 42-21 win over Furman in Greenville.

November 5, 2005

The Eagles rallied late in the fourth quarter to defeat top-ranked Furman 27-24. That marked the first time Georgia Southern had defeated the nation's No. 1 team in a regular season game. The game was played in front of a crowd of 19,808 fans who rushed the field after the win.

December 9, 2005

In front of a large crowd at the Nessmith-Lane Continuing Education Building, Director of Athletics Sam Baker introduced Jacksonville Jaguars' linebacker coach Brian VanGorder as head coach. Prior to his year in Jacksonville, VanGorder spent four years as defensive coordinator at the University of Georgia.

January 19, 2007

Chris Hatcher is named the program's sixth full-time head coach in the modern era. Hatcher had spent the previous seven seasons as the head coach at Valdosta State.

September 7, 2007

Georgia Southern unveiled the late Coach Erk Russell's name and championship years to the two retired jerseys at Paulson Stadium.

October 12, 2007

The University System of Georgia approved the naming of "Erk Russell Athletic Park" in honor of Coach Russell.

December 13, 2007

Senior quarterback Jayson Foster wins the Walter Payton Award, an honor recognizing him as the most outstanding I-AA player in the nation.

November 21, 2009

Just an hour after taking a 13-6 win over The Citadel to close the 2009 season, the local media was summoned back to Bishop Field House by Athletics Director Sam Baker. Hatcher was dismissed as head coach following just the third losing season in program history.

November 29, 2009

Former Georgia Southern assistant and then-Georgia Tech offensive coordinator Jeff Monken named the seventh head coach in the modern era of Georgia Southern football.

November 6, 2010

Eagles upset No. 1-ranked Appalachian State 21-14 at Paulson Stadium to close the regular season with three-straight win and earn the program's first playoff appearance since 2005.

September 12, 2011

Georgia Southern returns to the top spot in the FCS polls following a 62-21 win over Tusculum. The Eagles earned the No. 1 ranking for the first time since October 2001.

November 23, 2013

In the Eagles' final game as a member of the FCS, Georgia Southern takes a 26-20 win over Florida in front of 82,459 fans at Ben Hill Griffin Stadium. It was the Eagles' first win over an FBS opponent.

December 24, 2014

Head coach Jeff Monken leaves Georgia Southern to take the head coach position at Army.

January 10, 2014

Willie Fritz is named the eighth head coach in the modern era of Georgia Southern Football after a four-year stay at Stephen F. Austin.

May 10, 2014

An expanded Paulson Stadium is christened as Spring 2014 Commencement is held. The new mid-deck expanded the stadium's capacity to 25,000 following the addition of new seating areas on the north side of the stadium.

July 1, 2014

Georgia Southern becomes an official member of the Sun Belt Conference.

September 25, 2014

The Ted Smith Family Football Center is dedicated before the Eagles take a 34-14 win over Appalachian State in front of a national television audience. The new 50,000-square-foot building, located between the east end zone and Lanier Drive, contains locker rooms, meeting spaces, coaches' offices, a strength and conditioning center, athletic training facility and equipment room.

November 29, 2014

With a 22-16 victory over UL Monroe at home, Georgia Southern captures the program's first Sun Belt Championship with a perfect 8-0 league mark.

October 29, 2015

With a 37-13 victory over Texas State at home, Georgia Southern becomes bowl eligible for the first time in program history.

December 11, 2015

Head coach Willie Fritz leaves Georgia Southern to take the head coach position at Tulane after just two years in Statesboro.

December 20, 2015


Tyson Summers is named the ninth full-time head coach in the modern era of Georgia Southern Football, coming from Colorado State where he was the defensive coordinator for a year.

December 23, 2015

Behind the leadership of interim head coach Dell McGee, Georgia Southern rolls past Bowling Green, 58-27, in the GoDaddy Bowl, the program's first bowl game.

1985 NATIONAL CHAMPIONS

Overall Record: 13-2





1985		
Sept. 7	#Florida A&M	W 27-21
Sept. 14	Middle Tennessee State	L 10-35
Sept. 21	at Troy State	W 17-10
Sept. 28	at Chattanooga	W 19-14
0ct. 5	Tennessee Tech	W 34-0
Oct. 12	Bethune-Cookman	W 46-24
0ct. 26	Newberry	W 38-17
Nov. 2	at James Madison	L 6-21
Nov. 9	Central Florida	W 35-18
Nov. 16	East Tennessee State	W 46-7
Nov. 23	at South Carolina State	W 43-30
Nov. 30	^Jackson State	W 27-0
Dec. 7	^at Middle Tennessee St.	W 28-21
Dec. 14	^at Northern Iowa	W 40-33
Dec. 21	^^Furman	W 44-42
#at Jackson	ville, ^NCAA I-AA Playoff Game,	
^^I-AA Nat	tional Championship (Tacoma, WA)	

STATISTICAL LEADERS

Rushing:				
Player	ATT.	YDS.	Avg	TD
Tracy Ham	234	1131	4.8	11
Ricky Harris	145	1051	7.3	6
Gerald Harris	183	962	5.3	17
Passing:				
Player	ATT.	COMP	YDS	TD
Tracy Ham	238	134	2184	15
Ernest Thompson	53	21	200	2
Receiving:				
Player	REC.	YDS.	TD	
Ricky Harris	29	171	0	
Monty Sharpe	26	550	7	





"In the feast that was Saturday's NCAA Division I-AA national championship, the Lamb was excellent but the Ham was Superb. And Georgia Southern coach Erk Russell dined on a national championship all his own."

- Ed Hinton

The Atlanta Journal and Constitution











ERK'S EAGLES HAVE LANDED!

Georgia Southern defeats Furman 44-42 for national title (December 21, 1985)

TACOMA, Wash. - In the greatest comeback in Football Championship Subdivision title game history, Georgia Southern rallied from a 22-point third-quarter deficit to defeat Furman 44-42 and win its first I-AA national championship. Tracy Ham hit Frank Johnson on a 13-yard scoring strike with 10 seconds left in the game to give the Eagles the victory. Ham finished the game with 419 yards passing and another 90 yards rushing. Johnson caught seven passes for 148 yards, all in the second half. Georgia Southern scored 38 points in the final 21:51 of the game to overcome a 28-6 Furman lead.

GEORGIA SOUTHERN	0	6	22	16	 44
FURMAN	7	14	7	14	 42

FU	1	2:50	John Bagwell 1-yd run (Keven Esval kick)
GSC	2	13:33	Tim Foley 44-yd field goal
FU	2	8:22	Bagwell 9-yd run (Esval kick)
GSC	2	3:08	Foley 33-yd field goal
FU	2	0:56	Bobby Lamb 10-yd run (Esval kick)
FU	3	10:57	Larry Grady 33-yd pass from Lamb (Esval kick)
GSC	3	6:51	Monty Sharpe 24-yd pass from Tracy Ham (Ham run)
GSC	3	4:35	Frank Johnson 40-yd pass from Ham (Foley kick)
GSC	3	2:28	Gerald Harris 52-yd run (Foley kick)
GSC	4	12:51	Herman Barron 12-yd pass from Ham (Foley kick)
FU	4	7:51	Bagwell 7-yd run (Esval kick)
GSC	4	3:37	Foley 39-yd field goal
FU	4	1:32	Bagwell 4-yd run (Esval kick)
GSC	4	0:10	Johnson 13-yd pass from Ham (kick failed)

GSC	TEAM STATS	FU
28	First Downs	28
40	Rushing Attempts	45
221	Net Yards rushing	288
419	Passing yards	210
77-640	Plays-total yards	67-498
1-9	Sacks by (-yards)	1-5
37	Pass attempts	22
23	Completions	14
1	Had Intercepted	0
1-0	Fumbles-lost	0-0
12-98	Penalties-yds	3-40
1-34	Punts-Avg.yds	4-37.7
9x16	3rd down Conversions	6x11
31:33	Time of Possession	28:27



INDIVIDUAL LEADERS

Rushing

GSC- G.Harris: 10-92/1td; Ham: 19-90. **FU**- Bagwell: 15-73/4td; Jager: 8-64

Passing

GSC- Ham: 37-23-1, 419/4td. FU- Lamb: 22-14-0, 210/1td

Receiving

GSC- Johnson: 7-148-2; Sharpe: 3-74-1. **FU**- Grady: 3-67-1; Speaks: 3-53.

Defensive Leaders

GSC- Rossignol: 3tt, 1tfl (-9),1 sck; Durham: 8tt; Jenkins: 8tt.

FU- Blankenship: 11tt, 1tfl,(-1); Squire: 10tt.

Georgia Southern 27, Jackson State 0 Nov. 30, Allen E. Paulson Stadium, Statesboro -First Round-

NATIONAL CHAMPIONSHIP SEASONS

Tracy Ham and Tony Belser connected on two long touchdown passes to lead Georgia Southern to a 27-0 win over Jackson State. Ham hit Belser on a 48-yard pass early in the first quarter and a 45-yarder early in the fourth quarter to seal the victory. The defense recorded its second shutout of 1985.

The Eagles held Jackson State to just 105 yards on the ground and forced five turnovers on the afternoon, including four interceptions of Tiger quarterback Shannon Boyd. Sophomore cornerback Nay Young recorded two of those pickoffs and three pass breakups. His 43-yard return to the JSU 26-yard line on the first theft set up fullback Gerald Harris' one-yard plunge to make the score 17-0.

Georgia Southern 28, Middle Tennessee State 21 Dec. 7, Johnny Floyd Stadium, Murfreesboro, Tenn. -Quarterfinals-

Georgia Southern scored 21 unanswered points and then held off a Middle Tennessee rally to upset the nation's No. 1-ranked team. Gerald Harris rushed for 148 yards and Tracy Ham passed for 125 yards to lead the Eagles. Defensively, Nay Young had two key interceptions to stop the Blue Raiders. The win avenged a 35-10 loss to MTSU earlier in the season.

Young's second interception of the game and fourth of the playoffs stopped the Blue Raiders deep in Georgia Southern territory late in the contest. Earlier, Young stopped an MTSU drive at the Eagle 14-yard line with 10 seconds remaining in the first half to preserve a 21-0 GSU lead at intermission.


Georgia Southern 40, Northern Iowa 33 Dec. 14, UNI Dome, Cedar Falls, Iowa -Semifinals-

Gerald Harris rushed for 178 yards and Tracy Ham added 157 to pace the Eagles. The game had eight touchdowns and five field goals. Over 1,000 yards were amassed by the two teams and 52 first downs were recorded. There were eight lead changes in the game and only four punts in one of Georgia Southern's wildest games ever.

The Eagles rolled up 436 yards on the ground, averaging nearly nine yards per carry. Junior safety Brad Bowen picked off two Panther passes and broke up another, while recording nine tackles. Senior linebacker Charles Carper added 12 tackles.

1986 NATIONAL CHAMPIONS

Overall Record: 13-2





1986		
Aug. 30	at Florida	L 14-38
Sept. 13	#Florida A&M	W 35-12
Sept. 20	at Middle Tennessee St.	W 34-31
Sept. 27	Chattanooga	W 34-14
0ct. 4	at Tennessee Tech	W 59-13
0ct. 11	Bethune-Cookman	W 52-31
Oct. 18	at East Carolina	L 33-35
Nov. 1	at Western Kentucky	W 49-32
Nov. 8	at Central Florida	W 33-23
Nov. 15	James Madison	W 45-35
Nov. 22	South Carolina State	W 28-7
Nov. 29	^North Carolina A&T	W 52-21
Dec. 6	^Nicholls State	W 55-31
Dec. 13	^at Nevada-Reno	W 48-38
Dec. 20	^^Arkansas State	W 48-21
#at Jacksonvi	ille, ^NCAA I-AA Playoff Game,	
^^I-AA Nati	onal Championship (Tacoma, WA)	

STATISTICAL LEADERS

Rushing:				
Player	ATT.	YDS.	Avg	TD
Tracy Ham	288	1709	5.9	26
Gerald Harris	280	1469	5.2	28
Ricky Harris	54	556	10.3	4
Passing:				
Player	ATT.	COMP	YDS	TD
Tracy Ham	243	134	2495	13
Ken Burnette	10	5	110	2
Receiving:				
Player	REC.	YDS.	TD	
Monty Sharpe	28	544	5	
Frank Johnson	26	582	2	





"Everything has just come so far so fast...Its hard to explain how I feel. I'm still in a **State of shock**."

- Frk Russell

Former Eagle Head Coach on winning the 1986 Championship

"I understand this is the first time anybody has **WON** it back to back. When you consider our **history**, it shouldn't have happened. It was hard to believe last year and it's still hard to believe."

- Erk Russel

Former Eagle Head Coach on winning the 1986 Championship











EAGLES DO IT AGAIN!

Ham's 486 yards help Southern win title (December 20, 1986)

TACOMA, Wash. - Tracy Ham rushed for 180 yards and three touchdowns and completed 12-of-21 passes for 306 yards and another score to lead Georgia Southern to its second consecutive I-AA national championship. Against the nation's top-rated I-AA defense, Georgia Southern gained 603 yards in total offense, 297 rushing and 306 passing (7.5 yards per play). Tim Foley set a championship game record with four field goals, all in the first half. With the win, Georgia Southern became the first school to ever win back-to-back national championships in Division I-AA.

10

16

15

ARKAN	SAS STA	TE	7 0 8 6
GSC	1	11:03	Tim Foley 20-yd field goal
GSC	1	6:08	Gerald Harris 1-yd run (Foley kick)
ASU	1	3:08	Boris Whiteside 15-yd run (Scott Roper kick)
GSC	2	13:21	Foley 30-yd field goal
GSC	2	6:53	Foley 25-yd field goal
GSC	2	1:33	Tracy Ham 25-yd run (Foley kick)
GSC	2	0:06	Foley 36-yd field goal
GSC	3	12:11	Ham 31-yd run (Herman Barron pass from Ham)
ASU	3	8:55	Safety (ball snapped out of endzone)
GSC	3	8:17	Ham 11-yd run (Foley kick)
ASU	3	5:36	Whiteside 15-yd run (pass failed)
GSC	4	10:52	Ricky Harris 79-yd pass from Ham (Foley kick)
ASU	4	5:15	Cazzy Francis 44-yd run (pass failed)

GSC	TEAM STATS	ASU
28	First Downs	21
58	Rushing Attempts	58
297	Net Yards Rushing	343
306	Passing Yards	81
80-603	Plays-Total yards	69-424
5	Sacks by (-yards)	3
22	Pass Attempts	18
12	Pass Completions	8
0	Had Intercepted	1
1-0	Fumbles-lost	4-2
11-65	Penalties-yards	5-35
4-29.5	Punts-Avg.yards	6-41.5
7x15	3rd Down Conv.	3x12
35:43	Time of Poss.	24:17



48

21

INDIVIDUAL LEADERS

GEORGIA SOUTHERN

Rushing

GSC- Ham: 24-180/3td; G.Harris: 22-98. **ASU-** Kimble: 13-134; Whiteside: 9-88/2td

Passing

GSC- Ham: 21-12-0, 306/1td. **ASU**- Brown: 18-8-1, 81

Receiving

GSC- R.Harris: 3-143-1; Sharpe: 3-67. **ASU**- Tate: 2-29; Forrest: 2-18.

Defensive Leaders

GSC- Bowen: 10tt,1pbu; Young: 8tt; Underwood: 6t, 1tfl (-1). **ASU**- Fredrick: 12tt, 1tfl (-1); Withers: 10tt; Miller: 10tt.

Georgia Southern 52, North Carolina A&T 21 Nov. 29, Allen E. Paulson Stadium, Statesboro -First Round-

NATIONAL CHAMPIONSHIP SEASONS

Gerald Harris rushed for 181 yards and scored an NCAA I-AA playoff record five touchdowns as Georgia Southern whipped North Carolina A&T, 52-21. Harris scored on runs of 17, 7 and 9 yards in the first half. A 29-yard scamper and a one-yard plunge, both in the third quarter, capped the record-setting afternoon. The Eagles built a 31-0 halftime lead and expanded that to 38-0 before the Aggies scored midway through the third quarter.

The Eagle defense, led by Everette Sharpe's 11 tackles, limited the Aggies to 297 yards in total offense. It also forced three turnovers, including a pair of first half fumbles that resulted in 14 Eagle points.

Georgia Southern 55, Nicholls State 31 Dec. 6, Allen E. Paulson Stadium, Statesboro -Quarterfinals-

Georgia Southern scored 28 unanswered points in the first 16 minutes of the game and then held off a furious Nicholls State rally to advance to the semifinals. Tracy Ham rushed for 191 yards on just 18 carries and scored two touchdowns while completing 11-of-19 passes for 167 yards and another score.

Defensively, the Eagles picked off five Nicholls State passes and held the Colonels to just 109 yards rushing. Southern accumulated 484 total vards.

Gerald Harris broke two I-AA playoff records during the contest - most touchdowns (eight) and most points (48). Ironically, he set both in 1985.

Georgia Southern 48, Nevada Reno 38 Dec. 13, Mackay Stadium, Reno, Nev. -Semifinals-


Behind the running of Tracy Ham, Gerald Harris and Ricky Harris, Georgia Southern amassed a school playoff-record 613 yards in total offense in downing previously unbeaten Nevada Reno, 48-38. Ham rushed for 162 yards and two touchdowns and completed 8-of-16 passes for 147 yards and two TDs.

While the 'Hambone' offense rolled up 29 first downs and ate up 476 yards on the ground, it also converted 9-of-17 third down opportunities and totalled 36 minutes of possession time.

Gerald Harris gained 162 yards and scored two touchdowns while Ricky Harris rushed for 106 yards on just seven carries.

1989 NATIONAL CHAMPIONS

Overall Record: 15-0





1989				
Sept. 2	Valdosta State		W 3	31-10
Sept. 9	West Georgia		W	48-7
Sept. 16	#Florida A&M		W	28-0
Sept. 21	Middle Tenness	see State	W	26-0
0ct. 7	Savannah State	<u> </u>	W 3	35-14
Oct. 14	at Nicholls Stat	e	W 2	21-13
Oct. 21	Central Florida		W 3	31-17
Oct. 28	at Samford		W	52-7
Nov. 4	at James Madis	on	W 3	36-21
Nov. 11	Chattanooga		W 3	34-13
Nov. 18	Marshall		W 6	53-31
Nov. 25	^Villanova		W 5	52-36
Dec. 2	^Middle Tenne	essee State	W	45-3
Dec. 9	^Montana		W 4	45-15
Dec. 16	^^Stephen F.	Austin	W 3	37-34
#at Jacksonv	ille, ^NCAA I-AA Pla	yoff Game		
^^NCAA	I-AA National	Championship	(Statesboro,	GA)
AANCAA	I-AA NAUOIIAI	Championship	(Statesporo,	GA)

STATISTICAL LEADERS

Rushing:				
Player	ATT.	YDS.	Avg	TD
Joe Ross	278	1730	6.2	16
Raymond Gross	249	1086	4.4	7
Ernest Thompson	118	544	4.6	21
Passing:				
Player	ATT.	COMP	YDS	TD
Raymond Gross	159	80	1469	10
Albert Huntley	20	8	138	1
Receiving:				
Player	REC.	YDS.	TD	
Donnie Allen	26	463	3	
Torranco Corroll	10	125	1	





"We have won 15 games, capping it off with a national championship right here in **OUR house** in front of **25,000** of our **fans**...I'm so glad our people could see it."

- Erk Russell

Former Eagle Head Coach on winning the 1989 Championship

"They pretty well **proved** they have a lock on the 1-AA championship for the '80s."

- Lynn Graves

Former Stephen F. Austin Head Coach on Georgia Southern after their loss in the 1989 National Championship









EAGLES PACK 'JACKS

Dowis' 20 yard field goal nips SFA (December 16, 1989)

STATESBORO, Ga. - Junior Mike Dowis booted a 20-yard field goal with 1:41 remaining to cap Georgia Southern's 15-0 season, the first by a college team in modern football history. The Eagles, before a record crowd of 25,725 at Paulson Stadium, rallied to capture their third Division I-AA championship in five years. Junior quarterback Raymond Gross brought Southern back from two seven-point deficits in the final 15 minutes. Junior fullback Joe Ross of Augusta carried 31 times for 152 yards and scored once. Gross rushed for 103 yards and passed for 113. Lumberjack quarterback Todd Hammel threw five interceptions, the fourth to free safety Taz Dixon at the SFA 30. Nine plays later, Dowis provided the margin of victory. Sophomore Kevin Whitley made 10 tackles for the Eagles, while junior Giff Smith and senior Darrell Hendrix contributed eight

STEPHEN F. AUSTIN	7	10	10	7	 34
GEORGIA SOUTHERN	14	6	0	17	 37

GSC	1	10:41	Raymond Gross 34-yd run (Mike Dowis kick)
GSC	1	7:58	Terrence Sorrell fumble recovery in endzone (Dowis kick)
SFA	1	0:19	Todd Hammel 1-yd run (Chuck Rawlinson kick)
SFA	2	8:50	Larry Centers 12-yd pass from Hammel (Rawlinson kick)
GSC	2	4:27	Dowis 30-yd field goal
GSC	2	0:21	Dowis 37-yd field goal
SFA	2	0:00	Rawlinson 53-yd field goal
SFA	3	11:19	Rawlinson 53-yd field goal
SFA	3	5:27	Joe Bradford 7-yd pass from Hammel (Rawlinson kick)
GSC	4	14:57	Joe Ross 2-yd run (Dowis kick)
SFA	4	12:32	Centers 46-yd pass from Hammel (Rawlinson kick)
GSC	4	5:58	Ernest Thompson 1-yd run (Dowis kick)
GSC	4	1:41	Dowis 20-yd field goal

SFA	TEAM STATS	GSC
18	First Downs	21
32	Rush Attempts	66
74	Net Yards Rushing	274
303	Passing Yards	113
73-422	Total Plays-yards	81-387
1-12	Sacks by (-yards)	2-25
41	Pass Attempts	15
15	Pass Completions	7
5	Had Intercepted	0
0-0	Fumbles-lost	4-1
6-56	Penalties-yards	2-20
4-26.0	Punts-Avg. Yards	6-39.2
6x15	3rd Down Conv.	9x20
26:50	Time of Poss.	33:10



INDIVIDUAL LEADERS

Rushing

GSC- Ross: 31-152/1td; Gross: 26-103/1td. **SFA**- Centers: 22-63; Landry: 3-15.

Passing

GSC- Gross: 15-7-0,113/0td. **SFA**- Hammel: 40-15-5,303/3td.

Receiving

GSC- Miller: 2-53; Sorrell: 2-29. **SFA**- Bradford: 4-102-1; Centers: 2-58-2.

Defensive Leaders

GSC- Whitley: 10tt, 1tfl (-7), 1int; Hendrix: 9tt, Dixon: 7tt, 1int.

SFA- Temple: 14tt, 2tfl (-6),1sck; Owens: 11tt.

Georgia Southern 52, Villanova 36 Nov.25, Allen E. Paulson Stadium, Statesboro -First Round-

NATIONAL CHAMPIONSHIP SEASONS

Junior fullback Joe Ross of Augusta rushed for 190 yards as the Eagles defeated Villanova 52-36 in first round action at Paulson Stadium.

Ross scored on runs of 11 and 39 yards in the second half as Southern pulled away from the Yankee Conference co-champions - after typically trailing at intermission. Wildcat quarterback Kirk Schulz passed for 232 yards and two TDs the first 30 minutes as his team built a 21-13 lead.

Then came quarter No. 3 and the Eagles ripped off 25 unanswered points. Georgia Southern scored on its first four possessions to grab a 38-21 advantage with 5:00 remaining. The barrage was capped by Raymond Gross' nifty swing pass to Darryl Hopkins, who went 64 yards. Southern added 14 points in the fourth quarter. Its final score came on Rodney Oglesby's 32-yard interception return, marking the third time in three weeks that an Eagle defensive back had returned a pass theft to paydirt.

Georgia Southern 45, Middle Tennessee State 3 Dec. 2, Allen E. Paulson Stadium, Statesboro -Quarterfinals-

Junior quarterback Raymond Gross passed for two touchdowns and ran for another and senior linebacker Bart Hughes scored on a 20-yard blocked punt return as Georgia Southern socked Middle Tennessee State 45-3 at Paulson Stadium. The victory was Southern's 35th straight at home, a national I-AA record.

Second team fullback Lester Efford gained a career-best 123 yards on 21 carries. He replaced starter Joe Ross late in the first quarter. Ross picked up 34 yards on 10 attempts before a right knee injury forced him to the sidelines.

Chuck McClurg's block of a Chuck Daniel punt and Hughes' subsequent ramble to the end zone put Southern ahead to stay with 7:56 left in the first quarter.


Georgia Southern 45, Montana 15 Dec. 9, Allen E. Paulson Stadium, Statesboro -Semifinals-

Junior quarterback Raymond Gross completed 7 of 10 passes for a career-high 180 yards and two touchdowns and slotbacks Ernest Thompson, Karl Miller and Darryl Hopkins rushed for one score each as Georgia Southern blitzed Montana 45-15 in I-AA semifinal action at Paulson Stadium.

For the second straight week, Southern struck for a season-high 31 first-half points.

1990 NATIONAL CHAMPIONS

Overall Record: 12-3





1990		
Sept. 1	Valdosta State	W 17-10
Sept. 8	at Middle Tennessee State	L 13-16
Sept. 15	at Florida State	L 6-48
Sept. 22	Eastern Kentucky	L 34-42
Sept. 29	Northeast Louisiana	W 33-14
0ct. 6	at Marshall	W 17-14
Oct. 20	at Central Florida	W 38-17
Oct. 27	Savannah State	W 54-7
Nov. 3	James Madison	W 31-13
Nov. 10	at Chattanooga	W 23-20
Nov. 17	Samford	W 31-24
Nov. 24	^The Citadel	W 31-0
Dec. 1	^ldaho	W 28-27
Dec. 8	^Central Florida	W 44-7
Dec. 15	^^Nevada	W 36-13
^NCAA I-AA	Playoff Game,	
^ ^ NC	A National Championship (Stateshoro, GA)	

STATISTICAL LEADERS

Rushing:				
Player	ATT.	YDS.	Avg	TD
Joe Ross	261	1131	4.3	17
Lester Efford	136	588	4.3	4
Karl Miller	54	379	7.0	1
Passing:				
Player	ATT.	COMP	YDS	TD
Raymond Gross	233	137	2058	13
Albert Huntley	8	6	117	1
Receiving:				
Player	REC.	YDS.	TD	
Karl Miller	48	585	5	
Terrance Sorrell	29	673	5	





"They have a pretty good ball club but we had a **better defense** and something else they didn't have: the **desire to win**. You can measure people's heights and weights and speeds, but you can't measure wants and the size of someone's **heart**. That's what made the difference for us today."

- **Steve Bussoletti** Defensive End for the 1990 Eagles











GSU: CHAMPIONS AGAIN

Eagles Claim Fourth I-AA Title (December 15, 1990)

STATESBORO, Ga. - Quarterback Raymond Gross rushed for a game-high 145 yards and the Georgia Southern defense rose to the occasion with a crucial goal line stand early in the third quarter as the Eagles captured their fourth national championship in six years. Trailing 14-6 to open the second half, Nevada drove 74 yards in 14 plays to the Eagle 1-yard line. The Wolfpack was stuffed on four consecutive plays before Kevin McKelvie missed a 24-yard field goal. GSU answered with a pair of Darryl Hopkins touchdown runs to take a comfortable 27-6 lead midway through the final period. After Hopkins' contributions, the Eagles added a 41-yard Mike Dowis field goal and closed the contest when true freshman defensive end Alex Mash returned a Chris Vargas pass 15 yards for a touchdown.

GEORGIA SOUTHERN			7	7	6	16		36
GSU	1	11:34	Joe Ross 14-yd run (Mik	e Dowis	kick)			
UNR	1	5:05	Kevin McKelvie 37-yd field	goal				
GSU	2	2:38	Raymond Gross 8-yd rui	Raymond Gross 8-yd run (Dowis kick)				
UNR	2	0:03	McKelvie 44-yd field goal					
GSU	3	2:23	Darryl Hopkins 3-yd run	(kick fa	iled)			
GSU	4	14:52	Hopkins 18-yd run (Dow	is kick)				
UNR	4	6:22	Ross Ortega 3-yd pass fron	n Chris Va	ırgas (Mcl	Kelvie kick)	
GSU	4	1:06	Dowis 41-yd field goal					
GSU	4	0:44	Alex Mash 15-yd interce	eption re	eturn (ki	ck failed)		

UNR	TEAM STATS	GSU
21	First Downs	20
33	Rush Attempts	58
56	Net yards Rushing	323
265	Passing yards	69
86-321	Total plays-yards	63-392
1-4	Sacks by (-yards)	4-34
53	Pass Attempts	5
27	Pass Completions	2
2	Had Intercepted	0
1-1	Fumbles-lost	5-4
10-77	Penalties-yards	8-66
6-38.8	Punts-Avg.yards	2-37
9x20	3rd Down Conv.	8x12
34:30	Time of Poss.	25:30



13

INDIVIDUAL LEADERS

Rushing

NEVADA

GSU- Gross: 31-145/1td, Hopkins: 5-86/2td.

UNR- Whalen: 24-71.

Passing

GSU- Gross: 5-2-0,69/0td.

UNR- Gatlin: 32-17-0, 156; Vargas: 21-10-2, 109/1td.

Receiving

GSU- Sorrell: 1-49; Miller: 1-20. **UNR**- Ortega: 10-82-1, Taylor: 5-67.

Defensive Leaders

GSU- Oglesby: 9tt; Whitley: 6tt; West: 6tt, 1tfl (-2). **UNR**- Clafton: 18tt, 1sck; Buddy: 6tt, 1tfl (-1).

Georgia Southern 31, The Citadel 0 Nov. 24, Allen E. Paulson Stadium, Statesboro -First Round-

NATIONAL CHAMPIONSHIP SEASONS

The Eagles limited The Citadel to 8 second-half yards in a 31-0 first round rout of the Bulldogs. As The Citadel's potent wishbone attack came to a screeching halt, GSU broke open a 10-0 halftime advantage with a 35 yard scoring pass from Raymond Gross to Terence Sorrell and TD runs by Karl Miller and Lester Efford. Gross completed 10-of-13 passes for 173 yards. Joe Ross led all rushers with 84 yards on 23 carries and scored Southern's first TD.

After the Gross to Sorrel pass capped Southern's initial series of the second half, Kevin Whitley intercepted a Jack Douglas pass at the GSU 48. Miller highlighted a 52-yard, 8-play drive with a 20-yard scoring run. Efford's 7-yard effort topped an eight-play, 72-yard scoring drive.

Georgia Southern 28, Idaho 27 Dec. 1, Allen E. Paulson Stadium, Statesboro -Ouarterfinals-

Middle linebacker Eugene Hayes' recovery of a fumble at the Eagle 23-yard line with 2:27 remaining halted a possible game-winning Idaho drive and Georgia Southern escaped with a 28-27 quarterfinal win over the Vandals.

After the Eagles took a seemingly commanding 21-7 lead with 53 seconds left in the first half on a 3-yard TD run by Raymond Gross, Idaho countered with 17 unanswered points for a 24-21 advantage. Gross connected with Karl Miller from 9-yards out late in the third quarter for what proved to be the deciding points.

GSU surrendered a season-high 528 yards total offense. Vandal quarterback Steve Nolan riddled the Eagle defense with 372 yards on a then-stadium record 32 completions (43 attempts), while Roman Carter led all rushers with 124 yards on 23 carries. Idaho passed the Eagle 30-yard line on three of its first four possessions, but came away empty.

Georgia Southern 44, Central Florida 7 Dec. 8, Allen E. Paulson Stadium, Statesboro -Semifinals-


A swarming defense slammed the door on Central Florida in the second half while the offense ripped off 35 unanswered points as GSU coasted in the semifinals.

The Knights took an overdose of Southern's defensive front, whose pressure forced 10 sacks. UCF also saw enough of quarterback Raymond Gross, who threw for two touchdowns in the decisive second half.

Georgia Southern limited Central Florida to 81 yards total offense in the second half. The Knights generated just 6 rushing yards and 75 passing yards in the game's final 30 minutes. Joe Ross led all rushers with 72 yards while Karl Miller covered a career-high 111 yards on five catches.

1999 NATIONAL CHAMPIONS

Overall Record: 13-2 (7-1 SoCon)

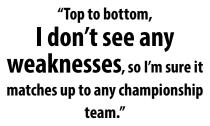




1999	
Sept. 4	Fayetteville State W 76-0
Sept. 11	• at Wofford W 55-14
Sept. 18	at Oregon State L 41-48
Sept. 25	• Chattanooga W 49-10
0ct. 2	• at VMI W 62-0
0ct. 9	Western Carolina W 70-7
0ct. 16	• at Appalachian State L 16-17
Oct. 23	• The Citadel W 34-17
0ct. 30	• at East Tennessee State W 55-6
Nov. 6	• Furman W 41-38
Nov. 13	at Jacksonville State W 51-14
Nov. 27	^Northern Arizona W 72-29
Dec. 4	^Massachusetts W 38-21
Dec. 11	^Illinois State W 28-17
Dec. 20	^^Youngstown State W 59-24
 Souther 	n Conference game; ^NCAA I-AA Playoff Game;
^^NCAA	I-AA National Championship (Chattanooga, TN)

STATISTICAL LEADERS

Kusning:				
Player	ATT.	YDS.	Avg	TD
Adrian Peterson	353	2704	7.7	40
Greg Hill	224	1529	6.8	22
J.R. Revere	60	452	7.5	10
Passing:				
Player	ATT.	COMP	YDS	TD
Greg Hill	128	72	1461	11
J.R. Revere	35	16	198	1
Receiving:				
Player	REC.	YDS.	TD	
Chris Johnson	28	496	4	
Dedric Parham	22	391	2	



- Jim Tressel Former Youngstown State Head Coach








- Dennis Erickson Former Oregon State Head Coach







MISSION ACCOMPLISHED

Eagles Capture Unprecedented Fifth National Title (December 18, 1999)

CHATTANOOGA, Tenn. - Georgia Southern waited a year to redeem itself in the Division I-AA championship. Once the game started, the Eagles ended the suspense by halftime.

Adrian Peterson rushed for a championship game-record 247 yards on 25 carries and scored three touchdowns as Georgia Southern scored 28 unanswered points in the second quarter and routed Youngstown State 59-24 becoming the first team to win five I-AA titles. The Walter Payton Award winner scored on runs of 3, 22 and 1 yards. Youngstown State, which came in with a defense that had been giving up just 166 yards rushing per game, couldn't contain I-AA's best rushing offense. The Eagles got 210 of their record-638 yards rushing in the second quarter and finished with 655 yards of offense compared to 338 for Youngstown State.

The Penguins kept pace with Georgia Southern by scoring on their first two drives. Then Peterson got Georgia Southern going - putting the Eagles ahead to stay at 14-10 with 10:25 left in the second quarter on his first TD of the game.

It was a showdown between I-AA's two best teams. Youngstown State had won more games (100) than any other I-AA program this decade and Georgia Southern came in with more playoff victories than any other I-AA program. The two programs also came in with four I-AA championships each.

GEORGIA SOUTHERN	10	28	7	14	 59
YOUNGSTOWN STATE	7	7	3	7	 24

GSU	1	10:20	Chris Chambers 25-yd field goal
YSU	1	4:51	Adrian Brown 2-yd run (Mark Griffith kick)
GSU	1	2:51	Greg Hill 42-yd run (Chambers kick)
YSU	2	14:34	Jeff Ryan 3-yd run (Griffith kick)
GSU	2	10:25	Adrian Peterson 3-yd run (Chambers kick)
GSU	2	9:05	Bennie Cunningham 57-yd run (Chambers kick)
GSU	2	5:27	Peterson 22-yd run (Chambers kick)
GSU	2	2:09	Anthony Williams 72-yd punt return (Chambers kick)
YSU	3	4:47	Griffith 30-yd field goal
GSU	3	3:05	Peterson 1-yd run (Chambers kick)
GSU	4	9:57	Mark Myers 5-yd run (Chambers kick)
GSU	4	7:13	J.R. Revere 66-yd run (Chambers kick)
YSU	4	3:48	Brown 1-yd run (Griffith kick)

GSU	TEAM STATS	YSU
24	First Downs	17
59	Rush Attempts	44
638	Net yards Rushing	163
17	Passing yards	175
63-655	Total plays-yards	64-338
7-46	Sacks by (-yards)	0-0
4	Pass Attempts	20
1	Pass Completions	11
0	Had Intercepted	1
1-0	Fumbles-lost	1-0
9-82	Penalties-yards	3-11
1-25.0	Punts-Avg.yards	7-36.0
8x12	3rd Down Conv.	1x11
27:47	Time of Poss.	32:13



INDIVIDUAL LEADERS

Rushing

GSU- Peterson: 25-247/3td, Cunningham: 4-129/1td, Hill: 14-111/1td. YSU- Brown: 22-160/2td.

Passing

GSU- Hill: 4-1-0, 17/ **YSU**- Ryan: 20-11-1, 175/

Receiving

GSU- Parham: 1-17. **YSU**- Ray: 4-90, Giles: 2-46, Williams: 2-14.

Defensive Leaders

GSU- Pesqueira: 11tt, 3 tfl (-22), 3 sck; Thompson: 11tt, 1int; Neese: 9tt,1tfl (-13), 1 sck.

YSU- Johnson: 8tt; Vecchione: 6tt, 1tfl (-3); Swan: 6tt, 1tfl (-3).

Georgia Southern 72, Northern Arizona 29 Nov. 27, Allen E. Paulson Stadium, Statesboro -First Round-

NATIONAL CHAMPIONSHIP SEASONS

Greg Hill ran for four touchdowns and threw for two more as second-seeded Georgia Southern routed 15th-seeded Northern Arizona 72-29 in the opening round of the NCAA Division I-AA playoffs. The senior quarterback had 206 yards rushing and scored on runs of 5, 10, 32 and 73 yards. He was 4-of-6 passing for 100 yards and connected with Dedric Parham on a 13-yard score and Andre Weathers on a 73-yard bomb.

After a 7-7 deadlock at the end of the opening quarter, the Eagles exploded for 23 unanswered points to take a 30-14 halftime lead. Southern outscored the Lumberjacks 42-15 in the final half, including a 21-0 run in the third quarter, for the win.

GSU fullback Adrian Peterson rushed for 134 yards and scored on a 1-yard plunge. Georgia Southern set a then-new I-AA playoff record with 568 rushing yards and a school record with the most points in a post season name ever

Georgia Southern 38, Massachusetts 21 Dec. 4, Allen E. Paulson Stadium, Statesboro -Quarterfinals-

Adrian Peterson rushed for 333 yards on 32 carries and scored five touchdowns as second-seeded Georgia Southern downed Massachusetts 38-21 in the NCAA Division I-AA quarterfinals.

The sophomore fullback's performance set a new NCAA Division I-AA playoff rushing record, shattering the previous mark of 250 yards by Northeast Louisiana's Greg Robinson in 1992. Peterson, who battled a severe chest cold all afternoon, had three 25-vard touchdown runs as well as a 3-varder and a 9-varder.

Georgia Southern (10-2) took a slim 10-7 lead at halftime but outscored the Minutemen (9-4) 21-14 in the second half to secure the victory and successfully avenge a 55-43 loss to UMass in the 1998 National Championship game. The Eagles, who surrendered 303 rushing yards to the Minutemen in '98, allowed just 81 ground yards on 37 attempts - an average of just 2.2 yards per rush.

Georgia Southern 28, Illinois State 17 Dec. 11, Allen E. Paulson Stadium, Statesboro -Semifinals-

Adrian Peterson rushed for 183 yards and scored three touchdowns to lead Georgia Southern to a 28-17 victory over Illinois State in the Division I-AA semifinals. The win enabled the Eagles to advance to the I-AA National Championship game for the seventh time in 15 years.

Peterson scored on runs of 1 and 2 yards late in the second quarter to break a 7-7 tie and added a 10-yarder in the fourth to clinch the victory. The 1999 Walter Payton Award winner also surpassed the 100-yard rushing mark for the 29th consecutive time.

Georgia Southern held the Redbirds to 69 yards rushing while rolling up 363. Eagle quarterback Greg Hill rushed for 80 yards and one touchdown. He also was 3-of-7 passing for 76 yards and one interception.

2000 NATIONAL CHAMPIONS

Overall Record: 13-2 (7-1 SoCon)





2000		
Sept. 2	at Georgia	L 7-29
Sept. 9	Johnson C. Smith	W 57-12
Sept. 16	• Wofford	W 24-17
Sept. 23	• at Chattanooga	W 31-10
Sept. 30	- VMI	W 56-3
0ct. 7	 at Western Carolina 	W 42-24
Oct. 14	 Appalachian State 	W 34-28
0ct. 21	• at The Citadel	W 27-10
Oct. 28	East Tennessee State	W 42-7
Nov. 4	• at Furman	L 10-45
Nov. 11	Elon	W 32-9
Nov. 25	^McNeese State	W 42-17
Dec. 2	^Hofstra	W 48-20
Dec. 9	^at Delaware	W 27-18
Dec. 16	^^Montana	W 27-25
Southern Co	onference game: ^NCAA I-AA Playoff Game:	

^^NCAA I-AA National Championship (Chattanooga, TN)

STATISTICAL LEADERS

Kusning:				
Player	ATT.	YDS.	Avg	TD
Adrian Peterson	338	2056	6.1	19
J.R. Revere	262	976	3.7	16
Mark Myers	54	689	12.8	2
Passing:				
Player	ATT.	COMP	YDS	TD
J.R. Revere	176	91	1639	13
Melvin Cox	2	1	12	1
Receiving:				
Player	REC.	YDS.	TD	
Chris Johnson	42	988	10	
Andre Weathers	22	273	1	

"Once they get in the playoffs, they understand that it's **Win Or go home**...They understand that better than anyone in the country."


- Louis Ivory

Former Running Back at Furman University



- Paul Johnson

Former Eagle Head Coach on the 2000 Championship Team











BELIEVED IT, ACHIEVED IT

Peterson's Run Halts Grizzly Comeback Hopes (December 16, 2000)

CHATTANOOGA, Tenn. - Adrian Peterson rushed for 148 yards and Georgia Southern withstood a fourth quarter rally by Montana to win the 2000 NCAA I-AA National Championship 27-25 at Finley Stadium. The national championship is the second straight for Georgia Southern and its sixth in school history. With a 20-3 lead midway through the third quarter, Georgia Southern's national championship hopes appeared solid. But Montana scored on three consecutive possessions to take a 23-20 lead. The Eagles answered on their first play from scrimmage when Peterson broke-off tackle for 57 yards and a touchdown to put GSU back in front, 27-23. Ryan Hadden ended one Montana drive in the fourth quarter with an interception while two other drives ended in loss of downs. In addition to Peterson's rushing efforts, quarterback J.R. Revere completed 5 of 8 passes for 113 yards. Georgia Southern built its 20-3 lead on a fumble recovery in the end zone by James McCoy that gave the Eagles a 7-0 lead just 1:41 into the game. Revere then hit Chris Johnson with a 49-yard scoring pass late in the first quarter for a 13-0 advantage. After a Montana field goal cut the lead to 13-3, Peterson scored the first of his two touchdowns on a 1-yard run just 33 seconds before halftime.

GEORGI	A SOUT	HERN	13	7	0	7		27
MONTA	NA		3	0	6	16		25
GSU	1	13:19	James McCoy fumble re	covery i	in endzor	ne (Scott	Shelton	kick)
GSU	1	2:57	Chris Johnson 49-yd pa	ss from .	J.R. Reve	re (kick f	ailed)	
UM	1	1:07	Chris Snyder 38-yd field go	oal				
GSU	2	0:33	Adrian Peterson 1-yd ru	ın (Shel	ton kick)			
UM	3	3:41	Etu Molden 17-yd pass fro	m John E	dwards (k	ick failed)		
UM	4	14:36	Vince Huntsberger 65-yd r	un (kick	failed)			
UM	4	11:53	Yo Humphery 2-yd run (Hi	ımphery	pass from	Edwards))	
GSU	4	11:29	Peterson 57-yd run (Sh	elton ki	ck)			
UM	4	0:15	TEAM safety (Shelton tack	led in en	d zone)			

 14 First Downs 51 Rush Attempts 277 Net yards Rushing 113 Passing yards 59-390 Total plays-yards 	28 36 211 276
277 Net yards Rushing 113 Passing yards	211
113 Passing yards	
3,	276
59-390 Total plays-yards	2/0
	88-487
2-12 Sacks by (-yards)	1-7
8 Pass Attempts	52
5 Pass Completions	29
0 Had Intercepted	2
4-2 Fumbles-lost	2-1
8-60 Penalties-yards	5-36
6-39.2 Punts-Avg.yards	4-28.8
3x12 3rd Down Conv.	5x14
27:39 Time of Poss.	32:21



INDIVIDUAL LEADERS

Rushing

GSU- Peterson: 23-148/2td, Myers: 3-74, Weathers: 3-59.

UM- Humphery: 26-119/2td, Huntsberger: 1-65/1td, Edwards: 4-24.

Passing

GSU- Revere: 8-5-0, 113/1td.

UM- Edwards: 42-24-1, 211/1td, Miller: 9-5-1, 65.

Receiving

GSU- C. Johnson: 4-110-1, Peterson: 1-3.

UM- Farris: 7-82, Humphery: 7-63, Molden: 5-65-1, Hancock: 5-26.

Defensive Leaders

GSU- Rainey: 13tt, 1pbu; Hadden: 8tt, 1int, 1pbu; Youngblood: 8tt, 1tfl (-3), 1ff; Pesqueira: 7tt, 1tfl (-5), 1sack.

UM- DeCoite: 10tt, 2tfl (-12), 1sack, 1ff; Boomer: 8tt, 1tfl (-3), 1fr; Petek: 8tt, 2tfl (-9); Young: 6tt, 1tfl (-1); Brannon: 5tt, 1tfl (-3), 1fr.

Georgia Southern 42, McNeese State 17 Nov. 25, Allen E. Paulson Stadium, Statesboro -First Round-

NATIONAL CHAMPIONSHIP SEASONS

Georgia Southern scored 21 unanswered points in the third quarter to break away from McNeese State and roll to a 42-17 win in the opening round of the I-AA playoffs.

Adrian Peterson rushed for a season-high 203 yards and one touchdown after a near-month layoff. Andre Weathers added touchdown runs of 23 and 19 yards while J.R. Revere rushed for 157 yards and two scores and was 6-of-13 through the air for 110 yards with one TD. In all, GSU amassed 589 yards of total offense including 479 on the ground.

After trailing 17-14 at the half, Revere engineered a 12-play, 75-yard drive which gave the Eagles a 21-17 lead at the 9:57 mark. Weathers took an option pitch for a 23-yard score five plays after he had converted a crucial 4th-and-4 situation at the Eagle 43-yard line to keep the drive alive.

Georgia Southern 48, Hofstra 20 Dec. 2, Allen E. Paulson Stadium, Statesboro -Ouarterfinals-

Georgia Southern scored on six of its first nine possessions to build a 38-3 lead midway through the third quarter and turned in one of its top defensive performances of the season to blow past Hofstra 48-20 in the I-AA quarterfinals.

Adrian Peterson rushed for a game-high 146 yards while Mark Myers added 116 yards on just seven carries (16.6 ypr). In addition, J.R. Revere opened the scoring with three straight TD runs and finished with 186 total yards.

The Eagle defense held the vaunted Pride run-n-shoot offense to 65 first-half passing yards and three points

GSU ran for 430 yards, the most allowed by Hofstra since 1998, and recorded the highest point total (48) against The Pride in eight years.

Georgia Southern 27, Delaware 18 Dec. 9, Delaware Stadium, Newark, Del. -Semifinals-

Adrian Peterson rushed for 198 yards and a touchdown on a career-high 34 carries while Delaware failed to capitalize on four turnovers as the Eagles posted a 27-18 road victory in the NCAA I-AA semifinals. The win allowed the Eagles to advance to the I-AA National Championship game for the third consecutive year and for the eighth time in 16 years.

Andre Weathers added 122 rushing yards on just four carries yards and set up a late insurance field goal with a 58-yard scamper on a 3rd-and-9 call from the GSU 22-yard line. The Eagles piled up 381 yards on the ground against a normally-stingy Blue Hen defense that was allowing just 109.8 ypg coming into the game

Delaware was also hurt by three missed field goals by Scott Collins, including a 32-yarder and a 22-yarder that were blocked in the second quarter by Jason Neese and Carlton Oglesby, respectively.

ALL-TIME NFL DRAFT PICKS



ANTWIONE WILLIAMS, LB

Detroit Lions

2016: 5th round, 169th overall pick



JERICK McKINNON, RB Minnesota Vikings

2014: 3rd round, 96th overall pick



LAVELLE WESTBROOKS, CB

Cincinnati Bengals

2014: 7th round, 252nd overall pick



J.J. WILCOX, S

Dallas Cowboys

2013: 3rd round, 80th overall pick



DAVID YOUNG, SS

Jacksonville Jaguars

2003: 6th round, 179th overall pick



ADRIAN PETERSON, RB

Chicago Bears

2002: 6th round, 199th overall pick



KIWAUKEE THOMAS, CB

Jacksonville Jaguars

2000: 5th round, 159th overall pick



ERNEST THOMPSON, RB

Kansas City Chiefs

1990: 11th round, 291st overall pick



TERRY YOUNG, DB

Tampa Bay Buccaneers

1989: 12th round, 329th overall pick



TIM FOLEY, PK

San Francisco 49ers 1988: 10th round, 275th overall pick



TRACY HAM, RB Los Angeles Rams

1987: 9th round, 240th overall pick



FRED STOKES, DE Los Angeles Rams

1987: 12th round, 332nd overall pick

VONCELLIES ALLEN

Carolina Cobras

ROB BIRONAS

Carolina Cobras Charleston Swamp Foxes New York Dragons Tennessee Titans

JONATHAN BRYANT

Montreal Alouettes

VICTOR CABRAL

Montreal Alouettes

IRV CAMPBELL

Wilkes-Barre/Scranton Pioneers Jacksonville Sharks Pittsburgh Power

JAMES CARTER

Atlanta Falcons Chicago Bears

DARREN CHANDLER

Washington Redskins

LEE CHAPPLE

Jacksonville Sharks

DAVID COOL

Orlando Predators Chicago Rush Tampa Bay Storm

ERIC DAVIS

Los Angeles Avengers

DEXTER DAWSON

Carolina Cobras

DARIUS EUBANKS

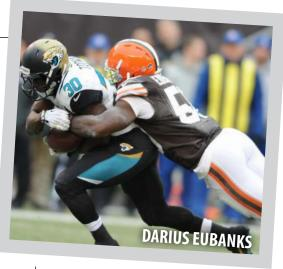
Minnesota Vikings Cleveland Browns Dallas Cowboys Tampa Bay Buccaneers

TIM FOLEY

Atlanta Falcons

JAYSON FOSTER

Pittsburgh Steelers Florida Tuskers Sacramento Mountain Lions



GARRETT FRYE

Kansas City Chiefs

ANTONIO GLOVER

Denver Broncos

TRACY HAM

Baltimore Stallions Edmonton Eskimos Montreal Alouettes Toronto Argonauts

GERALD HARRIS

Los Angeles Rams Miami Dolphins

EDWIN JACKSON

Indianapolis Colts

CHRIS JOHNSON

Augusta Stallions Carolina Cobras Dallas Desperados Georgia Force

DEREK KEATON

Chicago Bears

WILLIAM MAXWELL

Green Bay Blizzard

A.J. McCRAY

Green Bay Blizzard

JERICK McKINNON Minnesota Vikings



JOHN MOHRING

Alabama Steeldogs Montreal Alouettes

EARTHWIND MORELAND

Cleveland Browns Georgia Force Jacksonville Jaguars New England Patriots (Super Bowl champs) New York Jets

ADRIAN PETERSON

Chicago Bears Virginia Destroyers

VANCE PIKE

San Francisco 49ers

BRENT RUSSELL

Chicago Bears

LARON SCOTT

New York Giants Montreal Alouettes Los Angeles KISS

MONTY SHARPE

New Orleans Saints Toronto Argonauts

FRANKLIN STEPHENS

Connecticut Coyotes New York CityHawks

FRED STOKES

Los Angeles Rams New Orleans Saints St. Louis Rams Washington Redskins (Super Bowl champs)

CHARROD TAYLOR

Colorado Crush Iowa Barnstormers

KIWAUKEE THOMAS

Buffalo Bills Jacksonville Jaguars Miami Dolphins

ARKEE THOMPSON

Orlando Predators Philadelphia Soul

E.J. WEBB

Lehigh Valley SteelHawks

LAVELLE WESTBROOKSCincinnati Bengals

Cincinnati Bengals Buffalo Bills San Jose SaberCats

J.J. WILCOX

Dallas Cowboys

ANTWIONE WILLIAMS

Detroit Lions

CHAZ WILLIAMS


Green Bay Packers

DAVID YOUNG

Jacksonville Jaguars New York Jets

JAMES YOUNGCincinnati Bengals

NAY YOUNG
New Orleans Saints





Georgia Southern's All-Americans represent more than the 75 men who have earned national recognition for their talents. These Eagles, with more than 158 All-America honors shared among them, are the first to give credit to their teammates — the others on the field who pushed them to excel, challenged them to rise above their competitors, and who helped Georgia Southern to victory.

With honorees at every position, our All-Americans have added to the tradition of the Georgia Southern. Their efforts and dedication have built a solid foundation on which the next era of Eagle Football may be built.



98 DARREN ALFORD $\mathsf{DT}-\mathsf{Eatonton},\mathsf{Ga}.$ AP WC K

1 1

99 VONCELLIES ALLEN

43 CHARLES CARPER LB - Ocala, Fla. AP 1985 2

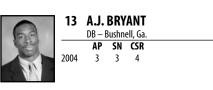


DT - Douglas, Ga. AP WC FG UT GTE 2 1998 2 1 3 1



















43 PAUL CARROLL LB – Columbus, Ga. SN НМ



72 JAMES CARTER OG – Thomaston, Ga. FG 1986



45 CHRIS CHAMBERS PK - Lawrenceville, Ga. SN AP FG 1998 3 HM



74 CHARLES CLARKE C – Pace, Fla. AP SN WC FG 2002 1 1 HM



3	DAV PK-S		OOL Mounta	iin, Ga.	
	AP	FG	SN		
1991	2	3	НМ		



28	CHR	IS COVINGTON	
	DB – I	Lawrenceville, Ga.	
	AP	SN	
2007		HM	
2008	2	HM	



94 ERIC DAVIS DE - Albany, Ga. AP FG SN 3 HM 2



42 NICK DAVIS LB - Griffin, Ga SN НМ



DEXTER DAWSON KR - Camilla, Ga. FG 1995

21 JAMES DICKERSON SS - Bartow, Ga

FG

1997 НМ



22 TAZ DIXON FS - Dublin, Ga. AP 1989 3



DION DUBOSE DE - Norcross, Ga. CSM 2012 3



CHARLIE EDWARDS P – Tifton, Ga. CSN 2010 1



MARCELO ESTRADA OL - Hinesville, Ga. SN 2007 1



TIM FOLEY PK - Miami, Ga. WC AFCA ΔP K SN 1985 1987 1 2 1 1 3



4 JAYSON FOSTER QB/KR - Canton, Ga. AP FG AFCA SN CSR 2006 НМ 2007



76 DENNIS FRANKLIN C – Loganville, Ga. K WC FG SN AFCA 1987 1 1 2 1 1 1



58 GARRETT FRYE OT - Comming, Ga. AP SN CSM 2012 3 3 2013



51	51 SEAN GAIN 0G – Columbia,					
	AP	FG	SN			
1989	3	1	1			



1 NATE GATES

CB - Sarasota, Fla. AP SN FG 2000 2 3 HM



67 JAMIE GLOVER

DT - Eatonton, Ga. SN

1996 3



8 TRACY HAM

QB — High Springs, Fla. AP FG K AFCA 1 1 1 1 1986



45 JESSE HARTLEY

DT - Eatonton, Ga.

SN 2007 НМ



42 DARRELL HENDRIX

LB – Nahunta, Ga.

AP FG 1988 HM1989



10 GREG HILL

QB - Sarasota, Fla.

FG SN 1998 НМ 1999 HM 3



49 RONALD JOHNSON

DE - Hinesville, Ga.

SN НМ 1992



1 COREY JOYNER

SB - Albany, Ga.

FG 1998 НМ



99 ALEX MASH

DT - Thomasville, Ga.

AP SN FG K AFCA WC 1992 НМ 1993 1 1 1



58 FLINT MATTHEWS

LB - Lincolnton, Ga.

AP 1987 1



WILLIAM MAXWELL

OL - Quitman, Ga.

PS 2011 2



62 RICH McGRATH

OT — Snell<u>vile, Ga.</u>

ESPN/SPFG 1997 2



1 JERICK McKINNON

QB — Marietta, Ga. CSN CSJ PS

2012 1 1 2013 1 1



38 ERIC MENG

PK – Jupiter, Fla. FG

1997 НМ



47 JOHN MOHRING

LB – Naples, Fla. FG SN AFCA 2005 2006



57 BRETT MOORE

OG - Warner Robins, Ga. AP SN CSN WC AFCA

2010 3 2011 1 1 1 1



45 ADRIAN MORA

PK – Dalton, Ga. AP PS SN PS 3

2010 2011



4 EARTHWIND MORELAND

CB – Atlanta, Ga. AP FG SN 1999 3 3



40 DARYL MORRELL

LB - Mablelton, Ga.

AP 1998 3



71 CHAD MOTTE OG - Arab, Ga.

AP SN CSR WC 2004 2 1 2 2005 1 1



58 CHAD NIGHBERT

LB - Frankfurt, Germany

FG 1997 НМ



59 REX NOTTAGE

OT - Coral Springs, Fla.

SN 1992 НМ



19 RODNEY OGLESBY

CR - Swainshorn Ga

	()	wanis	0010,	uu.			
	AP	FG	K	WC	AFCA	SN	
1988	HM						
1990	3	2					
1991	1	НМ	1	1	1	1	



62 RUSSELL ORR

OL - Thomasville, Ga

SN 2007 1



44 FREDDY PESQUEIRA

DT – Acworth, Ga. AP FG SN WC AFCA НМ

2 2000 1 2001 1 1 1 1 1 1 1 2002



3 ADRIAN PETERSON

FB - Alachua, Fla.

ı		AP	AFCA	ZN	wc	FG	IC	ESPN/U	AAFF
ı	1998	1		1	1	3		1	
I	1999	1	1	1	1	1	1		
ı	2000	2	1	1	1	1			
	2001	1	1	2	1	3			1



91 EUGENE PHILLIPS

DT - Columbus, Ga.

AP FG 1999 3 2



62 VANCE PIKE

OT - Warner Robins, Ga

AFCA K 1985 1 1



21 LAVAR RAINEY

CB - Fort Gordon, Ga.

2000 НМ



9 J.R. REVERE

QB - LaGrange, Ga

FG 2001 НМ



36 JOE ROSS

FB – Augusta, Ga.

AP FG K SN AFCA 1989 1 1 1 2 1 1990 НМ



66 BRENT RUSSELL DL – Madison, Ga.

AP WC PS SN CSN CSJ 2009 FOY. 2010 1 1 1 2011 2 1 1 1 1 2012





5 RODERICK RUSSELL

FB - Oplika, Ala. AP FG

1997 3



34 LARON SCOTT

CB - Warner Robins, Ga. AP PS CSN TSN CSN

2010 3 2011 2 ST-POY



95 GIFF SMITH

DE - Mableton, Ga.

AP FG WC 1988 НМ 2 1989 1 2 1 1 1



FRANKLIN STEPHENS

C – Keysville, Ga. AP K SN AFCA 1993 3 1 2 1 1994 3 3



14 ROB STOCKTON

DB <u>— Clayton, Ga.</u>

GTE 1995 1



69 FRED STOKES

OT - Vidalia, Ga.

AP 1



6 DOMINIQUE SWOPE

RB - Buford, Ga.

CSJ 2012 1



47 D.T. TANNER

LB - Atlanta, Ga.

FG 1997 НМ



97 EDWARD THOMAS

LB - Atlanta, Ga.

GTE FG 1995 2



2 KIWAUKEE THOMAS

CB - Perry, Ga.

FG 1999 НМ



ARKEE THOMPSON

FS - Savannah, Ga.

AP SNESPN/USATC 1998 1 1 2

1999



RODERICK TINSLEY

DT - Soperton, Ga.

2011 3



ALBERT TURNER

OT — Rydal, Ga.

SN AP CSR 2004 2 3 4



52 DAKOTA WALKER

DE - Mays Landing, N.J.

SN 2008 НМ



57 RONALD WARNOCK

OT – Eastman, Ga.

AP 1987 НМ



18 LAVELLE WESTBROOKS

CB - Riverdale, Ga.

PS 2013 2



KEVIN WHITLEY

CB - Decatur, Ga.

FG 1991 НМ



19 J.J. WILCOX

S – Cairo, Ga.

CSJ 2012 1



10 CHAZ WILLIAMS

QB - Apopka, Fla.

AP FG 2002 2 HM



68 MARK WILLIAMS

OG - Albany, Ga.

AP FG SN WCESPN/USA 1998 1 1 1 1999



59 MATT WINSLETTE

C – Greensboro, Ga.

SN AP 1998 1 2



18 DAVID YOUNG

SS – Columbia, S.C. FG AP SN

2001 НМ 2001 НМ 3



1 JAMES YOUNG

DB — Tam<u>pa, Fla</u>

CSR НМ 2004



1993 (SoCon)	
Shawn AustinDB 1st Team Coaches	
Miguel AyoubOG 1st Team Coaches/Media	
Darius Dawson LB 2nd Team Coaches/Media	
Dexter Dawson RS 2nd Team Coaches/Media	
Reed HaleyPK 1st Team Coaches	
Alex Mash DT 1st Team Coaches/Media	
Franklin Stephens OG 2nd Team Coaches/Media	
James Williams FB 2nd team Media	
1994 (SoCon)	
Marco Bradham DB 2nd Team Coaches/Media	
Paul CarrollLB 1st Team Coaches/2nd Team Me	dia
Scott DavisLB 2nd Team Coaches	
Isaac FerrellOG 1st Team Coaches/2nd Team Me	dia
Michael Morris DT 2nd Team Media	
Franklin Stephens C 1st Team Coaches	
1995 (SoCon)	
Marco BradhamDB 2nd Team Coaches/Media	
Dexter Dawson RS 1st Team Coaches/Media	
Jamie Glover,OG 2nd Team Coaches/Media	
Stacy MosesOT 2nd Team Coaches	
Rob StocktonDB 2nd Team Coaches	
Edward Thomas DE 2nd Team Coaches	
Brancis Williams DB 1st Team Coaches/2nd Team Me	dia
1996 (SoCon)	
Jamie GloverOG 2nd Team Coaches/Media	
Roderick Russell FB 2nd Team Coaches/Media	
Edward Thomas DE 1st Team Coaches/2nd Team Me	dia
1997 (SoCon)	
Voncellies Allen NT 1st Team Coaches/2nd Team Me	dia
Eric Davis DE 2nd Team Coaches/Media	
Rich McGrathOT 1st Team Coaches/Media	
Eric MengPK 1st Team Coaches/Media	
Chad NighbertLB 2nd Team Coaches/Media	
Roderick Russell FB 1st Team Coaches/Media	
D.T. TannerLB 1st Team Coaches	
Anthony D. Williams . DT 2nd Team Coaches	
Mark WilliamsOG 1st Team Coaches/Media	
Kenny WorobP 2nd Team Coaches/Media	
1998 (SoCon)	
Voncellies Allen NT 1st Team Coaches/Media	
Chris Chambers PK 1st Team Coaches/Media	
Grant Chesnut OT 2nd Team Coaches/Media	
Eric DavisDE 2nd Team Coaches/1st Team Me	dia

1	Mark WilliamsOG 1st Team Coaches/Media
	Matt Winslette C 1st Team Coaches/Media
	1999 (SoCon)
	Voncellies Allen NT 1st Team Coaches/Media
	Chris Chambers PK 2nd Team Media
	Greg HillQB 1st Team Coaches/Media
	Rich McGrathOT 1st Team Coaches/Media
	Earthwind Moreland CB 1st Team Coaches/Media
	Jason NeeseLB 2nd Team Coaches/Media
	Freddy Pesqueira DT 2nd Team Coaches
	Adrian Peterson FB 1st Team Coaches/Media
	Eugene Phillips DT 1st Team Coaches/Media
	Kiwaukee Thomas CB 1st Team Coaches/2nd Team Media
	Arkee Thompson FS 2nd Team Coaches/1st Team Media
	Mark WilliamsOG 1st Team Coaches/Media
	2000 (SoCon)
	Nate GatesCB 1st Team Coaches/Media
	Jason NeeseLB 2nd Team Coaches/Media
	Freddy Pesqueira DT 1st Team Coaches/Media
	Adrian Peterson FB 1st Team Coaches/Media
	Lavar Rainey CB 2nd Team Coaches/1st Team Media
	2004 (5 .6 .)
	2001 (SoCon)
	Jamar Jones DE 2nd Team Coaches
	Josh Jones
	Robert LeBlanc DT 2nd Team Coaches
	James McCoyOT 2nd Team Coaches/Media
	Freddy Pesqueira DT 1st Team Coaches/Media
	Adrian Peterson FB 1st Team Coaches/Media
	J.R. RevereQB 1st Team Coaches/Media Joe ScottLB 2nd Team Media
	David Young
	James Young FS 2nd Team Coaches Michael Youngblood LB 2nd Team Coaches
	Michael foungblood Lb 2110 feath Coaches
	2002 (SoCon)
	Jermaine Austin FB 2nd Team Coaches/1st Team Media
	Freddy Pesqueira DT 1st Team Coaches/Media
	Charles Clarke
	James McCoy OT 2nd Team Coaches/1st Team Media
	Joe ScottB 1st Team Coaches/Media
	Zzream Walden SB 2nd Team Coaches
	Anthony J. Williams RS 2nd Team Coaches/1st Team Media
	Chaz WilliamsQB 1st Team Coaches/Media
	David Young SS 1st Team Coaches/Media
	James Young FS 2nd Team Coaches
	2003 (SoCon)
	Jermaine Austin FB 1st Team Media
	Lewis Barr
	Derrick Butler LB 1st Team Coaches/2nd Team Media
	Eric Hadley DT 2nd Team Media
	Sean HollandPK 2nd Team Media
	25 Tondrammin Tim End Team media

LL COM LIN	ENCE SELECTIONS
2004 (SoCon)	
	FB 2nd Team Media
	LB 1st Team Coaches/Media
	FS 1st Team Media
Teddy Craft	RS 2nd Team Coaches/Media
	PK 1st Team Coaches/2nd Team Media
	DL 1st Team Coaches/Media
	P 1st Team Coaches/Media
	DL 2nd Team Coaches
	DB 1st Team Coaches
	DL 2nd Team Coaches
	LB 2nd Team Coaches
	OG 1st Team Coaches/Media
	DB 2nd Team Coaches
	OG 2nd Team Coaches
	DL 2nd Team Coaches
	OT 1st Team Coaches/Media
•	C 1st Team Media
	QB 2nd Team Coaches/Media
James Young	FS 1st Team Coaches/Media
2005 (SoCon)	
	FB 1st Team Media
	. WR 2nd Team Coaches
	DB 1st Team Coaches/Media
	OG 1st Team Coaches/Media
	LB 1st Team Coaches/Media
	DL 2nd Team Coaches/1st Team Media
Lance Wayne	C 2nd Team Media
2006 (SoCon)	WD 4 .T C I
	WR 1st Team Coaches
	RS 2nd Team Coaches/1st Team Media
	DB 2nd Team Coaches/Media
,	LB 1st Team Coaches/Media
•	DL 1st Team Coaches
Lance Wayne	C 1st Team Media
2007 (5060-1)	
Larry Roard	DE 1st Team Coaches/Media
	DB 2nd Team Coaches/1st Team Media
	OG 2nd Team Coaches/Media
	QB 1st Team Coaches/Media
	PK 2nd Team Coaches/Media
	RB 2nd Team Coaches
	N 2nd ream Coaches/Media
	DL 2nd Team Coaches OT 2nd Team Coaches
DIAU WIIIIdITIS	VI ZIIU IEAIII COACIIES
2008 (SoCon)	
	. WR 2nd Team Media
•	LB 1st Team Coaches/Media
Dion DuBose	
Charlie Edwards	
	P All-Flesilliali OG 2nd Team Coaches
	PK 2nd Team Coaches/Media
	PK 2110 Team Coaches/Media
Parota Mairci	PE ISCICALII COACIICS/ MICUIA

Arkee Thompson FS ... 1st Team Coaches/Media

Daryl MorrellLB ... 1st Team Coaches Adrian Peterson...... FB ... 1st Team Coaches/Media

Benjy Harris............. DE... 2nd Team Coaches/Media Greg Hill QB... 1st Team Coaches/Media Corey Joyner........... RS... 1st Team Media Corey Joyner............ SB... 2nd Team Coaches/Media Rich McGrath........... OT ... 2nd Team Coaches/1st Team Media Earthwind Moreland CB... 1st Team Coaches/2nd Team Media

٦	2009 (SoCon)	2015 (Sun Belt)	SOCON ALL-FRESHMAN	I TFAM	
	Brent Russell DL 2nd Team Coaches/1st Team Media	Matt BreidaRB 1st Team	Dion DuBose		2000
	Markeith Wylie DL 2nd Team Coaches	Bernard Dawson DL 2nd Team	Charlie Edwards		
	Markettii WylieDL Ziid lealii Coaciles		Derek Heyden		
	2010 (5-5)	Jay EllisonDL 2nd Team	Adrian Mora		
	2010 (SoCon)	Darien Foreman OL 1st Team			
	Charlie EdwardsP 1st Team Coaches/Media	Ironhead Gallon LB Honorable Mention	J.B. Shippy	LB	200
	Brett MooreOT 1st Team Coaches/2nd Team Media	Antonio Glover DB 1st Team	K.R. Snipes		
	Josh RoweLB 2nd Team Coaches	Derek KeatonRS 1st Team	Adam Urbano		
	Brent Russell DL 1st Team Coaches/Media	Andy KwonOL 2nd Team	Patrick Barker		
	Laron ScottCB 1st Team Coaches/Media	L.A. RamsbyRB Honorable Mention	Darius Eubanks		
	RS 1st Team Coaches/Media	Antwione Williams LB Honorable Mention	Brent Russell		
	Roderick Tinsley DT 2nd Team Coaches/Media	Caleb WilliamsDB Honorable Mention	Jamere Valentine		
			Robert Brown		
	2011 (SoCon)	SOCON OFFENSIVE PLAYER OF THE YEAR	_ Dorian Byrd		
	Robert BrownRB 2nd Team Media	1998 Adrian PetersonRBCoaches/Media	Josh Gebhardt		
	Dorian ByrdOL 2nd Team Coaches	1999 Greg HillQBCoaches/Media	Manrey Saint-Amour	0L	201
	John DouglasDL 2nd Team Coaches/Media	2001 Adrian PetersonRBCoaches	Deion Stanley	DB	201
	William Maxwell OL 1st Team Coaches/Media	2002 Chaz Williams QB Coaches/Media	Dominique Swope	RB	201
	Brett MooreOT 1st Team Coaches/Media	2003 Jermaine Austin RB CoachesMedia	Patrick Flowe	LB	201
	Adrian MoraPK 1st Team Coaches/Media	2007 Jayson FosterQBCoaches/Media	Alex Hanks	PK	201
	Brent Russell DL 1st Team Coaches/Media	,	Kevin Ellison	QB	201
	Laron ScottCB 1st Team Coaches/Media	SOCON DEFENSIVE PLAYER OF THE YEAR	Younghoe Koo		
	Laron ScottRS 1st Team Coaches/Media	1993 Alex MashDLCoaches	_ 3		
	Jaybo ShawQB 2nd Team Coaches/Media	2001 Freddy Pesqueira DT Coaches	SUN BELT ALL-NEWCO	MER TEAM	
	Jujuo Shaw	2008 Chris Covington LB Media	L.A. Ramsby		2014
	2012 (SoCon)	2011 Brent RussellDTCoaches/Media	Wesley Fields		
	Dorian Byrd OL 1st Team Coaches/Media	2011 Diene nassen	Westey Fields		2013
	Logan Daves	SOCON FRESHMAN PLAYER OF THE YEAR	FOUR-TIME ALL-CONFE	DENCE	
	Dion DuBose DL 1st Team Coaches/2nd Team Media	1994 Kenny Robinson QB Coaches/Media	Adrian Peterson		00 00 00 0
	Darius EubanksDB 1st Team Coaches/2nd Team Media	1998 Adrian PetersonRBCoaches/Media			
	Javon Mention DL 2nd Team Media	2002 Jermaine Austin RB Coaches/Media	Brent Russell	20	09, 10, 11, 1
	Brent Russell DL 1st Team Coaches/Media		TUDEE TIME ALL CONE	FDFNCF	
		2004 Jayson FosterQBCoaches	THREE-TIME ALL-CONF		1007.00.0
	J.J. WilcoxDB 1st Team Coaches/2nd Team Media	2005 Dedrick Bynam DB Coaches/Media	Voncellies Allen		
	2042 (6.6.)	2011 Dominique Swope RB Coaches	Jermaine Austin		
	2013 (SoCon)		Rich McGrath		
	Dorian ByrdOL 1st Team Coaches/Media	SOCON COACH OF THE YEAR (COACHES)	_ Freddy Pesqueira		
	Garrett FryeOL 2nd Team Coaches/Media	1993 Tim Stowers	Mark Williams	0L	1997, 98, 9
	Jerick McKinnon RB 1st Team Coaches/Media	1997 Paul Johnson			
	Kyle OehlbeckLB 2nd Team Coaches	1998 Paul Johnson	TWO-TIME ALL-CONFE		
	Manrey Saint-Amour OL 2nd Team Coaches/Media	2004 Mike Sewak	Derrick Butler		
	Deion StanleyDB 2nd Team Media	2011 Jeff Monken	Matt Breida	RB	2014, 1
	Lavelle Westbrooks DB 2nd Team Coaches/Media		Dorian Byrd	0L	2012, 1
		SOCON WALLACE WADE COACH OF THE YEAR	Chris Covington	DB, LB	2007, 0
	2014 (Sun Belt)	(MEDIA)	Logan Daves	0L	2012, 1
	Matt BreidaRB 1st Team	1993 Tim Stowers	Jayson Foster		
	Logan DavesOL Honorable Mention	1997 Paul Johnson	Garrett Frye		
	Matt DobsonDB 2nd Team	1998 Paul Johnson	Greg Hill		
	Kevin EllisonQB 2nd Team	2011 Jeff Monken	Terence McBride		
	Jay EllisonDL Honorable Mention		John Mohring		
	Garrett Frye OL 1st Team	SOCON JACOBS BLOCKING TROPHY	Brett Moore		
	Edwin Jackson LB 1st Team	(Outstanding Offensive Lineman)	Earthwind Moreland		
	Manrey Saint-Amour OL 1st Team	1994 Franklin Stephens	Chad Motte		
	Deion Stanley S Honorable Mention	•			
		1997 Mark Williams	Manrey Saint-Amour Laron Scott		
	·		Ldr011 2COTT	CB, K2	ZU IU, T
	Antwione Williams LB Honorable Mention	1998 Mark Williams			
	·	2002 Charles Clarke	Deion Stanley	S	2013, 14
	·			S	2013, 14 1998, 99

ALL-TIME LETTERMEN

EAGLES GATA

2016 SEASON

COACHING STAFF

MEET THE EAGLES

STUDENT SERVICES

A-A		Benefield, Terrione		Byrd, Dorian2010, 11, 12, 13	Daniels, Quaun2011, 12, 14
Abraham, Jake		Benson, Randy		Byrd, Roscoe2015	Danridge, Devin
Abrams, Ronnie		Benton, Cordell	•	Byrne, Ryan2010	Daves, Logan2011, 12, 13, 14
Adam, Tim		Behrman, Joe			Davis, Eric
Adams, Derek		Berry, Michael		(-(-(Davis, John
Agnew, Terico		Bernard, Brad		Cabral, Victor	Davis, Kevin
Aiken, Chris		Bignon, Jadwin		Cade, Marcus	Davis, Mark
Akinniranye, Tobi		Bing, Maurice Bird, Brad		Callaway Justin 2007 08	Davis, Nick
Alford, Darren		Bironas, Rob		Callaway, Justin2007, 08 Camp, Tim2005, 06, 07, 08	Davis, Ri'Chard2006, 07
Allen, Donnie F		Black, Bob		Campbell, Irving2005, 07, 08	Davis, Scott
Allen, Donnie L		Blaine, Anthony		Campbell, Myles2014, 15	Dawson, Bernard2013, 14, 15
Allen, Rob		Blaxton, Garrett		Cantrell, P.J	Dawson, Darius
Allen, Voncellies		Blount, Chris		Carper, Charles	Dawson, Dexter
Almon, Brad		Bolen, Patrick		Carroll, Paul	Days, Ean
Almond, Patrick		Bonds, Kerry		Carter, Bryce	Dean, James 2012, 14, 15
Alves, Mike		Boone, Larry		Carter, Hal 1994, 95, 96, 97	DeBartola, Blake 2009, 10, 11, 12
Anderson, Kevin		Boone, Randell		Carter, James	DeLaRosa, Chris2014, 15
Anderson, Michael		Bortles, Robby		Carter, James R	DeMasi, Russell2012
Anderson, Steve		Bostick, Charles		Carter, Mike	Dereszynski, Nick
Anderson, T.J.		Bowen, Brad		Cave, Carlos2010, 11, 12, 13	Dickerson, Chris
Anderson, Truman		Bowen, Greg		Chadwick, Hunter	Dickerson, James
Andrews, Brandon		Bower, Harland		Chafin, Scott	Diebolt, Doug
Andrews, Raja		Boynton, Tommy		Chambers, Chris 1996, 97, 98, 99	Dill, Steve 1995, 96, 97, 98
Anthony, Warnell		Bradham, Marco		Chandler, Darren	Dixon, Stewart
Arnold, David		Bradley, Lonnie		Chapple, Lee	Dixon, Taz
Arnoult, Chris		Brantley, Bubba		Cherry, Luke	Dobson, Matt2012, 13, 14, 15
Arowoselu, James		Breda, Bill		Chesnut, Grant 1995, 96, 97, 98	Douglas, John2010, 11
Ashkouti, Chris		Breida, Matt		Christopher, Roderick	Douglas, Pat
Austin, Anthony		Bremer, Joe		Chubb, Henry2007	Dowis, Mike
Austin, Derick		Brice, Robert		Ciarletta, Tommy	Draughorne, Cameron
Austin, Jermaine		Britt, Danny		Clark, Travis	DuBose, Dion
Austin, Shawn		Brooks, Lee		Clarke, Charles	Dudley, Jonathan 2003, 04, 05, 06
Avret, Clint		Brooks, Lewis		Clarke, Mike	Dunmon, Trey2008
Ayoub, Miguel		Brown, Beau		Clayton, Roy	Dupree, Joe 1992, 93, 94
.,,		Brown, Charwel		Clemons, Cory2007	Durden, Tim
B - B	- B	Brown, Chris		Cochran, Charles	Durham, Danny1983, 84, 85, 86
Bagley, Jacob	2012	Brown, Demond		Coen, John 1982	Duvall, Marcus2010, 11
Bailey, Korentheus		Brown, Eddie		Coley, Edmund	Dye, Jim 1982, 83
Baker, Robert		Brown, Lamar		Collier, Chris2007	
Baker, James	1991, 92	Brown, Robert	2010, 11, 12	Collins, Ed2014	E-E-E
Banks, James		Brown, Ryan		Collins, Kyle2008, 09	Earwood, Jason 2003, 04, 05, 06
Banks, Jeff		Brown, Tim		Collins, Paul2000, 02, 03, 04	Eaves, Edward
Banks, Lee		Brownlee, Seth		Conners, Scott 1982	Eberly, Eric
Banks, William		Bryant, A.J	2002, 03, 04, 05	Cool, David 1988, 89, 90, 91	Echols, Brandon2006, 08
Banta, Jake	2012, 13, 14, 15	Bryant, Jonathan		Cooper, Dreck	Edwards, Charlie 2008, 09, 10, 11
Barbour, Clint		Bullock, Ken		Cooper, Valdon2012, 13, 14	Edwards, Phillip2007
Barker, Brit		Burchett, James		Cordy, Reggie 2001, 02, 03	Efford, Lester 1988, 89, 90, 91
Barker, Jerry	2005, 06, 07	Burgess, Matt	2004	Covington, Chris 2005, 06, 07, 08	Eichler, Rod 1986, 87
Barker, Josh	2008, 09	Burkett, Travis	1998, 99, 2000	Cox, Melvin	Ejike, Justice2011, 12, 13, 14
Barker, Patrick	2009, 10, 11, 12	Burnette, Chris	2008, 09	Craft, Teddy	Ellington, Willie 1994, 95, 97
Barney, Leander	2008	Burnette, Ken		Crane, Greg 1995, 96	Ellison, Jay2013, 14, 15
Barr, Lewis		Burt, Charlie	1992, 93, 94	Cravey, Jay 1982	Ellison, Kevin2013, 14, 15
Barras, David		Bussey, Fred	2006	Crawford, Jarrell2008	Estrada, Marcelo
Barron, Herman	1984, 85, 86, 87	Bussey, William		Crenshaw, Joe 1987, 88, 89	Eubanks, Darius2009, 10, 11, 12
Barron, Maurice	1984, 85, 86	Bussoletti, Steve		Crockett, Montay2013, 14, 15	Evans, Jeff 1982, 83, 84, 85
Battle, Anthony		Burden, Willie		Culbreth, Jeremiah 2015	Everett, Dietrich 1997, 98, 99, 00
Battle, Jonathan		Butler, Derrick		Cundari, Steve2007, 08	
Beard, Larry	2005, 06, 07, 08	Butler, Ken		Cunningham, Bennie 1996, 97, 98, 99	F-F-F
Beauchamp, Buddy		Butler, Kenny	1986, 87	Cushing, Joey 1991, 92, 93, 94	Farmer, Markus2011, 12
Bell, Melvin		Butler, Michael			Felton, Darrian2007, 08
Bellingrath, Bob		Butler, Tray		D - D - D	Ferrell, Isaac 1991, 92, 93, 94
Belser, Deryl		Butler, Tony		Daggett, Leonard 2001, 02, 03, 04	Few, Daniel2009

Byers, Tony 1990

Bynam, Dedrick......2005,06

Belser, Tony 1985, 86, 87, 88

Fields, Wesley 2015

Dam, Raul1996, 97

Daniel, Branden2006, 07

UNIVERSITY/MEDIA

ALI-TIME LETTERMEN

	ALL-TIME LETTE	KMEI	V					
\neg	Findley, Terance	1990	Halev, Reed	1992, 93, 94	1-1-	1	Lee, Wesley	1985, 86
_	Fineran, Daryl			1983, 84, 85, 86	Irby, Eric		Lewis, David	
Ę¥	Flowe, Patrick 2012			2000, 01, 02, 03	,,	, . , . , . , . ,	Lewis, DeVonte	
EAGLES GATA	Flowers, Jared			2007	J-J-	. J	Lewis, Lamar	
EAG	Flowers, Walter	1993		1984	Jackson, Edwin	2011, 12, 13, 14	Little, Delano	
	Flynn, Matt	2014, 15	1	2012, 13, 14, 15	Jackson, Brandon	2006, 07	Locke, Robert	
-	Foley, Tim 1984, 8	85, 86, 87	Haralson, Shawn	1989, 90, 91, 92	Jackson, Jermaine		Lokey, Scott	
	Foots, Henry			1999, 00, 01, 02	James, Marvin	1996, 97, 98	Logan, Ron	
8	Ford, Hakim	2001, 02	Hardee, Rafael	2013	Jefferson, Devron	2003, 04	Lomastro, Steve	1982, 83
SEASON	Foreman, Darien2012, 13	3, 14, 15	Harley, Vegas	2013, 14, 15	Jefferson, Lynon	2004, 05, 07	Lonas, Zach	2010, 11, 12, 13
2016 S	Foster, Jayson 2004, (05, 06, 07	Harper, Clint	1984	Jenkins, Jessie	1982, 83, 84, 85	Long, Larry	2005
2	Fountain, Cole20		Harrell, Neil	2009	Jensen, Dane	2004, 05, 06, 07	Longoria, Ryan	2014, 15
	Fraley, Shafton 1991, 9	92, 93, 94	Harris, Alfonza	1993, 94	Jiles, Tom		Lord, Will	
_	Franklin, Dennis 1985,			1997, 98	Johns, Eddie		Los, Johnny	
	Franklin, Jonathan		-	1983, 84, 85, 86	Johnson, BJ		Lovett, Brian	
발	Freeman, Cherard 1996,			1988, 89, 90	Johnson, Brad		Loving, Jonathan	
65	Frye, Garrett2011, 1	12, 13, 14		1983, 84, 85, 86	Johnson, Chris		Lowe, Billy	
COACHING STAFF				2003, 04	Johnson, Cy		Luckey, Jawaun	2010
ĕ	G-G-G			1997, 98, 99	Johnson, Frank			
	Gaddy, Sean		,,,	2007, 08	Johnson, Jamal		M - M	
_	Gainey, Sean			1994, 95, 96, 97	Johnson, Jarmarcus		Mack, Basail	
	Gallon, Ironhead2012			1987, 88, 89, 90	Johnson, Ronald		Malone, Chris	
E	Galvin, Bo		J .	1982	Johnson, Titus Johnson, Willie		Magaña, Max	
E	Gates, Nate			2007 1999	Johnston, Gip		Mann, Brandavious	
MEET THE EAGLES	Gebhardt, Josh2010, 1		,··	1989, 90, 91	Jones, Anthony		Marshall, Jay Martin, Javonte	
ᇤ	Gehrsitz, Tim			1989, 90, 91	Jones, Carter		Mash, Alex	
2	George, Ryan			2007, 08	Jones, Darius		Matthews, Flint	
_	Geter, Keith			2013, 15	Jones, George		Mattingly, Evan	
	Giacomarro, Charlie	-	Heard, Kevin	· · · · · · · · · · · · · · · · · · ·	Jones, Jamar		Maxwell, Shane	
끮	Giboney, Pierce			1987, 88, 89	Jones, Josh		Maxwell, William	
₽	Giddens, Kevin			2015	Jones, Riyahd	•	Maye, Kameron	
STUDENT SERVICES	Giles, Mark 1988,		1	2008	Jordan, Daniel		Maynard, Marquice	
9	Gilmore, Miguel			1984, 85	Joyner, Corey		McBride, Mel	
2	Gilstrap, Thomas			2006, 07, 08	Joyner, Kris		McBride, Terence	
_	Gjone, James	1995, 96		1992	Jude, DeShawn	2002, 03, 04	McBurnett, Trevor	2011, 12, 13, 14
	Glover, Antonio201	3, 14, 15		2008, 09, 10, 11			McClurg, Chuck	
_	Glover, Jamie 1993, 9			2008, 09, 10, 11	K-K-		McCoy, James	
REVIEW	Godfrey, Demarcus	2015	Hickey, Noah	2015	Kearney, Carl		McCray, A.J	2008, 10, 11, 12
2	Godsey, Justin	, .	Hicklin, Tay	2012, 13, 14, 15	Kearns, Nick		McCray, Steve	
2015	Gordon, Brent			1984	Keaton, Derek		McCutchen, Reggie	
	Gordon, Curtis 1988, 3			2003, 04	Kelly, Ryan		McDevitt, Patrick	
	Gore, Milton	•		2006, 07, 08, 10	Kerfoot, Jimmy		McGhee, Alonzo	
	Gorsuch, Jeff			1996, 97, 98, 99	Keyes, A.K.		McGinley, Chip	
	Gourdeau, Paul		1	1992, 93	Kimbrell, Curtis		McGrady, Derrick	
S	Govan, Nardo201			1984, 85, 86, 87	King, Jerome		McGrath, Rich	
RECORDS	Grace, Audrell			1984, 85, 86, 87	King, Josh		McGriff, Lionel	
~	Grace, DawayneGray, Chris			1992, 93, 94, 95	King, Roger Klugey, Raymond		McIntire, Eric McIntosh, Michael	
	Gray, Herman			1992, 93, 94, 93	Koo, Younghoe		McKinnon, Jerick	
	Gray, Jamel		1		Kranz, Brian		McMillan, Jesse	
	Gray, Sean			1988, 89, 90, 91	Krueger, Justin		Mears, Mike	
	Green, Ricory			1999, 00	Kwon, Andy		Meng, Eric	
RY	Greer, Billy			1990, 91, 92			Mention, Javon	
HISTORY	Greer, Melvin			2013	L-L-	·L	Middlebrooks, Corey	
Ξ	Gregory, Clinton			1987, 88, 89	Lamar, Hunter		Middleton, Ken	
	Griffin, Randy			1984, 85, 86, 87	Lane, Brandon		Miller, Garry	
	Griffin, Tre			1992, 93, 95	LaSalle, Scott		Miller, Karl	
	Gross, Raymond 1987,		, ,	2015	LaRocco, Tom		Mohring, John	
DIA	•		Hunt, Jr., Maurice	2012, 13, 14, 15	Layson, Brett		Montford, Renard	
ME	H-H-H		Hunt, Torrance	2013	LeBlanc, Michael	1993	Moore, Brett	
ES	Hadden, Ryan 199	97, 99, 00		2000	LeBlanc, Robert		Moore, Robert	
UNIVERSITY/MEDIA	Hadley, Eric 2001,			2001, 02, 03, 04	Lester, Terry	1993	Mora, Adrian	2008, 09, 10, 11
Š	Hadley, Robert 199		1	1988, 89, 90	Lee, Allen		Moreland, Earthwind	
	Hagan, Austin	2012	Hutchinson, Kevin	1983	Lee, Jeff	1982, 83	Morgan, Ashley	1997, 98
	160 CEODCIA COUTUI						O1F CODADDV DOV	

1-1	Lee, Wesley 1985, 86
2000, 01, 02, 03	Lewis, David
	Lewis, DeVonte2014
J-J	Lewis, Lamar2006, 07
2011, 12, 13, 14	Little, Delano 1983, 84, 85, 86
2006, 07	Locke, Robert 2000, 01, 02, 03
1992, 93	Lokey, Scott
1996, 97, 98	Logan, Ron1995
2003, 04	Lomastro, Steve
2004, 05, 07	Lonas, Zach2010, 11, 12, 13
1982, 83, 84, 85	Long, Larry 2005
2004, 05, 06, 07	Longoria, Ryan2014, 15
1996, 97, 98, 99	Lord, Will
1982, 83, 84, 85	Los, Johnny
2013, 14, 15	Lovett, Brian
1997, 98, 99	Loving, Jonathan2007, 08, 09
1997, 98, 99, 00	Lowe, Billy2007
1983	Luckey, Jawaun2010
1985, 86, 87, 88	
2013, 14, 15	M - M - M Mack, Basail 1996, 97, 99, 00
1990, 91, 92	Malone, Chris 1990, 97, 99, 00
	Magaña, Max2015
1997, 96, 99, 00	Mann, Brandavious
1982	Marshall, Jay 1985, 86, 87, 88
2008	Martin, Javonte2010, 12, 13
2008, 09, 10, 11	Mash, Alex
2013, 14, 15	Matthews, Flint
1988, 89	Mattingly, Evan
1998, 99, 00, 01	Maxwell, Shane
2000, 01	Maxwell, William 2008, 09, 10, 11
2011	Maye, Kameron2014
2004, 05, 06, 07	Maynard, Marquice 2004, 05, 06
1996, 97, 98	McBride, Mel 1991
1992, 93	McBride, Terence 2002, 03, 04, 05
2002, 03, 04	McBurnett, Trevor2011, 12, 13, 14
	McClurg, Chuck 1988, 89, 90, 91
K - K	McCoy, James 1999, 00, 01, 02
2001, 02, 03	McCray, A.J2008, 10, 11, 12
1998, 99, 00, 01	McCray, Steve 1987
2014, 15	McCutchen, Reggie 2003, 04, 05, 06
2005	McDevitt, Patrick
1982, 83	McGhee, Alonzo 1988, 89, 90
2002, 03	McGinley, Chip 1989
1989, 90	McGrady, Derrick
1987	McGrath, Rich
2011	McGriff, Lionel2007
2004	McIntire, Eric
2011, 12, 13, 14	McIntosh, Michael
2013, 14, 15	McKinnon, Jerick
2004, 05	McMillan, Jesse
2008, 09	Mears, Mike
2013, 14, 15	Meng, Eric
L-L	Middlebrooks, Corey
2013, 14	Middleton, Ken 2005
2013, 14	Miller, Garry
1982, 83, 84	Miller, Karl
1982, 83, 84	Mohring, John
2008, 09, 10	Montford, Renard
1993	Moore, Brett2010, 11
1998, 99, 00, 01	Moore, Robert
1993	Mora, Adrian
2013	Moreland, Earthwind 1996, 97, 98, 99
	Morgan Achley 1007 08

ALL-TIME LETTERMEN

			ALL HIML	LLIILIVIVILIN
Morgan, Kinte 1996	Presume, Hudson2009, 11	Scott, Brian	1999 Suggs, Damon	2005, 06, 07, 08
Morrell, Daryl 1997, 98	Pritchard, Dennis2014	Scott, Devin2011, 12	, 13, 14 Sullivan, Jevon	1995, 96, 97, 98
Morris, Brad 1984, 85, 86, 87	Profit, J.T 1994	Scott, Gene 1989		1991
Morris, David2007	R - R - R	Scott, JaBre		2009, 10, 11, 12
Morris, Jackson2014, 15	Rainey, Curtis 2015	Scott, Joe 1999, 00		1987
Morris, Michael 1991, 92, 93, 94	Rainey, Lavar	Scott, Laron2009		2011, 12
Morse, Kevin	Ramsby, L.A2014, 15	Seamans, Mike		
Moses, Stacy 1992, 93, 94, 95	Randall, J.C	Sease, Gene		-T-T
Motte, Chad 2002, 03, 04, 05	Raye, Tommy	Seise, Isaiah		1994, 95, 96, 97
Mouzon, Phillip	Reckers, Zach	Selbach, Eric		2003, 04, 05, 06
Muhammad, Tariq	Reddick, Dusty 2004, 05, 06, 07	Sellers, Brian		2015
Murphy, Jermaine2007	Reddick, Connell2012	Sharpe, Everett		2007, 08, 09
Murphey, Richard	Rediger, Cody2012, 13, 14, 15	Sharpe, Monty 1983, 84		1987
Murray, R.J	Reeves, Derrick	Shaw, Jaybo2		2007, 08
Mutimer, Jim	Reid, Maurice	Shaw, Trevor		1992, 93, 95, 96
Myers, Mark 1999, 00, 01, 02	Renfroe, Rodney	Shealy, Michael		2007
N N N	Revere, J.R			1988
N - N - N Natson, Tony	Rice, Brannon	Sherman, Jack		1992, 93 1993, 94, 95, 96
Nash, J.T 2005, 07	Richardson, John	Shields, David		2013, 14
Neese, Jason	Richardson, Jonathan 1992, 93, 94, 95	Shook, Shannon		2013, 14
Nighbert, Chad	Richardson, Kregg 1992, 93, 94, 93	Showers, Kentrellis2011, 12		
Nobles, Derrick	Richardson, Lennie 2008, 13, 14, 15	Sikkelee, Paul		1995, 94, 93, 96
Nolley, Brandon	Riley, Blake2010, 11, 12, 13	Simmons, Chevelle		2008
Norris, Vincent	Rio, Matt 2001, 02, 03, 04	Simmons, David		2004
Northrup, Ryan2015	Roberts, Ezekiel	Sims, Andre		1998, 99
Norton, Don	Roberts, Will	Sims, Machon	-	1985, 87, 88, 89
Nottage, Rex 1989, 90, 91, 92	Robinson, Aundra	Sims, Travlis	· ·	2004
Nowicki, Ryan2013, 14, 15	Robinson, Calvin	Sloan, Ronald		1996
10 mcm, nyun	Robinson, Cortez	Small, Carl		2015
0 - 0 - 0	Robinson, Darreion	Smiley, Darius		1995
0'Babatunde, Sam	Robinson, De	Smith, Brandon		2000
Odoms, Terrence	Robinson, Kenny	Smith, Danny		2013, 14
Oglesby, Carlton	Robinson, Leonard	Smith, Eric 1		2008, 09, 10, 11
Oglesby, Rodney 1988, 89, 90, 91	Rogers, Andrae	Smith, Giff 1987, 88		2013
Oehlbeck, Kurt2014, 15	Rogers, Chris	Smith, Jeff		1990
Oehlbeck, Kyle2010, 11, 12, 13	Rogers, Christopher2009, 10	Smith, Lucas		1996
0'Neil, Chris	Rogers, Elliott	Smith, Tony 1986		2002, 03, 04
Orr, Russell 2004, 05, 06, 07	Rogers, Larry	Smith, Trey		1992, 93
Owens, Derrick 1999, 00, 01, 02	Ross, Joe	Smithers, Josh 1996, 97		2014
Owens, Terry 1999	Rossignol, Hugo 1982, 83, 84, 85	Snipes, K.R 2008	3, 09, 11 Turner, Joe	2005
·	Roulhac, Robert2007	Solomon, Antonio	2007 Turner, Lance	2004, 05, 06
P - P - P	Rountree, Darryl	Solomon, Shaheen 2003, 04	l, 05, 06 Turner, Wes	2003, 04, 06
Parham, Dedric 1996, 97, 98, 99	Rowe, Josh 2009, 10, 11, 13	Sorrell, Terrence), 91, 92 Tutera, Gino	1999, 00
Parham, Kel2013	Rozelle, Brandon 1990, 91, 92, 93	Spalding, Matt	1988 Tutt, Recio	1996
Parker, Pat 1984, 85, 86, 87	Rozier, Zeke	Spaulding, Michael		2004, 05, 06, 07
Parr, Patrick	Rucker, Matt2008	Spurgeon, Kevin	1982 Turner, Dylan	2013
Parrish, Henry 1992	Russ, Marcus2008	Stalnaker, Ronnie	1996 Twiggs, Sammy	1987, 88, 89
Parrish, Rusty 1989, 90, 91, 92	Russell, Brent 2009, 10, 11, 12	Stanley, Deion2011, 12	, 13, 14	
Parsons, Shane 1983	Russell, Roderick 1994, 95, 96, 97	Stanley, Gary		- U - U
Pasco, Darrell2008, 09	Rutledge, T.J	Steele, Steve		1984, 85, 86, 87
Patterson, Kevin		Stephens, Franklin 1991, 92		2008, 09
Payne, Steve 1991, 92, 93	S-S-S	Stephens, Tank	1984 Upshaw, Favian	2014, 15
Peacock, John	Safford, Darius2013	Stephens, Tyrone 1992		
Peeples, Cole	Saint-Amour, Manrey2011, 12, 13, 14	Stevenson, John 2009, 10		- V - V
Perkins, Dexter1992	Sam, Rayquan2014, 15	Steverson, Tobias 1	995, 96 Valentine, Jamere	2009
Perry, Rick 1982, 83	Sanford, Dexter	Stewart, Mike 1		2008, 10
Pesqueira, Freddy 1999, 00, 01, 02	Sapp, Darrius2014, 15	Stipe, Stan 1984, 85		
Peterson, Adrian 1998, 99, 00, 01	Sasser, Boyd2010, 11, 12	Stockton, Rob 1992, 93		- W - W
Petkovich, Josh2008, 09, 11	Sazama, Tim	Stokes, Dion 2000, 01		1985, 86, 87, 88
Phillips, Eugene 1996, 97, 98, 99	Scarborough, Hal2006	Stokes, Fred 1983, 84		1999, 2000, 01, 02
Phillips, Fernando 2004	Schuchts, Bart 1984	Stroud, Kyle		1985, 86, 87
Pike, Vance	Schuyler, Josh	Suaava, Marcus		2007, 08
Plant, Thomas 1994	Scott, Adam2008	Suarez, Jesse 2004		2011, 12, 13, 14
Porter Thomas 1984 86 87	Scott Anthony 1998 99 2000	Suber Donnie 1	989 90 Waller Charlie	1986 87 88 89

Scott, Anthony 1998, 99, 2000

Porter, Thomas 1984, 86, 87

Waller, Charlie 1986, 87, 88, 89

ALL-TIME LETTERMEN

Ward, Michael	1999, 00, 01, 02
Ward, Chance	1989, 90, 91
Ward, Jeff	2013, 14, 15
Ward, Patrick	1982
Ward, Theoriea	1982, 83, 84
Warnock, Ronald	1985, 86, 87
Warren, Heath	2014
Warthen, Marlow	
Washington, Ron	1995
Watkins, Lance	
Watkins, Deonte	
Watkins, T.J	
Watts, Austin	
Wayne, Lance	2003, 04, 05, 06
Weatherby, Martin	
Weathers, Andre	
Webb, E.J	2007, 08, 09, 10
Wells, Jason	
West, Brant	
West, Calvin	2009, 10
West, Larry	1982, 83, 84
West, Mike	
Westbrooks, Lavelle	
Wheeler, Donald	

Whitaker, Aaron	2001, 02
White, Darrius	2014, 15
White, Eric	2002, 03, 04
Whitehead, Jason	1989, 90
Whitley, Kevin	1988, 89, 90, 91
Whitton, Rob	1984, 85, 86, 87
Wickham, Damon	
Wiggins, Ronnie	
Wilcher, Brian	
Wilcher, Brandon	
Wilcox, J.J	
Wildes, Sid	
Wilkerson, Jonathan	
Wilkerson, Tim	1988
Willis, Darren	1991, 92, 93
Williams, Alex	2005
Williams, Anthony D	1995, 97
Williams, Anthony J	
Williams, Antwione	.2011, 12, 14, 15
Williams, Brad	2006, 07
Williams, Brancis	1993, 94, 95
Williams, Brandon Lee	2008
Williams, Caleb	
Williams, Chaz	2001, 02, 03, 04
•	

Williams, Cloise	1995, 96, 97, 98
Williams, Derrick	1998, 99, 00, 01
Williams, James	1991, 92, 93
Williams, Keigan	2013, 14, 15
Williams, Mark	
Williams, Matt	1997, 98
Williams, Rashad	
Williams, Sammy	
Williams, Shannon	
Williams, Shun	
Wiilliams, Steve	
Williams, Tavaris	
Williams, Tyrie	
Williford, Mitchell	
Willingham, David	2003, 04, 05, 06
Wilson, Brian	
Wilson, Chris	
Wilson, John	
Wilson, Robert	1997
Wingard, Casey	
Winslette, Matt	1995, 96, 97, 98
Wise, Matt	2005, 06, 07
Woodard, Terry	
Woodham, Johnathan	
,	,

Worob, Kenny	1995, 96, 97, 98
Worsham, Ross	1985, 86, 87, 88
Wright, A.J	2012
Wright, Alvin	1984
Wright, Chris	1991, 92, 93
Wright, Justin	2000, 01, 02
	2011, 12, 13, 14
	2008, 09
Υ	-γ-γ
York, Zach	2011, 12
	2014, 15
Young, Brian	2000
Young, David	1999, 00, 01, 02
Young, James	2001, 02, 03, 04
Young, Nay	1984, 85, 86, 87
Young, Terry	1985, 86, 87, 88

rouyoute, Ezayi	2011, 12, 14
Z-Z-Z	
Zackery, Rico	. 2003, 04, 05, 06

Youngblood, Michael 1999, 00, 01

ALL-TIME WINS/CHAMPIONSHIPS BY COACH

Coach	Years	SeasonsOverall Record	Conference Record	Titles
Erk Russell	8	1982-198983-22-1	N/A	1985 Division I-AA National Championship
				1986 Division I-AA National Championship
				1989 Division I-AA National Championship
Paul Johnson	5	1997-200162-10	37-4	1999 Division I-AA National Championship
				2000 Division I-AA National Championship
				1997 Southern Conference Championship
				1998 Southern Conference Championship
				1999 Southern Conference Championship
				2000 Southern Conference Championship
				2001 Southern Conference Championship
Tim Stowers	6	1990-199551-23	15-7 SoCon	1990 Division I-AA National Championship
				1993 Southern Conference Championship
B.L. "Crook" Smith	13	1929-194146-67-1	N/A	N/A
Jeff Monken	4	2010-201338-16	18-6 SoCon	2011 Southern Conference Championship
				2012 Southern Conference Championship
Mike Sewak	4	2002-200535-14	23-7	2002 Southern Conference Championship
				2004 Southern Conference Championship
Chris Hatcher	3	2007-200918-15	13-10 SoCon	N/A
Willie Fritz	2	2014-201517-7	14-2 Sun Belt	2014 Sun Belt
H.A. Woodle	2	1927-192812-6-1		
E.G. Cromartie	3	1924-19267-5-1	N/A	N/A
Frank Ellwood	1*	19964-7		
Brian VanGorder	1	20063-8	2-5 SoCon	N/A
Dell McGee	_*	20151-0	N/A	GoDaddy Bowl Champions

^{* -} interim head coach

STUDENT SERVICES

EAGLES GATA

2016 SEASON

COACHING STAFF

MEETTHE EAGLES

STUDENT SERVICES

2015 REVIEW

						GS	OPP	C	ONFERE	NCE					
YEAR	COACH	W	L	T	Pct.	Pts	Pts	W	L	Pct.	Н	A	N	Post	Notes
1924	E.G. Cromartie	1	0	0	1.000	6	0								
1925	E.G. Cromartie	1	2	0	.333	n/a	n/a								
1926	E.G. Cromartie	5	3	1	.611	58	78								
	3 years	7	5	1	.577										
1927	H.A. Woodle	6	1	1	.813	90	42								
1928	H.A. Woodle	6	5	0	.545	69	54								
	2 years	12	6	1	.658										
1929	B.L. "Crook" Smith	2	1	2	.600	95	32								
1930	B.L. "Crook" Smith	3	3	2	.500	46	33								
1931	B.L. "Crook" Smith	3	6	0	.333	142	92								
1932	B.L. "Crook" Smith	7	3	0	.700	183	77								
1933	B.L. "Crook" Smith	5	4	0	.556	167	75								
1934	B.L. "Crook" Smith	5	6	0	.455	125	130								
1935	B.L. "Crook" Smith	3	3	2	.500	98	89								
1936	B.L. "Crook" Smith	2	9	0	.222	58	30								
1937	B.L. "Crook" Smith	2	9	0	.222	58	72								
1938	B.L. "Crook" Smith	3	5	1	.389	35	100								
1939	B.L. "Crook" Smith	5	5	0	.500	93	124								
1940	B.L. "Crook" Smith	3	5	0	.375	101	183								
1941	B.L. "Crook" Smith	2	8	0	.200	37	226								
	13 years	45	67	7	.390										
1982	Erk Russell	7	3	1	.682	290	190				2-2-1	2-1	3-0		
1983	Erk Russell	6	5	0	.545	263	206				2-2	3-2	1-1		
1984	Erk Russell	8	3	0	.727	342	215				4-0	2-3	2-0		First season at Paulson Stadium
1985 - *	Erk Russell	13	2	0	.867	460	293				6-1	5-1	2-0	4-0	National Champions
1986 - *	Erk Russell	13	2	0	.867	619	382				6-0	5-2	2-0	4-0	National Champions
1987 - *	Erk Russell	9	4	0	.692	283	220				6-0	3-3	0-1	1-1	NCAA Quarterfinals
1988*	Erk Russell	12	3	0	.800	459	214				8-0	3-2	1-1	3-1	NCAA Runners-up
1989 - *	Erk Russell	15	0	0	1.000	584	221				11-0	3-0	1-0	4-0	National Champions
1707	8 years	83	22	1	.788	301	221				45-5-1	26-14	12-3	16-2	Russell's record at Paulson 41-1
1990 - *	Tim Stowers	12	3	0	.800	436	272				9-1	3-2		4-0	National Champions
1991	Tim Stowers	7	4	0	.636	257	160				5-1	2-3			
1992	Tim Stowers	7	4	0	.636	177	151				6-2	1-2			
1993 - *	Tim Stowers	10	3	0	.769	357	200	7	1	.875	7-0	3-3		1-1	SoCon Champions, NCAA Quarterfinals
1994	Tim Stowers	6	5	0	.545	333	270	5	3	.625	4-2	2-3			30Con Champions, NCAA Quarteriniais
1995 - *	Tim Stowers	9	<u></u>	0	.692	294	237	5	3	.625	5-0	2-3	2-0	1-1	NCAA Quarterfinals
1333 -		51	23	0	.689	274	237	<u></u>	<u></u>	.708	36-6	13-17	2-0	6-2	NCAA Quai terrinais
1996	6 years Frank Ellwood	4	<u>23</u> 7	0	.364	255	295	2	6	.250	2-3	2-4	2-0	0-2	Interim Head Coach
1990		4		0	.364	233	293	2	6	.250	2-3	2-4			IIIteriiii neau coacii
1007 ¥	1 year					422	220							1 1	C.C., Changing MCAA Out to find
1997 - *	Paul Johnson	10	3	0	.769	423	229	7	1	.875	6-1	4-2		1-1	SoCon Champions, NCAA Quarterfinals
1998 - *	Paul Johnson	14	1	0	.933	654	363	8	0	1.000	10-0	4-0	0-1	3-1	SoCon Champions, NCAA Runners-up
1999 - *	Paul Johnson	13	2	0	.867	747	262	7	11	.875	8-0	4-2	1-0	4-0	National Champion, SoCon Champions
2000 - *	Paul Johnson	13	2	0	.867	506	274	7	11	.875	8-0	4-2	1-0	4-0	National Champions, SoCon Champions
2001 - *	Paul Johnson	12	2	0	.857	525	215	7	1	.889	8-1	4-1		2-1	SoCon Champions, NCAA Semifinals
2002 "	5 years	62	10	0	.861		462	36	4	.902	40-2	20-7	2-1	14-3	6.6.61
2002 - *	Mike Sewak	11	3	0	.786	493	190	7	1	.875	7-2	4-1		2-1	SoCon Champions, NCAA Semifinals
2003	Mike Sewak	7	4	0	.636	311	232	5	3	.625	5-1	2-3			
2004 - *	Mike Sewak	9	3	0	.750	564	221	6	1	.857	5-1	4-2		0-1	SoCon Champions, NCAA Round-16
2005 - *	Mike Sewak	8	4	0	.667	456	277	5	2	.714	5-1	3-3		0-1	NCAA Round-16
	4 years	35	14	0	.714			23	7	.767	22-5	13-9		2-3	
2006	Brian VanGorder	3	8	0	.273	235	260	2	5	.286	2-5	1-3			
	1 year	3	8	0	273			2	5	.286	2-5	1-3			
2007	Chris Hatcher	7	4	0	.636	402	348	4	3	.571	4-2	3-2			
2008	Chris Hatcher	6	5	0	.545	350	326	4	4	.500	2-4	4-1			
2009	Chris Hatcher	5	6	0	.454	205	303	4	4	.500	4-1	1-5			
	3 years	18	15	0	.545			12	11	.522	10-7	8-8			
2010 - *	Jeff Monken	10	5	0	.667	413	277	5	3	.625	4-2	6-3		3-1	NCAA Semifinals
2011 - *	Jeff Monken	11	3	0	.786	492	330	7	1	.875	8-0	3-3		2-1	SoCon Champions, NCAA Semifinals
2012 - *	Jeff Monken	10	4	0	.714	483	308	6	2	.750	6-1	4-3		2-1	SoCon Champions, NCAA Semifinals
2013 - \$	Jeff Monken	7	4	0	.636	368	255	4	4	.500	5-1	2-3			First BCS win over Florida
	4 years	38	16	0	.704			22	10	.688	23-4	15-12		7-3	
2014	Willie Fritz	9	3	0	.750	469	281	8	0	1.000	5-0	4-3			Sun Belt Champions
2015	Willie Fritz	8	4	0	.667	416	279	6	2	.750	5-1	3-3			•
	2 years	17	7	0	.708	-		14	2	.875	10-1	7-6			
2015		1	0	0	1.000	58	27	-	_	_		_	1-0	1-0	GoDaddy Bowl Champions
2015	Dell McGee (iterim for GoDaddy Bowl)	- 1	U	U	1.000	20	21						1 0	1-0	donaday bowl champions

^{* -} Playoff Appearance \$ - First year FBS transition, not eligible for playoffs

UNIVERSITY/MEDIA

ASSISTANT COACHES

EAGLES GATA

COACHING STAFF

MEET THE EAGLES

STUDENT SERVICES

Name	Alma Mater	Specialty	Year
Ashley Anders	Arkansas-Monticello	Defensive Coordinator	2007-09 (3
Alex Atkins	UT Martin	Offensive Line	2014-15. (2
Carey Baker	Tennessee	Safeties	1999 (1
Matt Barrett	N.C. State	Wide Receivers	2014-15 (2
Pat Bastien	Valdosta State	Linebackers	2016-Pres
Rusty Beasley	Georgia	Defensive Backs	1989-90 (2
Jeff Beckles	Florida State	Wide Receivers	2006 (1
Bob Bodine	Tulane	Defensive Line	1997-03 (7
Brian Bohannon	Georgia	Wide Receivers	1997-01 (5
Shawn Bostick	Valdosta State	Offensive Line	2007-09 (3
Victor Cabral	Georgia Southern	Defensive Line	2010-13 (4
Michael Carter	Hawai'i	Quarterbacks	1997-98 (2
Paul Cates	Georgia Southern	Offensive Backs	1982-84 (3
Chuck Conley		Defensive Guards	1982 (1
Mark Collins	East Tennessee State	Defensive Assistant	2006 (1
Kevin Corless	Northwest Missouri St.	Linebackers	2012-13 (2
		Co-Defensive Coordinator	2013 (1
Lorenzo Costantini	UTEP	Defensive Coordinator	2016-Pres
Andre Curtis	VMI	Defensive Ends	2004-05 (2
Jack Curtis	Evangel	Defensive Coordinator	2011-15 (5
Danny Daniels	Georgia Southern	Tackles, Tight Ends	1982-83 (2
Joe Danna	Central Michigan	Defensive Backs	2006 (1
Brent Davis	Georgia	Offensive Line	1997-05 (9
		Offensive Coordinator	2010-13 (4
David Dean	Georgia State	Co-Offensive Coordinator/Wide Receivers	2016-Pres
Jimmy Deloach	Georgia	Linebackers	1984-86 (3
Daryl Dickey	Tennessee	Offensive Coordinator	1995-96 (2
Taz Dixon	Georgia Southern	Secondary	1991-93 (3
Pat Douglas	Georgia Southern	Defensive Backs	1983-85 (3
Ron Dugans	Florida State	Wide Receivers	2007-09 (3
Danny Durham	Georgia Southern	Defensive Line	1990-91 (2
David Durish	Indiana UnivPa.	Defensive Backs	2005 (1
<u>Isaac Ferrell</u>	Georgia Southern	Secondary	1995-96 (2
Chris Foster	Gardner-Webb	Running Backs	2016-Pres
Scott Fountain	Samford	Assistant Head Coach	2006 (1
Eddie Garfinkle	Jacksonville State	Linebackers	1992-96 (5
<u>Darrell Gast</u>	Georgia Tech	Quarterbacks	1993-94 (2
Doug Giacone	Millikin	Secondary	2000-04 (5
Rance Gillespie	Georgia	Co-Offensive Coordinator/Quarterbacks	2016-Pres
		Offensive Coordinator	2007-09 (3
Brett Gilliland	West Alabama	Backs	2010-12 (3
Milton Gilmore	Georgia Southern	A-Backs	1990 (1
C. Ray Gregory	Emory & Henry	A-Backs	2010-11 (2
Ben Griffith	Tennessee Tech	Offensive Assistant	1982-84 (3
Levorn Harbin	North Alabama	Defensive Ends / Special Teams	2002-03 (2
Keith Hatcher	Mars Hill	Defensive Backs	2007-09 (3
Mike Healy	Florida	Defensive Assistant	1982-89 (8
Greg Hill	Georgia Southern	Wide Receivers	2002-03 (2
Darin Hinshaw	Central Florida	Offensive Coordinator	2006 (1
Mike Hodges	Emory	Offensive Line	1990-96 (7
Joe Hollis	Auburn	Offensive Assistant	2008 (1
Darryl Hopkins	Georgia Southern	Slotbacks	1993-95 (3
Joey Houston	Gardner-Webb	Secondary	1997-99 (3
Jim Jarrard	Georgia	Outside Linebackers	1987-88 (2
lvin Jasper	Hawai'i	Quarterbacks	1999-01 (3
Johnny Jernigan	Stephen F. Austin	Defensive Ends	2014-15 (2
Paul Johnson	Western Carolina	Defensive Line	1983-86 (4
Jeff Koonz	SUNY — New Paltz	Defensive Ends	1993, 2007-09 (4
	Southern Mississippi	Slotbacks	1991-94 (4
		Defensive Line	2016-Pres
Jimmy Lindsey	Chattanooga		
Jimmy Lindsey	Chattanooga Georgia College & State	Tight Ends/Special Teams Coord.	2016-Pres
Cliff Lewis Jimmy Lindsey Chad Lunsford		Tight Ends/Special Teams Coord. Tight Ends	2016-Pres 2014-15 (2
Jimmy Lindsey		Tight Ends/Special Teams Coord.	2016-Pres 2014-15 (2 2013 (1 2003-05 (3

ASSISTANT COACHES

EAGLES GATA

2016 SEASON

COACHING STAFF


MEET THE EAGLES

STUDENT SERVICES

2015 REVIEW

Name	Alma Mater	Specialty	Years
Tommy Macon	Jacksonville State	Defensive Line	1994-96 (3)
Ricky McBride	Georgia	Linebackers	1982 (1)
Dell McGee	Auburn	Running Backs	2014-15 (2)
Jeff McInerney	Slippery Rock	Defensive Coordinator	1990-91 (2)
Pat McShea	Georgia	Defensive Tackles	1982 (1)
Deion Melvin	Western Illinois	Running Backs	2006 (1)
Orlando Mitjans, Jr.	Northeastern	Cornerbacks	2010-13 (4)
Allen Mogridge	North Carolina	Offensive Line	2016-Pres.
Jeff Monken	Millikin	Slotbacks	1997-02 (6)
Michael Mutz	Colorado Mesa	Linebackers	2014-15 (2)
Hugh Nall	Georgia	Offensive Line	1982-84 (3)
Harold Nichols	Presbyterian College	Defensive Line	1992-96 (5)
Tayrone Odums	North Carolina Central	Outside Linebackers	2000-01 (1)
Danny O''Rourke	West Georgia	Secondary	2000 (1)
Ken Oxendine	Virginia Tech	Wide Receivers	2004-05 (2)
Shawn Quinn	Carson-Newman	Linebackers	2010-11 (2)
John Pate	North Georgia	Defensive Line	1986-89, 1997-05 (13)
Steve Pennington	Georgia Southern	Outside Linebackers	1982 (1)
Kevin Peoples	Carroll College	Defensive Line	2014-15 (2)
Vance Pike	Georgia Southern	Offensive Line	1990-96 (7)
Tucker Pruitt	Valdosta State	Offensive Assistant	2009 (1)
Brent Pry	Buffalo	Defensive Coordinator	2010 (1)
Leroy Riley	Georgia Southern	Running Backs	1987 (1)
David Rocco	Georgia Southern	Defensive Ends	1994 (1)
Jeremy Rowell	Trov	Defensive Backs	2016-Pres.
Doug Ruse	Northwest Missouri State	Offensive Coordinator / QBs	2014-15 (2)
Jay Russell	Georgia	Wide Receivers	1982, 1985-91 (8)
Rusty Russell	Georgia	Defensive Coordinator	1997-03 (7)
Sean Saturnio	Hawai'i	Tight Ends	2012-13 (2)
David Saunders	Auburn	Defensive Line	1990-92 (3)
John Scott, Jr.	Western Carolina	Defensive Line	2010-12 (3)
Mike Sewak	Virginia	Offensive Coordinator	1997-01 (5)
mine Serran	· i giina	Defensive Backs	1986 (1)
		Running Backs	1985 (1)
Lamont Seward	Western Carolina	Receivers/Backs	2010-13 (4)
Aaron Sheffler	Ohio	Offensive Line	2005 (1)
David Shields	Georgia Southern	Secondary	1995-96 (2)
John Shingler	Notre Dame	Defensive Assistant	2006 (1)
Scot Sloan	Clemson	Secondary	2002-04 (3)
Giff Smith	Georgia Southern	Split Ends	1996-98 (3)
Tommy Spangler	Georgia	Defensive Coordinator	1992-96 (5)
. c) Spang.c.	525. g.u	Co-Defensive Coordinator	1990-91 (2)
		Secondary	1987-89 (3)
Pat Spurgeon	Emory and Henry	Kickers	1982-91 (10)
Mitch Stewart	Valdosta State	Tight Ends	2007-09 (3)
Tim Stowers	Auburn	Offensive Line	1985-87 (3)
		Offensive Coordinator	1988-89 (2)
Donnie Suber	Georgia Southern	Secondary	1994 (1)
Tyson Summers	Presbyterian	Defensive Assistant	2006 (1)
Peter Thurmond	Vanderbilt	Wide Receivers	1989, 1992-93 (3)
Joe Tresey	Ohio State	Defensive Coordinator	2004-05 (2)
Wes Turner	Georgia Southern	Defensive Assistant	2007-09 (3)
Jim Vanatsky	Cincinnati	Wide Receivers	1990-92 (3)
Jay Venuto	Wake Forest	Quarterbacks	1987-90 (4)
Mickey Vickers	Jacksonville State	Fullbacks	1989 (1)
Bubba Walker	Augusta State	Defensive Ends	2007-09 (3)
Mitch Ware	Southwest Missouri State	Offensive Coordinator	2002-05 (4)
		Quarterbacks	2010-13 (4)
Ronald Warnock	Georgia Southern	Offensive Line	1988-89 (2)
Parker Wildeman	lowa	Defensive Line	2006 (1)
Mark Williams	Georgia Southern	Offensive Line	2002-04 (3)
John Wozniak	Knox	Tight Ends/Special Teams	2006 (1)
Clifford Yoshida	Cal Poly Pomona	Defensive Line	2013 (1)
		D 414110114 21114	2013 (1)

UNIVERSITY/MEDIA



FATHER OF GEORGIA SOUTHERN FOOTBALL

Early in 1981, the decision to begin a football program at Georgia Southern had been finalized with an exciting, but unsure future ahead.

A mid-spring day in 1981 changed all that, when Erskine "Erk" Russell called college President Dale Lick from a payphone to let him know that he would come to Statesboro. Conversations had taken place on numerous occasions, but Russell had a lot to think about. He was comfortable in Athens, about to begin his 18th season as the defensive coordinator at Georgia, but he was looking for a new challenge.

On May 23, 1981, with more than 500 fans and members of the media gathered in Hanner Fieldhouse, Georgia Southern Football announced its new head coach and Russell put the Eagles on course to become one of the elite teams in its division.

On Sept. 8, 2006, legendary coach Erk Russell passed away. His death touched not only Georgia Southern University and the Coastal Empire, but reverberated throughout the state and entire college football nation. Arguably one of the best-known people - even long past his retirement from coaching - in the state of Georgia, coach Russell was loved and respected by all.

The day before he passed away, Coach Russell spoke for nearly an hour to the Eagles, passing along stories and advice on not only football but life. That was typical of the "Father of Georgia Southern Football." He touched the lives of many, not only his players but fellow coaches and members of the community who were on hand during the ceremony celebrating his life at, where else, but Paulson Stadium.

Erk Russell's spirit lives on across the Georgia Southern campus. His vision of what could be continues to inspire the university today, as do the morals and ethics he instilled in his players and his positive impact on the community. His motto of "Do Right" are words that will be ever linked to his legacy. In the fall of 2012, it was announced that two Georgia Southern graduates would produce a feature film about Coach Russell.

Since leading the Eagle football team to its third NCAA Division I-AA national championship and retiring from coaching in December 1989, Russell gave all he could to Georgia Southern. Whether assuming chairmanship of the university's capital campaign or dousing the baseball team bus with Eagle Creek Water before its departure for the College World Series, Russell was an active and visible booster of GSU and its programs.

As a coach, Russell saved the best for last. He entered the 1989 season as America's winningest coach, orchestrator of two national championships, 68 wins and 14 All-America selections - during a seven-year period.

In the ensuing 105 days, Southern ascended to the top spot in the NCAA I-AA football poll and Russell smoked 15 victory cigars. Erk's Eagles extended Division I's longest home win streak from 26 to 37 games. Strong safety Randell Boone, free safety Taz Dixon and offensive guard Sean Gainey raised Russell's All-America count to 17. Georgia Southern gained distinction as the first 15-0 college team of that century.

Russell's final record at Georgia Southern is a remarkable 83-22-1 (.788). After the Eagles moved to Division I-AA in 1984, he fashioned a 70-14 (.825) mark. Russell averaged 10.4 wins per season.

When Georgia Southern brought football back in 1981 it looked to Russell, long-time defensive coordinator at Georgia. Russell's first Eagle team, comprised entirely of walk-on players, fashioned a 7-3-1 record in 1982. The next year, Southern went 6-5 with four of the losses by five points or less. In 1984, the Eagles entered Division I-AA and went 8-3, narrowly missing a national playoff berth. Then came consecutive 13-2 seasons and back-to-back national championships, a I-AA first. With true freshman Raymond Gross at quarterback, the Eagles advanced to the national quarterfinals in 1987 before finishing 9-4. In 1988, Southern made its third championship game appearance in four seasons, falling to Furman 17-12 in Pocatello, Idaho.

Russell, who developed a reputation as one of college football's great defensive coordinators at Georgia, put together an extraordinary offense for the Eagles. His 1986 squad led the nation in scoring (41.3 points per game), total offense (501.8 yards per game) and rushing offense (327.1). Georgia Southern was unstoppable in the playoffs during the 1986 season, averaging 50.7 points. His last Eagle team won the national rushing championship (329.2 yards per game). Southern was among the top-five teams nationally in both scoring (12.1 points) and total defense (255.9 yards) while allowing only 133 points, a school-record, and holding two opponents scoreless.

During his 17 years at Georgia, Russell molded some of the country's finest defensive teams and his Junkyard Dogs became synonymous with Bulldog football. In 1967 Georgia led the Southeastern Conference in total defense and scoring defense. The next year, Georgia topped the SEC in total defense and led the nation in scoring defense, yielding just 9.8 points per contest. In 1971, Russell's group paced the country in shutouts and finished among the nation's Top 10 in rushing defense, total defense and scoring defense. The '78 Bulldogs finished a point behind national champion Alabama in scoring defense. UGA's '79 defense forced 49 takeaways, the national high.

A native of Birmingham, Alabama, Russell held a bachelor's and master's degrees from Auburn. He played football, basketball, baseball and tennis for the Tigers, earning 10 varsity letters. Russell was the last four-sport letterman in Auburn history.

Married to Erk for 57 years, Jean Russell passed away in September 2008. The couple is survived by their two sons, Rusty and Jay.

HONORS AND AWARDS

2010

Georgia Sports Hall of Fame presents inaugural "Erk Russell Spirit Award" to recognize contributions that mirror the enthusiasm that Coach Russell brought to coaching and to all of his life's endeavors.

2007

Erk Russell Athletic Park named in his honor

1996

Inducted into the Blue-Gray Game Hall of Fame

1990

Georgia Association of Broadcasters 'Georgian of the Year'

1989

Eddie Robinson Award (symbolic of top Division I-AA coach)
Football Gazette 'Coach of the Year'
USA Today Georgia 'Coach of the Year'
USA Today Georgia 'Coach of the Decade'
Kodak-American Football Coaches Assoc. I-AA 'Coach of the Year'
Georgia Sports Hall of Fame 'Coach of the Year'

1988

Georgia Sports Hall of Fame 'Coach of the Year'

1927

Inducted into the Georgia Sports Hall of Fame

1986

Kodak-American Football Coaches Assoc. I-AA 'Coach of the Year' Washington, D.C., Touchdown Club I-AA 'Coach of the Year' Football News 'Coach of the Year' Chevrolet-CBS Sports I-AA 'Coach of the Year' Atlanta Touchdown Club 'Coach of the Year' Macon Touchdown Club 'Coach of the Year' 100% Wrong Club of Atlanta 'Coach of the Year' Georgia Sports Hall of Fame 'Coach of the Year' Statesboro Rotary Club 'Man of the Year'

1005

Georgia Sports Hall of Fame 'Coach of the Year'
Football News 'Coach of the Year'
ABC-TV 'Coach of the Year'
Washington, D.C., Touchdown Club I-AA 'Coach of the Year'

1984

Georgia Sports Hall of Fame 'Coach of the Year'

HEAD COACHING RECORD

HEAD COACHING RECORD								
Year	School	W	L	T	Pct.			
1982	Georgia Southern	7	3	1	.636			
1983	Georgia Southern	6	5	0	.545			
1984	Georgia Southern	8	3	0	.727			
1985	Georgia Southern	13	2	0	.867			
1986	Georgia Southern	13	2	0	.867			
1987	Georgia Southern	9	4	0	.692			
1988	Georgia Southern	12	3	0	.800			
1989	Georgia Southern	15	0	0	1.000			
	Eight Seasons	83	22	1	.788			



The best quarterback in America..."

- Coach Erk Russell

AJC AMATEUR ATHLETE OF THE YEAR 1985 & 1986

HONORS FOR HAM

College Football Hall of Fame Inductee (2007).

Inducted into the Canadian Football Hall of Fame in 2010.

First-team All-American in 1986.

Led Eagles to the first-ever back-to-back I-AA National Championships in 1985 and 1986.

All-time leader in total offense (8,969 yards), passing yards (5,757) and passing TDs (34).

In 1986, ranked nationally in top 20 in scoring, rushing, passing efficiency and total offense.

Owns to this day numerous game, season, career, playoff and NCAA records.


No. 8 jersey retired.

Drafted by the Los Angeles Rams (1987).


Played 13 years in the Canadian Football League, winning MVP honors in 1989.

Guided two different teams to Grey Cup titles and was named game MVP in 1995.






CANADIAN FOOTBALL HALL OF FAME




COLLEGE FOOTBALL
HALL OF FAME

Thanks API API Thanks Thanks API Thanks API Thanks API Thanks API Thanks API Thanks API Thanks

1999 WALTER PAYTON AWARD WINNER
1999 SOCON OFFENSIVE PLAYER OF THE YEAR
2001 SOCON OFFENSIVE PLAYER OF THE YEAR









AP ACCOLADES

NCAA Division I all-time leading rusher with 6,559 yards in regular-season contests.

First sophomore to win the Walter Payton Award.

Four-time All-American.

Led Eagles to two national titles and three championship games.

Rushed for 100 or more yards in 48 consecutive games.

At time of graduation, held 30 school and playoff records.

Orchestrated "The Run" vs. Youngstown State in the 1999 National Championship game.

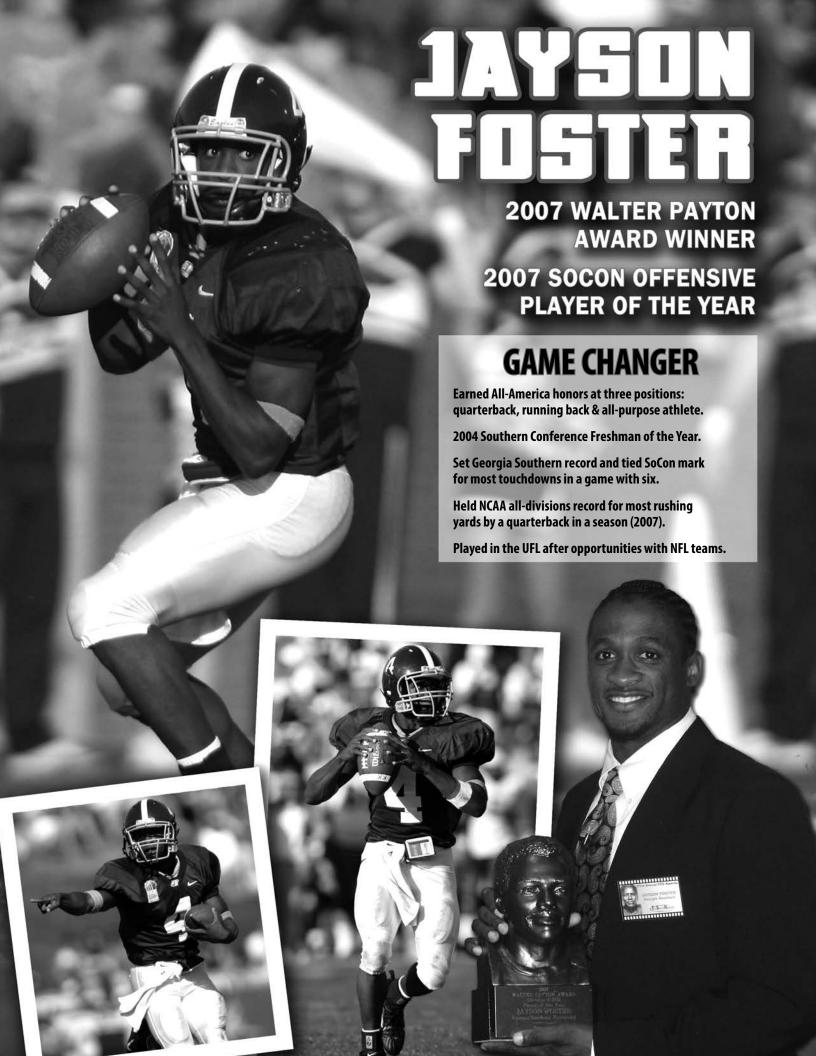
No. 3 jersey retired (2001).

Sixth-round draft choice of the Chicago Bears (2002).

Super Bowl XLI participant.

Inducted as a member of the inaugural SoCon Hall of Fame class in 2009.

Unanimous choice for induction into Georgia Southern Athletics Hall of Fame Class of 2012 in first year of eligibility.



1998 EDDIE ROBINSON AWARD WINNER 1999 AFCA NATIONAL COACH OF THE YEAR

THE JOHNSON FILE

Eagle head coach from 1997-2001, compiling a 62-10 overall record (.861) and 36-4 mark against SoCon opponents (.900).

Led Eagles to two national titles and three championship appearances.

1999 team led nation in scoring, rushing and total offense, and set NCAA single-season record for average rushing yards per game (419.0).

Inducted into the Georgia Southern Athletics Hall of Fame in 2010.

SoCon Coach of the Year 1997 & 1998.

Won five-straight league crowns.

197 school records broken in 1999.

Coached 31 All-Americans at GSU.





















Founded in 1906, Georgia Southern provides the benefits of a major university with the feeling of a smaller college in a classic Main Street community.

GEORGIA SOUTHERN UNIVERSITY



Georgia Southern University, classified as a doctoral/research institution by the Carnegie Foundation for the Advancement of Teaching, is a member of the University System of Georgia. As the largest and most comprehensive research institution in southeast Georgia, the University is a residential campus of nearly 20,500 students representing 49 states and 86 nations.

Georgia Southern offers 125 degree programs at the baccalaureate, master's and doctoral levels through eight colleges: the Allen E. Paulson College of Engineering and Information Technology, the College of Business Administration, the College of Education, the College of Health and Human Sciences, the Jack N. Averitt College of Graduate Studies, the College of Liberal Arts and Social Sciences, the College of Science and Mathematics, and the Jiann-Ping Hsu College of Public Health.

With an emphasis on academic distinction, excellent teaching, research and student success, Georgia Southern offers both undergraduate and graduate students an attractive campus environment that encourages learning, discovery and personal growth.

Georgia Southern is accredited by the Southern Association of Colleges and Schools and has earned special accreditation from professional and academic associations that set standards in

their fields. The University continues to expand graduate offerings to meet growing demands.

Founded in 1906, Georgia Southern is one of the most beautiful campuses in the state. Comprising more than 900 acres, the historic campus offers the quintessential college portrait — Georgian-style, red-brick buildings with white columns surround a tree-lined circular drive known as Sweetheart Circle.

Beyond the Circle, contemporary buildings blend into the existing architecture to showcase the continuing growth and expansion of campus facilities.

Major projects recently completed include construction of a new Health Services center and the Shooting Sports Education Center. A new 32,000-square-foot Military Science Building is scheduled for completion in 2016.

Located in Statesboro, a safe, diverse All-American Main Street community of approximately 30,000 residents an hour northwest of Savannah and Hilton Head Island, Georgia Southern provides the benefits of a major university with the feeling of a smaller college in a classic Main Street community.







NOTABLE ALUMNI

TONY ARATA

Grammy Award-nominated songwriter

DIANE BAILEY

Owner/clothing designer of Bailey Boys

• ERIC LEE BEDDINGFIELD Country music artist

· LEE BERGER

National Geographic Explorer and Paleoanthropologist

ROB BIRONAS

(late); former Pro Bowl placekicker

• LUKE BRYAN

Country music superstar; Best known for 2011's "Country Girl," 2013's "Crash My Party" and 2013's "That's My Kinda Night'

THOMAS BRYANT

CEO and President of TempurPedic International (retired)

- DAN CATHY

Chairman, President and CEO, Chick-fil-A

MARK COLLIER

Stage/television actor (As the World Turns - Mike Kasnoff & Days of Our Lives - Liam Frazier)

MICHAEL CURRY

Head Men's Basketball Coach, FAU

HUGH DARLEY

Founder/President, International Design & Entertainment Assoc.

MIKE DAVIS

Executive Director, USGA

· JERRY FRANKLIN

President and CEO of Connecticut Public Broadcasting Inc.

TRACY HAM

Quarterback (retired), CFL, College Football Hall of Fame

JAMES W. KENNEDY

Kennedy Space Center Director (retired)

· LEA ANNE MCBRIDE

Chief Spokesperson for former Vice President Dick Cheney

JERICK MCKINNON

Running Back, Minnesota Vikings

HALA MODDELMOG

Former President of Arby's Restaurant Group, Inc.; Former President and CEO of Susan G. Komen for the Cure

· FARTHWIND MORFI AND

Defensive Back (retired), NFL Super Bowl champion

JODIE MUDD

PGA Champions Tour; 4 PGA Tour Wins

ADRIAN PETERSON

Running Back (retired), NFL & UFL

GENE SAUERS

PGA Champions Tour; 3 PGA Tour Wins

• FRED STOKES

Defensive end (retired), NFL Super **Bowl Champion**

COLE SWINDELL

Country music star; best known for 2013's "Chillin It" and 2016's No. 1 hit "You Should Be Here

TONY TOWNLEY

Co-founder, Zaxby's Restaurant

JOHN TUDOR

Pitcher (retired), MLB; 117 MLB wins

- J.J. WILCOX

Safety, Dallas Cowboys



JAIMIE L. HEBERT, Ph.D.

UNIVERSITY PRESIDENT FIRST YEAR (UL LAFAYETTE, 1990)

Jaimie L. Hebert, Ph.D. became the 13th president of Georgia Southern University on July 1, 2016.

Prior to this role, he served as the provost and vice president for academic affairs at Sam Houston State University in Huntsville, Texas, where he spent the majority of his academic career. After joining the faculty there in 1999, Dr. Hebert was promoted to associate and full professor, served as chair of the Department of Mathematics and Statistics and appointed dean of the College of Arts and Sciences before moving into the provost position in 2011.

During his tenure as provost, Dr. Hebert initiated academic organizational changes to increase effectiveness and efficiency. He led the establishment of the College of Fine Arts and Mass Communication, the School of Nursing, three new departments in the College of Criminal Justice and a new College of Health Sciences. Under his direction, Sam Houston State added several doctoral, master's and undergraduate degrees, and he played an integral role in securing gifts of more than \$35 million for academic programs.

Dr. Hebert served in a variety of leadership roles at Sam Houston State, including co-chair of the Strategic Enrollment Planning Committee and chair of the Faculty Evaluation Committee, Faculty Grievance Committee and Athletic Advisory Committee. He also served on a SACSCOC

Compliance Committee, Faculty Senate, the Standing Faculty Tenure Committee and the Texas Success Initiative Committee.

Prior to joining Sam Houston State, he was an assistant professor of mathematical sciences at Appalachian State University in Boone, North Carolina. For three consecutive years, he was nominated as a Student Government Association Outstanding Teacher.

A native of Louisiana, Dr. Hebert earned his bachelor, master's and Ph.D. degrees in statistics from the University of Louisiana-Lafayette and has worked extensively in statistical research. He has published in such journals as *Communications in Statistics, Quality Engineering, Journal of Applied Probability, The American Statistician and Psychological Reports*. He has received more than \$2.5 million in external funding as principal investigator or co-principal investigator.

The new Georgia Southern president was an active member of his community in Huntsville where he served as president of the Huntsville Rotary Club, on the board of directors for Huntsville Girls Softball and on the Huntsville/Walker Economic Development Committee. In addition, he regularly conducted workshops for new provosts sponsored by the American Association of State Colleges and Universities.





TOM KLEINLEIN DIRECTOR OF ATHLETICS FIFTH YEAR (WAKE FOREST, 1992)

Tom Kleinlein was officially announced as Georgia Southern's Director of Athletics on Nov. 12, 2012. A former college football player at Wake Forest University, Kleinlein joined the Eagles following two years at Kent State University, where he served as the deputy athletics director, and five years at Arizona State University, where he served as the associate athlete director for football.

Now in his fifth year at GS, Kleinlein continues making his mark in all facets of the department. His approach and vision is to ensure that the Georgia Southern programs continue their recent string of successes, while he also remains sharply focused on the areas of student-athlete experience, facilities, fan engagement and fundraising.

The entire athletics department has enjoyed success during Kleinlein's brief tenure. In just four years, the Eagles have distinguished themselves with nine conference championships. The football program won the first Sun Belt title in 2014, its first year as an FBS program, and the baseball team won the 2013 Southern Conference crown, moving on to beat fifth-ranked Florida State in the NCAA Regional in Tallahassee. The Eagle football team capped off a stellar 2015 season - its first as a bowl eligible program - by claiming the first bowl win in program history with a win over Bowling Green in the GoDaddy Bowl.

Kleinlein has overseen the success of all 17 GS programs. The men's basketball team continued its rise with a second-place finish in the Sun Belt regular season in 2014-15 and narrowly missed a trip to the NCAA Tournament after falling in the conference title game. The success also continued for men's golf, winning the Sun Belt Championship in 2015 and advanced to the NCAA Regionals for the sixth time in the past seven seasons. The cross country team advanced to the NCAA Regionals for the first time in program history in 2015 and the rifle team - one of two women's sports created under his watch along with women's golf - earned the first national rankings in that program's short history.

Kleinlein has conducted two national searches for a new head football coach that resulted in the hiring of Willie Fritz at the end of 2013 and Tyson Summers two years later, both which earned national applause. He also hired a new head men's basketball coach in Mark Byington in 2013 and a new head women's basketball coach in Kip Drown in 2014.

Kleinlein has spearheaded an overhaul of the Georgia Southern Athletic Foundation, creating a regionally based organization. These changes have resulted in an increase in annual fund donations from \$800,000 to well over a record-setting \$1.4 million on an annual basis. In addition, new donor programs have been created that have generated additional revenue of \$2.5 million to help cover the cost of the Eagles' move to the Sun Belt Conference.

In providing a quality experience for Eagle student-athletes, Kleinlein has overseen renovation projects totaling more than \$27 million during his time in Statesboro. The projects include a new locker room and coaches' offices for men's basketball, new locker rooms for women's basketball and volleyball, and new locker room and players' area for baseball, and a new tennis scoreboard.



In the fall of 2015, the Dan J. Parrish, Sr., Building was dedicated after a \$500,000 renovation to make it the new home of all Eagle women's coaching staffs and the administration.

During 2014, the expansion of Allen E. Paulson Stadium and christening the new Ted Smith Family Football Center took place. The addition of the Ted Smith Family Football Center provided a new 50,000 square foot home for Eagle football's day-to-day operations, including weight room, locker room, athletic training room, coaches offices and team meeting space.

With the move to the Sun Belt Conference, Kleinlein has worked to increase the department's annual operating budget from \$11 million to \$20 million annually. He also negotiated and signed a 15-year multimedia rights deal with Learfield Sports for the first time in school history, which is valued at \$11.825 million.

Over his tenure at GS, Kleinlein has negotiated a few of the largest contracts in school history, including deals with Coca-Cola and adidas. The deal with Coke, valued at \$13 million, included scholarships and contributions to both the academic and athletic foundations and is the largest corporate sponsorship in the university's history. In 2013, the Eagles signed the department's first all-sports apparel contract with adidas, which provides approximately \$800,000 in product. That contract was renewed in 2016.

Kleinlein reinforces the department's commitment to "rings and diplomas," giving each student-athlete the opportunity to earn a college degree and win a championship ring. During the 2015-16 academic year, student-athletes posted the highest combined grade point averages in history with a 3.01 for the year, the first time ever the department has reached the 3.0 plateau. Two hundred and twenty-seven student-athletes made the Honor Roll that spring, which accounted for 64 percent of the department. Football posted its highest semester GPAs on record in the spring of 2015 while women's soccer and men's basketball each set program records in the spring of 2016.

Grade point average is but one indicator of academic success for Georgia Southern Athletics and the NCAA's Academic Progress Rate, or APR, a team-based benchmark calculation that accounts for retention and eligibility of student-athletes, is another. In the latest report, four of the department's programs recorded a perfect single-year APR score, while the GS volleyball and men's soccer programs recorded APRs that ranked first in the Sun Belt in their respective sports. Volleyball and rifle were recipients of the NCAA's Public Recognition Award, which goes to programs with a multi-year APR in the top 10 percent nationally of all squads in each sport.

Total development of the student-athlete is a top priority and Kleinlein has implemented the "Eagles in Transition" program, which strives to help student-athletes build skills necessary to compete in the job market upon graduation. The first-of-these-kind seminars include topics such as resume writing, interviewing, career exploration, life after graduation and networking skills.

Kleinlein's vision and planning was critical as Georgia Southern navigated the changing landscape of college athletics by accepting an invitation to join the Sun Belt Conference in March of 2013, moving the FCS powerhouse to the highest level of competition in football and securing a new league for the Eagles' athletics teams. This announcement placed GS among new peers, both as a department and as a university. In two seasons, the football program has gone from an FCS transition program to a program receiving votes in the FBS Top 25 poll after winning its first bowl game.

Kleinlein's emphasis on organization and leadership is evident in the assembly of the athletics department, coaches and support staff. In addition to coaching positions and sports, Kleinlein has created his leadership team which is part of the infrastructure needed in order to operate successfully at the Division I FBS level.

Kleinlein accepted his current assignment at Georgia Southern after serving in executive roles with the Kent State, Arizona State and Rutgers Athletic Departments. Prior to his career in college athletics, he served as a high school history teacher and coach in Guilford County, North Carolina.

A student-athlete at Wake Forest, Kleinlein earned four letters as a member of the Demon Deacons' offensive line (1989-92). He earned his bachelor's degree in history from Wake Forest (1992), Master's of Education in curriculum and instruction from Arizona State (2008) and started his career in athletics administration as an academic counselor at his alma mater.

Originally from Inwood, New York, Kleinlein and his wife, Tara, have two sons — Austin and



The Eagle Football Alumni Association (EFAA) helps scholar athletes by giving back to the Eagle Nation. EFAA has contributed over \$250,000 to the Eagle football team and \$5,000 to the Ted Smith Family Football Operations Center. We strive to live out our motto of "Eagles Helping Eagles" by giving to our fellow Eagles in their times of need. We also sponsor three scholarships:

- ERK RUSSELL SCHOLARSHIP, designated for a football player
- ROGER INMAN SCHOLARSHIP, designated for a football team manager
- "DOC SMITH SCHOLARSHIP, designated for a student athletic trainer



JOIN TODAY!

Annual Membership Includes:

- · An Adidas EFAA polo shirt
- EFAA tailgates at home football games
- Invitations to yearly events
- Admission into the EFAA Players' Lounge during home football games in the Ted Smith Family Football Operations Center
- Option for an 'All-Sports Pass' granting access to all Georgia Southern home athletic sporting events
- Option to purchase discounted 'All-Sports Pass' for immediate family members (\$100 each)
- Tax deduction on additional donations

LEARN MORE

VISIT

GSEagles.com/EFAA

EMAIL

EFAA@GeorgiaSouthern.edu

CALL

1 (800) GSU-WINS

TWITTER


@GSU_EFAA



This photo was taken on December 5th with Governor Nathan Deal at the Georgia Southern game against Georgia State.

A few familiar former Eagles in the photo include Jayson Foster, Issac Ferrell (EFAA President), Tim Durden,

Mike Wiggins, Adrian Peterson, Tracy Ham, Trevor McBurnett and Dennis Deas.



ATHLETIC FOUNDATION AND ATHLETICS TICKET OFFICE

The Georgia Southern University Athletic Foundation and Ticket Office in located in the Troy A. and Mozelle Cowart Building at 203 Lanier Drive next to Allen E. Paulson Stadium.

Eagle fans can purchase season and single-game tickets in person Monday through Friday from 8:30 a.m. to 5 p.m. Tickets can also be purchased online at GSEagles.com/Tickets.

Through the Eagle Fund, endowments and other giving opportunities, the Athletic Foundation's primary goal is to provide the University's student-athletes with the opportunity to compete for a championship ring and earn a college education while developing them as future leaders in their respective communities. Opportunities available are listed online at GSEagles.com/Foundation.

For more information, please call 1(800) GSU-WINS or sign up to receive news and announcements at GSEagles.com/HailSouthern.





BOSTIAN Senior Associate Athletic **Director for Development**



FRANK HOOK Director of **Special Projects**



JUSTIN **CALLAWAY Regional Development** Director



SALLY **SCOTT** nal Development Director



HANNAH YOUMANS **Donor Relations**



SUSAN **SHIFLEY**



STEPHANIE ARENDS NEAL Director of Marketing &



DAVID **CUTLER Director of Ticket Operations**



TREVON McCARY-GLENN Assistant Ticket Manager for Sales & Fan Experience



JAMERSON WILSON Assistant Ticket Manager for Premium & Group Sales

EAGLES GATA

2016 SEASON

COACHING STAFF

MEET THE EAGLES

STUDENT SERVICES

2015 REVIEW

GEORGIA SOUTHERN SPORTS PROPERTIES Learfield

Georgia Southern Sports Properties, a division of Learfield, manages all aspects of the Eagles' multimedia rights including venue signage, event sponsorships/marketing, corporate hospitality, radio game broadcasts and coaches' shows, television and digital sponsorships, including the official athletic website GSEagles.com.

Follow the Georgia Southern Radio Network on Twitter at:

Twitter.com/GASouthernRadio





DANNY REED PLAY-BY-PLAY

Danny Reed begins his first season with the Georgia Southern football program as the play-by-play man for the Georgia Southern Radio Network. Reed handled play-by-play duties for men's basketball radio last season.

Before moving to Statesboro, Reed served as broadcast/media relations manager for the Bowling Green Hot Rods, handling all play-by-play for all 140 games of the MLB Tampa Bay Rays' Class-A affiliate. He also spent three seasons as radio play-by-play announcer for The Citadel's football, men's basketball and baseball teams. Reed produced each broadcast, hosted weekly radio and television coaches' shows and maintained the statewide radio network.

His prior experience also includes serving as a sports reporter for the Charleston Post & Courier (S.C.) and as public address announcer for the Charleston RiverDogs, the MLB New York Yankees' Class-A affiliate.



JEFF FERGUSON GEORGIA SOUTHERN SPORTS PROPERTIES GENERAL MANAGER

Sponsorship sales veteran Jeff Ferguson is in his first full year as the general manager for Georgia Southern Sports Properties, a property of Learfield and the exclusive multimedia rights holder for Georgia Southern University Athletics.

Ferguson, boasting nearly 30 years of industry experience, most recently served five years with Live Nation as director of sponsorship sales. Prior to that, he was senior associate general manager for ISP Sports overseeing sponsorship programs for UCF Athletics and managing naming rights for its Bright House Networks Stadium. Ferguson also was president of Marketing Alliance Group, which later sold to Velocity Sports & Entertainment. He served 12 years as sales manager for Clear Channel Communications as well.

Ferguson manages all aspects of the extensive rights relationship between Learfield Sports and GS Athletics, which includes signage, sponsorships, corporate hospitality, event marketing, play-by-play radio, television and radio coaches' shows, and digital opportunities via www.gseagles.com.



COLIN LACY

PRE-GAME/POST-GAME SHOW CO-HOST/SPOTTER

In his fourth season with the Georgia Southern Sports Network, Colin Lacy has seen his role expand throughout his tenure with the network. For football, Lacy has served as network engineer and producer, doing the heavy lifting behind the scenes. He moves into a co-host of the pre- and post-game shows in 2016 while also serving as a spotter in the booth.

Lacy is also the radio voice of Georgia Southern women's basketball and has roles on men's basketball and baseball broadcasts.

2016 GS RADIO NETWORK AFFILIATES

103.7-FM WBMZ	Metter/Statesboro
102.1-FM WZAT	Savannah
105.5-FM WIFO	Jesup
100.9-FM WLYU	
940-AM WMAC	Macon
550-AM WDUN	
101.7-FM WTHO	Thomson/Augusta

102.3-FM /99.9-FM | WSIZ Fitzgerald 1230-AM / 96.3-FM | WAYX Waycross 1490-AM | WSNT Sandersville 102.1-FM | WDBG Dublin 790-AM/103.7-FM | WSFN Brunswick/ Golden Isles



TERRY HARVIN COLOR ANALYST

A four-year letterman for the Eagles, Harvin was a punter on the 1986-1990 Georgia Southern squads and a member of the 1986, 1989 and 1990 Division I-AA National Championship teams. A former President of the GS Alumni Association Board of Directors, Harvin joined the Georgia Southern Athletic Foundation in 2013 as the Director of Development for the Atlanta Region.

Harvin married fellow alumnus, the former Lori Driggers, Class of 1994. They are the proud parents of three daughters Madelyn, Sarah and Gillian.



FRANK SULKOWSKI PRE-GAME SHOW CO-HOST

Sports Director at WJCL-TV and Fox 28 in Savannah since January 2006, Frank Sulkowski, "The Big Guy," joins Russ Brown as a host of the radio network's pre-game

Sulkowski was a two-sport athlete at Tift County High School in Tifton, Georgia, and continued his football career at East Tennessee State University. The 1997 Georgia Southern graduate and his wife, Lori, are the parents of two daughters, Abbie and Aubrev.



RUSS BROWN

PRE-GAME/POST-GAME SHOW CO-HOST/SIDELINE REPORTER

Back for his sixth season with the Georgia Southern radio network, Brown handles sideline reporting duties during the game and serves as co-host for pregame and post-game shows. After attending school in Charlotte, North Carolina, and working for Raycom Sports, Brown returned to Georgia in 2006 as the Program Director for ESPN 105.5 the Fan.

Brown, is co-host of "The Morning Show" on Fox Sports 1670 in Macon, Georgia, as well as producer on "The Bill Shanks Show" and resides in Macon with his wife, Lindsey, and son, Ole.



KRIS DRAPER

MANAGER OF OF BUSINESS DEVELOPMENT

Kris Draper joined the Georgia Southern Athletic Department in 2011 and currently serves as the manager of business development for Learfield.

He previously served as an assistant ticket office manager at Georgia Southern, worked in the Athletic Media Relations office and has served as the radio color analyst for Georgia Southern baseball.

Draper graduated from Georgia Southern University with a bachelor's degree in 2011.

He and his wife, Christine, have a child, Morgan.



CYMONE GEORGE COORDINATOR OF BUSINESS DEVELOPMENT

Cymone George is in her first full year as the coordinator for business development with Georgia Southern Sports Properties. After working for two years as a graduate assistant working with football recruiting, George moved into a new position last fall as the director of on-campus recruiting for the Eagles. She organized the on-campus phase of the recruiting process as well as oversaw the daily operation of the football offices.

As an undergraduate at GS, she worked in the Athletics Marketing Office. A native of Columbia, South Carolina, she is a 2012 graduate of Georgia Southern.

MEDIA GUIDELINES

TO THE MEDIA

Media interested in Georgia Southern athletics, be it an interview or press credential request, are encouraged to contact the Athletics Communications Office.

Eagle coaches and student-athletes work closely with the Communications staff in servicing media requests. Please, don't hesitate to give us a call.

All interview requests for Georgia Southern coaches, student-athletes and administrators should be directed to an appropriate member of the Athletics Communications staff.

The Athletics Communications Office is located in the Dan J. Parrish, Sr. Building off of Fair Road.

All media members coming to campus during business hours of the work week need to stop by the the Parking & Transportation office or the Welcome Center in Lewis Hall to obtain a parking pass. There is no charge for visitor parking permits. Media will be responsible for paying any fines they incur while on campus.

PRESS BOX

ENTRANCE — The entrance to the Georgia Southern press box is located at the back of the box midway across the south stands. There is no elevator to the press box. Steps are located on either end of the press box.

LEVELS — The press box is a two-tier facility. To reach the second level, you must enter the first level and use the stairs located in the middle of the writers' area.

LEVEL 1 — This area is reserved for print media and statistics personnel. The athletics communications office provides wireless internet access and Ethernet lines on a first-come. first-served basis.

RADIO NETWORK — The originating station for each team's network is provided a booth from which to broadcast. Two phone lines are provided in the visitor's radio booth on a reciprocal basis. Otherwise, a fee of \$100 will be charged.

TELEVISION — A broadcast booth will be provided to the originating television network. Contact the athletics communications office for details. All telecasts must have the approval of GS Athletics Director Tom Kleinlein.

COACHES BOOTH — Each of the coaching staffs have one booth designated for their use. For information on headsets, contact Nick Scull at (814) 591-8459.

LEVEL 2 — The photo deck level serves as the filming area for all television and team video crews. Priority is given to team video operations. This area also serves as an overflow area and home to the Georgia Southern Student Radio Station broadcast crew.

SIDELINE — Georgia Southern strictly follows NCAA rules regarding media representatives on the sidelines. Photographers are not permitted to shoot within the designated team areas and must display their credentials at all times.

CREDENTIALS

PRESS BOX – Seating is extremely limited in the press box and credentials are at a premium. All members of the media covering the game must request credentials from the Athletics Communications Office at least seven (7) days in advance.

All single-game requests must be made via e-mail to bjohnston@georgiasouthern.edu. Individuals not assigned to the game will not be granted press credentials. No one under the age of 18 will be permitted in the working area of the press box (or on the sideline) at any time, regardless of affiliation.

SIDELINES — Follow the same procedure as used in requesting press box credentials.

PRESS WILL CALL

Game credentials and parking passes not mailed can be picked up at the press will-call window. Will call is located between Gates 7 and 8 and opens two (2) hours prior to kickoff. This is the only location that passes will be left.

PARKING

Press parking is at a premium at Paulson Stadium and as a result, spaces are allotted first to media who cover the Eagles on a full-time basis. Press parking is located in the parking lot southwest of the press box. Parking spaces are numbered in this lot and vehicles in the wrong spaces will be towed at the owner's expense. The overflow and single-game parking lot is in nearby Freedom's Landing.

PRESS BOX SERVICES

Statistics, flip cards and game programs will be distributed in the press box prior to game time. Play-by-play, complete quarter, halftime and final game statistics, defensive statistics, drive charts, notes and quotes will be available shortly after the conclusion of the game.

A catered meal will be available before the game on Level 1 on a first-come, first-served basis, and can be picked up with the proper credentials. Beverages (soft drinks, water) will be available throughout the contest.

Separate meals for broadcast crews may be arranged in advance to meet specific schedules.

POST-GAME INTERVIEWS

At the conclusion of each home contest, all GS interviews are conducted inside the Smith Family Football Center on the second floor in the team room. Student-athletes will only be available in the press conference, no one-on-one interviews will be permitted. Head coach Tyson Summers will address the media following the players' departure.

Visiting players and coaches will be available by contacting the visiting SID. The visitor's locker room is located on the north side of the Bishop Field House.

COACH SUMMERS INTERVIEWS

Media members wishing to interview Coach Tyson
Summers are asked to please contact Bryan Johnston in the
Athletics Communications Office.

Coach Summers is available on Tuesday mornings to the media in the Ted Smith Family Football Center, as well as after practice on Monday, Wednesday and Thursday of game week.

STUDENT-ATHLETE INTERVIEWS

All student-athlete interviews must be coordinated through the Athletics Communications Office. Student-athlete interviews will take place after practice Monday and Wednesday during a regular game week. No interviews are allowed on Thursdays or Fridays.

PRACTICE INTERVIEWS

Georgia Southern practices are open to the press unless specifically noted. Coach Summers and members of his staff will meet with media following practice on the Field of Dreams at Paulson Stadium. Requests for student-athletes interviews will need to be submitted before practice.

Photographers and videographers from accredited media outlets will be the only individuals allowed with cameras

at the practice facility. Please consult with the Athletics Communications Office on when filming is permissible.

Practice schedules and updates will be provided to the media via e-mail.

WEEKLY GAME NOTES

Georgia Southern Athletics Communications will publish weekly game notes, which will include updated stats, series history, practice schedules and notes of interest, each Monday on GSEagles.com.

ATHLETICS COMMUNICATIONS & FOOTBALL OFFICES

The Athletics Communications Office is the Dan J. Parrish Sr. Building off of Fair Drive.

All football coaching staff offices are located in the Ted Smith Family Football Center, east end zone of Paulson Stadium at 205 Lanier Drive.

PRESS CREDENTIAL POLICY

- Spouses, dates, children, equipment carriers and nonworkers are restricted from the press box, sidelines and locker rooms. Any abuse of a working credential will result in the media agency losing credential privileges. Credentials will not be issued to any person under the age of 18.
- In some instances, due to space limitations, meeting the identified criteria does not guarantee credentials.
- Space for the working press, radio and television is allocated by the Georgia Southern Athletics Communications Office, which reserves the right to deny credentials to any outlet.
- Due to space restrictions, Georgia Southern does not allow radio stations to broadcast live shows or segments from the press area of the press box before, during or after a game.

Guidelines

- 1. Season media credentials are issued to those organizations that report on Georgia Southern intercollegiate athletics on a regular and substantial basis, as outlined above.
- 2. With the exception of Eagle beat reporters reporting on the team on a daily basis and producing daily reports, all passes are approved and issued on a game-by-game basis.
- 3. All passes and credentials are non-transferable without prior approval from the Georgia Southern Athletics Communications Office. Passes used by any member of a credentialed outlet without specific editorial assignment or by non-working members of the organization are subject to revocation upon University request.
- 4. Due to limited space and to ensure compliance with NCAA guidelines, credentials for "free-lance" writers or photographers will not be considered without a specific assignment received in writing by the assigning organization.
- 5. Georgia Southern and the NCAA prohibit the issuance of credentials to representatives of an organization that regularly publishes gambling information, such as "tout sheets" or "tip sheets." Georgia Southern will not issue credentials to organizations whose primary function is to deliver news related to the recruitment of student-athletes, unless owned and operated under a national parent company.

MEDIA GUIDELINES

6. No credentials will be issued to individuals under the age of 18. Admission to media facilities are for working media only. The locker room is off-limits to members of the media at all times.

7. Credentials may be requested, but are not guaranteed for approval, for online entities that host a website that regularly and substantially reports on GS intercollegiate athletics. These online entities must employ for that Georgia Southern-dedicated website at least one full-time, salaried employee who provides editorial oversight before an article can be posted. Neither independent bloggers, nor fan sites where anyone can submit articles for publication, will receive credentials.

Online entities must register at least 20,000 legitimate unique users per month in each of the past 12 months, and must have been in existence for a minimum of three years, to be given consideration. The outlet must designate one main contact to serve as the beat writer for designated sports, and all content written in story or blog form must have the writer's name and contact information.

New outlets meeting these criteria are eligible for, but are not guaranteed, one (1) press pass and one (1) photography pass for home games and media events.

8. University personnel may deny or revoke credentials without notice and an individual shall surrender his/her credential upon request for: noncompliance with the priorities or guidelines set out in this policy; noncompliance with health, safety, or security directives issued regarding University athletic events; violations of University, Department of Intercollegiate Athletics, NCAA, or Sun Belt policies; and for conduct for which there are reasonable grounds to believe violate state or federal law, or constitute a breach of professional ethics, including inappropriate dress and/or intoxication.

9. The Georgia Southern Athletics Communications Office reserves the right to change this policy at any time.

GSEAGLES.COM

GSEagles.com is the official website for Georgia Southern University Athletics, partnering with SIDEARM Sports for feature-packed website with an easy-to-use interface. Features of the website include an all-access section with live streams and archives of Eagle games and features and interviews with coaches and players, calendar with all upcoming contests, one-touch links to social media, tickets, Athletic Foundation and online store.

A full suite of mobile features for fans using tablets and phones are included with the website. Additionally, live stats and video streams can all be accessed on Android, iOS and Windows phones.

"BLUE-WHITE WEEKLY" WEEKLY TELEVISION SHOW

An award-winning, half-hour television program featuring game highlights, commentary and special features, "Inside Georgia Southern Football" with Coach Tyson Summers is produced each week during the football season.

"Inside Georgia Southern Football" with Coach Tyson Summers is broadcast several times a week and is available on demand on the official site of GS Athletics at GSEagles.com. Schedule and channel information for the 2016 program will be announced at a later date.

"INSIDE GEORGIA SOUTHERN FOOTBALL" WEEKLY RADIO SHOW

Coach Tyson Summers and host Danny Reed meet each week with friends and fans in the live audience each to recap the Eagles' previous game, discuss the next opponent and answer questions from GS fans near and far. Send questions for Coach Summers via tweet to @GaSouthernRadio. More information on the 2016 show schedule will be announced at a later date.

EAGLES' GAMES ON TELEVISION, ONLINE

GS home games not picked up by network television will be available for viewing digitally on ESPN3. Game times and network choices will be announced as the season progresses.

COLLEGEPRESSBOX.COM

Collegepressbox.com is the official media web site for The Sun Belt Conference. Access and download weekly game notes, quotes, statistics, media guides and more for the conference and each of its 11 football-playing schools throughout the season.

Login information will be distributed to accredited media or you can apply for a password by sending an e-mail to password@collegepressbox.com.

ATHLETICS COMMUNICATIONS



BRYAN JOHNSTON, Assistant A.D., Athletics Communications Sport: Football Email: bjohnston@georgiasouthern.edu • Phone: 912-548-5448 Alma Mater: South Carolina ('99) • Hometown: Chesapeake, Va.

Quickly: Spent 16 years at Virginia Tech handling football, wrestling and softball for the Hokies ... Joined the GS staff in August 2015.



MARC GIGNAC, Associate Director, Athletics Communications Sports: Men's Basketball, Volleyball, Men's & Women's Golf Email: mgignac@georgiasouthern.edu • Phone: 912-548-5228 Alma Mater: North Carolina ('97) • Hometown: Charlotte, N.C. Quickly: Had a five-year tenure as the SID at Davidson College and a six-year stint as the director of athletic communications at Canisius College . . . Joined the GS staff in 2012.



AJ HENDERSON, Assistant Director, Athletics Communications Sports: Football #2, Rifle, Cross Country, Swimming & Diving, Baseball Email: ajhenderson@georgiasouthern.edu • Phone: 912-548-5071 Alma Mater: Florida State ('07) • Hometown: Emory, Va. Quickly: Had an 18-month stint at Presbyterian College, along with internships at the ACC and Appalachian State . . . Joined the GS staff in January, 2011.



MILLEDGE AUSTIN, Assistant Director, Athletics Communications Sports: Women's Basketball, Men's Soccer, Softball Email: maustin@georgiasouthern.edu • Phone: 912-548-1233 Alma Mater: USC Aiken ('09) • Hometown: Aiken, S.C. Quickly: Has had past stops at USC Aiken, University of North Georgia and Montana State University Billings ... Joined the GS staff in November 2015.



MAGGIE TYLER, Athletics Communications Assistant/Video Coordinator Sports: Women's Soccer, Track & Field, Men's & Women's Tennis **Email:** mtyler@georgiasouthern.edu • **Phone:** 912-548-0352 Alma Mater: Virginia Tech ('16) • Hometown: Poguoson, Va. **Quickly:** A first-team All-ACC and all-region pitcher for the Hokie softball team ... Gained broadcast experience with ESPN3, WSLS-TV and HokiesXtra ... Joined the GS staff in August 2016.

Physical Address 651 Fair Road, Room 1016 Dan J. Parrish, Sr. Building Statesboro, Georgia 30458

Mailing Address (USPS) Athletics Media Relations Office P.O. Box 8085 Statesboro, GA 30460

Mailing Address (UPS/FedEx) **GS Athletics Communications Office** 590 Herty Drive, Room 1125 Hanner Fieldhouse Statesboro, Georgia 30458











ATHLETIC DEPARTMENT PERSONNEL

ATHLETICS EXECUTIVE STAFF



TOM KLEINLEIN Director of Athletics



BRANDY CLOUSE Associate Athletic **Director for Sports** Medicine/SWA



JEFF BLYTHE Senior Associate Athletic Senior Associate Athletic **Director for Business** Operations



KEVIN BOSTIAN Director for Development



TRACY HAM Associate Athletic Director for Internal Operations



GLEEN HART Associate Athletic Director for Fan **Experience & Special Projects**



LARRY MAYS Associate Athletic Director for External Affairs



KEITH **ROUGHTON** Associate Athletic Director for Compliance and Eligibility



REGGIE **SIMPKINS** Director of Student-**Athlete Services**

FAMILIAR FACES



DAN **ADAMS** Director of Marketing



SHAYNE **BRINSON** inistrative Assistant



BUCK Business Manager



DR. CHRIS **GEYERMAN Faculty Athletics** Representative



TODD HENDRIX Assistant Equipment Manager



ROBERT KURBES Marketing **Graduate Assistant**



ROGER INMAN **Facilities Consultant**



JAKE **McBRIDE** Turf Manager



NICK **SCULL** Director of Athletic Facilities/Event Management



SID WASHINGTON Assistant to the Athletic Director



JEREMY YARBROUGH Turf Manager

GEORGIA SOUTHERN HEAD COACHES



MARK **BYINGTON** Men's Basketball



KELLY CARTER Cross Country/Track & Field



CARTER COLLINS Men's Golf



KIP DROWN Women's Basketball



BRIAN **DUNLEAVY** Men's Golf



RODNEY HENNON Baseball



SANDER KONING Men's Tennis



EMILY KUHFELD Women's Golf



BARRY MUNKASY



ANNIE **SMITH** Softball



MICHELE STANFORD Women's Tennis



TYSON SUMMERS Football



LAURA THOMAS Swimming & Diving



DUSTIN WOOD Volleyball

То Ве Men's Soccer







GEORGIA SOUTHERN 2016 SCHEDULE



Statesboro

301



SAVANNAH STATE SEPT. 3 STATESBORO @ NEW MEXICO STATE
OCT. 22
LAS CRUCES, N.M.





@ **SOUTH ALABAMA** SEPT. 10 MOBILE, ALA. APPALACHIAN STATE
THURS., OCT. 27
STATESBORO





UL MONROE SEPT. 17 STATESBORO

@ OLE MISS NOV. 5 OXFORD, MISS.





@ WESTERN MICHIGAN SEPT. 24 KALAMAZOO, MICH. UL LAFAYETTE THURS., NOV. 10 STATESBORO





@ ARKANSAS STATE WED., OCT. 5 JONESBORO, ARK. @ GEORGIA STATE NOV. 19 ATLANTA, GA.





@ GEORGIA TECH OCT. 15 ATLANTA, GA. **TROY**DEC. 3
STATESBORO



TICKETS: 1-800-GSU-WINS OR GSEAGLES.COM/TICKETS SUNBELT

