

European Journal of Management Issues


Volume 30(3), 2022, pp. 142-152

DOI: 10.15421/192213

Received: 20 May 2022 Revised: 10 July 2022 Accepted: 20 July 2022 Published: 25 August 2022

JEL Classification: M20, M30, M31

Analyzing Decision-Making Factors for Using Social Media: The Role of Trust and Information Sharing



M. Isti'anah[‡], U. Suhud^{‡‡}, O. Usman^{‡‡}

Purpose: This study is aimed at explaining the factors that influence a person to decide to use TikTok in the Jabodetabek (Jakarta-Bogor-Depok-Tangerang-Bekasi) area. This study also uses the variables of self-efficacy, utilitarian value, hedonic value, information sharing, trust, and decision-making.

Design/Method/Approach: Quantitative approaches and explanatory research are used in this study. Respondents were consumers who used the TikTok application in the Jabodetabek area to determine the number of samples. The present study uses non-probability sampling and convenience sampling techniques with 252 respondents. Data collection methods used questionnaires, and data were analyzed using Exploratory Factor Analysis (EFA) and the Structural Equation Modelling (SEM) method with the help of AMOS 24.

Findings: The findings of this study indicate that self-efficacy and hedonic value positively affect trust, and trust positively affects information sharing and decision-making. Nevertheless, the results of this study also explain that self-efficacy does not affect information sharing. The utilitarian value does not significantly affect trust, and information sharing does not affect decision-making.

Theoretical Implications: The study contributes to the existence literature on Social Media Use and Social Media Marketing especially about variables used in this study, wherein concludes that trust play an important role to use and activities of sharing information in social media.

Practical Implications: Social media service providers should focus on the influence of information sharing and decision-making in the TikTok application, namely trust. One example is making efforts to improve consumer trust by protecting the personal information which consumers provide on social networking sites and developing the TikTok application as advertising for business. This study can be used as a reference for advertisers when choosing advertising media in the TikTok application because hedonic values influence trust in the TikTok application. Advertisers are advised to promote products by providing hedonic value, such as TikTok dance.

Originality/Value: The use of the TikTok application is a trend that is currently popular. We tried to perform this research by using a dependent variable of decision-making that is not easy to find and is used in marketing studies.

Research Limitations/Future Research: For further research, it is recommended to modify the model using factors other than those used in this study, use similar research objects other than the TikTok application, with a broader scope of the study location.

†Maulida Isti'anah, Master Student, Faculty of Economics, State University of Jakarta, Indonesia e-mail: Maulidalstianah_1708820028@mhs.unj.ac.id, https://orcid.org/0000-0003-3327-1424

#Usep Suhud,

Professor, Lecturer, Faculty of Economics, State University of Jakarta, Indonesia e-mail: usuhud@unj.ac.id, https://orgid.org/0000-0000-1788-0727

https://orcid.org/0000-0002-1728-0737

#Osly Usman,

Doctor, Lecturer, Faculty of Economics, State University of Jakarta, Indonesia e-mail: oslyusman@unj.ac.id,

https://orcid.org/0000-0002-0943-5006

Paper type: Empirical

Keywords: Decision-Making, Hedonic Value, Information Sharing, Self-Efficacy, Trust, Social Media, Utilitarian Value.

Reference to this paper should be made as follows:

Isti'anah, M., Suhud, U., & Usman, O. (2022). Analyzing Decision-Making Factors for Using Social Media: the Role of Trust and Information Sharing. European Journal of Management Issues, 30(3), 142-152. doi:10.15421/192213.





Аналіз факторів прийняття рішень щодо використання соціальних мереж: роль довіри та обміну інформацією

Мауліда Істіана[‡], Усеп Сухуд[‡], Ослі Усман[‡]

 † Державний університет Джакарти, Індонезія

Мета роботи: Це дослідження спрямоване на пояснення факторів, які впливають на прийняття рішення про використання TikTok в регіоні Джабодетабек (Джакарта-Богор-Депок-Тангеранг-Бекасі). У цьому дослідженні також використовуються змінні самоефективності, утилітарної цінності, гедоністичної цінності, обміну інформацією, довіри та прийняття рішень.

Дизайн / Метод / Підхід дослідження: Це дослідження спрямоване на пояснення факторів, які впливають на прийняття рішення про використання TikTok в регіоні Джабодетабек. У цьому дослідженні також використовуються змінні самоефективності, утилітарної цінності, гедоністичної цінності, обміну інформацією, довіри та прийняття рішень.

Результати дослідження: Результати цього дослідження вказують на те, що самоефективність та гедоністичні цінності позитивно впливають на довіру, а довіра позитивно впливає на обмін інформацією та прийняття рішень. Разом з тим, результати дослідження також пояснюють, що самоефективність не впливає на обмін інформацією. Утилітарна цінність суттєво не впливає на довіру, а обмін інформацією не впливає на прийняття рішень.

Теоретична цінність дослідження: Дослідження робить внесок в існуючу літературу щодо використання соціальних медіа та маркетингу соціальних медіа, особливо щодо змінних, використаних у цьому дослідженні, і робить висновок, що довіра відіграє важливу роль у використанні та діяльності з обміну інформацією в соціальних медіа.

Практична цінність дослідження: Постачальникам послуг соціальних мереж слід зосередити увагу на впливі на обмін інформацією та прийняття рішень у додатку ТікТок, а саме на довірі. Одним із прикладів є докладання зусиль для підвищення довіри споживачів шляхом захисту особистої інформації, яку споживачі надають у соціальних мережах, а також розвиток додатку ТікТок як реклами для бізнесу. Дане дослідження може бути використано як орієнтир для рекламодавців при виборі рекламних носіїв у додатку ТікТок, оскільки гедоністичні цінності впливають на довіру до додатку ТікТок. Рекламодавцям рекомендується просувати товари, надаючи їм гедоністичну цінність, наприклад, танець ТікТок.

Оригінальність / Цінність дослідження: Використання додатку ТікТок - це тренд, який наразі є популярним. Ми спробували провести це дослідження, використовуючи залежну змінну прийняття рішень, яку нелегко знайти і яка використовується в маркетингових дослідженнях.

Обмеження дослідження / Майбутні дослідження: Для подальших досліджень рекомендується модифікувати модель з використанням факторів, відмінних від тих, що були використані в даному дослідженні, використовувати аналогічні об'єкти дослідження, відмінні від додатку TikTok, з більш широким охопленням локації дослідження.

Тип статті: Емпіричний

Ключові слова: прийняття рішень, гедоністична цінність, обмін інформацією, самоефективність, довіра, соціальні мережі, утилітарна цінність.





1. Introduction

he development of the world of technology and information is rising rapidly from year to year, making the internet a communication tool in great demand by the public. Therefore, there has been a shift in conventional communication to modern and all-digital. According to research results from the HootSuite site and marketing agency named We Are Social entitled "Digital 2021: Global Overview Reports" in January 2021, users who are active on social media in Indonesia will reach 170 million people (Kemp, 2021).

One of the most popular social media worldwide is TikTok. On September 27, 2021, through its official page, TikTok announced that TikTok had reached a billion monthly active users globally (*TikTok*, 2021). A survey by Sensor Tower (2021) showed that TikTok is the most downloaded non-gaming application globally in June 2021, with over 65 million installations. The country with the largest number of TikTok installations is China at 13%, followed by Indonesia at 12%.

The rapid growth of the number of TikTok users attracted our attention as a focal point for this study and examples of users of social networking sites in general. These findings are expected to provide beneficial insights into understanding users' motives for making decisions to use social media. Understanding decision-making to use social media is essential in both academia and industry.

The TikTok application is not only used for fun or entertainment but can also be used to promote, sell, and advertise products or services. In marketing, online social platforms are becoming a tool used to advertise and promote products and services simply, cheaply, and continuously (*Breitsohl et al.*, 2015). According to the analysis by *The Content Factory*, the average organization spends between \$200 and \$350 daily on social media marketing. This works to between \$6,000 and \$10,500 per month or between \$72,000 and \$126,000 per year (*Yormark*, 2021). Previous studies have found some interesting points, i.e., information or content shared through social media could influence consumer opinions and behaviour (*Stephen*, 2016). Fifty-two per cent of social media marketers believe social media positively influences their company's revenue and sales (*Reno*, 2021).

Variable information sharing is a predictor that affects decision-making. According to Wasko and Faraj (2000), an essential element in social media is receiving and disseminating information, where social media has characteristics that support information-sharing activities. So that the increasing use of social media makes it a strong source of information, and information-sharing activities on social media are things that social media users pay attention to in determining the chosen social media platform. Moreover, trust is a predictor in determining information sharing and decision-making. Ulusu et al. (2011) postulated that trust is one of the main factors that affects the intensity of activities on social media and the intensity of information-sharing activities (Dwyer et al., 2007). When a consumer uses a product, the high level of trust the consumers have in the product or service is a valuable thing that must be considered.

When users trust a social media platform, they tend to share information and develop new relationships. This is because trust helps users reduce their perception of risk when dealing with other social media platforms (*Van der Heijden et al., 2003*). Such trust in a social media platform could make them more comfortable sharing their personal information. In general, the higher users' trust in a social media platform, the more their willingness to share information on that social media to meet their needs.

The determinant predictor of trust and information sharing is self-efficacy. According to Chen and Cheng (2019), users' psychological features, namely self-efficacy, can improve trust in the Facebook social media platform. Also, Kim et al. (2015) proved that there is a personal factor, namely self-efficacy, that can affect information

sharing on social media. In information technology, self-efficacy is considered a determinant of individual behaviour and performance. Following the statements put forward by *Compeau* and Higgins (1995), self-efficacy is shown to understand an individual's behaviour towards newly received information technology. Meanwhile, self-efficacy is shown to understand individual behaviour towards newly received information technology. Self-efficacy is related to the belief that we can take the expected action. Social media users who can influence situations and can use their skills well will improve trust and make users want to share information on social media.

Determining consumer trust in hedonic products and utilitarian value is a factor. *Lee et al.* (2015) mentioned that hedonic and utilitarian values are factors in fostering users' trust on social media platforms. *Blythe and Martin* (2019) stated that Hedonic value is related to the fulfilment of pleasure or aesthetic aspects of a product where social media is a fun-oriented information system and the causes that influence a person's use are related to the pleasure he/she feels. Meanwhile, utilitarian value is when consumers' consumption is related to the function possessed by the product or service (*Voss et al.*, 2003). The TikTok application provides several functional services, such as the ability to upload videos that offer various video editing features that can hone users' creativity. Consumers could evaluate the functional dimensions they obtained.

Several researchers have studied decision-making. Most marketing, however, uses a purchase decision approach, such as the research conducted by *Prasad et al.* (2017) in India, *Farmia* (2017) in Indonesia, and also with a buying decision approach by *Zolait et al.* (2018) in Bahrain and *Kitthandeachaorn* (2016) in Thailand. By far, the study on decision-making to use social media is still arduous to find, unlike previous studies. We used TikTok as the object of the current research. The present research was performed in Indonesia, using a dependent variable of decision-making to use Tiktok to operate.

2. Theoretical Background

2.1. Decision-Making

ecision-making is the study based on the value of a person's preference in identifying and choosing alternatives to make decisions (Davidaviciene et al., 2020). Colquitt et al. (2011) declared that decision-making refers to the process of generating and choosing from a set of alternatives to solve a problem. It means that something cannot be categorized as decision-making without alternative options. Wang and Ruhe (2007) stated that decision-making is selecting which option is preferred or an action from a set of alternatives based on the benchmark or strategy given. According to Sadovykh et al. (2015), there are five decision-making styles, i.e., rational, intuitive, dependent, avoidant, and spontaneous.

2.2. Information Sharing

onds-Raacke and Raacke (2010) defined information sharing as the extent to which a person has access to data from each other that is considered a common interest and benefit. Wu et al. (2015) explained that knowledge-sharing activities on social media in general also apply to information-sharing activities, such as when someone searches for information by sending messages on social media and then answering and sharing on social media.

Previous researchers have examined the effect of information sharing on decision-making (He et al., 2008; Xiao et al., 2016; Durmuş, 2019; Yoo et al., 2019; Davidaviciene et al., 2020). For example, David (2020) studied the factors that influence decision-making. With their research in the United Arab Emirates that involved virtual teams, they found that information sharing affects





decision-making. The following final hypothesis has been formulated based on previous studies.

H7: Information sharing positively affects decision-making when using TikTok.

2.3. Trust

organ and Hunt (1994) defined trust as a party with confidence that the exchange partner has reliability and integrity. In virtual communities, trust is essential for exchanging information between fellow members and tends to rely on shared values and effective communication (Cyr et al., 2007). Gefen and Straub (2000) explained that trust on a website proves it can encourage the use of the website. The initial trust on the online site leads to the belief that the site can be useful.

Previous researchers have studied the effect of trust on decision-making. (*Gao* et al., 2005; Fadhilla & Farmania, 2017; Prasad et al., 2017; Vongurai et al., 2018; Davidaviciene et al., 2020). For example, Prasad et al. (2017) researched the factors influencing purchase decisions made in India involving online shopping consumers, and one of their research results is that trust affects purchase decisions. Based on those studies, the following hypothesis has been formulated:

H6: Trust positively affects decision-making when using TikTok.

Numerous researchers have studied the effect of trust on information sharing (Salehan et al., 2013; Chinje & Chinomona, 2015, 2018; Gupta & Dhami, 2015). Chinje and Chinomona (2015) found that trust affects information sharing. They researched the factors that affect firm performance conducted in Gauteng, South Africa, involving consumers who use social media. Thus, based on those studies, the following hypothesis has been formulated:

H5: Trust positively affects information sharing when using TikTok.

2.4. Hedonic Value

ccording to Overby and Lee (2006), hedonic value is defined as a consumer's overall evaluation of benefits and costs of experience. In addition to that, Helander and Khalid (2005) stated that hedonic value could be obtained through individuals' emotional responses to users' behaviours and experiences with certain behaviours. Next, Micu et al. (2019) stated that there are three emotional responses that represent hedonic value, i.e., happiness, pleasure, and enjoyment. Sledgianowski and Kulviwat (2009) showed that social networking sites are pleasure-oriented information systems that are used to acquire joy and satisfaction for their users.

Previous researchers have investigated the effect of hedonic value on trust (Hanzaee & Andervazh, 2012; Lee et al., 2015; Mosunmola et al., 2018, 2019; Olivier & Terblanche, 2016; Wongkitrungrueng & Assarut, 2020). For example, Wongkitrungrueng and Assarut (2020) researched the factors influencing customer engagement in Thailand by involving consumers who watched a live Facebook video selling fashion products, and they proved that hedonic value affects trust. Based on those studies, the following hypothesis has been formulated:

H4: Hedonic value positively affects trust when using TikTok.

2.5. Utilitarian Value

tilitarian value is defined as a consumer's overall evaluation of functional benefits and costs (Overby & Lee, 2006). Ryu et al. (2010) stated that utilitarian products are described as when consumers consume being goal-oriented, which is driven by a desire to meet basic needs or to complete functional tasks. Practical value is based on functions, indicating that the user can complete specific tasks, for example, with the help of mobile internet services (Kim et al., 2007).

Previous researchers have studied the effect of utilitarian value on trust (Dastan & Gecti, 2014; Lee et al., 2015; Mosunmola et al., 2018;

Olivier & Terblanche, 2016; Wongkitrungrueng & Assarut, 2020). For example, Lee et al. (2015) studied the factors influencing continuing intention in South Korea by involving Facebook consumers. One of their findings is that utilitarian values affect trust. Based on those studies, the third hypothesis has been formulated as follows:

H3: Utilitarian value positively affects trust when using TikTok.

2.6. Self-efficacy

andura (1997) argued that self-efficacy is an individual's belief in a person's ability to organize and perform actions to achieve something he/she wants. According to Lippke (2009), self-efficacy is a significant connecting factor that dramatically impacts the hope that changes in a person's behaviour will be. Next, Pavlou and Fygenson (2006) explained that self-efficacy is the belief that a person can use technology.

Previous researchers have examined the effect of self-efficacy on information sharing (Kim et al., 2015; Shang et al., 2017; Yahayaa et al., 2018). For example, Cheng and Chen (2020) investigated the factors affecting the intensity of Facebook use by involving Facebook users in the United States. The study's result showed that self-efficacy positively affects trust. Guided by these prior studies, the following hypothesis has been formulated:

H2: Self-efficacy positively affects trust when using TikTok.

Previous researchers have studied the effect of self-efficacy on information sharing (Kim et al., 2015; Shang et al., 2017; Yahayaa et al., 2018). For example, Kim et al. (2015) researched the factors influencing information-sharing behaviour by involving consumers using Facebook, Twitter, Google+, Instagram, and LinkedIn in the United States. One of their findings is that information self-efficacy affects information sharing. Guided by these previous studies, the following hypothesis has been formulated:

H1: Self-efficacy positively affects information sharing when using

3. Research and Methodology

3.1. Conceptual Framework of the Research

ased on the background and formulation of the problem, a theoretical framework has been established in this study (Fig. 1).

This study used quantitative methods with explanatory research types and quantitative approaches by using survey and technical SEM data analysis (Structural Equation Modelling).

3.2. Participants, Data, and Methods

he sample in this study was Tiktok application consumers living in the Jabodetabek area who have prior experience in spreading information through the TikTok application (at least once). Non-probability with convenience sampling as a technique to select models was employed in this current study. The number of samples taken in this population was estimated at 252 samples by considering the number of samples in the previous studies by *Prasad* (2017). The data collection techniques used questionnaires distributed through Microsoft 365. At first, there were a total of 311 respondents, but only 252 were eligible to participate. The spread of the questionnaire to the respondents was accomplished for about two weeks in January 2022.

3.3. Data Analysis

n this study, the Exploratory Factor Analysis (EFA) technique was utilized to find out the validity level of each indicator, while reliability tests using Cronbach's alpha values were executed with the help of SPSS 25 software. The data analysis method in the analysis used SEM (Structural Equation Modelling) techniques with the help of AMOS 24 application software.





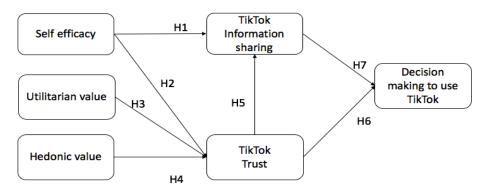


Figure 1: Theoretical Framework of Research

Source: developed by the author

3.4. Measurements

he indicators for measuring the six variables in the study were padopted from several previous studies. The variable indicator of self-efficacy was adapted from Choi and Park (2020) and Hu et al. (2018), and it consisted of six needles. The variable utilitarian value adapted from Ashraf et al. (2019) consisted of six hands. The variable hedonic value was measured through six indicators from Ashraf et al. (2019) and Kim and Hyun (2019). Variable information sharing was measured through five indicators from Chinje and Chinomona (2015). Variable trust was measured through six indicators from Lee et al. (2015) and Chen and Cheng (2019). Meanwhile, the decision-making indicator was adapted from Sadovykh et al. (2015), and it consisted of six hands. The present study used a Likert scale of 6 points to avoid the existence of a middle value or zero points in the research scale. According to Kulas and Stachowski (2009), respondents tend to choose the middle level of the scale when they are in doubt, do not understand the statement, their answers are conditional, or they have a neutral $% \left(1\right) =\left(1\right) \left(1\right) +\left(1\right) \left(1\right) \left(1\right) +\left(1\right) \left(1\right) \left(1\right) \left(1\right) +\left(1\right) \left(1\right) \left($ attitude.

4. Results

f all the 252 respondents who participated in this study, 94 of them (37.3%) are men, and the other 153 people (62.7%) are women. This indicates that the respondents who are users of the TikTok application are dominated by women. Based on age at the time of the study, most of the respondents in the present study were at the age of 21-24, which are 134 people (53.2%). The rest of the respondents were at the age of 17-20, 25-29, 30-34, 35-39, and 40-44 with the number of 55 people (21.8%), 34 people (13.5%), 15 people (6%), 8 people (3.2%), and 5 people (2.4%), respectively.

According to the latest level of education at the time of the study, most of the respondents got a senior high school education, i.e., 135 people (55.6%). The remains of the respondents had an undergraduate degree, diploma, under a senior high school education, and a master's /doctoral degree with the number of 64 people (25.4%), 29 people (11.5%), 22 people (8.7%), and 2 people (0.8%), respectively.

Based on employment status at the time of the study, most of the respondents were not working yet, i.e., 129 people (51.2%). The rest of the respondents were working, had their own business, and were unemployed, with the number of 86 people (34.1%), 22 people (8.7%), and 15 people (6%), respectively. Meanwhile, according to marital status at the time of the study, most of the respondents were unmarried, i.e., 207 people (82.1%). The remaining respondents who were married, divorced/separated, and so did respondents with spouses were died are 39 people (15%), 3 people (1.2%), and 3 people (1.2%).

In this study, a validity test was carried out using factor analysis (Exploratory Factor Analysis) to look at a group of items based on

their similarity where the things had a high correlation. A sample of 200 conditions specified by an indicator can be valid, with the minimum loading factor number in the EFA being .40 (*Hair et al.*, 2018). To ensure the accuracy and consistency of an instrument's measurements over time, a reliability test was conducted with the standard Cronbach Alpha value > .60 (*Sekaran & Bougie*, 2016). The results can be seen in the following table (*Tab.* 1).

Items with low factor loading values (DM4) and indicators that cannot be grouped or cross-loading (IS2) were dropped during the analysis. Furthermore, according to the study's results, two components make up utilitarian value, but the utilitarian value dimension 2 is unreliable. It does not meet the requirements because it is below .60 (namely UV1 and UV2, and they were also dropped during the analysis).

After a validity test through Exploratory Factor Analysis and reliability was carried out, the subsequent step was to test the validity through Confirmatory Factor Analysis (CFA) using AMOS 24 (Fig. 2).

Fig. 2 demonstrates that the error estimate value indicates symptoms of a Heywood case in one of the standardized regression weight values that should be < 1. According to Haryono and Wardoyo (2015), a way to overcome a Heywood case is by creating a model construct for those containing the term error value. Therefore, we agree on the relationship between trust and information sharing and self-efficacy and information sharing.

Based on Fig. 3 above, all standardized regression estimation values have shown the estimated value of < 1, meaning that the model is final and no longer contains a Heywood case. This also indicates that the Structural Equation Model that has been modified fits seven criteria or meets the goodness of fit requirements so that the model is declared feasible and can be analysed further. The results of the model can be seen in the following table (Tab. 2).

Table 2: SEM Model Accuracy Measures

Goodness Of-Fit (GOF) Index	Cut of Value	Analysis Result	Evaluation Model
X²-Chi-squarey	Expected small	89.210	Fit
Sig Probability	≥.05	.051	Fit
RMSEA	≥.08	.034	Fit
GFI	≥.90	.952	Fit
AGFI	≥.90	.927	Fit
CMIN/DF	≤ 2.00	1.293	Fit
TLI	≥ .95	.976	Fit
CFI	≥ .95	.982	Fit

Source: Research results, 2022





Table 1: EFA Test Results and Reliability

	Item	Factor Loadings	Cronbach's Alpha		
	Self-Efficacy				
SE1	I am confident when I play TikTok	.816			
SE ₂	I can play TikTok without the help of others	.612			
SE ₃	I don't have much difficulty when playing TikTok.	.724	.837		
SE4	I can solve problems if they arise when I play TikTok.	.756	.03/		
SE ₅	If I am in trouble problem playing TikTok, I can usually think of a solution	.774			
SE6	It is easy for me to stick to my aims and accomplish my goals when playing TikTok	.776			
	Utilitarian Value				
UV3	I was always satisfied playing TikTok and I never had to use other social media for communication purposes.	.786			
UV4	By playing TikTok, I could get what I really needed.	.865	.828		
UV5	By playing TikTok, I accomplish just what I wanted to.	.845			
UV6	While playing TikTok, I found just everything, I was looking for.	.791			
	Hedonic Value				
HV1	I have fun interacting when playing TikTok.	.757			
HV2	Playing TikTok gives me a lot of enjoyment.	·757			
HV3	I enjoy playing TikTok.	.786	.828		
HV4	Playing TikTok is very exciting to me.	.767			
HV5	TikTok helps me to get access a lot of interesting posts	.639			
HV6	It is a pleasure to search for my interest areas with Playing TikTok in my spare time.	.709			
	Information sharing				
IS ₁	The use of TikTok information sharing is good	.720			
IS ₃	The use of TikTok information sharing is an enjoyable experience.	.796	.828		
IS4	The use of TikTok information sharing is valuable to me.	.714	.020		
IS5	The use of TikTok information sharing in business is a wise move.	.732			
	Trust				
TS1	TikTok has high integrity.	.657			
TS ₂	TikTok is a competent and knowledgeable service.	.628			
TS ₃	TikTok can be trusted at all times.	.632	.774		
TS4	TikTok can be relied on to keep its promises to stakeholders like me.	.772	-771		
TS5	I feel very confident about TikTok's capabilities	.766			
TS6	I believe that TikTok treats stakeholders like me fairly	.682			
	Decision making				
DM1	I double-check my information sources to be sure I have the right facts before making decisions to play TikTok.	.536			
DM ₂	When I make decisions to play TikTok, I tend to rely on my intuition.	.720			
DM ₃	When making a decision to play TikTok, I consider various options in terms of a specified goal.	.654	.728		
DM5	I make quick decisions. To play TikTok.	.788			
DM6	If I have the support of others, it is easier for me to make important decisions to play TikTok.	.740			

Source: Research results, 2022

To test the hypothesis, we used AMOS 24. The decision-making hypothesis test compared the critical ratio (C.R) of 1.96 and probability with the level of significance with a value of .05. The results of the hypothesis test (a total of seven) were tested. The results showed four accepted hypotheses, namely H1, H4, H5, and H7, while other ideas were rejected. The results can be seen in the following table (*Tab.* 3).

5. Methodology

5.1. The Influence of Self-Efficacy on Information Sharing

1: Self-efficacy has a positive effect on information sharing when using TikTok. It is indicated by a probability value (sig) below 5%, which is .000, and a critical ratio (C.R) value above 1.96 which is 8.544. This study's results align with the earlier studies by Kim et al. (2015) and Shang et al. (2017), which revealed the influence of self-efficacy on information sharing. Thus, the H1 hypothesis was proven in this analysis.

5.2. The Influence of Self-Efficacy on Trust

2: Self-efficacy does not positively affect users' trust when using TikTok. It is indicated by a probability value (sig) above 5%, which is .183, and a critical ratio (C.R) value below 1.96 is 1.331. This study's results do not match the results of the previous

study by Kim et al. (2009) and Cheng and Chen (2020). Nevertheless, this study's results are in alignment with the earlier study by Sharif and Raza (2017), who found that there is no effect of self-efficacy on users' trust. Thus, the H2 hypothesis was not proven in this analysis. This may be associated with users' confidence in the TikTok application and could also be influenced by outside (social) things that can affect users' trust in the TikTok application, such as news about the TikTok application. It does not come from the confidence that exists in TikTok users.

5.3. The Influence of Utilitarian Value on Trust

3: Utilitarian value does not positively affect users' trust when using TikTok. It is indicated by a probability value (sig) above 5%, which is .454, and a critical ratio (C.R) below 1.96 is .749. It is not in alignment with Lee et al. (2015) and Mosunmola et al. (2019), who stated the influence of utilitarian value on trust. However, the study's results are in line with the previous research by Achmad et al. (2020), which displayed the absence of a practical value in trust. Thus, the H3 hypothesis was not proven in this analysis. This may be associated with the majority of the respondents aged 21-24, whereas 55% of them prioritize enjoyment and pleasure when using TikTok as the application offers a lot of entertaining content. So, the benefits are not the main thing that TikTok users desire to trust the application.



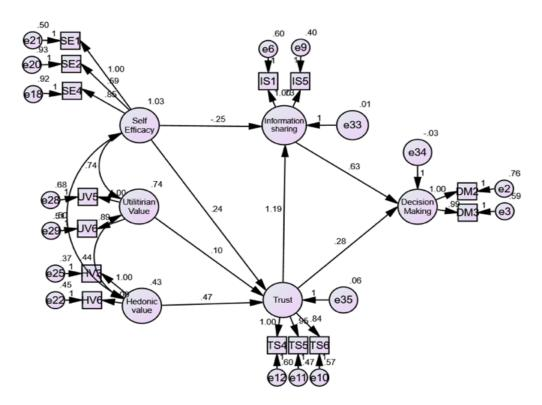


Figure 2: Structural Model after Dropping

Source: Research results, 2022

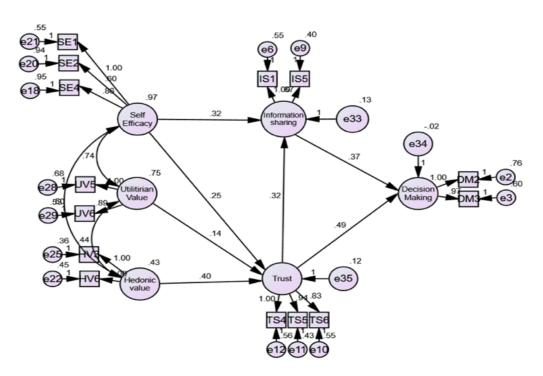


Figure 3: Structural Models after Heywood Case Resolved

Source: Research results, 2022

5.4. The Influence of Hedonic Value on Trust

4: Hedonic value positively affects users' trust when using TikTok. It is indicated by a probability value (sig) below 5%, which is .034, and a critical ratio (C.R) value above 1.96 of 2.120. The study's results are in line with the results of the

previous research by *Lee et al.* (2015) and *Hanzaee and Andervazh* (2012), which showed that hedonic value has a positive effect on users' trust. Thus, the *H4* hypothesis is evident in this analysis.



Table 3: Conclusions of Research Hypothesis Testing Results

Hypothesis Result	Path			C.R	Р	Result
H1	Self-Efficacy	>	Information Sharing	8.544	***	Accepted
H2	Self-Efficacy	>	Trust	1.331	.183	Rejected
Н3	Utilitarian Value	>	Trust	.749	.454	Rejected
H4	Hedonic Value	>	Trust	2.120	.034	Accepted
H5	Trust	>	Information Sharing	8.544	***	Accepted
Н6	Information Sharing	>	Decision Making	1.732	.083	Rejected
H7	Trust	>	Decision Making	2.705	.007	Accepted

Source: Research results, 2022

5.5. The Influence of Trust on Information Sharing

5: Trust positively affects information sharing when using TikTok. It is shown by a probability value (sig) below 5%, which is 0.000, and a critical ratio (C.R) value above 1.96 of 8.544. The study's results align with the results of the earlier research by Chinje and Chinomona (2018) and Salehan et al. (2013), which revealed that trust positively affects information sharing. Hence, the H5 hypothesis is evident in this analysis.

5.6. The Influence of Information Sharing on Decision-Making

6: Information sharing does not have a positive effect on decision-making when using TikTok. It is indicated by a probability value (sig) above 5%, which is .083, and a critical ratio (C.R) value below 1.96 of 1.732. The results of this study do not match the results of the previous research by Davidaviciene et al. (2020) and Yoo et al. (2019), which confirmed the influence of information sharing on decision-making. Nevertheless, the study's results align with the earlier research by Fadhila & Tricahyono (2020) that stated the absence of influence from information sharing on decision-making. Hence, it can be said that the H6 hypothesis was not proven in this analysis. This is because the information shared in the TikTok application does not always match what the user wants. TikTok recommends a video according to its algorithm on the main page of TikTok or "For Your Page", which is not necessarily desired by its users.

5.7. The Influence of Trust on Decision-Making

7: Trust has a positive effect on decision-making when using TikTok. It is indicated by a probability value (sig) below 5%, which is 0.007, and a critical ratio (C.R) value above 1.96 of 2.705. This study is in alignment with the prior research by Davidaviciene et al. (2020) and Gao et al. (2005), which stated the influence of trust on decision-making. Therefore, the H7 hypothesis was proven in this analysis.

6. Conclusion

ased on the study's results, it can be concluded that the results of the hypothesis are very diverse. The first hypothesis is that self-efficacy positively affects the information sharing of users when using TikTok. The higher person's trust in using the TikTok application, the more the person will share information in the TikTok application. The second hypothesis is that self-efficacy does not affect users' trust when using TikTok. A person's belief in using the TikTok application does not necessarily influence him or her to believe in it.

The third hypothesis is that utilitarian value does not affect users' trust when using TikTok. The benefits offered by TikTok are not the main thing that TikTok users want, and the benefits cannot affect users' trust in the application. The fourth hypothesis is that hedonic value positively affects users' trust when using TikTok. Hedonic value aspects, such as happiness, pleasure, and enjoyment through

users' experience when playing TikTok, could improve users' trust in the TikTok application.

The fifth hypothesis is that trust positively affects information sharing using TikTok. The higher the level of trust that users of the TikTok application have, the higher their willingness to share information in the TikTok application, especially in business. The sixth hypothesis is that information sharing does not affect decision-making when using TikTok. Information sharing that someone does in the TikTok application does not result in users deciding to use TikTok. Meanwhile, the seventh hypothesis is that trust positively affects decision-making when using TikTok. The higher the level of trust that a TikTok application user has, the higher the tendency of that user to decide to use the TikTok application.

Based on the research results, social media service providers should focus on the influence of information sharing and decision-making in the TikTok application, namely trust. One example is making efforts to improve consumer confidence by protecting the personal information that consumers provide. Also, the research result indicated that the information sharing indicator "the use of TikTok for business is a wise step" obtained the highest average score. This implies that TikTok could improve and develop its application so that it is not only used for entertainment but could also be used as an advertising medium for business. The indicator "I double-check the sources of information I get to make sure that the information I have is correct, before making a decision to play TikTok" obtained the highest average score. This shows that respondents in this study are dominated by a "rational" decision-making style.

The research results of the present study are expected to be used as a reference for advertisers when choosing advertising media in the TikTok application, as hedonic values influence trust in the TikTok application. Advertisers are advised to promote products by providing hedonic value, such as TikTok dance.

For further research, it is recommended to:

- a. Modify the model using factors other than those used in this study, such as similarity, perceived ease of use, and others.
- b.Use similar research objects but other than the TikTok application, such as Instagram, Twitter, Facebook, and others.
- c. Include a broader scope of the study location. For instance, the study's location is not only in the Jabodetabek area but can be expanded to other areas, such as other major cities on the island of Java.

7. Funding

 $\langle \mathbf{T} \rangle^{\mathsf{l}}$

his study received no specific financial support.

8. Competing interests



he authors declare that they have no competing interests.





References

- Achmad, G. N., Hudayah, S., & Ilmi, Z. (2020). The influence of hedonic value and utilitarian value on brand trust and loyalty. International Journal of Economics, Business and Accounting Research (IJEBAR), 4(03), 62–70. Retrieved from https://www.jurnal.stie-aas.ac.id/index.php/IJEBAR/article/view/1287/707.
- Ashraf, R. U., Hou, F., & Ahmad, W. (2019). Understanding continuance intention to use social media in China: The roles of personality drivers, hedonic value, and utilitarian value. International Journal of Human–Computer Interaction, 35(13), 1216–1228. doi:10.1080/10447318.2018.1519145.
- Bandura, A. (1997). Theoretical perspectives. In Self-efficacy: The exercise of control (pp. 1–35). W. H. Freeman and Company:
- Blythe, J., & Martin, J. (2019). Essentials of marketing (7th ed.).
 Pearson UK.
- Bonds-Raacke, J., & Raacke, J. (2010). MySpace and Facebook: Identifying dimensions of uses and gratifications for friend networking sites. *Individual Differences Research, 8*(1), 27–33. Retrieved from https://citeseerx.ist.psu.edu/viewdoc/download?doi=10.1.1.453 .8866&rep=rep1&type=pdf.
- Breitsohl, J., Kunz, W. H., & Dowell, D. (2015). Does the host match the content? A taxonomical update on online consumption communities. *Journal of Marketing Management*, 31(9–10), 1040–1064. doi:10.1080/0267257X.2015.1036102.
- Chen, Z. F., & Cheng, Y. (2019). Consumer response to fake news about brands on social media: the effects of self-efficacy, media trust, and persuasion knowledge on brand trust. *Journal of Product & Brand Management*, 29(2), 188–198. doi:10.1108/JPBM-12-2018-2145.
- Cheng, Y., & Chen, Z. F. (2020). Encountering misinformation online: antecedents of trust and distrust and their impact on the intensity of Facebook use. *Online Information Review*, 45(2), 372–388. doi:10.1108/OIR-04-2020-0130.
- Chinje, N., & Chinomona, R. (2015). Digital natives and information sharing on social media platforms: implications for managers. Journal of Contemporary Management, 12(1), 795–814. doi:10520/EJC178601.
- Chinje, N., & Chinomona, R. (2018). The Influence of Trust and Ease of Use of Social Media Platforms on South Africa's Generation Y Social Media Use Intention and Information Sharing. In Social Media Marketing (pp. 93–112). Springer Singapore. doi:10.1007/978-981-10-5323-8_7.
- Choi, Y.-J., & Park, J.-W. (2020). Investigating factors influencing the behavioral intention of online duty-free shop users. Sustainability, 12(17), 7108. doi:10.3390/su12177108.
- Colquitt, J., Lepine, J. A., & Wesson, M. J. (2011). Organizational behavior: Improving performance and commitment in the workplace (2nd ed.). McGraw-Hill Education: New York.
- Compeau, D. R., & Higgins, C. A. (1995). Computer self-efficacy: Development of a measure and Initial test. *MIS Quarterly*, 19(2), 189–211. doi:10.2307/249688.
- Cyr, D., Hassanein, K., Head, M., & Ivanov, A. (2007). The role of social presence in establishing loyalty in e-service environments. *Interacting with Computers*, 19(1), 43–56. doi:10.1016/j.intcom.2006.07.010.
- Dastan, I., & Gecti, F. (2014). Relationships among utilitarian and hedonic values, brand affect and brand trust in the smartphone industry. *Journal of Management Research*, 6(2), 124–139. doi:10.5296/jmr.v6i2.5261.

- Davidaviciene, V., Majzoub, K. Al, & Meidute-Kavaliauskiene, I. (2020). Factors affecting decision-making processes in virtual teams in the UAE. Information, 11(10), 490. doi:10.3390/info11100490.
- Durmuş, İ. (2019). The effect of internet advertisements on the purchasing decision of the today consumers. Yüzüncü Yıl Üniversitesi Sosyal Bilimler Enstitüsü Dergisi, (45), 231-252. Retrieved from https://dergipark.org.tr/en/pub/yyusbed/issue/49191/628002.
- Dwyer, C., Hiltz, S., & Passerini, K. (2007). Trust and privacy concern within social networking sites: A comparison of Facebook and MySpace. Americas Conference on Information Systems (AMCIS) 2007 Proceedings, 339. Retrieved from https://aisel.aisnet.org/amcis2007/339.
- Fadhila, M. R., & Tricahyono, D. (2020). Analisis Pengaruh Information Sharing Dan Consumer Knowledge Terhadap Purchase Decision Yang Dimediasi Oleh Brand Trust Pada Pengguna Smartphone Vivo Di Kota Bandung. eProceedings of Management, 7(2), 2072–2085. Retrieved from https://openlibrarypublications.telkomuniversity.ac.id/index.php/management/article/view/12056/11880.
- Fadhilla, F., & Farmania, A. (2017). E-commerce in Indonesia: Purchasing decision of shopping online. Proceedings of the 2017 International Conference on E-Business and Internet, 60–64. doi:10.1145/3092027.3092043.
- Farmia (2017). Smještaj konja. Retrieved June 23, 2017 from https://farmia.rs/blog/smestaj-konja/.
- Gao, T., Sirgy, M. J., & Bird, M. M. (2005). Reducing buyer decision-making uncertainty in organizational purchasing: Can supplier trust, commitment, and dependence help? *Journal of Business Research*, 58(4), 397–405. doi:10.1016/S0148-2963(03)00137-1.
- Gefen, D., & Straub, D. (2000). The relative importance of perceived ease of use in IS adoption: A study of e-commerce adoption. *Journal of the Association for Information Systems*, 1(1), 1–30. doi:10.17705/1jais.00008.
- Gupta, A., & Dhami, A. (2015). Measuring the impact of security, trust and privacy in information sharing: A study on social networking sites. *Journal of Direct, Data and Digital Marketing Practice*, 17(1), 43–53. doi:10.1057/dddmp.2015.32.
- Hair, J., Black, W., Anderson, R., & Babin, B. (2018). Multivariate data analysis (8, ilustra ed.). Cengage Learning EMEA, 27(6), 1951-1980.
- Hanzaee, K. H., & Andervazh, L. (2012). An analysis of some moderating variables on the value, brand trust and brand loyalty chain. Research Journal of Applied Sciences, Engineering and Technology, 4(10), 1403–1413. Retrieved from https://www.airitilibrary.com/Publication/alDetailedMesh?docid=20407467-201205-201510220011-201510220011-1403-1413.
- He, F., Pearson, J., Mykytyn, P. P., & Sheng, Y. (2008). Risky Group Decision Making: A Comparative Analysis of FTF and CMC Teams in Stock-Trak Investment Simulations. Americas Conference on Information Systems (AMCIS) 2008 Proceedings, 239. Retrieved from https://aisel.aisnet.org/amcis2008/239/.
- Helander, M. G., & Khalid, H. M. (2005). Underlying theories of hedonomics for affective and pleasurable design. *Proceedings of the Human Factors and Ergonomics Society Annual Meeting*, 49(18), 1691–1695. doi:10.1177/154193120504901803.
- Haryono, S., & Wardoyo, P. (2012). Structural equation modeling. Bekasi: PT Intermedia Personalia Utama. Retrieved from http://repository.umy.ac.id/.
- Hu, S., Liu, H., & Gu, J. (2018). What role does self-efficacy play in developing cultural intelligence from social media usage? Electronic Commerce Research and Applications, 28(February), 172–180. doi:10.1016/j.elerap.2018.01.009.





- Kemp, S. (2021). Digital 2021: Indonesia. *Data Reportal*. Retrieved from https://datareportal.com/reports/digital-2021-indonesia.
- Kim, H.-W., Chan, H. C., & Gupta, S. (2007). Value-based Adoption of Mobile Internet: An empirical investigation. *Decision Support Systems*, 43(1), 111–126. doi:10.1016/j.dss.2005.05.009.
- Kim, & Hyun. (2019). The relationships among perceived value, intention to use hashtags, ewom, and brand loyalty of air travelers. Sustainability, 11(22), 6523. doi:10.3390/su11226523.
- Kim, J., Lee, C., & Elias, T. (2015). Factors affecting information sharing in social networking sites amongst university students. *Online Information Review*, 39(3), 290–309. doi:10.1108/OIR-01-2015-0022.
- Kim, Y. H., Kim, D. J., & Hwang, Y. (2009). Exploring online transaction self-efficacy in trust building in B2C e-commerce. Journal of Organizational and End User Computing, 21(1), 37–59. doi:10.4018/joeuc.2009010102.
- Kitthandeachaorn, T. (2016). Customer Buying Decision Process Using Online Platform for Online Food Delivery in Thailand. Retrieved from http://ethesisarchive.library.tu.ac.th.
- Kulas, J. T., & Stachowski, A. A. (2009). Middle category endorsement in odd-numbered Likert response scales: Associated item characteristics, cognitive demands, and preferred meanings. *Journal of Research in Personality*, 43(3), 489–493. doi:10.1016/j.jrp.2008.12.005.
- Lee, S., Park, J.-G., Lee, H., Oh, J., & Lee, J. (2015). Hedonic or utilitarian: Why people keep using social network services. Journal of the Korea Society of IT Services, 14(2), 355–373. doi:10.9716/KITS.2015.14.2.355.
- Lippke, S. (2009). Self-efficacy moderates the mediation of intentions into behavior via plans. American Journal of Health Behavior, 33(5), 521–529. doi:10.5993/AJHB.33.5.5.
- Micu, C. C., Sciandra, M. R., & Micu, A. (2019). Understanding social media: The effect of belief type and product type on consumers' social media use. *Journal of Marketing Theory and Practice*, 27(1), 55–66. doi:10.1080/10696679.2018.1534212.
- Morgan, R. M., & Hunt, S. D. (1994). The Commitment-Trust Theory of Relationship Marketing. *Journal of Marketing*, 58(3), 20–38. doi:10.1177/002224299405800302.
- Mosunmola, A., Adegbuyi, O., Kehinde, O., Agboola, M., & Olokundun, M. (2019). Percieved value dimensions on online shopping intention: The role of trust and culture. Academy of Strategic Management Journal, 18(1), 1–20. Retrieved from https://core.ac.uk/download/pdf/219507405.pdf.
- Mosunmola, A., Omotayo, A., & Mayowa, A. (2018). Assessing the influence of consumer perceived value, trust and attitude on purchase intention of online shopping. Proceedings of the 9th International Conference on E-Education, E-Business, E-Management and E-Learning IC4E '18, 40–47. doi:10.1145/3183586.3183594.
- Olivier, X., & Terblanche, N. S. (2016). An investigation into the antecedents and outcomes of the m-shopping experience. International Conference on Restructuring of the Global Economy (ROGE), 7(5), 263–287.
- Overby, J. W., & Lee, E.-J. (2006). The effects of utilitarian and hedonic online shopping value on consumer preference and intentions. *Journal of Business Research*, 59(10–11), 1160–1166. doi:10.1016/j.jbusres.2006.03.008.
- Pavlou, P. A., & Fygenson, M. (2006). Understanding and predicting electronic commerce adoption: An extension of the theory of planned behavior. *MIS Quarterly*, 30(1), 115-143. doi:10.2307/25148720.

- Prasad, S., Gupta, I. C., & Totala, N. K. (2017). Social media usage, electronic word of mouth and purchase-decision involvement. Asia-Pacific Journal of Business Administration, 9(2), 134–145. doi:10.1108/APJBA-06-2016-0063.
- Reno, G. (2021). Why Social Media Is Important for Business Marketing. *Markwting Inseder Group*. Retrieved from https://marketinginsidergroup.com/.
- Ryu, K., Han, H., & Jang, S. S. (2010). Relationships among hedonic and utilitarian values, satisfaction and behavioral intentions in the fast-casual restaurant industry. *International Journal of Contemporary Hospitality Management*, 22(3), 416–432. doi:10.1108/09596111011035981.
- Sadovykh, V., Sundaram, D., & Piramuthu, S. (2015). Do online social networks support decision-making? *Decision Support Systems*, 70, 15–30. doi:10.1016/j.dss.2014.11.011.
- Salehan, M., Mousavizadeh Kashipaz, S. M., & Xu, C. (2013). Information sharing on social networking websites: Antecedents and consequences of trust. Proceedings of the Nineteenth Americas Conference on Information Systems, 1-12. Retrieved from https://web.archive.org.
- Sekaran, U., & Bougie, R. (2016). Research methods for business (7th ed.). John Wiley & Sons Ltd.: Chichester, West Sussex.
- Sensor Tower. (2021). Top apps worldwide for June 2021 by downloads. Sensor Tower. Retrieved from https://sensortower.com/blog/top-apps-worldwide-june-2021-by-downloads.
- Shang, S. S. C., Wu, Y.-L., & Li, E. Y. (2017). Field effects of social media platforms on information-sharing continuance: Do reach and richness matter? *Information & Management*, 54(2), 241–255. doi:10.1016/j.im.2016.06.008.
- Sharif, A., & Raza, S. A. (2017). The influence of hedonic motivation, self-efficacy, trust and habit on adoption of internet banking: A case of developing country. International Journal of Electronic Customer Relationship Management, 11(1), 1–22. doi:10.1504/IJECRM.2017.086750.
- Sledgianowski, D., & Kulviwat, S. (2009). Using social network sites: The effects of playfulness, critical mass and trust in a hedonic context. *Journal of Computer Information Systems*, 49(4), 74–83. doi:10.1080/08874417.2009.11645342.
- Stephen, A. T. (2016). The role of digital and social media marketing in consumer behavior. Current Opinion in Psychology, 10, 17–21. doi:10.1016/j.copsyc.2015.10.016.
- TikTok. (2021). Thanks a billion! *TikTok*. Retrieved from https://newsroom.tiktok.com/en-us/1-billion-people-on-tiktok.
- Ulusu, Y., Durmus, E. S., & Yurtkoru, D. (2011). Personality, privacy and trust issues in virtual society. New Perspective of Contemporary Marketing, 215–226.
- Van der Heijden, H., Verhagen, T., & Creemers, M. (2003).

 Understanding online purchase intentions: contributions from technology and trust perspectives. European Journal of Information Systems, 12(1), 41–48.

 doi:10.1057/palgrave.ejis.3000445.
- Vongurai, R., Elango, D., Phothikitti, K., & Dhanasomboon, U. (2018). Social media usage, electronic word of mouth and trust influence purchase-decision involvement in using traveling services. Asia Pacific Journal of Multidisciplinary Research, 6(4), 32-37. Retrieved from http://surl.li/ddtom.
- Voss, K. E., Spangenberg, E. R., & Grohmann, B. (2003). Measuring the hedonic and utilitarian dimensions of consumer attitude. Journal of Marketing Research, 40(3), 310–320. doi:10.1509/imkr.40.3.310.19238.





- Wang, Y., & Ruhe, G. (2007). The cognitive process of decision making. International Journal of Cognitive Informatics and Natural Intelligence, 1(2), 73–85. doi:10.4018/jcini.2007040105.
- Wongkitrungrueng, A., & Assarut, N. (2020). The role of live streaming in building consumer trust and engagement with social commerce sellers. *Journal of Business Research*, 117, 543–556. doi:10.1016/j.jbusres.2018.08.032.
- Wasko, M. M., & Faraj, S. (2000). "It is what one does": why people participate and help others in electronic communities of practice. *The journal of strategic information systems*, 9(2-3), 155-173. doi:10.1016/S0963-8687(00)00045-7.
- Wu, L., Che Pa, N., Abdullah, R., & Ab. Rahman, W. N. W. (2015). An analysis of knowledge sharing behaviors in requirement engineering through social media. 2015 9th Malaysian Software Engineering Conference (MySEC), 93–98. doi:10.1109/MySEC.2015.7475202.
- Xiao, Y., Zhang, H., & Basadur, T. M. (2016). Does information sharing always improve team decision making? An examination of the hidden profile condition in new product development. *Journal of Business Research*, 69(2), 587–595. doi:10.1016/j.jbusres.2015.05.014.

- Yahayaa, T. A. B., Idris, K., Suandi, T., & Ismail, I. A. (2018). Adapting instruments and modifying statements: The confirmation method for the inventory and model for information sharing behavior using social media. *Management Science Letters*, 8(5), 271–282. doi:10.5267/j.msl.2018.4.021.
- Yoo, K. H., Zhang, Y. A., & Yun, E. K. (2019). Registered Nurses (RNs)' knowledge sharing and decision-making: the mediating role of organizational trust. *International Nursing Review*, 66(2), 234–241. doi:10.1111/inr.12488.
- Yormark, J. (2021). Cost Breakdown: How Much Should Social Media Marketing Cost? Socialist. Retrieved from https://socialistics.com/social-media-marketing-cost/.
- Zolait, A. H., Isa, S. M., Ali, H. M., & Sundram, V. P. K. (2018). Men vs. Women: Study of online shopping habits and factors influencing buying decisions in Bahrain. International Journal of E-Services and Mobile Applications, 10(4), 61–73. doi:10.4018/IJESMA.2018100104.



This is an open access journal and all published articles are licensed under a Creative Commons «Attribution» 4.0.

