How does sampling protocol affect the richness and abundance of small mammals recorded in tropical forest? An example from the Atlantic Forest, Brazil

Como o protocolo de amostragem influência a riqueza e a abundância de pequenos mamíferos? Um exemplo na Mata Atlântica, Brasil

Maíra Correa Moura¹ mairamoura@hotmail.com Carlos Eduardo Viveiros Grelle² grellece@biologia.ufrj.br Helena Godoy Bergallo³ bergallo@uerj.br

Abstract

Small mammals are important elements of tropical forests but there is not a protocol for sampling these animals. In this study, we aimed at evaluating which sampling design maximizes the richness and/or the abundance of small mammals in a given area. We used data available in studies carried out in the Brazilian Atlantic forest. The variables analyzed for each study were number of marsupial species, number of rodent species, number of marsupial individuals and number of rodent individuals (dependent variables), sampling effort (trap-nights), design (grid or transect), number of strata sampled, number of nights and number of trap types used (independent variables). We did an analysis of covariance using the type of forest (evergreen or semideciduous) as the co-factor and factoring out the sampling effort to verify if the patterns of richness and abundance of species changed between these types of forests. The same analysis was done using the design as the cofactor in different forest types. Therefore, we performed analyses of variance in each forest type using the number of strata sampled, number of traps types and number of nights as factors to verify the effects of these factors on richness and abundance of the species. The capture effort was the most important variable to explain the richness and abundance of small mammals. The forest type influenced the abundance of species. Marsupials seemed to be more abundant in the semideciduous forest and rodents in the evergreen forest.

Key words: live trap, inventories, sampling design, sampling effort.

Resumo

Os pequenos mamíferos são importantes elementos das florestas tropicais, entretanto não existe um protocolo de como amostrar esses animais. O principal objetivo desse estudo é avaliar qual desenho amostral maximiza a riqueza e a abundância de pequenos mamíferos em uma dada área. Para isso, utilizamos dados disponíveis na literatura de estudos realizados na Mata Atlântica. As variáveis analisadas de cada estudo foram número de espécies de marsupiais, número de espécies de roedores, número de indivíduos marsupiais

¹Laboratório de Vertebrados, Departamento de Ecologia, Universidade Federal do Rio de Janeiro, 21941-590, Rio de Janeiro, RJ, Brazil.

² Departamento de Ecologia, Instituto de Biologia, UFRJ, CEP 21941-590, Rio de Janeiro, RJ, Brazil.

³ Departamento de Ecologia, Universidade do Estado do Rio de Janeiro, Rua São Francisco Xavier 524, 20559-013, Rio de Janeiro, RJ, Brazil. e número de indivíduos roedores (variáveis dependentes), esforço de amostragem (armadilhas/noite), desenho amostral (transecto ou grades), número de estratos amostrados, número de noites, tipos de armadilhas utilizadas e tamanho da área amostrada (variáveis independentes). Para verificar se os padrões de riqueza e abundância das espécies mudam de acordo com o tipo de floresta, foi realizada uma análise de co-variância usando o tipo de floresta como co-fator. A mesma análise foi feita usando o desenho amostral como co-fator nos diferentes tipos de florestas. Depois foram realizadas análises de variância em cada tipo de floresta, usando o número de estratos amostrados, o número de noites e os tipos de armadilhas como fatores para verificar os efeitos desses fatores na riqueza e na abundância das espécies. O esforço de captura foi a variável que mais influenciou a riqueza e a abundância das espécies. Os marsupiais parecem ser mais abundantes na floresta semidecidual, e os roedores, na floresta ombrófila densa.

Palavras-chave: armadilhas de captura viva, desenho amostral, esforço de captura, inventários.

Introduction

Information on diversity and abundance of non-volant small mammals (marsupials and rodents) in the tropics is central to understand ecological processes, such as population dynamics and community structure. Such information is also important for the elaboration of management plans, since small mammals are present in several trophic levels and play important roles in natural communities, such as seed dispersion and predation (e.g. Cáceres *et al.*, 1999; Grelle and Garcia, 1999; Solari *et al.*, 2002).

Some studies have argued about the importance of trap types (Cerqueira et al., 1990; Lambin and MacKinnon, 1997; Schittini et al., 2002), trap interval (Tew et al., 1994; Slade and Russel, 1998), number of strata sampled (Malcolm, 1991; Passamani, 1995; Grelle, 2003; Vieira e Monteiro-Filho, 2003), number of nights (Woodman et al., 1995) and design (Read et al., 1988; Pearson and Ruggiero, 2003; Vieira et al., 2004) for correct evaluation of number of species and their abundance. However, there is not a standard protocol for sampling non-volant small mammals. This group is comprised mainly by marsupials and rodents, which include many species, showing high levels of endemism. For instance, the Brazilian mammal fauna has at least 652 species, and 287 of these are marsupials and rodents (Reis et al., 2006).

The rapid disappearance of the tropical forests, and the extinction of some species, has increased the interest and the importance in understanding and conserving their diversity, and the Atlantic forest is not an exception (Grelle et al., 1999; Grelle et al., 2005). The ability to obtain a good sample of small mammal richness in an area is critical to studies of mammalian diversity. Hence, many times, researchers face the problem of how to evaluate the minimum sampling effort necessary to obtain a representative sample of the small mammal richness in an area (e.g. Bergallo et al., 2003). Many inventories of small mammals have been carried out in Atlantic forest areas. However, they were done by different researchersusingdifferentmethodologies (see examples in Cerqueira et al., 1993; Passamani, 1995; Grelle, 2003). In most cases, the small mammals were sampled in a grid or in transect using from one to three types of live traps. Capture effort, number of strata sampled, area size, and types of vegetation sampled in Atlantic forest also differed among studies (e.g. Bergallo, 1994; Fonseca and Robinson, 1990: Freitas, 1998). These differences in methodologies can result in biases when comparing patterns of species richness. The traditional capture method for small mammals, using baited traps does not work for all species. Some species such as the bamboo rat, Kannabateomys amblyonix (Kierulff et al., 1991), and some cursorial small mammals, such as the short-tailed opossums of genus Monodelphis (Voss and Emmons, 1996; Umetsu et al., 2006), need special methods of capture. However, most

small mammal species are sampled with

live-traps, mainly of two types (Sherman and Tomahawk) commonly used in inventories and in studies on population and community ecology.

Another factor that can influence the number of species and individuals is vegetation type. The Atlantic forest is a mosaic, occurring along the Brazilian coast as a continuum of "floristic composition of both evergreen and semideciduous forests" (Oliveira-Filho and Fontes, 2000). In this mosaic, evergreen and semideciduous Atlantic forests can be differentiated by the pluviometric patterns. A semideciduous forest shows greater rainfall seasonality than an evergreen forest (Oliveira-Filho and Fontes, 2000) and this can influence the productivity of the ecosystem (Morellato et al., 2000) and, therefore, the number of species and individuals of small mammals.

In this study, we compiled data from studies carried out in the Atlantic forest of Brazil to determine which variables influence the small mammal richness and abundance, and to provide guidelines for choosing the sample design that maximizes the richness and abundance of small mammals in Atlantic forest areas. Some hypotheses could be addressed:

- (i) The vegetation type will influence the richness and abundance of marsupials and rodents, since the organisms can answer in different ways to different pluviometric patterns.
- (ii) The increase in capture effort (number of trap-nights) will increase the number

of species and individuals of rodents and marsupials sampled in an area.

- (iii) The number of strata sampled will influence the number of marsupial and rodent species and abundance, since some rodents and the majority of marsupial species present some level of scansoriality or arboreality (Fonseca *et al.*, 1996).
- (iv) The number of trap types used will influence the number of marsupial and rodent species and individuals sampled because some traps are biased for catching more individuals while others catch more species (e.g. Woodman *et al.*, 1995).
- (v) The design used will influence the number of species and individuals sampled. Usually the transect arrangement samples more individuals and species than the grids, because it covers more smallmammals' home ranges and greater microhabitat diversity (e.g. Read *et al.*, 1988; Pearson and Ruggiero, 2003; Vieira *et al.*, 2004).

(vi) The number of trapping nights will influence the number of species and individuals, since some species and individuals are more trap-shy and are not caught on the first days of sampling.

Material and methods

Dataset. To evaluate which variables influence the number of species and abundance of small mammals we used data from studies carried out in Atlantic Forest of Brazil (Table 1; Figure 1). The followingvariableswererecordedineach study: total number of species, number of marsupial species, number of rodent species, total number of individuals, number of marsupial individuals, number of rodent individuals, sampling effort (trap-nights), design (grid or transect), number of arboreal strata sampled, number of nights and number of trap types used. The variable "area sampled" was not considered in this study because it was highly correlated with the sampling effort.

Over the past twelve years eighteen articles were compiled from the literature, with ten having been carried out in evergreen forests and eight in semideciduous forests. In some cases more than one site was sampled per study (Fonseca and Robinson, 1990; Moura, 1999). These sites were so distant that they were considered different localities (Table 1). Some studies sampled more than one site in different successional stages (Paglia et al., 1995; Palma, 1996; Fonseca and Robinson, 1990; Fonseca, 1997) or at different altitudes (Vieira and Monteiro-Filho, 2003). In such cases, to avoid pseudoreplication (sensu Hurlbert, 1984), we assumed each study as one sampling unit, for which we considered the totality of species richness and the sum of abundances of marsupials and rodents, except in the last one (Vieira and Monteiro-Filho, 2003). In this case we considered each site separately, since different altitudes have different communities. In summary, we obtained a total of 21 sampled sites for our analyses (Table 1; Figure 1).

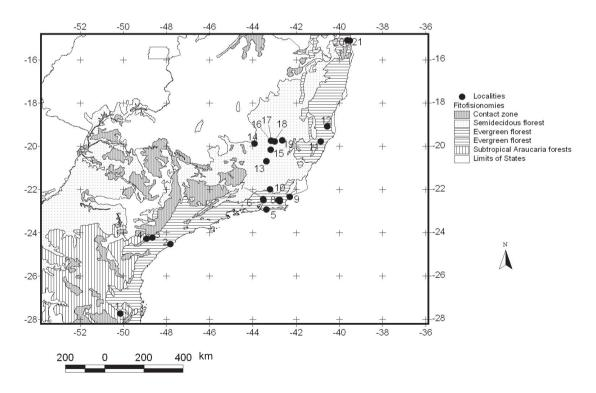


Figure 1. Map of the Atlantic forest, Brazil, showing the localities where small mammals were sampled. The number of localities following Table 1. Limits of vegetations adapted from Rede ONGs da Mata Atlântica *et al.* (2001).

 Table 1. Small mammal sampling carried out in the Atlantic Forest.

Localitiesª	State	Vegetation Type	Source		
01. Parque Estadual Serra do Tabuleiro	SC	EV	Voltolini, 1997		
02. Estação Ecológica Juréia-Itatins	SP	EV	Bergallo, 1994		
03, 04. Parque Estadual Intervales	SP	EV	Vieira and Monteiro-Filho, 2003		
05. Restinga da Barra de Marica⁵	RJ	EV	Cerqueira <i>et al.,</i> 1993		
06. Estação Ecológica Estadual Paraíso	RJ	EV	Bergallo, unpublished data		
07. Garrafão	RJ	EV	Freitas, 1998		
08. Reserva Biológica Poço das Antas	RJ	EV	Oliveira, 1993		
09. Restinga de Jurubatiba	RJ	SD	Bergallo <i>et al.,</i> 2004		
10. Vale do Pamparrão	RJ	SD	Gentile, 1996		
11. Estação Biológica Santa Lucia	ES	EV	Passamani, 1995		
12. Reserva Florestal da Companhia Vale do Rio Doce	ES	EV	Palma, 1996		
13. Viçosa	MG	SD	Paglia <i>et al.,</i> 1995		
14. Peti	MG	SD	Herrman, 1991		
15. Rio Casca	MG	SD	Fonseca and Robinson, 1990		
16. Parque Estadual do Rio Doce	MG	SD	Stallings <i>et al.,</i> 1991		
17. Reserva Florestal da Companhia Vale do Rio Doce	MG	SD	Stallings <i>et al.,</i> 1991		
18. Companhia Agro-Florestal Santa Bárbara	MG	SD	Fonseca, 1997		
19. Caratinga	MG	SD	Fonseca and Robinson, 1990		
20. Rebio Una	BA	EV	Moura, 1999		
21. Fazenda Jueirana	BA	EV	Moura, 1999		

EV – evergreen forest, SD – semidecidual forest. ^a number of localities as in Figure 1, ^b we considered restinga as a formation of Atlantic Forest. Note: The localities named Estação Ecológica Estadual Paraíso (locality 06), Guapimirim (locality 07), Parque Estadual do Rio Doce (locality16) and Reserva Florestal da Companhia Vale do Rio Doce (localitie 17) are too close to be differentiated in Figure 1.

Statistical analyses. We used an analysis of covariance (ANCOVA) to verify if the patterns of richness and abundance of marsupials and rodents changed between evergreen and semideciduous forests, using sampling effort as covariate. The effect of the sampling design (grid or transect) in richness and abundance of marsupials and rodents was also determined with ANCOVA using the sampling effort as the covariate.

The effects of the independent variables (number of arboreal strata sampled, trap types and number of nights) on rodent and marsupial abundance and rodent species richness were tested with analysis of variance (ANOVA). We considered each type of vegetation separately and run the analysis using the number of strata sampled, number of trap types and number of nights as factors. The effect of number of strata sampled on marsupial richness was tested with the Kruskal-Wallis' nonparametric test, since the variances among strata were not homocedastic (Levene's test, P = 0.043). All the analyses were done in Systat 11.0.

Results

The ANCOVA showed that except for the number of marsupial species, the richness of rodents, as well as the abundance of marsupials and rodents increased with the increase of sampling effort (Table 2). The type of forest had a significant effect in the species abundance, being the slope steeper in the semideciduous forest for the marsupials (P=0.003) and in the evergreen forest for rodents (P=0.001) (Table 2; Figure 2). Specifically, the results of ANCOVA

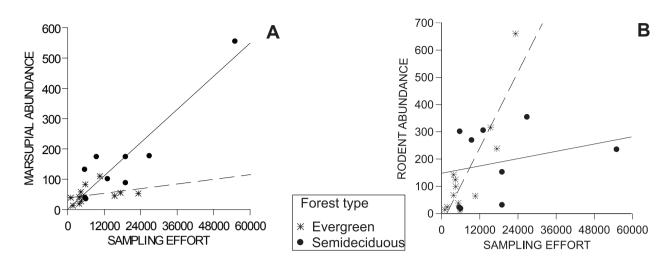


Figure 2. Relationships between marsupial (A) and rodent (B) abundance with capture effort in the two types of forests. The evergreen forest is represented by a dashed line and the semideciduous forest is represented by a solid line. Figure A shows that the abundance of marsupials is higher in the semideciduous forest, whereas Figure B shows that the rodent abundance is higher in the evergreen forest.

Table 2. Analysis of covariance showing the effect of the forest type (evergreen or semideciduous) on richness and abundance of marsupials and rodents (N=21) using sampling effort (Sample) as covariate. Darker cells indicate a significant effect of forest type on species abundance.

	Marsupial richness		Rodent richness		Marsupial abundance		Rodent abundance	
	F	Р	F	Р	F	Р	F	Р
Slope test								
Sample	0.560	0.464	4.503	0.049	21.317	0.0002	21.162	0.0003
Forest	0.680	0.421	0.948	0.344	1.308	0.269	5.545	0.031
Sample * Forest	2.239	0.153	2.184	0.158	12.115	0.003	14.371	0.001
Elevation test								
Sample	3.578	0.075	2.274	0.149				
Forest	0.112	0.742	0.012	0.913				

showed that rodents are more abundant in the evergreen forest and marsupials in the semideciduous forest. The design also affected the rodents (P=0.018) in the evergreen forest, being the slope of transects steeper than grids (Table 3; Figure 3). Hence, a greater number of rodent individuals are sampled in studies using transect arrangements. We did not find a relation between species richness and the type of design used. It was not possible to perform these analyses for studies carried out in the semideciduous forest because all the studies carried out there used transect design.

None of the factors explained the variation in the number of marsupial and rodent species or their abundances in the evergreen forest (Table 4). In the semideciduous forest, the number

of strata was positively related to the abundance of marsupials and nearly significant with number of marsupial species (Table 5).

Discussion

The capture effort was the most important variable influencing the number of species and individuals sampled. Even studies with more than 50,000 trapnights appear to be incomplete and the sampling effort of 500 trap-nights suggested by Jones *et al.* (1996) for inventories of small mammals seems to be still insufficient for sampling small mammals in Atlantic forest areas.

The abundance of rodents and overall (marsupials and rodents) showed differences between forest types, being

higher in the evergreen forest. The number of rodent and marsupial species did not show differences between forest types, but the abundance of marsupials was higher in the semideciduous forest. The abundance of marsupials and rodents can be influenced by differences in pluviometric patterns of the semi deciduous and evergreen forests. Apparently, the marsupials can maintain higher population densities in habitats with some months of drought (e.g. Fonseca and Kierulff, 1989; Stallings, 1989; Cerqueira et al., 1993; Gentile et al., 2000). On the other hand, since the rodents are less abundant in the semi-deciduous forests, it is possible that they are negatively affected by the decrease in rainfall levels in these forests. In fact, there is

Table 3. Analysis of covariance showing the effect of the sampling design (grid or transect) on richness and abundance of marsupials and rodents in Evergreen forests (N=12) using sampling effort (Sample) as covariate. Darker cells indicate a significant effect of the sampling design on species abundance.

	Marsupial richness		Rodent richness		Marsupial abundance		Rodent abundance	
	F	Р	F	Р	F	Р	F	Р
Slope test								
Sample	0.305	0.596	1.858	0.210	2.216	0.175	37.176	0.0003
Design	0.519	0.492	0.0001	0.997	0.082	0.782	0.885	0.374
Sample* Design	0.136	0.722	0.251	0.630	1.055	0.334	8.891	0.018
Elevation test								
Sample	0.425	0.531	2.335	0.161	1.786	0.214		
Design	0.516	0.491	0.401	0.542	0.616	0.452		

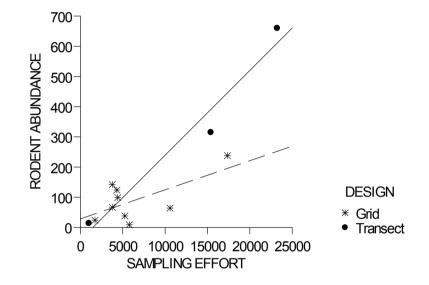


Figure 3. Relationships between abundance of rodents with sampling design (grid or transect) in evergreen forests. Grids are represented by a dashed line and transects are represented by a solid line. The figure shows that more rodent individuals are captured in transects than in grids.

Table 4. Analysis of variance among the number of marsupial and rodent species and abundance of marsupials and rodents and strata, trap types and number of nights in the evergreen (N=12) and semideciduous forests (N=9). Darker cells show significant results.

	Marsupial richness		Rodent richness		Marsupial abundance		Rodent abundance	
	Test value	Р	Test value	Р	Test value	Р	Test value	Р
Evergreen Forest								
Strata	0.669	0.536	1.268	0.327	0.997	0.406	0.470	0.639
Trap Types	0.244	0.632	0.358	0.563	0.008	0.931	0.001	0.988
Nights	0.634	0.654	1.239	0.376	0.860	0.531	0.581	0.687
Semideciduous Forest								
Strata	5.602*	0.061*	3.815	0.085	21.532	0.002	0.818	0.485
Trap Types	2.053	0.209	0.561	0.598	0.348	0.719	1.337	0.331
Nights	0.574	0.591	3.075	0.120	0.430	0.669	0.930	0.445

Legend: * In this case, we used Kruskal-Wallis test (see text for detail).

evidence that the rodent reproduction is strongly influenced by pluviometric patterns (Cerqueira *et al.*, 1989; Fonseca and Kierulff, 1989; Bergallo and Magnusson, 1999). Apparently, the high number of rodent individuals is maintained by the indirect effects of rainfall in the evergreen forest.

In the semideciduous forest, the number of strata influenced positively the number of marsupial species caught. Several marsupial species occurring in the Atlantic forest have some degree of arboreality (Vieira, 2006) hence traps placed on the ground and in trees, increase the chance to catch more species.

The lack of relationship between the number of rodents and marsupials and their abundance with number of nights could be explained by the dataset compiled. All studies selected for this analysis performed samplings from three to seven nights. Apparently, this small range did not affect the catchability of the species nor their abundance.

The transect design samples a larger area and consequently more individual home ranges and different habitat types are covered by the transect, resulting in more rodent individuals captured in the evergreen forest. The areas sampled by the transect arrangements seem not to be large enough to capture a greater number of marsupials than in the grids. This could be explained because marsupials' home ranges are usually wider than rodents' home ranges (Gentile et al., 1997), making it difficult to find a difference in abundance of marsupials between the grid and the transect arrangement. Apparently, the sampled areas of grids and transects were not sufficient to show differences in species richness of marsupials and rodents between grids and transects.

For the small-mammal fauna to be well represented in an area, a sampling design with the highest capture effort should be used. If the aim of the study is to sample the richness and abundance of marsupials, one must sample more than one stratum. If the study is carried out in a semi-deciduous area, probably a greater number of individuals of marsupials will be sampled. The transect arrangement also captures a greater number of rodent individuals than the grid design. If the study is carried out in an evergreen area, probably a higher number of species and of rodent individuals will be sampled. Thus, researchers should select the methodology that best fits the goals of their study.

Acknowledgements

We would like to thank Marcus Vinícius Vieira, Emerson Vieira, Diogo Loretto and Davor Vrcibradic for comments on earlier drafts of this manuscript. This research was financially supported by fellowships and grants from CNPq, CAPES, FAPERJ. During this study HGB received a Prociência fellowship from SR2 / UERJ and a Productivity Grant from CNPq.

References

BERGALLO, H.G. 1994. Ecology of a small mammal community in an Atlantic forest area in southeastern Brazil. *Studies on Neotropical Fauna and Environment*, **29**:197-217.

BERGALLO, H.G.; ESBERÁRD, C.E.L.; MELLO, M.A.R.; LINS, V.; MANGOLIN, R.; MELO, G.G.S.; BAPTISTA, M. 2003. Bat species richness in Atlantic forest: What is the minimum sampling effort? *Biotropica*, **35**:278-288.

BERGALLO, H.G.; MAGNUSSON, W.E. 1999. Effects of climate and food availability on four rodent species in southeastern Brazil. *Journal of Mammal*, **80**:472-486.

BERGALLO, H.G.; MARTINS-HATANO, F.; RAÍCES, D.S.; RIBEIRO, T.T.L.; ALVES, A.G.; LUZ, J.L.; MANGOLIN, R.; MELLO, M.A.R. 2004. Mamíferos da Restinga de Jurubatiba. *In*: C.F.D. ROCHA; F.A ESTEVES; F.R. SCARANO (eds.), *Pesquisas de longa duração na Restinga de Jurubatiba: Ecologia, História Natural e Conservação*. Rio de Janeiro, Editora Rima, p. 234-246.

CÁCERES, N.C.; DITTRICH, V.A.; MONTEIRO-FILHO, E.L.A. 1999. Fruit consumption, distance of seed dispersal and germination of solanaceous plants ingested by common opossum (*Didelphis aurita*) in southern Brazil. *Revue d'Ecologie*, **54**:1-9.

CERQUEIRA, R.; VIEIRA, M.V.; SALLES, L.O. 1989. Habitat and reproduction of *Rhipidomys cearunus* at São Benedito, Ceará (Rodentia, Cricetidae). *Ciência e Cultura*, **47**:1009-1013. CERQUEIRA, R.; FERNANDEZ, F.A.S.; QUINTELA, M.F.S. 1990. Mamíferos da restinga de Barra de Maricá. *Papéis Avulsos de Zoologia* (*Museu de Zoologia da Universidade de São Paulo*), **37**:141-157.

CERQUEIRA, R.; GENTILE, R.; FERNANDEZ, F.A.S.; D' ANDREA, P.S. 1993. A five year population study of an assemblage of small mammals in Southeastern Brazil. *Mammalia*, **57**:507-517.

FONSECA, G.A.B.; HERMANN, G.; LEITE, Y.L.R.; MITTERMIER, R.A.; RYLANDS, A.B.; PATTON, J.L. 1996. Lista anotada dos mamíferos do Brasil. *Occasional Papers in Conservation Biology*, 4:1-38.

FONSECA, G.A.B.; KIERULFF, M.C. *1989.* Biology and natural history of Brazilian Atlantic forest small mammals. *Bulletin of Florida State Museum, Biological Sciences*, **34**:99-152.

FONSECA, G.A.B.; ROBINSON, J.G. *1990.* Forest size and Structure: Competitive and Predatory effects on small mammal communities. *Biological Conservation*, **53**:265-294.

FONSECA, M.T. 1997. *A estrutura da comunidade de pequenos mamíferos em um fragmento de Mata Atlântica e monocultura de eucalipto: a importância da matriz de habitat.*. Dissertação de Mestrado, Universidade Federal de Minas Gerais, Belo Horizonte, 72 p.

FREITAS, S.R. 1998. Variação espacial e temporal na estrutura do habitat e preferência de microhabitat por pequenos mamíferos na Mata Atlântica. Dissertação de Mestrado, Universidade Federal do Rio de Janeiro, Rio de Janeiro, 158 p.

GENTILE, R. 1996. Dinâmica de populações, comparação entre estimadores populacionais e efeitos da estrutura do habitat em uma comunidade de pequenos mamíferos de uma área rural. Município de Sumidouro, RJ. Dissertação de Mestrado, Universidade Federal do Rio de Janeiro, Rio de Janeiro, 85 p.

GENTILE, R.; D'ANDREA, P.S.; CERQUEIRA, R. 1997. Home ranges of *Philander frenata* and *Akodon cursor* in a Brazilian restinga (Coastal shrubland). *Mastozoologia Neotropical*, **4**:105-112.

GENTILE, R.; D'ANDREA, P.S.; CERQUEIRA, R.; MAROJA, L.S. 2000. Population dynamics and reproduction of marsupials and rodents in a Brazilian rural area: a five-year study. *Studies on Neotropical Fauna and Environment*, **35**:1-9.

GRELLE, C.E.V. 2003. Forest structure and vertical stratification of small mammals in a secondary Atlantic forest, southeastern Brazil. *Studies on Neotropical Fauna and Environment*, **38**:81-85.

GRELLE, C.E.V.; ALVES, M.A.S.; BERGALLO, H.G.; GEISE, L.; ROCHA, C.F.D.; VAN SLUYS, M.; CARAMASCHI, U. 2005. Prediction of threatened tetrapods based on the species-area relationship in Atlantic forest, Brazil. *Journal of Zoology*, **265**:359-364.

GRELLE, C.E. V.; FONSECA, G.A.B.; FONSECA, M.T.; COSTA, L.P. *1999.* The question of scale in threat analysis: a case study with Brazilian mammals. *Animal Conservation*, **2**:149-152. GRELLE, C.E.V.; GARCIA, Q.S. 1999. Potential dispersal of *Cecropia hololeuca* by the commom opossum (*Didelphis aurita*) in Atlantic forest, southeastern Brazil. *Revue d'Ecologie*, **54**:327-332.

HERRMANN, G. 1991. Estrutura de comunidades de pequenos mamíferos em áreas secundárias de Mata Atlântica. Dissertação de Mestrado, Universidade Federal de Minas Gerais, Belo Horizonte, 111 p.

HURLBERT, S.H. 1984. Pseudoreplication and the design of ecological field experiments. *Ecological Monographs*, **54**:187-211.

JONES, C.; MCSHEA, W.J.; CONROY, M.J.; KUNZ, T.H. 1996. Capturing Mammals. *In*: D.E. WILSON; F.R. COLE; J.D. NICHOLS; R. RUDRAN; M.S. FOSTER (eds.) *Measuring and Monitoring Biological Diversity: Standard Methods for Mammals.* Washington, DC, Smithsonian Institution Press.

KIERULFF, M.C.; STALLINGS, J.R.; SABATO, E.L. 1991. A method to capture the bamboo rat (*Kannabateomys amblyonyx*) in bamboo forests. *Mammalia*, **55**:633-635.

LAMBIN, X.; MACKINNON, J. 1997. The relative efficiency of two commercial livetraps for small mammals. *Journal of Zoology*, **242**:400-404.

MALCOLM, J.R. 1991. Comparative abundance of Neotropical small mammals by trap height. *Journal of Mammalogy*, **72**:188-192.

MORELLATO, L.P.; TALORA, D.C.; TAKAHASI, A.; BENCKE, C.C.; ROMERA, E.C.; ZIPPARRO, L. 2000. Phenology of Atlantic rain forest trees: a comparative study. *Biotropica*, **32**:811-823.

MOURA, R.T. 1999. Análise comparativa da estrutura de comunidades de pequenos mamíferos em remanescente de Mata Atlântica e plantio de cacau em sistema de cabruca no sul da Bahia. Dissertação de Mestrado, Universidade Federal de Minas Gerais, Belo Horizonte, 62 p.

OLIVEIRA, P.P. 1993. Sucessão vegetacional e estruturação de comunidades de pequenos mamíferos em áreas de capim, afetadas pelo fogo, na reserva biológica de Poço das Antas, RJ. Dissertação de Mestrado, Universidade Federal de Minas Gerais, Belo Horizonte, 156 p.

OLIVEIRA-FILHO, A.T.; FONTES, M.A. 2000. Patterns of floristic differentiation among Atlantic forests in southeastern Brazil and the influence of climate. *Biotropica*, **32**:793-810.

PAGLIA, A.P.; MARCO JÚNIOR, P.D.; COSTA, F.M.; PEREIRA, R.F.; LESSA, G. 1995. Heterogeneidade estrutural e diversidade de pequenos mamíferos em um fragmento de mata secundária de Minas Gerais, Brasil. *Revista Brasileira Zoologia*, **12**:67-79.

PALMA, A.R.T. 1996. Separação de nichos entre pequenos mamíferos de Mata Atlântica. Dissertação de Mestrado, Universidade Estadual de Campinas, Campinas, 93 p.

PASSAMANI, M. 1995. Vertical stratification of small mammals in southeastern Brazil's Atlantic Hill Forest. *Mammalia*, **65**:505-508.

PEARSON, D.E.; RUGGIERO, L.F. 2003. Transect versus grid trapping arrangements for sampling small-mammal communities. *Wildlife Society Bulletin*, **31**:454-459.

READ, V.T.; MALAFANT, K.W.J.; MYERS, K. 1988. A comparison of grid and index-line trapping methods for small mammal surveys. *Australian Wildlife Research*, **15**:673-687.

REDE DE ONGS DA MATA ATLÂNTICA; INSTITUTO SÓCIOAMBIENTAL; SOCIEDADE NORDESTINA DE ECOLOGIA. 2001. *Dossiê Mata Atântica*. São Paulo, ISA, 15 p.

REIS, N.R.; PERACCHI, A.L.; PEDRO, W.A.; LIMA, I.P. 2006. Mamíferos do Brasil. Londrina, Edifurb, 437 p.

SCHITTINI, G.; OLIVEIRA, L.C.; FERNANDEZ, F.A.S. 2002. Influence of different trap types and positions on the characterization of small mammal communities of Atlantic forest fragments at Poço das Antas Biological Reserve, RJ. *Bios*, **10**:55-61. SLADE, N.A.; RUSSEL, L.A. 1998. Distances as indices to movements and home-range size

from trapping records of small mammals. *Journal of Mammalogy*, **79**:346-351. SOLARI, S.; RODRIGUEZ, J.J.; VIVAR, E.; VELAZCO, P.M. 2002. A framework for

E., VELAZCO, P.M. 2002. A framework for assessment and monitoring of small mammals in a lowland tropical forest. *Environmental Monitoring and Assessment*, **76**:89-104. STALLINGS, J. 1989. Small mammal inventories in an eastern Brazilian Park. *Bulletin of Florida State Museum, Biological Sciences*, **34**:153-200. STALLINGS, J.; FONSECA, G.A.B.; PINTO, L.P.S.; AGUIAR, L.M.S.; SÁBATO, E.L. 1991. Mamíferos do Parque Florestal do Rio Doce, Minas Gerais, Brasil. *Revista Brasileira de Zoologia*, **7**:663-677.

TEW, T.E.; TODD, I.A.; MACDONALD, D.W. 1994. The effects of trap spacing on population estimation of small mammals. *Journal of Zoology*, **233**:340-344.

UMETSU, F.; NAXARA, L.; PARDINI, R. 2006. Evaluating the efficiency of pitfall traps for sampling small mammals in the Neotropics. *Journal Mammalogy*, **87**:757-765.

VIEIRA, E.M. 2006. Padrões de uso vertical do habitat por marsupiais brasileiros. *In*: N.C. CACERES; E.L.A. MONTEIRO-FILHO (orgs.), *Os Marsupiais do Brasil: Biologia, Ecologia e Evolução*. Campo Grande, Editora UFMS, 366 p. VIEIRA, E.M.; MONTEIRO-FILHO, E. 2003. Vertical stratification of small mammals in the Atlantic rain forest of south-eastern Brazil. *Journal of Tropical Ecology*, **19**:501-507.

VIEIRA, M.V.; GRELLE, C.E.V.; GENTILE, R. 2004. Differential trappability of small mammals in three habitats of southeastern Brazil. *Revista Brasileira de Biologia*, **64**:895-900

VOLTOLINI, J.C. 1997. Estratificação vertical de marsupiais e roedores na Floresta Atlântica do Sul do Brasil. Dissertação de Mestrado, Universidade de São Paulo, São Paulo, 75 p.

VOSS, R.S.; EMMONS, L.H. 1996. Mammalian diversity in Neotropical lowland rainforest: a preliminary assessment. *Bulletin of American Museum of Natural History*, **230**:1-115.

WOODMAN, N.; SLADE, N.A.; TIMM, R.M.; SCHMIDT, C.A. 1995. Mammalian community structure in lowland, tropical Peru, as determined by removal trapping. *Zoological Journal Linnean Society*, **113**:1-20.

> Submitted on March 24, 2008 Accepted on June 23, 2008