MaineHealth

MaineHealth Knowledge Connection

Costas T. Lambrew Research Retreat 2021

Costas T. Lambrew Research Retreat

2021

Anterior-Based Muscle Sparing Approach for Total Hip **Arthroplasty**

Callahan M. Sturgeon Maine Medical Center

George M. Babikian Maine Medical Center

Brian J. McGrory Maine Medical Center

Adam J. Rana Maine Medical Center

Follow this and additional works at: https://knowledgeconnection.mainehealth.org/lambrew-retreat-2021



Part of the Orthopedics Commons, and the Surgery Commons

Recommended Citation

Sturgeon, Callahan M.; Babikian, George M.; McGrory, Brian J.; and Rana, Adam J., "Anterior-Based Muscle Sparing Approach for Total Hip Arthroplasty" (2021). Costas T. Lambrew Research Retreat 2021. 19. https://knowledgeconnection.mainehealth.org/lambrew-retreat-2021/19

This Book is brought to you for free and open access by the Costas T. Lambrew Research Retreat at MaineHealth Knowledge Connection. It has been accepted for inclusion in Costas T. Lambrew Research Retreat 2021 by an authorized administrator of MaineHealth Knowledge Connection.

Anterior-Based Muscle Sparing Approach for Total Hip Arthroplasty

A high value, high quality and low cost surgery: a 7.5 year single-center, retrospective case series

Callahan M. Sturgeon, BS, George M. Babikian, MD, Brian J. McGrory, MD, Adam J. Rana, MD

Introduction

- Total hip arthroplasty (THA) has been described as "the operation of the century"
- The anterior based muscle sparing (ABMS) approach which is performed by 3 surgeons at MMC is a less studied muscle sparing, minimally invasive technique. Its benefits include:
 - Preservation of muscle integrity, therefore less painful
 - Facilitates quicker recovery, with earlier discharge home and sooner return to function
- No barriers to adoption:

Can be performed:

- in the supine or lateral decubitus position
- with or without fluoroscopy
- using any femoral and acetabular components
- Cost effective:
 - Standard surgical table
 - Shorter length of stay
 - More likely to be discharged home vs rehab facility

Methods

- 1. Utilized a single-institution's electronic medical record database for data collection (EPIC)
- 2. Collected perioperative, short- and mid-term postoperative outcomes from patients that underwent a primary THA between 2013-2020 performed using the lateral ABMS approach
- 3. Major outcomes included: surgical time, blood loss, transfusion, pain medication requirements, length of stay, discharge destination and home health utilization, complications (dislocations, infections, periprosthetic fractures), 30-day emergency department (ED) rate, 90-day unplanned readmission rate and patient reported outcomes.

Results

- 6,251 patients were included in the study
- Procedure Duration: average 65 minutes
- Blood loss and transfusion rate: 204 mL, 0.7%
- Length of stay: avg 1.4 days over 7.5 years
- Discharge Disposition: 93.4% of patients were discharged home
- 30-day ED Visits: 1.9%
- 90-day Inpatient readmission: 2.9%
- Complications
 - Intraoperative calcar fractures: 0.26%
 - Dislocations: 0.11%
 - Postoperative fractures: 0.37%
 - Deep infection: 0.19%
 - Superficial infection (requiring and I&D): 0.11%
- Overall patient satisfaction: 9.4/10

Discussion

- The ABMS approach facilitates reproducible placement of implants through a minimally invasive, muscle-sparing approach, driving efficiencies, with few complications and minimal barriers to adoption
- The results from our study when compared with results using other surgical approaches (as demonstrated by Figures 1-3) demonstrated significantly superior results
- The ABMS approach is a high quality, low cost technique that is an efficient surgery (avg surgical duration 65 minutes), has a short length of stay with the majority of patients being discharged home, and is associated with reduced ED visits, readmissions, and complications, and is found to result in high patient-reported outcomes demonstrating a high degree of satisfaction
- The ABMS approach for THR should be considered by orthopedic surgeons during this era of value based healthcare

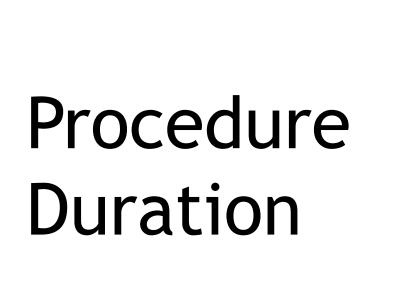
References:

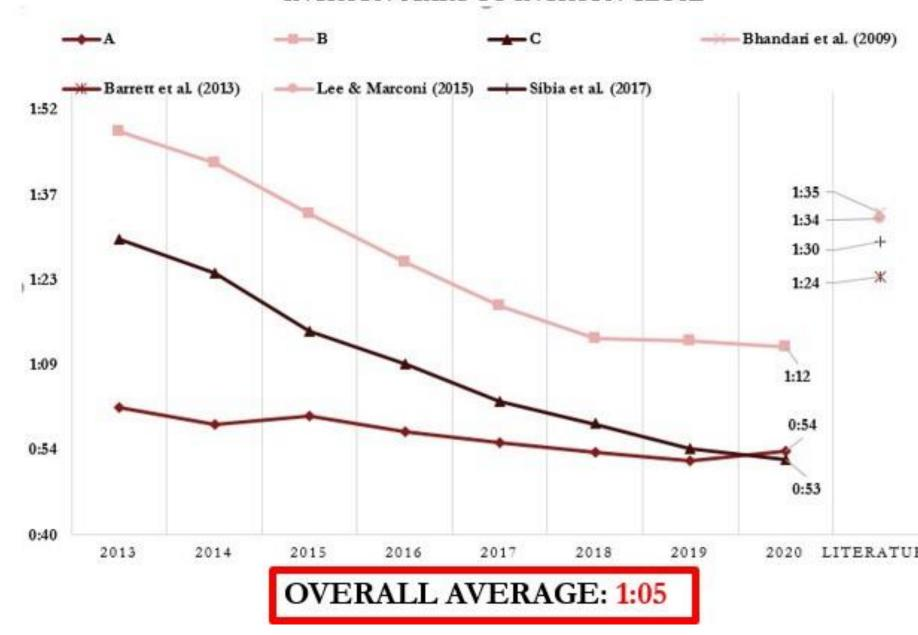
- 1) Anterior Total Hip Arthroplasty Collaborative Investigators, Bhandari, M., Matta, J.M., Dodgin, D., Clark, C., Kregor, P., Bradley, G., & Little, L. (2009, July). Outcomes following the single-incision anterior approach to total hip arthroplasty: A multicenter observational study. The Orthopedic clinics of North America, 40(3), 329-342.
- 2) Barrett, W.P., Turner, S.E., & Leopold, J.P. (2013, October). Prospective randomized study of direct anterior vs postero-lateral approach for total hip arthroplasty. *The Journal of arthroplasty*, 28(9), 1634-8.
- 3) Lee, G.C., & Marconi, D. (2015, September). Complications Following Direct Anterior Hip Procedures: Costs to Both Patients and Surgeons. *The Journal of arthroplasty*, *30*(9 Suppl), 98-101.
- 4) Ponzio, D.Y., Poultsides, L.A., Salvatore, A., Lee, Y.Y., Memtsoudis, S.G., & Alexiades, M.M. (2018, May). In-Hospital Morbidity and Postoperative Revisions After Direct Anterior vs Posterior Total Hip Arthroplasty. *The Journal of arthroplasty*, 33(5), 1421-1425.e1.
 5) Sibia, U.S., Turner, T.R., MacDonald, J.H., & King, P.J. (2017, April). The Impact of Surgical Technique on Patient Reported Outcome Measures and Early Complications After Total Hip Arthroplasty. *The Journal of arthroplasty*, 32(4), 1171-1175.



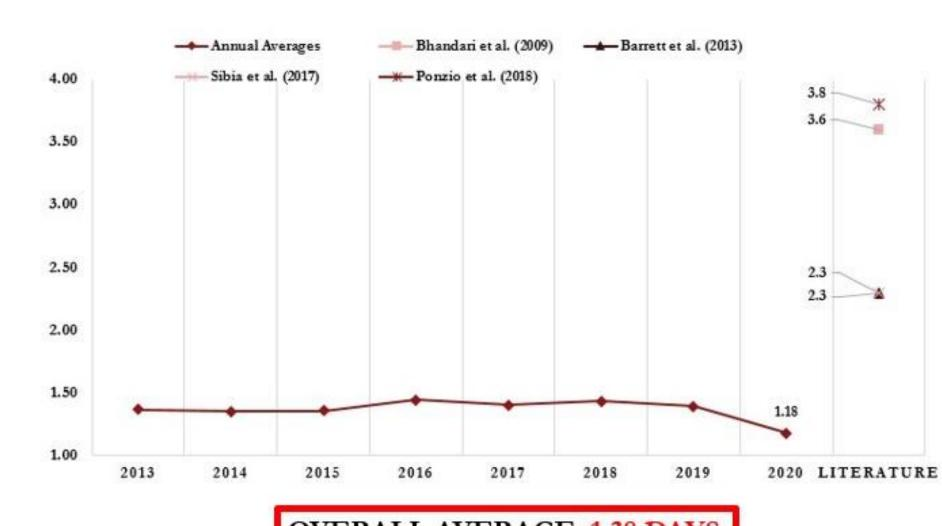
Take a picture to download the full poster

Graphs and Figures





Length of Stay



Discharge Disposition

