A Rate Splitting Strategy for Mitigating Intra-Cell Pilot Contamination in Massive MIMO

Christo Kurisummoottil Thomas[‡], Bruno Clerckx[†], Luca Sanguinetti[¶], Dirk Slock [‡]

[‡]EURECOM, Sophia-Antipolis, France, Email: {kurisumm,slock}@eurecom.fr

[†]Imperial College London, Email: b.clerckx@imperial.ac.uk

[¶]University of Pisa, Italy, Email: luca.sanguinetti@unipi.it

Abstract—The spectral efficiency (SE) of Massive MIMO (MaMIMO) systems is affected by low quality channel estimates. Rate-Splitting (RS) has recently gained some interest in multiuser multiple antenna systems as an effective means to mitigate the multi-user interference due to imperfect channel state information. This paper investigates the benefits of RS in the downlink of a single-cell MaMIMO system when all the users use the same pilot sequence for channel estimation. Novel expressions for the SE achieved in the downlink by a single-layer RS strategy (that relies on a single successive interference cancellation at each user side) are derived and used to design precoding schemes and power allocation strategies for common and private messages. Numerical results are used to show that the proposed RS solution achieves higher spectral efficiency that conventional MaMIMO with maximum ratio precoding.

I. INTRODUCTION

Massive MIMO (MaMIMO) is a wireless technology where the base stations (BSs) are equipped with a large number M of antennas to serve a multitude of single-antenna K user equipments (UEs) by spatial multiplexing [1]. The acquisition of channel state information (CSI) is the limiting factor in MaMIMO [1]. In a time-division duplex (TDD) mode, channel reciprocity allows to acquire all the necessary CSI for uplink (UL) and downlink (DL) transmissions from a finite number of UL pilot signals [1]. Thanks to the intense research performed over the last decade, MaMIMO is today a mature technology [2], [3], which has been adopted into the 5G NR standard [4].

One phenomenon that is tightly connected with MaMIMO is *pilot contamination*, which can be briefly explained as follows [1]. UEs that transmit the same pilot signal contaminate each others' channel estimates. This "pilot interference" not only reduces the CSI quality but also creates the so-called "coherent interference", which has been believed to fundamentally limit the spectral efficiency (SE) of MaMIMO, even when $M \to \infty$ [1], [2]. Recently, [5] showed that with optimal signal processing and spatially correlated channels, the SE increases without bound as $M \to \infty$ while K is fixed. The fact that there is no fundamental SE limit does not imply that the pilot contamination effect disappears; there is still an SE loss caused by estimation errors and interference rejection [6]. The aim of this paper is to deal with this effect for a finite M.

Observe that, when the estimation error variance decays with the signal-to-noise-ratio (SNR) as $\mathcal{O}(\text{SNR}^{-\delta})$ for some

EURECOM's research is partially supported by its industrial members: ORANGE, BMW, Symantec, SAP, Monaco Telecom, iABG, and by the projects DUPLEX (French ANR), MASS-START (French FUI) and EU ITN project SPOTLIGHT. L. Sanguinetti was supported by the University of Pisa under the PRA 2018-2019 Research Project CONCEPT and by the Italian Ministry of Education and Research (MIUR) in the framework of the CrossLab project (Departments of Excellence).

 $0 \le \delta < 1$, conventional precoding techniques result in a sum degrees of freedom (DoF) of $K\delta$. This in turn reveals that as $\delta \to 0$ (implies constant channel estimation error), the system becomes interference limited. A possible solution to this issue is to take a rate splitting (RS) approach [7] that splits the UEs' messages into common and private parts, encode the commmon parts into a common stream, and private parts into private streams and superpose in a non-orthogonal manner the common stream on top of all private streams. The common stream is drawn from a codebook shared by all UEs and is intended to one only, but is decodable by all UEs. On the other hand, the private streams are to be decoded by the corresponding UEs only. The sum DoF achieved by RS in the DL is $1 + (K - 1)\delta$ [8], which is higher than $K\delta$ and matches the upper bound obtained from the Aligned Image Sets in [9]. Interestingly, RS not only achieves the optimal sum-DoF but the entire DoF region of the K-UE channel with imperfect CSI [10].

Motivated by the above results, the design and optimization of RS at finite values of SNR has been investigated and was found to provide significant benefits in the DL with imperfect CSI, compared to multi-user MIMO and NOMA [8], [11], [12], but also to Dirty Paper Coding [13]. The application of RS to an FDD MaMIMO system has been investigated in [14], [15]. Particularly, [14] shows that a two-layer RS architecture, so-called hierarchical RS (HRS), can bring significant benefits in MaMIMO.

In this paper, we focus on a TDD single-cell MaMIMO network and assume that all the UEs use the same pilot signal for channel estimation. Novel expressions for the SE achieved in the DL by a single-layer RS strategy are derived by applying the hardening bound to both common and private messages [2]. A maximum ratio (MR) precoding scheme is used for private streams while a precoder based on a weighted combination of the channel estimates of all UEs is adopted for the common stream. A novel algorithm is proposed to allocate the power among the common and private streams.

II. SYSTEM MODEL

We consider a single-cell MaMIMO network where the BS is equipped with M antennas and serves K UEs. We denote $\mathbf{h}_i \in \mathbb{C}^M$ the channel from UE i to the BS, and consider a correlated Rayleigh block fading model $\mathbf{h}_i \sim \mathcal{CN}(\mathbf{0}, \mathbf{R}_i)$ where $\mathbf{R}_i \in \mathbb{C}^{M \times M}$ is the covariance matrix [3, Sec. 2.2]. The Gaussian distribution is used to model the small-scale fading variations, while \mathbf{R}_i describes the macroscopic propagation

characteristics. The normalized trace $\beta_i = \frac{1}{M} \text{tr}(\mathbf{R}_i)$ is the average channel gain from the BS to UE i.

The UEs are perfectly synchronized and operate according to a TDD protocol with a data transmission phase and a pilot phase for channel estimation [3]. We consider the standard block fading TDD protocol in which each coherence block consists of τ channel uses, whereof τ_p are used for UL pilots, τ_u for UL data, and τ_d for DL data, with $\tau = \tau_p + \tau_u + \tau_d$. Only the DL is considered in this paper, i.e., $\tau_u = 0$.

A. Channel estimation

We assume that a single pilot sequence of length τ_p is used. For a total uplink pilot power of $\rho_{\rm tr}$ per UE, the BS obtains the MMSE estimate of \mathbf{h}_i as

$$\widehat{\mathbf{h}}_{i} = \mathbf{R}_{i} \mathbf{Q}^{-1} \left(\sum_{k=1}^{K} \mathbf{h}_{k} + \frac{1}{\sqrt{\rho_{\text{tr}}}} \mathbf{n}_{i} \right) \sim \mathcal{CN} \left(\mathbf{0}, \mathbf{\Phi}_{i} \right)$$
 (1)

where $\mathbf{n}_i \sim \mathcal{CN}(\mathbf{0}, \mathbf{I}_M)$ is noise, $\mathbf{\Phi}_i = \mathbf{R}_i \mathbf{Q}^{-1} \mathbf{R}_i$ and $\mathbf{Q} = \sum_{k=1}^K \mathbf{R}_k + \frac{1}{\rho_{\mathrm{tr}}} \mathbf{I}_M$. The estimation error $\widehat{\mathbf{h}}_i = \mathbf{h}_i - \widehat{\mathbf{h}}_i \sim \mathcal{CN}(\mathbf{0}, \mathbf{R}_i - \mathbf{\Phi}_i)$ is independent of $\widehat{\mathbf{h}}_i$. The mutual interference generated by the pilot-sharing UEs is known as pilot contamination and has two main consequences in the channel estimation process. The first is the reduced estimation quality, whereas the second is that the estimates $\{\widehat{\mathbf{h}}_i\}$ become correlated. If \mathbf{R}_k is invertible, we have that [3, Sec. 3.2]

$$\widehat{\mathbf{h}}_i = \mathbf{R}_i \mathbf{R}_k^{-1} \widehat{\mathbf{h}}_k \tag{2}$$

from which it follows that $\mathbb{E}\{\widehat{\mathbf{h}}_i\widehat{\mathbf{h}}_k^{\mathrm{H}}\} = \mathbf{R}_i\mathbf{Q}^{-1}\mathbf{R}_k$.

B. Rate Splitting in Downlink transmissions

The RS scheme is used in the DL for transmission. The message intended to UE k is split into two parts, $W_k = (W_{k0}, W_{k1})$. We assume that $W_{k0} \in \mathcal{W}_{k0}$ represents the common part and $W_{k1} \in \mathcal{W}_{k1}$ is the private part. All the common parts are packed into one common message, $W_c = (W_{k0}, ..., W_{K0}) \in \mathcal{W}_c$, which is encoded into a common stream ς_c using a common codebook. The private message W_{k1} is encoded in the conventional manner into the private stream ς_k . The resulting transmitted DL signal is:

$$\mathbf{x} = \underbrace{\mathbf{w}_c \varsigma_c}_{\text{Common message}} + \sum_{i=1}^{K} \underbrace{\mathbf{w}_i \varsigma_i}_{\text{Private messages}}$$
 (3)

where $\varsigma_i \sim \mathcal{CN}(0, \rho_i)$ is assigned to a precoding vector $\mathbf{w}_i \in \mathbb{C}^M$ that determines the spatial directivity of the transmission and satisfies $\mathbb{E}\{\|\mathbf{w}_i\|^2\} = 1$ so that ρ_i represents the average transmit power of UE $\forall i$. Similarly, $\varsigma_c \sim \mathcal{CN}(0, \rho_c)$ denotes the common message, which is assigned to a precoding vector $\mathbf{w}_c \in \mathbb{C}^M$ with $\mathbb{E}\{\|\mathbf{w}_c\|^2\} = 1$ so that ρ_c represents its average transmit power. We assume that

$$\rho_c + \sum_{i=1}^K \rho_i \le \rho_T \tag{4}$$

where ρ_T is the total transmit power in the DL. The received signal $y_k \in \mathbb{C}$ at UE k is given by

$$y_k = \mathbf{h}_k^{\mathrm{H}} \mathbf{w}_c \varsigma_c + \mathbf{h}_k^{\mathrm{H}} \mathbf{w}_k \varsigma_k + \sum_{i=1, i \neq k}^K \mathbf{h}_k^{\mathrm{H}} \mathbf{w}_i \varsigma_i + n_k$$
 (5)

where $n_k \sim \mathcal{CN}(0, \sigma^2)$ is the receiver noise. At each UE k, the common stream is first decoded into \widehat{W}_c , by treating the interference from the private streams as noise. Then, successive interference cancellation (SIC) is performed, which removes the common message part from the received signal. Further, the private stream ς_k is decoded into \widehat{W}_{k1} by treating the intracell interference as noise. UE k reconstructs the transmitted message by extracting \widehat{W}_{k0} from \widehat{W}_c . Further, combining with the decoded private stream to form $\widehat{W}_k = (\widehat{W}_{k0}, \widehat{W}_{k1})$.

C. Spectral efficiency

Characterizing the SE in the DL is hard since it is unclear how UE k should best estimate the effective precoded channels $\mathbf{h}_k^{\mathrm{H}}\mathbf{w}_c$ and $\mathbf{h}_k^{\mathrm{H}}\mathbf{w}_k$ that are needed for decoding the common signal ς_c and the private signal ς_k . A common approach in classical MaMIMO is to resort to the *hardening bound* [3, Sec. 4.3]. This bound relies on the assumption that the deterministic average precoded channels $\mathbb{E}\{\mathbf{h}_k^{\mathrm{H}}\mathbf{w}_c\}$ and $\mathbb{E}\{\mathbf{h}_k^{\mathrm{H}}\mathbf{w}_k\}$ are known at UE k. The received signals for the common and private messages can then be expressed as

$$y_{k,c} = \mathbb{E}\{\mathbf{h}_{k}^{\mathsf{H}}\mathbf{w}_{c}\}\varsigma_{c} + (\mathbf{h}_{k}^{\mathsf{H}}\mathbf{w}_{c} - \mathbb{E}\{\mathbf{h}_{k}^{\mathsf{H}}\mathbf{w}_{c}\})\varsigma_{c} + \sum_{i=1}^{K}\mathbf{h}_{k}^{\mathsf{H}}\mathbf{w}_{i}\varsigma_{i} + n_{k}$$

$$(6)$$

and (after SIC)

$$y_{k,p} = \mathbb{E}\{\mathbf{h}_{k}^{\mathsf{H}}\mathbf{w}_{k}\}\varsigma_{k} + (\mathbf{h}_{k}^{\mathsf{H}}\mathbf{w}_{k} - \mathbb{E}\{\mathbf{h}_{k}^{\mathsf{H}}\mathbf{w}_{k}\})\varsigma_{k} + (\mathbf{h}_{k}^{\mathsf{H}}\mathbf{w}_{c} - \mathbb{E}\{\mathbf{h}_{k}^{\mathsf{H}}\mathbf{w}_{c}\})\varsigma_{c} + \sum_{i=1}^{K} \mathbf{h}_{k}^{\mathsf{H}}\mathbf{w}_{i}\varsigma_{i} + n_{k}.$$
(7)

The following bounds can be computed.

Lemma 1. Achievable rates for the common and private messages of $UE\ k$ can be computed as

$$\mathsf{SE}_{k,c} = \frac{\tau_d}{\tau} \log_2(1 + \gamma_{k,c}) \tag{8}$$

ana

$$\mathsf{SE}_k = \frac{\tau_d}{\tau} \log_2(1 + \gamma_k) \tag{9}$$

with $\gamma_{k,c}$ and γ_k given by (11) and (12). The expectations are computed over channel realizations.

Proof: It can be proved from (6) and (7) by using standard results in MaMIMO (e.g., [3, App. C.3.6]), which are omitted for space limitations.

The achievable rate of the common message is defined as

$$\mathsf{SE}_c = \frac{\tau_d}{\tau} \log(1 + \gamma_{l_{\min},c}) \tag{13}$$

where

$$l_{\min} = \arg\min_{k} \gamma_{k,c} \tag{14}$$

$$\gamma_{k,c} = \frac{\rho_c |\mathbb{E}\{\mathbf{h}_k^{\mathrm{H}} \mathbf{w}_c\}|^2}{\sum_{i=1}^K \rho_i \mathbb{E}\{|\mathbf{h}_k^{\mathrm{H}} \mathbf{w}_i|^2\} + \rho_c \Big(\mathbb{E}\{|\mathbf{h}_k^{\mathrm{H}} \mathbf{w}_c|^2\} - |\mathbb{E}\{\mathbf{h}_k^{\mathrm{H}} \mathbf{w}_c\}|^2\Big) + \sigma^2}$$
(11)

$$\gamma_k = \frac{\rho_k |\mathbb{E}\{\mathbf{h}_k^{\mathrm{H}} \mathbf{w}_k\}|^2}{\sum\limits_{i=1}^K \rho_i \mathbb{E}\{|\mathbf{h}_k^{\mathrm{H}} \mathbf{w}_i|^2\} - \rho_k |\mathbb{E}\{\mathbf{h}_k^{\mathrm{H}} \mathbf{w}_k\}|^2 + \rho_c \Big(\mathbb{E}\{|\mathbf{h}_k^{\mathrm{H}} \mathbf{w}_c|^2\} - |\mathbb{E}\{\mathbf{h}_k^{\mathrm{H}} \mathbf{w}_c\}|^2\Big) + \sigma^2}$$
(12)

Observe that the above achievable rates can be utilized along with any precoding scheme. Moreover, each of the expectations in $\gamma_{k,c}$ and γ_k can be computed separately by means of Monte Carlo simulations. Closed forms will be provided next for the proposed precoding schemes.

III. POWER OPTIMIZATION AND PRECODING DESIGN

A common and popular choice for \mathbf{w}_k is MR precoding, defined as

$$\mathbf{w}_k^{\mathsf{MR}} = \frac{\widehat{\mathbf{h}}_k}{\sqrt{\mathbb{E}\{|\widehat{\mathbf{h}}_k|^2\}}} = \frac{\widehat{\mathbf{h}}_k}{\sqrt{\operatorname{tr}\{\mathbf{\Phi}_k\}}}$$
(15)

which has low computational complexity and allows to compute some of the expectations in closed form. Particularly, we have that (e.g., [3, App. C.3.7])

$$|\mathbb{E}\{\mathbf{h}_k^{\mathrm{H}}\mathbf{w}_k^{\mathsf{MR}}\}|^2 = \mathrm{tr}\{\mathbf{\Phi}_k\}$$
 (16)

$$\mathbb{E}\{|\mathbf{h}_k^{\mathsf{H}}\mathbf{w}_i^{\mathsf{MR}}|^2\} = \frac{\operatorname{tr}\{\mathbf{R}_k\mathbf{\Phi}_i\} + \left|\operatorname{tr}\{\mathbf{R}_k\mathbf{Q}^{-1}\mathbf{R}_i\}\right|^2}{\operatorname{tr}\{\mathbf{\Phi}_i\}}.$$
 (17)

In the remainder, we assume that MR precoding is used for private messages. Next, we look for the transmit powers that maximize the sum SE of the network and design the precoding vector for the common message.

A. Power optimization

From the above section, the sum SE, for any given precoding scheme, can be computed as:

$$SE = SE_c + \sum_{k=1}^{K} SE_k$$
 (18)

where SE_k and SE_c are given in (9) and (13), respectively. The power allocation problem can thus be formulated as:

$$\max_{\{\rho_c \ge 0, \boldsymbol{\rho} \ge \mathbf{0}\}} \quad \mathsf{SE}_c(\rho_c, \boldsymbol{\rho}) + \sum_{k=1}^K \mathsf{SE}_k(\rho_c, \boldsymbol{\rho}) \tag{19}$$

s.t.
$$\rho_c + \sum_{i=1}^K \rho_i \le \rho_T \tag{20}$$

with $\rho = [\rho_1, \dots, \rho_K]^T$. Finding the solution to the above problem is a challenge since it is not in a convex form. A possible way out consists in using the method in [16], and linearize the sum SE in (18) using a first order Taylor series approximation. The optizimation is then carried out by adopting an iterative approach in which the variables ρ_c and

Algorithm 1 ILA-WF power allocation

```
1: initialize t = 0 and \rho_c^{(0)} = 0 (no RS) and \rho_k^{(0)} = \rho_T/K. Also, \mu^{(0)} = \frac{1}{2}(\mu_u^{(0)} + \mu_l^{(0)}) with \mu_u^{(0)} = 10^5 (or some very large value) and \mu_l^{(0)} = 0.

2: repeat
3: for k = 1 to K do
4: compute \sigma_k^{(1,t)} and \sigma_k^{(2,t)}
5: use \mu^t to update p_k^t in (21)
6: end for
7: compute \sigma_c^{(1,t)} and \sigma_c^{(2,t)}
8: use \mu^t to update p_c^t in (22)
9: if \rho_c^{(t)} + \sum_k \rho_k^{(t)} > \rho_T then

10: \mu_l^{(t+1)} = \mu^{(t)}, \ \mu_l^{(t+1)} = \mu_l^{(t)}
11: else
12: \mu_u^{(t+1)} = \mu^t, \ \mu_l^{(t+1)} = \mu_l^{(t)}
13: end if
14: update \mu_l^{(t+1)} = \frac{\mu_u^{(t+1)} + \mu_l^{(t+1)}}{2}
15: update t = t + 1
16: until convergence
```

 $\{\rho_i: i=1,\ldots,K\}$ are alternatively optimized. In Appendix A, it is shown that at iteration t the powers must be updated as follows

$$\rho_k^{(t)} = \left(\frac{1}{\mu^{(t)} + \sigma_k^{(2,t)}} - \frac{1}{\sigma_k^{(1,t)}}\right)^+ \tag{21}$$

and

$$\rho_c^{(t)} = \left(\frac{1}{\mu^{(t)} + \sigma_c^{(2,t)}} - \frac{1}{\sigma_c^{(1,t)}}\right)^+ \tag{22}$$

where $(x)^+=\max(x,0)$ and the quantities $\{\sigma_k^{(1,t)},\sigma_c^{(1,t)}\}$ and $\{\sigma_k^{(2,t)},\sigma_c^{(2,t)}\}$ are defined in Appendix A. The former represent the signal powers of private and common messages at iteration t, respectively, while the latter can be interpreted as the corresponding leakage powers. This is why (21) and (22) are called interference leakage-aware water-filling (ILA-WF) power allocations [17]. Note that the Lagrange multiplier $\mu^{(t)}$ needs to satisfy the power constraint in (20) and can be computed by a bisection method [18]. The entire procedure is summarized through Algorithm 1.

As done for $\gamma_{k,c}$ and γ_k , we observe that all the quantities involved in the computation of $\{\sigma_k^{(1)},\sigma_c^{(1)}\}$ and $\{\sigma_k^{(2)},\sigma_c^{(2)}\}$ are deterministic and can be computed by means of Monte Carlo simulations for any choice of the precoding scheme for the common message. Closed form expressions are provided below for a MR-inspired precoding scheme.

B. Precoding design for common message

The optimal design of the precoding vector \mathbf{w}_c for the common message requires to solve a multi-objective problem involving $\gamma_{l_{\min},c}$ and $\{\gamma_i:\forall i\}$. To overcome this issue, we assume that the difference $\mathbb{E}\{|\mathbf{h}_k^{\mathrm{H}}\mathbf{w}_c|^2\} - |\mathbb{E}\{\mathbf{h}_k^{\mathrm{H}}\mathbf{w}_c\}|^2$ in (11) is small so that it can be neglected. The precoding vector is then suboptimally selected as the solution to the following problem:

$$\max_{\mathbf{w}_c} \min_k \pi_k |\mathbb{E}\{\mathbf{h}_k^{\mathsf{H}} \mathbf{w}_c\}|^2 \quad \text{s.t.} \quad \mathbb{E}\{\|\mathbf{w}_c\|^2\} = 1$$
 (23)

where

$$\pi_k = \frac{1}{\sum_{i=1}^K \rho_i \mathbb{E}\{|\mathbf{h}_k^{\mathsf{H}} \mathbf{w}_i|^2\} + \sigma^2}.$$
 (24)

Following [14], we heuristically select \mathbf{w}_c as a linear combination of the estimated channel vectors $\{\hat{\mathbf{h}}_i : \forall i\}$:

$$\mathbf{w}_c = \alpha \sum_{i=1}^K a_i \hat{\mathbf{h}}_i \tag{25}$$

where α is needed to satisfy the constraint $\mathbb{E}\{\|\mathbf{w}_c\|^2\} = 1$. Plugging (25) into $\mathbb{E}\{\mathbf{h}_k^{\mathrm{H}}\mathbf{w}_c\}$, we may rewrite (23) as:

$$\max_{\{a_i\}} \min_k \pi_k \left| \sum_{i=1}^K a_i \operatorname{tr} \{ \mathbf{R}_i \mathbf{Q}^{-1} \mathbf{R}_k \} \right|^2$$
 (26)

where we have neglected the scaling factor α^2 . We now observe that (26) can be reformulated as a geometric programming problem [18]:

$$\max_{t>0} t, \text{ s.t. } \mathbf{a}^{\mathrm{T}} \mathbf{u}_i \le t, \ \forall \ i = 1, .., K$$

where we have defined $\mathbf{a} = [a_1,...,a_K]^{\mathrm{T}}$ and $\mathbf{u}_i = [u_i(1),...,u_i(K)]^{\mathrm{T}}$ with entries $u_i(k) = \mathrm{tr}\{\mathbf{R}_i\mathbf{Q}^{-1}\mathbf{R}_k\}$. Once the solution \mathbf{a}^{\star} to (27) is computed, the optimal \mathbf{w}_c^{\star} is obtained as:

$$\mathbf{w}_{c}^{\star} = \frac{\sum_{i=1}^{K} a_{i}^{\star} \hat{\mathbf{h}}_{i}}{\sqrt{\sum_{i=1}^{K} \sum_{j=1}^{K} a_{i}^{\star} a_{j}^{\star} \operatorname{tr}\{\mathbf{R}_{i} \mathbf{Q}^{-1} \mathbf{R}_{j}\}}}.$$
 (28)

The expectations that depend on \mathbf{w}_c^{\star} can be computed in closed form as follows. By using (2) into (28) yields

$$\mathbb{E}\{\mathbf{h}_{k}^{\mathrm{H}}\mathbf{w}_{c}^{\star}\} = \frac{\sum_{i=1}^{K} a_{i}^{\star} \mathrm{tr}\{\mathbf{R}_{i}\mathbf{Q}^{-1}\mathbf{R}_{k}\}}{\sqrt{\sum_{i=1}^{K} \sum_{j=1}^{K} a_{i}^{\star} a_{j}^{\star} \mathrm{tr}\{\mathbf{R}_{i}\mathbf{Q}^{-1}\mathbf{R}_{j}\}}}.$$
 (29)

To compute $\mathbb{E}\{|\mathbf{h}_k^{\mathrm{H}}\mathbf{w}_c^{\star}|^2\}$, observe that it can be rewritten as

$$\mathbb{E}\{|\mathbf{h}_{k}^{\mathrm{H}}\mathbf{w}_{c}^{\star}|^{2}\} = \frac{1}{\sum_{i=1}^{K} \sum_{j=1}^{K} a_{i}^{\star} a_{j}^{\star} \mathrm{tr}\{\mathbf{R}_{i} \mathbf{Q}^{-1} \mathbf{R}_{j}\}} \times \left(\sum_{i=1}^{K} (a_{i}^{\star})^{2} \mathbb{E}\{|\widehat{\mathbf{h}}_{i}^{\mathrm{H}} \mathbf{h}_{k}|^{2}\} + \sum_{i=1}^{K} \sum_{j=1, j \neq i}^{K} a_{i}^{\star} a_{j}^{\star} \mathbb{E}\{\mathbf{h}_{k}^{\mathrm{H}} \widehat{\mathbf{h}}_{i} \widehat{\mathbf{h}}_{j} \mathbf{h}_{k}\}\right).$$
(36)

The first term in (30) becomes (e.g., [3, Eq. (C.65)])

$$\mathbb{E}\{|\widehat{\mathbf{h}}_{i}^{\mathrm{H}}\mathbf{h}_{k}|^{2}\} = \operatorname{tr}\{\mathbf{R}_{k}\mathbf{\Phi}_{i}\} + \left|\operatorname{tr}\{\mathbf{R}_{k}\mathbf{Q}^{-1}\mathbf{R}_{i}\}\right|^{2}$$
(31)

while the second one in (30) reduces to

$$\mathbb{E}\{\mathbf{h}_{k}^{\mathrm{H}}\widehat{\mathbf{h}}_{i}\widehat{\mathbf{h}}_{j}^{\mathrm{H}}\mathbf{h}_{k}\} \stackrel{(a)}{=} \mathbb{E}\{\mathbf{h}_{k}^{\mathrm{H}}\widehat{\mathbf{h}}_{i}\widehat{\mathbf{h}}_{i}^{\mathrm{H}}\mathbf{R}_{i}^{-1}\mathbf{R}_{j}\mathbf{h}_{k}\}$$
(32)
$$\stackrel{(b)}{=} \operatorname{tr}\left\{\mathbf{R}_{i}^{-1}\mathbf{R}_{j}\mathbb{E}\{\widehat{\mathbf{h}}_{k}\widehat{\mathbf{h}}_{k}^{\mathrm{H}}\widehat{\mathbf{h}}_{i}\widehat{\mathbf{h}}_{i}^{\mathrm{H}}\}\right\}$$
(33)
$$+ \operatorname{tr}\left\{\mathbf{R}_{i}^{-1}\mathbf{R}_{j}\mathbb{E}\{\widehat{\mathbf{h}}_{k}\widehat{\mathbf{h}}_{k}^{\mathrm{H}}\}\mathbb{E}\{\widehat{\mathbf{h}}_{i}\widehat{\mathbf{h}}_{i}^{\mathrm{H}}\}\right\}$$
(33)
$$\stackrel{(c)}{=} \operatorname{tr}\left\{\mathbf{R}_{i}^{-1}\mathbf{R}_{j}\mathbb{E}\{\widehat{\mathbf{h}}_{k}\widehat{\mathbf{h}}_{k}^{\mathrm{H}}\widehat{\mathbf{h}}_{i}\widehat{\mathbf{h}}_{i}^{\mathrm{H}}\}\right\}$$
(34)

where (a) uses $\hat{\mathbf{h}}_j = \mathbf{R}_j \mathbf{R}_{\hat{\iota}}^{-1} \hat{\mathbf{h}}_i$ (as it follows from (2)), (b) follows from $\hat{\mathbf{h}}_k = \tilde{\mathbf{h}}_k + \hat{\mathbf{h}}_k$ and the independence between the estimate $\hat{\mathbf{h}}_k$ and estimation error $\tilde{\mathbf{h}}_k$, whereas (c) uses $\mathbb{E}\{\tilde{\mathbf{h}}_k\tilde{\mathbf{h}}_k^{\mathrm{H}}\}\mathbb{E}\{\hat{\mathbf{h}}_i\hat{\mathbf{h}}_i^{\mathrm{H}}\} = (\mathbf{R}_k - \mathbf{\Phi}_k)\mathbf{\Phi}_i$. In Appendix B, it is shown that

$$\mathbb{E}\{\widehat{\mathbf{h}}_{k}\widehat{\mathbf{h}}_{k}^{\mathrm{H}}\widehat{\mathbf{h}}_{i}\widehat{\mathbf{h}}_{i}^{\mathrm{H}}\} = \mathrm{tr}\{\mathbf{B}_{ik}\}\mathbf{\Phi}_{k} + \mathbf{\Phi}_{k}^{1/2}(\operatorname{diag}(\mathbf{B}_{ik}) + \mathbf{B}_{ik})(\mathbf{\Phi}_{k}^{1/2})^{\mathrm{H}}$$
(35)

where $\mathbf{B}_{ik} = (\mathbf{\Phi}_k^{1/2})^{\mathrm{H}} \mathbf{R}_i \mathbf{R}_k^{-1} \mathbf{\Phi}_k^{1/2}$ and diag (\cdot) indicates the main diagonal of the enclosed matrix.

Note that, by using the above expressions and those in (16) and (17), we can eventually compute in closed form all the expectations involved in (11) and (12).

IV. SIMULATION RESULTS

To quantify the SE that can be achieved in MaMIMO with RS, we consider a cell of size $250\,\mathrm{m} \times 250\,\mathrm{m}$. The UL pilot power is $\rho_{\mathrm{tr}} = 20\,\mathrm{dBm}$, whereas the noise power in UL and DL is $\sigma^2 = -94\,\mathrm{dBm}$. The samples per coherence block are $\tau = 200$ with $\tau_p = 10$. Each BS is equipped with a uniform linear array with half-wavelength antenna spacing. Each channel consists of S = 6 scattering clusters, which are modeled by the Gaussian local scattering model [3, Sec. 2.6]. Hence, the (m_1, m_2) th element of \mathbf{R}_i is

$$[\mathbf{R}_{i}]_{m_{1},m_{2}} = \beta_{i} \times \frac{1}{S} \sum_{s=1}^{S} e^{j\pi(m_{1}-m_{2})\sin(\varphi_{i,s})} e^{-\frac{\sigma_{\varphi}^{2}}{2}(\pi(m_{1}-m_{2})\cos(\varphi_{i,s}))^{2}}$$
(36)

where β_i is the large-scale fading coefficient given by (in dB)

$$\beta_i|_{\text{dB}} = -34.53 - 38 \log_{10} \left(\frac{d_i}{1 \text{ km}}\right) + F_i$$
 (37)

with UEs being placed uniformly at random and d_i (>= 35 m) represents the distance of UE i from the BS. $F_i \sim \mathcal{N}(0,10)$ is the logarithm of the shadow fading between UE i and BS. Also, let φ_i be the geographical angle to UE i as seen from the BS. Cluster s is characterized by the randomly generated nominal angle-of-arrival $\varphi_{i,s} \sim \mathcal{U}[\varphi_i - 40^\circ, \varphi_i + 40^\circ]$ and the angles of the multipath components are Gaussian distributed around the nominal angle with standard deviation $\sigma_\varphi^2 = 10^\circ$.

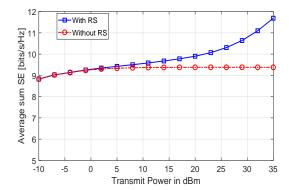


Fig. 1. Sum SE versus transmit power, with M=100 and K=10.

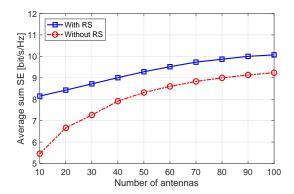


Fig. 2. Sum SE versus number of antennas with K=10 and $\rho_T=20~\mathrm{dBm}.$

Fig. 1 plots the sum SE as a function of the total transmit power defined as ρ_T (in dBm) with M=100 and K=10. Comparisons are made with a classical MaMIMO system with MR precoding and power allocated through Algorithm 1 with ρ_c fixed to 0. As seen, RS improves the sum SE significantly for values of ρ_T higher than 5 dBm. Moreover, the sum SE with RS does not saturate at high ρ_T values. This in contrast to what happens without RS, due to pilot contamination.

Fig. 2 illustrates the sum SE as a function of number of antennas, M, with K=10 and transmit power $\rho_T=20$ dBm. We observe that the RS scheme does help to mitigate the pilot contamination effect for a finite number of antennas.

Finally, in Fig. 3 we report the sum SE as a function of K with M=100 and $\rho_T=20$ dBm. As K increases, the gain provided by RS decreases. The larger K, the lower the common rate since the common message has to be decoded by all UEs. This issue can be solved by using HRS approach as in [14]; this is an interesting topic left for future work.

V. Conclusions

This paper focused on a single-cell MaMIMO system in which all the UEs use the same pilot signal in the training phase. To deal with the reduced channel estimation quality, caused by pilot contamination, a single layer RS approach was proposed and shown to improve the SE at high SNR values. However, we remark that much remains to be done, for e.g.

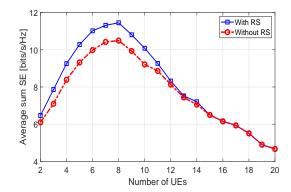


Fig. 3. Sum SE versus number of UEs with M=100 and $\rho_T=20$ dBm. extension of the current work to a multi-cell setting and the design of an efficient RS message scheme to mitigate the intercell and intra-cell interference.

APPENDIX A

Let's consider without loss of any generality the optimization of $\rho_k^{(t)}$ for given values of $\{\rho_i^{(t)}: \forall i \neq k\}$ and $\rho_c^{(t)}$. For simplicity, we drop the iteration index t. We begin by rewriting the SE of UE k as (by explicating its dependence from ρ_k)

$$\begin{aligned} \mathsf{SE}_k(\rho_k) &= \frac{\tau_d}{\tau} \log_2 \left(\frac{\mathsf{NUM}_k(\rho_k)}{\mathsf{DEN}_k(\rho_k)} \right) \\ &= \frac{\tau_d}{\tau} \left(\log_2 \left(\mathsf{NUM}_k(\rho_k) \right) - \log_2 \left(\mathsf{DEN}_k(\rho_k) \right) \right) \end{aligned} \tag{38}$$

where $\mathsf{DEN}_k(\rho_k)$ represents the denominator of γ_k in (12) while $\mathsf{NUM}_k(\rho_k) = \mathsf{DEN}_k(\rho_k) + \rho_k |\mathbb{E}\{\mathbf{h}_k^{\mathsf{H}}\mathbf{w}_k\}|^2$. Observe that $-\log_2\left(\mathsf{DEN}_k(\rho_k)\right)$ is a non-concave function of ρ_k . By linearizing it around a tentative value $\widehat{\rho}_k$, the following approximation is obtained:

$$\log_2\left(\mathsf{DEN}_k(\rho_k)\right) \approx \underbrace{\frac{\mathbb{E}\{|\mathbf{h}_k^{\scriptscriptstyle{H}}\mathbf{w}_k|^2\} - |\mathbb{E}\{\mathbf{h}_k^{\scriptscriptstyle{H}}\mathbf{w}_k\}|^2}{\mathsf{DEN}_k(\widehat{\rho}_k)}}_{\triangleq \alpha_k}(\rho_k - \widehat{\rho}_k)$$

where the terms independent of ρ_k have been neglected for simplicity. Similarly, we can rewrite SE_i as

$$\mathsf{SE}_{i}(\rho_{k}) = \frac{\tau_{d}}{\tau} \left(\log_{2} \left(\mathsf{NUM}_{i}(\rho_{k}) \right) - \log_{2} \left(\mathsf{DEN}_{i}(\rho_{k}) \right) \right). \tag{39}$$

By linearizing both terms around $\widehat{\rho}_k$

$$\log_2\left(\mathsf{NUM}_i(\rho_k)\right) \approx \frac{\mathbb{E}\{|\mathbf{h}_i^{\scriptscriptstyle{H}}\mathbf{w}_k|^2\}}{\mathsf{NUM}_i(\widehat{\rho}_k)}(\rho_k - \widehat{\rho}_k) \tag{40}$$

$$\log_2\left(\mathsf{DEN}_i(\rho_k)\right) \approx \frac{\mathbb{E}\{|\mathbf{h}_i^{\scriptscriptstyle H}\mathbf{w}_k|^2\}}{\mathsf{DEN}_i(\widehat{\rho}_k)}(\rho_k - \widehat{\rho}_k) \tag{41}$$

we obtain the following approximation for $SE_i(\rho_k)$

$$\mathsf{SE}_i(\rho_k) \approx \frac{\tau_d}{\tau} \underbrace{\left(\frac{\mathbb{E}\{|\mathbf{h}_i^{\scriptscriptstyle H} \mathbf{w}_k|^2\}}{\mathsf{NUM}_i(\widehat{\rho}_k)} - \frac{\mathbb{E}\{|\mathbf{h}_i^{\scriptscriptstyle H} \mathbf{w}_k|^2\}}{\mathsf{DEN}_i(\widehat{\rho}_k)} \right)}_{\triangleq \zeta_i} (\rho_k - \widehat{\rho}_k).$$

$$\sigma_k^{(1)} = \frac{\mathbb{E}\{|\mathbf{h}_k^{\mathsf{H}}\mathbf{w}_k|^2\}}{\sigma^2 + \widehat{\rho}_c \Big(\mathbb{E}\{|\mathbf{h}_k^{\mathsf{H}}\mathbf{w}_c|^2\} - |\mathbb{E}\{\mathbf{h}_k^{\mathsf{H}}\mathbf{w}_c\}|^2\Big) + \sum_{i=1, i \neq k}^K \widehat{\rho}_i \mathbb{E}\{|\mathbf{h}_k^{\mathsf{H}}\mathbf{w}_i|^2\}}$$
(45)

Following the same approach for the SE of the common message yields

$$\mathsf{SE}_{c}(\rho_{k}) \approx \frac{\tau_{d}}{\tau} \underbrace{\left(\frac{\mathbb{E}\{|\mathbf{h}_{l_{\min}}^{\mathsf{H}} \mathbf{w}_{k}|^{2}\}}{\mathsf{NUM}_{c,\min}(\widehat{\rho}_{k})} - \frac{\mathbb{E}\{|\mathbf{h}_{l_{\min}}^{\mathsf{H}} \mathbf{w}_{k}|^{2}\}}{\mathsf{DEN}_{c,\min}(\widehat{\rho}_{k})} \right)}_{\triangleq c} (\rho_{k} - \widehat{\rho}_{k})$$

where $\mathsf{NUM}_{c,\min}(\rho_k) = \mathsf{DEN}_{c,\min}(\rho_k) + \rho_c |\mathbb{E}\{\mathbf{h}_{\min}^{\mathsf{H}}\mathbf{w}_c\}|^2$ and $\mathsf{DEN}_{c,\min}(\rho_k)$ represents the denominator of $\gamma_{l_{\min},c}$ in (14). Putting all the above together, an approximation of the sum SE in (18) is

$$\underline{\mathsf{SE}}(\rho_k) = \frac{\tau_d}{\tau} \left(\log_2 \left(\mathsf{NUM}_k(\rho_k) \right) - \sigma_k^{(2)}(\rho_k - \widehat{\rho}_k) \right) \quad (42)$$

where

$$\sigma_k^{(2)} = \zeta_c + \alpha_k + \sum_{i=1}^K \zeta_i.$$
 (43)

Taking the derivative of its Lagrangian (obtained after adding the power constraint in (20)) and equating it to zero yields

$$\frac{\mathbb{E}\{|\mathbf{h}_k^{\mathsf{H}}\mathbf{w}_k|^2\}}{\mathsf{NUM}_k(\rho_k)} - \sigma_k^{(2)} - \mu = 0$$

$$\tag{44}$$

from which one obtain (21) in the text, with $\sigma_k^{(1)}$ given in (45). A similar approach for ρ_c yields

$$\frac{\mathbb{E}\{|\mathbf{h}_{l_{\min}}^{\mathsf{H}}\mathbf{w}_{c}|^{2}\}}{\mathsf{NUM}_{c,\min}(\rho_{c})} - \sigma_{c}^{(2)} - \mu = 0$$

$$\tag{46}$$

where $\sigma_c^{(2)}$ can be obtained as done for $\sigma_k^{(2)}$ in (43); details are omitted for space limitation. Solving (46) yields (22) in the text, where $\sigma_c^{(1)}$ is

$$\sigma_c^{(1)} = \frac{\mathbb{E}\{|\mathbf{h}_{l_{\min}}^{\mathrm{H}} \mathbf{w}_c|^2\}}{\sigma^2 + \sum_{i=1}^{K} \widehat{\rho}_i \mathbb{E}\{|\mathbf{h}_{l_{\min}}^{\mathrm{H}} \mathbf{w}_i|^2\}}.$$
 (47)

APPENDIX B

Rewrite $\hat{\mathbf{h}}_k = \mathbf{\Phi}_k^{1/2}\mathbf{c}$, with $\mathbf{c} \sim \mathcal{CN}(\mathbf{0}, \mathbf{I})$ and define the deterministic matrix $\mathbf{B}_{ik} = (\mathbf{\Phi}_k^{1/2})^{^{\mathrm{H}}}\mathbf{R}_i\mathbf{R}_k^{-1}\mathbf{\Phi}_k^{1/2}$. By recalling that $\hat{\mathbf{h}}_i = \mathbf{R}_i\mathbf{R}_k^{-1}\hat{\mathbf{h}}_k$ yields

$$\mathbb{E}\{\widehat{\mathbf{h}}_{k}\widehat{\mathbf{h}}_{k}^{\mathrm{H}}\widehat{\mathbf{h}}_{i}\widehat{\mathbf{h}}_{i}^{\mathrm{H}}\} = \mathbf{\Phi}_{k}^{1/2}\mathbb{E}\{\mathbf{c}\mathbf{c}^{\mathrm{H}}\mathbf{B}_{ik}\mathbf{c}\mathbf{c}^{\mathrm{H}}\}(\mathbf{\Phi}_{k}^{1/2})^{\mathrm{H}}.$$
 (48)

It then follows that

$$\mathbb{E}\left\{ [\mathbf{c}\mathbf{c}^{\mathsf{H}}\mathbf{B}_{ik}\mathbf{c}\mathbf{c}^{\mathsf{H}}]_{mn} \right\} = \sum_{j=1}^{M} \sum_{l=1}^{M} [\mathbf{B}_{ik}]_{lj} \mathbb{E}\left\{ c_{m}c_{l}^{*}c_{j}c_{n}^{*} \right\}. \quad (49)$$

If m = n, then (49) is always zero except for l = j:

$$\sum_{l=1}^{M} [\mathbf{B}_{ik}]_{ll} \mathbb{E} \left\{ |c_m|^2 |c_l|^2 \right\} = 3[\mathbf{B}_{ik}]_{mm} + \sum_{l=1, l \neq m}^{M} [\mathbf{B}_{ik}]_{ll} \quad (50)$$

where we have taken into that $\mathbb{E}\left\{|c_m|^4\right\} = 3$. If $m \neq n$, then (49) is always zero except for l = m and j = n

$$[\mathbf{B}_{ik}]_{mn} \mathbb{E} \{ c_m c_m^* c_m c_n^* \} = [\mathbf{B}_{ik}]_{mn}.$$
 (51)

Putting the above results together yields $\mathbb{E}\{\widehat{\mathbf{h}}_k\widehat{\mathbf{h}}_k^{\mathrm{H}}\widehat{\mathbf{h}}_i\widehat{\mathbf{h}}_i^{\mathrm{H}}\}=$ tr $\{\mathbf{B}_{ik}\}\mathbf{I}+\mathrm{diag}\left(\mathbf{B}_{ik}\right)+\mathbf{B}_{ik}.$

REFERENCES

- [1] T. L. Marzetta, "Noncooperative cellular wireless with unlimited numbers of base station antennas," *IEEE Trans. Wire. Commun.*, Nov. 2010.
- [2] T. L. Marzetta, E. G. Larsson, H. Yang, and H. Q. Ngo, "Fundamentals of Massive MIMO," in *Cambridge University Press*, 2016.
- [3] E. Björnson, J. Hoydis, and L. Sanguinetti, "Massive MIMO networks: Spectral, energy, and hardware efficiency," Foundations and Trends® in Signal Processing, vol. 11, no. 3-4, pp. 154–655, 2017.
- [4] E. Björnson, L. Sanguinetti, H. Wymeersch, J. Hoydis, and T. L. Marzetta, "Massive MIMO is a Reality What is Next? Five Promising Research Directions for Antenna Arrays," Dig. Sig. Process., Nov. 2019.
- [5] E. Björnson, J. Hoydis, and L. Sanguinetti, "Massive MIMO Has Unlimited Capacity," *IEEE Trans. on Wire. Commun.*, Jan. 2018.
- [6] L. Sanguinetti, E. Bjrnson, and J. Hoydis, "Toward massive MIMO 2.0: Understanding spatial correlation, interference suppression, and pilot contamination," *IEEE Trans. Commun.*, Jan 2020.
- [7] B. Clerckx, H. Joudeh, C. Hao, M. Dai, and B. Rassouli, "Rate Splitting for MIMO Wireless Networks: a Promising PHY-Layer Strategy for LTE Evolution," *IEEE Comm. Mag.*, vol. 54, no. 5, May. 2016.
 [8] H. Joudeh and B. Clerckx, "Sum-Rate Maximization for Linearly
- [8] H. Joudeh and B. Clerckx, "Sum-Rate Maximization for Linearly Precoded Downlink Multiuser MISO Systems With Partial CSIT: A Rate-Splitting Approach," *IEEE Trans. on Comm.*, Nov 2016.
- [9] A. G. Davoodi and S. A. Jafar, "Aligned Image Sets under Channel Uncertainty: Settling Conjectures on the Collapse of Degrees of Freedom under Finite Precision CSIT," *IEEE Trans. on Info. Theo*, Oct 2016.
- [10] E. Piovano and B. Clerckx, "Optimal DoF region of the K-user MISO BC with partial CSIT," *IEEE Commun. Lett.*, vol. 21, no. 11, Nov. 2017.
- [11] H. Joudeh and B. Clerckx, "Robust Transmission in Downlink Multiuser MISO Systems: A Rate-Splitting Approach," *IEEE Trans. On Sig. Process.*, vol. 64, no. 23, Dec. 2016.
- [12] Y. Mao, B. Clerckx, and V. O. K. Li, "Rate-Splitting Multiple Access for Downlink Communication Systems: Bridging, Generalizing, and Outperforming SDMA and NOMA," EURASIP J. Wireless Commun. Netw., vol. 2018, no. 1, May 2018.
- [13] Y. Mao and B. Clerckx, "Beyond Dirty Paper Coding for Multi-Antenna Broadcast Channel with Partial CSIT: A Rate-Splitting Approach," https://arxiv.org/abs/1912.05409, 2019.
- [14] M. Dai, B. Clerckx, D. Gesbert, and G. Caire, "A Rate Splitting Strategy for Massive MIMO with Imperfect CSIT," *IEEE Trans. on Wire. Commun.*, vol. 15, no. 7, July 2016.
- [15] A. Papazafeiropoulos, B. Clerckx, and T. Ratnarajah, "Rate-Splitting to Mitigate Residual Transceiver Hardware Impairments in Massive MIMO Systems," *IEEE Trans. on Veh. Tech.*, vol. 66, no. 9, Sept. 2017.
- [16] S. J. Kim and G. B. Giannakis, "Optimal Resource Allocation for MIMO Ad-hoc Cognitive Radio Networks," in *IEEE Trans. on Inf. Theory*, vol. 57, May 2011, pp. 3117–3131.
- [17] C. K. Thomas and D. Slock, "Deterministic Annealing for Hybrid Beamforming Design in Multi-Cell MU-MIMO Systems," in *Proc. IEEE SPAWC*, Kalamata, Greece, 2018.
- [18] S. Boyd and L. Vandenberghe, "Convex Optimization," in Cambridge, U.K.: Cambridge Univ. Press, 2004.