



OUTCOMES OF EARLY VERSUS LATE REJECTION IN KIDNEY TRANSPLANT RECIPIENTS

Aneesa Jaffer¹, Stephanie Chong^{1,2}, Salina Rai¹, Mark Harber¹, Reza Motallebzadeh^{1,2,3}

¹ Centre for Transplantation, Department of Renal Medicine, University College London & Royal Free London NHS Foundation Trust

² Institute of Immunity & Transplantation, UCL, ³ Research Department of Surgical Biotechnology, Division of Surgery & Interventional Sciences, UCL

BACKGROUND

- Several studies have suggested that late rejection (LR) has a greater effect on long-term graft survival than early rejection (ER).
- The aim of this study was to investigate the relative impact of ER and LR on graft function after kidney transplantation.

METHODS

- Retrospective analysis of patients who underwent kidney transplantation at our centre between 2006 and 2017 (excluding ABO incompatible transplants).
- ER and LR were defined as biopsyproven rejection within the first 3 months and 3 months after transplantation respectively.
- We compared the following outcomes:
 - Overall patient survival,
 - Death censored graft survival (return to dialysis or retransplantation),
 - Change in eGFR at 1 and 3 years post episode of ER/LR

RESULTS

- No significant difference in unadjusted patient survival (figure 1)
- Trend towards lower graft survival after LR at 10 years (figure 2).
- Recipients with ER sustained a lower fall in eGFR from baseline (Δ -6.4ml/min/m² vs -16.2 ml/min/1.73m² at 1yr) after 1 year (**figure 3**).
- At 3 years from diagnosis, recipients with LR had 26.9% reduction in baseline eGFR vs.10.2% in the ER group (figure 4).

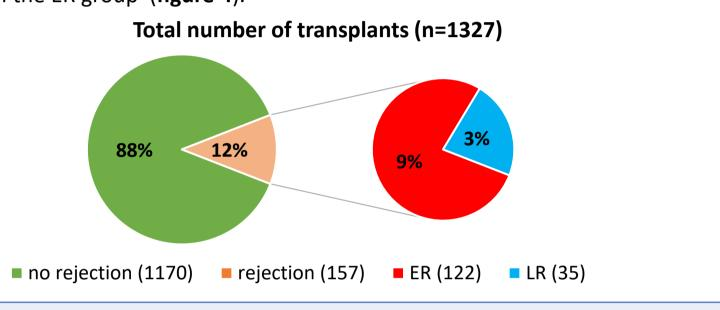


Figure 1. Kaplan Meier curves of unadjusted patient survival

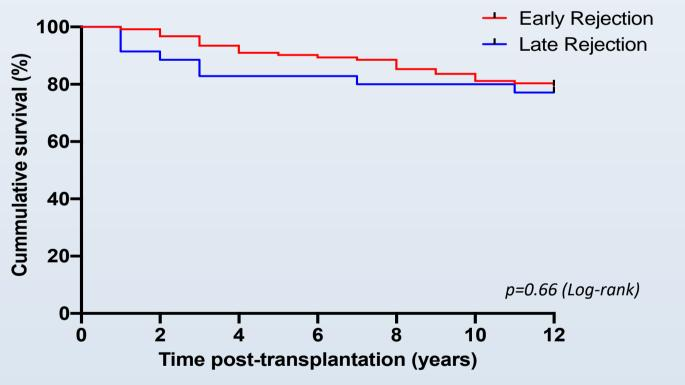


Figure 3. Absolute change in eGFR 1 year post rejection

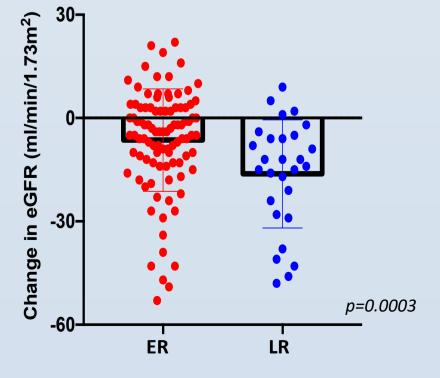


Figure 2. Kaplan Meier curves of death-censored graft survival

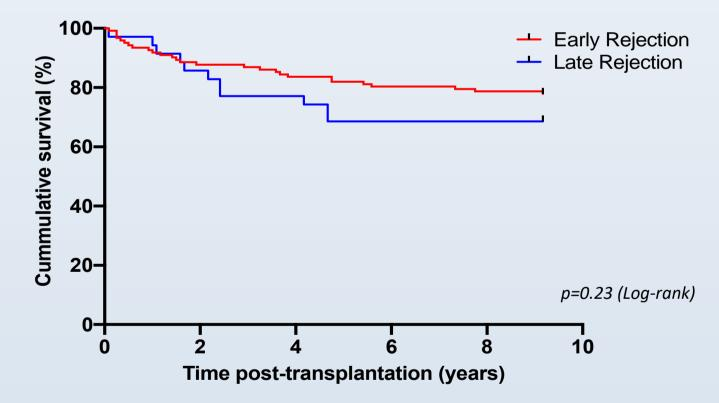
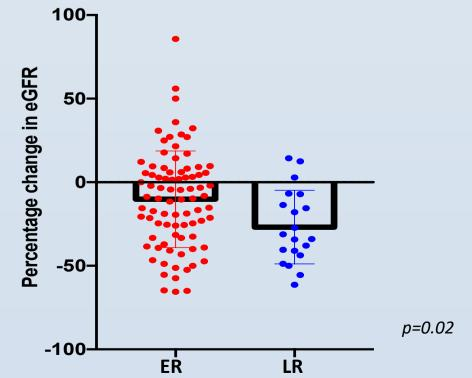


Figure 4. Percentage change in eGFR 3 years post rejection



CONCLUSION

- LR (>3months) is associated with a significantly greater decline in eGFR one year after an episode of rejection compared with ER at 1 and 3 years.
- Given the worse outcomes following LR, a greater emphasis needs to be made on efforts to predict and prevent recipients at risk of late rejection in order to avoid subsequent graft failure.