CHIMIA 57 (1997) Nr. 5 (Mai)

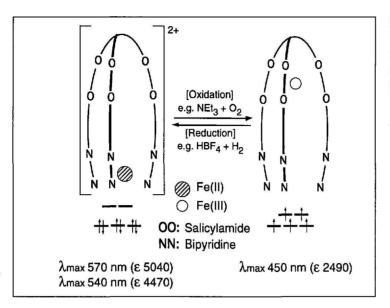


Fig. 4. An iron-based molecular switch

can then be transferred to a softer nitrogen ligand sphere, such as porphyrins, better suited to its oxidation state. 2) Protonation of the Fe<sup>III</sup>/siderophore, favoring its release. 3) Enzymatic degradation of the siderophore.

In order to mimic the iron releaseincorporation mechanism, we [9] and others [10] have designed tripodal ligands incorporating soft bipyridine and hard salicylamide binding sites. In the presence of a single Fe ion, and depending on its oxidation state, this latter coordinates selectively to one or the other site, displaying very characteristic properties in each case.

Upon oxidation or reduction, the metal ion translocates reversibly, thus allowing

information storage. This molecular device can be addressed by various means, including chiroptical-, *Mössbauer*-, optical spectroscopy as well as magnetochemical methods (*Fig. 4*).

Received: March 21, 1997

- J. Ott, G.M. Ramos Tombo, B. Schmid, L.M. Venanzi, G. Wang, T.R. Ward, *Tetrahedron Lett.* 1989, 30, 6151.
- [2] T.R. Ward, L.M. Venanzi, A. Albinati, F. Lianza, T. Gerfin, V. Gramlich, G.M. Ramos Tombo, *Helv. Chim. Acta* 1991, 74, 983.
- [3] T.R. Ward, P. Alemany, R. Hoffmann, J. Phys. Chem. 1993, 97, 7691.
- [4] L. Giannini, E. Solari, S. De Angelis, T.R. Ward, C. Floriani, A. Chiesi-Villa, C. Rizzoli, J. Am. Chem. Soc. 1995, 117, 5801.
- [5] For a recent review see: T. Auf der Heyde, Angew. Chem. Int. Ed. 1994, 33, 823.
- [6] H.H. Brintzinger, D. Fischer, R. Mühlhaupt, B. Rieger, R.M. Waymouth, Angew. Chem. Int. Ed. 1995, 34, 1143.
- [7] O. Reiser, Angew. Chem. Int. Ed. 1993, 32, 547, and refs. cited therein.
- [8] T.R. Ward, Organometallics 1996, 15, 2836.
- [9] A. Lutz, T.R. Ward, M. Albrecht, *Tetrahe*dron 1996, 52, 12197.
- [10] L. Zelikovich, J. Libman, A. Shanzer, Nature 1995, 374, 790.

## Tailored Receptors for Supramolecular Lanthanide Devices

Chimia 51 (1997) 240–242 © Neue Schweizerische Chemische Gesellschaft ISSN 0009–4293

#### **Claude Piguet\***

Although the lanthanide metal ions, Ln<sup>III</sup>, are considered as the 'chameleons' of coordination chemistry because of their weak dative bonds with common ligands, their variable coordination numbers, and limited stereochemical preferences, their peculiar 4f<sup>n</sup> electronic configurations have attracted much attention for the design of molecular devices such as contrast agents in MRI, shift reagents in NMR, luminescent stains for fluoroimmunoassays and DNA labelling, and catalysts for selective RNA sequencing [1]. A close structural control of the coordination site and the



*Claude Piguet* was born in Geneva (Switzerland) in 1961. He studied chemistry at the University of Geneva and received his M.S. degree in Chemistry in 1986. From 1986 to 1989, he was a graduate student at the Department of Inorganic Chemistry of the University of Geneva, where he obtained his Ph.D. thesis with felicitations in 1989 in the domain of coordination chemistry and dioxygen complexes. He pursued his formation as a postdoctoral fellow in the group of Prof. J.-M. Lehn at the University of Strasbourg, France (1989-1990), then he returned to Geneva in the group of Prof. A.F. Williams (1990-1994) and finally moved to Lausanne, Switzerland, in the group of Prof. J.-C.G. Bünzli (1995). In 1995, he received the Werner Medal of the New Swiss Chemical Society for his researches in the field of supramolecular chemistry of lanthanide metal ions and luminescent sensors. Since 1995, he is Lecturer in the Department of Inorganic Chemistry at the University of Geneva and recipient of the Alfred Werner Grant for the project 'Toward Organized Luminescent Materials'. His research topics and interests are the methodical studies of self-assembled supramolecular complexes with d-block and f-block metal ions, the development of lanthanide probes and sensors with predetermined structural, photophysical, and magnetic properties, and the preparation of luminescent metallomesogens containing lanthanide metal ions.

<sup>\*</sup>Correspondence: Dr. C. Piguet Department of Inorganic, Analytical, and Applied Chemistry University of Geneva 30, quai Ernest Ansermet CH-1211 Genève 4

CHIMIA 57 (1997) Nr. 5 (Mai)




Fig. 4. An iron-based molecular switch

can then be transferred to a softer nitrogen ligand sphere, such as porphyrins, better suited to its oxidation state. 2) Protonation of the Fe<sup>III</sup>/siderophore, favoring its release. 3) Enzymatic degradation of the siderophore.

In order to mimic the iron releaseincorporation mechanism, we [9] and others [10] have designed tripodal ligands incorporating soft bipyridine and hard salicylamide binding sites. In the presence of a single Fe ion, and depending on its oxidation state, this latter coordinates selectively to one or the other site, displaying very characteristic properties in each case.

Upon oxidation or reduction, the metal ion translocates reversibly, thus allowing

information storage. This molecular device can be addressed by various means, including chiroptical-, *Mössbauer*-, optical spectroscopy as well as magnetochemical methods (*Fig. 4*).

Received: March 21, 1997

- J. Ott, G.M. Ramos Tombo, B. Schmid, L.M. Venanzi, G. Wang, T.R. Ward, *Tetrahedron Lett.* 1989, 30, 6151.
- [2] T.R. Ward, L.M. Venanzi, A. Albinati, F. Lianza, T. Gerfin, V. Gramlich, G.M. Ramos Tombo, *Helv. Chim. Acta* 1991, 74, 983.
- [3] T.R. Ward, P. Alemany, R. Hoffmann, J. Phys. Chem. 1993, 97, 7691.
- [4] L. Giannini, E. Solari, S. De Angelis, T.R. Ward, C. Floriani, A. Chiesi-Villa, C. Rizzoli, J. Am. Chem. Soc. 1995, 117, 5801.
- [5] For a recent review see: T. Auf der Heyde, Angew. Chem. Int. Ed. 1994, 33, 823.
- [6] H.H. Brintzinger, D. Fischer, R. Mühlhaupt, B. Rieger, R.M. Waymouth, Angew. Chem. Int. Ed. 1995, 34, 1143.
- [7] O. Reiser, Angew. Chem. Int. Ed. 1993, 32, 547, and refs. cited therein.
- [8] T.R. Ward, Organometallics 1996, 15, 2836.
- [9] A. Lutz, T.R. Ward, M. Albrecht, *Tetrahe*dron 1996, 52, 12197.
- [10] L. Zelikovich, J. Libman, A. Shanzer, Nature 1995, 374, 790.

## Tailored Receptors for Supramolecular Lanthanide Devices

Chimia 51 (1997) 240–242 © Neue Schweizerische Chemische Gesellschaft ISSN 0009–4293

#### **Claude Piguet\***

Although the lanthanide metal ions, Ln<sup>III</sup>, are considered as the 'chameleons' of coordination chemistry because of their weak dative bonds with common ligands, their variable coordination numbers, and limited stereochemical preferences, their peculiar 4f<sup>n</sup> electronic configurations have attracted much attention for the design of molecular devices such as contrast agents in MRI, shift reagents in NMR, luminescent stains for fluoroimmunoassays and DNA labelling, and catalysts for selective RNA sequencing [1]. A close structural control of the coordination site and the

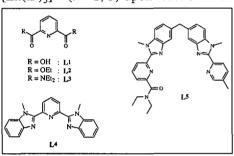


*Claude Piguet* was born in Geneva (Switzerland) in 1961. He studied chemistry at the University of Geneva and received his M.S. degree in Chemistry in 1986. From 1986 to 1989, he was a graduate student at the Department of Inorganic Chemistry of the University of Geneva, where he obtained his Ph.D. thesis with felicitations in 1989 in the domain of coordination chemistry and dioxygen complexes. He pursued his formation as a postdoctoral fellow in the group of Prof. J.-M. Lehn at the University of Strasbourg, France (1989-1990), then he returned to Geneva in the group of Prof. A.F. Williams (1990-1994) and finally moved to Lausanne, Switzerland, in the group of Prof. J.-C.G. Bünzli (1995). In 1995, he received the Werner Medal of the New Swiss Chemical Society for his researches in the field of supramolecular chemistry of lanthanide metal ions and luminescent sensors. Since 1995, he is Lecturer in the Department of Inorganic Chemistry at the University of Geneva and recipient of the Alfred Werner Grant for the project 'Toward Organized Luminescent Materials'. His research topics and interests are the methodical studies of self-assembled supramolecular complexes with d-block and f-block metal ions, the development of lanthanide probes and sensors with predetermined structural, photophysical, and magnetic properties, and the preparation of luminescent metallomesogens containing lanthanide metal ions.

<sup>\*</sup>Correspondence: Dr. C. Piguet Department of Inorganic, Analytical, and Applied Chemistry University of Geneva 30, quai Ernest Ansermet CH-1211 Genève 4

accessibility of Ln<sup>III</sup> are crucial in these functional molecular devices, and the use of the Lock and Key principle associated with macropolycyclic receptors have led to remarkable successes [2]. However, the fine tuning of the Ln<sup>III</sup> coordination sphere required for i) the selective recognition of the various Ln<sup>III</sup> according to their size and *ii*) the control of electronic, magnetic, and spectroscopic properties is often not reached with rigid preorganized receptors. A new approach based on the Induced Fit concept [3] involves the simultaneous coordination and wrapping of judiciously designed tridentate strands about Ln<sup>III</sup> to give discrete lanthanide building blocks with tunable structural and electronic properties resulting from subtle secondary interactions [1].

Ligands  $L^i$  (i = 1-3) are prototypes of such strands and they form mononuclear three-bladed propellers  $[Ln(L^1-2H)_3]^{3-}$  and  $[Ln(L^i)_3]^{3+}$  (i = 2, 3) upon reaction with



 $Ln^{III}$  [4][5]. The 1:3 complexes [Ln(L<sup>1</sup>-2H)<sub>3</sub>]<sup>3-</sup> are well-known for the complete lanthanide series and fulfil some important requirements for the design of Ln<sup>111</sup> sensors with predetermined properties: i) they are stable in water, ii) possess wellprotected coordination sites, and iii) display strong luminescence with Eu<sup>III</sup> and Tb<sup>ill</sup> [4]. However, the lack of selectivity for the coordination of different Ln<sup>III</sup> and the limited structural and electronic control associated with terminal carboxylic side arms lead us to focuse on the ester  $(L^2)$  and amide  $(L^3)$  derivatives [5]. As expected from the strong electron-attracting effect of ethoxy substituents, the carbonyl groups in  $L^2$  are poorly coordinating leading to unstable 1:3 complexes in acetonitrile (Fig. 1). Only pure 1:2 complexes can be isolated in the solid state, and the crystal structure of  $[Eu(L^2)_2(OH_2)(OTf)_2]$ -(OTf) reveals anomalously long Eu-O(carbonyl) bond distances [5]. The use of N,N'-diethylcarbamoyl side arms in L<sup>3</sup> leads to more stable three-bladed propellers  $[Ln(L^3)_3]^{3+}$  where  $Ln^{III}$  is nine-coordinated in a pseudo-tricapped trigonal prismatic site produced by the three wrapped strands. The cumulative stability constants  $\log(\beta_3)$  show a smooth increase with decreasing Ln<sup>III</sup> ionic radii attributed to elec-

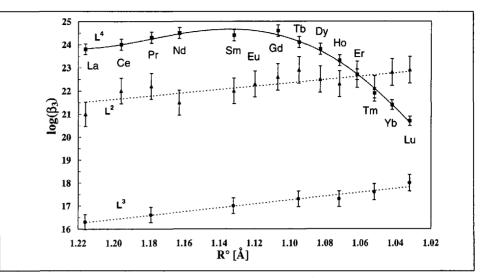


Fig. 1. Cumulative stability constants  $log(\beta_3)$  for complexes  $[Ln(L^j)_3]^{3+}$  (i = 2-4) in acetonitrile at 25°

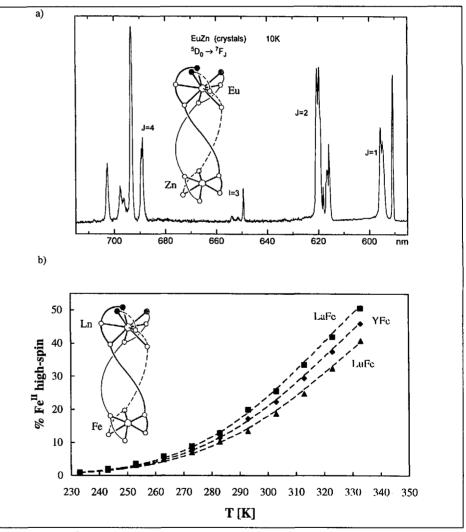


Fig. 2. a)  $[EuZn(L^5)_3]^{5+}$  as a UV  $\rightarrow$  vis light-converting device: emission spectrum under excitation through the ligand levels ( $\lambda_{exc} = 395 \text{ nm}$ ) and b)  $[LnFe(L^5)_3]^{5+}$  as tunable Fe<sup>ll</sup> spin-crossover devices: increasing fraction of Fe<sup>ll</sup> high spin for  $[LnFe(L^5)_3]^{5+}$  (Ln = La, Y, Lu) in acetonitrile

trostatic effects (*Fig. 1*), but the crystal structures of  $[Ln(L^3)_3]^{3+}$  (Ln = La, Eu) together with paramagnetic NMR studies in solution establish that the contraction of the coordination sphere required for the complexation of heavy Ln<sup>III</sup> significantly affects the wrapping of the tridentate units

leading to two different isostructural series according to the size of  $Ln^{III}$  [5]. The binding of extended aromatic benzimidazole side arms to the central pyridine ring in L<sup>4</sup> provides sufficient interstrand stacking interactions in the mononuclear triple-helical complexes  $[Ln(L^4)_3]^{3+}$  to

Received: March 21, 1997

CHIMIA 51 (1997) Nr. 5 (Mai)

give a broad peak of selectivity around  $[Gd(L^4)_3]^{3+}$ , for which interstrand  $\pi$ -stacking interactions are optimized (*Fig. 1*) [6]. Unfortunately, only faint luminescence is observed for  $[Eu(L^4)_3]^{3+}$ , probably as the result of efficient non-radiative quenching processes *via* low-energy excimer states [6].

Suitable tridentate binding units for triple-helical lanthanide building blocks derived from these structural motives thus require the simultaneous connection of benzimidazole and amide side arms to the central pyridine ring leading to unsymmetrical tridentate binding units. In order i) to increase structural control and ii) to prevent MER  $\rightarrow$  FAC isomerization of the triple-helical mononuclear Ln<sup>III</sup> building block, this unsymmetrical tridentate receptor has been incorporated into the segmental ligand L<sup>5</sup> which is expected to produce self-organized triple-helical noncovalent lanthanide podates  $[LnM(L^5)_3]^{5+}$ , where M<sup>II</sup> is a d-block metal ion occupying the facial pseudo-octahedral site produced by the three wrapped bidentate units, thus organizing the strands for their coordination to  $Ln^{III}$  [7].  $[LnM(L^5)_3]^{5+}$  are indeed selectively produced by the selfassembly processes, and various d-block metals have been introduced to induce new electronic and structural properties in the final  $Ln^{III}$  devices (*Fig.* 2). [EuZn-( $L^5$ )<sub>3</sub>]<sup>5+</sup> acts as an efficient and waterresistant UV $\rightarrow$  vis light-converting device [7], [LnFe( $L^5$ )<sub>3</sub>]<sup>5+</sup> exhibit subtle synergic effects between the two metallic sites leading to the fine tuning of the Fe<sup>II</sup> spin-crossover parameters [8], and [LnCo-( $L^5$ )<sub>3</sub>]<sup>6+</sup> represent the first inert facial noncovalent podates obtained with Ln<sup>III</sup> as templating agents [9].

These self-organized non-covalent lanthanide podates offer fascinating possibilities for the molecular and supramolecular programmation of structural and electronic properties in Ln<sup>III</sup> devices. They are currently investigated as prototypes for *i*) selective recognition of Ln<sup>III</sup>, *ii*) directional vis  $\rightarrow$  vis light conversion, *iii*) coupled optical-magnetic switches, and *iv*) luminescent metallomesogens.

I would like to acknowledge Prof. Jean-Claude G. Bünzli (University of Lausanne), Dr. Gérald Bernardinelli (University of Geneva), and Dr. Gérard Hopfgartner (F. Hoffmann-La Roche Ltd., Basel) for close collaborations. Financial supports from the Alfred Werner Foundation and the Swiss National Science Foundation are gratefully acknowledged.  C. Piguet, *Chimia* **1996**, *50*, 144; D. Parker, J.A. Gareth Williams, *J. Chem. Soc.*, *Dalton Trans.* **1996**, 3613.

- [2] N. Sabbatini, M. Guardigli, J.-M. Lehn, Coord. Chem. Rev. 1993, 123, 201; V. Alexander, Chem. Rev. 1995, 95, 273.
- [3] D.E. Koshland, Angew. Chem. Int. Ed. 1994, 33, 2375.
- [4] P.A. Brayshaw, J.-C.G. Bünzli, P. Froidevaux, J.M. Harrowfield, Y. Kim, A.N. Sobolev, *Inorg. Chem.* 1995, 34, 2068; J.M. Harrowfield, Y. Kim, B.W. Skelton, A.H. White, *Aust. J. Chem.* 1995, 48, 8071, and refs. cited therein.
- [5] F. Renaud, C. Piguet, G. Bernardinelli, J.-C.G. Bünzli, G. Hopfgartner, *Chem. Eur. J.*, submitted.
- [6] C. Piguet, J.-C.G. Bünzli, G. Bernardinelli, C.G. Bochet, P. Froidevaux, J. Chem. Soc., Dalton Trans. 1995, 83; S. Petoud, J.-C.G. Bünzli, K. Schenk, C. Piguet, F. Renaud, in preparation.
- [7] C. Piguet. G. Bernardinelli, J.-C.G. Bünzli, S. Petoud, G. Hopfgartner, J. Chem. Soc., Chem. Commun. 1995, 2575; C. Piguet, J.-C.G. Bünzli, G. Bernardinelli, G. Hopfgartner, S. Petoud, O. Schaad, J. Am. Chem. Soc. 1996, 118, 6681.
- [8] C. Piguet, E. Rivara-Minten, G. Bernardinelli, J.-C.G. Bünzli, G. Hopfgartner, J. Chem. Soc., Dalton Trans. 1997, 421.
- [9] S. Rigault, C. Piguet, G. Hopfgartner, unpublished results.

# Towards the Synthesis of Functionalized Ribonucleic Acids

Chimia 51 (1997) 242–243 © Neue Schweizerische Chemische Gesellschaft ISSN 0009–4293

Stefan Pitsch\*

### **Current Research Topics**

Being fascinated by the structure and the biological function of nucleic acids, I would like to contribute to their research. As a synthetic chemist, I am planning to investigate the synthesis, properties, and potential applications of functionalized oligonucleotides. Thereby, I am concentrating on the (so far) less intensely investigated ribonucleic acid (RNA). About one year ago, I started developing a strategy for the synthesis of C(5')-functionalized nucleoside building blocks and RNA oligonucleotides derived therefrom, and have chosen (unnatural) L-configurated RNA as a first

\*Correspondence: Dr. S. Pitsch Laboratorium für Organische Chemie Eidgenössische Technische Hochschule ETH-Zentrum Universitätstrasse 16 CH-8092 Zürich



I spent my university years at the ETH-Zürich, studying chemistry at the 'Abteilung für Naturwissenschaften' from 1984 to 1988. Having obtained my diploma, I joined the group of Prof. *Albert Eschenmoser*. During my doctorate, I contributed to the total synthesis of sugar phosphates, a project which was carried out in the context of the question, how biomolecules could have emerged abiotically. After having obtained my Ph.D. in February 1993, I continued working for my former supervisor, starting the new, still ongoing project, in which the synthesis, pairing properties, and replication of pyranosyl-RNA ('p-RNA'), an isomer of RNA, were investigated. In February 1995, I moved to San Diego and worked for eight months at the 'Scripps Institution for Oceanography' in the group of Prof. Gustaf Arrhenius. This geochemist explores the structure and synthesis of double-layered metal hydroxide minerals, naturally occurring anion-exchange materials. We studied the interaction of such minerals, containing incorporated sulfite anions, with aldehydes and developed a mineral-assisted synthesis of sugar phosphates under very mild reaction conditions. In October 1995, I returned to the ETH-Zürich and joined the group of Prof. Andrea Vasella, who generously had accepted me as 'Habilitand'. Since October 1996, I have profitted from the 'Alfred-Werner-Stipendium zur Förderung des akademischen Nachwuchses'.