Securing Legacy Firefox Extensions with SENTINEL

Kaan Onarlioglu¹, Mustafa Battal², William Robertson¹, and Engin Kirda¹

¹ Northeastern University, Boston {onarliog,wkr,ek}@ccs.neu.edu ² Bilkent University, Ankara mustafa.battal@cs.bilkent.edu.tr

Abstract. A poorly designed web browser extension with a security vulnerability may expose the whole system to an attacker. Therefore, attacks directed at "benign-but-buggy" extensions, as well as extensions that have been written with malicious intents pose significant security threats to a system running such components. Recent studies have indeed shown that many Firefox extensions are over-privileged, making them attractive attack targets. Unfortunately, users currently do not have many options when it comes to protecting themselves from extensions that may potentially be malicious. Once installed and executed, the extension needs to be trusted. This paper introduces SENTINEL, a policy enforcer for the Firefox browser that gives fine-grained control to the user over the actions of existing JavaScript Firefox extensions. The user is able to define policies (or use predefined ones) and block common attacks such as data exfiltration, remote code execution, saved password theft, and preference modification. Our evaluation of SENTINEL shows that our prototype implementation can effectively prevent concrete, realworld Firefox extension attacks without a detrimental impact on users' browsing experience.

Keywords: Web browser security, browser extensions.

1 Introduction

A browser extension (sometimes also called an add-on) is a useful software component that extends the functionality of a web browser in some way. Popular browsers such as Internet Explorer, Firefox, and Chrome have thousands of extensions that are available to their users. Such extensions typically enhance the browsing experience, and often provide extra functionality that is not available in the browser (e.g., video extractors, thumbnail generators, advanced automated form fillers, etc.). Clearly, availability of convenient browser extensions may even influence how popular a browser is. However, unfortunately, extensions may also be misused by attackers to launch privacy and security attacks against users.

A poorly designed extension with a security vulnerability may expose the whole system to an attacker. Therefore, attacks directed at "benign-but-buggy"

[©] Springer-Verlag Berlin Heidelberg 2013

extensions, as well as extensions that have been written with malicious intents pose significant security threats to a system running such a component. In fact, recent studies have shown that many Firefox extensions are over-privileged [4], and that they demonstrate insecure programming practices that may make them vulnerable to exploits [2]. While many solutions have been proposed for common web security problems (e.g., SQL injection, cross-site scripting, cross-site request forgery, logic flaws, client-side vulnerabilities, etc.), in comparison, solutions that specifically aim to mitigate browser extension-related attacks have received less attention.

Specifically, in the case of Firefox, the Mozilla Platform provides browser extensions with a rich API through XPCOM (Cross Platform Component Object Model) [20]. XPCOM is a framework that allows for platform-independent development of components, each defining a set of interfaces that offer various services to applications. Firefox extensions, mostly written in JavaScript, can interoperate with XPCOM via a technology called XPConnect. This grants them powerful capabilities such as access to the filesystem, network and stored passwords. Extensions access the XPCOM interfaces with the full privileges of the browser; in addition, the browser does not impose any restrictions on the set of XPCOM interfaces that an extension can use. As a result, extensions can potentially access and misuse sensitive system resources.

In order to address these problems, Mozilla has been developing an alternate Firefox extension development framework, called the *Add-on SDK* under the *Jetpack Project* [21]. Extensions developed using this new SDK benefit from improved security mechanisms such as fine-controlled access to XPCOM components, and isolation between different framework modules. Although this approach is effective at correcting some of the core problems associated with the security model of Firefox extensions, the Add-on SDK is not easily applicable to existing extensions (i.e., it requires extension developers to port their software to the new SDK), and it has not been widely adopted yet. In fact, we analyzed the top 1000 Firefox extensions and discovered that only 3.4% of them utilize the Jetpack approach, while the remaining 96.6% remains affected by the aforementioned security threats.

Hence, unfortunately, a user currently does not have many options when it comes to protecting herself from legacy extensions that may contain malicious functionality, or that have vulnerabilities that can be exploited by an attacker.

In this paper, we present SENTINEL, a policy enforcer for the Firefox browser that gives fine-grained control to the user over the actions of legacy JavaScript extensions. In other words, the user is able to define detailed policies (or use predefined ones) to block malicious actions, and can prevent common extension attacks such as data exfiltration, remote code execution, saved password theft, and preference modification.

In summary, this paper makes the following contributions:

 We present a novel runtime policy enforcement approach based on userdefined policies to ensure that legacy JavaScript Firefox extensions do not engage in undesired, malicious activity.

- We provide a detailed description of our design, and the implementation of the prototype system, which we call SENTINEL.
- We provide a comprehensive evaluation of SENTINEL that shows that our system can effectively prevent concrete, real-world Firefox extension attacks without a detrimental impact on users' browsing experience, and is applicable to the vast majority of existing extensions in a completely automated fashion.

The paper is structured as follows: Sect. 2 presents the threat model we assume for this study. Sect. 3 explains our approach, and how we secure extensions with SENTINEL. Sect. 4 presents implementation details of the core system components. Sect. 5 describes example attacks and the policies we implemented against them, and presents the evaluation of SENTINEL. Sect. 6 discusses the related work, and finally, Sect. 7 concludes the paper.

2 Threat Model

The threat model we assume for this work includes both malicious extensions, and "benign-but-buggy" (or "benign-but-not-security-aware") extensions.

For the first scenario, we assume that a Firefox user can be tricked into installing a browser extension specifically developed with a malicious intent, such as exfiltrating sensitive information from her computer to an attacker. In the second scenario, the extension does not have any malicious functionality by itself, but contains bugs that can open attack surfaces, or poorly designed features, which can all jeopardize the security of the rest of the system.

In both scenarios, we assume that the extensions have full access to the XP-COM interfaces and capabilities as all Firefox extensions normally do. The browser, and therefore all extensions, can run with the user's privileges and access all system resources that the user can.

Our threat model primarily covers JavaScript extensions, which according to our analysis constitutes the vast majority of top Firefox extensions (see discussion in Sect. 5.3), and attacks caused by their misuse of XPCOM. Vulnerabilities in binary extensions, external binary components in JavaScript extensions, browser plug-ins, or the browser itself are outside our threat model. Other wellknown JavaScript attacks that do not utilize XPCOM, and that are not specific to extensions (e.g., malicious DOM manipulation) are also outside the scope of this work.

3 Securing Untrusted Extensions

Figure 1 illustrates an overview of SENTINEL from the user's perspective. First, the user downloads an extension from the Internet, for instance, from the official Mozilla Firefox add-ons website. Before installation, the user runs the extension through the SENTINEL preprocessor, which automatically modifies the extension without the user's intervention, to enable runtime monitoring. The sanitized

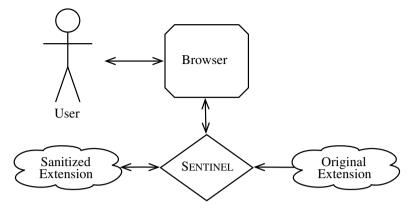


Fig. 1. Overview of SENTINEL from the user's perspective

extension is then installed to the SENTINEL-enabled Firefox as usual. At anytime, the user can create and edit policies at a per-extension granularity.

Internally, at a high level, SENTINEL monitors and intercepts all XPCOM accesses requested by JavaScript Firefox extensions at runtime, analyzes the source, type and parameters of the operation performed, and allows or denies access by consulting a local policy database.

In the rest of this section, we present our approach to designing each of the core components of SENTINEL, and describe how they operate in detail.

3.1 Intercepting XPCOM Operations

While it is possible to design SENTINEL as a monitor layer inside XPConnect, such an approach would require heavy modifications to the browser and the Mozilla Platform, which would in turn complicate implementation and deployment of the system. Furthermore, continued maintenance of the system against the rapidly evolving Firefox source code would raise additional challenges. In order to avoid these problems, we took an alternative design approach which instead involves augmenting the critical JavaScript objects that provide extensions with interfaces to XPCOM with secure policy enforcement capabilities.

JavaScript extensions communicate with XPCOM, using XPConnect, through a JavaScript object called Components. This object is automatically added to privileged JavaScript scopes of Firefox and extensions. To illustrate, the example below shows how to obtain an XPCOM object instance (in this case, nsIFile for local filesystem access) from the Components object.

Once instantiated in this way, extensions can invoke the object's methods to perform various operations via XPCOM. For example, the below code snippet demonstrates how to delete a file.

file.initWithPath("/home/user/some_file.txt"); file.remove();

SENTINEL replaces the Components object with a different JavaScript object that we call *Components Proxy*, and all other XPCOM objects obtained from it with an object that we call *Object Proxy*. These two new object types wrap around the originals, isolating extensions from direct access to XPCOM. Each operation performed on these objects, such as instantiating new objects from them, invoking their methods, or accessing their properties, is first analyzed by SENTINEL and reported to the *Policy Manager*, which decides whether the operation should be permitted. Based on the decision, the Components Proxy (or Object Proxy) either blocks the operation, or forwards the request to the original XPCOM object it wraps. Of course, if the performed operation returns another XPCOM object to the caller, it is also wrapped by an Object Proxy before being passed to the extension.

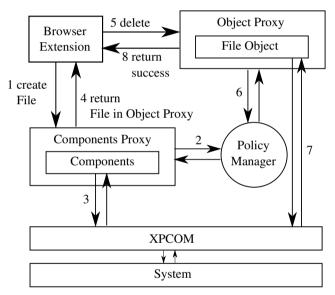


Fig. 2. An overview of SENTINEL, demonstrating how a file deletion operation can be intercepted and checked with a policy

This process is illustrated with an example in Fig. 2. In Step 1, a browser extension requests the Components Proxy to instantiate a new File object. In Step 2, the Components Proxy, before fulfilling the request, consults the Policy Manager to check whether the extension is allowed to access the filesystem. Assuming that access is granted, in Step 3, the Components Proxy forwards the request to the original Components, which in turn communicates with XPCOM to create the File object. In Step 4, the Components Proxy wraps the File

object with an Object Proxy and passes it to the extension. Steps 5, 6, 7 and 8 follow a similar pattern. The extension requests deleting the file, the Object Proxy wrapping the File object checks for write permissions to the given file, receives a positive response, and forwards the request to the encapsulated File object, which performs the delete via XPCOM.

3.2 Policy Manager

The Policy Manager is the component of SENTINEL that makes all policy decisions by comparing the information provided by the Components Proxy and the Object Proxy objects describing an XPCOM operation with a local policy database. Based on the Policy Manager's response, the corresponding proxy object decides whether the requested operation should proceed or be blocked. Alternatively, SENTINEL could be configured to prompt the user to make a decision when no corresponding policy is found, and the Policy Manager can optionally save this decision in the policy database for future use.

In order to allow fine-grained policy decisions, a proxy object creates and sends to the Policy Manager a *policy decision ticket* for each requested operation. A ticket can contain up to four pieces of information describing an XPCOM operation:

- Origin: Name of the extension that requested the operation.
- **Component/Interface Type:** The type of the object the operation is performed on.
- Operation Name (Optional): Name of the method invoked or the property accessed, if available. If the operation is to instantiate a new object, the ticket will not contain this information.
- Arguments (Optional): The arguments passed to an invoked method, if available. If the operation is to instantiate a new object, or a property access, the ticket will not contain this information.

Given such a policy decision ticket, the Policy Manager checks the policy database to find an entry with the ticket's specifications. Policy entries containing wildcards are also supported. In this way, flexible policies concerning access to different browser and system resources such as the graphical user interface, preferences, cookies, history, DOM, login credentials, filesystem and network could be constructed with a generic internal representation. Of course, access to the policy database itself is controlled with an implicit policy.

Note that the Policy Manager can also keep state information about extension actions within browsing sessions. This enables SENTINEL to support more complex policy decisions based on previous actions of an extension. For instance, it is possible to specify a policy that disallows outgoing network traffic only if the extension has previously accessed the saved passwords, in order to prevent a potential information leak or password theft attack.

4 Implementation of the Core Features

As explained in the previous section, SENTINEL is designed to minimize the modifications required on Firefox and the Mozilla Platform, to enable easy deployment and maintenance. In this section, we describe how we implemented the core features of our system in Firefox 17, and discuss the challenges we encountered.

4.1 Proxy Objects

A proxy object is a well-known programming construct that provides a metaprogramming API to developers by intercepting accesses to a given target object, and allowing the programmer to define *traps* that are executed each time a specific operation is performed on the object. This is frequently used to provide features such as security, debugging, profiling and logging. Although the JavaScript standard does not yet have support for proxy objects, Firefox's JavaScript engine, SpiderMonkey, provides its own Proxy API [19].

We utilize proxy objects to implement SENTINEL's two core components, the Components Proxy and the Object Proxy. We first proxify the original Components object made available by Firefox to all extensions to construct the Components Proxy. This proxy defines a set of traps which ensure that operations that result in instantiation of new XPCOM objects are intercepted, and the newly created object is proxified with an Object Proxy before being passed to the extension. Similarly, each Object Proxy traps all function and property accesses performed on them, issues policy decision tickets to the Policy Manager, and checks for permissions before forwarding the operation to the original XPCOM object. This process is illustrated in Fig. 3.

Note that all four pieces of information required to issue a policy decision ticket, as described in Sect. 3.2, can be obtained when a function or property

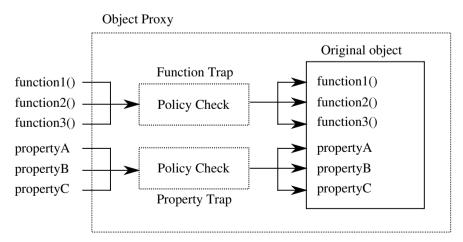


Fig. 3. Implementation of the Object Proxy using a proxy construct

access is trapped, in a generic way. The name of the extension from which the access originates can be extracted from the JavaScript call stack, and the proxy object readily makes available the rest of the information. This allows for implementing the Object Proxy in a single generic JavaScript module, which can proxify and wrap any other XPCOM object.

4.2 XPCOM Objects as Method Arguments

Some XPCOM methods invoked by an extension may expect other XPCOM objects as their arguments. However, extensions running under SENTINEL do not have access to the original objects, but only to the corresponding Object Proxies wrapping them. Consequently, when forwarding to the original object a method invocation with an Object Proxy argument, the proxy must first *deproxify* the arguments. In other words, SENTINEL must provide a mechanism to unwrap the original XPCOM objects from their proxies in order to support such function calls without breaking the underlying layers of XPCOM that are oblivious to the existence of proxified objects. At the same time, extensions should not be able to freely access this mechanism, which would otherwise enable them to entirely bypass SENTINEL by directly accessing the original XPCOM objects.

In order to address these issues, we included in the Components Proxy and Object Proxy a *deproxify* function which unwraps the JavaScript proxy and returns the original object inside. Once called, the function first looks at the JavaScript call stack to resolve the origin of the request. The unwrapping only proceeds if the caller is a SENTINEL proxy; otherwise an error is returned and access to the encapsulated object is denied. Note that we access the JavaScript call stack through a read-only property in the original Components object that cannot be directly accessed by extensions, which prevents an attacker from overwriting or masking the stack to bypass SENTINEL.

4.3 Modifications to the Browser and Extensions

As described in the previous paragraphs, the bulk of our SENTINEL implementation consists of the Components Proxy and Objects Proxy objects, implemented as two new JavaScript modules that must be included in the built-in code modules directory of Firefox, without any need for recompilation. However, some simple changes to the extensions and the browser code is also necessary.

First, extensions that are going to run under SENTINEL need to be preprocessed before installation in order to replace their Components object with our Components Proxy. This is achieved in a completely automated and straightforward manner, by inserting to the extension JavaScript code a simple routine that runs when the extension is loaded, and swaps the Components object with our proxy. In this way, all XPCOM accesses are guaranteed to be redirected through SENTINEL.

A related challenge stems from the fact that the original Components object is exposed to the extension's JavaScript context as read-only, therefore making it impossible to replace it with our proxy by default. This issue necessitates a single-line patch to the Firefox source code, which makes it possible to apply the solution described above.

A final challenge is raised by the built-in JavaScript code modules that are bundled with Firefox, and are shared by extensions and the browser to simplify common tasks [18]. For instance, FileUtils.jsm is a module that provides utility functions for accessing the filesystem, and can be imported and used by an extension as follows.

```
Components.utils.import("resource://gre/modules/FileUtils.jsm");
var file = new FileUtils.File("/home/user/some_file.txt");
```

These built-in modules often reference and use XPCOM components to perform their tasks, which may allow extensions to bypass our system. In order to solve this problem, we duplicate such built-in modules and automatically apply to them the same modifications we made to the extensions, replacing their Components object with the Components Proxy. In this way, the functions provided by these modules are also monitored by SENTINEL. Since Firefox itself also uses these modules, we keep the original unmodified modules intact. The Components Proxy then traps the above shown import method and resolves the origin of the call. Import calls originating from extensions return the modified modules, and those made by the browser return the originals.

All in all, SENTINEL is implemented in two new JavaScript modules, a singleline patch to the browser source code, and trivial modifications to extensions and built-in modules. All of the modifications to the existing code are performed in an automated fashion, and no manual effort is required to make existing extensions run under SENTINEL.

5 Evaluation

We evaluated the security, performance and applicability of our system to show that SENTINEL can effectively prevent concrete, real-world Firefox extension attacks, and does so without a detrimental impact on users' browsing experience.

5.1 Policy Examples

In order to demonstrate that SENTINEL can successfully defend a system against practical, real-world XPCOM attacks, we designed 4 attack scenarios based on previous work [8,16]. In the following, we briefly describe each attack scenario, and explain how SENTINEL policies can effectively mitigate them. We implemented each attack in a malicious extension, and verified that SENTINEL can successfully block them. Note that these techniques are not limited to malicious extensions, but they can also be used to exploit "benign-but-buggy" extensions.

Data Exfiltration. XPCOM allows access to arbitrary files on the filesystem. Consequently, an attacker can compromise an extension to read contents of sensitive files on the disk, for instance, to steal browser cookies. The below code snippet reads the contents of a sensitive file and transmits them to a server controlled by the attacker inside an HTTP request.

```
// cc = Components.classes
// ci = Components.interfaces
// open file
file = cc["@mozilla.org/file/local;1"].createInstance(ci.nsILocalFile);
file.initWithPath("~/sensitive_file.txt");
// read file contents into "data" <not shown>
// send contents to attacker-controlled server
req = cc["@mozilla.org/xmlextras/xmlhttprequest;1"].createInstance();
req.open("GET", "http://malicious-site.com/index.php?p=" + encodeURI(data), true);
req.send();
```

We implemented a generic policy which detects when an extension reads a file located outside the user's Firefox profile directory, and blocks further network access to that extension. If desired, it is also possible to implement more specific policies that only trigger when the extension reads certain sensitive directories, or that unconditionally allow access to whitelisted Internet domains. Alternatively, simpler policies could be utilized that prohibit all filesystem or network access to a given extension (or prompt the user for a decision), if the extension is not expected to require such functionality. All of the policies described here successfully blocks the data exfiltration attack.

Remote Code Execution. In a similar fashion to the above example, XPCOM can also be used to create, write to, and execute files on the disk. In the given code snippet, this capability is exploited by an attacker to download a malicious file from the Internet onto the victim's computer, and then execute it, leading to a remote code execution attack.

We implemented a generic policy to prevent extensions that write data to the disk from executing files. Similar to the previous example, it is possible to specify this policy at a finer granularity, for instance, by prohibiting the execution of only the written data but not other files. File execution could also be disabled altogether, or the user could be prompted for a decision. This policy effectively prevents the remote code execution attack.

Saved Password Theft. XPCOM provides extensions with mechanisms to store and manage user credentials. However, this same interface could be exploited by an attacker to read all saved passwords and leak them over the network. The below code snippet demonstrates such an attack, in which the user's credentials are sent to the attacker's server inside an HTTP request.

```
// retrieve stored credentials
loginManager = cc["@mozilla.org/login-manager;1"].getService(ci.nsILoginManager);
logins = loginManager.getAllLogins();
// construct string "loginsStr" from "logins" array <not shown>
// send passwords to attacker-controlled server
req = cc["@mozilla.org/xmlextras/xmlhttprequest;1"].createInstance();
req.open("GET", "http://malicious-site.com/index.php?p=" + encodeURI(loginsStr), true);
req.send();
```

This attack is a special case of a data infiltration exploit which leaks stored credentials instead of files on the disk. Consequently, a policy we implemented that looks for extensions that access the password store and denies them further network access successfully defeats the attack. Alternatively, access to the stored credentials could be denied entirely by default, and only enabled for, for example, password manager extensions. Similar policies could be used to prevent other data leaks from the browser (e.g., history and cookie theft), as well.

Preference Modification. Extensions can use XPCOM functions to change browser-wide settings or preferences of other individual extensions, which may allow an attacker to modify security-critical configuration settings (e.g., to set up a malicious web proxy), or to bypass the browser's defense mechanisms. For example, in the below scenario, an attacker modifies the settings of NoScript, an extension designed to prevent XSS and clickjacking attacks, in order to whitelist a malicious domain.

```
// get preferences
prefs = cc["@mozilla.org/preferences-service;1"].getService(ci.nsIPrefService);
prefBranch = prefs.getBranch("capability.policy.maonoscript.");
// add "malicious-site.com" to whitelist
prefBranch.setCharPref("sites", prefBranch.getCharPref("sites") + "malicious-site.com");
```

We implemented a policy that allows extensions to access and modify only their own settings. When used in combination with another policy to prevent arbitrary writes to the Mozilla profile directory, this policy successfully blocks preference modification attacks.

5.2 Runtime Performance

In order to assess the browser performance when using SENTINEL, we ran experiments with 10 popular Firefox extensions. Since there is no established way to automatically benchmark the runtime performance of an extension in an isolated manner, we used the following methodology in our experiments.

	Original Runtime (s) SENTINEL	Runtime (s)	Overhead
Adblock Plus	125	138	10.4%
FastestFox	123	132	7.3%
Firebug	154	183	18.8%
Flashblock	122	130	6.6%
Ghostery	144	146	1.4%
Greasemonkey	110	119	8.2%
Live Http Headers	132	142	7.6%
NoScript	89	91	2.3%
TextLink	133	143	7.5%
Web Developer	138	145	5.1%
Average			7.5%

 Table 1. Runtime overhead imposed by SENTINEL on Firefox when running popular extensions

We installed each individual extension on Firefox by itself, and then directed the browser to automatically visit the top 50 Alexa domains, first without, then with SENTINEL. We chose the extensions to experiment with from the list of the most popular Firefox extensions, making sure that they do not require any user interaction to function; in this way, we ensured that simply browsing the web would cause the extensions to automatically execute their core functionality. While this was the default behavior for some extensions (e.g., Adblock Plus automatically blocks advertisements on visited web pages), for others, we configured them to operate in this manner prior to our evaluation (e.g., we directed Greasemonkey, an extension that dynamically modifies web content by running user-specified JavaScript code, to find and highlight URLs in web pages). To automate the browsing task, we used Selenium WebDriver, a popular browser automation framework [22], and configured it to visit the next web site as soon as the previous one finished loading. We repeated each test 10 times to compensate for the runtime differences caused by network delays, and calculated the average runtime over all the runs. We present a summary of the results in Table 1.

In the next experiment, we measured the overhead incurred by SENTINEL on Firefox startup time. For this experiment we installed all 10 extensions together, and measured the browser launch time 10 times using the standard Firefox benchmarking tool About Startup [1]. The results show that, on the average, SENTINEL caused a **59.2%** startup delay when launching Firefox.

In our experiments, the average performance overhead was 7.5%, which suggests that SENTINEL performs efficiently with widely-used extensions when browsing popular websites, and that it does not significantly detract from the users' browsing experience. Although the browser launch time overhead was relatively higher, we note that this is a one-time performance hit which only results in a few seconds of extra wait time in practice.

5.3 Applicability of the Solution

As we have explained so far, SENTINEL is designed to enable policy enforcement on JavaScript extensions, but not binary extensions. Moreover, even JavaScript extensions could come packaged together with external binary utilities, which could allow the extension to access the system, unless SENTINEL is configured to disable file execution for that extension. In order to investigate the occurrence rate of these cases that would render SENTINEL ineffective as a defense, we downloaded the top 1000 Firefox extensions from Mozilla's official website, extracted the extension packages and all other file archives they contain, and analyzed them to detect any binary files (e.g., ELF, PE, Mach-O, Flash, Java class files, etc.), or non-JavaScript executable scripts (e.g., Perl, Python, and various shell scripts). Our analysis showed that, only **4.0%** of the extensions contained such executables, while SENTINEL could effectively be applied to the remaining **96.0%**.

Next, recall that Mozilla's new extension development framework Jetpack could possibly provide features similar to that are offered by SENTINEL. We used the same dataset of 1000 extensions above to investigate how widely Jetpack has been deployed so far, by looking for Jetpack specific files in the extension packages. This experiment showed that, only **3.4%** of our dataset utilized the Jetpack features, while the remaining **96.6%** were still using the legacy extension mechanism. These results demonstrate that, SENTINEL is applicable to and useful in the majority of cases involving popular extensions.

Finally, we manually tested running the top 50 extensions (not counting those that use the Jetpack extension framework) under our system in order to empirically ensure that SENTINEL does not unexpectedly break their functionality. We did not observe any unusual behavior or performance issues in these tests, and all the extensions functioned correctly, without a noticeable performance overhead.

6 Related Work

There is a large body of previous work that investigates the security of extension mechanisms in popular web browsers. Barth et al. [4] briefly study the Firefox extension architecture and show that many extensions do not need to run with the browser's full privileges to perform their tasks. They propose a new extension security architecture, adopted by Google Chrome, which allows for assigning extensions limited privileges at install time, and divides extensions into multiple isolated components in order to contain the impact of attacks. In two complementary recent studies, Carlini et al. [5] and Liu et al. [15] scrutinize the extension security mechanisms employed by Google Chrome against "benign-but-buggy" and malicious extensions, and evaluate their effectiveness. SENTINEL aims to address the problems identified in these works by monitoring legacy Firefox extensions and limiting their privileges at runtime, without requiring changes to the browser architecture or manual modifications to existing extensions. Liverani and Freeman [8,16] take a more practical approach and demonstrate examples of *Cross Context Scripting (XCS)* on Firefox, which could be used to exploit extensions and launch concrete attacks such as remote code execution, password theft, and filesystem access. We use attack scenarios inspired from these two works to evaluate SENTINEL in Sect.5, and show that our system can defeat these attacks.

Other works utilize static and dynamic analysis techniques to identify potential vulnerabilities in extensions. Bandhakavi et al. [2,3] propose VEX, a static information flow analysis framework for JavaScript extensions. The authors run VEX on more than two thousand Firefox extensions, track explicit information flows from injectible sources to executable sinks which could lead to vulnerabilities, and suggest that VEX could be used to assist human extension vetters. Djeric and Goel [7] investigate different classes of privilege-escalation vulnerabilities found in Firefox extensions, and propose a tainting-based system to detect them. Similarly, Dhawan and Ganapathy [6] propose SABRE, a framework for dynamically tracking in-browser information flows to detect when a JavaScript extension attempts to compromise browser security. Guha et al. [11] propose IBEX, a framework for extension authors to develop extensions with verifiable access control policies, and for curators to detect policy-violating extensions through static analysis. Wang et al. [26] dynamically track and examine the behavior of Firefox extensions using an instrumented browser and a test web site. They identify potentially dangerous activities, and discuss their security implications. Unlike the other works that focus on legacy Firefox extensions, Karim et al. [12] study the Jetpack framework and the Firefox extensions that use it by static analysis in order to identify capability leaks.

Similar to SENTINEL, there are several works that aim to limit extension privileges through runtime policy enforcement. Want et al. [27] propose an execution monitor built inside Firefox in order to enforce two specific policies on JavaScript extensions: Extensions cannot send out sensitive data after accessing them, and they cannot execute files they download from the Internet. However, their implementation and evaluation methodology are not clearly explained, and the proposed policies do not cover all of the attacks we describe in Sect. 5. Ter Louw et al. [23,24] present a code integrity checking mechanism for extension installation and a policy enforcement framework built into XPConnect and SpiderMonkey. In comparison, our approach is lighter, and we do not modify the core components or architecture of Firefox.

Many prior studies focus on securing binary plugins and external applications used within web browsers (e.g., *Browser Helper Objects* in Internet Explorer, Flash players, PDF viewers, etc.). In an early article, Martin et al. [17] explore the privacy practices of 16 browser add-ons designed for Internet Explorer version 5.0. Kirda et al. [13] use a combination of static and dynamic analysis to characterize spyware-like behavior of Internet Explorer plugins. Likewise, Li et al. [14] propose SpyGate, a system to block potentially dangerous dataflows involving sensitive information, in order to defeat spyware Internet Explorer add-ons. Other solutions that provide secure execution environments for binary browser plugins include [9,10,25,28], which employ various operating systems concepts and sandboxing of untrusted components. In contrast to these works that aim to secure binary browser plugins, our work is concerned with securing legacy JavaScript extensions in Firefox.

7 Conclusions

The legacy extension mechanism in Firefox grants extensions full access to powerful XPCOM capabilities, without any means to limit their privileges. As a result, malicious extensions, or poorly designed and buggy extension code with vulnerabilities may expose the whole system to attacks, posing a significant security and privacy threat to users.

This paper introduced SENTINEL, a runtime monitor and policy enforcer for Firefox that gives fine-grained control to the user over the actions of legacy JavaScript extensions. That is, the user is able to define complex policies (or use predefined ones) to block potentially malicious actions and prevent practical extension attacks such as data exfiltration, remote code execution, saved password theft, and preference modification.

SENTINEL can be applied to existing extensions in a completely automated fashion, without any manual user intervention. Furthermore, it does not require intrusive patches to the browser's internals, which makes it easy to deploy and maintain the system with future versions of Firefox. We evaluated our prototype implementation of SENTINEL and demonstrated that it can perform effectively against concrete attacks, and efficiently in real-world browsing scenarios, without a significant detrimental impact on the user experience.

One limitation of our work is that any additional security policies need to be defined by end-users, which especially non-tech-savvy users may find difficult. As future work, one avenue we plan to investigate is whether effective policies could be created automatically by analyzing the behavior of benign and malicious extensions.

Acknowledgment. This work was supported by ONR grant N000141210165 and Secure Business Austria. Engin Kirda also thanks Sy and Laurie Sternberg for their generous support.

References

- Add-ons for Firefox: About Startup, https://addons.mozilla.org/en-us/firefox/addon/about-startup/
- Bandhakavi, S., King, S.T., Madhusudan, P., Winslett, M.: VEX: Vetting Browser Extensions for Security Vulnerabilities. In: Proceedings of the USENIX Security Symposium. USENIX Association, Berkeley (2010)
- Bandhakavi, S., Tiku, N., Pittman, W., King, S.T., Madhusudan, P., Winslett, M.: Vetting Browser Extensions for Security Vulnerabilities with VEX. Communications of the ACM 54, 91–99 (2011)

- Barth, A., Felt, A.P., Saxena, P., Boodman, A.: Protecting Browsers from Extension Vulnerabilities. In: Proceedings of the Network and Distributed Systems Security Symposium (2010)
- Carlini, N., Felt, A.P., Wagner, D.: An Evaluation of the Google Chrome Extension Security Architecture. In: Proceedings of the USENIX Security Symposium. USENIX Association, Berkeley (2012)
- Dhawan, M., Ganapathy, V.: Analyzing Information Flow in JavaScript-Based Browser Extensions. In: Proceedings of the Annual Computer Security Applications Conference, pp. 382–391 (2009)
- Djeric, V., Goel, A.: Securing Script-Based Extensibility in Web Browsers. In: Proceedings of the USENIX Security Symposium. USENIX Association, Berkeley (2010)
- Freeman, N., Liverani, R.S.: Exploiting Cross Context Scripting Vulnerabilities in Firefox (2010), http://www.security-assessment.com/files/whitepapers/ Exploiting_Cross_Context_Scripting_vulnerabilities_in_Firefox.pdf
- Goldberg, I., Wagner, D., Thomas, R., Brewer, E.A.: A Secure Environment for Untrusted Helper Applications Confining the Wily Hacker. In: Proceedings of the USENIX Security Symposium. USENIX Association, Berkeley (1996)
- Grier, C., Tang, S., King, S.T.: Secure Web Browsing with the OP Web Browser. In: Proceedings of the IEEE Symposium on Security and Privacy, pp. 402–416. IEEE Computer Society (2008)
- Guha, A., Fredrikson, M., Livshits, B., Swamy, N.: Verified Security for Browser Extensions. In: Proceedings of the IEEE Symposium on Security and Privacy, pp. 115–130. IEEE Computer Society (2011)
- Karim, R., Dhawan, M., Ganapathy, V., Shan, C.-C.: An Analysis of the Mozilla Jetpack Extension Framework. In: Noble, J. (ed.) ECOOP 2012. LNCS, vol. 7313, pp. 333–355. Springer, Heidelberg (2012)
- Kirda, E., Kruegel, C., Banks, G., Vigna, G., Kemmerer, R.A.: Behavior-Based Spyware Detection. In: Proceedings of the USENIX Security Symposium. USENIX Association, Berkeley (2006)
- Li, Z., Wang, X., Choi, J.Y.: SpyShield: Preserving Privacy from Spy Add-ons. In: Kruegel, C., Lippmann, R., Clark, A. (eds.) RAID 2007. LNCS, vol. 4637, pp. 296–316. Springer, Heidelberg (2007)
- Liu, L., Zhang, X., Yan, G., Chen, S.: Chrome Extensions: Threat Analysis and Countermeasures. In: Proceedings of the Network and Distributed Systems Security Symposium (2012)
- 16. Liverani, R.S.: Cross Context Scripting with Firefox (2010), http://www.security-assessment.com/files/whitepapers/ Cross_Context_Scripting_with_Firefox.pdf
- Martin Jr., D.M., Smith, R.M., Brittain, M., Fetch, I., Wu, H.: The Privacy Practices of Web Browser Extensions. Communications of the ACM 44, 45–50 (2001)
- Mozilla Developer Network: JavaScript code modules, https://developer.mozilla.org/en-US/docs/ Mozilla/JavaScript_code_modules
- Mozilla Developer Network: Proxy, https://developer.mozilla.org/ en-US/docs/JavaScript/Reference/Global_Objects/Proxy
- 20. Mozilla Developer Network: XPCOM, https://developer.mozilla.org/en-US/docs/XPCOM
- 21. Mozilla Wiki: Jetpack, https://wiki.mozilla.org/Jetpack
- 22. SeleniumHQ: Selenium Web Browser Automation, http://seleniumhq.org/

- Ter Louw, M., Lim, J.S., Venkatakrishnan, V.N.: Extensible Web Browser Security. In: Hämmerli, B.M., Sommer, R. (eds.) DIMVA 2007. LNCS, vol. 4579, pp. 1–19. Springer, Heidelberg (2007)
- Ter Louw, M., Lim, J.S., Venkatakrishnan, V.N.: Enhancing Web Browser Security against Malware Extensions. Journal in Computer Virology 4, 179–195 (2008)
- Wang, H.J., Grier, C., Moshchuk, A., King, S.T., Choudhury, P., Venter, H.: The Multi-Principal OS Construction of the Gazelle Web Browser. In: Proceedings of the USENIX Security Symposium, pp. 417–432. USENIX Association, Berkeley (2009)
- Wang, J., Li, X., Liu, X., Dong, X., Wang, J., Liang, Z., Feng, Z.: An Empirical Study of Dangerous Behaviors in Firefox Extensions. In: Gollmann, D., Freiling, F.C. (eds.) ISC 2012. LNCS, vol. 7483, pp. 188–203. Springer, Heidelberg (2012)
- Wang, L., Xiang, J., Jing, J., Zhang, L.: Towards Fine-Grained Access Control on Browser Extensions. In: Ryan, M.D., Smyth, B., Wang, G. (eds.) ISPEC 2012. LNCS, vol. 7232, pp. 158–169. Springer, Heidelberg (2012)
- Yee, B., Sehr, D., Dardyk, G., Chen, J., Muth, R., Ormandy, T., Okasaka, S., Narula, N., Fullagar, N.: Native Client: A Sandbox for Portable, Untrusted x86 Native Code. In: Proceedings of the IEEE Symposium on Security and Privacy, pp. 79–93. IEEE Computer Society (2009)