

Edinburgh Research Explorer

Stairway to heaven?

Citation for published version:

Harrison, R, Bock, A & Gregson, G 2020, 'Stairway to heaven? Rethinking angel investment policy and practice', Journal of Business Venturing Insights, vol. 14, e00180. https://doi.org/10.1016/j.jbvi.2020.e00180

Digital Object Identifier (DOI):

10.1016/j.jbvi.2020.e00180

Link:

Link to publication record in Edinburgh Research Explorer

Document Version:

Peer reviewed version

Published In:

Journal of Business Venturing Insights

General rights

Copyright for the publications made accessible via the Edinburgh Research Explorer is retained by the author(s) and / or other copyright owners and it is a condition of accessing these publications that users recognise and abide by the legal requirements associated with these rights.

Take down policy
The University of Edinburgh has made every reasonable effort to ensure that Edinburgh Research Explorer content complies with UK legislation. If you believe that the public display of this file breaches copyright please contact openaccess@ed.ac.uk providing details, and we will remove access to the work immediately and investigate your claim.



STAIRWAY TO HEAVEN? RETHINKING ANGEL INVESTMENT POLICY AND PRACTICE

Richard T. Harrison¹
University of Edinburgh, UK
<u>r.harrison@ed.ac.uk</u>

Adam J. Bock University of Wisconsin-Madison, Wisconsin, USA bock2@wisc.edu

> Geoff Gregson University of Alberta, Canada ggregson@ualberta.ca

1

¹ Corresponding Author: Professor Richard T Harrison, University of Edinburgh Business School, 29 Buccleuch Place, Edinburgh, EH8 9JS, Scotland, UK. E: r.harrison@ed.ac.uk

Forthcoming in *Journal of Business Venturing Insights*

STAIRWAY TO HEAVEN? RETHINKING ANGEL INVESTMENT POLICY AND

PRACTICE

Abstract

Angel investing has grown globally across economies, accompanied by growth in both

academic and policymaking interest. In this paper, we critically analyse the current state of

knowledge about the process and impact of angel investment. We use a series of stylised facts

to highlight key trends as well as misperceptions about those trends. These include the rise of

formal and ad hoc angel groups, the efficiency of early stage risk capital markets, the complex

interaction between angel and institutional venture capital, and policymaking to address

perceived capital market failures. We review the emerging literature on angel investment

returns and draw on a new simulation-based analysis of tax incentives to challenge the rationale

for government intervention in angel investing.

Key words: angel investment; returns; simulation; tax incentives; market failure; public

policy

2

Highlights

- The "facts" of angel investing are not consistently supported by research
- Simulation of angel investing portfolios reveals high risks and variability
- The impact of tax credits on angel investment returns is disproportionate
- Rigorous research needed on market inefficiencies in early stage venture funding
- More research needed on angel/VC interaction, deadweight and success incentives

STAIRWAY TO HEAVEN? RETHINKING ANGEL INVESTMENT POLICY AND PRACTICE

1 Introduction

Notwithstanding the absence of comprehensive, robust and reliable data (Cumming and Johan 2017), research on angel investing has developed significantly since the early 1980s (Drover et al 2017; Edelman et al 2017; Wallmeroth et al 2018; White and Dumay 2017). Furthermore, the angel market itself continues to evolve; becoming more institutionalised as angel groups gain prominence (Mason et al 2019). Beyond altruism and the desire to support the entrepreneurial economy, the rationale for angel investment is that the investor will secure above market risk adjusted returns on their investment in the form of capital gains over the medium to longer term (Harrison et al 2016).

There has been considerable policy interest in developing initiatives to stimulate and grow the angel investment market (Mason 2009; Carpentier and Suret 2016). Government intervention has been justified on the basis that it addresses market inefficiencies and coordination failures that restrict access to finance by new high-growth potential ventures (Murray, 2007). In so doing, it helps realise the economic contribution of these ventures through tax incentives which rebalances the investor's risk-reward profile to encourage more investment.

The fundamental rationale for angel investing, from both investor and government perspectives, is predicated on the generation of positive returns, yet despite recent contributions this remains a significantly under-researched area (Gregson et al 2017). Further, the market failure argument remains weak. To the extent that market failures exist, in principle, there is a role for public policy (Boadway and Tremblay 2005), given that the early stage risk capital market is characterized by high levels of uncertainty, information asymmetry and agency costs with the potential for superior market returns. Understanding more clearly the distortionary

effects of market failure which justifies public funding to support private investment activity is an important issue for policy, practice and theory. Given this, in this paper we have two objectives. First, we summarise the current state of knowledge about angel investing, in the form of a series of stylised facts. Second, drawing on a simulation model of the role of tax incentives in angel investing, we reassess the arguments for and justification of government intervention in this market.

2 Background: Stylised Facts of Angel investment

The overwhelming view in both research and policy is that angel investment is a good thing: it contributes to new venture creation and growth, it benefits entrepreneurs, investors and society at large and more of it is better than less. This view rests on a number of 'stylised facts' - a simplified presentation of an empirical finding or a broad generalization that summarizes data, which although essentially true, may have inaccuracies in the detail (Arroyo Abad and Khalifa 2015) - about angel investment which were either never fully true or have become less so over time. Recognition of this qualifies the panglossian optimism of most angel research and calls into question the basis for the current levels of government support for this market. We identify six stylised facts that dominate angel research and shape the design and delivery of policies to develop the market (Table 1). In each case, the conventional wisdom is being challenged or contradicted by more recent research findings or by the evolution of the angel investment market itself.

Table 1 about here

The first stylised fact is that angel capital is available capital to which entrepreneurs have access more or less irrespective of their location (OECD 2011). In fact, although more widely available than institutional VC (Angel Research Institute 2018), given the predominance of entrepreneurial experience in the angel investor population, angel capital is not universally available but is governed by and reflects the spatiality of the existing entrepreneurial economy.

The second stylised fact is that angel capital is local capital. However, a significant minority of angels make longer-distance investments, particularly where the investment is larger, they have specialised investment preferences or where they can co-invest with trusted associates (Harrison et al 2010). Increased international angel investment is likely as it is a growing theme in the angel investment and policy communities (Harrison 2017; Coleman and Robb 2018).

The third stylised fact is that angel capital is bridging capital in a multi-stage entrepreneurial process, each of which is associated with a different financier, from the '4Fs' (family, friends, fools and fans), through angel investors to VCs and private equity to IPO. However, this sequential view has recently been challenged on the basis of a series of structural changes in the early stage risk capital market (Mason et al 2019), and angel investors are becoming 'cradle to grave' investors, seeing their portfolio companies through multiple rounds to eventual exit (Harrison et al 2010; Mason et al 2015). The fourth stylised fact is that angel investment is productive investment: however, while angel investors expect lower returns over a longer time horizon than VCs (Shane 2012), 'is it worth it?' studies (Mason and Harrison 2002) highlight the high loss rates in angel investing, the rarity of exceptional returns and the need for very large portfolios to generate consistent positive returns (Gregson et al 2017).

3 Market failure and the equity gap

The fifth stylised fact is that the angel market is an inefficient market characterised by information and signalling deficiencies that make it problematic for would-be investors and investees to meet (Collewaert et al 2010), information asymmetries between investors and investees that lead to adverse selection and moral hazard problems (Landstrom 1995), and different risk-returns expectations held by actors in the market (Ivashina and Lerner 2019).

However, there is no simple definition of market failure (Martin and Scott 2000). What market failure is not is an observed gap between the presumed demand for investment and the (lesser)

supply of capital. Investors may not meet the demand for capital for economically rational reasons, in that the risk-adjusted returns in form of the cost of capital required of investees (e.g. the percent of firm equity surrendered or the interest rate on debt) do not clear the market and match supply and demand. On this basis, the role of government on economic and/or welfare grounds is to adjust risk-reward profile to a market-clearing rate by incentivising or compensating investors to increase the availability of capital (Cumming et al 2018). However, this entrepreneurial finance market differs from conventional markets in that 'the classical supply-and-demand apparatus does not apply to ... the capital market, particularly the market for capital going to entrepreneurs' innovative projects' (Phelps 2009, 50). Rather, this market is a matching process which matches financiers with compatible entrepreneurs.

This matching process is not, however, seamless. The need for finance may not be translated into demand for finance, depressing the supply of finance and discouraging demand as ventures realign their aspirations in the light of their perception of the funding market. This represents a *demand failure* as ventures with a need for finance fail to turn that into effective demand. Alternatively, the need for finance may generate a justified demand for finance, and *market failure* is represented in the gap between the justified demand for finance and the non-provision of that finance. There is, however, a further aspect of demand in this market which is rarely discussed: *artificial demand* exists in the form of a demand for finance in the absence of need and occurs when a proposal does not meet the criteria of investors (for example, in terms of growth potential or scalability). To the extent to which artificial demand is reflected in inappropriate finance provision, there is a market failure in terms of the over-supply of finance.

A significant proportion of government intervention in the entrepreneurial finance market, justified on the basis that it is needed to address a supply-side market failure, is in fact associated with the creation of market failure by leveraging inappropriate finance provision to support artificial demand. Government - as an actor in the entrepreneurial finance market,

whether as direct investor (public sector venture capital funds), co-investor or through tax incentives - is as much the source of market failure as the solution. As Lerner (2009) has expressed it, with respect to a comparison with the US venture market, although government support has almost always been required to get entrepreneurial finance markets off the ground, 'the low returns in the European venture markets are as much a consequence as a cause of the massive public interventions in these markets'. This leads inevitably to our final stylised fact.

4 Taxation and Angel Returns

The sixth stylised fact is that government support is necessary to develop and maintain the angel investment market through support for the establishment and operation of business angel groups and networks, tax incentives and coinvestment schemes (Mason 2009; Harrison 2018; Owen and Mason 2017). There has, however, been little assessment of the effectiveness of these activities. This is particularly the case with respect to tax incentives, which represent the largest financial commitment by government to the development of the angel market.

Although few impact studies of the effects of taxation on angel investment levels in general and investment returns in particular are available (Ali et al 2017), there is a growing body of research that suggests that tax incentives stimulate angel investment (Cicchiello et al 2019; Barkoczy and Wilkinson 2019; Cumming and Li 2013), encourage more angel investment in early-stage high-risk ventures (Lipper and Sommer 2002; Maula et al 2005; Aernoudt et al 2007; Hughes 2010; Hendon et al 2012), help correct market imperfections and distortions arising from moral hazard and information asymmetries (Keuschnigg and Nielsen 2004; Gordon 2018), support the success of fund-raising campaigns (Ralcheva and Roosenboom 2016; Signori and Vismara 2016; 2018), and significantly increase the returns to angel investors (Gregson et al 2017; Carpentier and Suret 2016).

On this basis, angel tax credits to subsidize early-stage investors by providing personal income tax credits equal to a certain percentage of their investment irrespective of the investment outcome have been widely adopted (including Canada, UK, France, Germany, Ireland, Portugal, Spain, Sweden, China, Japan, Brazil, Australia and 31 states in the US – Denes et al 2019; Tuomi and Boxer 2015), and the wider adoption of tax credits is being actively promoted as a mechanism for expanding the angel market globally (OECD 2011).

However, while the primary goal of providing tax incentives is to improve after-tax returns for investors as an inducement to take on the risks and uncertainties of investing in this market (Boyns et al 2003), 'little is known about whether this objective has been reached. Further, data related to the exit of the investors involved in this type of program are extremely scarce' (Carpentier and Suret 2016, 348), and little is known about the effects of tax incentives on investors and start-ups (Denes et al 2019). Tax incentives may be counterproductive and socially wasteful if the financial returns from non-viable ventures are unsatisfactory (DeGennaro, 2012). While the availability of tax credits may lead to an increase in the volume of angel investment, this may be in the form of channeling additional investment from new investors with worse access to deals and less experience in screening start-ups into lower quality start-ups launched by less experienced entrepreneurs (Denes et al 2019). Given the evidence of assortative matching in the angel investment market, such that more experienced investors match with higher quality firms (Hsu 2004; Sørensen 2007; Ewens et al 2019), this leads to the question of whether or not policy-makers should subsidize angel investing to support regional economic and job growth, if this is not generating appropriate risk-adjusted returns (Shane 2009; Gregson et al, 2013; 2017; Mason and Brown 2013; Pierrakis 2011).

Given this paucity of information, we have explored for the first time, the impact of tax on angel investment returns by simulating, using Monte Carlo methods, angel investing portfolios using the same dataset as in previous studies (Gregson et al 2017; Dutta and Folta 2016; Zhou

and Kato 2017) (The simulation methodology is summarized in Appendix 1). In this analysis we simulate the effect of both a tax credit (corresponding to the income tax relief applicable at the time of the investment) and of capital gains tax regimes (governing the returns to the investor at exit). Figures 1 and 2 compare Median IRR (showing portfolios up to 50 investments and all portfolio sizes respectively) for the base (main) simulation, the simulation with capital gains tax, the simulation with the tax credit, and the simulation with both the capital gains tax and the tax credit. Results show that as the portfolio size increases, the tax credit benefit disproportionately outweighs the capital gains tax cost.

Figures 1 and 2 here

The simple modeling of taxes resulted in a 25% reduction of IRR, while the 25% tax credit generates an effective increase in IRR of nearly 50%. As portfolio size increases, the tax credit benefit disproportionately outweighs the capital gains tax cost, and tax credit benefits are actually improved for larger portfolios; effectively reducing the negative impact of capital gains tax. This suggests advantages for more professional angels with larger portfolios and for angel groups. These results confirm the importance of tax incentives for stimulating the flow of angel investment and are consistent with prior research (Cicchiello et al 2019; Barkoczy and Wilkinson 2019; HMRC 2016). With the exception of a number of passing comments about the impact of income tax relief on angel investment providing 'an immediate guaranteed return on their investments' (Cicchiello et al 2019; see also Boyns et al 2003; Mason and Harrison 2002), the research reported here is the first to demonstrate systematically the impact of taxation on the returns to angel investment.

However, given new evidence that angel investor tax credits are ineffective in promoting highquality entrepreneurship (Denes et al 2019), we can conclude that the provision of such incentives adjusts the risk-return profile in such a way as to divorce angel returns from the underlying economic potential of their investee companies on the one hand, and encourages the entry into the market of inexperienced investors on the other. These findings are consistent with those of Carpentier and Suret (2016), who in their review of different tax credit regimes for angels, identify very limited evidence that tax incentives for angels are effective at the firm level. Earlier research by these authors found that the combination of strong tax incentives and lack of selection capacity in tax credit programs ends up directing funds to companies with very low profitability, most of which disappear after a few years (Carpentier and Suret, 2007). Co-investing policies that attempt to encourage larger investments can also tie up disproportionate amounts of capital. As discussed above, our analysis shows that the investment size-return relationship proposed in prior studies is not clearly supported by the AIPP data-set, calling into question policies based purely on increasing deal size and suggesting that beyond a certain point, increasing angel investment size may actually generate lower returns. There may also be high deadweight from tax incentives if investments already taking place are supported (Hellmann et al 2017; Dutta and Folta 2016). These deadweight costs appear to increase with company size, which suggests that tax incentive schemes should target smaller firms (HMRC, 2016). As tax incentives can reduce the effective marginal cost of investing, in theory, more investors should be willing to supply more capital to smaller companies and at lower before-tax expected rates of return. However, from a macroeconomic perspective, tax incentives can be distortionary, leading to sub-optimal allocation of investment (e.g. to start-up companies with a lower rate of return) (European Commission, 2017).

The scale of government support for the early stage risk capital market can be significant (Table 2)²: the cost of tax relief on qualifying investments in the UK exceeds £1bn annually, relative

² Although venture capital trust (VCT) investment, made through managed pooled investment vehicles, does not meet the accepted definition of angel investment (investment decisions are taken by the fund manager, not the individual investor, and investments can be made in quoted as well as unquoted companies) it is included here as an important part of the government's package of support for early stage companies.

to gross investment through these schemes of £2.86bn (2017-18 data: EIS £1.93bn; SEIS £189m; VCT £745m). By way of comparison, total venture capital investment in the UK in 2018 was £0.99b, of which £169m was seed and startup capital (BVCA 2019).

Despite the opportunity costs involved, however, there is little evidence on the relative importance and economic efficiency of this cost of tax relief. In addition to the expense and complexity in administering tax incentive schemes, the usefulness of tax incentives also depends on the state of the economy and on the possibility of finding suitable investments (Mason, 2009). For many regions, the issue is not one of the supply of investment capital but the lack of demand from growth-aspiring businesses (Parliament 2012-13). Nor is there any evaluation of front-end tax relief (designed to increase the flow of funds committed to the market) versus back-end incentives (designed to reward success by incentivising exits), which some commentators believe to be more effective and less costly in exchequer terms (Barkoczy and Sandler 2007), notwithstanding the difficulties in taxing (and giving relief on) gains as they accrue and the portfolio distorting effects of a realisations basis tax (Gammie 2000). Indeed, the provision for the clawback of tax reliefs within a certain qualifying period (as is the case with the UK's EIS scheme, for example) can lead to a situation where activities that might otherwise be in the company's interest are not carried out: in effect, the tax relief becomes more important than the business objective (Law Society 2008).

Table 2 about here

Angel investment is frequently represented as 'smart' money, reflecting the post-investment value-added contribution of entrepreneurially experienced investors to their portfolio companies (Politis 2008; 2016). However, there has been no assessment of the distributional and welfare effects of incentivising the flow of short-term 'dumb' money (passive investment from non-entrepreneurially experienced high net worth individuals that floods the market and

skews valuations – Ibrahim 2014, 13; Boué 2007) into the market in terms of, for example, its impact on inflating valuations (and hence diminishing prospective returns) (European Commission 2012). Nor has there been any assessment of the mobilising of investment from informal investors (the so-called 'family, friends and fools') rather than from value-added angel investors who can impact new venture success (Carpentier and Suret 2016; Tuomi and Harrison 2016). Given the evidence on constant returns to scale in the angel finance market, and the corresponding absence of multiple equilibria that would justify government intervention, Cipolloni and Giordani (2019, 14) urge caution 'in justifying direct policy intervention on the demand or on the supply side of angel finance.'

5 Conclusions

The scale of government support for angel investment throws into sharp relief the question of 'is it worth it?' In theory, government intervention is justified if market failures exist and policy prescriptions address clear market distortions with measurable effect. Given the distribution of returns to investors discussed above, where investment write-offs are more common than home runs, and the evidence that the tax incentives themselves are a primary driver of returns to investors, the answer to this question is 'possibly not'.

The paper challenges some accepted 'stylised facts' informing current policy prescriptions for the angel market. We specifically note where our simulation model updates our understanding of these facts, as well as where future modelling research could add further value. In conclusion, we highlight three key issues for research and policy: the displacement effect on venture capital; the role of deadweight; and the modelling of back-end incentives.

5.1 Displacement effect on venture capital

Much of the entrepreneurial finance literature has been predicated on the existence of a risk capital 'funding escalator,' whereby venture capitalists rely on a deal flow of promising start-

up ventures, which have been funded through their early stages by local angels. From a theoretical perspective, angel and VC funding are viewed as a complementary, synergistic investment process (Harrison and Mason 2000). However, there is little evidence of a 'stepping stone' role for angel investment, with angel and VC funding appearing to be dynamic substitutes. The availability of angel capital is governed by and reinforces the spatiality of the existing entrepreneurial economy, with credentializing pushing the highest quality entrepreneurs in a locality to VC rather than angel funding. While our simulation dataset did not include information on VC participation, many of the investments were active more than 10 years, well beyond the time horizon of most VC funds. This presents an extremely interesting opportunity for future research. A dataset that includes VC and angel investing activity, including firms with both angel and VC investors, would enable portfolio-based simulation that compares returns. It could also explicitly consider whether angel investing benefits from displacing or feeding into professional venture capital. No such data set exists (Dutta and Folta 2016). However, one study which combined data from the AIPP dataset with Thompson One VentureXpert data demonstrated that 58 of 136 angel group backed ventures also received seed/early stage VC investment (39 of which did so in the same year that they received angel investment), and that VC involvement was associated with greater innovation quality and a faster realization of returns (Dutta and Folta 2016).

This reference to the importance of angel groups challenges another accepted stylised fact, that of the 'traditional' model of the solo angel investor committing their own investment capital to a small number of investments. Given the overall distribution of returns and the disproportionate influence of the rare black swan investments, our simulation suggests the need for angel investors to build a significant portfolio of investments to be reasonably sure of making an overall acceptable return. While the 'professionalization' of angel investing through

angel groups has allowed for more syndication of investments and portfolio 'risk-spreading,' very few angel groups can manage sufficiently large investment portfolios.

5.2 The role of deadweight investments

On the basis of our simulation results and of our summary of the 'stylised facts' about the angel market, we suggest that the predominance of supply-side policy prescriptions, through co-investment schemes, tax incentives or direct investment (government VC funds) have leveraged inappropriate finance provision to support artificial demand, resulting in low risk capital returns. While public funding may result in more bad deals getting funded by less experienced or less active angels, there is still no objective way to identify a priori the outlier winners in the early stage risk capital market. This is the problem of deadweight investments, which tie up capital and other ecosystem resources. Future research could extend our modelling work by identifying or building independent investment quality measures into a returns simulation. Deadweight is currently hard-coded into the model via the random selection of investments into each portfolio. The available dataset's only "measure of quality" is the exit value. Modelling deadweight requires decoupling quality from outcome; this could be accomplished in future research with datasets that have an independent measure of quality (e.g. team prior experience, board qualifications, patents) or via a pure simulation in which a novel quality variable was incorporated that was statistically linked to outcomes.

At the same time, however, if one accepts that there is plenty of investment capital but a shortage of investable deals (Mason et al 2019), government intervention through the tax system - in the form of front-end incentives in particular - represents an encouragement to individuals to participate in this market in a manner and on a scale that is predicated to result in a loss of their investment capital. This transfers the systemic risk of the cost of incentivising these investments to the general taxpayer citizen in a regressive redistributive manner. The

simulation clearly demonstrates that tax credits disproportionately increase the perceived return to angel investing, because the value of near-term tax credits is magnified due to the long hold time of many angel investments. Given that angel research and policy-making have to date prioritised a focus on the supply side of the market we believe that it is also worth considering shifting the focus to the demand side. This would address two emerging problems in the market. First, incentivisation of 'dumb money' (Macht and Robinson 2008) into the market, through provision of tax incentives and other measures, could be restricted in the interests of both the investors involved, the businesses in which they might invest and the government itself, who has to carry the consequences of business failure and underperformance that ensue. Second, improving the effective justified demand for angel investment from high-growth potential investable business ventures would be enabled by focusing attention on investment readiness programmes (Mason and Kwok 2010; Mason and Harrison, 2004).

5.3 Back-end incentives and investment returns

In light of the evidence on the returns to angels and other issues raised in this paper, we suggest that widespread incentives to encourage the front-end commitment of additional capital to the market could be reconsidered. Future research should explicitly model back-end incentives, such as tax deferments on exit within a given time-frame, to explore ways to provide explicit incentives for successful business growth, exit and reinvestment. However, modelling back-end incentives and their link to outcomes presents an intriguing challenge for exploring policy options for angel investing. It requires two new elements: the policy incentive and the model mechanism. We explore the model mechanism first. One option would be to create a randomized "early exit" variable. As each investment is selected into a portfolio during a run, that variable would determine whether investments with exits take advantage of an earlier, smaller exit opportunity. For example, an investment that takes 8 years to generate 15x return could, based on a separate random number calculation, have an option to exit at 6 years and

10x. In another run, however, the random number calculation might generate no alternatives. Creating the stochastic model for the number of years as well as the return adjustment will require careful consideration; to our knowledge no research exists providing guidance on early exit opportunity prevalence or implementation.

The related question is the nature of the policy incentive. The "early exit" variable is a black box— it assumes that there is some type of exogenous incentive without making it explicit. The obvious policy mechanism, tax relief on early exit, appears to provide tax relief for exiting early on the assumption that investors could have waited longer for a larger exit, which is something angel investors have little control over in practice (Harrison et al 2016). It is difficult to imagine what information investors would provide to government to justify this. It is also not obvious how the tax relief should be structured: as we have noted above, tax relief on capital gains could include the rollover or carrying forward of capital gains and losses or the provision of loss relief on a more favorable basis than the baseline tax system. Also, the use of minimum holding periods could be structured to support the generation and capture of knowledge spillovers and increase stability to capital structure in a way that reflects angel holding period patterns and norms. The use of maximum holding periods, on the other hand, may encourage investors to prematurely exit investments to retain tax relief and/or only select those investments that mature quickly or are close to the point of divestment. Notwithstanding the danger of a minimum holding period to retain the tax incentives leading to prioritization of tax benefits over business objectives, there is growing consensus that it is more desirable for tax incentive schemes to utilize a minimum holding period, rather than a maximum holding period or having no holding period requirement (European Commission, 2017). Providing the evidence base for such choices is a major future research agenda item.

An alternative would be something like a tax-increment-finance (TIF) policy as in the US, where taxes are deferred to a time when the organization is more able to pay them. Here, the

understanding might be that the angel would reinvest some or all of the exit capital (including what would have been paid in taxes) into new deals, and would not have to pay taxes until some or all of those investments are realized. From a modelling point of view, linking the policy to the early exit model mechanism presents a major technical and data challenge. In the case of direct tax relief, the model would presumably generate the potential randomized early exit, generate the anticipated value of the tax relief, and compare this against a hypothetical investor's IRR preferences. The TIF version requires a further series of calculations to estimate how taxes would be repaid, which would involve running the model recursively, since the expected value to the investor, and the taxes to be paid, are the result of future investing activity.

5.4 Summary

In summary, we have argued that the rationale for and scale of government intervention in and support for the angel investment market is predicated on a number of stylised facts – the universality and availability of angel capital, the localism of angel investment, the bridging role of angel capital in the 'funding escalator', the productive nature of angel investment, the inefficiency of the market, and the need for government support. The results of recent research into the angel market (in particular the rise of angel groups, the collapse of the funding escalator, and the long-tail distribution of returns on investment) challenge some of these stylised facts. Specifically, we have highlighted the problematic role of angel tax incentives in generating investor returns, attracting inexperienced investors and channelling investment to more marginal businesses. On the basis of this we conclude that the role and scale of government involvement in the angel investment market needs to be seriously rethought.

Funding. The research did not receive any specific grant from funding agencies in the public, commercial or not-for-profit sectors.

Appendix 1 Simulation Methodology

Sampled from the largest available angel returns data set, the Angel Investor Performance Project (AIPP) dataset is described in one recent review as the most reliable angel returns dataset (McDonald and DeGennaro 2016). This has been used in prior analyses (Wiltbank and Boeker 2007; McDonald and DeGennaro 2016; Gregson et al 2017; Zhou and Kato 2017). It includes information from 86 angel investing groups in North America covering 539 individual investors who made 3097 investments, resulting in 1137 exits (Wiltbank and Boeker 2007). Our analysis follows that of Gregson et al (2017). It is based on a cleaned dataset of responses from 13% (n = 70) of those investors who reported data on exits. Given that investors may be reluctant to acknowledge or report on unsuccessful exits (Harrison et al 2016; McDonald and DeGennaro 2016), selection bias may be present in the results (DeGennaro and Dwyer 2009; Wiltbank and Boeker 2007), although there is little evidence of response bias (DeGennaro and Dwyer 2014). Specifically, we simulate portfolios ranging from 5-250 investments, an investing window of 0-10 years, portfolio hold times ranging from 10 to 25 years and incorporate the impact of taxes, including tax-loss benefits associated with writing off investments. In total, we have simulated more than 11 million portfolios, totalling over 240 million hypothetical investments.

First, we addressed the issue of angel investment tax incentives. We ran the simulation analysis to incorporate a 25% tax incentive on angel investments. In this analysis, investors receive a cash tax incentive of 25% of the total investment amount, regardless of the year of investment. We incorporated United States capital gains taxes into the analysis: this currently imposes a 25% tax rate on gains obtained in less than one year and a 15% tax rate on gains obtained beyond one year. Tax losses must be distributed over time at a maximum of \$3,000 per year. Because of the technical complexity of incorporating this into the analysis, we have instead simply assumed that tax losses would be recognized in the year obtained. While this is arbitrary

and counter to actual tax accounting, it is a necessary simplification to recognize the value of tax loss harvesting.

Second, we report the results of the basic taxation analysis. The tax credit was implemented as a one-time positive cash flow equal to 25% of the investment amount in whatever year the investment was made. As would be expected, this results in a significant positive impact on returns, as most of the credits are obtained in the first year. Capital gains/loss tax was implemented as one-time negative/positive cash flows based on a 25% short-term and 15% long-term rate.

References

Aernoudt, R., San José, A., & Roure, J. (2007) Executive forum: Public support for the business angel market in Europe–a critical review. *Venture Capital: An International Journal of Entrepreneurial Finance* 9 (1): 71-84.

Ali, S., Berger, M., Botelho, T., Duvy, J. N., Frencia, C., Gluntz, P., Delater, A., Lichy, G., Losso, J. & Pellens, M. (2017). *Understanding the nature and impact of the business angels in funding research and innovation*. ZEW-Gutachten und Forschungsberichte, Zentrum für Europäische Wirtschaftsforchung (ZEW), Mannheim.

Angel Research Institute (2018) HALO Report: Annual Report on Angel Investments, HALO Report Partner, https://angelresourceinstitute.org/reports/ARI-HALO-2018.pdf

Antretter, T., Sirén, C., Grichnik, D., & Wincent, J. (2018) How Individual Business Angels Increase Investment Returns Through Angel Networks: The Impact of Diversification and Network Centrality on Portfolio Performance.

Arroyo Abad L and Khalifa K (2015) What are stylized facts? *Journal of Economic Methodology*, 22:2, 143-156, DOI: 10.1080/1350178X.2015.1024878

Barkoczy, S., & Wilkinson, T. (2019) *Incentivising Angels: A Comparative Framework of Tax Incentives for Start-Up Investors*. Springer.

Barkoczy, S. and Sandler, D. (2007) *Government Venture Capital Incentives: A Multi-Jurisdiction Comparative Analysis*, Australian Tax Research Foundation, Research Study No. 46, Southwood Press Pty Ltd., Australia.

Benjamin, G. A. and Margulis, J. B. (2000) *Angel Financing: How to Find and Invest in Private Equity*. Wiley, New York.

Boadway, R., & Tremblay, J. F. (2005) Public economics and startup entrepreneurs. In *Venture Capital, Entrepreneurship, and Public Policy*, CESifo Seminar Series, The MIT Press. Cambridge, Massachusetts (pp. 181-219).

Bonini, S., Capizzi, V., Valletta, M., & Zocchi, P. (2018) Angel network affiliation and business angels' investment practices. *Journal of Corporate Finance*, 50, 592-608.

Bonini, S., Capizzi, V. and Zocchi, P. (2019) The performance of angel-backed companies, *Journal of Banking & Finance*, 100, 328-345 Botelho, T., Harrison, R., & Mason, C. (2019) Business angel exits: a theory of planned behaviour perspective. *Small Business Economics*, 1-20.

Boué, A. R. (2007). Value Added from Venture Capital Investors: What is it and how does it get into Venture? IPO Beteiligungs-Management AG,1-38

Boyns, N., Cox, M., Spires, R. and Hughes, A. (2003) *Research into the Enterprise Investment Scheme and Venture Capital Trusts*. Cambridge: PACEC.

BVCA (2019) *Report on Investment Activity 2018*. Chancery Lane, London, UK. https://www.bvca.co.uk/Research/Industry-Activity

Capizzi, V. (2015) The Returns of Business Angel Investments and Their Major Determinants, *Venture Capital*, 17, 271–298

Carpentier, C., & Suret, J. M. (2007) On the usefulness of tax incentives for informal investors. *Venture Capital*, 9(1), 1-22.

Carpentier, C. and Suret, J-M (2016) The effectiveness of tax incentives for business angels. In C Mason and H Landström (eds) *Handbook of Research on Venture Capital: Vol. 3. Business Angels*, Cheltenham: Edward Elgar, pp 327-354.

Chemmanur, T., & Chen, Z. (2006) Venture capitalists versus angels: the dynamics of private firm financing contracts. Carroll School of Management. Boston College. Working Paper.

Chemmanur, T. J., & Chen, Z. (2014) Venture capitalists versus angels: The dynamics of private firm financing contracts. *The Review of Corporate Finance Studies*, 3(1-2), 39-86.

Cicchiello, A. F., Battaglia, F., & Monferrà, S. (2019) Crowdfunding tax incentives in Europe: a comparative analysis. *The European Journal of Finance*, 25(18), 1856-1882.

Cipollone, A., & Giordani, P. E. (2019) Entrepreneurs meet financiers: Evidence from the business angel market. *Journal of Business Venturing*, 34(5), 105913.

Coleman S and Robb A (2018) Executive forum. Linking women's growth-oriented entrepreneurship policy and practice: results from the Rising Tide Angel Training Program, *Venture Capital: An International Journal of Entrepreneurial Finance* 20, 211-231

Collewaert, V., Manigart, S., & Aernoudt, R. (2010) An assessment of government funding of business angel networks in Flanders. *Regional Studies*, 44(1), 119-130.

Cumming, D., Johan, S., & Zhang, Y. (2018) Public policy towards entrepreneurial finance: spillovers and the scale-up gap. *Oxford Review of Economic Policy*, 34(4), 652-675.

Cumming, D. and Li, D. (2013) Public policy, entrepreneurship, and venture capital in the United States, *Journal of Corporate Finance*, 23, 345-367.

Cumming, D and Johan S (2017) The problems with and promise of entrepreneurial finance, *Strategic Entrepreneurship Journal*, 11, 357-370

Cumming, D., & Zhang, M. (2019) Angel investors around the world. *Journal of International Business Studies*, 50(5), 692-719.

DeGennaro, R. P. (2012) Angel investors and their investments. *The Oxford Handbook of Entrepreneurial Finance*, 392-423.

DeGennaro, R. P., & Dwyer Jr, G. P. (2009) Expected returns to angel investors. Federal Reserve Bank of Atlanta Working Paper.

DeGennaro, R. P., and Dwyer, G. P. (2014) Expected Returns to Stock Investments by Angel Investors in Groups, *European Financial Management*, 20, 739-755.

Denes, M., Wang, X., and Xu, T (2019) Financing Entrepreneurship: Tax Incentives for Early-Stage Investors, available at http://jhfinance.web.unc.edu/files/2019/12/2020_Denes_Wang_Xu_Financing_Entrepreneurship_Tax_Incentives_for_Early_Stage_Investors.pdf (accessed 30 May 2020)

Drover W, Busenitz L, Matusik S, Townsend D, Anglin A, Dushnitsky G (2017) A Review and Road Map of Entrepreneurial Equity Financing Research: Venture Capital, Corporate Venture Capital, Angel Investment, Crowdfunding, and Accelerators, *Journal of Management* 43, 1820-1853.

Dutta, S., & Folta, T. B. (2016) A comparison of the effect of angels and venture capitalists on innovation and value creation, *Journal of Business Venturing*, 31(1), 39-54.

Edelman LF, Manolova TS and Brush CG (2017), "Angel Investing: A Literature Review", Foundations and Trends® in Entrepreneurship 13, 265-439. http://dx.doi.org/10.1561/0300000051

EBAN (2018) EBAN Statistics Compendium. European Early Stage Market Statistics 2017. Brussels: EBAN

Elitzur, R. and Gavious, A. (2003) Contracting, signaling, and moral hazard: a model of entrepreneurs, angels, and venture capitalists. *Journal of Business Venturing* 18(6), 709–725.

European Commission (2012) Evaluation of EU Member States' Business Angel Markets and Policies, Final report.

European Commission (2016) Understanding the Nature and Impact of the business angels in Funding Research and Innovation. Directorate European Commission/DG CNECT -F1 Innovation Unit

European Commission (2017) Effectiveness of tax incentives for venture capital and business angels to foster the investment of SMEs and start-ups, Working Paper N. 68 – 2017, Luxembourg: Office for Official Publications of the European Communities. https://ec.europa.eu/taxation_customs/sites/taxation/files/taxation_paper_69_vc-ba.pdf

Ewens, M., Gorbenko, A.S., Korteweg, A.G., 2019. Venture capital contracts. Working paper, available at http://uncipc.org/wp-content/uploads/2019/02/Ewens-Gorbenko-Korteweg_vc-contracts.pdf (accessed 30 May 2020)

Gammie M (2000) Taxing capital gains: thoughts from the UK. *University of New South Wales Law Journal* 41

Gaston, R. J., (1990) Financing Entrepreneurs: The Anatomy Of A Hidden Market. In *Financing Economic Development*, edited by R. D. Bingham, E.W. Hill and S. B. White, pp 266-284. Sage, Newbury Park.

Goldfarb, B., Hoberg, G., Kirsch, D., & Triantis, A. (2009) Does angel participation matter? An analysis of early venture financing. University of Maryland. Available at https://www.researchgate.net/publication/228238788_Does_Angel_Participation_Matter_An_Analysis of Early Venture Financing (accessed 27 May 2020)

Gordon, R. (2018) How should taxes be designed to encourage entrepreneurship? *Journal of Public Economics* 166: 1-11.

Gregson, G., Bock, A. J., & Harrison, R. T. (2017) A review and simulation of business angel investment returns. *Venture Capital*, 19(4), 285-311.

Gregson, G., Mann, S., & Harrison, R. (2013) Business angel syndication and the evolution of risk capital in a small market economy: evidence from Scotland. *Managerial and Decision Economics*, 34(2), 95-107.

Gregson, G. (2014) Financing new ventures: An entrepreneur's guide to business angel investment. Business Expert Press.

Harrison, R. T. (2017) The internationalisation of business angel investment activity: a review and research agenda, *Venture Capital: An International Journal of Entrepreneurial Finance* 19, 119-127

Harrison, R. T. (2018) Crossing the chasm: the role of co-investment funds in strengthening the regional business angel ecosystem. *Small Enterprise Research*, 25(1), 3-22.

Harrison R T and Mason C M (2000) Venture capital market complementarities: the links between business angels and venture capital funds in the UK, *Venture Capital: An International Journal of Entrepreneurial Finance* 2 (3), 223-242

Harrison, R. T. and Mason, C. M. (2018) Backing the horse or the jockey? Due diligence, agency costs, information and the evaluation of risk by business angel investors, *International Review of Entrepreneurship* 15, 269-290

Harrison, R. T., & Mason, C. M. (2019). Venture Capital 20 years on: reflections on the evolution of a field. *Venture capital: An International Journal of Entrepreneurial* Finance 21, 1-34

Harrison, R. T., Botelho, T., & Mason, C. M. (2016) Patient capital in entrepreneurial finance: a reassessment of the role of business angel investors. *Socio-Economic Review*, 14(4), 669-689.

Harrison R T, Don G, Glancey-Johnson and Greig M (2010) The early stage risk capital market in Scotland since 2000 – issues of scale, characteristics and market efficiency, *Venture capital: An International Journal of Entrepreneurial* Finance 12, 211-239

Harrison, R., Mason, C., & Robson, P. (2010) Determinants of long-distance investing by business angels in the UK. *Entrepreneurship and Regional Development*, 22(2), 113-137.

Harrison, R. T., Mason, C., & Smith, D. (2015) Heuristics, learning and the business angel investment decision-making process. *Entrepreneurship & Regional Development*, 27(9-10), 527-554.

Harrison, R. T., Yohanna, B. and Pierrakis, Y. (2020) Internationalisation and localisation: foreign venture capital investments in the United Kingdom, *Local Economy* 35, 230-256.

Hellmann, T., & Thiele, V. (2015) Friends or foes? The interrelationship between angel and venture capital markets. *Journal of Financial Economics*, 115(3), 639-653.

Hellmann, T., Schure, P., & Vo, D. (2019) Angels and venture capitalists: Complements or substitutes? Saïd Business School, Research Papers, Oxford University.

Hendon, J. R., Bell, J. R., Blair, B. and Martin, D. K. (2012) State-funded angel investor tax credits: Implementation and perceived effectiveness in a sample of states within the United States. *Journal of Entrepreneurship and Public Policy* 1 (1): 50 – 62.

HMRC (2016) *Use and impact of venture capital schemes*. Research Report No. 355, *HMRC*. Available at: https://www.google.com/search?client=firefox-b-d&q=HMRC+%282016%29+Use+and+impact+of+venture+capital+schemes.+Research+Report+No.+355

Hsu, D.H., 2004. What do entrepreneurs pay for venture capital affiliation? *Journal of Finance*, 59(4), 1805-1844.

Hughes, D. A. (2010) Angel investment tax credits: a win-win-win for taxpayers, new ventures and the States, *Journal of Multistate Taxation and Incentives* 20 (8), 1-12.

Ibrahim, D. M. (2014) "Equity Crowdfunding: A Market for Lemons?" William & Mary Law School Research Paper (09-292).

Ivashina, V., & Lerner, J. (2019) *Patient Capital: The Challenges and Promises of Long-Term Investing*. Princeton University Press.

Lerner J. and Schoar A. (2014) The consequences of entrepreneurial finance: a regression discontinuity analysis. *Review of Financial Studies*. 27(1), 20-55.

Keuschnigg, C. and Nielsen, S. B. (2004) Taxation and Venture Capital Backed Entrepreneurship. *International Tax and Public Finance* 11 (4): 369-390.

Kim, J. H., & Wagman, L. (2016) Early-stage entrepreneurial financing: A signaling perspective. *Journal of Banking & Finance*, 67, 12-22.

Landstrom, H. (1995) A pilot study on the investment decision-making behavior of informal investors in Sweden. *Journal of Small Business Management*, 33(3), 67.

Law Society (2008) *Memorandum by the Law Society of England and Wales*, UK Parliament Select Committee on Economic Affairs Minutes of Evidence. https://publications.parliament.uk/pa/Id200708/Idselect/Ideconaf/117/8051202.htm

Lipper, G., and Sommer, B. (2002) "Encouraging angel capital: what the US states are doing." *Venture Capital: An International Journal of Entrepreneurial Finance* 4 (4): 357-362.

Lerner, J. (2009) Boulevard of broken dreams: why public efforts to boost entrepreneurship and venture capital have failed--and what to do about it. Princeton University Press

Macht, S. A., & Robinson, J. (2008). Do business angels benefit their investee companies?. *International Journal of Entrepreneurial Behavior & Research*, 15(2), 187-208

Martin, S., & Scott, J. T. (2000) The nature of innovation market failure and the design of public support for private innovation. *Research policy*, 29(4-5), 437-447.

Mason, C. M. (2009) Public policy support for the informal venture capital market in Europe: a critical review. *International small business Journal*, 27(5), 536-556.

Mason, C., Botelho, T., & Harrison, R. (2019) The changing nature of angel investing: some research implications. *Venture Capital*, 21(2-3), 177-194.

Mason, C., & Brown, R. (2013) Creating good public policy to support high-growth firms. *Small Business Economics*, 40(2), 211-225.

Mason, C. M., & Harrison, R. T. (2000) The size of the informal venture capital market in the United Kingdom. *Small Business Economics*, 15(2), 137-148.

Mason, C. M., & Harrison, R. T. (2002) Is it worth it? The rates of return from informal venture capital investments. *Journal of Business Venturing*, 17(3), 211-236.

Mason, C. M. and Harrison, R. T. (2004) Improving access to early stage venture capital in regional economies: a new approach to investment readiness. *Local Economy*, 19: 159-173.

Mason, C., Harrison, R. T., & Botelho, T. (2015) Business angel exits: strategies and processes. In *Research Handbook on Entrepreneurial Finance*. Edward Elgar Publishing.

Mason, C., & Kwok, J. (2010) Investment readiness programmes and access to finance: a critical review of design issues. *Local Economy*, 25(4), 269-292.

Maula, M., Autio, E. and Arenius, P. (2005) What drives micro-angel investments? *Small Business Economics* 25 (5): 459 – 475.

McDonald, M. B. and DeGennaro, R. P. (2016) A review of angel investing research: analysis of data and returns in the US and abroad, *Studies in Economics and Finance* 33, 716-734

Murray, G. (2007) Venture capital and government policy, in LANDSTRÖM H. (Ed.), *Handbook of Research on Venture Capital*. Edward Elgar Publishing.

Murzacheva E and Levie J (2020) Entrepreneurial Finance Journeys: Embeddedness and the Finance Escalator, *Venture Capital: An International Journal of Entrepreneurial Finance* 22, in press

North, D., Baldock, R., & Ullah, F. (2013) Funding the growth of UK technology-based small firms since the financial crash: are there breakages in the finance escalator? *Venture Capital*, 15(3), 237-260.

OECD (2011) Financing high-growth firms: The role of angel investors, OECD Publishing. http://dx.doi.org/10.1787/9789264118782-en

Owen, R., & Mason, C. (2017) The role of government co-investment funds in the supply of entrepreneurial finance: An assessment of the early operation of the UK Angel Co-investment Fund. *Environment and Planning C: Politics and Space*, 35(3), 434-456.

Pandher, G. (2019) Financier Search and Boundaries of the Angel and VC Markets. *Entrepreneurship Theory and Practice*, 43(6), 1223-1249.

Parliament (2012-13) Finance Bill Committee Debate: Seed Enterprise Investment Scheme. https://publications.parliament.uk/pa/cm201213/cmpublic/finance/120614/am/120614s01.ht m (columns 380-388).

Phelps, E. S. (2009) Rewarding work: How to restore participation and self-support to free enterprise. Harvard University Press.

Pierrakis, Y. (2011) Incentivising the Supply of Finance for Early Stage Business through Tax Schemes: A Preliminary Analysis of the Impact of EIS, VCT and CVS (February 3). Available at SSRN: https://ssrn.com/abstract=1754379 or https://dx.doi.org/10.2139/ssrn.1754379

Politis, D. (2008) Business angels and value added: what do we know and where do we go?. *Venture capital*, 10(2), 127-147.

Politis, D. (2016) Business angels as smart investors: a systematic review of the evidence, in Landström, H. and Mason, C. (eds.) *Handbook of Research on Business Angels*, Edward Elgar, 147.

Ralcheva, A., and Roosenboom, P. (2016) On the road to success in equity crowdfunding. Available on SSRN: https://papers.ssrn.com/sol3/papers.cfm?abstract_id=2727742

Schwienbacher, A. (2007) A theoretical analysis of optimal financing strategies for different types of capital-constrained entrepreneurs. *Journal of Business Venturing*, 22(6), 753-781.

Schwienbacher, A. (2009) Venture capital exits in Cumming D (ed) *Companion to venture capital*. Robert W Kolb Companion to finance Series, Wiley.

Shane, S. (2008) Fool's Gold?: The truth behind angel investing in America. Oxford University Press.

Shane, S. (2012) The importance of angel investing in financing the growth of entrepreneurial ventures. *The Quarterly Journal of Finance*, 2(02), 1250009 1-42.

Signori, A., and Vismara, S. (2016) Returns on Investments in Equity Crowdfunding. Available at SSRN: https://ssrn.com/abstract=2765488

Signori, A., and Vismara, S. (2018) Does success bring success? The post-offering lives of equity-crowdfunded firms. *Journal of Corporate Finance* 50: 575-591.

Sohl, J. E. (2003) The US angel and venture capital market: Recent trends and developments. *The Journal of Private Equity*, 6(2), 7-17.

Sørensen, M., 2007. How smart is smart money? A two-sided matching model of venture capital. *Journal of Finance*, 62(6), 2725-2762

Stuart, T. E., & Sorenson, O. (2003) Liquidity events and the geographic distribution of entrepreneurial activity. *Administrative Science Quarterly*, 48(2), 175-201.

Taleb, N. (2007) *The Black Swan: The Impact of the Highly Improbable*. Incerto. Random House Publishing Group.

Tennert, J., Lambert, M., & Burghof, H. P. (2018). Moral hazard in high-risk environments: optimal follow-on investing in venture capital finance. *Venture Capital*, 20(4), 323-338.

Tuomi, K. and Boxer, B. (2015) The costs and benefits of early-stage business tax credits: a case study of two US states, *Venture Capital*, 17 (3), 263-270

Tuomi, K., & Harrison, R. T. (2017). A comparison of equity crowdfunding in four countries: Implications for business angels. *Strategic Change*, 26(6), 609-615.

Wallmeroth J, Wirtz P and Groh AP (2018), "Venture Capital, Angel Financing, and Crowdfunding of Entrepreneurial Ventures: A Literature Review", *Foundations and Trends*® *in Entrepreneurship* 14, 1-129. http://dx.doi.org/10.1561/0300000066

Wetzel Jr, W. E. (1983) Angels and informal risk capital. *Sloan Management Review* (pre-1986), 24(4), 23-34.

White BA and Dumay J (2017) Business angels: a research review and new agenda, *Venture Capital: An International Journal of Entrepreneurial Finance* 19, 183-216

Wiltbank, R. E. and Boeker, W. (2007) Returns To Angel Investors in Groups. Kansas City: Kauffman Foundation.

Zhou, H. and Kato, M. (2017) Escalation of Commitment in Business Angel Investment Decision Making: Antecedents and Consequences. *Frontiers of Entrepreneurship Research*, 37 (1), 3.

Table 1 Stylised facts about angel investing

Stylised fact	Conventional wisdom	Challenges and corrections			
Available capital	As or more important as VC in early stage funding (Sohl 2003; Mason and Harrison 2000; Goldfarb et al 2007; OECD 2011)	Availability is function of legal, regulatory, economic and cultural differences (Cumming and Zhang 2019) Availability follows geography of entrepreneurial economy – 60-80% angels are cashed-out/current entrepreneurs			
	Widely distributed nationally and internationally (Harrison 2017; Cumming and Zhang 2019)- 'angels live everywhere' (Gaston 1990, 273)				
	More broadly based than the spatialities of VC (Angel Research Institute 2018)	Thick market (where financiers are more willing to enter a market that is crowded by entrepreneurs and vice versa) (Cipollone and Giorani 2019) and other network effects lead to clusterization of economic activity			
Local capital	Angel investments, by preference and outcome, are close to home (Wetzel 1983; Harrison et al 2010) Proximity capital: - Social networks provide deal flow - Due diligence is personalised (Harrison and Mason 2018) - Post-investment involvement (Politis 2008; 2016) - Network effects: information and knowledge spillovers (Stuart and Sorenson 2003) - Regional development drive as VC increasingly centralised and internationalized (Harrison and Mason 2019; Harrison et al 2020)	Significant minority (20-35%) invest long-distance and small minority (5-8%) invest internationally (Harrison et al 2010; EBAN 2007; European Commission 2016) Signalling, certification and credentialization effects (Kim and Wagman 2016): - Contradictory evidence on extent to which angels do (Kerr et al 2014; Schwienbacher 2007; Elitzur and Gavious 2003) or do not (Cumming and Zhang 2019) provide investees with certification effects in VC-entrepreneur interactions - Implication - in any region the most successful entrepreneurs will choose VC before angel finance even if it is outside the region			
Bridging capital	Funding escalator (North 2013; Gregson 2014; Murzacheva and Levie 2020) or relay race (Benjamin and Margulis 2000) – angels 'pass the funding baton' to VCs in integrated entrepreneurial finance ecosystem	Collapse of funding escalator (Mason et al 2019) – angels are now 'cradle to grave' investors from start-up to exit (Harrison et al 2010; Mason et al 2015) - Lengthens angel investor's holding period (Harrison et al 2010)			

	Information symmetries, adverse selection and moral hazard (Landstrom 1995)	Governments create market failure by leveraging inappropriate finance provision to support artificial demand (Lerner 2009)			
	Differences in risk-returns expectations held by different market actors (Ivashina and Lerner 2019; Harrison et al 2016)				
Government	Intervention necessary to address	Limited assessment of effectiveness of			
support	market failure (Mason 2009)	policy interventions			
necessary	 Tax incentives Support for angel group/network operating costs Coinvestment schemes (Harrison 2018; Owen and 	The challenge of assortive matching (Hsu 2004; Sørensen 2007; Ewens et al 2019)			
	Mason 2017)	Implications of poor risk-adjusted returns (Shane 2009; Gregson et al 2013; 2017; Mason and Brown 2013; Pierrakis 2011)			

Table 2: The cost of tax relief to support the funding of startup and early stage companies in the UK (£m)

	2013-14	2014-15	2015-16	2016-17	2017-18	2018-19	Total	No. of beneficiaries
Income tax								
EIS	450	540	545	590	650	600	3375	35000
SEIS	85	85	85	95	105	105	560	9600
VCT	130	130	135	170	225	175	965	1300
Capital gains tax								
EIS	115	135	120	125	145	120	720	
Total	790	890	885	980	1125	1000	5620	

Notes EIS – Enterprise Investment Scheme: angels can gain both income tax and capital gains tax relief when they subscribe for eligible shares in small unquoted companies that qualify

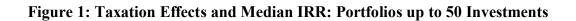
SEIS – Seed Enterprise Investment Scheme: angel investors can receive enhanced tax relief (up to 50% relief) on making investments in very small businesses with growth potential that are at a very early seed or start-up stage, which have only just started trading and may have little or no revenues and very few assets

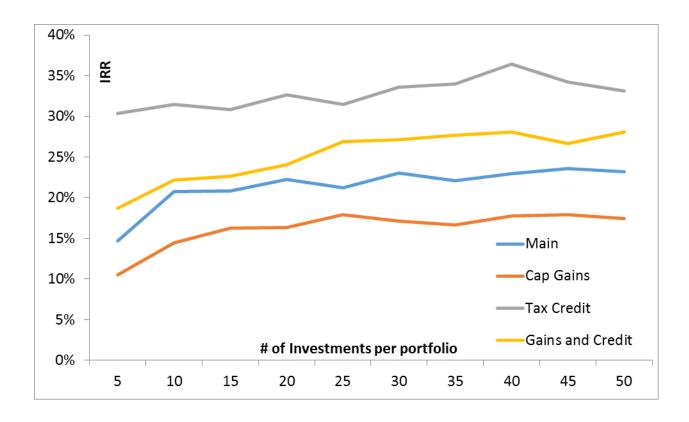
VCT - Venture Capital Trusts are investment companies listed on the London Stock Exchange, which raise money from wealthy or sophisticated investors, who receive tax relief on their investments) and use it to invest in young, innovative, and often (but not necessarily) privately-owned companies

Source HMRC (2019) Estimated costs of principal tax reliefs. Available at

https://www.google.com/url?sa=t&rct=j&q=&esrc=s&source=web&cd=27&ved=2ah UKEwib-sfCj9rlAhVNe8AKHUg1C-

4FBAWMAZ6BAgJEAI&url=https%3A%2F%2Fassets.publishing.service.gov.uk%2Fgovernment%2Fuploads%2Fsystem%2Fuploads%2Fattachment_data%2Ffile%2F823740%2FJan19_Principal_Reliefs_Final__Revised_for_Marriage_allowance.ods&usg=AOvVaw33-kzn0k9wIGI-GsU0zIC0





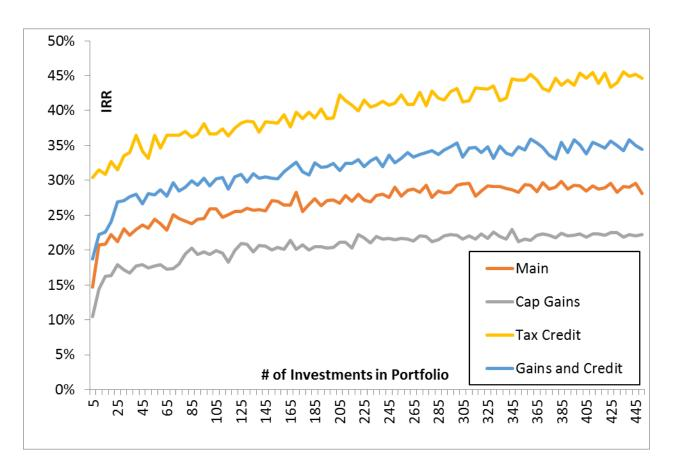


Figure 2: Taxation Effects and Median IRR: All Portfolio Sizes