







Prepared for the European Commission Directorate-General Information Society and Media SMART 007A 2007-0002

by

K.U.Leuven - ICRI (lead contractor) Jönköping International Business School - MMTC **Central European University - CMCS Ernst & Young Consultancy Belgium**

Final Report

Contract No.: 30-CE-0154276/00-76 Leuven, July 2009



To measure is to know

(Lord Kelvin, 1824-1907)

Disclaimer

Neither the European Commission nor any person acting on behalf of the European Commission is responsible for the use which might be made of the information contained in the following report. The views expressed are those of the authors. The report does not necessarily reflect the views of the European Commission, nor does the European Commission accept responsibility for the accuracy of the information contained herein.

© Copyright European Communities, 2009. Reproduction is authorised except for commercial purposes provided that the source is acknowledged.



AUTHORS OF THE REPORT

This study was carried out by a consortium of three academic institutions, K.U.Leuven – ICRI (Interdisciplinary Centre for Law & ICT), Central European University – CMCS (Center for Media and Communication Studies) and Jönköping International Business School – MMTC (Media Management and Transformation Centre), and a consultancy firm, Ernst & Young Consultancy Belgium. The consortium was supported by three categories of subcontractors: non-affiliated members of the research team, members of the Quality Control Team and members of the network of local media experts ('Country Correspondents').

The following persons have contributed to the Report:

For K.U.Leuven – ICRI (http://law.kuleuven.be/icri):

Prof. Dr. Peggy Valcke (project leader; senior legal expert)

Katrien Lefever

Robin Kerremans

Aleksandra Kuczerawy

Michael Dunstan and Jago Chanter (linguistic revision)

For Central European University - CMCS (http://www.cmcs.ceu.hu/):

Prof. Dr. Miklos Sükosd (senior communications science expert)

Prof. Dr. Mihály Gálik

Laura Ranca

Artemon Vogl

For Jönköping International Business School - MMTC (http://www.ihh.hj.se/mmt/):

Prof. Dr. Robert Picard (senior economic expert)

Prof. Dr. Cinzia dal Zotto

For Ernst & Young Consultancy Belgium (http://www.ey.be/):

Jo Sanders (senior risk expert)

Johan Carton

Peggy Excelmans

Bruno Stas de Richelle

Subcontractors (individual academic researchers):

Dr. Beata Klimkiewicz (Jagiellonian University)

Brankica Petkovic (The Peace Institute)

Prof. Dr. Sandra Hrvatin (University of Ljubljana)

Oliver Füg (University of Exeter)

The Quality Control Team consists of:

Prof. Dr. Gillian Doyle

Dr. Karol Jakubowicz

Prof. Lesley Hitchens

Dr. Stefaan Verhulst

Prof. Dr. Monroe Price

Prof. Dr. Josef Trappel

The names of the **Country Correspondents** are listed in Annex III (WP1 – Country Reports).









TABLE OF CONTENTS

Р	PREFACE					
E	XECUTI	VE SI	JMMARY	viii		
A	BBREVI	IOITA	NS	х		
1	CONTEXT AND OBJECTIVE OF THE STUDY					
	1.1	Conte	ext of the Study	1		
	1.2	Study	Objectives	3		
2	NOTI	ON A	ND MEASURABILITY OF MEDIA PLURALISM	5		
	2.1	Broad	Working Definition of Media Pluralism	5		
	2.2	Meas	urability and Normative Approaches to Media Pluralism	5		
	2.3	Meas	uring as an Evidentiary Basis for Policy-Making	6		
	2.4	A Holi	stic Approach Towards Measuring Media Pluralism	8		
3 IN			OGICAL AND ECONOMIC TRENDS IN THE MEDIA SECTOR			
4	APPF	ROAC	H AND METHOD	10		
	4.1	Prese	ntation of the Study Team	10		
	4.2	Qualit	y Assurance	11		
4.3 Work Plan			Plan	11		
4.3.1 Phase I: Development of Indicators – Disciplinary Approach – Fi						
	4.3	3.1.1	Common Structure and Common Scheme	11		
	4.3	3.1.2	Method Followed to Develop Legal Indicators	14		
	4.3	3.1.3	Method Followed to Develop Socio-Demographic Indicators	15		
	4.3	3.1.4	Method Followed to Develop Economic Indicators	16		
4.3.2 Phase II: Integration of Indicators in Risk-Based Framework – Multidisciplin Approach – Second Interim Report						
	4.3.3	Pha	ase III: Testing of the Media Pluralism Monitor	18		
	4.3.4	Rep	oort and Annexes	18		
	4.3.5	Cor	ntacts with Stakeholders	19		
	4.4	Basic	Features and Implications	20		
	4.4.1	Ne	utral Monitoring Tool	20		
	4.4.2	Hol	istic/Comprehensive Monitoring Tool	20		









	4.4.3	Risk-Based Monitoring Tool	21
	4.4.4	Concrete Monitoring Tool	22
	4.4.5	EU-Wide Monitoring Tool	22
	4.4.6	Evolving Monitoring Tool	26
	4.4.7	Practicability and User-Friendliness.	26
5	INDIC	ATORS FOR MEDIA PLURALISM	29
;	5.1 L	egal Indicators	29
	5.1.1	Introduction	29
	5.1.2	Legal Indicators for the Basic Domain	29
	5.1.3	Legal Indicators for the Risk Domain 'Pluralism of Media Ownership and Con	
	5.1.4	Legal Indicators for the Risk Domain 'Pluralism of Media Types and Genres'.	33
	5.1.5	Legal Indicators for the Risk Domain 'Political Pluralism in the Media'	34
	5.1.6	Legal Indicators for the Risk Domain 'Cultural Pluralism in the Media'	36
	5.1.7	Legal Indicators for the Risk Domain 'Geographical Pluralism in the Media'	38
	5.1.8	Legal Indicators for the Additional Risk Domain 'Distribution'	
,	5.2 S	Socio-Demographic Indicators	41
	5.2.1 Owner	Socio-Demographic Indicators for the Risk Domain 'Pluralism of Morship and Control'	
	5.2.2 and G	Socio-Demographic Indicators for the Risk Domain 'Pluralism of Media Tyenres'	
	5.2.2	2.1 Introduction	41
	5.2.2	2.2 Threats	42
	5.2.2	2.3 Indicators and Methods	42
	5.2.2	2.4 Data Sources	43
	5.2.3 Media'	Socio-Demographic Indicators for the Risk Domain 'Political Pluralism in	
	5.2.3	3.1 Introduction	44
	5.2.3	3.2 Threats	45
	5.2.3	3.3 Indicators and Methods	46
	5.2.3	3.4 Data Sources	50
	5.2.4 Media'	Socio-Demographic Indicators for the Risk Domain 'Cultural Pluralism in	
	5.2.4	4.1 Introduction	51
	5.2.4	4.2 Threats	52
	5.2.4	4.3 Indicators and Methods	60
	5.2.4	4.4 Data Sources	64









	5.2.5 the Me		io-Demographic indicators for the Risk Domain Geographical Pluralis	
	5.2.5		Introduction	
	5.2.5	5.2	Threats	65
	5.2.5	5.3	Indicators and Methods	69
	5.2.5	5.4	Data Sources	71
5	.3 E	cono	mic Indicators	72
	5.3.1	Intro	oduction	72
	5.3.1	1.1	Economic Literature on Media Pluralism	72
	5.3.1	1.2	Debates over Market Power Measures	73
	5.3.1	1.3	Economic Indicators Related to Pluralism	74
			nomic Indicators for the Risk Domain 'Pluralism of Media Ownership	
	5.3.3		nomic Indicators for the Risk Domain 'Pluralism of Media Types and Ger	
	5.3.3	3.1	Media Types	76
	5.3.3	3.2	Media Genres (and Functions)	76
	5.3.4	Eco	nomic Indicators for the Risk Domain 'Political Pluralism in the Media'	77
	5.3.5	Eco	nomic Indicators for the Risk Domain 'Cultural Pluralism in the Media'	77
	5.3.6		nomic Indicators for the Risk Domain 'Geographical Pluralism in the Med	
	5.3.7		a Sources	
6			D FRAMEWORK	
-			uction	
			of the Risk-Based Framework	
		•	nology for the Risk-Based Framework	
			dology for Developing the Risk-Based Framework	
	6.4.1		kground	
	6.4.2		Link Between the COSO-Basic Framework and the Media Pluralism Mo	nitor
	6.4.2	2.1	The Control Environment	85
	6.4.2	2.2	Risk Assessment	85
	6.4.2	2.3	Control Activities	85
	6.4.2	2.4	Information and Communication	86
	6.4.2	2.5	Monitoring	87
	6.4.3	Pre	paratory Steps	88
	6.4.3	3.1	Step 1: Compiling the Inventory of Threats	89









	6.4.3	5.2	Step 2: Compliing the inventory of indicators	89
	6.4.3	3.3	Step 3: Risk Identification	89
	6.4.3	3.4	Step 4: Risk Assessment	90
	6.4.3	3.5	Step 5: Assessment of Indicators	92
	6.4.3	3.6	Step 6: Combining Risks and Indicators	92
	6.4.3	3.7	Step 7: Determination of Border Values	109
	6.4.3	3.8	Step 8: Basic Data Sheet	110
	6.4.4	Dev	eloping the Media Pluralism Monitor	111
	6.4.4	1.1	Overview of Building Blocks	111
	6.4.4	1.2	A Closer Look at the 'Overview' Sheet	112
	6.4.4	1.3	Example of Scoring	115
	6.4.4	1.4	Example of Reporting	117
	6.5 S	econ	d Tier Indicators	119
	6.5.1	Des	cription	119
	6.5.2	Role	e of Second Tier Indicators	119
	6.5.3	Sec	ond Tier Indicators – Not Specific	119
	6.5.4	Sec	ond Tier Indicators – Not Measurable	121
	6.5.5	Sec	ond Tier Indicators – Not Achievable/Attainable	121
	6.5.6		ond Tier Indicators – Not Result-Oriented	
	6.6 E	merg	ging and Future Risks	124
7	TESTI	NG C	OF THE MEDIA PLURALISM MONITOR	126
	7.1 T	estin	g the Measurement Tool for Proof of Concept	126
	7.2 R	esult	s from the Testing in Third Countries	127
	7.2.1	Sele	ection of Third Countries	127
	7.2.1	1.1	United States	127
	7.2.1	1.2	Australia	128
	7.2.1	1.3	Switzerland	129
	7.2.2	Les	sons Drawn from the Testing	130
8	PUBLI	C CC	NSULTATION ON THE MEDIA PLURALISM MONITOR	133
	8.1 Ir	ntrodu	uction	133
	8.2 S	umm	ary of Stakeholder Comments	133
	8.2.1	Con	cerns about Use of the Media Pluralism Monitor	133
	8.2.2	Dive	ergence of Regulatory Cultures in Different Media Sectors	134
	8.2.3	Diffe	erent Impact of Different Media versus Equal Weight of All Indicators	135
	8.2.4	Obj	ectivity of the Media Pluralism Monitor	135
	8.2.5	Alte	rnative Measurement Tools	136









8.2.6	Complexity of the Media Pluralism Monitor	136
8.2.7	Relevance of Particular Indicators	137
8.2.8	Missing Risks and Indicators	139
8.2.8	.1 New Media	139
8.2.8	.2 Pan-European Ownership	140
8.2.8	Over/Under-representation of Public Service Media or Commercia	
8.2.8	.4 Concentration in News Agencies	142
8.2.9	Suitability of Particular Methodologies	142
8.2.10	Border Values	144
8.2.11	Testing of the Media Pluralism Monitor	144
8.2.12	Overall Evaluation of the Media Pluralism Monitor	144
8.3 S	takeholder Workshop: Participants List	146
8.4 L	st of Written Contributions	151
9 IMPLE	MENTATION AND UPDATE OF the MEDIA PLURALISM MONITOR	152
9.1 C	rganisational Issues Regarding Implementation	152
9.1.1	Potential Users	152
9.1.2	Schedule of Implementation	152
9.2 U	pdating the Media Pluralism Monitor	153
10 BIBL	IOGRAPHY	154

Annex I. USER GUIDE

Annex II. MEDIA PLURALISM MONITOR (Excel file)

Annex III. WP1 COUNTRY REPORTS









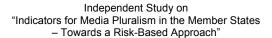
PREFACE

The Media Pluralism Monitor (or MPM) is designed to identify potential risks to media pluralism in Member States. The monitor and its implementation processes are based on several important principles and elements.

- It adopts a broad notion of media pluralism. In mature democracies media pluralism encompasses political, cultural, geographical, structural and content related dimensions.
- It recognises that media of all types public service, commercial and community media – play important roles in creating pluralism and that a range of media types and channels/titles are important for providing pluralism. At the same time, it also recognises different policy and regulatory approaches toward certain types of media (e.g. broadcasting, print and new media) and such distinctions are reflected in the indicators.
- The Media Pluralism Monitor is designed as a diagnostic tool for obtaining a broad understanding of risks to media pluralism in a Member State, but does not set policy responses.
- It uses a broad range of indicators to identify risk across six domains. The risk outcomes should be considered as a whole elevating some domains or indicators or diminishing others would skew the assessment of the reported risks.
- This assessment is best carried out in a transparent manner in consultation with stakeholders.











EXECUTIVE SUMMARY

The present study forms part of the European Commission's **three-step approach** for advancing the debate on media pluralism within the European Union. The approach was launched in January 2007 with a Commission Staff Working Paper and is planned to result in a Commission Communication on media pluralism at the end of 2009 or beginning of 2010.

The **objective** of the study is to develop a **monitoring tool** for assessing **risks** for **media pluralism** in the EU Member States and identifying threats to such pluralism based on a set of **indicators**, covering pertinent legal, economic and socio-cultural considerations.

The Final Report describes the approach and method used to design these indicators and their integration into a risk-based framework. The report starts with an outline of the context and the objectives of the study (**Chapter 1**), followed by a discussion of the definition and measurement of media pluralism (**Chapter 2**), and an overview of the technological and economic trends in the media sector, and their likely impact on media pluralism (**Chapter 3**).

Chapters 4 to 6 explain in detail the development of the Media Pluralism Monitor (or MPM). Following the presentation of the study team and work plan, **Chapter 4** describes the starting points for developing the Monitor, and clarifies how they affected its design and structure with regard to the options included.

Chapter 5 elaborates on the methods applied to develop three sets of indicators and provides in-depth description of these indicators. The first section addresses the *legal indicators*, assessing the availability of policies and legal instruments that support pluralism in Member States and their effectiveness (*objective 1 of the study*). Subchapter 5.2 presents the *socio-demographic indicators* that measure threats to media pluralism related to socio-demographic factors like geographic location, minority status, age, gender, etc. (*objective 2*). The last subchapter focuses on the *economic indicators*, measuring the range, diversity and economic performance of media on the supply side based on the number of media companies, the level of market concentration, profitability ratios and other factors (*objective 3*).

Chapter 6 sets out how these indicators have been integrated within a *risk-based* analytical framework (*objective 4 of the study*). After a short introduction to the terminology and methodology deployed in risk management strategies in other areas, this chapter describes the various steps followed to build the MPM. It also includes illustrations of so-called second tier indicators, *i.e.* indicators that did not pass the SMART test¹ and were therefore not included in the Monitor. A last subchapter addresses what is meant by current, emerging and future risks in the context of this study.

The MPM has been tested for proof of concept in various ways, including a partial implementation in three non-EU countries. The test results, as well as lessons learned from the testing phase, are presented in **Chapter 7**. The comments that have been received during the workshop on June 8, 2009 and via feedback forms are summarised in **Chapter 8**.

¹ The SMART test assesses whether indicators are *specific* (indicators have a sufficiently precise meaning and direct link with media pluralism), *measurable* (they can be expressed in a quantitative or qualitative score), *achievable/attainable* (data can be obtained at reasonable cost) and *result-oriented* (reliable border values can be defined on which there is broad consensus). As the Monitor has been designed to provide a snapshot of situations at a given moment in time, a detailed assessment of the time-principle has not been conducted. See also Subchapters 6.3 and 6.5 below.



CE U





In **Chapter 9**, the contractors formulate preliminary suggestions for the implementation and future updates of the MPM, including organisational issues regarding expert panels and timing. A biennial implementation cycle combined with a triennial review of the MPM is suggested for the period until 2014.

Chapter 10 contains an extensive bibliography.

The outcome of this study is a prototype for a *Media Pluralism Monitor* – a risk-based, holistic, user-friendly and evolving monitoring tool that includes indicators of a legal, economic and socio-demographic nature. In order to account for the multi-faceted character of media pluralism, these indicators relate to various risk domains, including media ownership and/or control, media types and genres, political pluralism, cultural pluralism and geographic pluralism. Furthermore, they cover the various stages of the media value chain: supply, distribution and use. The Monitor offers a diagnostic, not a prescriptive tool on the basis of established risk management strategies. Its purpose is to facilitate the collection of empirical data on various risks for media pluralism given the particular economic, sociodemographic and legal situation in each Member State. The Monitor does not prescribe specific remedies or actions for particular risk profiles. Thus, while it urges the application of the same analytical framework in all Member States to ensure comparability of the results obtained, it is not a call for harmonisation of policies in this area. Given the farreaching socio-cultural, economic and political importance of the media for the functioning of European democracies, the sensitive matter of how to protect media pluralism is ultimately left to the discretion of Member States and their authorities who, in defining their nation's risk appetite, are free to consider market-based, as well as regulatory, approaches to diversity.

The MPM aids users by providing them with a tool for auditing media pluralism that highlights areas of current and potential risk and allows for the comparison of situations and responses adopted. It is designed to accommodate the diverging profiles of media landscapes throughout the EU by considering differences in market size, media development, cultural and regulatory traditions, and takes into account the impact that underlying realities such as population size and average income levels have on the level of media pluralism sustainable by commercial means. By bringing together a host of previously disparate concerns to offer a multi-faceted approach to media pluralism, the MPM provides decision-makers both in policy and in industry with the means to develop a wider and stronger evidentiary basis for defining priorities and actions in this important area.

The Final Report contains the following annexes:

- The **User Guide (UG)**: explains how the Monitor can be applied in practice (how to install the MPM software, how to calculate indicator scores, how to interpret the resulting risk profiles, etc.).
- The **Media Pluralism Monitor (MPM)** programme (in MS Office Excel).
- The **Country Reports**: describe the legal, regulatory and policy measures supporting media pluralism in the 27 Member States.

The country reports do not reflect the results of an implementation of the MPM in the Member States. They were drafted during the initial stages of the study, with the intention of obtaining a better view of regulatory measures adopted in the Member States to promote or safeguard, directly or indirectly, pluralism in the media. The intention was to obtain a high-level snapshot of possible implementation problems and not to express any value judgments on existing rules. The resulting overview facilitated the development of methods for assessing the effective implementation of regulatory safeguards, which had to be, according to the Terms of Reference for the study, an intrinsic element of the legal indicators. Please note that the country reports were finalized in the middle of 2008 and do not therefore reflect progress made with the transposition of the Audiovisual Media Services Directive or any subsequent initiative by Member States. They are made available not as final deliverables of the study, but as interim deliverables, intended to illuminate part of the route taken by the study team and thereby to contribute towards the full transparency of the MPM project.







ABBREVIATIONS

AVMS - Audiovisual Media Services (Directive)

COE - Council of Europe

EAO – European Audiovisual Observatory

EBU – European Broadcasting Union

ECHR - European Court of Human Rights

EFJ – European Federation of Journalists

EJC - European Journalism Centre

ENPA – European Newspaper Publishers' Association

EStat - Eurostat

EU - European Union

HR - Human Resources

IFJ - International Federation of Journalists

IFRA – International Newspaper Publishers' Association

ILO – International Labour Organization

INMA - International Newspaper Marketing Association

M & A – Mergers and Acquisitions

MC - Ministry of Communication

MPM – Media Pluralism Monitor

ML – Ministry of Labour

PSB - Public Service Broadcaster

PSM - Public Service Media

SMP – Significant Market Power

TVWF – Television Without Frontiers (Directive)

UN – United Nations

UNESCO – United Nations Educational, Scientific and Cultural Organisation

US - United States

WAN - World Association of Newspapers









I. INTRODUCTION

1 CONTEXT AND OBJECTIVE OF THE STUDY

1.1 Context of the Study

This study forms part of the three-step approach on media pluralism in the European Union (EU), announced by Commissioner Viviane Reding and Vice-President Margot Wallström in January 2007 in response to continuing concerns from the European Parliament and non-governmental organisations about media concentration, and its possible effects on pluralism and freedom of expression.²

Step 1 was the publication on 16 January 2007 of a Commission Staff Working Paper on Media Pluralism in the Member States of the European Union.³ The Working Paper provides a concise discussion of the issues raised by media pluralism. Step 2 is this study, launched by DG INFSO with the aim of clarifying and advancing the debate on pluralism. The results of the study will form a significant input to a subsequent Commission Communication on indicators for media pluralism in the EU Member States, on which a broad public consultation will then ensue (step 3).

The protection of media pluralism has been a recurrent concern of the European Parliament, inviting the Commission on several occasions since the 1990s to propose concrete measures to safeguard media pluralism.⁴ However, the various consultations held by the Commission in the last fifteen years have led to the conclusion that it would be inappropriate to submit a Community initiative on pluralism. The failed attempt to launch a harmonisation directive on pluralism and media ownership in the mid 1990s⁵ demonstrated the political sensitivities surrounding the subject and the need for a balanced and realistic approach which would take into account the specificities of media markets in the various Member States. The successive enlargements of the European Union, in which Central and Eastern

⁵ See: European Commission, Green Paper on Pluralism and Media Concentration in the Internal Market: An Assessment of the Need for Community Action, Commission Green Paper, COM (92) 480 final, Brussels, 23 December 1992. The Green Paper and the subsequent discussions have been described in: Hitchens, L. (1994). Media Ownership and Control: A European Approach. *Modern Law Review*, 585-601; Doyle, G. (1998). Towards a pan-European Directive? From 'Concentrations and Pluralism' to 'Media Ownership'. *Communications Law* 1998, 1, 11-15; Doyle, G. (1997). From 'Pluralism' to 'Ownership': Europe's emergent policy on Media Concentrations navigates the doldrums, *JILT* 1997, 3, http://www2.warwick.ac.uk/fac/soc/law/elj/jilt/1997 3/doyle/.





² Media pluralism: Commission stresses need for transparency, freedom and diversity in Europe's media landscape, Press Release IP/07/52, Brussels, 16 January 2007; see also: Reding, V. (Member of the European Commission responsible for Information Society and Media), *The future of content markets: Business cannibals or media partners*, Speech delivered at the Global Digital Magazine Media 2.0 Conference (CeBIT), Hannover, 14 March 2007.

³ European Commission, Commission Staff Working Paper, Media Pluralism in the Member States of the European Union, 16 January 2007, SEC (2007) 32, available at: http://ec.europa.eu/information-society/media-taskforce/doc/pluralism/media-pluralism-swp-en.pdf

⁴ See recently: European Parliament (2008). Resolution of 25 September 2008 on concentration and pluralism in the media in the European Union.





European countries, characterised by relatively young media markets and intense media reforms, have joined, has further diminished the feasibility and appropriateness of a uniform approach to media pluralism.

Media pluralism is a concept that goes far beyond media ownership, as was rightly pointed out at the Liverpool Audiovisual Conference and in the Commission Staff Working Document of January 2007. It embraces many aspects, ranging from, for example, merger control rules to content requirements in broadcasting licensing systems, the establishment of editorial freedoms, the independence and status of public service broadcasters, the professional situation of journalists, the relationship between media and political actors, etc. It encompasses all measures that ensure citizens' access to a variety of information sources and voices, allowing them to form opinions without the undue influence of one dominant opinion forming power.⁶

Following the subsidiarity principle, most of these measures fall within the remit of the Member States. The Commission itself has emphasised on a number of occasions that "the protection of media pluralism is primarily a task for the Member States". There is, however, considerable potential for the Union to support and, where necessary, supplement the Member State measures regarding media pluralism. Even though the Founding Treaties do not provide expressly for EU action to guarantee media pluralism, there are a number of legal bases on which such action might be founded.8 Fundamental rights, including the freedom of expression (to which media pluralism is inherently linked) have been considered by the Court of Justice as core principles of the European legal system; hence, the EU institutions are expected to respect these rights when exercising their powers and competences conferred upon them by the Founding Treaties. 9 In 2000, the European Parliament, Council and Commission explicitly committed to respecting media pluralism via the proclamation of the Charter of Fundamental Rights of the European Union, which states in its article 11, alinea 2 that "the freedom and pluralism of the media shall be respected". Consequently, when adopting measures that affect the media sector on the basis of, for instance, Community competition and merger control rules, or for the completion of the internal market, the EU institutions should at least take into account media pluralism, but can also directly or indirectly support media pluralism in the Member States. This explains and justifies measures like the cultural quota in the Audiovisual Media Services Directive. 10 the

¹⁰ Article 3i, 4 and 5 Audiovisual Media Services Directive (Council Directive 89/552/EEC on the coordination of certain provisions laid down by law, regulation or administrative action in Member States concerning the pursuit of television broadcasting activities as amended by Directive 1997/36/EC of the European Parliament and of the Council of 30 June 1997 (O.J. [1997] L 202/60) and by Directive 2007/65/EC of the European Parliament and the Council of 11 December 2007 (O.J. [2007] L 332/27). Hereinafter: AVMS Directive.





⁶ European Commission, Commission Staff Working Document, SEC(2007)32, 5.

⁷ See, for instance: European Commission, Green Paper on Services of General Economic Interest, COM(2003) 270 final, para. 74.

⁸ For a detailed discussion, see: Craufurd Smith, R. (2004). Rethinking European Union Competence in the Field of Media Ownership: The Internal Market, Fundamental Rights and European Citizenship. *European Law Review*, 29(5), 652-672.

⁹ Article 151 (4) EC Treaty also obliges the Community to "take cultural aspects into account in its action under other provisions of this Treaty, in particular in order to respect and to promote the diversity of its cultures." On the dual nature of this article, underlining the subsidiary nature of the Community's role in the area of culture and at the same time constituting a potential basis for Community action, see: Craufurd Smith, R. (Ed.) (2004). Culture and European Union Law, Oxford: Oxford University Press, 49-78.





MEDIA programmes, references to media pluralism in internal market instruments, such as the electronic communications directives, ¹¹ and in the Merger Control Regulation, ¹² and cultural considerations under other competition rules. ¹³

Nevertheless, even though many different measures are already in place, concerns about media pluralism in the EU continue to surface at regular intervals. One area in which EU action is feasible and provides additional value, is the development of a neutral and objective monitoring mechanism, which could enhance the auditability of media pluralism. This instrument would equip policy makers and regulatory authorities with the tools to detect and manage societal risks in this area and provide them with a stronger evidentiary basis to define priorities and actions for improving media pluralism within the EU. This would ensure a uniform basis for dealing with pluralism issues and provide a more objective basis for the often heated political and economic arguments.

Technological developments in the media sector and the acceleration of convergence, concentration and transfrontier investment trends have increased the need to identify precursors of threats to pluralism. These should therefore be investigated with differentiated sets of indicators, taking into account legal, socio-demographic and economic concerns.

1.2 Study Objectives

The purpose of this study is to develop a monitoring tool that can assess potential problems for media pluralism in the EU Member States and investigate threats to pluralism with differentiated sets of indicators covering pertinent legal, economic and socio-cultural considerations.

Hence, a first important task was to define these sets of indicators, which, according to the Terms of Reference, had to cover the following:

¹³ Even though the competition rules (both the antitrust rules in Articles 81-82 EC Treaty and the merger rules) leave less and less scope for taking into account non-economic considerations (as was occasionally done in the past; see the cases mentioned in Ariño, M. (2004). Competition Law and Pluralism in European Digital Broadcasting: Addressing the Gaps, *Communications & Strategies*, 54, 97-128), it is usually acknowledged that competition law indirectly contributes to media pluralism by keeping markets open and competitive, by preventing undue concentration of markets, and by remedying abusive behaviour.





¹¹ Articles 8(1) and 18(1) and Recitals 5, 6 and 31 Framework Directive (Directive 2002/21/EC of the European Parliament and of the Council of 7 March 2002 on a common regulatory framework for electronic communications networks and services (Framework Directive), O.J. [2002] L 108/33); Article 5 (2) Authorisation Directive (indirectly, via the notion of 'general interest objectives') (Directive 2002/20/EC of the European Parliament and of the Council of 7 March 2002 on the authorisation of electronic communications networks and services (Authorisation Directive) [2002] O.J. L108/21); Recital 10 Access Directive (Directive 2002/19 of the European Parliament and of the Council of 7 March 2002 on access to, and interconnection of, electronic communications networks and associated facilities (Access Directive) [2002] O.J. L108/7); Article 31 (1) Universal Service Directive (again indirectly, via the notion of 'general interest objectives') (Directive 2002/22/EC of the European Parliament and of the Council of 7 March 2002 on universal service and users' rights relating to electronic communications networks and services [2002] O.J. L108/51).

¹² Council Regulation (EC) No 139/2004 of 20 January 2004 on the control of concentrations between undertakings, O.J. [2004] L24/1; article 21(4) explicitly refers to the plurality of the media as a legitimate interest that can justify the review by a Member State of a proposed merger, approved by the Commission.





- (1) a *first* set of indicators to measure the presence and effectiveness of *policies and legal instruments that support pluralism in Member States* (objective 1);
- (2) a second set of indicators to measure the range of media available to citizens in different Member States in the light of socio-demographic factors, like geographic location, social class, age and gender, and to define different types of media markets from an end-user perspective (objective 2);
- (3) a *third* set of indicators to assess the range and diversity of media, looking at the *supply side and economic performance of the media, such as*, the number of media companies and concentration and profitability ratios (objective 3).

Hence, while both the indicators developed under (2) and (3) relate to available media, they do so from different angles: the second category of indicators should be able to assess media pluralism in relation to social categories cutting across society, while the third category should measure pluralism in relation to media markets.

As the ultimate goal is to develop a practical tool enabling regular monitoring to detect threats to media pluralism, the indicators, taken together, had to be placed within a risk-based analytical framework (objective 4).

The result is a prototype for a **Media Pluralism Monitor** (hereinafter: MPM) – a risk-based, holistic, user-friendly and evolving monitoring tool that includes indicators of a legal, economic and socio-demographic nature relating to various risk areas and covering several dimensions of media pluralism.









2 NOTION AND MEASURABILITY OF MEDIA PLURALISM

2.1 Broad Working Definition of Media Pluralism

Following the Council of Europe, this study adopts a broad working definition of media pluralism as the scope for a wide range of social, political and cultural values, opinions, information and interests to find expression through the media. More specifically, it understands media pluralism to mean; the diversity of media supply, use and distribution, in relation to 1) ownership and control, 2) media types and genres, 3) political viewpoints, 4) cultural expressions and 5) local and regional interests. Indicators look at both active and passive access to the media, of the various cultural, political and geographic groups in society. In some instances, diversity will be measured across the whole media sector or a specific segment, such as print or television, in order to assess external pluralism. In other instances, internal pluralism will be measured, looking at the diversity within a single media outlet.

In construing this working definition, the study has drawn from various documents of the Council of Europe and the European Union, making reference to numerous dimensions of media pluralism, such as, internal and external pluralism, cultural and political pluralism, open and representative pluralism, structural and content pluralism, polarised and moderate pluralism, organised and spontaneous pluralism, reactive, interactive and proactive pluralism, descriptive and evaluative pluralism. Recent concerns relating to the concept and regulation of media pluralism raised in academic literature have also been taken into account. (All policy documents and literature have been listed in the bibliography in Chapter 9.)

It is important to note that formulating an EU-wide harmonised definition of media pluralism for legal or policy purposes was *not* within the remit of this study. This would entail normative discussions that this study was not supposed to embark on.

Nevertheless, it is feasible to search for general and substantive criteria to measure media pluralism, and to develop tools for empirical assessments of diversity in the media sector, without jeopardising the multi-faceted and normative character of media pluralism. In this spirit, this study aspires to reconcile the different normative approaches to media pluralism, and to media policy in general, that exist in Europe, with the enhancement of the auditability of media pluralism.

2.2 Measurability and Normative Approaches to Media Pluralism

When analysing national and European policy discourses, two major normative approaches can be detected: the neo-liberal marketplace of ideas model, on the one hand, and the Habermasian public sphere approach, which contains the notion of unifying public discourse, on the other hand. Both models rely on very different rationalities when interpreting diversity and pluralism as media policy goals. While the former is based on competition and freedom of choice, the latter emphasizes a broader defence of 'principled pluralism;' an attempt to serve the society in its entirety with various political views and cultural values. The argument over the nature and objectives of media pluralism is endemic to both points of view, which

¹⁴ See, for instance, Council of Europe, Recommendation Rec (2007)2 on media pluralism and diversity of media content, 31 January 2007; Council of Europe, Recommendation No. R (99) on measures to promote media Pluralism, 19 January 1999.



CE U





implies that the concept of media pluralism in itself is an object of political contestation, subject to continuous processes of social negotiation.¹⁵

This dichotomy can also be understood in terms of regulatory approaches to media diversity: the competition or market approach, endorsing economic regulation to prevent market failure, and the interventionist or public regulation approach, involving an active media policy. The first approach equates diversity with freedom of choice and defends the viewpoint that diversity is best achieved when people can freely enter the 'marketplace of ideas' without any governmental constraints, a concept based upon classical economic market theory. The second approach relies on a different interpretation of diversity, highlighting the importance of various political views and cultural values, the support of which may require state intervention, but which may also be achieved through a range of complementary regulatory approaches, including co- and self-regulation. The second approaches including co- and self-regulation.

The monitoring instrument developed in this study is compatible with both of these approaches. As a diagnostic tool, its goal is primarily to collect empirical data on risks to media pluralism given the particular economic, socio-demographic and legal situation in each Member State. It does not prescribe any remedies or actions for particular risk profiles. This is left to the discretion of the users/policy makers who will have available a range of regulatory tools including economic regulation and public regulation.

This choice is linked to a Member State's 'risk appetite' or 'risk tolerance', that being the amount of risk that one is willing to take in pursuit of value. Member States that are prepared to accept a higher level of risk, will favour minimal regulation or reliance on the market, while those with a very low, or zero, tolerance risk appetite will favour a more extensive regulatory response. Despite being cast in dichotomous terms, policy makers tend to use both types of approaches simultaneously depending upon the type of media involved, their relationships to government, and the degree to which regulation is appropriate and effective in pursuing media and pluralism goals. It is also important to note that, although this study involves awarding 'low, medium and high risk' scores for indicators, depending on the border values defined in the User Guide, this does *not* entail a harmonisation of Member States' risk appetite or risk tolerance.

2.3 Measuring as an Evidentiary Basis for Policy-Making

The MPM offers a diagnostic tool to detect and assess risks for media pluralism in a country. It allows a comparison of the socio-political goals for media pluralism with empirical data, and as such, assists decision makers in managing risks. However, it does not suggest what action should be taken towards these threats, nor does it prescribe specific remedies or policy responses. The need for more regulation cannot automatically be derived from the

¹⁷ Puppis, M. (2009). Media Regulation in Small States. *International Communication Gazette*, 71, 1-2, 7-17 (at p.13).



C E U

¹⁵ Cf. Karppinen, K. (2009). Making a difference to media pluralism: a critique of the pluralistic consensus in European media policy. In Cammaerts, B., & Carpentier, N. (Eds.), *Reclaiming the Media – Communication Rights and Democratic Media Roles (ECREA Series)*, Intellect; Karppinen, K. (2006). Media Diversity and the Politics of Criteria – Diversity Assessment and Technocratisation of European Media Policy. *Nordicom Review*, 27, 53-68.

¹⁶ Grisold, A. (1996). Press Concentration and Media Policy in Small Countries: Austria and Ireland Compared. *European Journal of Communication,* 1996, 11, 485-509 (at p. 505); Karppinen, 2006, above, n.15 (at p. 58).





reported risks. The management of reported risks can be a combined effort and possible actions can take various forms. Policy makers can opt for support measures in certain areas, or individual media companies can adjust their offer or strategies.

The MPM is not about the risk management itself, but constitutes a tool to support such risk management. It offers a framework for systematic data gathering on media pluralism and for enhanced transparency. The knowledge that will be gained from the use of the monitor will help to rationalise the debate on media pluralism and will benefit multiple stakeholders – policy makers, regulators, NGOs, academics, but also individual media companies, who may just as well use the information obtained to substantiate a call for review and/or roll back of existing regulation in some areas.

The methods and standards applied to measure the indicators are fully transparent and provide the largest objectivity possible. In order to ensure equal transparency in the interpretation of results, it is recommended that the implementation is done by a credible entity with the involvement of various stakeholders, and that results are publicly shared (see below, Chapter 9).

Results should always be interpreted with caution and scores for individual indicators have to be assessed in the light of the scores relating to the other indicators. The identification of types of risks to pluralism builds on a combination of risk indicators across various domains, eschewing the one-dimensional character of much discussion about media pluralism. The risk outcomes should be considered as a whole – elevating some domains or indicators or diminishing others would skew the assessment of the reported risks.

This is particularly important for the legal indicators in the MPM, which have to be interpreted in the light of the relevant economic and socio-demographic indicators: having in place regulatory safeguards for media pluralism will be most significant if there are actual or imminent risks caused by economic or socio-demographic factors. In other words, the importance of regulatory instruments that can exclude or mitigate risks comes to the forefront notably when the economic or socio-demographic situation gives rise to concerns over risks that are sufficiently urgent.

The MPM itself neither endorses nor discourages the use of regulation by Member State governments and authorities, but simply provides a tool to assess the availability and contribution of regulatory and policy tools for countering medium or high risks highlighted by economic or socio-demographic indicators. Although excessive regulation may be harmful for media pluralism, as it may stifle innovation or disincentivise actors to exploit new opportunities, the MPM is not designed to provide a systematic assessment of the appropriateness and proportionality of existing regulatory measures. Member States are encouraged to conduct such analysis when interpreting the results derived from the MPM indicators, taking due account of the dual contribution that regulatory safeguards, whether statutory, co- or self-regulatory, make both to the functioning of markets and the freedom and social responsibility of the media.









2.4 A Holistic Approach Towards Measuring Media Pluralism

In response to the criticism – voiced especially in the United States, following the FCC's proposal for a diversity index – that reducing pluralism to quantitative measurements fails to account for the complexities of the media landscape and substitutes mechanical devices for serious analysis of media power, ¹⁸ the MPM endeavours to:

- combine quantitative and qualitative indicators in order to account for the various aspects of media pluralism, which – in mature democracies – encompass not only political, but also cultural and geographical dimensions.
- take a holistic approach, not only measuring ownership and concentration, but also other restrictive forces, and to furthermore examine not only external pluralism but to look at aspects of internal pluralism as well;
- leave scope for qualitative analysis of MPM results while ensuring that indicators provide the most objective basis possible.

Finally, it is important to stress the evolving character of the MPM, which has deliberately been developed to be sufficiently flexible so as to allow for regular updates and adjustments. Such adjustments may be necessitated by, *firstly*, economic and technological evolutions which are further described in *Chapter 3*, and *secondly*, new solutions to normative dilemmas. To that end, a mechanism for such updating is suggested in Chapter 9.

The necessity of periodically re-examining the MPM makes it clear that the Monitor is not to be considered the ultimate response to the challenge of media pluralism. What it does offer, is a practical instrument to obtain empirical data on a set of indicators that is considered the most relevant in the contemporary media environment. These data can subsequently be used to stimulate public debate and underpin robust policy making.

It should be noted, though, that already in its current version, the MPM takes into account many of the more dynamic and contextual aspects of diversity and pluralism that have been called for in academic literature: ¹⁹ It contains indicators for information accessibility and openness, particularly to new and innovative ideas and opinions of minority groups, and pays attention to the inclusiveness of the public sphere.

Given the task of developing a tool that could be applied in all EU Member States the current version of the MPM has striven to combine indicators which start from more 'traditional' media market constellations with indicators that look at new media and platforms. To mitigate a possible lack of familiarity with the results produced by some of these indicators, the User Guide contains a final chapter on *Guidelines for interpretation* that helps users to address these challenges.

¹⁹ See, for instance, Van Cuilenburg, J. (1998). Diversity Revisited: Towards a Critical Rational Model of Media Diversity. In Brants, K., Hermes, J., & van Zoonen, L. (Eds.), *The Media in Question* (pp. 39-49). London: Sage; Gibbons, T., & Young, D. (2008). *Conceptions of Pluralism*, Paper presented at the workshop 'Media Ownership in Europe', University of Exeter, 10 June 2008; Karppinen (2009), above, n.15.





¹⁸ See, for instance, Howley, K. (2005). Diversity, localism and the public interest: the politics of assessing media performance. *International Journal of Media and Cultural Politics*, 1, 1, 103-106.





3 TECHNOLOGICAL AND ECONOMIC TRENDS IN THE MEDIA SECTOR AND THEIR IMPACT ON MEDIA PLURALISM

Technological and economic changes and their transformation are affecting established media and communications sectors and the means by which pluralism has been traditional created, promoted, and regulated. Traditional policy approaches to media and pluralism policy that were developed in an earlier era are being strained by these changes and there is a growing need to develop policy approaches appropriate for the contemporary and future environment and policies that can obtain benefit from new opportunities presented new information, communication, and media technologies.

A dramatic increase in the number of media has altered the characteristic of the media environment from scarcity to abundance. During the twentieth century print media were supplemented by public service and commercial broadcasters, cable and satellite television providers, and Internet suppliers. Contemporary developments and spread of new media and communication technologies have created the ability to distribute content across multiple platforms and systems, leading to the development of new content creators.

These changes produce benefits but also create new types of potential harm to pluralism. Consequently policy makers must broaden their consideration of pluralism, the roles of public service and commercial media, and the array of measures available to protect and promote pluralism. To effectively carry out their tasks, regulators require wider skills sets than they traditionally possessed and they need to seek greater coordination of activities across authorities and agencies.

Chapter 1 of the User Guide contains a more in-depth discussion of the main technological and economic trends in the media sector and describes their impact on markets, business models and users. We would like to refer the reader to that chapter, as some of the factors that are mentioned there are relevant for a future update of the MPM following a first round of implementation.







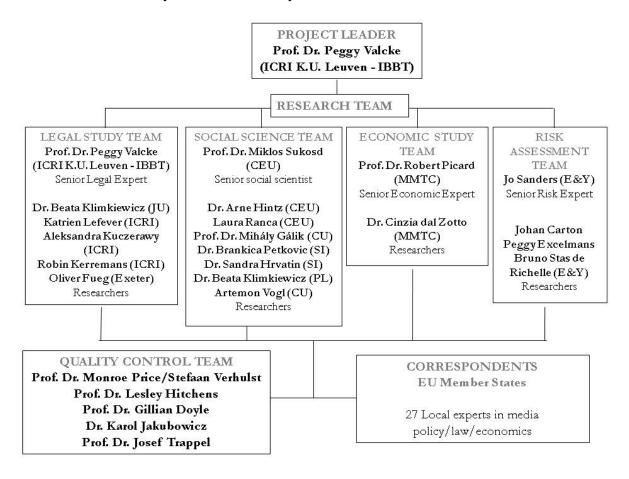


4 APPROACH AND METHOD

4.1 Presentation of the Study Team

The present study was carried out by a consortium of three academic institutions and a consultancy firm, in cooperation with sub-contractors from all EU Member States. The consortium was led by the Interdisciplinary Centre for Law & ICT (ICRI) at K.U.Leuven, which is a partner of the Interdisciplinary Institute for Broadband Technology (IBBT); ICRI was responsible for the project management and the legal work package (WP1). The social science team, in charge of the work package on socio-demographic indicators (WP2), was coordinated by the Center for Media and Communication Studies (CMCS) at Central European University; it included scholars from Corvinus University in Hungary (Budapest), Jagiellonian University in Poland, and the University of Ljubljana and Mirovni Institut in Slovenia. The economic work package (WP3) was carried out by the Media Management and Transformation Centre (MMTC) at Jönköping International Business School (JIBS) in Sweden. Ernst & Young Consultancy Belgium was responsible for the work package dealing with risk assessment and management (WP4).

The study team was supported by a network of local media experts in the 27 Member States of the European Union (*Country Correspondents*), who have provided input on the regulatory situation in their country and the availability of economic data.











4.2 Quality Assurance

The quality of the analysis and reports was safeguarded by a *Quality Control Team (QCT)* consisting of academics with expertise in the various facets involved in the study (media law, policy and economics) and representing the various regions in the European Union and abroad. The members of the QCT are well known experts on the topic of media pluralism who have made lasting contributions to the academic study of the topic and served in various positions as consultants to national and international organisations in this domain before: Prof. Dr. Gillian Doyle (UK), Dr. Karol Jakubowicz (Poland), Prof. Dr. Josef Trappel (Switzerland), Prof. Dr. Lesley Hitchens (Australia), Prof. Dr. Monroe Price (United States), and Dr. Stefaan Verhulst (United States). They have assessed the interim reports with regard to their scientific qualities and have provided comments on the comprehensiveness, consistency, feasibility, effectiveness and scalability of the MPM, and other relevant aspects of the study. They have functioned as a soundboard for ad hoc questions and have provided assistance in testing the MPM in three countries outside the European Union. Contacts with the QCT were maintained through physical meetings, e-mails and telephone calls.

4.3 Work Plan

The study has been carried out in three subsequent phases.

4.3.1 Phase I: Development of Indicators – Disciplinary Approach – First Interim Report

4.3.1.1 Common Structure and Common Scheme

After the **kick-off meeting** which took place in Brussels on January 29, 2008, the legal, social science and economic study teams have, from January to June 2008, focused on developing indicators related to their respective disciplines. Each team listed relevant threats to media pluralism from its perspective and identified appropriate indicators to assess those risks (see below). In order to facilitate the integration of the various indicators in the risk framework at a later stage, a **common structure** for the development of the respective sets of indicators was agreed upon at the initial stage of the study.

This common structure was based on **three areas** of risk assessment corresponding with the following levels of the media value chain:

- supply, i.e. the structures, processes, and outcomes of the production and packaging of content for various media types;
- distribution, i.e. any mechanism, means or network used for distributing media content
 to the public, such as, in the case of print media, individual distribution systems, retail
 points and postal services, or in the case of electronic media, electronic communication
 networks, services and associated facilities;
- **use**, *i.e.* the abilities and skills of citizens that allow them to access and actually consume or actively use media, taking into account the notion of **accessibility** to the media by all segments of society and looking at issues such as media literacy and digital skills, and the availability of subtitling and audio-description services, etc.









The common structure was also grounded in **five dimensions** of media pluralism, named '**risk domains**': three 'normative' and two 'operational,' of which the following working definitions were formulated:²⁰

1. Cultural Pluralism in the Media

Cultural pluralism in the media refers to the fair and diverse representation of and expression by (*i.e.* passive and active access) the various cultural and social groups, including ethnic, linguistic, national and religious minorities, disabled people, women and sexual minorities, in the media. It comprises a plurality of themes and voices being present in the media, socialisation through multiple forms of media access and participation, choice between different forms of interaction and the representation of diverse values, viewpoints and roles, in which citizens belonging to various cultural and social groups, including national, ethnic, and linguistic groups, women, disabled people and sexual minorities, can recognise themselves.

2. Political Pluralism in the Media

Political pluralism in the media refers to the fair and diverse representation of and expression by (*i.e.* passive and active access) various political and ideological groups, including minority viewpoints and interests, in the media. This definition is thus twofold: firstly it encompasses the capacity and possibility of all social segments, with their likely diverse political/ideological views and interests, ²¹ to address/reach the public by means of media (whether owned by, or affiliated to them, or owned by third parties), and secondly it designates the spectrum of political and ideological viewpoints, opinions and interests covered by and represented in the media.

3. Geographical/Local Pluralism in the Media

Geographical pluralism in the media refers to fair and diverse representation of and expression by (*i.e.* passive and active access) local and regional communities and interests in the media. It comprises a plurality of themes and voices being present in the media, socialisation through multiple forms of media access and participation, choice between

²¹ Within the scope of this definition of political pluralism, 'social segments' is to be understood beyond what is included in the cultural pluralism aspects of social features. Thus, 'social segments' include social groups with shared social characteristics such as class, age or other which are not relevant for the cultural pluralism dimension but form the basis for the creation of specific political interests, engagement and organisation (for instance trade unions, youth organisations etc.).





²⁰ 'Normative' here refers to the actual policy goals that media pluralism measures seek to achieve. Guaranteeing access to the media by the various (cultural/ethnic/religious, political/ideological and geographical) groups in society, as well as ensuring fair and diverse representation of their ideas and opinions in the media, is what media pluralism is ultimately about: creating a public sphere where citizens are confronted with diverse opinions and ideas to foster democratic debate. 'Operational' refers to the dimensions of media pluralism that can be seen as means to achieve the aforementioned normative dimensions: pluralism of ownership and control, on the one hand, and a diversity of media types (public, commercial, community media), on the other hand are not pursued as such, but because they are instrumental in promoting diversity of voices and ideas, which is assumed to result from the availability of media outlets which are owned and controlled by different persons, or which have different programme mandates or sources of financing. Although there may be problems with these assumptions in some cases, they are still considered as valid; they continue to influence to a large extent media regulation in EU Member States (as well as other parts of the world) and they underpin a wide array of measures, which are sometimes commonly referred to as 'structural regulation'; Hitchens, L. (2006). Broadcasting Pluralism and Diversity - A Comparative Study of Policy and Regulation. Oxford and Portland, Oregon: Hart Publishing (at p. 65).





different forms of interaction, and representation of diverse values, viewpoints and roles, in which local and regional communities can be recognised. Such pluralism may be assessed through the spatial dimension, *i.e.* how media content is produced and distributed within local and regional communities, or the social/content dimension, *i.e.* whether media content and services address unique needs and interests of local and regional communities.²²

4. Pluralism of Media Ownership and Control

Pluralism of media ownership and control refers to the existence of media outlets and platforms owned, or controlled, by a plurality of independent and autonomous actors. It encompasses a plurality of actors at the level of media production, of media supply and of media distribution (*i.e.* variety in media sources, outlets, suppliers and distribution platforms).

5. Pluralism of Media Types and Genres

Pluralism of media types refers to the co-existence of media with different mandates and sources of financing, notably commercial media, community or alternative media, and public service media, within and across media sectors, like print, television, radio and internet.

Pluralism of media genres refers to diversity in the media in relation to media functions, including providing information, education, and entertainment.

Common Structure

RISK DOMAINS	RISK AREAS	Supply	Distribution	Use
Ē	Cultural pluralism	- LI - SI - EI	- LI - SI - EI	- LI - SI - EI
NORMATIVE GOALS	Political pluralism	- LI - SI - EI	- LI - SI - EI	- LI - SI - EI
Z	Geographical pluralism	- LI - SI - EI	- LI - SI - EI	- LI - SI - EI
S S	Pluralism of ownership and control	- LI - SI - EI	- LI - SI - EI	- LI - SI - EI
OPERATIONAL MEANS	Diversity of media types (including PSM) and genres	- LI - SI - EI	- LI - SI - EI	- LI - SI - EI

LI = Legal Indicators

SI = Socio-demographic Indicators

EI = Economic Indicators

²² DiCola, P. (2007). Employment and Wage Effects of Radio Consolidation. In Napoli, P. M. (Ed.), *Media Diversity and Localism: Meaning and Metrics* (pp. 57 -78), LEA Publishers, NJ: Mawhaw and London (at p. 62), with reference to Napoli, P. M. (2001). *Foundations of communication policy: Principles and process in the regulation of electronic media*, Cresskill, NJ: Hampton (at p. 210 and 217).



CE U





It was also agreed, after analysis of various indicator systems developed earlier and/or already in place,²³ that the following common scheme for describing the indicators, method and data sources should be followed:

Common Scheme

CATEGORIES	KEY QUESTIONS	INDICATORS	METHOD	DATA SOURCES
Specify the category to which the indicator belongs (in terms of risk area, media segment and/or topic).	Formulate key questions that clarify the risk at hand in order to arrive at potential indicators.	Define sample indicators, indicating the type of measurable data that might be sought.	Describe the method to be followed to measure the indicator.	Provide guidance to data sources for measuring the indicator.

Following these common grids, three sets ('matrices') of indicators were developed and presented, together with a preliminary treatment of the risk-based framework in the **First Interim Report** (submitted on May 29, 2008 and discussed with the Steering Committee on June 18, 2008). The following paragraphs describe the methodology that was followed to develop the legal, socio-demographic and economic indicators.

4.3.1.2 Method Followed to Develop Legal Indicators

According to the Terms of Reference, the legal indicators should cover the "presence and effective implementation of policies and legal instruments that support pluralism and diversity" in Member States. They should include a wide range of measures, going far beyond the scope of ownership restrictions, which have traditionally been the focus of studies and policy documents dealing with media pluralism. The Commission Staff Working Document of January 2007 has rightly pointed out that pluralism of ownership is a necessary, but not a sufficient condition for ensuring media pluralism. Media ownership rules need to be complemented by other provisions, which must consequently also be reflected in the legal indicators.

The legal and policy indicators have been developed on the basis of a combined top down – bottom up approach, by reviewing academic literature, interviewing experts and performing empirical research.

²³ For instance, in the area of democracy and human rights in general (e.g. www.democraticaudit.com; <a href="www.de



C E U





Top down

In the *first step*, the range of legal and policy measures (in the broad sense) that potentially exist in Member States to support media pluralism has been identified through review and analysis of existing studies, policy documents and ready knowledge of Member States' media legislations. 'In the broad sense' means that not only have measures relating to traditional media, such as press, radio and television been examined, but that measures relating to new media, as well as measures relating to the distribution and transmission stage of the value chain, have also been looked at. It also refers to the fact that the term, 'legal and policy measures,' has been widely interpreted, as also encompassing self- and co-regulatory measures, like ethical codes, internal charters, etc. This explains why the legal indicators have afterwards consistently been formulated in terms of 'regulatory safeguards', as they may encompass both state legislation and co/self-regulatory measures (unless where non-statutory instruments are inappropriate, for instance, because of constitutional and/or human rights requirements). A *'rough inventory'* of possible measures that Member States may have in place was drafted.

In the *second step*, this wide array of measures has been categorised following the five dimensions of media pluralism that were identified in the common structure (above). To these five dimensions, a 'basic domain' was added, containing measures that relate to, on the one hand, fundamental rights and freedoms relevant to media pluralism (freedom of expression and the right to information), and, on the other hand, effective and independent supervision. This '*structured inventory*' was translated into various tables serving as a basis for mapping the presence and effective implementation of legal and policy measures promoting media pluralism in the EU Member States. A template was designed for the country inventories, containing those various tables.

Bottom up

The *third step* consisted of drafting detailed and thorough studies of the legal and policy framework in the 27 Member States. Based on literature review, the Merlin database of the European Audiovisual Observatory, and online research, the legal study team prepared draft versions of the country overviews. These reports were subsequently sent out to the Country Correspondents and national media regulators via the *European Platform for Regulatory Authorities* (EPRA) for revision, updating and completion. At the same time, the local experts and regulators have been asked to signal implementation problems relating to these measures (*step 4*). Questionnaires were also sent out via the *European Newspaper Publishers' Association* (ENPA) in order to gather additional input on specific issues relating to editorial statutes, the right of reply, and barriers that could arise from licensing/registration requirements to the performance of journalistic activities.

The information derived from these country reports fed into the matrix of legal and policy indicators (step 5), which was presented in the First Interim Report.

4.3.1.3 Method Followed to Develop Socio-Demographic Indicators

The social science team focused on the range of media and sources of information available to citizens in different Member States. The objective was to develop indicators demonstrating whether and how the range of diversified social needs and preferences is reflected by different media markets, and to which extent socially grounded user demands are met by the media, both in terms of their structural arrangements and their programming offer.

The development of these socio-demographic indicators was achieved through desk research, questionnaire analysis and in-depth telephone interviews with Country Correspondents and/or experts. As a starting point, the social science team drew from existing studies and publications at EU, Council of Europe and national level in order to









create an overview of the various different situations of media availability in the Member States and to extract typical profiles.

In the *first step*, a *rough inventory* of possible indicators was drafted for the following three dimensions which interact in the thematic field described by objective 2 of the study, namely: the end users of the media, the available media, and the information which they transmit. The inventory was discussed in a group meeting with a view to suggesting issues, concepts, lists of preliminary indicators, and identifying relevant research questions to be further elaborated by the team. The *second step* consisted of categorising and contextualising these indicators, focusing on each dimension of indicators, including political, cultural and geographic pluralism, as well as pluralism of ownership and control, media types, and media genres. This resulted in *structured inventories*. The *final step* entailed the presentation of the identified indicators in a matrix following the common structure and scheme (above).

4.3.1.4 Method Followed to Develop Economic Indicators

The economic study team concentrated on economic measures of supply and their implications on media pluralism, exploring how they affect the potential for pluralism and degrees of pluralism present. After a general brainstorming regarding the factors that could threaten the different dimensions of pluralism from an economic perspective, the economic study team explored in more detail how economic aspects of markets and market structures, financial resources for media, mergers and acquisitions, and consumption choices affect the market, structures, resources and consumption to influence pluralism in content. Through this method, starting from the threats to the aforementioned five dimensions of pluralism, a set of economic indicators could be identified and listed in a rough inventory. Data needed to calculate those indicators were outlined. A brainstorming session about possible data sources was organised, and sources for most of the aggregated data and for some of the specific data were found. This was based on data gathering from standard media handbooks and guides, as well as national studies. Questionnaires were sent out to the Country Correspondents in order to get an understanding about the real availability of the data needed and the feasibility of a possible future project implementation. For some Member States, additional input was received via the broadcasting regulators (via EPRA).

In a final step, the economic study team developed its matrix of indicators on the economics of the media.









4.3.2 Phase II: Integration of Indicators in Risk-Based Framework – Multidisciplinary Approach – Second Interim Report

In the second phase of the study, which ran from July to October 2008, the focus shifted from a disciplinary to a multidisciplinary approach. On the basis of the preparatory work of the risk expert team,²⁴ the various teams have cooperated intensely, through various workshops and conference calls, to integrate the three sets of indicators into a risk-based framework and to develop a prototype of the MPM. The MPM, together with an extensive User Guide, were presented in the **Second Interim Report**, which was submitted on October 15, 2008 and discussed with the Steering Committee on November 6, 2008. The methodology that has been followed for developing the MPM is described in detail in Chapter 6 below.

Overview of Content of First and Second Interim Reports (not published)

First Interim Report	Second Interim Report
- WP1: set of indicators covering policies and legal instruments described in objective 1 ('policies and legal instruments that support pluralism in Member States'): draft list of indicators covering policies and legal instruments AND detailed country inventories of regulatory instruments in relation to media pluralism	- WP1: completed list of indicators covering policies and legal instruments integrated in the MPM, accompanied by description of methodology for measurement in the UG <u>AND</u> updated version of the country inventories of regulatory instruments in relation to media pluralism
- WP2: draft list of socio-demographic indicators (full set + 'workable' set) with description and methodology	WP2: completed list of socio-demographic indicators, integrated in the MPM, accompanied by description of methodology for measurement in the UG <u>AND</u> listing of profiles (part of 'Interpretation of Results' in the UG)
- WP3: (objective 3: 'supply side indicators on the economics of the media'): draft list of economic indicators (with description and methodology)	- WP3: completed list of socio-demographic indicators integrated in the MPM, accompanied by description of methodology for measurement in the UG <u>AND</u> analysis of technological and economic trends in the media sector
- WP4: objective 4 ('risk-based framework for the indicators') preliminary treatment of the risk framework	- WP4: detailed description of the MPM, accompanied by UG

Which involved a review of the academic literature on risk framework modelling, relevant to the scope of this project.



CE U



4.3.3 Phase III: Testing of the Media Pluralism Monitor

The MPM has been tested for proof of concept in order to validate the output of the risk-based framework. This was done on the basis of a multi-level and cross-market validation of the methodology. To ensure applicability and accuracy, as well as sustainability and scalability of the proposed MPM, the following validation strategies have been applied:

- a validation on the basis of an internal review, encompassing a systematic check of all scoring and reporting sheets and functions (September 2008);
- a rigorous peer review of the methodology and the processes to implement the MPM; this entailed a critical review by the experts of the Quality Control Team, who have been tasked to analyse independently the quality and effectiveness of the framework according to a set of validation indicators (June and November 2008);
- a meta-modelling effort of the methodology by scoring a selection of indicators by three teams in different countries (United States, Australia and Switzerland; November – December 2008);
- an external review during a public workshop (June 2009).

These validation strategies and the results of the testing are described in detail in Chapters 7 and 8.

4.3.4 Report and Annexes

The final results of the study are presented in the Final Report, which consists of:

- The present **Report**, describing the subsequent phases in the study was conducted and the methodology followed to develop the **Media Pluralism Monitor (MPM)**.
- The **Media Pluralism Monitor (MPM)**, which has been programmed in MS Office Excel.
- The **User Guide (UG)** that accompanies the MPM and sets out in detail how the MPM can be used (how to open the MPM, how to calculate scores for the indicators, how to interpret the resulting risk profiles, etc.).
- The **Country Reports**, describing the legal, regulatory and policy measures supporting media pluralism in the 27 Member States.

A preliminary version of these materials was published on the Commission's website on April 27, 2009 for consultation by stakeholders and for discussion during the public workshop in Brussels on June 8, 2009. The country reports were not published online, but have been sent for comments to the Member States via their Permanent Representatives at the beginning of April 2009.









4.3.5 Contacts with Stakeholders

Since the study did not entail a consultation of the sector, the research team did not conduct any surveys or interviews. During the study period, the research team was however contacted by various stakeholders. Some of these stakeholders (like Mediaset, IMCA or European Journalism Centre) only requested general information about partners or milestones via telephone and wanted to express their interest in the public workshop.

At their request, the research team agreed to meet some of the stakeholders to listen to their concerns and check whether they could provide input for the study. Only background information about the study, such as the partners involved, the aim of the project, and the time table, was communicated during these meetings (information which was also in basic form available via the Commission's website), but no details about the structure of the tool, indicators, border values, etc. were discussed.

- Meeting with the European Newspaper Publishers' Association (ENPA) (Leuven, 8 April 2008). The aim of the meeting with ENPA was to listen to their concerns and to check whether or not ENPA could provide input for the study. ENPA offered support by sending out questionnaires to their members.
- Meeting with the European Federation of Journalists (EFJ) (Brussels, 6 May 2008). The meeting with EFJ was set up with the same goal. The study team took note of their concerns and exchanged ideas about input from the EFJ for the study. EFJ offered to provide the legal study team with codes of conduct or editorial statutes whenever necessary.
- Meeting with Public Service Broadcasters (Brussels, June 17, 2008): At the request of the BBC a meeting was organised with representatives of EBU and BBC, ARD, ZDF, France Télévision. The aim of the meeting, from the perspective of the representatives of the public service broadcasters, was to obtain some background information about the study and to see if, and where, they could provide input for the study. During the meeting, the representatives expressed their main concern, which is that the study would lead to harmonisation initiatives in the area of media pluralism and concentration, in the form of a directive. The research team explained that the sole purpose of the study is to develop an objective measurement tool that will increase transparency about the level of media pluralism in Member States. The research team also underlined that the tool would offer a sufficient level of flexibility to take into account national characteristics, but that primary indicators would be identical for all Member States, so that outcomes could be compared.









4.4 Basic Features and Implications

On the basis of the Terms of Reference, the study team listed a number of basic features as targets or leading principles for the development of the MPM. The present subchapter outlines these assumptions and discusses their implications for the actual development of the MPM.

4.4.1 Neutral Monitoring Tool

Target 1: The MPM, as a diagnostic/monitoring tool, should function like a radar, signalling risks in particular areas or for particular aspects of media pluralism. It should allow users to measure a set of indicators and, based on the scores assigned, to get an overview of which risks should be acknowledged and addressed within the Member State.

This implies that the MPM does not prescribe which actions or measures need to be taken in order to manage high risks in particular areas; nor does it dictate a certain level of risk-appetite. These decisions are entirely left to the discretion of the Member State who may elect to strengthen support for their policy by consulting widely on the issue.

It also implies that border values for the indicators, signalling a certain level of risk, have been set on the basis of commonly accepted policies and measures, grounded, to the maximum extent possible, in the academic literature, and critically scrutinised by the Quality Control Team and the Steering Committee. As a result, they do not reflect particular preferences of the study team or of the European Commission. By leaving interpretative authority to the Member States, the MPM offers the most neutral measurement tool conceivable in policy terms. It neither prescribes nor endorses harmonised levels of media pluralism throughout the EU.

4.4.2 Holistic/Comprehensive Monitoring Tool

Target 2: In mature democracies media pluralism encompasses political, cultural, geographical, structural and content related dimensions. The MPM should consequently start from a broad notion of media pluralism, encompassing aspects that relate to internal and external pluralism, cultural, political, and geographic dimensions of pluralism, ownership and concentration issues, media contents and formats. It should assess the economic, sociodemographic and legal/policy context in which media are offered and consumed, looking at supply (including elements of distribution and infrastructures), demand and use. The range of media covered should include radio and TV broadcasting, national and regional press, magazines, together with internet media, and also take into account the book publishing sector as the latter forms part of the media landscape, contributing to the formation of public opinion, and determines to a greater or lesser extent the editorial and commercial strategy of multimedia operators.

In accordance with this broad notion of media pluralism, the MPM has been developed on the basis of three types of indicators (economic, socio-demographic and legal), which assess the performance of media markets, structures and regulations in relation to the five domains of media ownership and control, media types and genres, political pluralism in the media,

²⁵ References to policy documents and/or academic literature supporting the legitimacy of inclusion of particular risks and/or indicators have been included in the User Guide.



C E U





cultural pluralism in the media, and geographic pluralism in the media. Aspects which are of a more general nature, but which are nevertheless essential 'preconditions' for media pluralism, have been isolated in a supplementary domain, the 'basic domain'. This domain contains indicators assessing regulatory safeguards for freedom of expression and information, independent oversight, and policies for media literacy.

Such comprehensive approach requires a large number of risks and indicators. This may invoke the criticism of jeopardizing the feasibility and user-friendliness of the tool. However, the number of risks and indicators is reasonable in the light of the many aspects covered by the tool and does not at all preclude any realistic gauging, to the contrary. The added value of the MPM lies precisely in the fact that it brings together a host of previously disparate concerns to offer a multi-faceted approach to media pluralism and this is only feasible through a balanced combination of a wide range of indicators.

The holistic nature of the MPM also implies that individual indicators can, and indeed must not be assessed in isolation, but need to be interpreted in the light of related indicators in order to produce a complete and correct analysis of the situation.

4.4.3 Risk-Based Monitoring Tool

Target 3: As the MPM should be risk-based, the three sets of indicators should be placed in a risk-analytical framework, with values indicating more or less endangerment of pluralism. This risk-based approach had a fundamental impact on the design of the MPM by shaping the reflection on and the formulation of indicators. The ways in which indicators are formulated, measured and evaluated, always start from the question: What situation could possibly represent *risks* or *threats* to media pluralism?

This does not imply that opportunities for enhanced media pluralism, resulting, for instance, from new technologies, have been disregarded. The MPM includes indicators on, for example, broadband coverage (which can be seen as offering a new distribution channel) and on-demand services (which increase the scope for diversity and narrow-interest content). In line with the methodology and format used for the other indicators, these indicators have also been formulated in terms of threats — low broadband coverage representing high risk, for instance, which in this case is synonymous to a lost opportunity. This approach is fully compatible with the acknowledgment of the positive contribution that may derive from new media technologies and platforms.

Given the need for sufficient evidentiary means to properly assess their role, the MPM takes a cautious, rather than a conjectural approach to their inclusion. Prudence in this respect, which is predicated on the volatility of these market and the lack of adequate data, both of which make an assessment of their contribution to pluralism difficult,²⁶ does not imply

²⁶ Chapter 3 makes reference to the diverging academic viewpoints. See also the prudent stance advocated by the European Parliament in its Resolution of 25 September 2008 on concentration and pluralism in the media in the European Union, in particular Recitals Q, S and T: "whereas new technologies, and in particular the shift to digital technology for the production and dissemination of audiovisual content and the entry on the market of new communications and information services have significantly influenced the quantity of available products and means of dissemination; whereas, however, a quantitative increase in media and services does not automatically guarantee content diversity; whereas new updated means of ensuring media pluralism and cultural diversity and the provision of prompt and objective information to the public are therefore necessary; [...] whereas, however, respect for pluralism of information and diversity of content is not automatically guaranteed by technological advances, but must come about through an active, consistent and vigilant policy on the part of the national and European public authorities; whereas, while the internet has greatly



CE U





ignorance, however. To the contrary, in order to safeguard robustness and completeness of the MPM, regular updates are necessary and must be taken into account in designing the MPM. This will allow for the introduction of appropriate measures as these become available.

4.4.4 Concrete Monitoring Tool

Target 4: The MPM should make the concept of media pluralism concrete, measurable and comparative. It should strive for the highest possible level of transparency and objectivity when measuring the economic, socio-demographic and regulatory factors.

Quantitative measurements have therefore been chosen wherever possible, and methods for measurement and border values are provided in a detailed manner in this User Guide. It explains why the legal indicators, although qualitative in nature, have also been conceptualised in a manner that, through the use of questionnaires and predefined scoring options (+/-), facilitates reliance on quantitative and objective analysis to the largest possible extent, and that reduces the scope for arbitrary assessments in cases where form of subjective judgment would be required.

While such prioritisation was found necessary to keep the MPM manageable, this does dispense with the necessity of content analysis, which is included, albeit to a limited extent, in the socio-demographic indicators. Member States should carry out further content-analytical work in the context of implementing the MPM to support the decisions that they base on its application.

4.4.5 EU-Wide Monitoring Tool

Target 5: The MPM should offer a measurement tool that is applicable in all EU Member States. It should therefore apply the same indicators to all Member States in order to ensure comparability of results from throughout the EU.

However, media markets and structures, as well as regulatory and other traditions that have an impact on how media develop and function, vary widely between Member States. This implies that threats of a certain magnitude or character will be considered more relevant in some countries than in others. Hence, the Terms of Reference requested that diverging media markets would be taken into account through the production of a representative set of profiles covering the whole range of different circumstances across Member States and regions.

Reconciling the demands of comparability and respect for national specificities has been one of the major challenges of the study team. The following options have been explored:

• Option 1: Ex Ante Relevance Test

In this scenario, the MPM would contain a (mandatory or optional) function, called the 'relevance test', enabling users to rank risks on the basis of impact and probability before scoring the indicators. Users would have to indicate the level of impact (either high, moderate, low) and the probability (again either high, moderate, low) of the risks occurring. Pre-defined combinations of levels of impact and of probability would automatically result in displaying a risk as relevant or irrelevant. Users could then opt to score only risks found to be relevant.

increased access to various sources of information, views and opinions, it has not yet replaced traditional media as a decisive public opinion former".









The advantage of this function is that it allows users to prioritise and allocate limited resources in the most efficient way, by focusing on the indicators which are linked to risks classified as 'relevant'. The relevance test could also offer a first indication of the trouble zones and would allow users the possibility of comparing actual scores for indicators with their initial assessment of the relevance of a particular risk.

Besides the loss of comparability across Member States (discussed below), the disadvantage of this function lies in its potential for manipulation. By allowing users to qualify certain risks as irrelevant, they can neutralize these risks, which can undermine the accuracy and completeness of the assessment. To overcome this problem, the idea of an expert panel was put forward: instead of the user, a panel of independent experts could be asked to run the *ex ante* relevance test. Although this solution could safeguard the objectivity of the test, it would render the application of the MPM more complex and costly (and hence, run counter of the demands of practicability and user-friendliness of the MPM). It was therefore discarded.

A second solution was envisaged through the combination of the *ex ante* relevance test with predefined profiles (see option 2 below).

• Option 2: Ex Ante Relevance Test Combined with Predefined Profiles

A second option would be to apply an *ex ante* relevance test on the basis of predefined profiles. These profiles would be produced on the basis of objective parameters, like population number (size of the market), GDP/capita (wealth of the market), ethnic and linguistic heterogeneity of the population, predominant means of TV reception, etc. Risks/indicators would then be grouped in three categories:

- 'Highly relevant/critical': would refer to risks/indicators the assessment of which would be mandatory for a particular Member State if it corresponded to a specific profile;
- 'Moderately relevant/significant': would refer to risks the impact and probability of which would be considered to be sufficiently high by the user (or by an independent expert panel); hence, it would be recommended to score the indicators for these risks;
- 'Low relevance/insignificant': would refer to risks the impact and probability of which would be considered as very low by the user (or by an independent expert panel); hence, it would be appropriate not to measure the indicators for these risks.

The advantage of this system is that it would considerably reduce the scope for manipulation by the user: when filling in predefined objective parameters (like population size of GDP/capita), a country would automatically fall into a particular profile. As a consequence, certain risks would be displayed as 'critical' and it would be mandatory to score the indicators for these risks.

When exploring this idea further, it turned out that it would require substantial resources and time in order to come up with practicable and user-friendly solutions. Determining the 'critical' risks, and hence, the 'must have' indicators, for specific profiles would imply a very precise and demanding exercise, which was outside the scope of this study.

Moreover, the major drawback of such *ex ante* relevance test, whether with or without predefined profiles, would still not be resolved; more specifically there would still be a loss of comparability. If users were to be allowed to fill in varying sets of indicators, either as a result of falling into different profiles, or due to an individual assessment prior to the









actual scoring of indicators, it would be difficult, if not impossible, to compare end results across the EU. For that reason, the option of the *ex ante* relevance test was discarded.

• Option 3: Ex Ante Country Profiling (Predefined) with Variable Scoring

Although it was considered appropriate, mainly for reasons of comparability and objectivity, to assess the same risks and measure identical sets of indicators in all EU Member States – even if these countries represent different profiles in terms of market size, technological development, presence of minorities, etc. – it could not be denied that certain factors have a major impact on the level of media pluralism that can be realistically expected or afforded in different EU Member States. Therefore, the idea of linking particular profiles to variable scoring was further explored.

In this scenario, border values would be automatically adjusted when filling in predefined parameters that would reflect national market circumstances, such as economic wealth, state of development, size of the market, etc. Border values for indicators relating to ownership concentration would, for instance, be increased in case of 'small markets', implying that the threshold for the score of 'high risk' would be attained only in case of a higher concentration ratio.

The advantage of this option is that it takes account of national specificities, improving the credibility and validity of results.

But again, this option can be criticised for undermining comparability of results throughout the EU. It could also stigmatise certain profiles/countries. Indeed, it could be argued that identical standards should be applied across all Member States, and that a given result should represent an identical level of risk, irrespective of the characteristics of the media market or landscape. If, for example, ownership of media is highly concentrated in a given market then, whether the market is 'large' or 'small', 'developed' or 'underdeveloped' etc, the threat to pluralism is the same.

It was, however, mentioned in the introduction how the discussions that took place over the EC's initiative in the nineties to harmonise national media ownership rules have demonstrated the sensitivities of and the need for a balanced and realistic approach that would take into account the specificities of media markets in the various Member States. One of the major criticisms voiced at that time was that the EC's proposals did not sufficiently take account of the specificity of small Member States where it is hard to prevent concentration while allowing critical mass to build. The academic literature also stresses that state size does matter, and that it remains highly important to consider state size when analysing media systems and their media regulation.²⁷ It is acknowledged that, despite the necessity of considering relational and attributive features of smallness, population size remains a common and simple measurement. More than in the case of geographic size, it is safe to assume that the size of a country's population directly influences the size of media markets and has a major impact on media systems and

²⁸ Geser, H. (1992). Kleinstaaten im internationalen System [Small States in the International System]. *Kölner Zeitschrift für Soziologie und Sozialpsychologie*, 44, 4, 627–654 (at p. 629–631); Geser, H. (2001). Was ist eigentlich ein Kleinstaat? In R. Kirt, & A. Waschkuhn (Eds.), *Kleinstaaten-Kontinent Europa* (pp. 89-100). Baden-Baden: Nomos Verlagsgesellschaft (at p. 89–98).





²⁷ Hallin, D. C. (2009). State Size as a Variable in Comparative Analysis. *International Communication Gazette*, 71, 1-2, 101-103.





regulations.²⁹ Economic and communication studies have demonstrated that small media systems share certain structural peculiarities, like shortage of resources, affecting in particular the number of media firms and range of media types. These structural peculiarities are also likely to affect media regulation. In particular, in small states the regulatory possibilities to protect and promote media diversity are limited.³⁰

It is necessary, though, to keep in mind that small states not only share certain structural peculiarities but also feature different political, historic and cultural traditions.³¹ Also the 'wealth' of a state has a major impact on media performance; it is in particular a determinant of what level of diversity of local output can be afforded and, therefore, of pluralism. State size interacts with other variables, and looking at population size alone risks oversimplifying the impact of 'smallness'.

Therefore, the following solution has been adopted in the MPM: an *ex ante* profiling exercise is offered at the beginning of the MPM, which takes into account both population size and GDP/capita, and results in adjusted border values for a number of indicators. To capture also other variables affecting the performance of a state's media system, users can rely on the *ex post* profiling guidelines in the User Guide, to clarify or explain the relevance of results in the light of particular characteristics (see option 4 below).

• Option 4: Ex Post Country Profiling

In an initial stage (after having discarded the *ex ante* relevance test, above), the option was pursued to strive for maximum comparability and to apply the same set of risks and indicators, as well as identical border values (of high, medium, and low risk) to all Member States. In order to offer a solution for taking into account national characteristics, the suggestion was made to offer an *ex post* profiling exercise by offering guidelines for interpreting reported scores, in the User Guide. These guidelines would allow users to explain certain scores in the light of local specificities and/or clarify differences in relevance of certain risks and indicators.

However, this solution, although it maximises comparability, was not considered satisfactory from the viewpoint of accuracy and transparency. If the profiling exercise were to be entirely moved towards the end of the analysis (interpretation of results), the problem of diverging media markets would not be adequately addressed. Moreover, this would create scope for subjectivity, allowing users to disregard negative scores ('high risks') by simply claiming that such risks are inherent to their media system.

The importance of taking the size and wealth of a state into account at the initial stage of the measurement process, and adjusting border values to more realistic expectations of how markets will perform under certain circumstances, has been stressed under the previous heading. Population size and GDP/capita are therefore accounted for in the *ex ante* profiling exercise, while the *ex post* interpretation remains useful for other variables, such as degrees of heterogeneity among the population in terms of ethnic and linguistic groups, the most popular means of TV reception, dominant political viewpoints, etc.

³¹ Daniel C. Hallin (2009), above, n. 27.



²⁹ Puppis, M. (2009). Media Regulation in Small States. *International Communication Gazette*, 71, 1-2, 7-17.

³⁰ Puppis, M., & d'Haenens, L. (2009). Editorial. *International Communication Gazette*, 71, 1-2, 5-6.





4.4.6 Evolving Monitoring Tool

Target 6: As media markets may evolve rapidly, the MPM should be sufficiently flexible to allow for regular updates and adjustments.

For this reason, the MPM includes a method to identify emerging and/or future risks and to assess the appropriateness of including additional risks and indicators into the MPM at regular intervals (see *Chapter 6, Subchapter 6.5 Second Tier Indicators*, and *Chapter 9 Implementation and Update of the MPM* below).

4.4.7 Practicability and User-Friendliness.

Target 7: The MPM should offer a practical, transparent and user-friendly tool for detecting risks to media pluralism in a Member State that minimizes overlaps among indicators.

These prerequisites had a number of implications:

- Transparency and the desire to avoid indicator overlaps (non self-referentiality) necessitated a careful pruning of possible indicators. This turned out to be a demanding and complicated task, when integrating the different sets of indicators into the risk-based framework (second phase of the study, above). Even in the early stages, major overlaps between economic and socio-demographic indicators were detected, especially in relation to ownership issues. It was decided to drop the sociodemographic indicators in the domain of media ownership and control, but keep some of the socio-demographic indicators that analyse the nature of ownership, for instance, political ownership, in the corresponding domains. Other overlaps were found between legal and socio-demographic indicators, as a result of the legal indicators not only assessing the existence of regulatory safeguards but also their effective implementation. Implementation aspects often coincided with the subject of measurement in suggested socio-demographic indicators. Such duplications have been carefully filtered out, either by deleting or reformulating legal indicators, or by limiting the assessment of the effective implementation of regulatory safeguards to specific (for instance, procedural or institutional) aspects. Socio-demographic indicators have been retained only where they provide added value via a more profound analysis of the actual situation.
- Considerations of practicability, transparency and user-friendliness also led to the
 decision to give equal weight to all indicators when calculating average scores. If
 some indicators were to have a larger impact than others on average scores, this
 could jeopardize the selection of those indicators as well as the transparency of the
 system and, ultimately, comparability of scores. A system of equal weight for all
 indicators could give rise to two important criticisms, which have been addressed as
 follows.
 - A first potential criticism would be that, in reality, not all indicators are equally relevant for all EU Member States. This brings us back to the question of how to take account of national characteristics. The solution proposed combines an ex ante with an ex post profiling approach (above). Moreover, it should be noted that the MPM offers average scores in combination with individual scores; hence, users can at any time detect the individual scores which have caused a certain (in particular) negative average score and are offered the possibility of interpreting these scores, contrasting them with positive scores, or interpret them in the light of national characteristics (see the guidelines for interpretation at the end of the User Guide).









A second potential criticism concerns the legal indicators, which are given the same weight as the economic and socio-demographic indicators. Consequently, they may cause a negative ('high risk') average score, even though the related economic and/or socio-demographic indicator(s) display only low or medium risks. In some cases, this could wrongly send out the signal that regulation is required under all circumstances and could possibly result in rewarding states simply for having regulation in place even if this regulation is disproportionate to the problem, no longer adequate and perhaps even stifling innovation. A technical solution to overcome this problem has been explored; taking into account the type of indicator in the calculation of average scores, in such a way that medium or high risk scores for legal indicators would only be integrated in the calculation in cases where the related economic and/or socio-demographic indicator(s) were also displaying a medium or high risk score. Unfortunately, such encoding turned out to be technically unfeasible.

Moreover, it seemed doubtful whether the exclusion of negative scores for legal indicators from the calculation of average scores would be appropriate in all circumstances, as this would demand a precise match between the problems addressed by the regulatory safeguards under scrutiny, on the one hand, and those assessed by the economic and/or socio-demographic indicators, on the other hand; which often cannot be assumed.

It was therefore decided to stick to the system of equal weight for all indicators, and instead put up a warning sign for users, urging prudence when drawing conclusions from negative scores for legal indicators. This report as well as the User Guide stress that the legal indicators fulfil a 'serving role' in the sense that the absence or non-effectiveness of regulatory safeguards for media pluralism should be considered most significant if they occur in conjunction with actual or imminent risks caused by economic or socio-demographic factors. Users should therefore contrast the scores for legal indicators with those of related economic and/or socio-demographic indicators, before drawing conclusions, keeping in mind that:

- o On the one hand, the absence of regulatory safeguards should not necessarily be remedied by the adoption of state regulations, when related economic and/or socio-demographic indicators give no reason to do so, *i.e.* in case the scores for the latter indicators display only low (or even medium) risks. On the contrary, this could lead to undesired overregulation.
- On the other hand, the presence of regulatory safeguards does not automatically 'release' the Member State from taking a closer look at medium or high risks in relation to economic and/or socio-demographic indicators. The combination of medium or high risks for economic and/or socio-demographic indicators with low risks for legal indicators may be a sign that the regulatory safeguards in place do not address the appropriate problems or do not address these problems in the most effective or adequate way, or that the indicators in question effectively address different problems. Although implementation aspects of regulatory safeguards are taken into account in the assessment of legal indicators, the MPM is not equipped to deliver a systematic assessment of the appropriateness and proportionality of existing regulatory measures. Such assessment can only be conducted at the national level in the course of applying the MPM.

Similar questions arise when 'matching' low risk scores for both legal and economic/socio-demographic indicators, since it is impossible to attribute with









absolute certainty the positive score of an economic/socio-demographic indicator to the existence of regulatory safeguards. If further analysis – for instance, through what is commonly called a 'green field approach' in electronic communications regulation – would show that the role of regulatory safeguards is immaterial, the abolition of such safeguards could be envisaged. However, in some cases, the dissuasive effects of regulation on undesirable behaviour must not be underestimated simply because it appears that another tool prevented such behaviour as the desirable result may stem from the combination of different tools.

Hence, although the MPM offers valuable assistance in detecting Type I and Type II errors³³ in decision-making in the area of media pluralism, it will require additional efforts from users to draw the appropriate conclusions regarding the adoption, revision or abolition of regulatory safeguards.

• Finally, it was decided **not to include comparisons over time** as part of the scoring process, as such comparisons require substantial additional efforts for data gathering and analysis. Only in a few cases, where the monitoring of developments over time is crucial for drawing appropriate conclusions, have such methodologies been preserved, for example, to measure the growing centralisation of a media system on a national scale in the domain of 'geographic pluralism in the media'.

³³ The terms 'Type I' and 'Type II' errors are often used in the area of economic regulation, in particular competition law, to describe two different forms of imperfect decision-making. Type I errors (or 'false positives') refer to situations in which action is taken although no harmful conduct has occurred ('convicting the innocent'; performance-based and consumer-enhancing competition is prohibited by an authority, with direct short-term costs and a longer-term chilling effect on procompetitive and innovative conduct); Type II errors (or 'false negatives') refer to situations where abusive practices are not prohibited or are subject to delayed (or inadequate or no) remedies.





³² Under a 'green field approach', potential problems (of a competitive or other nature) are analysed under a scenario where existing regulations are disregarded; hence, making tabula rasa of existing regulatory safeguards. In the electronic communications sector, a distinction has been made between a 'strict green field approach' and a 'modified green field approach'. The former considers a scenario absent all sector specific regulation in all electronic communications markets, irrespective of whether such regulation is based on a finding of significant market power (SMP) or not. The latter disregards regulation on the market under consideration, but regulation on other markets is treated as exogenous. In its veto decision relating to the German market for call termination on individual public telephone networks provided at a fixed location, the European Commission has rejected the 'strict green field approach', considering that there is no legal or economic basis for it; European Commission, Decision of 17 May 2005 pursuant to Article 7(4) of Directive 2002/21/EC ("Withdrawal of measures"), DE/2005/0144, C(2005)1442 Case final; http://ec.europa.eu/information society/policy/ecomm/implementation enforcement/article 7/index en .htm. See also Commission Staff Working Document, Explanatory Note: Accompanying document to the Commission Recommendation on Relevant Product and Service Markets within the electronic communications sector susceptible to ex ante regulation in accordance with Directive 2002/21/EC of the European Parliament and of the Council on a common regulatory framework for electronic communications networks and services, 13 November 2007, SEC(2007) 1483/2, p.8 and 13.





5 INDICATORS FOR MEDIA PLURALISM

5.1 Legal Indicators

5.1.1 Introduction

The *legal indicators* cover the presence and effective implementation of policies and legal instruments that support media pluralism. These include a wide range of measures, going far beyond the scope of ownership restrictions, which were traditionally the focus of studies and policy documents dealing with media pluralism.

The recurrent term 'regulatory safeguards for...' in the formulation of the legal indicators reflects the intention to take into account co- and self-regulatory measures, besides traditional state legislation and regulations. Hence, editorial statutes, ethical codes, internal charters, etc., as well as a range of professional and monitoring bodies, play an important role in the measurement of the indicators. Both the Audiovisual Media Services Directive and several policy documents at EU level, relating not only to the media sector, have stressed the importance of co- and self-regulation.³⁴

5.1.2 Legal Indicators for the Basic Domain

The legal indicators in the basic domain assess, *firstly*, the existence and effectiveness of a regulatory framework that guarantees the freedom of expression. Freedom of expression and freedom of the press are basic human rights, pursuant to Article 19 of the Universal Declaration of Human Rights and Article 10 of the European Convention on Human Rights. An effective protection of free speech is a prerequisite for pluralism and diversity in the media, implying that the public has access to a free media system, which overall, provides balanced, full and varied information.

Closely linked to freedom of expression, are the regulatory safeguards for journalistic practice, including criteria to become a journalist, editorial independence and social protection of journalists. Legal restrictions, such as burdensome accreditation, registration or licensing schemes should not have an influence on who can or cannot become a journalist and editorial decisions should be made by media organisations on the basis of professional criteria. Journalists are only able to play their vital role of public watchdog³⁵ when they can exercise their job independently from external influences. This ensures the public has access to a wide range of opinions, especially on matters of public interest. With this in mind, editorial statutes designed to prevent interference in information content by the owner of the media company or commercial entities are important. Member States should, while respecting the principle of editorial independence, encourage the media to supply the public with a diversity of media content capable of promoting critical debate and an increasingly broad democratic participation of persons belonging to all communities and generations.

³⁵ See The Sunday Times v UK (II) 26 November 1991, (1992) 14 EHRR 229, para. 65.



³⁴ Article 3(7) and Recital 36 AVMS Directive; White Paper on European governance (2001), Interinstitutional agreement on better lawmaking (2003), Communication on better regulation (2005). See also: Hans-Bredow-Institut for Medianforschung and European Institute for Media Law. (2006). *Co-Regulation Measures in the Media Sector.* Study for the European Commission, available from http://ec.europa.eu/comm/avpolicy/info centre/library/studies/index en.htm.





Furthermore, for a genuine pluralistic media landscape to be realised, it is crucial that journalists work under good social conditions.³⁶

Moreover, lack of diversity at the level of news gathering and content production also represents a threat to pluralism. This study considers diversity of information sources to be important for guaranteeing pluralism, on the basis of the assumption that the larger the number of information sources the more pluralistic and diverse the media output will be. To promote the development of free, independent and pluralist media, it is necessary for journalists to have the right not to disclose their sources of information. In addition, journalists should be granted access to events for news reporting. It is incumbent on the press to report on all matters of general interest irrespective whether the outcome of a report turns out to generate positive or negative publicity for the organisation involved.

Secondly, the need for independent regulatory and competition authorities overlooking media markets has been underlined in various policy documents. The Council of Europe Recommendation No. R (2000) 23, on the independence and functions of regulatory authorities for the broadcasting sector, underlines that, given the danger of pressure from various forces or interests on members of regulatory authorities, the rules governing regulatory authorities for the broadcasting sector should be defined so as to protect them against any interference and to guarantee their effective independence. Members of these bodies should be appointed in a democratic and transparent manner. National legislation should include provisions entrusting the regulatory authorities with powers which enable them to fulfil their missions, as prescribed by national law, in an effective, independent and transparent manner. Governments should also ensure effective respect of the regulatory authorities' independence, so as to protect them against any interference by political forces or economic interests. As the print sector has traditionally been left to self-regulate, attention should be paid to the existence and independence of self-regulatory bodies, such as Press Councils or Ombudsmen, consisting of external experts and overseeing disputes relating to reporting by the media and journalists.

Thirdly, media literacy is an important element in promoting pluralism. In particular when communication means are changing, it is necessary to make citizens aware of the many forms of media messages encountered in their everyday lives. Furthermore, media literacy should help citizens to recognise how the media filter their perceptions and beliefs, shape popular culture and influence personal choices. It should empower them with the critical thinking and creative problem-solving skills to make them judicious consumers and producers of information.

The **main threats** that were identified from a legal/regulatory perspective in this domain are:

- insufficient legal safeguards to protect freedom of expression;
- the regulatory system contains rules restricting free speech to such an extent that media pluralism is threatened;
- insufficient legal safeguards to protect freedom of information;
- the regulatory system contains restrictions on access to official information;
- when access to the journalistic profession is not open, the regulatory system that prescribes who may practice journalism contains requirements that are not transparent, subjective, disproportionate and discriminatory;

³⁶ UNESCO (2007). *Medellin Report "Press Freedom: Safety of Journalists and Impunity"*, http://unesdoc.unesco.org/images/0015/001567/156773e.pdf, 14.







- the regulatory system does not contain guarantees against compulsory disclosure of journalists' sources;
- the regulatory system cannot guarantee the editorial independence of the media;
- in case of change of ownership, the regulatory system does not grant journalists social protection;
- the regulatory system cannot guarantee access to events for news reporting for journalists;
- the regulatory framework does not sufficiently guarantee the independence of the regulatory and/or competition authorities;
- the media regulator has no effective monitoring and sanctioning power;
- there is no (representative) press council or comparable body monitoring journalistic activities;
- the Member State does not take active measures to promote media literacy among different groups of population.

These threats have been translated into indicators that aim to measure whether regulatory safeguards in these areas exist and are effective, exist but are not effective, or are non-existent. In the case of the assessment of policies or support measures (subsidies, for instance), the question that needs to be answered is whether such policies and/or support measures are well developed, underdeveloped, or non-existing. Depending on the result of the measurement, the score for the indicator will show a low, medium or high risk for this particular aspect.

It should be noted that, in order to assess these indicators, not only should constitutional and statutory measures be taken into account, but also case law, and co- and/or self-regulatory measures (like ethical codes, editorial statutes, internal charters, etc.).

5.1.3 Legal Indicators for the Risk Domain 'Pluralism of Media Ownership and Control'

The legal indicators for the risk domain 'pluralism of ownership/control' assess the existence and effectiveness of a regulatory framework preventing undue concentration of ownership and control in the media sector. The majority of EU Member States have adopted regulations in the area of media ownership, since limitations on the influence which a single person, company or group may have in one or more media sectors, as well as rules ensuring a sufficient number of diverse media outlets, are generally considered to be important for assuring pluralistic and democratic representation in the media.³⁷

The Council of Europe Recommendation (2007)2 of 31 January 2007 on media pluralism and diversity of media content recommends that member states adopt such rules in line with the following guidelines:³⁸

³⁸ See also Council of Europe (1999). Recommendation No. R (99) 1 of the Committee of Ministers on Measures to promote Media Pluralism. 19 January 1999.



³⁷ Cf. Harcourt, A. (2008). Report for the group of specialists on media diversity (MC-SMD) on methodology for the monitoring of media concentration, pluralism and diversity, February 2008, at p. 257.





- these rules should be adapted to the size and the specific characteristics of the national, regional or local audiovisual media and/or text-based media market to which they would be applicable;
- they may include the introduction of thresholds based on objective and realistic criteria, such as audience share, circulation, turnover/revenue, the share capital or voting rights;
- they should make it possible to take into account horizontal integration (i.e. mergers in the same branch of activity, in this case mono-media and multi-media concentrations), as well as vertical integration (i.e. control by a single person, company or group of some of the key elements of production, distribution and related activities such as advertisement or telecommunications);
- established thresholds should be reviewed on a regular basis in the light of ongoing technological, economic and social developments in order not to hinder innovations in the media field;
- authorities responsible for the application of these rules should be vested with the
 powers required to accomplish their mission, in particular, the power to refuse an
 authorisation or licence request and the power to act against concentration operations
 (notably to divest existing media properties where unacceptable levels of
 concentration are reached and/or where media pluralism is threatened). Their
 competences could therefore include the power to require commitments of a
 structural nature or, with regard to conduct from participants in such operations, the
 capacity to impose sanctions, if need be.

Analysis of academic literature, and of existing legislations in the various Member States, shows that the objective of preventing undue concentration can be achieved in various ways, for example through imposing media ownership limits in sector-specific frameworks (either by imposing fixed thresholds, or by measuring the degree of media concentration in a more flexible way looking at the person or company's position on the market or its opinion-forming power), licensing rules, (specific provisions in) competition rules (such as lowered thresholds for media markets), and transparency requirements.

It falls outside the scope of this study to compare the various systems and make judgments about the efficiency and effectiveness of each individual system in comparison with the others.

The aim of the legal indicators is to assess whether there are regulatory safeguards in place which can prevent the undue concentration of ownership of, or control over, the media, which is the primary risk in the area of pluralism of ownership and control. Such safeguards may be found both in media legislation and in competition law, and may rely on various criteria (like number of licences, capital share, audience share, or revenues). The indicators do not prescribe the use of a certain system nor do they reflect a preference for certain criteria over others. It is up to the Member States to decide on the appropriate system in the light of the size and specific characteristics of national, regional or local media markets. Hence, the various regulatory systems in place are considered to be 'functional equivalents' for the measuring/interpretation of the indicators.

The **main threats** that were identified from a legal/regulatory perspective in this domain are:

- the regulatory framework cannot prevent undue concentration of ownership and/or control in media (of various kinds);
- the regulatory framework cannot prevent undue forms of cooperation between media companies;









- the competition rules do not take into account specificities of the media sector to the detriment of media pluralism;
- there is no effective monitoring and sanctioning of anti-concentration rules;
- the regulatory framework cannot ensure transparency of ownership/control of media;
- the regulatory and institutional system creates high entry barriers, hampering the entry and impeding the growth of potential new entrants, thereby stifling the market and innovation.

These threats have been translated into indicators that aim to measure whether regulatory safeguards in these areas exist and are effective, exist but are not effective, or are non-existent. Depending on the result of the measurement, the score for the indicator will show a low, medium or high risk for this particular aspect.

To assess the indicators in this domain, the focus lies on ownership rules in media legislation, on the one hand, and competition law, on the other hand. Hence, co- and/or self-regulatory measures (like ethical codes, editorial statutes, internal charters, etc.) are irrelevant for these indicators.

5.1.4 Legal Indicators for the Risk Domain 'Pluralism of Media Types and Genres'

The legal indicators for the risk domain 'pluralism of media types and genres' provide an overview of the existence and the effectiveness of legal and policy measures that aim to foster this 'operational' dimension of media pluralism. The goal of these measures is to indirectly support media pluralism by ensuring the co-existence of different media types and different media genres. The former refers to commercial, public, and community media at all levels: national, regional, and local. The latter term is used to describe a diversity of media in relation to media functions, such as information, education, entertainment, as well as audiences, including children, adults, and the elderly. Social cohesion and integration of all communities, social groups, categories, and generations should be actively promoted. Moreover, due respect to their different identities and needs has to be kept. In this context, special attention has to be paid to the public service media which, according to a definition recognised by numerous international policy documents,39 serves as a cornerstone of democracy (on the role of PSM: see Harcourt 2008, p. 261). The fundamental elements of the public service media that have to be present to achieve the goal of diverse media are non-partisan and non-profit character, public-service remit, national coverage and national mandate. The mission of the public service media is to fulfil a nation's broadcasting needs and serve all regions, cultures and linguistic groups. For this result to be achieved, the public service remit should be clearly defined in law. It usually includes presentation of politically balanced information, as well as provision of comprehensive news coverage, and a forum for public debate.

The main threats that were identified from a legal/regulatory perspective in this domain are:

absence of or insufficient protection of certain media types;

³⁹ Council of Europe, Recommendation No. R (96) 10 on the Guarantee of the Independence of Public Service Broadcasting, 11 September 1996; Council of Europe, Recommendation CM/Rec (2007)3 on the remit of public service media in the information society, 31 January 2007; UNESCO (2008). International Programme for the Development of Communication, *Media Development Indicators: A Framework for Assessing Media Development*, UNESCO: Paris, http://unesdoc.unesco.org/images/0016/001631/163102e.pdf.







- absence of or insufficient protection of certain media genres;
- disappearance of some media genres from the free-to-air TV;
- absent or insufficient funding of PSM;
- insufficient engagement of PSM in new media;
- lack of, or unclear, definition in law of the PSM's remit.

These threats have been translated into indicators that aim to measure whether regulatory safeguards in these areas exist and are effective, exist but are not effective, or are non-existent. Depending on the result of the measurement, the score for the indicator will show a low, medium or high risk for this particular aspect.

It should be noted that, in order to assess these indicators, usually not only should statutory measures, and case law, be taken into account, but also co- and/or self-regulatory measures (like editorial statutes, internal charters, self imposed quota, convention with governments etc.).

5.1.5 Legal Indicators for the Risk Domain 'Political Pluralism in the Media'

The legal indicators for the risk domain 'political pluralism' assess the existence and effectiveness of regulatory safeguards which, on the one hand, ensure access to the media by the various political actors and groups, and, on the other hand, safeguard the public's right to become informed in a correct and complete way on the wide variety of political viewpoints within society. In order to reach this goal, that of a politically pluralistic media landscape, a difficult balance between political interference and editorial independence needs to be struck in the different types of media. This balance may evolve over time with the rise of new means of distribution.

The risk of political bias can be mitigated through both structural and behavioural safeguards. Examples of the former include rules ensuring the fair representation of the various political groups in management or board functions of media companies or media councils, where these include political representatives. Behavioural rules can prescribe, for instance, fair. balanced and impartial political reporting. Council of Europe Recommendation (2007)2, on media pluralism and diversity of media content, recommends that member states encourage the media to supply the public with a diversity of media content capable of promoting critical debate and an increasingly broad democratic participation of persons belonging to all communities and generations.⁴⁰ However, the Recommendation, by way of a disclaimer, states that they should do so while respecting the principle of editorial independence. A careful balance should be struck between stimulating political pluralism and respecting the editorial independence of media outlets. Privately owned media are entitled to follow an editorial line which might show a specific political preference. Therefore impartiality as a quality for political reporting cannot be required of this type of media. Nonetheless, political coverage, even that by privately owned broadcasters and newspapers, should at least be fair and accurate. Editorial independence cannot be used as an excuse for incorrect reporting or defamation.

Political bias can also be tackled by providing tools for political actors and groups to actively access the media in order to 'personally' expose their ideas, or to correct misrepresentations

⁴⁰ Cf. Council of Europe, Recommendation Rec(2007)2 on media pluralism and diversity of media content, 31 January 2007.







of these ideas. The right to reply,⁴¹ or equivalent regulatory remedies play, an important role in this respect.

Concerns about political bias increase during periods of electoral campaigning.⁴² Misrepresentation in, or lack of access to, the media preceding the moment at which political power is redistributed is likely to make a more important impact. This explains the existence of specific regulatory safeguards in election campaigns, such as impartiality obligations for private broadcasters, rules on political advertising, and free airtime on PSM. Political advertising is often prohibited, or at least restricted, to prevent the financially stronger political party/actor from acquiring a disproportionate amount of airtime and/or to prevent political groups with fewer financial resources being partially or wholly excluded from the media channels. However, in its recent judgment of 11 December 2008, the ECHR,, ruled that in specific circumstances a 'blanket ban' on political advertising may constitute a breach of the freedom of expression, because it may hamper the sufficient distribution of all political viewpoints.⁴³

The risk of excessive politicisation of media ownership/control is usually tackled through legislative measures ensuring the separation of political and media power (for instance, rules obliging broadcasters to be independent from political parties).

Protection against undue interference by political forces is ensured through (sometimes self-) regulatory safeguards for editorial independence. While such safeguards are usually found in self-regulatory instruments in the sector of print media, they may also be enforced through state legislation in the case of audiovisual media.

The **main threats** that were identified from a legal/regulatory perspective in this domain are:

- the regulatory framework cannot prevent excessive or exclusive representation or promotion of the political beliefs and ideology of the governing party (-ies) in the media:
- the regulatory framework cannot prevent excessive journalist and editorial preference and positive/propagandistic coverage of selected political parties and ideological opinions;
- the regulatory framework system cannot prevent absent or insufficient media representation of particular political or ideological opinions and positions in society, including minority or legal but extremist ideas on the political spectrum;
- the regulatory framework does not guarantee fair allocation of media space to political opposition groupings,
- the regulatory framework does not provide adequate remedies to react against misrepresentation in the media (such as a right of reply);
- the regulatory framework cannot prevent excessive presence of media financially dominated and managed by political figures, political parties;
- the regulatory framework cannot prevent excessive political pressure on programming due to political ownership and/or pressure on specific media outlets at national /local level;

⁴³ ECHR 11 December 2008, TV Vest AS & Rogaland Pensjonistparti vs. Norway.



⁴¹ Council of Europe, Recommendation Rec(2004)16 on the right of reply in the new media environment

⁴² Council of Europe Recommendation CM/Rec(2007)15 on Measures concerning Media Coverage of Election Campaigns (and Explanatory Memorandum CM(2007)155 add).





 the regulatory and institutional system cannot prevent the absence of particular political groups and ideological communities from public debate and elections (voting) resulting from underserved and under-represented minority points of view in the media.

These threats have been translated into indicators that aim to measure whether regulatory safeguards in these areas exist and are effective, exist but are not effective, or are non-existent. Depending on the result of the measurement, the score for the indicator will show a low, medium or high risk for this particular aspect.

It should be noted that, in order to assess these indicators, not only should constitutional and statutory measures be taken into account, but also case law, and co- and/or self-regulatory measures (like ethical codes, editorial statutes, internal charters, etc.).

5.1.6 Legal Indicators for the Risk Domain 'Cultural Pluralism in the Media'

The legal indicators for the risk domain 'cultural pluralism in the media' assess the existence and effectiveness of regulatory safeguards which intend to stimulate or even oblige media to offer content to the public which reflects the wide diversity of cultures and social groups at national, EU and even world level. In this area, risks for pluralism arise when one culture or social group dominates the media outlets, so that audiences are deprived of a fair representation of the outside world, which is *per se* complex, diverse and 'multi-cultural'.

The risk of insufficient representation of European cultures is tackled through rules that apply to audiovisual media and are harmonised at EU level: the quota for European works.⁴⁴ The same goes for the protection of independent production.⁴⁵ Member States often have similar quotas in place for national works on television and/or national music on radio, either in the media legislation or in licence agreements.

Fair representation in the media of the various cultural and social groups can be safeguarded either through obliging, particularly mainstream media actors to pay attention to the various groups in their programming, or through granting these groups access to airtime, and furthermore allowing them to distribute their own programmes via these channels. Governments can also stimulate the production or distribution of programmes targeting and/or portraying specific cultural or social groups through active policy measures (like subsidies). Council of Europe Recommendation (2007)2 on media pluralism and diversity of media content recommends that member states define and implement an active policy in the field of content diversity, which should not be considered to be automatically guaranteed by the multiplication of the means of communication offered to the public.⁴⁶ Support measures for the creation, production and distribution of audiovisual, written and all types of media content which make a valuable contribution to media diversity are explicitly mentioned.

Cultural and social minorities could also actively engage in creating their own media outlets. This so-called third sector, the first and second sectors being PSM and private commercial media, is recognised as the most participative way in which cultural and social groupings can assure truthful exposition of their identity. The European Parliament therefore recently called upon the Member States to support community media more actively, in order to ensure

⁴⁶ Council of Europe, Recommendation CM/Rec(2007)2 on media pluralism and diversity of media content, 31 January 2007.



⁴⁴ Article 4 AVMS Directive (above. n. 10).

⁴⁵ Article 5 AVMS Directive.





media pluralism, in particular by making television and radio frequency spectrum available to such media.⁴⁷

Structural rules, which ensure the representation of the various cultural and social groups in professional, management and board functions of private media and PSM and in the staff of media councils or other advisory bodies, also aim to prevent or mitigate risks for cultural pluralism in the media. As Council of Europe Recommendation (2007)2 acknowledges, Member States can encourage the media to adopt or strengthen a voluntary policy promoting minorities in their internal organisation of all its branches, in order to reflect society's diverse composition and reinforce social cohesion. Hence, it is important to consider not only legal measures in the respective indicator, but also internal charters and/or voluntary engagements.

From the use or consumption side, cultural pluralism may be endangered if certain, particularly weaker, social or cultural groups do not have equal access to media outlets. Therefore, policies and support measures for enhancing access to media content and services for groups with special needs in society, like the elderly or disabled, should be assessed as well. In policy documents, this is sometimes referred to as 'bridging the digital divide'.⁴⁸

The **main threats** that were identified from a legal/regulatory perspective in this domain are:

- the regulatory framework contains insufficient guarantees for a fair representation of the different national, European and world cultures;
- the regulatory framework contains insufficient guarantees for original programming (in-house and/or independent production), which is considered to contribute to cultural diversity;
- the regulatory framework contains insufficient guarantees for a fair representation in the mainstream media of the various cultural and social groups (religious, linguistic, ethnic minorities, as well as communities based on gender, age, disabilities, sexual orientation), in particular in PSM, both in its governing bodies and in the programmes;
- the regulatory framework contains insufficient incentives for the creation and viability
 of alternative media, in particular minority and community media, serving ethnic,
 religious, linguistic and other special interest groups in society;
- the regulatory framework does not remedy entry barriers for minority and community media arising from denial of access to infrastructure, marginal reach; there are no specific policies endorsing investment in minority and community media, nor public support measures aiming at compensation of disadvantaged position of minorities as media producers and media users;
- there are no policies to enhance access to media content by groups with special needs in society.

These threats have been translated into indicators that aim to measure whether regulatory safeguards in these areas exist and are effective, exist but are not effective, or are non-existent. Depending on the result, the score for the indicator will show a low, medium or high risk for this particular aspect.

⁴⁸ See, for instance, Council of Europe, Recommendation CM/Rec(2007)2 on media pluralism and diversity of media content, 31 January 2007.



⁴⁷ European Parliament, Resolution of 25 September 2008 on Community Media in Europe.





It should be noted that, in order to assess these indicators, not only should statutory measures, and case law, be taken into account, but also co- and/or self-regulatory measures (like ethical codes, editorial statutes, internal charters, etc.).

5.1.7 Legal Indicators for the Risk Domain 'Geographical Pluralism in the Media'

The risk area of geographical pluralism is closely related to the domain of cultural pluralism. In some aspects, like the involvement of minorities, these two can overlap. The legal indicators for this risk area are meant to determine if a regulatory framework for promoting geographical pluralism exists and is effectively implemented. This set of indicators should allow it to be determined whether enough consideration is given to the local and regional oriented media, and also the non-profit media. 49 As they are normally in a weaker position in relation to the national media, due to their having fewer resources, their development should be actively stimulated. Particular focus should be placed on structural aspects, as well as content obligations. Various localities, including those from remote areas, should be provided with access to mainstream media. Moreover, the state should take positive steps, by providing infrastructural and technical support, to guarantee all broadcasters the maximum geographical reach. Furthermore, it is important to make sure that local events are covered in the media, as this helps, both, to safeguard local identity and to reflect the geographical diversity of society. In addition, such coverage can fulfil local information needs regarding relevant aspects of life. The content of such media can be created mainly, but not exclusively, by and for certain groups in society, can provide a response to their specific needs or demands, and can serve to increase social cohesion and integration. Such encouragement can, for example, be provided through a proportional and equitable reservation of the spectrum.

A properly balanced media environment, with regard to geographic diversity, and adequate representation of all the groups within a society, is necessary to ensure truly pluralistic media.

The **main threats** that were identified from a legal/regulatory perspective in this domain are:

- the regulatory framework contains insufficient guarantees to prevent underrepresentation in the media of certain local and regional communities;
- the regulatory framework is too weak to safeguard and/or support the presence of local and regional media (by ensuring the presence of independent media outlets serving local and regional communities, by ensuring the local and regional character of these media by prohibiting or limiting networking or affiliation arrangements; supporting investment in local and regional media, remedying bottlenecks or barriers for local and regional media to access cable networks or other platforms);
- insufficient access to media and distribution systems due to geographic factors, for example: absence of universal coverage of PSM channels and services;
- the regulatory framework does not contain any safeguards for the existence and/or functioning of journalists and media executives from local and regional communities;
- the regulatory framework does not contain any safeguards for the representation of local and regional communities in public service media;

⁴⁹ As underlined in the Resolution on Community Media in Europe adopted by the European Parliament in September 2008: http://www.cmfe.eu/article.php?id=43.







 the regulatory framework does not contain any safeguards for local and regional production.

These threats have been translated into indicators that aim to measure whether regulatory safeguards in these areas exist and are effective, exist but are not effective, or are non-existent. In case of the assessment of policies or support measures, such as subsidies, the pertinent question is whether such policies and/or support measures are well developed, underdeveloped, or non-existent. Depending on the result, the score for the indicator will show a low, medium or high risk for this particular aspect.

It should be noted that, in order to assess these indicators, not only should statutory measures, and case law, be taken into account, but also co- and/or self-regulatory measures (like ethical codes, editorial statutes, employment rules, internal charters, etc.).

5.1.8 Legal Indicators for the Additional Risk Domain 'Distribution'

In the first phase of the study, the legal team had grouped the threats and indicators relating to distribution in a separate category. The legal indicators that were identified within this additional domain, 'distribution,' aimed to assess the existence and effectiveness of regulatory and policy measures that aim to tackle bottlenecks at the level of distribution or infrastructures, which could create risks for media pluralism, and that promote universal coverage of and fair access to networks or distribution systems.

In recent years, a range of measures have effectively been adopted, especially in the area of electronic communications, to prevent, for example, vertically integrated network operators from discriminating against third party content, to constrain 'gatekeepers', to ensure universal access to certain content, and to promote interoperability.⁵⁰ Although the goal of these measures is in the first place promoting effective competition and remedying competition distortions, it cannot be denied that they often have a positive 'side effect' on media pluralism.

The **main threats** that were identified from a legal/regulatory perspective in this domain are:

- there are no regulatory safeguards to ensure that the public has access, via electronic communications networks, to broadcast channels that are considered to be in the general interest;
- the regulation/competition laws cannot prevent abusive behaviour, cannot remedy a lack of competition in electronic communications markets and cannot prevent the abuse of control over digital bottlenecks;
- there are no effective regulatory safeguards to solve severe interoperability problems;
- there are no special policies to promote the wide distribution of media and lower the threshold for citizens to consume these media, e.g. via libraries;
- there are no special measures promoting internet/broadband access in underdeveloped/remote areas or for citizens not served under normal market conditions;
- there are no special measures to prevent that certain segments of the population (e.g. in remote areas) are not served by the distribution systems under normal market conditions.

⁵⁰ See European Commission, Commission Staff Working Document, Media pluralism in the Member States of the European Union, 16 January 2007, SEC(2007)32, 13-15.



CE U





These threats have been translated into indicators that aim to measure whether regulatory safeguards in these areas exist and are effective, exist but are not effective, or are non-existent. In the second phase of the study, these indicators have been integrated within the aforementioned risk domains.









5.2 Socio-Demographic Indicators

Socio-demographic indicators have been identified in four distinct risk domains of media pluralism: political pluralism in the media; cultural pluralism in the media; geographic media pluralism; and pluralism of media types and genres.

In all four areas, the discussion below is presented in a standard structure:

- Introduction
- Threats
- Indicators and methods
- Data sources

Please note that detailed methodologies, including sampling techniques, quantitative and qualitative methods, are described in the User Guide (Annex I).

5.2.1 Socio-Demographic Indicators for the Risk Domain 'Pluralism of Media Ownership and Control'

As a result of the major overlap between socio-demographic and economic indicators in this domain, it was decided to keep only the economic indicators and to drop the socio-demographic indicators relating to ownership. There were a few exceptions that were placed in other risk domains.

5.2.2 Socio-Demographic Indicators for the Risk Domain 'Pluralism of Media Types and Genres'

5.2.2.1 Introduction

Traditional broadcast media are being increasingly supplemented and complemented by new media, which have proliferated in the past decade as a result of digitalisation and convergence. While in the commercial broadcasting sector, new media platforms, products and services are being rapidly assimilated and deployed, the PSM in many European countries is still undergoing a slow-paced process of transition.⁵¹ In the area of PSM, digitalisation, and the shift to new platforms, production methods and services should go hand in hand with a change in the core internal organisational configuration and labour assignment to develop a multimedia-focused organisational structure. Thus, in the internal plan of PSM, a strategic policy approach to new media service supply through adapting employment and labour structures is needed, and measuring this is therefore a relevant indicator within the domain of pluralism of media types and genres.

The absence or under-representation of PSM in new media is to be considered a risk for pluralism and is measured through the proportion of employees and amount of financing dedicated to new media. At the same time, however, an over-representation of PSM in new media also needs to be counterbalanced, as it may represent a threat for existing or new

⁵¹ See Council of Europe, Recommendation CM/Rec(2007)3 on the remit of public service media in the information society, 31 January 2007.



CE U





private initiatives in the field.⁵² This risk is also measured in the MPM through the presence of an indicator signalling the degree of concentration within internet content provision.

Another area where new media services may enhance pluralism of media types and genres is public participation through interactive services. In the digital environment, the opportunity to embrace a proactive new media approach to traditional broadcasting, whether commercial or public service, which could allow the level of audience engagement in the assimilation, distribution and reaction to such services to be increased (*i.e.* public participation), must be addressed by service providers, as well as policy makers. It is important that online media provide platforms and services to allow and enable their audience to provide feedback and express recommendations or complaints in the online public sphere. Thus, an assessment of the availability of online media offering space for publicly available comments and complaints is incorporated in the area of socio-demographic indicators, on the external supply side of media types.

5.2.2.2 Threats

From a socio-demographic perspective, threats to pluralism of media types and genres are addressed at the level of the internal (workforce) and external supply risk areas, and include:

- Lack of/or insufficient engagement of PSM in new media services seen as a threat to the internal/supply area;
- Insufficient attention paid by online media to public participation seen as a threat to the external/supply area.

5.2.2.3 Indicators and Methods

The following list includes socio-demographic **indicators** and related **methods** for the risk domain 'pluralism of media types and genres'.

RISK		KEY INDICATOR	METHOD OF MEASUREMENT
Insufficient engagement PSM in new media	of	Proportion of employees dedicated to new media services	Full time and part-time employees in new media division/total number of employees

http://www.bbc.co.uk/bbctrust/news/press_releases/2008/local_video_prov.html http://www.ofcom.org.uk/research/tv/bbcmias/mia_localvideo/.



C E U

and

⁵² See, for instance, the recent rejection by the BBC Trust of the BBC's proposal to launch a network of local news websites with video content, for the reason that it would not improve services for the public enough to justify either the investment of licence fee funds or the negative impact on commercial media. In its Market Impact Assessment, Ofcom found that the overall market impact likely to arise from the local video proposals, was expected to be negative, with newspaper publishers among those most affected. It considered that the plans were likely to drop revenues of existing commercial providers substantially and deter local commercial media from further innovation in online local news, sports, and weather services. More information can be obtained from the websites of the BBC

Trust

Ofcom:





Insufficient attention paid to public participation

Proportion of online media offering space for publicly available comments and complaints

Content analysis of 20 most popular online media

5.2.2.4 Data Sources

Data sources for socio-demographic indicators for the risk domain 'pluralism of media types and genres' include the following sources:

Primary sources:

Annual reports by national (media, communications or broadcasting) regulatory agencies, link through: EPRA (European Platform of Regulatory Authorities) http://www.epra.org/content/english/index2.html.

Company registers for data on PSM structural division of services and platforms, as well as for data on new media adapted by PSM (*i.e.* whether PSM is adopting a multimedia oriented organisational structure) and digital infrastructure (platforms, formats, products and services) acquired and utilised by PSM in production, programming, transmission and storage activities.

Primary data for employment in new media sections of PSM:

- Employment records of Public Service TV and Public Service Radio entities
- Statistics on employees' skills and job assignments in PSM, including positions in the internal hierarchy/structure of PSM (usually from National Public Service Commissions' databases, media industry research centres, etc.)

Primary data for online media offering space for publicly available comments and complaints:

- Evidence of audience research activity by media organisations
- Evidence of media organisations offering online channels for audience engagement
- Evidence of media organisations responding to public criticism online
- Evidence and reports provided by civil society groups that advocate electronic freedom of expression and freedom of information/transparency

Policy documents and studies related to methodological issues:

Council of Europe (2007). Recommendation CM/Rec(2007)3 of the Committee of Ministers to member states on the remit of public service media in the information society, 31 January 2007, https://wcd.coe.int/ViewDoc.jsp?id=1089759

Dahlgren, P. (2009). *Media and Political Engagement: Citizens, Communication and Democracy.* Cambridge: Cambridge University Press.

Dahlgren, P. (Ed.) (2007). Young Citizens and New Media: Learning for Democratic Participation. New York: Routledge.

Murdock, G. (2005). Public Broadcasting and Democratic Culture: Consumers, Citizens and Communards. In J. Wasko (Ed). *A Companion to Television* (pp. 174-196). Blackwell Publishing.

Gunn, S. E. (2008). Redefining Public Service Broadcasting: Multi-Platform Participation. *Convergence: The International Journal of Research into New Media Technologies*, Vol. 14, 1, 105-120 http://con.sagepub.com/cgi/content/abstract/14/1/105.

Norris, P., & Pauling, B. (2008). *The Digital Future and Public Broadcasting*, A research report prepared for NZ On Air, http://www.nzonair.govt.nz/files/general/digi_norr-paul_08.pdf.









Peer, L. (2007). The former audience and the future public: Conceptualizing and measuring new media use and its potential for democracy. Paper presented at the annual meeting of the American Political Science Association, Hyatt Regency Chicago and the Sheraton Chicago Hotel and Towers, Chicago, IL, available from:

http://www.allacademic.com/one/prol/prol01/index.php?cmd=prol01_search&offset=0&limit=5&multi_search_search_mode=publication&multi_search_publication_fulltext_mod=fulltext&textfield_submit=tru_e&search_module=multi_search&search=Search&search_field=title_idx&fulltext_search=The+former+audience+and+the+future+public%3AConceptualizing+and+measuring+new+media+use+and+its+pot_ential+for+democracy

du Plessis, R., & Li, X. (2004). *Cross-Media Ownership and Its Effect on Technological Convergence of Online News Content---A Content Analysis of 100 Internet Newspapers*. Paper presented at the annual meeting of the International Communication Association, New Orleans Sheraton, New Orleans, LA available from: http://www.allacademic.com/meta/p113386 index.html.

Sukosd, M., & Isanovic, A. (Eds.) (2008). *Public Service Television in the Digital Age: Strategies and Opportunities in Five South-East European Countries*. Sarajevo: Media Center. http://www.seenpm.org/new/index.php?id=67.

5.2.3 Socio-Demographic Indicators for the Risk Domain 'Political Pluralism in the Media'

5.2.3.1 Introduction

Political pluralism in the media refers to the fair level of representation and expression of the viewpoints, opinions, ideas, and interests of various political and ideological social groups in the media, including minority viewpoints and interests. This definition is thus twofold: firstly, it encompasses the capacity and possibility of all social segments, with their likely diverse political/ideological views and interests,⁵³ to address/reach the public by means of media (whether owned by, or affiliated to them, or owned by third parties). Secondly, it implies a broad spectrum of political and ideological viewpoints, opinions and interests covered by and represented in the media.

By means of its potential to actively represent all these segments, political pluralism is an essential aspect of media pluralism and serves as a vital (pre)condition for the safeguarding and performance of any democratic society and for accomplishing informed citizenship.

Political pluralism may be viewed and assessed from various perspectives: internal pluralism (content, supply side), external pluralism (ownership, supply side) or audience pluralism (citizens, users' side).

- Internal political pluralism (at the level of media supply/content) can be understood as referring to the diversity of political/ideological viewpoints covered by and expressed through various media programmes, as well as the extent to which media reflect views of entire political spectrum of a society.
- External political pluralism refers to political affiliation of media owners and it encompasses the degree of (in)dependence of owners from political affiliation,

⁵³ Within the scope of this definition of political pluralism, 'social segments' is to be understood beyond what is included in the cultural pluralism aspects of social features. Thus, 'social segments' include social groups with shared social characteristics such as class, age or other which are not relevant for the cultural pluralism dimension but form the basis for the creation of specific political interests, engagement and organisation (for instance trade unions, youth organisations etc.).



CE U





political action/inaction, governmental financial support and managerial control as well as the (pre)dominance of certain types of political ownership and/or pressure on specific media outlets, for example TV and newspapers rather than radio or internet.

 Audience or users' political pluralism refers to citizens' availability (in the sense of willingness or initiative) and ability (meaning skills) to access, critically asses, consume or actively make use of media by extracting, analysing and/or adhering to particular political beliefs and opinions being propagated through the media.

For an effective analysis of the political pluralism aspect of media pluralism, the three dimensions should be regarded as interconnected and must be taken into consideration and assessed at the level of their interactions and reciprocal influence rather than separately. Also, references to political actors should include traditional political actors, such as governments, political parties, politicians, political advisers and professionals) but also non-traditional actors, like non-governmental organisations, activists, interest groups and unions.

5.2.3.2 Threats

Threats to political media pluralism include:

In the INTERNAL/SUPPLY risk area (*i.e.* the representation of a diversity of political interests and ideologies in the society in terms of the structures, processes, and outcomes of the production and packaging of content for various media types):

- excessive or exclusive representation or promotion of the political beliefs and ideology of the governing party (parties) in the media; excessive journalist and editorial preference and positive/negative propagandistic coverage of selected political parties and ideological opinions;
- absence or insufficient allocation of media space allocated to political opposition groupings, restrictions to right-of-reply and promotion of alternative political programmes;
- absent or insufficient media representation of particular political or ideological opinions and positions in society, including minority or extreme ideas in the political spectrum;
- stereotypical, unfair or discriminatory media portrayal of particular political groups in a society, including political initiatives based on ethnic, religious, gender, age, disabilities, sexual orientation, and environmental issues;
- media content directly affected by ideological points of view of reporters, producers, and providers;
- lack of/or deficient diversity of ideologies and viewpoints represented by media professionals, including minority views (relevant aspects, frames and agendas missing from news and other programmes);
- absent or scarce representation of journalists and media executives from political minority or opposition groups;
- absence of particular political groups and ideological communities from public debate and elections (voting) resulting from underserved and under-represented minority points of view in the media;
- separate and exclusive system of representation of political and ideological viewpoints by special/separate media outlets (for example, the presence of media outlets outspokenly dedicated to supporting a certain ideology, political party).









In the EXTERNAL/SUPPLY risk area (*i.e.* the ownership and/or managerial control of any mechanism, means, network used for producing and distributing media content and services to the public and associated facilities or political/ideological control on the production and supply of media content and services):

- excessive presence of media financially dominated and managed by political figures, political parties; state-owned media;
- active market presence and excessive audience capture by diverse media outlets owned by the same political figure, political grouping or by politically affiliated individuals;
- excessive political pressure on programming due political ownership and/or pressure on specific media outlets at national/local level;
- excessive political/ideological pressure and/or control at the level of content production and distribution due to political ownership and/or pressure on specific media content production and distribution capacities.

On the USE risk area (i.e. citizens' abilities and skills to access and actually consume or actively use media):

- political 'vulnerability' of the audience due to political illiteracy of the citizens, which
 may be reflected by whether citizens are capable to request programmes and
 information which they can further employ when selecting/'punishing' politicians
 during elections; this is seen as (in)capacity to actively use the media for political
 information and aware decision-making;
- excessive one-sided/prejudiced ideological influence of the audience by means of biased political propaganda through media;
- influence of citizens' political preferences due to political affiliation of media owners.

5.2.3.3 Indicators and Methods

The following list includes socio-demographic **indicators** and related **methods** for the risk domain 'political pluralism in the media':

RISK	KEY INDICATOR	METHOD OF MEASUREMENT
Political bias in the media	Proportion of the various political and ideological viewpoints and interests represented (given voice) in the media	Quantitative content analysis for measuring the proportion of actors representing different political viewpoints and groupings by dividing them into 4 groups: government, governing parties, opposition parties, and other political and ideological groupings
Political bias in the media	Indication of dominant (positive or negative) media portrayal of specific political actors	Content analysis of media portrayal of specific political actors on the sample of selected media types and outlets in the selected period of time. It includes application of qualitative methods to evaluate prevailing (positive or negative) pattern of portrayal. Evaluation done by a Panel of Experts based on content analysis.









Political bias in the media	Indication of range of investigative reporting disclosing hidden actions of various political actors or groups groupings	Evaluation done by panel of experts based on a checkpoint list
Political bias in the media during election periods campaigns	Level of successful complaints to the media and self-regulatory bodies by citizens or political groups with regard to misconduct in political reporting during election campaigns	Expert panel evaluation based on a checkpoint list
Political bias in the media during election periods campaigns	Indication of the level of partisanship and political bias in the media during election campaigns	Content analysis of election reporting on the sample of selected media types and outlets It includes application of quantitative methods to measure and compare coverage of the competing candidates/political parties engaged in the electoral race
Excessive politicisation of media ownership/control	Public access to data about political affiliation of media owners	Transparency test using a checkpoint list exploring the availability of data on political affiliation of media owners.
Excessive politicisation of media ownership/control	Proportion of specific political affiliations of the media owners across the media market in terms of audience share, including proportion of the media owned by political parties, politicians or political groupings	External pluralism test: Case study on evidences of political affiliation of the media owners. The study focuses on the media ownership of a selected sample of media types and outlets. The study includes analysis of the proportion of the media owned by specific political party, politician or political grouping or by an owner with specific political affiliation.
Excessive politicisation of media ownership/control	Proportion of the state ownership in the media across the media markets in terms of audience share	Case study on evidences of state ownership in the media. The study focuses on the media ownership of a selected sample of media types and outlets. It includes analysis of the media proportion of the state ownership in the market (in terms of audience share)
Excessive politicisation of media ownership/control	Level of discrimination in distribution of state advertisements reflected in favouritism in the media owned by political parties or affiliates of political parties in the government or penalisation of the media critics	State advertisement test: Case study on the distribution of state advertisements across the sample of a selected media types and outlets The study focuses on proportions between amount of state advertisements and audience share.
Insufficient editorial independence	Representation of the interests of media professionals and media employers in labour relations is established through professional associations, providing high level of participation of media professionals and media publishers in their membership.	Case study on labour relations in the media sector focusing on job security, level of wages, range and efficiency of instruments established to regulate labour relations, presence of representative organisations of journalists and media employer









Insufficient editorial independence	Evidences of conflicts between editorial staff and media owners due to attempts of political instrumentalisation of the media	Expert panel on evidences of conflicts between editorial staff and media owners due to attempts of political instrumentalisation of the media
Insufficient editorial independence	Presence of professional associations providing advocacy for editorial independence and respect of professional standards	Expert panel on a) range and efficiency of mechanisms established to protect editorial independence, b) evidences of conflicts between editorial staff and media owners due to attempts of political instrumentalisation of the media, and c) presence of professional standards
Insufficient independence of PSM	Level of independence of PSM considering appointment procedures and composition of its governing bodies/Level of equal/proportionate representation of all political groups (represented in the parliament) in the governing bodies	Expert panel on independence of governing bodies of PSM considering legal framework and its implementation regarding appointment procedure and composition. The study includes quantitative evaluation of the above mentioned indicators of independence
Insufficient independence of PSM	Level of independence of PSM considering mechanisms of its financing	Expert panel on financial mechanisms enabling the government (political groupings in the government) to exercise pressure on the PSM, such as decision-making on the level of licence fee, proportion of direct government financing, and decision-making on wages of PSM employees.
Insufficient independence of PSM	Level of independence of PSM considering mechanisms of appointments and dismissal of key personnel /Indication of whether key editorial personnel and management of PSM change with the change of the government	Expert panel on editorial independence of PSM with focus on mechanisms of appointments and dismissal of key personnel, and evidences on changes of key personnel with the change of the government and on range of complaints to PSM from various political groupings
Insufficient pluralism of news agencies	Range and independence of competing news agencies	Expert panel on a range of competing news agencies, level of state ownership and level of independence of state owned news agencies The study applies analysis of evidence of presence of competing news agencies, and in the case of state ownership in news agencies









Insufficient pluralism of news agencies	Level of state ownership in news agencies and level of independence of state owned news agencies	Expert panel on a range of competing news agencies, level of state ownership and level of independence of state owned news agencies. The study applies analysis of evidence of presence of competing news agencies, and in the case of state ownership
Insufficient pluralism of distribution systems	Discrimination by politically affiliated television and radio distribution networks	Expert panel on evidence of political affiliation of the owners of the television and radio distribution networks taking discriminatory actions.
Insufficient pluralism of distribution systems	Discrimination by politically affiliated distribution networks for print media	Expert panel on evidence of political affiliation of the owners of the distribution networks for print media taking discriminatory actions.
Insufficient citizen activity and political impact in online media	Range of citizens and citizens' groups using online media for posting their content relevant for political debate	Expert panel on citizens' activities in response to political reporting of the media, including data collection and analysis on citizens' complaints to the media and on their own media activities, especially use of new media for participation in political activities
Insufficient citizen activity and political impact in online media	Level of influence on political and public debate by bloggers	Expert panel: evaluation conducted on the evidence and level of influence exercised by bloggers on political and public debate. Evaluation conducted by means of sampling blogs in terms of 1) bloggers posting own political analyses, initiatives and campaigns relevant to political debate, 2) online reactions provoked at the level of users or 'audience' of such blogs. Evaluation based on score/check-point list.

Among the **methodologies** the following tests are utilised in the risk domain 'political pluralism in the media':

External pluralism test: Case study on evidence of political affiliation of the media owners. The study focuses on the media ownership of a selected sample of media types and outlets. The study includes analysis of the proportion of the media owned by specific political groupings, politicians or affiliates to political parties, etc

State advertisement test: Case study on the distribution of state advertisements across the sample of selected media types and outlets. The study focuses on proportions between amount of state advertisements and audience share.

Transparency test: The transparency test uses a checkpoint list exploring the availability of data on political affiliation of media owners.





icri

Independent Study on "Indicators for Media Pluralism in the Member States – Towards a Risk-Based Approach"



5.2.3.4 Data Sources

Data sources for socio-demographic indicators for the risk domain 'political pluralism in the media' include the following:

Annual reports by national (media, communications or broadcasting) regulatory agencies, link through: EPRA (European Platform of Regulatory Authorities) http://www.epra.org/content/english/index2.html.

Article 19 databases: http://www.article19.org/

Company registers

Databases and reports of centres for investigative journalism

Databases of Press Complaints Commissions (e.g. the UK Press Complaint Commissions: http://www.pcc.org.uk/cop/practice.html)

Election monitoring reports by OSCE Election Monitoring Mission: http://www.osce.org/odihr-elections/item 12 17721.htm

EURALVA – European Alliance of Listeners and Viewers Associations: http://www.euralva.org

European Audiovisual Observatory: http://www.obs.coe.int/

European Audiovisual Observatory (2007). The Public Service Broadcasting Culture, Iris Special 2007 edition: http://www.obs.coe.int/about/oea/pr/irisspecial2007 1.html

Existing media ownership analysis, e.g. by:

- International Federation of Journalists (IFJ) and European Federation of Journalists (EFJ)
 - Media concentration: http://europe.ifj.org/en/pages/media-concentration
 - "Eastern Empires: Foreign Ownership in Central and Eastern European Media: Ownership, Policy Issues and Strategies": http://europe.ifj.org/en/articles/eastern-empires-
- South East European Network for the Professionalization of the Media (SEENPM)http://www.seenpm.org/new/;
- Transparency International data bases; http://www.transparency.org/
- Industry associations, company reports, country correspondents.

MediaWise.org – International Media Unions database:

- International: http://www.mediawise.org.uk/display page.php?id=108 and
- by country: http://www.mediawise.org.uk/display_page.php?id=323

Global Media Monitoring Project: http://www.whomakesthenews.org/

Industry associations, company reports, country correspondents.

International Press Center (IPC) databases and reports: http://www.ipcng.org/

Media registers (in some countries established by media regulator such as ministry of culture or other)

National and international independent journalist groups' and centres' databases and reports updated 2006): http://jmc.sbu.edu/faculty/dwilkins/resources.html

National and International Media Monitoring reports often compiled by Media Monitoring Agencies

National media regulation data bases (available on web sites of relevant state bodies)









National unions

- IFJ alerts and reports: http://www.ifj.org/en/pages/reports
- IFJ Global Unions:) http://www.global-unions.org/spip.php?rubrique8

Open Society Institute (2005) and follow-up reports (2008). *Television Across Europe: Regulation, Policy and Independence:*

http://www.soros.org/initiatives/media/articles_publications/publications/eurotv_20051011 and http://www.soros.org/initiatives/eu/articles_publications/publications/tv_20080429

Portraying Politics project: http://www.portrayingpolitics.net/what.php

State budget breakdown.(in case of indicators on Level of state ownership in news agencies and level of independence of state owned news agencies)

Statutes and annual financial breakdowns of news agencies

The Guardian Social, Ethical and Environmental Audit: http://www.guardian.co.uk/values/socialaudit

Transparency International data bases: http://www.transparency.org/

United Nations (UN) World Press Freedom databases and reports: http://www.un.org/depts/dhl/press/

Various media monitoring reports, e.g.:

- Global Media Monitoring Project : http://www.whomakesthenews.org/
- Portraying Politics project: http://www.portrayingpolitics.net/what.php

Various monitoring reports by NGOs and/or scholars

World Association of Newspapers (1996 – 2007). *World Press Trends*, Paris: http://www.wan-press.org/worldpresstrends/home.php

5.2.4 Socio-Demographic Indicators for the Risk Domain 'Cultural Pluralism in the Media'

5.2.4.1 Introduction

Cultural pluralism in the media refers to the fair and diverse representation of and expression by (*i.e.* passive and active access) the various cultural and social groups, including ethnic, linguistic, national and religious minorities, disabled people, women and sexual minorities, in the media. It comprises a plurality of themes and voices being present in the media, socialisation through multiple forms of media access and participation, choice between different forms of interaction and the representation of diverse values, viewpoints and roles, in which citizens belonging to various cultural and social groups, including national, ethnic, and linguistic groups, women, disabled people and sexual minorities, can recognise themselves.

Diversity in this sense may be interpreted as 'pluralism' (whereby the mutual interaction between the diverse cultures is promoted) rather than as 'distinctiveness' (whereby preserving the separate and distinctive character of minority cultures is the central aim).⁵⁴ In the former perspective, cultural interaction and encounter is promoted through, for example,

⁵⁴ de Witte, B. (2003). *The Value of Cultural Diversity*. Paper presented at the conference "Values in the Constitution of Europe", Florence, European University Institute.



CE U





mutual learning involved in inter-cultural dialogue, the exchange of information, cultural representations, expressions and products *across* communities defined by ethnicity, religion, and language.

From a global perspective, the representation of national and European cultures, and the related promotion of media production (e.g. European works, co-productions, etc.), can be seen as domains and instruments for strengthening cultural media pluralism in European and global media markets.

5.2.4.2 Threats

Threats to cultural media pluralism include:

- threat to national and European cultural identity as a result of absent, insufficient or decreasing domestic, European and independent media production and content;
- absent or insufficient media representation of particular cultural, religious, linguistic, and ethnic groupings in society, including communities based on gender, age, disabilities, and sexual orientation;
- stereotypical, unfair or discriminatory media portrayal of the groupings and communities above;
- absence or insufficient system of minority and community media, including in particular the lack of media outlets serving ethnic, religious, and linguistic groups in society, including disabled people; the lack of investment in minority and community media; entry barriers for minority/community media by cable operators and other platform providers; and marginal reach;
- lack of public support measures aiming at the promotion of disadvantaged minorities as media producers and media users (including journalism training programmes and stipends for higher education in the field of media and journalism aiming at minority students, and media literacy programmes aiming at minority audiences);
- separate and exclusive system of minority and community media, preventing particular cultural, religious, linguistic, and ethnic groups, including communities based on age, sexual orientation, or disabilities from their integration with the rest of a society;
- absent or insufficient representation of journalists and media executives from minority, ethnic, religious, linguistic groups in society, including women, disabled people and sexual minorities;
- absence or insufficient representation of particular cultural, religious, linguistic, ethic
 groupings in society, including communities based on gender, sexual orientation, age,
 and disabilities in the programmes of public service media as well as their workforce and
 governing bodies;
- absence of particular minority groups and communities from public debate and elections (voting) resulting from underserved and under-represented minority points of view in the media, and
- social exclusion and political radicalisation of youth with minority background, resulting from absent or insufficient representation of their creative potential.

Regarding these threats to cultural media pluralism, the following section offers some background and methodological considerations in six areas:





icri

Independent Study on "Indicators for Media Pluralism in the Member States – Towards a Risk-Based Approach"



- 1. media content and services;
- 2. media workforce;
- 3. public service media;
- 4. minority and community media;
- 5. content and service use;
- 6. substitutability and complementarity of indicators.

1. Media Content and Services

Preservation and fostering of cultural pluralism through media content and services is closely related to broader policy trends concerning cultural diversity, as well as different conceptual readings of the term itself. In recent years, the importance of cultural diversity has been explicitly recognised by European and international institutions in their principal documents. Cultural diversity has been acknowledged as a core value of the European Union⁵⁵ and as a defining characteristic of humanity.⁵⁶ Adequate representation of different cultural values, lifestyles, languages, and heritages in mainstream media, development of minority media and minorities access to media services have been repeatedly considered to contribute to culture of tolerance, media pluralism, and consequently, consolidation of democracy.⁵⁷

Cultural diversity in media content and services embraces different conceptual levels. One approach would emphasize it as a key value shared by all Europeans, nurturing a European awareness and a feeling of collective belonging, intrinsically and conditionally linked to the progress of the Union.⁵⁸ Herein, 'cultural diversity' is understood largely in terms of variety of national cultures and functions as a European cultural projection. It is also seen as an effort to place recognisable images and representations of European culture (through the promotion of European works, co-productions, works made by independent producers and national production) in the European and global media spheres. Another approach would stress the pluralism of national, regional, ethnic, linguistic, and religious identities. In this approach, the main focus is not only on 'cultural canons', but also on the lifestyles, values and languages of specific social groups and their socio-cultural heritage, including minorities, women, and disabled people.

A substantial body of research demonstrates under-representation of minorities, ethnic, religious groups⁶⁰, women⁶¹ and disabled⁶² in media content and services broadly available

⁶⁰ Husband, Ch. (1998). Differentiated citizenship and the multi-ethnic public sphere. *The Journal of International Communication*, Vol. 5, 1-2, 134-148; Husband, Ch. (Ed.) (1994). *A Richer Vision: The Development of Ethnic Minority Media in Western Democracies*, Kent: UNESCO Publishing; Van Dijk,





The Charter of Fundamental Rights of the European Union (2000/C 134/01), http://www.europarl.europa.eu/charter/pdf/text en.pdf.

⁵⁶ UNESCO (2005), Convention on the Protection and Promotion of the Diversity of Cultural Expressions. CLT-2005/CONVENTION DIVERSITE-CULT.REV.

⁵⁷ For instance, Council of Europe, Recommendation Rec (2007)2 on media pluralism and diversity of media content, 31 January 2007; Council of Europe, Recommendation No. R (99) on measures to promote media Pluralism, 19 January 1999; Council of Europe, Resolution No. 2 Cultural diversity and media pluralism in time of globalisation, 10-11 March 2005; Council of Europe, Framework Convention for the Protection of National Minorities (and Explanatory Report), 1995 (especially Articles 6, 7 and 9); European Parliament, Resolution on the risks of violation, in the EU and especially in Italy, of freedom of expression and information, O.J. [2004] C 104 E/1026.

⁵⁸ Department for Culture, Media and Sport (2005) Liverpool Audiovisual Conference: Between Culture and Commerce, 20-22 September.

⁵⁹ Ader, T. (2006). Cultural and Regional Remits in Broadcasting. *IRIS plus: Legal observations of the European Audiovisual Observatory,* Strasbourg, at p. 2.





to the public. Media representations of indigenous populations such as the Sámi are scarce and limited in the news, even in comparison with other minorities. Moreover, researchers point to social prejudice, advertising discrimination, and casting decisions that lead to absent and biased portrayal of minorities. The Commission for Racial Equality stressed that participants in attitude surveys demanded from advertisers to show people from ethnic minorities in a much wider variety of realistic roles. Ethnic and gender stereotyping in media content and services has also been a focus of interest in numerous research studies across Europe and other jurisdictions. Undoubtedly many more actors from different ethnic, cultural, and religious backgrounds appear in European TV, radio programming, and online media than before. Some of these portrayals seem fair and responsible. However, stereotyping still poses a threat to fair media representation, and thus, requires systematic monitoring.

In 2002, the European Monitoring Centre on Racism and Xenophobia, now the European Union Agency for Fundamental Rights (EUMC), published the report *Racism and Cultural Diversity in the Mass Media*, which stressed the importance and influence of the mass media in establishing common cultural references. The report also underlined a special sensitivity in the case of a media portrayal of ethnic, cultural and religious relations. The initiative *On Line More Colour in the Media* supported in 2003 by the EUMC (now FRA) provided the evidence on a significant disparity in the news coverage of minority and migrant issues versus general issues, and of minority versus majority actors.

These assumptions not only indicate that there is a need for further monitoring, but also suggest that eventual findings may help to built mutual learning and facilitate inter-cultural

T. (Ed.) (1985). Discourse and Communication: New Approaches to the Analyses of Mass Media Discourse and Communication. Berlin, New York: Walter de Gruyter; Van Dijk, T. (1991). Racism and the Press. London, New York: Routledge; Merelman, R. (1996). Representing Black Culture. Racial Conflict and Cultural Politics in the United States, London, New York: Routledge; Gandy, O. (1998). Communication and Race: A Structural Perspective, London: Arnold; Cottle, S. (Ed.) (2000). Ethnic Minorities and the Media: Changing Cultural Boundaries, Open University Press: Buckingham, 2000. BBC (1997). The Face of Britain, internal document and video tape; Global Media Monitoring Project (2005). A study of women and men in the news by Margaret Gallagher. London: WACC. http://www.whomakesthe.news.org.

http://www.whomakesthe.news.org.

62 BBC (2005). Not seen, not heard: learning disabled audiences and the media, executive summary of the BBC research and video tape. London: BBC Diversity Centre. Available at http://diversity.gateway.bbc.co.uk.

⁶³ Pietikäinen, S. (2000). *Discourses of differentiation: ethnic representations in newspaper texts,* University of Jyväskylä: Jyväskylä.

⁶⁴ Baynes, L. M. (2007). White Out: The Absence and Stereotyping of People of Color by the Broadcast Networks in Prime Time Entertainment Programming. In P.M. Napoli (Ed.), *Media Diversity and Localism: Meaning and Metrics* (pp. 227 – 267), Mawhaw: LEA Publishers.

⁶⁵ CRE (1998). Stereotyping and racism: findings from two attitude surveys. London, at p.15.

⁶⁶ UNESCO (1977). Ethnicity and The Media: An Analysis of Media Reporting in the United Kingdom, Canada and Ireland, Paris; Van Dijk (1991), above, n. 60; Husband (1994), above, n. 60; Dines, G., & Humez, J. (Eds.) (1995). Gender, Race and Class. London: Sage Publications; Merelman (1996), above, n. 60; Lester, M. P. (Ed.) (1996). Images that Injure. Pictorial Stereotypes in the Media, Westport, Connecticut: Praeger; Fiske, J. (1996). Media Matters: Race and Gender in U.S. Politics. Minneapolis, London: University of Minnesota Press; Mullan, B. (1996). Not a Pretty Picture: Ethnic Minority Views on Television, Brookfield Aldershot: Avebury; Gandy (1998), above, n. 60; CRE (1998). Stereotyping and racism: findings from two attitude surveys. London; ter Val, J. (Ed.) (2002). Racism and cultural diversity in the mass media: An overview of research and examples of good practice in the EU Member States. 1995-2000, EUMC (European Monitoring Centre on Racism and Xenophobia): Vienna.









dialogue. The value of such monitoring would be an identification of the risks limiting the exchange of information, cultural representations, expressions and products *across* communities defined by ethnicity, religion, language, race, gender, sexual orientation, and disability.

Promotion of European works, co-productions, original national production, and works made by independent producers, as addressed by the TVWF and AVMS Directives, ⁶⁷ are perceived as important instruments for strengthening cultural diversity in Europe and globally. In general, the application of Articles 4 and 5 of the TVWF Directive raised positive comments from the European Commission. The Commission expressed general satisfaction with the state of the European audiovisual industry, as well as with national applications of provisions concerning quota and independent works. Available data from the post-accession period indicated that private commercial broadcasters in Central European countries have devoted more or less a required portion of programming for European and independent production, while public service broadcasters have generally provided a higher proportion of these programmes. ⁶⁸

At the same time, a modest difference between the share of European and national (domestic) production also indicated that the European quota has, in fact, promoted national production. Other problematic areas include a low average share of qualifying transmission time devoted to non-domestic European works (12.3 percent in 2002), decreasing diversity of European fiction, a lack of bond between European television viewers, and a range of implementation problems.

As audiovisual media are the most popular media in the world, as well as in Europe, many risks and indicators relate to AVMS. Also, until now terrestrial AVMS are submitted to licence even if more and more television channels are received via cable and satellite networks. The proposed tests offer evaluations which take into account proportion of qualifying time of European works, national production, in-house production and independent production, as well as a correlation between the content criteria (proportion of European, national and independent production), and audience data. This can be achieved through the measurement of European, national, independent content in ten most popular programmes provided by broadcasters in a given year.

⁶⁸ Open Society Institute (2005) and follow-up reports (2008) Television Across Europe: Regulation, Policy and Independence: http://www.soros.org/initiatives/media/articles publications/publications/euroty 20051011 and http://www.soros.org/initiatives/eu/articles publications/publications/ty 20080429.



⁶⁷ AVMS Directive (above, n. 10).





2. Media Workforce

There is a general agreement that a workforce (which more accurately reflects the make-up of a society) inevitably produces richer and more relevant output. This in turn, makes media services more compelling and attracts a wider audience. Numerous research studies have highlighted the under-representation of minorities in important creative and decision-making processes within the media industry. A great variety of measures have been taken in numerous EU countries to promote cultural diversity in the workplace. However, the implementation of projects is still limited and their success is ambivalent or not easily accountable due to a lack of systematic evaluation schemes. The majority of diversity practices are based on diversity monitoring - a systematic collection of data on ethnic, religious, and gender composition of the workforce in order to ensure fair representation in the workplace of persons from diverse ethnic, religious, and social backgrounds, including women and disabled people.

A number of media organisations have employed a diversity officer, whose main competence covers diversity monitoring and monitoring of the progress in hiring journalists, writers, actors, and media executives from diverse backgrounds. Slow progress may be followed up by two types of action: one which seeks to offer additional support to minorities up to the point of employment selection (training before minorities stay for job competition), and those forms of positive action which provide specific advantages at the point of selection (employment quota). Social partners endorse other diversity measures, such as outreach advertising and targeted training.

⁷⁴ When advertising vacancies, it is recommended that the commitment of the organisation in terms of equal opportunities be expressly mentioned in order to motivate people from minorities to apply, see:





⁶⁹ BBC et al. (2002). *Multicultural broadcasting: concept and reality*. Report edited by Andrea Millwood Hargrave.

⁷⁰ Riggins, S.H. (Ed.) (1992). *Ethnic Minority Media: An International Perspective,* Sage Publications: Newbury Park; Merelman (1996), above, n. 60; Gandy (1998), above, n. 60; Cottle (2000), above, n. 60; Cormack, M., & Hourigan (Eds.) (2007). *Minority Language Media: Concepts, Critiques and Case Studies*, Clevendon: Multilingual Matters; Napoli, P.M. (Ed.) (2007). *Media Diversity and Localism: Meaning and Metrics*, Mawhaw: LEA Publishers.

⁷¹ Berliner Institut für Vergleichende Sozialforschung (2005). *Cultural diversity and Mainstreaming in Employment*, Study for the European Monitoring Centre on Racism and Xenophobia (EUMC).

⁷² "In the United Kingdom, public authorities are required to undertake ethnic monitoring as a result of the duty in section 71(1) to produce race equality scheme (public authorities), or a race equality policy (schools and institutions of further and higher education). Similar monitoring of workforces is being encouraged by the Commission for Racial Equality. (...) Northern Ireland offers another example. The Fair Employment and Treatment (Northern Ireland) Order 1998 (FETO) (1998 No. 3162 (N.I. 21), 16 December 1998, as amended by the Fair Employment and Treatment Order (Amendment) Regulations (Northern Ireland) 2003, which came into operation on 10 December 2003). The FETO places a number of significant duties on employers which may lead to the adoption of affirmative action measures in order to ensure a proportionate representation of the Protestant and Catholic communities. In particular, all registered employers must submit annually to the Commission a 'monitoring return' giving details of the community background of their workforce and of those applying to positions. Such monitoring of the composition of the workforce requires that the employees, or those applying for employment, be classified as belonging either to the Protestant or to the Roman Catholic communities (see sect. 53(3) of the FETO)." E.U. Network of Independent Experts on Fundamental Rights (2006) Ethnic Profiling. CFR-CDF.Opinion 4, at p. 9 – 10.

⁷³ European Parliament (1998). EU Anti-Discrimination Policy: From Equal Opportunities between Women and Men to Combating Racism, Public Liberties Series, LIBE 102 EN, Brussels.





Some non-governmental organisations in various European countries have also developed training programmes for young people from migrant and ethnic minority groups, and for minority media talents involving them with the public broadcaster or other media institutions. Such schemes are particularly suitable for public media employers who have a significant under-representation of minorities within their workforce, including women and disabled people.

Media workforce indicators are proposed as a form of progress measurement. The idea to monitor the workforce representation of minority ethnic, linguistic, and religious groups, as well as disabled people as female journalists and executives across the media industry and PSM in particular, does not aim at imposing arithmetical proportions of different groups in media organisational structures. Rather, the main objective would be to detect trends and tendencies in journalistic and media professional employment, and to indicate serious discrepancies of representation, such as an absence or minimal representation of certain groups over a period of time.

3. Public Service Media

Cultural media pluralism has a special relationship to public service broadcasting (PSB) these days often called 'public service media' (PSM). Werner Rumphorst, among several other authors, pointed out that PSM is singled out from other media outlets in its normative task to ensure impartial, comprehensive and quality information contributing to the formation of well informed citizenship.⁷⁶ This is well transposed to programming obligations of PSB in most European countries which frequently require a transmission of a specific proportion of culture-related programmes, promotion of local culture and works, and often broadcasting of programmes representing all the regions and minority cultures in a given country.⁷⁷ Moreover, internal pluralism is reflected in the PSM's normative attempt to meet audience's needs as 'complete human beings', offering a full range of services generating different collective identities (citizens; members of different social groups, communities, minorities and cultures; consumers and users of information, education, advice and entertainment). Hence, the relevant set of indicators might aim to detect an absence or insufficient representation of particular cultural groupings in a society by public service media contents and services, as well as an absence, decreasing or insufficient representation of PSM contents and services in minority languages.

4. Minority and Community Media

Accommodation of cultural pluralism in media services and practices depends on the shape and structure of a media environment in a given society, and in particular, on weights and relations between its key functional elements: private/public/community media;

UNCE, ETUC & CEEP (1995). Joint Declaration on the prevention of racial discrimination and xenophobia and promotion of equal treatment at the workplace.

⁷⁷ Ader (2006). above, n. 59, at p. 7.





⁷⁵ Tailored for under-represented minority groups with the aim to provide the necessary skills and experience in order to compete better in labour market, see: European Parliament (1998). EU Anti-Discrimination Policy: From Equal Opportunities between Women and Men to Combating Racism, Public Liberties Series, LIBE 102 EN, Brussels, at p. 36.

⁷⁶ Rumphorst, W. (2006). *The Requirements for the Independence of Public Service Television*, Paper presented at the EBU-MTV conference "From Secret Service to Public Service", 3 November 2006.





mainstream/minority media; generalist/culturally specific media. Minority and community media play an especially important role in this constellation, because they underpin cultural alternatives which media diversity is supposed to deliver. Their eventual contribution to media pluralism and culture of tolerance has been recognised in the Council of Europe's Recommendations on *Media and the Promotion of a Culture of Tolerance No. R (97) 21* and *on Measures to Promote Media Pluralism* (No. R (99) and the European Parliament's Report on Community Media in Europe (2008/2011(INI)).⁷⁸ How this potential is used and exercised in practice will depend heavily on government policies on regulation, subsidies and control. Since minority media usually have small audiences, they cannot benefit from economies of scale. Rather, they may rely on high volunteer activity stemming from a feeling of community of shared values and common interests.⁷⁹

Community media, such as open channels, web radio or non-profit radio, and TV stations have been developed to support plurality of opinion, create a space for local communication, and connect audiences by direct access. In his evaluation of the Ofcom licensing and support scheme to Community Radio, Everitt argued that Community Radio is likely to be the most important cultural development in the UK for many years.⁸⁰

A set of indicators in this area would aim to detect a probability of threat to external diversity of a media system perceived as an absence or insufficient system of minority and community media, including insufficient support measures, the lack of/or insufficient frequencies provided to minority and community media, and the entry barriers for minority and community media by cable operators and other platform providers.

5. Content and Service Use

The traditional concept of media pluralism has been recently challenged by the reconfiguration of media systems resulting from the impact of digital revolution, convergence and multiplicity of media platforms and services. In this new and very dynamic context, cultural media pluralism presents a *potential* full usage of which depends on individual users, their ability to access and interact with the media services according to their cultural interests and needs. A relevant set of indicators in this area might seek to denote insufficient accessibility of contents and services by underserved communities (e.g. disabled people, minorities). For example, the availability and accessibility of content and service applications for disabled people could be measured by number and reach of applications offered by public service media, community/minority media and private media of selected sectors. Methods of measuring may include independent monitoring of the media by organisations of disabled people, and national regulatory agencies.

Media pluralism is being described as recognition and representation of multiple, often conflicting, values. Yet polarised media representation of values, coupled with biased presentation and other social factors, may reinforce existing prejudices, widen the gap between different communities, or contribute to a fragmented society in which individuals

⁸⁰ Everitt, A. (2003). New Voices: An evaluation of 15 access radio projects. London: Radio Authority; Everitt, A. (2003). New Voices: An update – October 2003. London: Radio Authority.



⁷⁸ European Parliament (2008). Report on Community Media in Europe (2008/2011(INI)), Committee on Culture and Education, Rapporteur: Karin Resetarits: http://www.cmfe.eu/docs/1197577664 Report Resetarits EP june 2008.pdf.

⁷⁹ Gruffydd Jones, E.H. (1998). Mass media, cultural activities and regional or minority languages. *International Conference on the European Charter for Regional or Minority Languages*, Council of Europe Publishing.





interact primarily with those in the same identity community, and are exposed mostly to those opinions with which they already agree. Numerous research studies provide evidence that minority communities in many countries compose segregated and fragmented audiences. Available data has indicated, for example, that minority communities are watching different programmes than majorities, and that broadcast television fails to play an important role as a societal meeting ground (Strengold, 1998; Baynes 2007). Thus, separate and exclusive systems of minority and community media do not support an inclusive model of cultural media pluralism. It is therefore important to include also, besides indicators on the presence of community and minority media, indicators assessing the presence of minority content on mainstream channels, both of commercial and public broadcasters, as a means to prevent fragmentation and ghettoisation of the society.

6. Substitutability and Complementarity of Indicators

Substitutability and complementarity of the indicators in the area of cultural media pluralism should be considered carefully.

Empirical evidence regarding substitutability between various media (e.g. television, radio, internet, and newspapers) for media users is scant and recent findings suggest that users may substitute between broadcast television and internet use, although the magnitudes of substitution appear to be modest.

Similarly, high access of minority/community media to cable operators would not substitute for low performance on the absence test. Moreover, weak performance of both indicators would pose a higher risk for cultural media pluralism than a weak performance of one indicator. In a similar vein, weak performance of a majority of indicators in a given media system would pose a much stronger risk to cultural media pluralism than a weak performance of only one indicator.

Hoynes, W. (2002). Why media mergers matter. *openDemocracy*, 16 January 2002, http://www.opendemocracy.net/debates/article-8-24-47.jsp.







5.2.4.3 Indicators and Methods

The following list includes socio-demographic **indicators** and related **methods** for the risk domain 'cultural pluralism in the media':

RISK	KEY INDICATOR	METHOD OF MEASUREMENT
Insufficient media representation of European cultures	Proportion of European works in television broadcasting (linear AVMS)	European works test: average share of qualifying transmission time devoted to European works in television broadcasting
Insufficient media representation of European cultures	Proportion of European works in non-linear AVMS	European works test: average proportion of European works in total hours of non-linear services catalogues
Insufficient media representation of European cultures	Proportion of non-domestic European works in television broadcasting (linear AVMS)	Proportional test on non domestic European works - average share of qualifying transmission time devoted to non domestic European works in television broadcasting
Insufficient media representation of European cultures	Proportion of non-domestic European works in top TV programmes in linear AVMS	Proportional test on non-domestic European production in top TV programmes - average share of qualifying transmission time in top 10 TV programmes devoted to non-domestic European works
Insufficient media representation of European cultures	Proportion of TV coverage focusing on non-domestic European issues in TV news on linear AVMS	European TV coverage test – content analysis of news focusing on non-domestic European issues in selected TV channels
Insufficient media representation of European cultures	Proportion of coverage focusing on non-domestic European issues in newspapers	European press coverage test – content analysis of news items focusing on non-domestic European issues in newspapers
Insufficient media representation of national culture	Proportion of national works in television broadcasting (non-linear AVMS)	National production test - average share of qualifying transmission time devoted to national production
Insufficient media representation of national culture	Proportion of national works in top TV programmes in linear AVMS	Proportional test on national production in top TV programmes - average share of qualifying transmission time in top 10 TV programmes devoted to national production









Insufficient proportion of independent production	Proportion of European works by independent producers in television broadcasting (linear AVMS)	European independent production test: average share of qualifying transmission time produced by independent producers (IP).
Insufficient proportion of independent production	Proportion of European works by independent producers among top TV programmes in linear AVMS	Proportional test on independent European production in top TV programmes - average share of qualifying transmission time in top 10 TV programmes produced by independent producers (IP)
Insufficient proportion of in-house production	Proportion of in-house production in television broadcasting (linear AVMS)	In-house production test - average share of qualifying transmission time devoted to in-house production (IHP).
Insufficient proportion of in-house production	Proportion of in-house production in top 10 TV programmes in linear AVMS	Proportional test on in-house production in top TV programmes - average share of qualifying transmission time devoted to in-house production in top 10 TV programmes (IHP)
Insufficient representation of world cultures	Proportion of non-European and non- US production in television broadcasting (linear AVMS)	World production test - average share of qualifying transmission time devoted to programmes produced outside of Europe and US
Insufficient representation of world cultures	Proportion of TV coverage focusing on non-European and non-US regions in TV news on linear AVMS	World TV coverage test – content analysis of news focusing on non-European and non-US regions in selected TV channels
Insufficient representation of world cultures	Proportion of coverage focusing on non-European and non-US regions in newspapers	World press coverage test – content analysis of news items focusing on non-European and non-US regions in newspapers
Insufficient representation of the various cultural and social groups in mainstream media content and services	Proportion of actors representing different cultural and social groups in selected national newspapers, TV, radio programmes and internet services (news contents).	Absence test: Content analysis – a quantitative method: Content analysis of selected media content OR Panel of experts - Checkpoint list mapping media representation of different ethnic and national, religious groups, women, sexual minorities and disabled in a society – to be filled in by invited experts)









Insufficient representation of the various cultural and social groups in mainstream media content and services	Representation of minorities on the TV screen and in news rooms	Absence test: Content analysis – a quantitative method: Content analysis of selected media content OR Panel of experts
Insufficient representation of the various cultural and social groups in PSM	Availability and proportion of programming provided for cultural and social minority groups on PSM channels and services	Quantitative method: Proportion of transmission time of programming provided for different cultural communities by PSM (including ethnic, national, linguistic and religious minority groups). Qualitative method: Description of amount of investment and scheduling of programming provided for different cultural communities by public service media (including ethnic, national, linguistic and religious minority groups). (N.B. quantitative and qualitative method to be used complementary)
Insufficient representation of the various cultural and social groups in PSM	Availability of media content in minority languages on PSM channels and services	Language availability test: Proportion of media content in minority languages in PSM
Insufficient system of minority and community media	Number, estimated reach and existence of (other) community media outlets serving different communities and minority groups	Quantitative method: Number and estimated reach of community media outlets serving different communities and minority groups
Insufficient system of minority and community media	Sustainability of investment and proportion of subsidies in minority and community media	Qualitative method: Description of sustainability of investment (amount of investment in different time points). Quantitative method: proportion of subsidies in comparison to overall budget of minority and community media (N.B. quantitative and qualitative method to be used complementary)
Insufficient system of minority and community media	Access of minority and community media to networks and platforms	Quantitative method: Number of frequencies provided to minority and community media (vs. number of frequencies available and number of frequencies; Number of minority and community media outlets available in cable bundles, digital and other platforms









Insufficient representation of different cultural and social groups in HR in the media sector	Proportion of journalists and media executives from different cultural and social groups (including ethnic/linguistic/national minorities, women and disabled people) in PSM	Workforce Diversity test: Quantitative method: measurement of a proportion of journalists and media executives from different cultural and social groups in PSM
		Workforce Diversity Checkpoint List:
Insufficient representation of different cultural and social groups in HR in the media sector	Availability of diversity measures within media companies (such as a diversity officer, targeted training etc)	1) A media entity carries out diversity monitoring 1 point/2) A media entity employs a diversity officer 1 point/3) A media entity carries out targeted training or outreach advertising 1 point/4) A media entity applies other diversity measures 1 point
Limited accessibility by disabled people	Availability of content and service applications for disabled people	Descriptive method: number and reach of applications offered by public service media, largest private TV and radio stations, print and online media outlets

Among the **methodologies**, the following tests are utilised in the risk domain 'cultural pluralism in the media':

Absence test: Content analysis: quantitative content analysis of selected media content OR Panel of experts: checkpoint list mapping media representation of different ethnic and national, religious groups, women, sexual minorities and disabled in a society – to be filled in by invited experts)

European works test: average share of qualifying transmission time devoted to European works in television broadcasting

European TV coverage test: content analysis of news focusing on non-domestic European issues in selected TV channels

European press coverage test: content analysis of news items focusing on non-domestic European issues in newspapers

European independent production test: average share of qualifying transmission time produced by independent producers (IP).

In-house production test: average share of qualifying transmission time devoted to inhouse production (IHP).

Language availability test: Proportion of media content in minority languages in PSM

National production test: average share of qualifying transmission time devoted to national production

World production test: average share of qualifying transmission time devoted to programmes produced outside of Europe and United States









World television coverage test: content analysis of news focusing on non-European and non-US regions in selected TV channels

World press coverage test: content analysis of news items focusing on non-European and non-US regions in quality daily newspapers

Workforce diversity test: Quantitative method: measurement of a proportion of journalists and media executives from different cultural and social groups in PSM, Workforce Diversity Checkpoint List.

5.2.4.4 Data Sources

Data sources for socio-demographic indicators for the risk domain 'cultural pluralism in the media' include the following sources:

AGB Nielsen Media Research (data available for 8 EU countries) Non-linear service providers' databases as a source of programmes duration data (http://www.agbnielsen.net/whereweare/whereweare.asp).

Annual and Archived data of the:

- European Audiovisual Observatory (EAO),
- National Regulatory Institutions,
- National Broadcasting Unions,
- National Industry Associations.

Annual reports by national (media, communications or broadcasting) regulatory agencies, link through: EPRA (European Platform of Regulatory Authorities) – http://www.epra.org/content/english/index2.html

European Audiovisual Observatory/EAO (2008). *Yearbook 2008: Film, television and video in Europe*. http://www.obs.coe.int/oea_publ/yb/index2008.htm

Global Media Monitoring Project (2005). *Country reports: analysis of the representation of women and men in the news media:* http://www.whomakesthenews.org/research/country_reports

MAVISE (2008). Database of TV companies and TV channels in the European Union and Candidate Countries: http://mavise.obs.coe.int/

MIDAS (2008). European Association of daily newspapers in minority and regional languages: http://www.midas-press.org/welcome.htm

OFCOM (February 2002). *A Compilation of Codes of Conduct:* http://www.ofcom.org.uk/static/archive/bsc/pdfs/research/mincode.pdf

Open Society Institute (2005) and follow-up reports (2008). *Television Across Europe: Regulation, Policy and Independence:*

http://www.soros.org/initiatives/media/articles publications/publications/eurotv 20051011 and http://www.soros.org/initiatives/eu/articles publications/publications/tv 20080429

Study on Media & Diversity (up-coming): http://www.media4diversity.eu/ (commissioned by EC DG Employment, Social affairs & Equal Opportunities Unit and conducted by Media Diversity Institute, Internews Europe and the International Federation of Journalists)

van der Wurff, R., & Lauf, E. (Eds.) (2005). *Print and Online Newspapers in Europe: A Comparative Analysis in 16 Countries*, Amsterdam: Het Spinhuis.









5.2.5 Socio-Demographic Indicators for the Risk Domain 'Geographical Pluralism in the Media'

5.2.5.1 Introduction

Geographical pluralism in the media refers to fair and diverse representation of and expression by (*i.e.* active and passive access) by local and regional communities and interests in the media. It comprises plurality and a variety of themes and voices brought to the media, socialisation through multiple forms of media access and participation, choice between different forms of interaction, and representation of diverse values, viewpoints and roles in which local and regional communities can be recognised.

Such pluralism may be read through the spatial dimension (media content produced and distributed within a local and regional community), or the social dimension (media content and services addressing unique needs and interests of local and regional communities).⁸²

Geographical pluralism is a complex media policy concept; therefore indication of risk areas and threats encompasses a number of dimensions. At the macro level, the analysis of the national media system as a whole is important for detecting trends of decentralisation and relative strength of local and regional media in a longer period of time. Locally oriented media content and services may be examined in other contexts, including local production, employment, and outreach.

The proposed system of indicators demonstrates elements of geographical pluralism at different levels, and does not require that a particular national media system meets all criteria. The correlation between different criteria should be evaluated in the geographical context as well as market and social profiles of each country, including consideration of factors such as population size, density of settlement, proportion of urban population, population size of a capital city, Gross National Product per inhabitant, and administrative arrangements. On the one hand, high or growing centralisation of a particular media system may result from significant concentration of the population in a capital agglomeration. On the other hand, relative strength of the regional and local media might result from decentralised administrative structure (think of Germany, UK, and Belgium), or a subsidy system for regional and local media (like in Sweden).

5.2.5.2 Threats

Threats to geographical media pluralism include:

- high and growing centralisation of a media system on a national scale;
- high and increasing concentration of local and regional media ownership;
- absence or insufficient systems of local and regional media, including in particular the lack of independent media outlets serving local and regional communities, the lack of investment in local and regional media, entry barriers for local and regional media by cable operators and other platform providers, marginal reach, and a lack of public support measures;
- insufficient or decreasing local and regional production;

⁸² Napoli (2007), above, n. 70; DiCola (2007), above, n. 22.



CEU





- absent or insufficient representation of journalists and media executives from local and regional communities;
- absent or insufficient media representation of local and regional communities in the media in general, and public service media in particular.

Regarding these threats to geographical pluralism in the media, the following section offers some background and methodological considerations in five areas:

- 1. local and regional media in national media systems;
- 2. local and regional media structures;
- 3. local and regional media use;
- 4. representation of local and regional communities;
- 5. public service media.

1. Local and Regional Media in National Media Systems

The structure of a media system as a whole demonstrates the relative strength and importance of local and regional media for their users. A prominent role of regional media and the press in particular in preserving and fostering media pluralism has been recognised in numerous scholarly works.⁸³ Rich and well-developed regional media may compensate for a lack of external diversity within highly concentrated national markets.

A relative strength of regional daily newspapers in a particular media system shows the level of its decentralisation and potential to offer information from diverse sources for local and regional communities. In their pioneering study *Europeans Read Newspapers*, ⁸⁴ Karl Erik Gustafson and Lennart Weibull measured the relationship between circulation of national newspapers published in the capital and the circulation of regional newspapers published outside the capital. The results demonstrated that in countries with a weak and centralised press, only a small proportion of newspapers are published outside the national centre. Countries with a decentralised and diverse press had both a strong national and local/regional press. The decentralisation test proposed in the context of this study aims to measure not only the relative strength of regional daily newspapers, but also local TV, radio stations and local portals in a particular media system over a longer period of time.

The Dutch Media Authority (Commissariaat voor de Media) observed that the big Dutch cities can be characterised as 'one-paper cities', and consolidating publishing activities has inevitably lead to a restructuring of newspaper markets as 'one-paper regions'. Due to sustained concentration, the regional press landscape has also constantly shrunken in the new EU Member States, and the number of competing dailies has declined.

In many cases, there are no actual competitors and the same regional area and activities of more publishers in some provinces are limited or do not overlap. Initiating a parliamentary

⁸⁵ The Dutch Media Authority (Commissariaat voor de Media) (2003) A View on Media Concentration: Concentration and Diversity of the Dutch Media 2002, Hilversum.



CEU

⁸³ Alger, D. (1998). Megamedia: How Giant Corporations Dominate Mass Media, Distort Competition, and Endanger Democracy. Lanham: Rowman and Littlefield Publishers; Hallin, D. C., & Mancini, P. (2004). Comparing Media Systems: Three Models of Media and Politics, Cambridge: Cambridge University Press.

⁸⁴ Gustafson, K. E., & Weibull, L. (1996). Europeans Read Newspapers, Brussels: ENPA.





debate on local press ownership within the UK, MP Austin Mitchell stressed that provincial newspapers have been consolidated in chains and these local monopolies do not face competition:

"It weakens local democracy and local newspapers. It also weakens local interest. There is less analysis of what we are doing. There is less discussion of politics; less discussion of what the local council is doing; and less discussion of what senior legal figures do at local power centres." ⁸⁶

A city index provides a tool for analysing the structural change of media markets at the level of major cities. It shows the dynamics in proportion of province capitals with competing regional or local dailies, and TV, radio stations and local internet sites, including municipal websites over a longer period of time. As there are also national papers being published next to regional ones, and national TV and radio stations being broadcast, it is relevant to indicate which regional newspapers, TV and radio stations are owned by the same entities that produce a national paper, TV or radio channel with a leading position in any given city/region. This can be examined through a combined ownership test.

The sample evaluation scheme offers an example of interpretation of media system indicators. Proposed thresholds for three risk categories (no risk, low risk, and high risk) are estimated for a middle size media system with relatively balanced strength of local and regional media. Media system indicators, however, require country-specific evaluation and interpretation, and should be correlated with factors such as population size, density of settlement, proportion of urban population, population size of a capital city, Gross National Product per inhabitant, and administration arrangements.

2. Local and Regional Media Structures

A rich and viable system of local and regional media contributes to geographical pluralism and media diversity in general. There are many different ways how to promote localism in local media outlets, and similarly, there exist various approaches to measure this. The proposed approaches utilise multiple criteria such as level of investment, number, audience share, proportion of locally-oriented and locally-produced contents, patterns of ownership, workforce composition, organisational structure, and access to cable and digital platforms.

3. Local and Regional Media Use

The use of local and regional media by local communities is an important indicator of source diversity. It can be measured by circulation of local and regional newspapers, audience share of local TV and radio, the numbers of users visiting local websites. Available research shows that lower access to, and use of, the internet is related to advanced age, a lower level of education, and low income.⁸⁷ However, these systemic biases are decreasing as internet access becomes increasingly widespread.⁸⁸ Notwithstanding this, Marte Winsvold has

⁸⁸ Winsvold, M. (2007). Municipal Websites in the Local Public Debate: Supplying Facts or Setting Agenda? *Nordicom Review*, Vol. 28 (2), 7 – 23.



C E U

⁸⁶ All Commons debates (2006) Local Press Ownership, 1 March 2006,

⁸⁷ Norris, P. (2001). Digital Divide: Civic Engagement, Information Poverty and the Internet Worldwide. Cambridge: Cambridge University Press.





argued that access to and use of internet (with the exception of online newspapers and local TV and radio sites) is consistently lower than access and use of other local media.⁸⁹

4. Representation of Local and Regional Communities

Geographical pluralism refers not only to the availability of information on local issues from diverse sources, but also to the proportional and fair media representation of local and regional communities, thereby bringing different perspectives and backgrounds into the public debate.

The risk of absent or insufficient media representation of local and regional communities in national media results either from absence of **locally-oriented** or **locally-produced** contents and services.

Available research studies demonstrate that users assign relative importance of news sources for local issues to print local newspapers⁹⁰ or local TV. At the same time, a majority of internet users get local news from online newspapers and television websites.⁹¹ Hereby, a critical distinction should be made between autonomous internet portals providing local news, and online editions of local newspapers or local TV and radio sites offering the same or similar content as their print or broadcast counterparts. Also, local information services on the web and search engines offer 'local news' or 'local information', but much of these contents relate to cultural and entertainment information (such as theatre, concerts, events and movie schedules, or club and restaurant ratings). These types of contents and services do not generate the exchange of information on public affairs and views of common concern that would lead to the formation of public opinion. Therefore, when selecting media sample for the analysis of locally-oriented contents, one should focus on leading daily newspapers, TV, radio stations, and internet sites with the exception of those providers mentioned above.

The second important aspect refers to the extent in which leading daily newspapers, weeklies, TV and radio stations, and internet sites offer locally produced contents and services. The locally-produced content test proposes to measure the proportion of local production in relation to locally-oriented content. It also suggests a checkpoint list for identification of the locally-produced contents. Finally, the workforce composition test allows to measure the balance of journalists and media executives based in local communities as well as to describe the organisational structure of a particular media outlet with reference to localism and regionalism.

5. Public Service Media

Many Member States place heavier obligations on public service media than they do on commercial stations with regard to the promotion of localism and regionalism. Public service media in most European countries are obliged to transmit a specific proportion of

⁹⁰ *Ibid.*, at p. 13.

⁹¹ Cooper, M. (Ed.) (2007). *The Case Against Media Consolidation. Evidence on Concentration, Localism and Diversity.* Stanford: Donald McGannon Center for Communications Research at Fordham University, at p. 204.





⁸⁹ *Ibid.*, at p. 13.





programmes related to promotion of local culture and works, or of relevance to all the regions in a given country. 92

Another issue that relates a geographic approach to public service media is the threat that access to media content and services (especially public service media content and services, and new media services, respectively) may be limited by geographic factors. In this way, the number of people without access to PSM as well as other services like broadband networks could also serve the development of meaningful indicators in the area of geographical pluralism in the media.

5.2.5.3 Indicators and Methods

The following list includes socio-demographic **indicators** and related **methods** for the risk domain 'geographical pluralism in the media':

RISK	KEY INDICATOR	METHOD OF MEASUREMENT
High centralisation of the national media system	A relative strength of local/regional media (daily newspapers, TV channels, radio stations, news websites) in a particular media system	Decentralisation test: the proportion of the circulation of national dailies (CND) and circulation of regional dailies (CRD) and audience share of local and regional TV (ALTV) and radio (ALR) stations.
High centralisation of the national media system	Proportion of regional metropolises (main city in a given region, province, land) with competing regional or local media (daily newspapers, TV channels, radio stations, news websites)	City index
High centralisation of the national media system	Combined ownership of regional/local media and national media outlets by the same company	Combined Ownership test (concerns only media owners operating both on national and regional markets)
Insufficient system of regional and local media	Estimated reach and audience share of regional and local media	Quantitative method: Estimated audience share of local and regional media outlets in a given media sector
Insufficient system of regional and local media	Access of regional and local media to networks and platforms	Quantitative method: Number of frequencies provided to regional and local media; Number of local and regional media outlets available in cable bundles, digital and other platforms within a given national market
Insufficient system of regional and local media	Proportion of different types of media ownership of regional and local media	Local ownership test

⁹² Ader (2006), above, n. 59.



C E U





Insufficient system of regional and local media	Level of investment in production of regional/local news in regional and local media	Quantitative method: Amount of investment (and also proportion of the overall budget in a given media sector)
Insufficient representation of regional and local communities in media content and services	Proportion of locally oriented and locally produced content	Quantitative method: Measurement of the length of locally oriented and locally produced contents in public service media Programming sample may include selected news or analysis of the programming structure in TV, radio schedules and offer of internet
Insufficient representation of regional and local communities in HR in the media sector	Proportion of journalists and media executives based in local communities	Workforce composition test Quantitative method: Percentage of journalists and media executives based in local communities Qualitative method: Description of organisational structure with reference to regionalism and localism
Dominance of a limited number of information sources for local issues	News source preferences of audiences for local issues (what is the primary source of information?)	Source indicator - Quantitative method: Survey on the primary and secondary media sources about local issues; Correlation between use of sources and political activity of local communities
Insufficient access to media and distribution systems due to geographic factors	Number of people without access to PSM because of geographic obstacles	Coverage (Cov) of public service broadcasters, including terrestrial television and radio
Insufficient access to media and distribution systems due to geographic factors	Availability of broadband networks in rural areas	Assessment of rural coverage (Cov) rates for DSL and cable modem

Among the **methodologies** the following tests are utilised in the risk domain 'geographical pluralism in the media':

Combined Ownership test (concerns only media owners operating both on national and regional markets) - Combined ownership of regional/local media and national media outlets by the same company

City index: the proportion of regional metropolises (main city in a given region, province, land) with competing regional or local media

Decentralisation test: the proportion of the circulation of national dailies (CND) and circulation of regional dailies (CRD) and audience share of local and regional TV (ALTV) and radio (ALR) stations

Local ownership test: Proportion of different types of media ownership of regional and local media









Workforce composition test (in G indicators) uses:

- Quantitative method: Percentage of journalists and media executives based in local communities
- Qualitative method: Description of organisational structure with reference to regionalism and localism

5.2.5.4 Data Sources

Data sources for socio-demographic indicators for the risk domain 'geographical pluralism in the media' include the following sources:

Annual media audience share reports by national regulatory agencies of audio-visual and telecommunications (media, communications or broadcasting). See: EPRA (European Platform of Regulatory Authorities): http://www.epra.org/content/english/index2.html.

Available audience surveys by media organisations

Country specific data from:

- National Regulatory Institutions,
- National Newspapers Associations
- Country correspondents.
- Ministry of Communication,
- National Broadcasting Union
- National Statistic Agencies (re population distribution, demographic/ geographical characteristics of the population/audience, etc)

European Audiovisual Observatory: http://www.obs.coe.int

European Audiovisual Observatory (2008). *Yearbook 2008: Film, television and video in Europe:* http://www.obs.coe.int/oea publ/yb/index2008.htm

IDATE Consulting & Research (October 2007). *Broadband Coverage in Europe*, Final Report and Survey:

http://ec.europa.eu/information_society/eeurope/i2010/docs/benchmarking/broadband_coverage_10_2007.pdf

OFCOM Audience Reports/studies (www.ofcom.org.uk) e.g. "audience fragmentation raises questions for tv news, says Ofcom": http://www.ofcom.org.uk/media/news/2007/07/nr 20070704

Open Society Institute (2005) and follow-up reports (2008). *Televison Across Europe: Regulation, Policy and Independence:*

http://www.soros.org/initiatives/media/articles publications/publications/eurotv 20051011 and http://www.soros.org/initiatives/eu/articles publications/publications/tv 20080429

Original targeted local audience research data from national market and social science surveys

Reports of companies involved in terrestrial transmission in the Member States of the European Audiovisual Observatory: http://www.obs.coe.int/db/gavis/transmission.html#4

World Association of Newspapers (1996 – 2007). *World Press Trends*, Paris, http://www.wan-press.org/worldpresstrends/home.php









5.3 Economic Indicators

5.3.1 Introduction

5.3.1.1 Economic Literature on Media Pluralism

Economic indicators of pluralism are primarily with indicators such as the number of firms, competition levels, financial support available, portions of the financing obtained by leading firms, the portions of audiences and consumers accounted for by leading firms in creation, distribution and use of content.

While a substantial body of literature on issues of media pluralism exists, the majority of it has been policy oriented in its approach. Much of it has been normative in approach, based on single nations, and reliant on anecdotal rather than empirical evidence. A few notable national and cross-national studies, particularly those of the Council of Europe and European Parliament, have used empirical or theoretical economic indicators. Hard scholarship on the subject has, to date, been primarily limited to the policy and economic literature. The economics aspects of media plurality have been a concern for about three decades, and three distinct waves of concern have arisen due to newspaper mortality, ⁹³ the subsequent growth of large media conglomerates, ⁹⁴ and most recently, by cross media activity. ⁹⁵

According to Doyle media pluralism is generally associated with diversity in the media; the presence of a number of different and independent voices, and of different political opinions and representations of culture within the media. ⁹⁶ Citizens expect and need a diversity and plurality of media content and media sources. A pluralistic, competitive media system is a prerequisite for media diversity, understood as the variability of mass media – sources, channels, messages and audiences – in terms of relevant differences in society – political,

⁹⁶ Doyle (2002), above, n. 94.





⁹³ Some of the most significant economic literature based in economic and business analysis includes the series of studies on evolution of concentration in the publishing industries of European nations that was published by the Commission of the European Communities in 1978; United States, *Proceedings of the Symposium on Media Concentration*. Washington, D.C.: Bureau of Competition, Federal Trade Commission, Dec. 14-15, 1978; Picard, R. G., Winter, J. P., McCombs, M. E., & Lacy, S. (Eds.) (1988). *Press Concentration and Monopoly: New Perspectives on Newspaper Ownership and Operation*. Norwood, N.J.: Ablex.

⁹⁴ Sánchez-Tabernero, A. (1993), *Media Concentration in Europe: Commercial Enterprise and the Public*. London: John Libbey & Co; Gustafsson, K. E. (1995). Origins and Dynamics of Concentration. In K. E. Gustafsson (Ed.). *Media Structure and the State: Concepts, Issues, Measures* (pp. 79-95). Göteborg, Sweden: Mass Media Research Unit, School of Economics and Commercial Law, Göteborg University; Picard, R. G., (1998). Media Concentration, Economics, and Regulation. In D. Graber, D. McQuail, & P. Norris (Eds.). *The Politics of News: The News of Politics* (pp. 193-217). Washington, D.C.: Congressional Quarterly Press; Sánchez-Tabernero, A., & Carvajal, M. (2002). *Media Concentration in the European Market: New Trends and Challenges*. Pamplona, Spain: University of Navarra; Doyle, G. (2002). *Media Ownership: Concentration, Convergence and Public Policy*. London: Sage Publications; Noam, E. M. (2007). *Media Ownership and Concentration in America*. New York: Oxford University Press.

⁹⁵ Albarran, A. B., & Dimmick, J. (1996). Concentration and Economics of Multiformity in the Communication Industries, *Journal of Media Economics*, Vol. 9(4), 41-49; Doyle (2002), above, n. 94.





geographical and social-cultural.⁹⁷ A pluralistic media system should reflect contrasting voices and interests in society, therefore offering a full diverse menu of products and services to audiences and finally providing access to the channels that do this.⁹⁸ This view of media pluralism highlights that not only the supply aspects but also distribution mechanisms and potential access to media represent areas to be assessed in order to develop economic indicators of media pluralism.

5.3.1.2 Debates over Market Power Measures

Classic economic measures involve competition and market power wielded by individual firms. These indicators are typically at the heart of competition policy and legal application to media companies and other types of firms.

In creating economic indicators, the authors of this report are well aware that significant debates over measurement of pluralism using market power indicators exist. Market power measures are used to indicate the degree to which a firm or leading firms will be able to control quantity or price in a market, ⁹⁹ but efforts have been made to use these as evidence of media concentration and thus diminished pluralism.

Top4/Top8 analyses are often used to provide quick measures of market control based on the market activity of the top-four firms and top-eight firms in comparison to all firms in the market. When the top-four firms control more than 50 percent of a market, or the top-eight enterprises account for more than 70 percent of a market, undesirable concentration or control is said to be evident. Because this method typically relies on national or state market data, it subsumes all national conditions and will usually understate concentration in local or regional markets where fewer competitors typically operate.

The Herfindahl-Hirschmann Index (HHI) is a more robust indicator of market power developed for competition law analysis and is used by some to measure concentration in media markets. Unfortunately it is not a very effective measure of issues of pluralism in national media markets because it is a measure of economic concentration whose statistical construction assumes a number of competitors serving a specific geographic market, conditions that are more likely in other industries than in media. ¹⁰⁰ Even in competition law application, it leads to vigorous debates about the relevant market in terms of media products and services (content or advertising markets), substitutability of other products and services, and geographic area served. ¹⁰¹

¹⁰¹ Bird & Bird (2002). *Market Definition in the Media Sector: A Comparative Analysis*. Report for the European Commission; Bush, C.A. (2002). *On the Substitutability of Local Newspaper, Radio, and Television Advertising in Local Business Sales*. Media Bureau Staff Research Papers 2002-10, Media Ownership Working Group. Washington, D.C.: US Federal Communications Commission; Baranes, E., & Encaoua, D. (2002). The Relevant Market for Television: The French Case, Communications & *Strategies*, Vol. 47(3), 63-86; comments and evidence submitted to the Joint Committee on the Draft





⁹⁷ McQuail, D. (1992), Media Performance: Mass Communication and the Public Interest, London: Sage.

⁹⁸ Freeman, D. (2005). Promoting Diversity and Pluralism in Contemporary Communication Policies in the United States and the United Kingdom. *International Journal of Media Management*, Vol. 7 (1&2), 16-23

⁹⁹ Picard, R. G. (1989). *Media Economics: Concepts and Issues*. London: Sage.

Noam, E. (2004). How to Measure Media Concentration, *Financial Times*, August 30, 2004, http://www.ft.com/cms/s/da30bf5e-fa9d-11d8-9a71-00000e2511c8.html (Accessed 25 February, 2008); Noam (2007), above, n. 94.





The indicator is sometimes applied at the national level by those who want to measure concentration of media ownership, but this use ignores the central geographic market issue of HHI analysis and the fact many media serve regional or local markets and do not compete on the national level. HHI works best in analysis of media when it is applied to proposed mergers, but it rarely elucidates general discussion of media plurality because television, radio, and newspaper markets tend toward monopolistic or oligopolistic competition and the index provides limited insight under those conditions.

The limitations of HHI have been recognised by some media policy makers. In the United States, for example, the Federal Communications Commission created an alternative measure — the Diversity Index (DI) — as an indicator of risks to pluralism in local markets when cross-media ownership was involved. It extended the HHI and was designed to overcome some of that index's limitations by a weighting process that assigned scores to media based on the audience use of them for local news and information. The diversity index, however, was rejected by the courts and highly criticised in Congressional hearings in relation to its assumptions, weighting method, and application.

Several alternative means of assessing pluralism using HHI based measures have since been suggested, including the Noam Index, but these too have been disputed and none have been widely accepted. 104

Because they are still useful to this risk-based application, although they must be interpreted with care, this project incorporates the use of Top4/Top8 analysis and HHI analysis among nearly 60 different economic indicators related to pluralism. In the processes to be used in this study, the market power indicators are combined with other indicators to determine the risk level for specific pluralism dimensions and the effects of factors such as national size are taken into account.

5.3.1.3 Economic Indicators Related to Pluralism

The economic study team has focused on economic measures of supply, distribution, and accessibility of media and their implications to media pluralism, exploring how they affect the degrees of existing pluralism, as well as the potential for pluralism. In order to simplify this complex issue and be able to put the results of the research into operation in a second step, the concept of pluralism was split into three normative dimensions – political, cultural, and geographical pluralism – as well as three operational dimensions – pluralism of media ownership/control, pluralism of media types and genres (above, 4.3.1). Second, the various threats to these pluralism dimensions were identified, and economic indicators related to these threats were developed.

Communication Bill in the United Kingdom Parliament, 2002; http://www.parliament.the-stationery-office.co.uk/pa/jt200102/jtselect/jtcom/169/2070401.htm.

These include a suggestion by Eli Noam in the commentary cited above and a suggestion by Hill, B. (2006). Measuring Media Market Diversity: Concentration, Importance, and Pluralism, *Federal Communications Law Journal*, Vol. 58(1), 169-194.





¹⁰² Picard, R. G. (1998). Measures of Concentration in the Daily Newspaper Industry, *Journal of Media Economics*, 61-74.

The diversity index, its calculation, and application were outlined by Jonathan Levy, FCC Deputy Chief Economist, in a 2003 internal report 'The Diversity Index', http://www.fcc.gov/ownership/materials/newly-released/diversityindex030703.pdf (Accessed 28 February 2008).





The following section describes and explains the significance of economic indicators as threats to pluralism and identifies data needed, as well as data sources, for calculating the indicators. These indicators were then reviewed by correspondents in 19 countries to determine whether they were viable and whether data existed in their nations to make the measurements. This provided the economic study team with insights in relation to indicators which are most likely to be measurable, and those which are unlikely to be measurable.

5.3.2 Economic Indicators for the Risk Domain 'Pluralism of Media Ownership and Control'

The main threat to pluralism of media ownership/control is represented by: (1) *high concentration of ownership* within media (mono-media, cross-media, and vertical integration), which can have a direct impact on editorial independence (through an undue influence on the media by commercial or political owners), create bottlenecks at distribution level, and further interoperability problems. This affects pluralism not only from a supply point of view, but also from a distribution and especially an accessibility point of view. Economic indicators of this threat are:

- 1. High concentration of ownership, considering:
 - turnover of total media industry
 - amount and sources of revenue by media industry sector
 - average profitability by media industry sector
 - net income by media industry sector
 - sector employment (full and part time)
 - ownership concentration (CR 4, CR8, HHI) by sector and all media
 - audience concentration per owner (CR 4, CR8, HHI) by sector and all media
 - advertising concentration (CR 4, CR8, HHI) by sector and all media
 - time use concentration (CR 4, CR8, HHI) by sector and all media
 - extent of vertical integration and concentration
 - ratio of content production firms owning packaging, distribution, as well as advertising channels to content production firms
 - merger and acquisition trends
 - ratio of number of M & As activities each year to a five year rolling average
 - number of media sectors in which the top eight firms/owners are active, and
 - extent of foreign ownership (indicator foreign EU and non EU).







5.3.3 Economic Indicators for the Risk Domain 'Pluralism of Media Types and Genres'

5.3.3.1 Media Types

The main threats to pluralism of media types include: (2) *lack of sufficient market resources* to support the range of media, which causes a (3) *lack of/under-representation of/dominance of media types*. Consumer and advertising spending on, as well as public financing of, different media determine the sustainability of the medium and therefore the range of media present in the market. This threatens the diversity of media types available to the audience. Following measures indicate these threats:

- 2. Lack of sufficient market resources to support range of media, considering:
 - ratio of consumer spending on different media per capita to GDP per capita, and
 - ratio of adverting expenditures per capital to GDP per capita.
- 3. Lack of/under-representation of/dominance of media types, considering:
 - number of domestic radio stations (public service, commercial, and community)
 - number of domestic TV stations (public service, and commercial)
 - number of newspapers
 - number of magazines (consumer, trade/professional, and others)
 - number of daily internet news sites (public service, and commercial)
 - ad share division among media types
 - audience parity between commercial and public service television broadcasters
 - financial parity between commercial and public service television broadcasters
 - audience parity between commercial and public service radio broadcasters
 - financial parity between commercial and public service radio broadcasters
 - sources and amount of PSM funding (licence fee income, ad income, other income), and
 - percent of GDP per capita required for an individual to obtain

TV reception radio reception one newspaper subscription one magazine subscription internet service.

5.3.3.2 Media Genres (and Functions)

Threats to media genres and functions include: (4) *lack of/under-representation of/dominance of some functions,* or (5) *genres are missing.* Economic indicators of these threats are:









- proportion of news/public affairs, education, and entertainment programming on television
- proportion of news/public affairs, education, and entertainment programming on radio
- number of TV/Radio/Satellite/ADSL channels dedicated to news/public affairs, education and entertainment, and
- number of magazines dedicated to news/public affairs, education and entertainment.

5.3.4 Economic Indicators for the Risk Domain 'Political Pluralism in the Media'

Threats to the political pluralism dimension are: (6) *unilateral influence of media by one political grouping* (either the governing party or another party), *insufficient representation of certain political/ideological groups in society*, and *insufficient representation of minorities with a political interest* at a given moment in time.¹⁰⁵

Unilateral influence

This threat alludes to the influence that one political grouping may exercise on the media by controlling licences, and therefore restricting market entry, and/or by owning media, and therefore influencing society and the behaviour of other counteracting parties which do not own or have an affiliation to media. Indicators of this threat are:

- structural control of licensing, and
- parity of political affiliation by private media to representation in parliament (where
 media have an affiliation with a party or are aligned with one party, are the
 percentages of affiliated media equivalent to party representation or is there an
 imbalance that may affect party support in the future).

5.3.5 Economic Indicators for the Risk Domain 'Cultural Pluralism in the Media'

Threats to the cultural pluralism dimension include: (7) *insufficient representation of certain cultural, religious, linguistic, and ethnical groups in society*, including groups based on gender, age, and disabilities, ¹⁰⁶ and (8) *threat to national cultural identity* (which includes concerns over domestic, EU production, and foreign production).

7. Insufficient representation of certain groups

A comparison between the amount of domestic media and media dedicated to minorities of any kind (cultural, religious, linguistic, and ethnical) provides an indication of whether culture related minorities are sufficiently represented in the media or, if on the contrary, this condition is threatened. Content analysis in the context of the socio-demographic indicators accounts

Although some data are available for some larger minority groups, much data is not available about the sizes of other groups of individuals and corresponding data about media devoted to them, addressing them, or representing them is not typically available in data from domestic statistical sources. This study must therefore address minority groups using only the larger aggregate groups or statistical divisions. Assessment of these other groups would need to be made as social indicators, probably through content analysis — a non-economic measure.



CE U

¹⁰⁵ The challenges of insufficient representation of groups and minorities are not being addressed in the economic indicators but are addressed in the social indicators report because they cannot be assessed by economic measures.





for attention paid to minorities and their viewpoints. For the purposes of the economic indicators the following structural economic measures are assessed:

- number of domestic TV/cable/satellite/ADSL channels
- number of domestic radio channels
- number of domestic newspapers
- number of domestic magazines
- number of domestic book publishing companies
- number of domestic web sites
- number of radio and TV/cable/satellite/ADSL stations devoted to minorities
- number of minority oriented newspapers
- number of minority oriented magazines
- ratio of number of programmes dedicated to minorities compared to the total number of programmes on television
- ratio of number of programmes dedicated to minorities compared to the total number of programmes on radio
- ratio of number of magazines dedicated to minorities compared to the total number of magazines
- financing of minority media (parity of financial support compared to the minority population size)
- financing of linguistic media (parity of financial support compared to the linguistic population size)
- subsidies per capita for minority, linguistic media, and
- subsidies of cost of media acquisition for low income groups

8. Threat to national cultural identity

Comparing the amount of foreign and domestic media production and distribution networks provides a basis on which a threat to national cultural identity may be identified, and therefore a threat to pluralism. Following indicators could be applied:

- subsidies of cost of media acquisition for low income groups
- percentage of foreign produced TV programming (non-EU and EU)
- number of external TV/cable/satellite/ADSL channels available
- ratio of audience share for external to audience share for national TV/cable/satellite/ADSL channels









- number of external terrestrial¹⁰⁷ radio channels available
- ratio of audience share for external to audience share for national radio channels
- EU and national subsidies to national TV and radio production (both by national broadcasters and independent production companies)
- ratio of EU/nationally subsidised TV/radio production to total EU/national TV/radio production
- EU and national subsidies to domestic news agencies, and
- ratio of domestic subsidised news agencies to total EU/national news agencies.

5.3.6 Economic Indicators for the Risk Domain 'Geographical Pluralism in the Media'

Threats to the geographical pluralism dimension are: (9) lack or under representation of various national geographic areas and/or local communities.

9. Lack or under representation of various national geographic areas and/or local communities

Comparing the amount of existing regional/local media to the amount of national media provides a basis on which a threat to geographical diversity, and therefore pluralism, may be identified.

Following indicators will be assessed:

- number of regional/local TV, radio channels
- number of regional/local newspapers
- ratio of regional and local newspapers to national newspapers
- ratio of regional and local TV and radio channels to national TV and radio channels
- HHI based on regional channels/newspapers available in the region, divided by total number of channels/newspapers available in the region
- ratio of the number of cities with TV and radio stations to the total number of cities
- ratio of the number of cities with newspapers to the total number of cities, and
- parity of financing of regional/local TV, radio, and newspapers relative to population size.

¹⁰⁷ Where there is a registry of channels available for cable, satellite and ADSL radio stations they can be included. As to the Internet radio, data are basically not available because it is used only at very local level. Therefore it is not further considered.



CE U





5.3.7 Data Sources

The data needed to calculate the above indicators, and therefore to measure pluralism, may be obtained from four major types of sources: 1) National Governmental Sources, 2) International Governmental Sources, 3) Industry Associations, and 4) Other Organisations.

The first type of sources may include:

- National regulatory authorities (broadcasting data)
- The Ministry of Communication (subsidies, content data, proportions)
- National Statistic Agencies (GDP, turnover)
- Labour Office, Ministry of Labour (employment)
- National broadcasting units

International governmental sources may include:

- International Labour Organization (for employment)
- European Audiovisual Observatory
- Eurostat
- European Broadcasting Union, http://www.ebu.ch/

Industry associations may include:

- World Association of Newspapers, World Press Trends 2007
- Newspaper Publishers Associations IFRA and INMA
- Television Broadcasters Associations
- Book Publishing Association
 http://epp.eurostat.ec.europa.eu/portal/page?_pageid=1090,30070682,1090_330765

 76& dad=portal& schema=PORTAL

Other organisations may include:

- World Advertising Research Centre Ltd, World Advertising Trends 2007.
- Informa UK Limited, Television International Source Book, Television Business International Yearbook, West European TV Book
- European Journalism Centre, http://www.ejc.net/ejc/









6 RISK-BASED FRAMEWORK

6.1 Introduction

A comparative analysis of the academic literature concerned with theoretical approaches and methods of risk-monitoring in the media, has indicated that risks in this sector diverge substantially from risks in industries such as finance, health, and social security.

At the same time, the academic literature on risk management represents different viewpoints, putting emphasis either on the monitoring of evolutions of risks (which have grown in volume in contemporary societies; Beck et al), or on the monitoring of the impact of risks (as not the risks in society have grown in volume and variety, but societal awareness of societal risks; Rothstein et al).

This implies that a simple extrapolation of any of the existing risk models for companies to societal and institutional problems can not be a valid solution, and only offers possible techniques on how to identify risks, how to assess risks, how to manage risks.

6.2 Scope of the Risk-Based Framework

The aim of the study was to develop a risk-based approach for the measurement and evaluation of media pluralism in the EU Member States, based on a methodology for risk assessment, in order to identify, measure and/or evaluate in an objective way the trends and developments in the media sector and to define priorities and actions for protecting, and where applicable, promoting media pluralism.

Consequently, the focus of the framework must be on its 'signalling' function.

It should provide a snapshot of a situation at a given moment in time, not solve threats within a given timeframe.

The instrument has to be a monitoring tool inspired by techniques used in risk-based regulation; these are normally deployed in a collective process to create 'standards' of acceptable risks where necessary and appropriate, in a participative way, with all relevant stakeholders involved.

The instrument should enable policy makers to strike a balance between a forward-looking approach, which should be translated in the attention for more 'modern' indicators (relating to new media, technologies, distribution platforms...) and indicators that are derived from the traditional, fundamental safeguards for constitutional rights, such as freedom of speech and the legacy regulatory frameworks for radio and television.

Also the fact that each Member State has a different 'risk-appetite' and that the level of 'risk-appetite' cannot be prescribed, must be taken into account. A nation's risk appetite should be subject to democratic scrutiny.









6.3 Terminology for the Risk-Based Framework

RISK: The combination of the probability of an event occurring and the possible impact of that event (positive or negative).

RISK IDENTIFICATION: Clear description of risks related to the context of media pluralism within the EU Member States.

RISK ASSESSMENT: Systematic process based on predetermined risk criteria, judgment, sector experience and common sense to determine the probability (high, moderate or low) that an event will occur and the possible impact (high, moderate or low) if this event occurs. Risk assessment is the identification and analysis of risks to the achievement of objectives. It forms a basis for determining how risks should be managed.

Risk assessment is not a one-time activity, but is a continuous and iterative interplay of actions. The objective of assessing risks is to identify which events are important enough and significant enough to be the focus of management attention.

Uncertainty of potential events needs to be evaluated from the perspectives of likelihood and impact. Likelihood represents the possibility that an event will occur in a given period of time, whilst impact represents the scale of the effect that the event will have on the entity's ability to achieve its objectives.

RISK MANAGEMENT: Identification of actions and measures in order to prevent particular risks from occurring and to limit or prevent their consequences if they occur.

Companies as well as governments face uncertainty and the challenge for management is to determine how much uncertainty to accept as it strives to obtain best value for all stakeholders.

The objective of risk management is to effectively reduce uncertainty related to a threat and its associated risk and opportunity, enhancing the capacity to deliver services more efficiently and economically, and to target them whilst taking into account predefined values (such as equity and justice, etc.).

In order to realise this objective, risk management needs to be a structured approach and includes a sequence of activities such as risk assessment, and the development of strategies in order to manage risks and to mitigate risks.

Ways to address identified risks (risk responses or strategies) include risk transfer, risk treatment, terminating activities and tolerating the risk:

- Transfer the risk: reduce the risk likelihood or impact by transferring or otherwise sharing a portion of the risk. This might be done by conventional insurance or by paying a third party to take the risk in another way. However, most risks will not be fully transferable.
- Avoid the risk: terminate or exit the activities giving rise to the risk (prevention strategies).
- Mitigate or reduce the negative impact of the risk: the greatest number of risks will be addressed in this way. Action is taken to reduce the risk likelihood or impact or both (mitigation strategies).
- Tolerate or accept one, some or all of the consequences of a risk: no action is taken to mitigate risk likelihood or impact. This response suggests that no cost effective









response was identified that would reduce the impact and likelihood to an acceptable level or that the inherent risk is already within risk tolerances (coping strategies).

INDICATOR: A unit of measurement that provides relevant information to compare, to judge and evaluate data. In this risk based framework, indicators highlight trouble zones where actions or measures need to be taken.

SMART: Abbreviation of Specific, Measurable, Achievable/Attainable, Result-oriented and Time-bound. These are commonly accepted criteria for the evaluation of indicators: 108

S: Specific: the indicator has a sufficiently precise meaning, and a clear and direct link with media pluralism;

M: Measurable: the indicator can be expressed in quantitative or qualitative scores (no ambiguity on what is being measured);

A: Achievable/Attainable: data is available or it is technically possible to obtain data within a reasonable time frame and at a reasonable cost;

R: Result-oriented: it is feasible to define reliable border values; there is general agreement over interpretation of results.

T: Time-bound: data can be collected frequently enough to inform the progress and influence the decisions. (It has been decided to leave aside this criterion as the MPM is supposed to measure the status of media pluralism at a given moment in time).

RISK PROFILE: The final result after scoring the indicators, within one risk domain. This risk profile highlights the trouble-, follow up- and safe-zones.

RISK APPETITE: The whole point of risk management is to find a way of keeping risk at a level with which a company or a community is comfortable. This level is called the 'risk appetite'. It is a guidepost in setting strategy and assessing the relative importance of objectives. Effectively risk appetite is the level of risk an entity is prepared to accept in providing value (in the form of public services) to stakeholders. Risk appetite is the willingness to accept or tolerate risk, the amount of risk on a broad level that an entity is willing to accept in seeking to achieve its objectives.

See, for instance, http://www.unescobkk.org/index.php?id=2655 for more information on using and developing indicators in relation to the cultural diversity programming lens.



CE U





6.4 Methodology for Developing the Risk-Based Framework

The following paragraphs describe the specific terminology used in risk management and the methodology that was followed to integrate the legal, socio-demographic and economic indicators developed during the first phase of the study into a risk-based framework. General information about the MPM and detailed instructions on how to use it in practice are included in the User Guide (Annex I), and will thus not be repeated here.

6.4.1 Background

The methodology used to develop the MPM has been inspired by the COSO 'Internal Control – Integrated Framework'. COSO, the Committee of Sponsoring Organizations of the Treadway Commission, is an internationally recognised private-sector initiative for providing guidance on critical aspects of organisational governance, business ethics, internal control, enterprise risk management, fraud, and financial reporting. The Committee has developed guidelines on how to perform risk management and risk monitoring. This methodology is widely acknowledged at international level as a solid enterprise-oriented model.

Information & Communication Control Activity Risk Assessment Control Environment CONTROLS

COSO-model for Internal Control

¹⁰⁹ See, in particular, the *Internal Control – Integrated Framework* from 1992 and the *Enterprise Risk Management – Integrated Framework* from 2004; more details available from http://www.coso.org/IC-IntegratedFramework-summary.htm and http://www.coso.org/ERM-IntegratedFramework.htm.







6.4.2 The Link Between the COSO-Basic Framework and the Media Pluralism Monitor

6.4.2.1 The Control Environment

The control environment contains the basic principles for media pluralism within the EU Member States.

These basic principles have been translated into a *basic* risk domain – taking into account risks concerning basic rights such as freedom of speech and freedom of information – and five *specific* risk domains covering the following dimensions of media pluralism:

- 1. pluralism of ownership and control
- 2. pluralism of media types and genres
- 3. political pluralism
- 4. cultural pluralism
- 5. geographical pluralism

The control environment in the MPM offers only a conceptual framework to categorise the legal, economical and socio-demographic indicators, without defining actual and precise goals for media pluralism. This is considered the responsibility of individual Member States who may rely on guidelines adopted by the Council of Europe for this purpose. It was not the aim of this study to define harmonised goals in the area of media pluralism.

6.4.2.2 Risk Assessment

Risk assessment is a method to produce an inventory of risks which can threaten the Member States' objectives relating to media pluralism. It involves a systematic process based on predetermined risk criteria, professional judgment and experience to determine the probability that an adverse condition will occur. It results in an overview of inherent risks to media pluralism. An inherent risk is a risk which is common in the control environment.

The method of risk assessment was used in the preparatory steps for building the MPM.

6.4.2.3 Control Activities

Following the risk analysis conducted on the basis of the MPM, a Member State will have to determine which specific measures it needs to take in order to 'control' the identified risks. Control activities always need to be further assessed by comparing the consequences of the risk and the actual cost of the measures.

Because each Member State has or will have its own set of objectives and implementation approach, there will be differences in risk responses and related control activities. Even if two Member States had the same objectives and made similar decisions on how they should be achieved, the resulting control activities can be different, since they may have a different view on risk appetites and risk tolerances.

In the context of risk management, all control procedures can be fitted into four broad categories:

Preventive controls are designed to limit the possibility of a risk maturing and an
undesirable outcome being realised. The greater the impact of the risk on the ability
to achieve the entity's objectives, the more important it becomes to implement
appropriate preventive controls.









- **Directive controls** are designed to ensure that a particular outcome is achieved. These are especially important when it is critical that an undesirable event (such as a security breach) is avoided, so this type of controls is often used to support the achievement of compliance objectives.
- Detective controls are designed to identify whether undesirable outcomes have occurred 'after the event'. However, the presence of appropriate detective controls can also mitigate the risk of undesirable outcomes occurring by creating a deterrence effect.
- Corrective controls are designed to correct undesirable outcomes that have been produced. They could also act as a contingency to achieve some recovery either of funds or serviceability against loss or damage.

The following options present themselves:

- exclude the occurrence of the risk by taking the full set of necessary measures at any
 cost in order to limit the possibility of a risk maturing and an undesirable outcome
 being produced;
- minimise or avoid the occurrence of the risk by taking only those necessary measures that can be realised at a reasonable cost;
- divide or mitigate the consequences of the risk by taking some measures at a reasonable cost or shared cost;
- accept the occurrence of the risk by taking no or insufficient measures.

Determining detailed and precise control activities was not part of this study; hence they have not been elaborated in the User Guide. The results of the risk measurement carried out on the basis of the MPM will give the user some first, general ideas on the measures to be taken. The precise scope of the remedies to be adopted will, however, depend on Member States' past policy choices, priorities, available resources and, in particular, its appetite for risk (or risk aversion). The MPM should be seen as a radar, signalling the problematic areas where control activities or remedies are advisable (orange zones) or needed (red zones).

6.4.2.4 Information and Communication

The MPM gives EU Member States the possibility to launch a broad discussion or dialogue about media pluralism on the basis of the results produced. In this sense, the MPM can be considered an instrument to enhance *information and communication* on media pluralism within the Member States.

The MPM can also improve transparency at the EU level: being an objective measurement tool using identical indicators and methodologies for all Member States, it allows comparison across Member States (see below), enables regular monitoring to trace developments, and contributes to an open-minded and more objective debate on media pluralism.

Such debate requires effective consultation and feedback mechanisms that engage various stakeholders and give them an opportunity to comment on results and proposed solutions. This also entails the duty for the monitoring body to motivate and explain draft decisions or proposed solutions.

The duty of the monitoring body to account for its actions is reflected in its duty to explain and inform about its enforcement policy, in the accuracy and timeliness of using its legal powers and in the possibility of objection and appeal by stakeholders against decisions.









Ideally, the monitoring body shall be held accountable to the democratically elected powers (Parliament, government), to media stakeholders and – under the form of annual reports and media publications – to interested organisations and citizens.

6.4.2.5 Monitoring

The MPM offers a *monitoring* device. The monitoring can be accomplished through ongoing monitoring activities, separate evaluations or a combination of the two.

The results of the measurement of the indicators give the Member State (or another user) a clear view of the problem areas where actions and measures need to be taken and/or a follow-up is necessary. Based on the results of the exercise, a detailed plan of actions can be devised and implemented, considering the costs of the measures in comparison with the probability that a risk occurs and its possible impact.

Moreover, it will be possible to compare data with other Member States and develop benchmarks and/or best practices. If the measurement is carried out at regular intervals (for instance, on an annual or biennial basis), the Member State can obtain a clearer view of trends and developments concerning media pluralism.

The objectives of the risk management and the risk monitoring may change over time. The portfolio of risks faced and their relative importance is also likely to change over time. Also the evaluations of the effectiveness of the risk management will vary in scope and frequency, depending on the significance of groups of risks and the importance of risk responses and related controls in managing those risks.

Risk responses that were once effective may become irrelevant and control activities may become less effective. Therefore the Member State needs to constantly monitor the effectiveness of its risk management system in order to determine whether it is still appropriate and effective.

If Member States would decide to actively deploy the MPM as a working instrument, the following recommendations apply:

- The allocation of the media monitoring task to a specific body should have a legal basis of its own, providing details on the scope, frequency, conditions and tools for the monitoring. This facilitates the implementation of the monitoring and the delivery of information.
- The monitoring body should be independent from state authorities and media companies. The monitoring body has to be an independent and impartial arbitrator. Existing media regulatory authorities seem to be well placed to carry out this task, and may benefit from collaboration with other stakeholders, such as telecommunications regulators, competition authorities, NGOs, academic experts, etc.
- Monitoring should be combined with research, in particular into content analysis, methodologies for the assessment of effective implementation of regulation, and the impact of economic and technological developments.
- The methods and results of media monitoring should be transparent, for instance, through online publication.



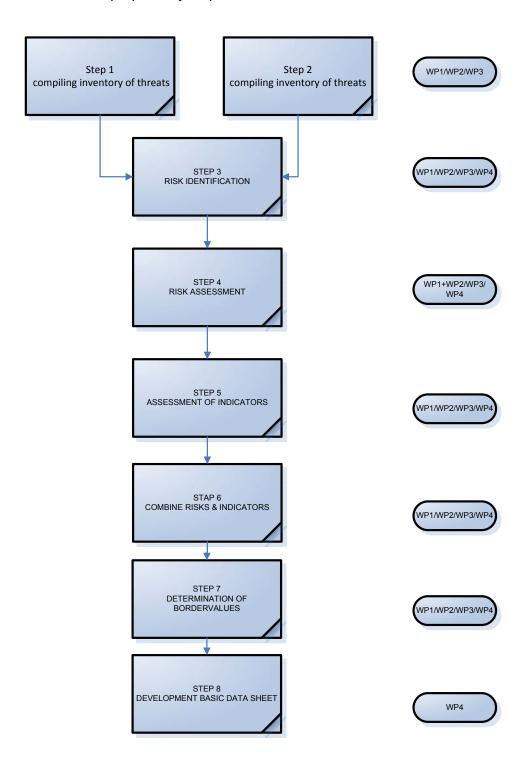






6.4.3 Preparatory Steps

Schematic overview of preparatory steps:











6.4.3.1 Step 1: Compiling the Inventory of Threats

In the first phase of the Study, each research team listed possible threats to media pluralism within each respective discipline (legal/regulatory, economic, socio-demographic factors). These threats, identified and itemized in the first phase of the study, were used as a starting point for developing the final risk inventory for media pluralism in the EU (step 3: risk identification).

The research team noticed that similar threats were recurrent throughout the work packages, but were sometimes formulated or described differently, or covered closely related issues. Hence, step 3 below was used to eliminate overlaps between risks and ensure consistency among formulations.

6.4.3.2 Step 2: Compiling the Inventory of Indicators

The different teams developed within their respective work package three separate inventories of legal, socio-demographic and economic indicators during the first phase of the study. The following assumptions had to be taken into account:

- Indicators must be diagnostic tools, not commandments;
- Indicators should allow quantitative measurements whenever possible;
- Indicators should be identified so that they address one key issue at a time, so that they can be properly assessed;
- All indicators should have equal weight, in order to avoid endless discussions on the hierarchy of indicators (Which ones should count more than others? And for how much more?) and to ensure comparability of the results throughout the EU;
- The selection process of the indicators should pay attention to the practical implications of cost and time for collecting measurement data.
- Indicators would have to pass the SMART-test.

A general inventory compiling the three sets of indicators was drafted as a starting point for the task in step 5: assessment of indicators.

6.4.3.3 Step 3: Risk Identification

On the basis of a general inventory of risks derived from threats that were mentioned in the First Interim Report (within each of the three work packages dealing with indicators), the research team identified similarities and overlaps in the formulated risks.

Through intense group discussions and based on the knowledge, experience and common sense of the team members, the 75 threats originally identified within the individual work packages were reformulated in a consistent and non-duplicative way. Threats identified in the First Interim Report were sometimes merged into a single risk; other threats were separated into two risks.

The result of this exercise was a detailed inventory of 43 risks to media pluralism in the selected risk domains and areas. A schematic overview of these risks is included below, in section 6.4.3.4 and can also be found in the sheet 'General Report' in the MPM (see Chapter 5.1.2 of the User Guide).¹¹⁰

¹¹⁰ It should be noted that, notwithstanding efforts to take into account all relevant risks, it cannot be excluded that so-called 'black swan' risks (risks which are rare and hard to predict, hence have a very low probability, but which have a very high impact, beyond the realm of normal expectations) have



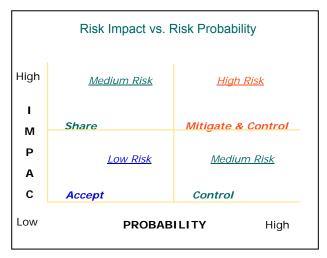
CE U





6.4.3.4 Step 4: Risk Assessment

Risk identification is normally followed by a risk assessment exercise. This encompasses the filtering out of irrelevant risks from the relevant risks. A risk is usually considered as relevant if it combines significant probability of occurrence with a significant impact. In accordance with the following scheme, risks that fall into the 'high' or 'medium' zones are commonly considered as relevant risks.



Once risks have been assessed, the risk priorities should emerge. If the risk exposure is unacceptable given the risk appetite, the risk should be classified as a high risk. The high risks should be given regular attention at the highest level. Risk priorities will change over time as the objectives changes, the risk environment changes and when high risks are addressed.

However, the method followed to develop the MPM deviates from the COSO framework, in that the risk assessment was only carried out at a very high level: when the research team could conclude on the basis of 'experience' – drawing from academic literature, the existence of regulatory safeguards and/or policy discourse – that a specific situation was widely accepted as a risk for media pluralism *today*, it was considered as a current risk and included in the MPM.

This explains why certain risks in the MPM might be considered as relevant by some users already today, while others might still consider them as emerging risks, likely to assume relevance only in the short to medium term (see Subchapter 6.6 below, for more information on emerging and future risks).

A detailed risk assessment taking into account the probability and impact of risks can only be done in a meaningful way when looking at the national characteristics of the Member State concerned. Depending on the profile of the country (size and wealth of the market, percentage of minorities, primary means of radio and television distribution, etc.), the probability and occurrence of a risk will vary. To enable individual users of the MPM to carry out a risk assessment for their respective country, the research team initially suggested to include an *ex ante* relevance test in the MPM. This option was in the end abandoned mainly to ensure comparability between Member States (see Subchapter 4.4.5 above).

Hence, the result of step 4 is identical to the outcome of step 3: the inventory of risks.

been overlooked. There will always be events that are simply without precedent, and thus cannot be predicted through logical deduction or historical analysis.

¹¹¹ This impact can be of a strategic, operational or financial nature (or a combination thereof).









INVENTORY OF RISKS

	RISK							
	Basic Domain							
B1	Freedom of speech and related rights and freedoms are not sufficiently protected							
B2	Insufficiently independent supervision in media sector							
В3	Insufficient media (including digital) literacy							
	Pluralism of Media Ownership & Control							
01	High ownership concentration in terrestrial television							
02	High ownership concentration in radio							
O3	High ownership concentration in newspapers							
04	High ownership concentration in Cable/Sat/ADSL/TV							
O5	High ownership concentration in magazines							
06	High ownership concentration in internet content provision							
07	High ownership concentration in book publishing							
08	High concentration of cross-media ownership							
09	High vertical concentration							
O10	Lack of transparency in ownership structures Pluralism of Media Types & Genres							
T1	Lack of/under-representation of/dominance of media types							
T2	Lack of/under-representation of/dominance of media genres							
T3	Lack of sufficient market resources to support range of media							
T4	Lack of sufficient resources to support public service media							
T5	Insufficient engagement of PSM in new media							
T6	Insufficient attention paid to public participation							
	Political Pluralism in the Media							
P1	Political bias in the media							
P2	Political bias in the media during election periods campaigns							
P3	Excessive politicisation of media ownership/control							
P4	Insufficient editorial independence							
P5	Insufficient independence of PSM							
P6	Insufficient pluralism of news agencies							
P7	Insufficient pluralism of distribution systems							
P8	Insufficient citizen activity and political impact in online media Cultural Pluralism in the Media							
C1	Insufficient media representation of European cultures							
C2	Insufficient media representation of national culture							
C3	Insufficient proportion of independent production							
C4	Insufficient proportion of in-house production							
C5	Insufficient representation of world cultures							
C6	Insufficient representation of the various cultural and social groups in mainstream media content and services							
C7	Insufficient representation of the various cultural and social groups in PSM							
C8	Insufficient system of minority and community media							
С9	Insufficient representation of different cultural and social groups in HR in the media sector							
C10	Limited accessibility by disabled people							
	Geographic Pluralism in the Media							
G1	High centralisation of the national media system							
G2	Insufficient system of regional and local media							
G3	Insufficient representation of regional and local communities in media content and services							
G4	Insufficient representation of regional and local communities in HR in the media sector							
G5	Dominance of a limited number of information sources for local issues							
G6	Insufficient access to media and distribution systems due to geographic factors							





icri

Independent Study on "Indicators for Media Pluralism in the Member States – Towards a Risk-Based Approach"



6.4.3.5 Step 5: Assessment of Indicators

On the basis of the general inventory (compiling the three separate inventories of legal, socio-demographic and economic indicators; see above), each individual indicator was subjected to the SMART-test. The SMART-methodology was applied to determine whether the indicators could be considered as 'first tier' indicators (which would be included in the MPM) or merely as 'second tier' indicators (which are described in the present Report, below, 6.5, and may in some instances serve as potential future indicators).

From the original set of 259 indicators, only 166 qualified as first tier indicators. The remaining indicators were either omitted (because of overlap with other indicators), or moved to the list of second tier indicators, because they were not considered as SMAR(T)-conforming. For the majority of the second tier indicators this was due to the fact that the cost of measurement was found to be too high (as a result of very complex methodology of measurement or lack of data). This assessment was done, in a first phase by the key experts of work packages 1, 2 and 3 under the coordination of work package 4, and the outcome was tested, in a second phase, by the whole research team.

During this assessment the research team found that identical (or very similar) indicators were recurrent within the three work packages. To avoid duplication, it was decided that such indicators would only be listed once in the global set of indicators (and if they were very closely related would be merged and reformulated).

6.4.3.6 Step 6: Combining Risks and Indicators

In step 6 (in practice performed simultaneously with step 5), all indicators identified as first tier indicators (see step 5 above) have been connected with one of the risks included in the inventory (see steps 3 and 4 above). Every indicator was linked to one risk only (to avoid double measurements, which would blur results). For each risk, at least one first tier indicator was identified (although most risks have been combined with a cluster of economic, sociodemographic and legal indicators).

The following table contains an overview of the risks and corresponding indicators that have been integrated into the MPM, listing the following information for every indicator:

- **Number**: Number of the line where the indicator is listed in the 'basic data sheet' (see step 8 below).
- **ID**: Unique ID-number for the indicator, consisting of the combination of a letter (referring to the risk domain) and two numbers, the first of which refers to the *risk number* (within the risk domain) and the second to the *indicator number* (within that risk); for example P1.1 refers to the first indicator for the first risk within the risk domain 'political pluralism in the media'; C4.5 refers to the fifth indicator for the fourth risk within the risk domain of 'cultural pluralism within the media'. This numbering reflects to some degree the order of priority that the research team has attached to the various risks and indicators, but does <u>not</u> represent a firm hierarchy.
- **Type**: Type of indicator, which can be legal (L), socio-demographic (S) or economic (F)
- (Risk) Area: Supply (S), distribution (D), use (U).
- **Key indicator**: Description of the indicator.







OVERVIEW OF FIRST TIER INDICATORS

N°	ID	RISK	TYPE INDIC ATOR	AREA	KEY INDICATOR
1	B1.1	B1 Freedom of speech and related rights and freedoms are not sufficiently protected	L	S	Regulatory safeguards for freedom of expression
2	B1.2	B1 Freedom of speech and related rights and freedoms are not sufficiently protected	L	S	Regulatory safeguards for right to information
3	B1.3	B1 Freedom of speech and related rights and freedoms are not sufficiently protected	L	S	Recognition of media pluralism as intrinsic part of media freedoms and/or as policy objective of media legislation and/or regulation
4	B1.4	B1 Freedom of speech and related rights and freedoms are not sufficiently protected	L	S	Regulatory safeguards for journalistic practice
5	B1.5	B1 Freedom of speech and related rights and freedoms are not sufficiently protected	L	S	Regulatory safeguards for the protection of journalistic sources
6	B1.6	B1 Freedom of speech and related rights and freedoms are not sufficiently protected	L	S	Regulatory safeguards for journalists' access to events for news reporting
7	B2.1	B2 Insufficiently independent supervision in media sector	L	S	Regulatory safeguards for the independence and efficiency of the media authority (authorities)
8	B2.2	B2 Insufficiently independent supervision in media sector	L	S	Regulatory safeguards for the independence and efficiency of a self-regulatory body in the press sector
9	B2.3	B2 Insufficiently independent supervision in media sector	L	S	Regulatory safeguards for the independence and efficiency of the competition authority
10	B2.4	B2 Insufficiently independent supervision in media sector	L	S	Regulatory safeguards for the independence and efficiency of the telecommunications authority
11	B3.1	B3 Insufficient media (including digital) literacy	L	U	Policies and support measures for media literacy (or digital literacy in particular) among different groups of population









N°	ID	RISK	TYPE INDIC ATOR	AREA	KEY INDICATOR
12	C1.1	C1 Insufficient media representation of European cultures	S	S	Proportion of European works in television broadcasting (linear AVMS)
13	C1.2	C1 Insufficient media representation of European cultures	L	S	Regulatory safeguards for European works in television broadcasting (linear AVMS)
14	C1.3	C1 Insufficient media representation of European cultures	s	S	Proportion of European works in non-linear AVMS
15	C1.4	C1 Insufficient media representation of European cultures	L	S	Regulatory safeguards for European works in non-linear AVMS
16	C1.5	C1 Insufficient media representation of European cultures	s	S	Regulatory safeguards for European works in non-linear AVMS Proportion of non-domestic European works in television broadcasting (linear AVMS)
17	C1.6	C1 Insufficient media representation of European cultures	s	S	Proportion of non-domestic European works in top TV programmes in linear AVMS
18	C1.7	C1 Insufficient media representation of European cultures	s	S	Proportion of TV coverage focusing on non-domestic European issues in TV news on linear AVMS
19	C1.8	C1 Insufficient media representation of European cultures	S	S	Proportion of coverage focusing on non-domestic European issues in quality daily newspapers
20	C2.1	C2 Insufficient media representation of national culture	s	S	Proportion of national works in television broadcasting (linear AVMS)
21	C2.2	C2 Insufficient media representation of national culture	S	S	Proportion of national works in top TV programmes in linear AVMS









N°	ID	RISK	TYPE INDIC ATOR	AREA	KEY INDICATOR
22	C2.3	C2 Insufficient media representation of national culture	L	S	Regulatory safeguards for national works in television broadcasting
23	C2.4	C2 Insufficient media representation of national culture	L	S	Regulatory safeguards for national music in radio broadcasting
24	C2.5	C2 Insufficient media representation of national culture	L	S	Policies and support measures for the promotion of national works apart from general PSM funding)
25	C3.1	C3 Insufficient proportion of independent production	S	S	Proportion of European works by independent producers in television broadcasting (linear AVMS)
26	C3.2	C3 Insufficient proportion of independent production	S	S	Proportion of European works by independent producers among top TV programmes in linear AVMS
27	C3.3	C3 Insufficient proportion of independent production	L	S	Regulatory safeguards for European works by independent producers in television broadcasting (linear AVMS)
28	C4.1	C4 Insufficient proportion of in- house production	S	S	Proportion of in-house production in television broadcasting (linear AVMS)
29	C4.2	C4 Insufficient proportion of in- house production	s	S	Proportion of in-house production in top 10 TV programmes in linear AVMS
30	C5.1	C5 Insufficient representation of world cultures	s	S	Proportion of non-European and non-US production in television broadcasting (linear AVMS)
31	C5.2	C5 Insufficient representation of world cultures	S	S	Proportion of TV coverage focusing on non-European and non-US regions in TV news on linear AVMS
32	C5.3	C5 Insufficient representation of world cultures	s	S	Proportion of coverage focusing on non-European and non-US regions in quality daily newspapers
33	C6.1	C6 Insufficient representation of the various cultural and social groups in mainstream media content and services	S	S	Proportion of actors representing different cultural and social groups in selected national newspapers, TV, radio programmes and internet services (news contents).









N°	ID	RISK	TYPE INDIC ATOR	AREA	KEY INDICATOR
34	C6.2	C6 Insufficient representation of the various cultural and social groups in mainstream media content and services	S	S	Representation of minorities on the TV screen and in news rooms
35	C6.3	C6 Insufficient representation of the various cultural and social groups in mainstream media content and services	L	S	Policies and support measures for the promotion of cultural diversity in media (apart from general PSM funding)
36	C7.1	C7 Insufficient representation of the various cultural and social groups in PSM	S	S	Availability and proportion of programming provided for cultural and social minority groups on PSM channels and services
37	C7.2	C7 Insufficient representation of the various cultural and social groups in PSM	S	S	Availability of media content in minority languages on PSM channels and services
38	C7.3	C7 Insufficient representation of the various cultural and social groups in PSM	L	S	Regulatory safeguards for access to airtime on PSM by the various cultural and social groups
39	C8.1	C8 Insufficient system of minority and community media	E	S	Ratio of terrestrial TV channels dedicated to ethnic/linguistic/national minorities to total number of domestic terrestrial TV channels
40	C8.2	C8 Insufficient system of minority and community media	Е	S	Ratio of TV/Cable/Sat/ADSL television channels dedicated to ethnic/linguistic/national minorities to total number of domestic TV/Cable/Sat/ADSL television channels
41	C8.3	C8 Insufficient system of minority and community media	E	S	Ratio of radio channels dedicated to ethnic/linguistic/national minorities to total number of domestic radio channels
42	C8.4	C8 Insufficient system of minority and community media	Е	S	Ratio of newspapers dedicated to ethnic/linguistic/national minorities to total number of domestic newspapers
43	C8.5	C8 Insufficient system of minority and community media	E	S	Ratio of number of magazines dedicated to ethnic/linguistic/national minorities compared to total number of domestic magazines









N°	ID	RISK	TYPE INDIC ATOR	AREA	KEY INDICATOR			
44	C8.6	C8 Insufficient system of minority and community media	E	S	Parity of financing of secondary linguistic media compared to population size			
45	C8.7	C8 Insufficient system of minority and community media	S	D	Number, estimated reach and existence of (other) community media outlets serving different communities and minority groups			
46	C8.8	C8 Insufficient system of minority and community media	s	S	Sustainability of investment and proportion of subsidies in minority and community media			
47	C8.9	C8 Insufficient system of minority and community media	s	D	Access of minority and community media to networks and platforms			
48	C8.10	C8 Insufficient system of minority and community media	L	S	Regulatory safeguards for minority and community media			
49	C9.1	C9 Insufficient representation of different cultural and social groups in HR in the media sector	S	S	Proportion of journalists and media executives from different cultural and social groups (including ethnic/linguistic/national minorities, women and disabled people) in PSM			
50	C9.2	C9 Insufficient representation of different cultural and social groups in HR in the media sector	S	S	Availibility of diversity measures within media companies (such as a diversity officer, targetted training etc)			
51	C9.3	C9 Insufficient representation of different cultural and social groups in HR in the media sector	L	S	Regulatory safeguards for the representation of the various cultural and social groups in professional, management and board functions in private (commercial and/or non-profit) media			
52	C9.4	C9 Insufficient representation of different cultural and social groups in HR in the media sector	L	S	Regulatory safeguards for the representation of the various cultural and social groups in professional, management and board functions in PSM			
53	C9.5	C9 Insufficient representation of different cultural and social groups in HR in the media sector	L	S	Regulatory safeguards for the representation of the various cultural and social groups in media councils and/or other advisory bodies in the media sector			









N°	ID	RISK	TYPE INDIC ATOR	AREA	KEY INDICATOR		
54	C10.1	C10 Limited accessibility by disabled people	S	U	Availability of content and service applications for disabled people		
55	C10.2	C10 Limited accessibility by disabled people	L	U	Policies and support measures for enhanced access to media content and services by groups with special needs in society, like the elderly, disabled,		
56	G1.1	G1 High centralisation of the national media system	S	S	A relative strength of local/regional media (daily newspapers, TV channels, radio stations, news websites) in a particular media system		
57	G1.2	G1 High centralisation of the national media system	S	S	Proportion of regional metropolises (main city in a given region, province, land) with competing regional or local media (daily newspapers, TV channels, radio stations, news websites)		
58	G1.3	G1 High centralisation of the national media system	S	S	Combined ownership of regional/local media and national media outlets by the same company		
59	G1.4	G1 High centralisation of the national media system	E	S	Ratio of number of cities with TV and radio stations to total number of cities		
60	G1.5	G1 High centralisation of the national media system	E	S	Ratio of number of cities with newspapers to total number of cities		
61	G2.1	G2 Insufficient system of regional and local media	E	S	Proportion of regional and local television and radio broadcast channels to national broadcast channels		
62	G2.2	G2 Insufficient system of regional and local media	E	S	Proportion of regional and local newspapers to national newspapers		
63	G2.3	G2 Insufficient system of regional and local media	E	S	Herfindahl Herschman Index (HHI) based on regional channels/newspapers available in the region, divided by total number of channels/newspapers		
64	G2.4	G2 Insufficient system of regional and local media	Е	S	Parity of financing of regional and /local TV, radio and newspapers relative to population size		









N°	ID	RISK	TYPE INDIC ATOR	AREA	KEY INDICATOR			
65	G2.5	G2 Insufficient system of regional and local media	S	U	Estimated reach and audience share of regional and local media			
66	G2.6	G2 Insufficient system of regional and local media	S	D	Access of regional and local media to networks and platforms			
67	G2.7	G2 Insufficient system of regional and local media	S	S	Proportion of different types of media ownership of regional and local media			
68	G2.8	G2 Insufficient system of regional and local media	S	S	Level of investment in production of regional/local news in regional and local media			
69	G2.9	G2 Insufficient system of regional and local media	L	S	Regulatory safeguards for regional and local media			
70	G2.10	G2 Insufficient system of regional and local media	L	S	Policies and support measures for regional and local media			
71	G3.1	G3 Insufficient representation of regional and local communities in media content and services	S	S	Proportion of locally oriented and locally produced content			
72	G3.2	G3 Insufficient representation of regional and local communities in media content and services	L	S	Regulatory safeguards for locally oriented and locally produced content on PSM channels and services			
73	G4.1	G4 Insufficient representation of regional and local communities in HR in the media sector	S	S	Proportion of journalists and media executives based in local communities			
74	G4.2	G4 Insufficient representation of regional and local communities in HR in the media sector	L	S	Regulatory safeguards for the representation of regional and local communities in media councils and/or other advisory bodies in the media sector			









N°	ID	RISK	TYPE INDIC ATOR	AREA	KEY INDICATOR		
75	G5.1	G5 Dominance of a limited number of information sources for local issues	S	U	News source preferences of audiences for local issues (what is the primary source of information?)		
76	G6.1	G6 Insufficient access to media and distribution systems due to geographic factors	S	U	Number of people without access to PSM because of geographic obstacles		
77	G6.2	G6 Insufficient access to media and distribution systems due to geographic factors	L	D	Regulatory safeguards for universal coverage of PSM channels and services		
78	G6.3	G6 Insufficient access to media and distribution systems due to geographic factors	S	D	Availability of broadband networks in rural areas		
79	G6.4	G6 Insufficient access to media and distribution systems due to geographic factors	L	D	Policy measures to promote roll out of and access to broadband networks in remote and/or rural areas		
80	G6.5	G6 Insufficient access to media and distribution systems due to geographic factors	L	D	Policies and support measures for the distribution of newspapers in remote areas		
81	O1.1	O1 High ownership concentration in terrestrial television	E	S	Ownership concentration in terrestrial television (horizontal)		
82	O1.2	O1 High ownership concentration in terrestrial television	E	D	Audience concentration in terrestrial television		
83	O1.3	O1 High ownership concentration in terrestrial television	L	S	Regulatory safeguards against high concentration of ownership and/or control in television (horizontal)		
84	O2.1	O2 High ownership concentration in radio	E	S	Ownership concentration in radio (horizontal)		
85	O2.2	O2 High ownership concentration in radio	E	D	Audience concentration in radio		









N°	ID	RISK	TYPE INDIC ATOR	AREA	KEY INDICATOR
86	O2.3	O2 High ownership concentration in radio	L	s	Regulatory safeguards against high concentration of ownership and/or control in radio (horizontal)
87	O3.1	O3 High ownership concentration in newspapers	Е	S	Ownership concentration in newspapers (horizontal)
88	O3.2	O3 High ownership concentration in newspapers	Е	D	Readership concentration in newspapers
89	O3.3	O3 High ownership concentration in newspapers	L	s	Regulatory safeguards against high concentration of ownership and/or control in newspapers (horizontal)
90	O4.1	O4 High ownership concentration in Cable/Sat/ADSL/TV	Е	S	Ownership concentration in Cable/Sat/ADSL-TV (horizontal)
91	O4.2	O4 High ownership concentration in Cable/Sat/ADSL/TV	Е	D	Audience concentration in Cable/Sat/ADSL-TV
92	O4.3	O4 High ownership concentration in Cable/Sat/ADSL/TV	L	S	Regulatory safeguards against high concentration of ownership and/or control in Cable/Sat/ADSL-TV (horizontal)
93	O5.1	O5 High ownership concentration in magazines	Е	s	Ownership concentration in magazines (horizontal)
94	O5.2	O5 High ownership concentration in magazines	Е	D	Readership concentration in magazines
95	O5.3	O5 High ownership concentration in magazines	L	s	Regulatory safeguards against high concentration of ownership and/or control in magazines (horizontal)
96	O6.1	O6 High ownership concentration in internet content provision	E	S	Ownership concentration in internet content provision (horizontal)
97	O6.2	O6 High ownership concentration in internet content provision	Е	D	Readership concentration in internet content provision









N°	ID	RISK	TYPE INDIC ATOR	AREA	KEY INDICATOR					
98	O6.3	O6 High ownership concentration in internet content provision	L	S	Regulatory safeguards against high concentration of ownership and/or control in internet content provision (horizontal)					
99	07.1	O7 High ownership concentration in book publishing	E	S	Ownership concentration in book publishing (horizontal)					
100	07.2	O7 High ownership concentration in book publishing	E	D	Readership concentration in book publishing					
101	O7.3	O7 High ownership concentration in book publishing	L	S	Regulatory safeguards against high concentration of ownership and/or control in book publishing (horizontal)					
102	O8.1	O8 High concentration of cross- media ownership	E	S	Number of sectors in which top 8 firms/owners are active					
103	O8.2	O8 High concentration of cross- media ownership	L	S	Regulatory safeguards against high degree of cross-ownership between radio and television					
104	O8.3	O8 High concentration of cross- media ownership	L	S	Regulatory safeguards against high degree of cross-ownership between print (or text-based) and audiovisual media					
105	O9.1	O9 High vertical concentration	L	D	Regulatory safeguards against bottlenecks in distribution/networks resulting from vertical integration					
106	O9.2	O9 High vertical concentration	L	S	Regulatory safeguards against high degree of integration between advertising and media activities					
107	O10.1	O10 Lack of transparency in ownership structures	L	S	Regulatory safeguards for transparency of ownership and/or control towards the public					
108	O10.2	O10 Lack of transparency in ownership structures	L	S	Regulatory safeguards for transparency of ownership and/or control towards the relevant authorities					
109	P1.1	P1 Political bias in the media	S	S	Proportion of the various political and ideological viewpoints and interests represented (given voice) in the media					
110	P1.2	P1 Political bias in the media	S	S	Indication of dominant (positive or negative) media portrayal of specific political actors					
111	P1.3	P1 Political bias in the media	S	S	Indication of range of investigative reporting disclosing hidden actions of various political actors or groups					









N°	ID	RISK	TYPE INDIC ATOR	AREA	KEY INDICATOR				
112	P1.4	P1 Political bias in the media	L	S	Regulatory remedies against political bias in the media (right to reply, complaints mechanisms)				
113	P1.5	P1 Political bias in the media	L	S	Regulatory safeguards for fair, balanced and impartial political reporting in PSM				
114	P1.6	P1 Political bias in the media	L	S	Regulatory safeguards for fair and accurate political reporting in private radio and television broadcasting				
115	P1.7	P1 Political bias in the media	L	S	Regulatory safeguards for fair and accurate political reporting in print media				
116	P1.8	P1 Political bias in the media	L	S	Regulatory safeguards for the fair representation of the various political groups in management or board functions of private audiovisual media (if these include political representatives)				
117	P1.9	P1 Political bias in the media	L	S	Regulatory safeguards for the representation of the various political groups in media councils and/or other advisory bodies in the media sector (if these include political representatives)				
118	P2.1	P2 Political bias in the media during election periods campaigns	S	U	Level of successful complaints to the media and self-regulatory bodies by citizens or political groups with regard to misconduct in political reporting during election campaigns				
119	P2.2	P2 Political bias in the media during election periods campaigns	S	S	Indication of the level of partisanship and political bias in the media during election campaigns				
120	P2.3	P2 Political bias in the media during election periods campaigns	L	S	Regulatory safeguards for fair, balanced and impartial coverage of election campaigns in radio and television broadcasting				
121	P2.4	P1 Political bias in the media	L	S	Regulatory safeguards for fair access to airtime on PSM channels and services by political actors during election campaigns				
122	P2.5	P1 Political bias in the media	L	s	Regulatory safeguards relating to political advertising in election campaigns				
123	P3.1	P3 Excessive politicisation of media ownership/control	S	S	Public access to data about political affiliation of media owners				









N°	ID	RISK	TYPE INDIC ATOR	AREA	KEY INDICATOR				
124	P3.2	P3 Excessive politicisation of media ownership/control	S	S	Proportion of specific political affiliations of the media owners across the media market in terms of audience share, including proportion of the media owned by political parties, politicians or political groupings				
125	P3.3	P3 Excessive politicisation of media ownership/control	S	S	Drangtion of the state augmentals in the modia corose the modia markets in terms of				
126	P3.4	P3 Excessive politicisation of media ownership/control	S	S	Level of discrimination in distribution of state advertisements reflected in favouritism of the media owned by political parties or affiliates of political parties in the government or penalisation of the media critics				
127	P3.5	P3 Excessive politicisation of media ownership/control	L	S	Regulatory safeguards against excessive ownership and/or control of media by politicians				
128	P3.6	P3 Excessive politicisation of media ownership/control	L	S	Regulatory safeguards for structural, financial,independence of mainstream radio and TV channels from political parties/politicians (in addition to editorial independence)				
129	P4.1	P4 Insufficient editorial independence	S	S	Representation of the interests of media professionals and media employers in labour relations is established through professional associations, providing high level of participation of media professionals and media publishers in their membership.				
130	P4.2	P4 Insufficient editorial independence	S	S	Evidences of conflicts between editorial staff and media owners due to attempts of political instrumentalisation of the media				
131	P4.3	P4 Insufficient editorial independence	S	S	Presence of professional associations providing advocacy for editorial independence and respect of professional standards				
132	P4.4	P4 Insufficient editorial independence	L	S	Regulatory safeguards for editorial independence of in print media from political actors				
133	P4.5	P4 Insufficient editorial independence	L	S	Regulatory safeguards for editorial independence of mainstream radio and television broadcast channels (linear AVMS) from political actors				
134	P4.6	P4 Insufficient editorial independence	L	S	Regulatory safeguards for editorial independence of mainstream non-linear AVMS from political actors				









N°	ID	RISK	TYPE INDIC ATOR	AREA	KEY INDICATOR		
135	P5.1	P5 Insufficient independence of PSM	S	S	Level of independence of PSM considering appointment procedures and composition of its governing bodies/Level of equal/proportionate representation of all political groups (represented in the parliament) in the governing bodies		
136	P5.2	P5 Insufficient independence of PSM	S	S	Level of independence of PSM considering mechanisms of its financing		
137	P5.3	P5 Insufficient independence of PSM	S	S	Level of independence of PSM considering mechanisms of appointments and dismissal of key personnel /Indication of whether key editorial personnel and management of PSM change with the change of the government		
138	P5.4	P5 Insufficient independence of PSM	L	S	Regulatory safeguards for editorial independence of PSM channels and services from government/political powers		
139	P5.5	P5 Insufficient independence of PSM	L	S	Fair, objective and transparent appointment procedures for professional, management and board functions within PSM ensuring independence from government/a single political group		
140	P6.1	P6 Insufficient pluralism of news agencies	S	S	Range and independence of competing news agencies		
141	P6.2	P6 Insufficient pluralism of news agencies	S	S	Level of state ownership in news agencies and level of independence of state owned news agencies		
142	P7.1	P7 Insufficient pluralism of distribution systems	S	D	Discrimination by politically affiliated television and radio distribution networks		
143	P7.2	P7 Insufficient pluralism of distribution systems	S	D	Discrimination by politically affiliated distribution networks for print media		









N°	ID	RISK	TYPE INDIC ATOR	AREA	KEY INDICATOR					
144	P8.1	P8 Insufficient citizen activity and political impact in online media	S	D	Range of citizens and citizens' groups using online media for posting their content relevant for political debate					
145	P8.2	P8 Insufficient citizen activity and political impact in online media	S	U	Level of influence on political and public debate by bloggers					
146	T1.1	T1 Lack of/under-representation of/dominance of media types	Е	D	Audience parity between the TV channels of commercial broadcasters and of PSM					
147	T1.2	T1 Lack of/under-representation of/dominance of media types	E	S	Financial parity between the TV channels of commercial broadcasters and of PSM					
148	T1.3	T1 Lack of/under-representation of/dominance of media types	E	D	Audience parity between the radio channels of commercial broadcasters and of PSM					
149	T1.4	T1 Lack of/under-representation of/dominance of media types	E	S	Financial parity between the radio channels of commercial broadcasters and of PSM					
150	T1.5	T1 Lack of/under-representation of/dominance of media types	E	U	Percent of GDP per capita required for an individual to obtain TV and radio reception, newspaper subscription, magazine subscription, or Internet Service					
151	T1.6	T1 Lack of/under-representation of/dominance of media types	L	D	Regulatory safeguards for the distribution of public interest channels on cable, DSL and/or satellite platforms					
152	T2.1	T2 Lack of/under-representation of/dominance of media genres	E	S	Ratio of news/public affairs, education and entertainment programmes on terrestrial TV to total programmes on terrestrial TV					
153	T2.2	T2 Lack of/under-representation of/dominance of media genres	E	S	Ratio of news/public affairs, education and entertainment programmes on radio to total programmes radio					
154	T2.3	T2 Lack of/under-representation of/dominance of media genres	E	S	Ratio of news/public affairs, education and entertainment magazines to total number of magazines					
155	T2.4	T2 Lack of/under-representation of/dominance of media genres	Е	S	Ratio of Cab/Sat/ADSL-TV channels dedicated to news/public affairs, education and entertainment to total number of Cab/Sat/ADSL-TV channels					









N°	ID	RISK	TYPE INDIC ATOR	AREA	KEY INDICATOR					
156	T2.5	T2 Lack of/under-representation of/dominance of media genres	L	S	Regulatory safeguards for the presence of a diversity of media genres on the channels and services of private (commercial and non-profit) audiovisual media					
157	T2.6	T2 Lack of/under-representation of/dominance of media genres	L	S	Regulatory safeguards for the public's access to major events on free television					
158	T2.7	T2 Lack of/under-representation of/dominance of media genres	L	S	Regulatory safeguards for short news reporting on events of high interest in case of exclusive broadcast rights					
159	T2.8	T2 Lack of/under-representation of/dominance of media genres	L	S	Regulatory safeguards for a varied and pluralistic offer on PSM channels and services					
160	T3.1	T3 Lack of sufficient market resources to support range of media	E	U	Ratio of consumer spending on different media per capita to GDP per capita					
161	T3.2	T3 Lack of sufficient market resources to support range of media	E	U	Ratio of advertising expenditures per capita to GDP per capita					
162	T4.1	T4 Lack of sufficient resources to support public service media	L	S	Regulatory safeguards for the objective and independent allocation of (adequate, consistent and sufficient) resources to PSM					
163	T5.1	T5 Insufficient engagement of PSM in new media	L	S	Regulatory safeguards for the engagement/presence of PSM in/on new media					
164	T5.2	T5 Insufficient engagement of PSM in new media	S	S	Proportion of employees dedicated to new media services					
165	T5.3	T5 Insufficient engagement of PSM in new media	S	S	Amount of financing invested in new media by the PSM					
166	T6.1	T6 Insufficient attention paid to public participation	S	S	Proportion of online media offering space for publicly available comments and complaints					









The following table contains a breakdown of risks and indicators on the basis of indicator type (economic, legal or socio-demographic). It shows the description of the 43 risks, number of indicators per risk according to the type, and a grand total (*i.e.* the total number of indicators per risk).

OVERVIEW OF NUMBER OF INDICATORS PER TYPE PER RISK

RISK	Е	L	S	Total
B1 Freedom of speech and related rights and freedoms are not sufficiently protected		6		6
B2 Insufficiently independent supervision in media sector		4		4
B3 Insufficient media (including digital) literacy		1		1
C1 Insufficient media representation of European cultures		2	6	8
C2 Insufficient media representation of national culture		3	1	4
C2 Insufficient media representation of national culture			1	1
C3 Insufficient proportion of independent production		1	2	3
C4 Insufficient proportion of in-house production			2	2
C5 Insufficient representation of world cultures			3	3
C6 Insufficient representation of the various cultural and social groups in mainstream media content and services		1	2	3
C7 Insufficient representation of the various cultural and social groups in PSM		1	2	3
C8 Insufficient system of minority and community media	6	1	3	10
C9 Insufficient representation of different cultural and social groups in HR in the media sector		3	2	5
C10 Limited accessibility by disabled people		1	1	2
G1 High centralisation of the national media system	2		3	5
G2 Insufficient system of regional and local media	4	2	4	10
G3 Insufficient representation of regional and local communities in media content and services		1	1	2
G4 Insufficient representation of regional and local communities in HR in the media sector		1	1	2
G5 Dominance of a limited number of information sources for local issues			1	1
G6 Insufficient access to media and distribution systems due to geographic factors		3	2	5
O1 High ownership concentration in terrestrial television	2	1		3
O2 High ownership concentration in radio	2	1		3
O3 High ownership concentration in newspapers	2	1		3
O4 High ownership concentration in Cable/Sat/ADSL/TV	2	1		3
O5 High ownership concentration in magazines	2	1		3
O6 High ownership concentration in internet content provision	2	1		3
O7 High ownership concentration in book publishing	2	1		3
O8 High concentration of cross-media ownership	1	2		3
O9 High vertical concentration		2		2
O10 Lack of transparency in ownership structures		2		2
P1 Political bias in the media		8	3	11
P2 Political bias in the media during election periods campaigns		1	2	3
P3 Excessive politicisation of media ownership/control		2	4	6
P4 Insufficient editorial independence		3	3	6
P5 Insufficient independence of PSM		2	3	5
P6 Insufficient pluralism of news agencies			2	2
P7 Insufficient pluralism of distribution systems			2	2
P8 Insufficient citizen activity and political impact in online media			2	2
T1 Lack of/under-representation of/dominance of media types	5	1		6
T2 Lack of/under-representation of/dominance of media genres	4	4		8
T3 Lack of sufficient market resources to support range of media	2			2
T4 Lack of sufficient resources to support public service media		1		1
T5 Insufficient engagement of PSM in new media	1	1	1	3
T6 Insufficient attention paid to public participation		-	1	1
Grand Total	39	67	60	166









6.4.3.7 Step 7: Determination of Border Values

For each indicator in the list of first tier indicators, border values were defined. These border values are measurement units and are expressed quantitatively (numbers, percentages, fractions, etc) or qualitatively (assessments). They have been divided into three ranges or zones, reflecting high risk, moderate risk or low risk and corresponding with the following colours in the MPM (these colours will be displayed automatically):

- Red = high risk,
- Orange = moderate risk,
- Green = low risk. 112

Starting from the requirements that the MPM should be user-friendly and 'as simple as possible, but as complex as necessary', we have opted to work with these three border values for the following reasons:

- The three colours are easily interpreted by the user as 'high risk' (red), 'moderate risk'
 (orange) and 'low risk' (green); this is a generally accepted classification for risk
 management in other domains and even in daily life (think of the red light in the
 street);
- The user logically associates these colours with 'trouble zone needs action', 'follow up-zone needs attention', 'safe zone no action required';
- Having more variety in border values does not render the scoring of indicators more simple, but, to the contrary, increases the scope for discussions and multiplies the potential number of 'grey zones'.

Each indicator has different, individually defined border values. This is necessary as not every level of measurement of the indicator corresponds with the same risk level (high, moderate or low): for a certain indicator, a score in the range of 0-20% could correspond with a high risk level while, for another indicator, it could correspond with a low risk level.

The legal indicators have the following border values (with some exceptions):

- Green/Safe zone = 'Existing' (i.e. regulatory safeguards exist and are effectively implemented);
- Orange/Follow up-zone = 'Existing, non effectively implemented' (i.e. regulatory safeguards exist, but there are major implementation problems);
- Red/Trouble zone = 'Non-existing' (i.e. regulatory safeguards are not in place).

The economic and socio-demographic indicators have a variety of border values, either of a qualitative or of a quantitative nature.

Since the model works as a warning system, all indicators (either referring to a certain media type, like newspapers, radio, TV, internet, or referring to the whole sector) remain valid separately and are able to function as a warning sign. For an overview of all indicators and their border values, we refer to the basic data sheet which is inserted after the description of Step 8 and to *Chapter 4: How to use the Media Pluralism Monitor* of the User Guide.

Please note that if data cannot be obtained, the user can leave the score at the default result 'data not available', and the colour next to the score will remain blue (see section 6.4.4.3 below).







6.4.3.8 Step 8: Basic Data Sheet

After performing the seven steps which were described in the previous sections, the various data were collected and integrated in a 'basic data sheet' in Microsoft Office Excel format. This sheet consists of twelve columns, reflecting to some extent the common scheme (see above), 113 and containing all data required to programme the MPM:

- Column A 'Number': Number of the line where the indicator and all its related data is filled in.
- Column B 'ID': Unique ID-number for the indicator, consisting of the combination of a letter (referring to the risk domain) and two numbers, the first of which refers to the risk number (within the risk domain) and the second to indicator number (within that risk); for example GT1.1 refers to the first indicator for the first risk within the risk domain 'general tier'; C4.5 refers to the fifth indicator for the fourth risk within the risk domain of 'cultural pluralism within the media'. This numbering reflects to some degree the order of priority that the research team has attached to the various risks and indicators, but does not represent a firm hierarchy.
- Column B 'Risk': Description of the risk.
- Column D 'Type': Type of indicator, which can be legal (L), socio-demographic (S) or economic (E).
- Column E 'Risk domain':
 - Basic domain;
 - Pluralism of ownership and/or control;
 - Pluralism of media types and genres;
 - o Political pluralism in the media;
 - Cultural pluralism in the media;
 - Geographical pluralism in the media.
- Column F '(Risk) Area': Supply (S), distribution (D), use (U).
- Column G 'Key indicator': Description of the indicator.
- Column H 'Method of measurement': Method of measurement for calculating and scoring the indicator.
- **Column I 'Data source'**: Where to find the information for calculating and scoring the indicator.
- Column J 'Border value H': Description of quantitative values or a qualitative assessment indicating a high risk.
- Column K 'Border value M': Description of quantitative values or a qualitative assessment indicating a moderate risk.
- Column L 'Border value L': Description of quantitative values or a qualitative assessment indicating a low risk.

¹¹³ The key questions have not been copied into the basic data sheet, but have been elaborated in the descriptions of indicators and their methods of measurement in the User Guide.







6.4.4.1 Overview of Building Blocks

This section describes the methodology that was followed to programme the MPM. Practical guidelines on how to use the MPM can be found in the User Guide in Annex I. When developing the MPM, the utmost account has been taken of the requirement for user-friendliness, *i.e.* the MPM should be easy to fill in and easy to understand and interpret.

The MPM is programmed in Microsoft Office Excel and contains the following sheets that have visible tabs (grey tabs refer to sheets which need to be filled in by the user; yellow tabs refer to sheets which automatically generate reports, depending on the given scores):

- Overview: Default sheet which will appear automatically upon opening the Excel file.
 This is the start screen from where the user can access the sheet that he/she wants
 to fill in or consult, by simply clicking on the corresponding hyperlink. Hence, this
 screen offers an alternative for the tabs at the bottom of the screen which also allow
 the user to access the various sheets.
- General Report: Sheet containing the report that is automatically generated once the scoring sheets have been filled in, and that displays all the scores for the various risks.
- **Basic Domain**: Sheet where the user can fill in the scores (*i.e.* the results of the measurements carried out on the basis of the methodology described in the User Guide) for the indicators in the risk domain called 'basic domain'.
- Report Basic Domain: Report that is automatically generated and displays the results for the 'basic domain'.
- **Pluralism Ownership and Control**: Sheet where the user can fill in the scores for the indicators in the risk domain 'pluralism of media ownership and/or control'.
- Report Pluralism Ownership and Control: Report that is automatically generated and displays the results for the risk domain 'pluralism of media ownership and/or control'.
- **Pluralism Media Types and Genres**: Sheet where the user can fill in the scores for the indicators in the risk domain 'pluralism of media types and genres'.
- Report Pluralism Media Types and Genres: Report that is automatically generated and displays the results for the risk domain 'pluralism of media types and genres'.
- **Political Pluralism**: Sheet where the user can fill in the scores for the indicators in the risk domain 'political pluralism in the media'.
- **Report Political Pluralism**: Report that is automatically generated and displays the results for the risk domain 'political pluralism in the media'.
- **Cultural Pluralism**: Sheet where the user can fill in the scores for the indicators in the risk domain 'cultural pluralism in the media'.
- **Report Cultural Pluralism**: Report that is automatically generated and displays the results for the risk domain 'cultural pluralism in the media'.
- **Geographical Pluralism**: Sheet where the user can fill in the scores for the indicators in the risk domain 'geographical pluralism in the media'.







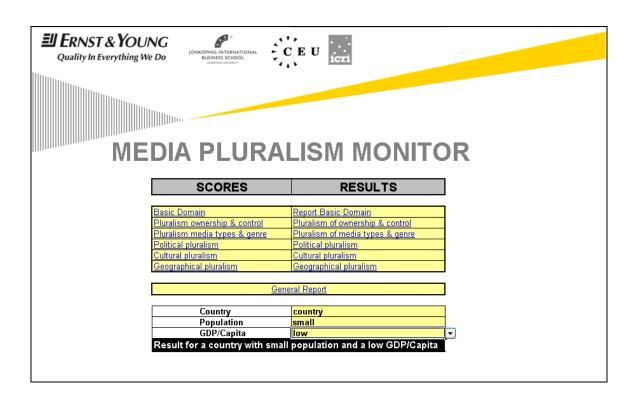


- **Report Geographical Pluralism**: Report that is automatically generated and displays the results for the risk domain 'geographical pluralism in the media'.
- Basic Data Sheet: Containing all data for programming the MPM.

Besides these visible sheets, the MPM contains two 'locked' sheets which are hidden (not visible) to the user:

- General Values: Contains general values used to programme the model, create drop boxes, ensure that all indicators are linked with a unique description, risk domain, area and indicator type.
- **Pivots**: Enables the generation of tables summarising quantitative data on risks, indicators, etc. (for instance, total number of legal indicators within a risk domain, or number of economic indicators for a particular risk).

6.4.4.2 A Closer Look at the 'Overview' Sheet



When opening the MPM, a start screen called 'Overview' will automatically appear. From this screen all sheets can be accessed via the hyperlinks or via the tabs at the bottom in order to fill in scores or consult reports.

The start screen contains a table 'SCORES', listing the scoring sheets where the results of the measurements of the indicators can be filled in, ranked per risk domain. The table 'RESULTS' contains links to the reporting sheets that automatically generate reports displaying results of the scoring, again per risk domain.¹¹⁴

The report for a specific risk domain will only be generated after filling in the scores for the indicators in that particular risk domain.

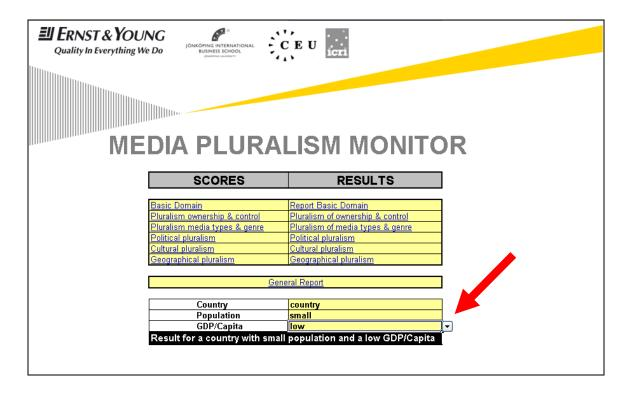


CE U





'General Report' in the centre of the start screen links to the sheet that contains a general overview of average scores for all risks contained in the MPM.



The lower part of the start screen allows the user to create an *ex ante* profile of his/her country on the basis of population size and GDP/capita (serving as proxies for the size and wealth of the market). The default profile is 'Large population and high GDP/capita'. When changing the profile in accordance with the following guidelines, border values will automatically be adjusted for a number of indicators. *Please note that this ex ante profiling exercise is optional. If the user does not change the default profile, he/she can still fill in the scoring sheets, and the results will be based on the default border values.*

How to determine the profile:

Size (population)	Wealth		
Large: above 20 million population	High: above 23,500 Euro GDP/capita		
Small: below 20 million population	Low: below 23,500 Euro GDP/capita		

How are border values adjusted:

Large population and high GDP/capita: default border values						
Large population and low GDP/capita: border values are multiplied by 1.20						
Small population and high GDP/capita: border values are multiplied by 1.25						
Small population and low GDP/capita: border values are multiplied by 1.33						









List of indicators for which border values are adjusted:

01.1	Ownership concentration in terrestrial television (horizontal) (E)
01.2	Audience concentration in terrestrial television (E)
O2.1	Ownership concentration in radio (horizontal) (E)
O2.2	Audience concentration in radio (E)
O3.1	Ownership concentration in newspapers (horizontal) (E)
O3.2	Readership concentration in newspapers (E)
O4.1	Ownership concentration in Cable/Sat/ADSL-TV (horizontal) (E)
O4.2	Audience concentration in Cable/Sat/ADSL-TV (E)
O5.1	Ownership concentration in magazines (horizontal) (E)
O5.2	Readership concentration in magazines (E)
O6.1	Ownership concentration in internet content provision (horizontal) (E)
O6.2	Readership concentration in internet content provision (E)
07.1	Ownership concentration in book publishing (horizontal) (E)
07.2	Readership concentration in book publishing (E)
O8.1	Number of sectors in which top 8 firms/owners are active (E)
T1.1	Audience parity between the TV channels of commercial broadcasters and of PSM (E)
T1.2	Financial parity between the TV channels of commercial broadcasters and of PSM (E)
T1.3	Audience parity between the radio channels of commercial broadcasters and of PSM (E)
T1.4	Financial parity between the radio channels of commercial broadcasters and of PSM (E)
T2.4	Ratio of Cab/Sat/ADSL-TV channels dedicated to news/public affairs, education and entertainment to total number of Cab/Sat/ADSL-TV channels (E)
G1.4	Ratio of number of cities with TV and radio stations to total number of cities (E)
G1.5	Ratio of number of cities with newspapers to total number of cities (E)
G2.1	Proportion of regional and local television and radio broadcast channels to national broadcast channels (E)
G2.2	Proportion of regional and local newspapers to national newspapers (E)
G2.4	Parity of financing of regional and /local TV, radio and newspapers relative to population size (E)
G3.1	Proportion of locally oriented and locally produced content (S)

More details on the *ex ante* profiling exercise and the individual sheets can be found in Chapters 2 and 4 of the User Guide. The subsequent paragraphs are therefore limited to a clarification of the methodology that was followed to programme the MPM. The sheets developed for the risk domain of 'pluralism of media ownership and/or control' will serve as an illustration.









6.4.4.3 Example of Scoring

The risk domain 'pluralism of media ownership and/or control' is used as an example to illustrate the methodology underlying the MPM.

The sheet 'Pluralism ownership and control' shows the risks that are considered relevant for this risk domain (see steps 3 and 4 above) and all connected first tier indicators (see steps 5 and 6 above). These indicators need to be measured following the methodology explained in the User Guide in order to obtain 1) a score for each individual indicator and 2) an average score per risk. Also the type of the indicator (economic: E, socio-demographic: S, legal: L) and the area (supply: S, distribution: D, use: U) are displayed.

The scoring sheet contains a number of columns with different colours: white columns cannot be edited; yellow columns should be filled in by the user; blue columns will automatically turn green, orange or red upon filling in scores. The two yellow columns are H and I:

- The first one (column H), entitled 'Score', shows 'no data available' by default (marked by a blue colour). In this column the user should fill in the score obtained through the measurement of the indicator following the method and guidelines provided in the User Guide.
- The second yellow column (column I), entitled 'Comment', can be used to insert data sources relied upon (for instance, the relevant act or decree for the legal indicators), exact data used for the calculation of the required percentage or figure, etc.

If data have been obtained for the indicator, its score, depending on the applicable border values defined by the research team (see step 7 above), will fall into either the red, orange or green zone. Each colour indicates a particular level of risk:

- Red high risk: Threats to media pluralism occur and immediate actions or measures are required in the short term.
- **Orange moderate risk:** Immediate follow-up is necessary, actions or measures are possibly required, depending on the range between the orange and the red zone.
- **Green low risk:** Safe zone, no immediate follow-up is required, no immediate actions are required.

The user will have to interpret these risk profiles at the end of the monitoring exercise. Guidelines for interpretation are included in Chapter 5 of the User Guide. On the basis of results, priorities can be set and suggestions for action plans and possible remedies can be formulated.

To fill in the score for an indicator, the user can select the score from a drop box. Depending on the type of border value and the type of indicator, more or fewer possibilities will pop up when opening the drop box (see screenshot below):









		A	В		С	D	E	F	G	Н	
١.	١.	usk 🔻			_			_	-	<u>.</u>	
2	0	NSK 21 High ownership concentration in terrestrial elevision		•			E E	ARE ▼ S		SCORE 3%	Comment
3	3				01.2	Audience concentration in terrestrial television	Е	D		5%	
4	4					Regulatory safeguards against high concentration of ownership and/or control in television (horizontal)	L	s		existing, non effective	
6		02 High ownership concentration in radio			02.1	Ownership concentration in radio (horizontal)	Е	s		4%	
ε	3				02.2	Audience concentration in radio	Е	D		5%	
7	7					Regulatory safeguards against high concentration of ownership and/or control in radio (horizontal)	L	s		existing and effective	
8		03 High ownership concentration in newspapers		,	03.1	Ownership concentration in newspapers (horizontal)	Е	s		3%	
s	9			١	03.2	Readership concentration in newspapers	Е	D		5%	
1	0					Regulatory safeguards against high concentration of ownership and/or control in newspapers (horizontal)	L	s		existing, non effective	V
1	c	04 High ownership concentration in Cable/Sat/ADSL/TV			04.1	Ownership concentration in Cable/Sat/ADSL-TV (horizontal)	Е	s		Data not available non-existing existing, non effective existing and effective	

The scoring sheet is also programmed for reporting purposes. After scoring all the indicators of a particular risk, an average (or overall) score is automatically calculated and will appear next to the description of the risk (column B). These average scores are 'weighted averages' and are calculated on the basis of the following encoding:

- If more than 75% of all indicators linked to a particular risk are green, and there is no red indicator, the average score will display **green**.
- If there is one red indicator for a particular risk, the average score will display orange.
- If more than 25% of all indicators linked to a particular risk are orange, and there is no red indicator, the average score will display orange.
- If more than 40% of all indicators linked to a particular risk are red, the average score will display red.

These average scores will also be shown in the sheet 'General Report', where they are displayed next to the risks. This sheet contains, in other words, the overview of average scores for all 43 risks. From the 'General Report', the user can easily return to the scoring sheet in order to find more details in relation to a particular risk or a particular indicator.

Please note: If the user cannot find the requested data to measure the indicator, he/she can keep the default score ('data not available'). In that case, the indicator will not be considered for the calculation of average scores.

How to fill in the MPM and use the scoring functions are explained step-by-step on the basis of several screenshots in the User Guide (see Chapter 4 for detailed guidelines on scoring). The following paragraphs contain only some basic information on how to score and read the reports.









6.4.4.4 Example of Reporting

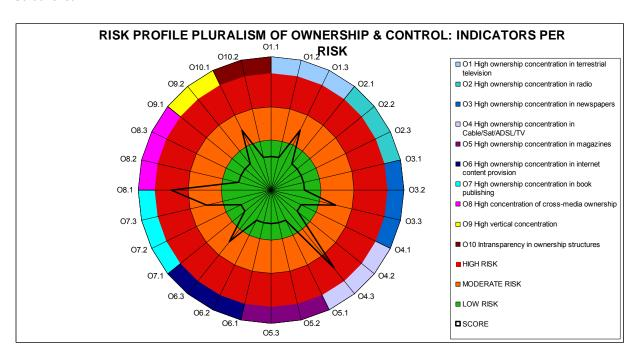
After filling in the scores, a report is automatically generated for each risk domain. This report contains three different graphs ('roses'): a first one showing the risk profile on the basis of results for indicators per risk (example: screenshot 1 – each risk is marked in a different colour in the outer circle of the diagram and risk-specific indicators are listed clockwise in ascending order), a second one on the basis of results for all indicators in a particular risk domain (example: screenshot 2; all domain-specific indicators are listed clockwise in ascending order), and a third one on the basis of average risk scores (example: screenshot 3).

The research team has opted for a report in Microsoft Office Excel format for the sake of user-friendliness. Results are displayed in a transparent way through the use of different colours and the graphs offer the user a quick overview of problem zones.

Please note: If the user has left the score at the default score 'data not available', the result for that indicator will not be displayed within the corresponding range (red for high risk, orange for medium risk, and green for low risk), but by a dot at the outer borderline of the graph.

The reports contain only general overviews. If the user needs more detailed information on a particular score for a particular indicator, he/she will have to return to the respective scoring sheet (where individual scores for all indicators, as well as average scores per risk can be consulted).

Screenshot 1



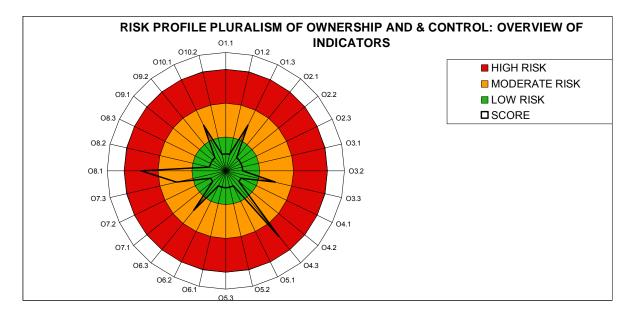




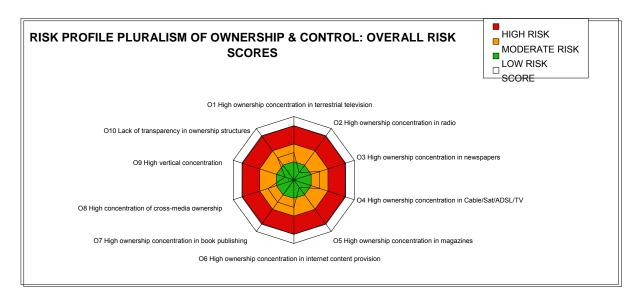




Screenshot 2



Screenshot 3



How to use and interpret the reporting functionalities of the MPM are explained step-by-step on the basis of several screenshots in the User Guide (see Chapter 4 for detailed guidelines on reporting).









6.5 Second Tier Indicators

6.5.1 Description

Second tier indicators are indicators that do not pass *at this moment* the aforementioned SMART-test, which is commonly used in the design and evaluation of indicators. ¹¹⁵ In other words, they do not meet one or more of the following criteria:

They are not 'specific', *i.e.* they do not have a sufficiently precise meaning or the threat that they pose to media pluralism is too indirect/vague;

They are not 'measurable', *i.e.* they cannot be expressed in quantitative or qualitative scores;

They are not 'achievable/attainable', *i.e.* data is not available and/or cannot be obtained within a reasonable time frame and at a reasonable cost;

They are not 'result-oriented'; *i.e.* it is not possible to define reliable border values; no general agreement over interpretation of results.

6.5.2 Role of Second Tier Indicators

Second Tier Indicators have not been included in the current version of the MPM. They can, however, serve as a starting point for revision of the MPM and lead to the inclusion of new indicators into future versions of the MPM. This will be especially the case for indicators that currently do not meet the attainability criterion, but where data becomes available over time, due to policy efforts and/or progress in academic research.

6.5.3 Second Tier Indicators - Not Specific

The following indicators have been identified as not specific:

- Socio-demographic indicators in the political domain relating to 'Bias against female politicians', since this was considered more an issue of general discrimination and stereotyping problems, rather than media pluralism in the strict sense:
 - 'Proportion of representation of female politicians in the media' (proposed method of measurement: content analysis of media representation on the sample of selected media types and outlets; this would include application of quantitative methods to measure and compare the number of appearances of female politicians in the selected media types and outlets with the number of appearances of male politicians).
 - 'Prevailing pattern of portrayal of female politicians in the media' (proposed method of measurement: content analysis of media portrayal of female politicians on a sample of selected media types and outlets in a selected period of time; this would include application of qualitative methods to evaluate prevailing (positive or negative) patterns of portrayal of female politicians).

¹¹⁵ See, for instance, http://www.unescobkk.org/index.php?id=2655 for more information on using and developing indicators in relation to the cultural diversity programming lens.



CE U





These indicators did not fulfil the attainability and result-oriented criteria either, due to envisaged problems of data collection, as well as to difficulties encountered (at the present stage) in the development of accurate and standardised assessment methods for the risk border-values.

- Legal indicator in the basic domain relating to active State measures in the area of training of journalists:
 - Link with media pluralism was considered too weak.
- Economic indicator in the ownership domain measuring 'diagonal concentration', i.e.
 combined ownership of media and other business interests, in particular in strategic
 sectors (such as arms or energy):
 - Insufficient evidentiary basis that would permit conclusions to be drawn on any clear and consistent positive or negative correlations between such combined ownership, on the one hand, and the level of media pluralism, on the other hand. Individuals, firms, and organisations own media and operate them for a variety of motives. It is recognised that these can influence the types and range of content conveyed. However, ownership itself does not automatically equate with exercising that influence. Some owners may and others may not influence content regardless of whether the ownership is individual, media firm, non-media firm, or other type of organisation. Consequently, the MPM does not include an economic measure equating type of ownership as an automatic threat to pluralism. The MPM does, however, deal with media that are owned or related to political parties as a political indicator because their content activities are specifically intended to influence public discourse.
- Legal indicator in the ownership domain assessing regulatory safeguards against combined ownership of media and other business interests in strategic sectors (such as arms or energy):
 - Insufficient evidentiary basis that would permit conclusions to be drawn on any clear and consistent positive or negative correlations between such combined ownership, on the one hand, and the level of media pluralism, on the other hand (see above).
- Economic indicator in the ownership domain measuring the level of foreign (non-EU) ownership:
 - Insufficient evidentiary basis that would permit conclusions to be drawn on any clear and consistent positive or negative correlations between foreign (non-EU) ownership, on the one hand, and the level of media pluralism, on the other hand
- Legal indicator in the ownership domain assessing regulatory safeguards against undue levels of foreign (non-EU) ownership:
 - See above.
- Legal indicator in the geographical domain assessing rules on social inclusion of remote areas ('aménagement du territoire').
 - Weak direct link with media pluralism.







6.5.4 Second Tier Indicators – Not Measurable

The following indicators have been identified as not measurable:

- Socio-demographic indicator in the cultural domain analysing the impetus amongst media suppliers to share and recycle content across different products:
 - Measurement and implementation were considered problematic.
- Legal indicator in the ownership domain on absence of high entry barriers ('the regulatory and institutional framework is not creating high entry barriers, hampering the entry and impeding the growth of potential new entrants (stifling the market and innovation')):
 - Problems of measurability: it is not considered feasible to measure this indicator, even in a qualitative way, within a reasonable time span and with a reasonable amount of resources.

6.5.5 Second Tier Indicators - Not Achievable/Attainable

The following indicators have been identified as not achievable/attainable:

- Economic indicators in the ownership domain assessing high levels of concentration in the market: besides ownership and audience concentration, a number of other economic indicators could be envisaged in order to have a broader and more complete picture of the concentration situation in the media landscape, including:
 - Concentration in employment for a given sector (measuring number of employees in Top4 – or alternatively Top8 – firms and calculating employment share per owner);
 - Turnover of the whole media industry, number of revenue sources by media industry sector, average profitability by media industry sector, and net income by media industry sector would be useful indicators to better understand the economic situation of the different media industry sectors, and therefore evaluate and weight other ownership concentration measures in relative terms;
 - Advertising and time-use concentration by sector and all media could be measured by using Top4, Top8 and HHI tools.
 - ⇒ Data needed to measure these indicators are not easily available (for instance, in case of integrated media firms active in different sectors it is extremely difficult, if not impossible, to obtain disaggregated data on number of employees attributed to print/radio/TV/distribution activities).
- Economic indicators in the types & genres domain that could potentially supplement the indicators in the current version of the MPM on media types (which now predominantly look at lack of sufficient market resources to support the range of media), in order to give the analysis more depth:
 - the advertising share division among media types, and
 - the sources and amount of PSM funding (licence fee income, advertising income, other income)
 - ⇒ Availability of data cannot always be granted in some countries.









- Economic indicators in the cultural domain that could potentially supplement the indicators in the current version of the MPM on cultural pluralism in the media, more specifically risk C8 relating to minority and community media:
 - Financing of minority media in general (not only of secondary linguistic media);
 - Subsidies per capita for minority media;
 - Subsidies of cost of media acquisition for low income groups.
 - Although such indicators are very interesting for a more in depth analysis of the risks, the difficulty of gathering data needed for their calculation puts them to the second tier level.
- Economic indicators in the cultural domain that could supplement the sociodemographic and legal indicators in the current version of the MPM on cultural pluralism in the media, more specifically risk C2 relating to national cultural identity: following economic indicators could, for instance by comparing the amount of foreign and domestic media production and distribution networks, detect threats to national cultural identity:
 - Percentage of foreign produced television programming;
 - Ratio of audience share for external to audience share for national TV and radio channels;
 - EU and national subsidies to national TV and radio production;
 - Ratio of EU/nationally subsidised TV and radio production to total EU/national TV and Radio production;
 - EU and national subsidies to domestic news agencies;
 - Ratio of EU/nationally subsidised news agencies to total EU/national news agencies.
 - □ Unfortunately the data needed to calculate these indicators are not easily available, particularly for certain countries which do not even disclose for instance data about subsidies. Furthermore nowadays it is more and more difficult to distinguish national from external media considering the cable, satellite and digital availability of TV and radio channels. Therefore, these economic indicators concerning the threat to national cultural identity were moved to the second tier.
- Socio-demographic indicator in the political domain that could potentially supplement the indicators in the current version of the MPM on risk P3 ('Excessive politicisation of media ownership/control'):
 - Proportion of the media having non-profit and non-partisan ownership across the media market in terms of market share (to be measured on the basis of a case study on the proportion of the media having non-profit and non-partisan ownership across the media market in terms of market share).
 - ⇒ It has proved difficult to identify fully reliable and accurate data sources, which
 is also causing constraints in the development of accurate and standardised
 assessment methods for risk border-values (hence, the indicator does not fulfil
 the result-oriented criterion either).









- Socio-demographic indicators in the cultural and/or types & genres domain relating to the emerging risk (to be materialised after the digital switchover) of 'Insufficient allocation of digital frequencies to non-commercial media' (in particular for minority and community media, on the one hand, and PSM, on the other hand):
 - Present lack of data sources to conduct case studies on the proportion of digital frequencies allocated to minority and community media, respectively PSM, until further development in the field of digital spectrum allocation.
 - Another difficulty would be to determine result-oriented, realistic border values in the current stage of development/policy discourse, due to current lack of empirical evidence in relation to the reduction of media pluralism resulting from the substitution of use of spectrum for PSM by an increased offer of commercial broadcasting.
- Socio-demographic indicators in the types & genres domain relating to number, estimated reach and existence of new media, like online video portals, social networking sites:
 - You Tube IP numbers and limited language options make comparative studies impossible.
 - National audiences of social networking sites are immeasurable due to the international character of these sites on the one hand, and the limitation of language diversity on the other (i.e. most sites are dominated by English language content, and translation into foreign languages is still scarce)

Also the definition of border values for this type of indicators is problematic, which implies that the indicator does not meet the result-oriented criterion either.

6.5.6 Second Tier Indicators - Not Result-Oriented

The following indicators have been identified as not result-oriented:

- Economic and legal indicators in the ownership domain on vertical integration in specific media sectors (for instance, print media, terrestrial television...), for instance:
 - Economic indicator on the ratio of content production firms owning packaging, distribution, as well as advertising channels to all content production firms, and the ratio of number of merger and acquisition activities each year to a five year rolling average.
 - Legal indicator(s) assessing regulatory safeguards against such vertical integration.
 - No general agreement on results/border values, due to lack of consensus on the negative impact of vertical integration on media pluralism (various economic theories − like the Chicago School doctrine − stress the benefits that can be derived from vertical integration in terms of economies of scale and scope).

¹¹⁶ Combined ownership of content and networks can be assessed to some degree through the legal indicator 'regulatory safeguards against bottlenecks in distribution/networks resulting from vertical integration'. Under the current formulation, this indicator allows the assessment of both the existence (and implementation) of limits to the combined ownership/control of content and networks, as well as the existence (and implementation) of remedies to ensure open access to networks that are owned by vertically integrated companies (both under sector-regulation and competition law).







6.6 Emerging and Future Risks

As mentioned above in section 6.4.3.4, the current version of the MPM contains only indicators for risks that are considered relevant for the majority of EU Member States *today*. We consider these as 'current risks' (although in a few Member States, where modern media market development has started later and the roll-out of digital technologies is not yet well advanced, these might be still be considered as 'emerging risks').

In accordance with the methods and standards applied by the European Network and Information Security Agency (ENISA),¹¹⁷ risks were considered as emerging or future risks if they were both new (or changing) and increasing. As such, emerging and future risks are not based on experience, but rather on prediction. By *new*, it is meant that:

- the risk was previously unknown and is caused by new processes, new technologies, new types of media production, distribution or consumption, or social or organisational change; or
- a long-standing issue is newly considered as a risk due to a change in social or public perception; or
- new scientific knowledge allows a long-standing issue to be identified as a risk.

The risk is increasing if:

- the number of hazards leading to the risk is growing; or
- the likelihood of exposure to the hazard leading to the risk is increasing (exposure level and/or the number of people exposed); or
- the effect of the hazard on media pluralism is getting worse (seriousness of monopolisation effects and/or the number of people affected). 118

Again inspired by the ENISA methods, ¹¹⁹ the difference between emerging and future risks can be delineated as follows:

- An emerging risk can be described as a potential hazard that may become a risk for media pluralism in the short to mid-term (timescale from 1 to 4 years) and that arises from either new applications of existing technology (for instance EPGs), or existing applications implemented using new technology (for instance on-demand audiovisual media services), offered by new or existing actors.
- As a future risk can be considered a potential hazard that may become a risk for media pluralism in the long-term future (4 years and more) and that arises from situations that combine at least two of the following three features: 1) new applications of 2) new technologies by 3) new actors. Examples include search

European Network and Information Security Agency (ENISA). (2007). *Methods for the identification of Emerging and Future Risks*. http://www.enisa.europa.eu/doc/pdf/deliverables/EFR Methods Identification 200804.pdf.





European Network and Information Security Agency. (ENISA). *Risk Management Roadmap*. http://www.enisa.europa.eu/rmra/roadmap_04.html.





engines, online/mobile video portals (e.g. YouTube, DailyMotion), new media services in the area of gaming, etc.

In order to detect emerging and future risks, regular surveys of the impact of new technological, market, social or policy trends that are relevant for media pluralism (cf. Chapter 3 of the present report) should be conducted. Such risks may eventually be introduced into the MPM, and new indicators will have to be developed, at the moment of a future update (see Chapter 9 below). Alternatively, current risks that are formulated in a technology-neutral way may be extended with new indicators that assess the risk in relation to new media technologies – take the example of P4 'insufficient editorial independence', to which new indicators could be added in the future to measure, for instance, 'regulatory safeguards for editorial independence of search engines'.









7 TESTING OF THE MEDIA PLURALISM MONITOR

7.1 Testing the Measurement Tool for Proof of Concept

As mentioned in the description of the work plan (see Chapter 4 above), different validation strategies (both multi-level and cross-market) have been applied in order to test the MPM for proof of concept and validate the output of the risk-based framework.

To ensure applicability and accuracy, as well as sustainability and scalability, the proposed MPM has been subjected to subsequent tests and reviews:

- In a first instance, a validation on the basis of an internal review of the MPM has been carried out. The various sheets were carefully checked by individual team members and the scoring and reporting functions were systematically tested by the project leader in cooperation with the risk expert team (i.e. systematic check of correct programming of scores and border values, of correct display of the risk 'zone' green, orange, red and of correct calculation of average scores in accordance with the encoded instructions).
- Second, a rigorous peer review of the methodology and the processes to implement
 the MPM has been conducted. This review entailed a critical review by the experts of
 the Quality Control Team, who were tasked to analyse independently the quality and
 effectiveness of the framework according to a set of validation indicators
 (comprehensiveness, consistency, feasibility, effectiveness and scalability);
- Third, a **meta-modelling effort** of the methodology has been conducted focusing less on applying all the indicators (please note that the objective was *not* to review a country's media system, but to test the proposed MPM and its methodology, which may lead to such a review), but on identifying and analysing:
 - which risk factors are valued higher in the particular case country, and which less: and
 - which challenges may be present in applying the methodology (e.g. collecting adequate evidence, or different normative media systems).

In particular the meta-modelling intended to consider:

- whether the risk factors and subsequent indicators can be considered 'universal' or whether they are context specific; and
- what this may mean for the validity and the scalability of the methodology.

A limited set of indicators was selected; subsequently three teams, consisting of the Quality Control Team experts from the United States, Australia and Switzerland supported by participating staff, have been asked to score these indicators for their respective national situation. The aim was to measure, and rectify, potential differences in implementation. This exercise served to **validate the MPM and its methodology**, but also to ensure a high level of reliability and consistency in how it may be used. The test results regarding the validity and scalability of the methodology across markets and media have fed into the present Preliminary Final Report.

• Finally, an **external review** of the MPM took place during the public workshop on June 8, 2009. During this workshop the research team presented the results of the









study and discussed them with a wide audience including regulators, policy makers, industry actors, public interest representatives and independent experts. Stakeholders were also given the opportunity to formulate written comments on the Preliminary Final Report (which was published online six weeks in advance of the public workshop) via e-mail or by returning the feedback form distributed during the workshop and available for download from the Commission's website. A summary of the concerns raised on these occasions and an explanation of how they have been accounted for in the Final Report can be found in Chapter 8.

7.2 Results from the Testing in Third Countries

According to the Terms of Reference, the risk-based analysis framework had to be tested for proof of concept in one or more third (non-EU) countries (including at least one country with a different approach, such as the United States).

The MPM has been tested for proof of concept in three third countries: the United States, Australia and Switzerland. The following paragraphs first describe the reasons for selecting these countries, and consequently, the lessons drawn from the implementation of the MPM in these countries, which took place under the form of the scoring of a sample of indicators.

7.2.1 Selection of Third Countries

7.2.1.1 United States¹²⁰

The United States was chosen as a third country to test the MPM, because of its different traditions in the media sector.

Although public broadcasting channels are numerous in the United States, they differ substantially from European public service broadcasters. Public broadcasters in the United States are licensed as non-commercial educational stations to one of several different non-profit organisations, municipal or state governments, or universities. Their mandate is to offer programmes for instructional, educational and cultural purposes. They often produce their own programmes, but many depend upon national producers and programme distributors. They receive little financial support from the government (through the so-called Corporation for Public Broadcasting). Main sources of funding are sponsorship (broadcasting of advertisements is prohibited), members' subscriptions and community support. Even though there are around 2000 public radio and television services spread locally across the United States, commercial broadcasters remain the dominant form of broadcasting. In particular, cable and satellite are two important delivery platforms.

Furthermore, public broadcasting is strongly decentralised (organised locally) across the United States – a reflection of the US terrestrial television structure in general. Public broadcasting is an aggregation of local broadcasts because that is the structure for all broadcasting in the United States. Localism, *i.e.* serving the needs and interests of local communities, is the key issue of broadcasting, including public broadcasting, in the United

¹²⁰ For more details, see: Price, M., & Goodman, E. (2008). Public Television and Pluralistic Ideals. In: Levy, D., & Gardam, T., *The price of plurality. Choice, Diversity and Broadcasting Institutions in the Digital Age*, Oxford: Reuters Institute for the Study of Journalism; Hitchens, L. (2006). *Broadcasting, pluralism and diversity*, Portland: Hart Publishing; Napoli, P. M. (2007). *Media diversity and localism*, New Jersey: LEA.



CE U





States. This results, for example, in must carry rules that are more concerned with ensuring distribution of local programming (especially news and public affairs) instead of public interest channels. Moreover, diversity within the United States means mainly diversity of demographic production (*i.e.* programmes produced and presented within a community) and content (*i.e.* programmes addressing the needs and interests of the local community) and not, as in Europe, a diversity of media genres.

With regard to diversity of ownership, cross-ownership rules demand a review of television ownership vis-à-vis joined newspaper and radio-ownership in a market (limiting cross-ownership), and there is an 'ownership cap' limiting the same ownership of multiple television or radio stations nationally and in a local market.

The First Amendment to the US Constitution rests on the assumption that the widest possible dissemination of information from diverse sources is essential to the welfare of the public, that a free press is a condition of a free society. Since structural regulation has been viewed as more acceptable to First Amendment principles than content regulation, ownership regulation has often been the main regulatory instrument for promotion of media pluralism.

The Federal Communications Commission (FCC) is the independent regulatory agency which has authority granted by Congress over all forms of electronic communications in the United States. Although the FCC's powers are broad, it is constrained by the First Amendment guarantee of free speech. Consequently, many of the FCC's rules and regulatory decisions have been challenged on First Amendment principles. The FCC's decision in 2003 to relax a wide range of media ownership regulations was especially controversial among several public interest groups.

7.2.1.2 Australia 121

Australia was selected as a test country because it represents a small market where government policy has favoured the delivery of terrestrial free-to-air radio and television services using radio frequency spectrum. Subscription services, which commenced in 1995, are mainly available via cable delivery systems, although some services are delivered using satellite. Government policy and regulation has limited the ability of subscription services to compete with free-to-air services with the result that subscription services still have limited penetration of the market.

The regulation of radio and television services is mainly achieved through federal law. The main source is the Broadcasting Services Act (the BSA) of 1992. Its introduction was aimed to reduce the level of statutory regulation in favour of industry regulation. The crucial element of Australian broadcasting regulation, specified in the BSA, is that the level of regulation should be proportionate to the influence of the broadcasting service in 'shaping community views in Australia' 122. At the same time, undue financial and administrative burdens on industry should be avoided therefore this factor should balance the regulation addressing the public interest in broadcasting. 123

The national broadcasting services are regulated separately and do not fall under the scope of the BSA. These services are over-the-air services provided by the two publicly owned and funded broadcasters: the Australian Broadcasting Corporation (ABC), which is a traditional public service broadcaster, and the Special Broadcasting Service (SBS) which provides a

122 BSA (Aus), s 3(1)(a) and (c).

¹²³ BSA (Aus), s 4(2)(a).



¹²¹ Ibid.





more specialised service of multicultural and multilingual programming. They both are regulated through a separate legislation, the ABC through the Australian Broadcasting Corporation Act of 1983, and the SBS through the Special Broadcasting Service Act of 1991. The ABC provides a national television network, 4 national radio networks and a range of local and regional radio services, and the SBS provides a national television network and several radio services.

Broadcasting in Australia is dominated by commercial television and radio services. Commercial broadcasting is defined as a service that is funded by advertising revenue, operated for profit, and provides general appeal programmes broadcast free-to-air, and that can be received by commonly available equipment. The capital cities of the mainland, but also some regional areas have three commercial television stations, while most of the other areas have two commercial stations – most of them are owned by metropolitan or regional networks. There are about 274 commercial radio stations operating across the AM and FM bands, and the majority of these services are also part of a network.

Community broadcasting services, on the other hand, are free-to-air, non-profit services that can be received on commonly available equipment. Community broadcasting was designed to fulfil 'the needs of a local community or of a particular sector of the community'. They depend mainly on membership subscription and sponsorship as the advertising is prohibited and government funding is very limited. There are about 350 community radio broadcasting services and as for the community television services, four permanent licences were awarded in 2004. Community television services are available only in metropolitan areas. Their transmission quality is considered to be rather poor with limited coverage due to spectrum limitations.

There are also subscription broadcasting services which are available solely upon subscription, however, they represent a relatively small share of broadcasting market.

In 2006 the government enacted reforms to media legislation in the areas of ownership and control, but also other aspects of broadcasting regulation, including digital television. Crossmedia ownership restrictions were relaxed and media-specific foreign ownership and control limits were removed.

Digital television has been available in metropolitan areas since 2001, with a staged roll-out in regional areas, but take-up has been slow. The date for analogue switch off was planned for the end of 2008, but this date was found not to be feasible. The new plan is for a phased switch-off between 2010 and end 2013. It is expected that digital radio will commence by July 2009, although it is unlikely that it will be a replacement for the analogue spectrum.

7.2.1.3 Switzerland

Switzerland has some peculiarities which made it very attractive as a test country for the MPM.

First of all, Switzerland was chosen for its location. Although it is not the objective of this study to apply the MPM in practice in EU Member States, it was considered useful to select also a country which is embedded firmly in European legal, economical and social tradition, even though it does not form part of the European Union itself. Testing the MPM in a country

Digital switch-over date confirmed: http://www.minister.dbcde.gov.au/media/media_releases/2007/003 and digital switch-over timetable: http://www.minister.dbcde.gov.au/media/media_releases/2008/077



¹²⁴ Explanatory Memorandum, Broadcasting Services Bill, 1992, 23.





which shows significant similarities with EU Member States, would make it easier to draw lessons from the test results and extrapolate conclusions. Against this background, Switzerland was an evident choice, being landlocked in the heart of Europe, but also remaining one of the last European countries outside the European Union.

The Swiss media landscape itself shows peculiar characteristics, which were expected to lead to interesting output. First, Switzerland has a *small* media market. In fact, since Switzerland consists of three language regions (German, French and Italian), this small Swiss market is divided into three even smaller markets. These three culturally diverse blocks are surrounded by giant next-door neighbours who share the same language and hence penetrate the Swiss market easily: market shares of foreign television channels in all three language regions are among the highest in Europe.

Second, the media landscape is traditionally decentralised. Both the newspaper and the private broadcasting sector tend to operate mainly at the local or regional level. Only the Swiss public service broadcasting company SRG SSR Idée Suisse provides programmes for all three regions, thus operating on a truly national scale. The third characteristic of the Swiss media market is its high level of ownership concentration. Most decentralised newspapers are mere local or regional split editions produced by one of a much smaller number of editorial newsrooms. Every split edition tends to have a monopoly in its respective region. Also cross-media ownership is high. Most regional private radio and television stations are owned by the same publishing house as the regional newspapers.

The high level of concentration (both horizontally and cross-media) is allowed by weak concentration regulation. Keeping in mind the federal political structure and the different language regions of Switzerland, this situation of media concentration and weak regulation seems incoherent. On the one hand, Swiss politics shows concern about media concentration. On the other hand, effective policy measures to combat media concentrations did not find sufficient political support. Media concentration regulation is generally seen as the appropriate policy measure to uphold diversity and, hence, pluralism of views. Analysis of Swiss policy-making points out that pluralism of opinions is an actual concern of policy makers and an implied goal of media and competition regulation. Politicians, especially from the centre and the right-wing parties (which have had the majority for more than 50 years now), perceived the overall press structure as a guarantor for media diversity. Responding to strong lobby efforts from press publishers, permitting cross-media ownership to extend into the broadcasting sector as a mean of diversification was seen by them as a positive evolution.

These politicians accepted the publishers' claim that since Switzerland's media markets are small, cross-media ownership concentration would deliver sufficient funding for existing publishing houses. Alternative political positions have so far not managed to find broad support.

7.2.2 Lessons Drawn from the Testing

The user guide and the excel file were sent out to local key experts in the respective countries (Prof. Dr. Monroe Price and Dr. Stefaan Verhulst for the United States, Prof. Dr. Lesley Hitchens for Australia and Dr. Josef Trappel for Switzerland). Within a limited timeframe of four weeks and at a distance, the three experts tested the MPM by scoring the

More details can be found in: Künzler, M. (2009). Switzerland: Desire for Diversity without Regulation – A Paradoxical Case? *International Communication Gazette*, Vol. 71, 67-76, http://gaz.sagepub.com/cgi/content/abstract/71/1-2/67.







indicators for the risk domain of pluralism of media types and genres and evaluating briefly the test results. The option to ask all three expert teams to score the same set of indicators was preferred for comparability reasons. The risk domain of pluralism of media types and genres was selected, *firstly*, because this domain of pluralism contains the three types of indicators (economic, socio-demographic, as well as legal indicators), and *secondly*, because the number of indicators was sufficiently limited to ensure the feasibility of testing in a short period of time.

Although the key experts generally agreed that the MPM provided a reasonably accurate picture of media pluralism in their countries, some problems surfaced. The experts provided two types of comments, on the technical aspects of the measuring tool and on the substance. The former ones are presented in detail below, while the latter are only briefly summarised here in so far as they relate to general issues. Comments relating to individual risks and indicators have been accounted for in the relevant chapters of the report and User Guide.

Substantive Comments

One key expert noted that the sole focus of the MPM constitutes of 'risks'. It might provide for a one-sided and biased view which could result in a negative assessment. This could be counteracted if 'opportunities' were included in the MPM. Those 'opportunities' might mitigate or countervail the 'risks'. According to the key expert such opportunities or positive developments could include, for instance, democratisation of access to the media as a result of technical advances (citing the example of user-generated content), the growing availability of 'free' print media, and the growth of civil society organisations in certain countries which may contribute to institutionalising and thus strengthening certain public voices. However, the key expert is aware that this could be hard to translate into concrete indicators. Yet a more qualitative assessment or set of observations may suffice to inform the policy maker whether the overall picture is worrisome or promising. The research team believes that the study sufficiently addresses this concern. The current version of the MPM includes a number of indicators relating to new media and distribution means and some other are mentioned under the second tier indicators in Chapter 6. The introductory chapter to the User Guide also pays adequate attention to several of these issues.

Another lesson drawn from the testing is that an introduction on the value of the research and the embedded assumptions that guide the selection of indicators could be included in the MPM. This could enable the user to understand and hence apply the rationale of guide across all indicators. Moreover, it would also put the results into context and guide the decision makers on the importance of its findings. The research team has addressed this concern in the narrative part of the report in which the various indicators are described and explained (Chapter 5). It wishes to underline, however, that the MPM itself does not defend a specific normative or ideological approach to media pluralism. It has been designed in such a way that it would be compatible with diverging approaches existing in the EU.

Another key expert indicated that for a tool as the MPM, national characteristics should be taken into account. Moreover, the problems at the national level are more complicated than pretended in the User Guide which makes the User Guide in some cases insufficient. In addition, the User Guide should include more examples on how to deal with standard or different situations. In response to this comment, the research team has made the instructions in the User Guide as specific as possible, while keeping formulations sufficiently broad to be applicable to the diverging situations in Member States.









Technical Comments

The application of the MPM turned out to be more time-consuming than expected – although this may be inherent to first implementation rounds. The time needed to apply the MPM in practice depends on the availability of the data in the Member States. Some experts noted that a full application of the MPM may prove to be very difficult, primarily due to a lack of data, the quality of the available data and its accessibility. This could potentially lead to nonapplication, or incomplete application, undermining the purpose of the MPM. Even though one would assume that the respective regulatory agencies in the test countries have already canvassed many of the data requested, the data collection with regard to the type of matters covered by the MPM was often limited and not publicly available. Sometimes, it was possible to access general information, but it did not seem possible to narrow the information down sufficiently as required by the MPM. It is important to note here that the availability of data in EU Member States – checked via questionnaires distributed to the Country Correspondents - was taken into account in the process of selecting the indicators for inclusion in the MPM. On the basis of the responses received, it may be assumed that most of the data necessary to score the indicators is available for most EU Member States, and that the concern raised by the experts in respect of the test cases will be less important in the EU context.

One of the experts noted that the current excel sheet is not well developed to integrate the requested information (for example, exact percentages). In the future, a well-developed secure on-line system could be developed to replace the MPM excel sheet. Moreover, when the MPM system will be developed on-line, it could hyperlink and cross reference the respective indicator with the respective explanation or guidance which is currently somewhat cumbersome to match.

Once the scores for all the indicators have been filled in, a report is automatically generated per risk domain. Although the boxes produce a red, green or orange result, this does sometimes not reflect the generally held views about the degree of pluralism in that country. These issues can and need to be corrected in the interpretation part, pointing to the importance of interpretation by staff who are familiar with the specificities of the national context.

The method is considered sound, but assumes, according to one of the experts, a certain uniformity of legal, institutional and market situations in the different countries. The latter will not always be the case in practice: some countries have different legal systems, or potentially lacking regulation in many areas, or have different media systems. As explained in detail in Chapter 4, the combination of *ex ante* and *ex post* profiling, as well as the broad approach towards regulatory safeguards (allowing to take into account functional equivalents, like co- or self-regulatory mechanisms), should alleviate this concern.

The information in the User Guide is comprehensive and it takes the user through each aspect of the MPM. However, some wordings of the user guide were not that clear or definitions of terms were lacking. These concerns have been addressed in the updated version of the User Guide.

A final lesson drawn from the testing is the need for a 'not available' option in the drop boxes. When the key experts could not score an indicator because data were lacking, this resulted automatically in a 'high risk'. Since this would distort the final output of the MPM seriously, it has been considered appropriate and necessary to include a fourth scoring option in the excel file ('data not available' – blue colour), which will not affect the average score. Also in these situations, it will be for the user to adjust the interpretation of the overall result accordingly. The user must keep in mind that non-availability on an extensive range of indicators will likely result in inaccurate representations of the threats to media pluralism and may therefore prove unhelpful in devising policy.









8 PUBLIC CONSULTATION ON THE MEDIA PLURALISM MONITOR

8.1 Introduction

Consultation on the results of the study was organised as follows:

- On June 8, 2009, a public workshop was organised in Brussels to present and seek feedback on the preliminary final report. A wide range of stakeholders (about 160 in total), including representatives from the press, the audiovisual sector, ministries, regulators, academics and NGOs attended the workshop and expressed their opinions on the study's findings and the functioning of the MPM. The workshop was also broadcast via live web streaming to allow a wider audience to follow the presentations and discussions. The participants list is included below, under Subchapter 8.3.
- Stakeholders were also given the opportunity to share their comments with the study team by returning the feedback form that was available since the end of April for download from the Commission's website (http://ec.europa.eu/information_society/media_taskforce/pluralism/study/index_en.htmm) and the form was distributed in hard copy during the workshop. The study team also received very useful comments via e-mail in different formats. An overview of stakeholders that provided feedback in writing or via e-mail is given below, under Subchapter 8.4.

All comments, questions, suggestions and critical remarks were carefully scrutinised. Several have led to changes and further improvements to the report. The following paragraphs summarise the concerns raised and how they have been accommodated in the final report.

8.2 Summary of Stakeholder Comments

8.2.1 Concerns about Use of the Media Pluralism Monitor

Reactions to the Preliminary Final Report were mixed, ranging from very positive and supportive 127 to quite hostile (qualifying the MPM as a "monster" in one case). Strong reactions of disapproval, however, systematically related to use of the MPM, rather than to the quality of the study. While the latter was not really put into question, several stakeholders had strong reservations about how the study would be used and for which purposes. There were major concerns over the risk of misuse of the monitor, in particular to justify more regulation at national or EU level and/or to check on contents, which in turn could affect the freedom of expression of journalists. The study was also blamed for trying to overcome the lack of a legal basis justifying any EC regulatory initiatives on pluralism by proposing a non-binding neutral and objective monitoring mechanism, even if the MPM is clearly being offered as a tool by the EC to stakeholders, including Member States, and even if there is no binding effect on Member States' own internal measures safeguarding pluralism.

See, for instance, the report by Mark Thompson on MediaPolicy.org, the website of the Open Society Institute Media Program and the Open Society Institute's EU Monitoring and Advocacy Program, entitled "The European Commission takes a bold step", http://www.mediapolicy.org/the-european-commission-takes-a-bold-step.



CE U





In reaction to these concerns, the study team would like to stress again that the objective of the present study was to develop a measurement tool, allowing a diagnosis of risks to media pluralism in various domains and areas, but not to prescribe specific remedies or actions. The need for more regulation cannot automatically be derived from the reported risks. The SMART evidence base needed to run the monitor is adequate to highlight risks and focus resources for further monitoring and investigation, but insufficient for regulation. The monitor is only a tool for systematic data gathering on media pluralism and for enhanced transparency. Its results should be interpreted with caution and the risk outcomes should be considered as a whole, always interpreting scores for individual indicators in the light of the scores relating to the other indicators – elevating some domains or indicators or diminishing others would skew the assessment of the reported risks. The knowledge that will be gained from the implementation of the monitor will help to rationalise the debate on media pluralism and will benefit multiple stakeholders. Not only policy makers, but also the industry itself will gain from the use of the monitor, since the management of reported risks can be a combined effort and possible actions can take various forms. Policy makers can opt for support measures in certain areas, or individual media companies can adjust their offers or strategies. Hence, regulation is not necessarily the first and best reaction in all circumstances. Moreover, the arguments underpinning the fear of overregulation also work in the opposite direction: the information obtained from the use of the monitor may also lead to the identification of redundant regulation and hence be used to review and/or reduce burdensome regulation. Stakeholders seemed unaware of this, possibly because risk-based methodologies have not so far been applied in the media sector.

The MPM itself does not call for a particular policy approach. Neither should it be interpreted as a call for harmonisation of the policies in the area. Its objective is only to define a common set of indicators and provide a more standardised approach for data collection and monitoring. The MPM is compatible with the various regulatory approaches that exist within the EU and leaves sufficient scope to account for national specificities both in its definition of border values (cf. the ex ante-profiling exercise) and in the interpretation of reported risks (cf. the ex post-interpretation guidelines).

It is also important to note that the MPM does not assess actual levels of media pluralism, but aims to identify risks for media pluralism. The use of content analysis as a method to detect such risks does not offend free speech.

8.2.2 Divergence of Regulatory Cultures in Different Media Sectors

Significant concerns were raised by print media representatives and associations as to whether the study sufficiently and adequately takes into account the different regulatory traditions and policy regimes that exist for licensed (broadcasting) and unlicensed (print) media. It was, for instance, stressed that newspapers and publishing houses have a right to be politically biased – the ultimate choice is made at the kiosk when the reader buys.

The study team is fully aware of the different regulatory approaches and is of the opinion that the study takes them into account. This is especially apparent when it comes to the legal indicators, where different instruments and standards are assessed depending on the type of medium to which the particular indicator relates. For example: the legal indicators for risk P1 'Political bias in the media' distinguish between public service media, private radio and television channels, and print media, both in respect of the standard applied – fair, balanced and impartial reporting for PSM, versus fair and accurate reporting for private broadcasting and print – and for the instruments in which the safeguards are expected to be found – statutory measures and ethical codes, versus ethical codes only. Moreover, in the description of the relevant indicators, explicit reference is made to the fact that "contrary to PSM, private









radio and television channels, respectively print media are allowed to follow an editorial line which might show specific political preferences". Fairness and accuracy are, however, minimal requirements commonly recognised and enshrined in journalists' ethical codes.

8.2.3 Different Impact of Different Media versus Equal Weight of All Indicators

Observations were made with regard to the different weight that different media may have in the assessment of media pluralism: the MPM contains indicators relating to both traditional and new media and both print and broadcasting media, but it was unclear whether and how the study accounts for the difference between them when it comes to their impact on the formation of public opinion and the democratising potential they may have. Research shows that television still remains the primary news source, for instance. The suitability of the MPM approach – applying equal weight to all indicators – was open to question, according to some stakeholders.

The study team acknowledges the different impact of different media, but decided to give equal weight to all indicators, irrespective of whether they relate to radio, television, print or internet: first, because giving more weight to certain indicators would lead to complex discussions about the selection of the indicators that should be given more weight in the calculation of average scores; and second, because such selection would have to be done at Member State level since the situation may differ from Member State to Member State. The latter would undermine the objective of having a common monitoring tool and would also open the door for manipulation. A system of equal weight for all indicators ensures, in the view of the study team, the largest possible degree of transparency at the stage of measuring the indicators. In the subsequent phase, the interpretation of results, there is scope to account for the different impact of different media. When the user describes the factors that should be taken into account in interpreting the reported risk findings, the fact that a high risk relates to the medium with the highest impact on public opinion formation in the country can be considered as an aggravating factor. This is further explained in Chapters 5.2 and 5.3 of the User Guide.

8.2.4 Objectivity of the Media Pluralism Monitor

Several stakeholders questioned the objectivity of the MPM, stressing that the measurement of various indicators requires a smaller or larger degree of subjectivity whenever they rely on judgements, rather than quantitative measurements. They therefore doubted that the monitor could be implemented by different people in a uniform way, and even doubted the feasibility of the whole exercise of constructing an analytical tool that is effectively neutral, objective and holistic, given that the selection of a definition, even a working definition, of pluralism and the identification of legal, economic and socio-demographic indicators, which support that definition, inevitably require a choice between different theories and approaches. At the same time, worries were expressed about the scope interpretation offers for insufficient transparency and political manipulation. Some observers see the monitor as a purely political instrument and not a technical one. They added that even if the measurement process is objective and transparent, the ultimate question of whether to intervene or not will never be objective.

Although the study team acknowledges that media pluralism is not merely a technical issue – being a normative concept, it is intrinsically also a political issue – the team is of the opinion that the MPM itself is not political. Its purpose is to make risks for media pluralism measurable, to enhance transparency and to provide a wider and stronger evidentiary basis for policy making in this area. The monitor belongs to the public domain, can be applied by a wide range of users, and provides full transparency about measurement methods, applicable









standards – *i.e.* the border values – and the calculation of (average) scores. These are described in detail in the User Guide, while the report explains how and on the basis of which methodologies the monitor itself has been developed.

The study team admits that absolute objectivity is impossible to achieve, but it would like to stress that, when developing the MPM, it has constantly strived for the largest possible objectivity and transparency. The report and the User Guide provide full transparency about the concepts, methods and thresholds used in the Monitor. The team is therefore of the opinion that the risk of political manipulation lies, not in the phase of measuring the indicators, but in the phase of interpretation of the resulting scores. The manipulation of results for political reasons is a risk which is, however, inherent in all measurement tools and indicator systems. This problem must not in itself be a deterrent to the application of the monitor and it can be largely overcome when users respect the recommendations for implementation formulated in Chapter 9. These recommendations stress the importance of implementation by a credible entity, of a participatory approach, and of the subsequent public sharing and wide discussion of results.

Finally, in this context, it should be noted that a group of observers explicitly expressed their appreciation for the qualitative aspects of the study. They stressed that a meaningful assessment of media pluralism should go beyond the quantitative aspects, which usually relate to structural elements of pluralism (plurality of players, market concentration, audience figures, revenues, etc.), and should also look into the actual output, *i.e.* the content itself. They also valued the two-step approach in the measurement of the legal indicators, not only assessing the existence of regulatory safeguards, but also their effective implementation.

8.2.5 Alternative Measurement Tools

One stakeholder questioned the preference for a risk-based approach in the development of the measurement tool. Observers suggested alternative systems, such as an approach based on achievements or on best practices, which were considered as more useful across the 27 Member States.

The study team recognises that different systems and approaches are feasible, but the Terms of Reference for this study required the development of "a risk-based analysis framework into which the three sets of indicators can be inserted". The objective was to create an instrument that detects risks to pluralism and shows the underlying causes, so that policy makers can take informed decisions when setting priorities and shaping policies. The goal of the MPM is not to regulate, but rather to monitor and collect data in a more systematic way; it offers a powerful instrument for guiding policy initiatives towards a more evidence-based and risk-based approach, ensuring that regulation is applied only where it is needed, hence, avoiding overregulation.

Other reasons why a risk-based approach was to be preferred over, for instance, a best practice approach, are that, in the view of the study team, the former is more appropriate to capture the breadth of issues relating to media pluralism, and more suited for an application of the MPM at the level of individual Member States. A best practice approach would require a simultaneous EU-wide implementation.

8.2.6 Complexity of the Media Pluralism Monitor

Various stakeholders criticised the complexity of the MPM and questioned the need for such a high number of different areas and indicators. They called for simplification and suggested focusing only on the most relevant issues and indicators - which in the view of some ought to be situated in the domain of political pluralism. Other observers, however, stressed the









importance of looking at the various aspects related to media pluralism and valued the holistic approach of the monitor. Some even suggested introducing additional indicators that were not introduced because of a lack of consensus in the academic literature (e.g. foreign ownership, vertical integration).

It should be stressed that the MPM categorises all indicators under six risk domains; so the monitor ultimately looks only into six different dimensions of media pluralism, which is a manageable number. The study team is of the opinion that, in mature democracies, media pluralism encompasses political, cultural, geographical, structural and content-related dimensions; therefore a rigorous assessment of media pluralism should scrutinise these different dimensions.

In selecting the relevant indicators, the study team aspired to strike a balance between rigour and usability. Limiting the exercise to a smaller number of risk domains (only ownership, or only political pluralism, for instance), or assessing these through a smaller number of indicators would run counter to the objective of developing a comprehensive tool and would lead to oversimplifications.

The study team also reviewed the additional indicators suggested by stakeholders, but remains of the opinion that these belong to the second tier indicators, because they do not pass the SMART-test used to construct the MPM; to cite two examples, because of the lack of an evidentiary basis that would permit conclusions to be drawn on any clear and consistent – positive or negative – correlations between combined or foreign ownership or vertical integration, on the one hand, and the level of media pluralism, on the other hand).

8.2.7 Relevance of Particular Indicators

The relevance of specific indicators was questioned, such as the ones relating to HR in the media sector, editorial independence, concentration in book publishing, investigative reporting and those relating to aspects that are already monitored on the basis of EU instruments, in particular in the area of European and independent works.

Representatives of the print and publishing sectors raised serious concerns about the inclusion of indicators on employment (risks C9 and G4) or editorial (e.g. risks C1 to C6, P1 and P2) decisions of private media entities, arguing that this interferes strongly with their editorial and entrepreneurial autonomy and freedoms. They stressed that each title chooses its own editorial line and structure, and uses a diverse set of talent covering a variety of issues with trained professionalism, without the need for restrictive regulatory quotas for the inclusion of different parts of the community in the staffing structure. Some indicators seem to imply that each media entity should have a proactive role to provide content for different interests or groups, whether there is a demand or not, and give the impression that they require some form of content control by authorities, through content monitoring and reporting.

The study team is of the opinion that these concerns relate to the possibility that the MPM could be subverted for political ends, rather than to the indicators themselves or the data they may generate. As explained in sections 2.3, 4.4 and 8.2.4, due care has been paid to the issue of manipulation. The indicators have been formulated in a neutral way and the User Guide provides the largest possible degree of transparency about the methods to measure and score them. Recommendations for implementation have been formulated in Chapter 9. However, no procedure can entirely exclude the possibility of manipulation.

The suggestion to remove the aforementioned indicators reflects print media's strong objections to public intervention in these areas, which in their view would run counter to the tradition of self-regulation in this sector. As stressed above, the monitor is only a diagnostic tool, created for systematic data gathering and for enhanced transparency, without









prescribing specific remedies or actions, and it is open for use by third parties other than public authorities. In particular, the need for more regulation cannot automatically be derived from the reported risks. The type of actions that may be taken in case of high risks is much broader than only statutory regulation; it could also encompass supporting measures, like subsidies, and nothing prevents the sector itself or even individual media companies from launching particular initiatives in response to a problem signalled by the monitor. If the range of indicators were only limited to those aspects that are eligible for statutory regulation, the MPM would not cover a number of aspects that are relevant for a comprehensive overview of the situation, leading to serious gaps in the results. The inclusion of the contested indicators is not in contradiction with the freedom of a media entity to hold its own independent, editorial line, since the indicators do not by themselves suggest any regulatory action.

They may only lead to the indication of a risk for a particular aspect of media pluralism, which may subsequently be addressed through a number of actions, following – as we suggest in Chapter 9 – an open debate, involving all stakeholders, about the most appropriate way to manage that risk.

With regard to the indicators on employment, there is a solid body of research demonstrating the link between diversity of workforce and diversity of media content, which explains why the study team included the risk C9 'Insufficient representation of different cultural and social groups in HR in the media sector'. This risk is measured through a limited number of indicators only. As for all other risks and indicators, it is important not to isolate the scores obtained, but to interpret them in the light of other reported results. Again, it should be stressed that by including indicators on media workforce, the monitor does not imply the need for restrictive regulatory quotas, nor does it imply the need for each individual media company to reflect the socio-demographic composition of the society in the composition of its workforce. It merely aims to generate data on the broader situation in that field in a particular Member State.

Concentration in book publishing is included, since it has been a concern of competition authorities and pluralism advocates in a number of nations. Concentration in this sector can lead to pricing power, control over related production and distribution resources used by smaller publishers, and fewer titles overall.

Assessing risks for political pluralism in the media through – amongst others – an indicator on investigative reporting disclosing the hidden actions of various political actors or groups is justified. Investigative reporting in the political sphere is about journalistic disclosure of an issue of public relevance that (a) public figure(s) want(s) to hide. Absence of investigative reporting as a technique in reporting politics indicates a risk of insufficient sources of information for citizens about the misconduct of politicians; where there is no possibility for such misconduct to be the subject of journalistic investigation, its absence may indicate concentration of political power and as such suggests a risk of political bias in the media.

The fact that certain indicators in the MPM relate to issues that are already subject to other, existing monitoring activities should not prevent their inclusion in the MPM when these issues have a clear link with media pluralism. Such is, for instance, the case with some of the indicators on European and independent works, or on the right of reply. The fact that the AVMS Directive obliges all Member States to install regulatory safeguards in those areas does not render these legal indicators redundant, since they do not only assess the mere existence of such safeguards, but also their effective implementation. Moreover, the use of existing data sources and reports – such as the biennial reports of the Member States and the Commission's Communications on the promotion of EU works and independent production – facilitates the use of the monitor and contributes to its feasibility.









8.2.8 Missing Risks and Indicators

8.2.8.1 New Media

A number of stakeholders pointed to an alleged absence or, at least, under-representation of indicators on new, particularly online media. They argue that the report focuses on risks which are likely to play a less prominent role in the future, such as high ownership concentration in terrestrial television or in magazines, and tends to ignore the impact of the explosive growth in consumer choice in media since the 1980s – a growth which has come in successive stages including the market entry of private television groups, the move to digital television and the growth of the internet. A greater emphasis on new players in the media market, such as for example search engines and infrastructure providers, would serve to make the MPM a tool which more accurately reflects the real issues confronted by European media today. Suggestions were made to include, for instance, indicators on ownership concentration in infrastructure provision and networks, as well as ownership concentration in internet service provision, such as search engines.

Our response to these concerns is two-fold. First, new media are included and assessed in the MPM by a number of economic, socio-demographic and legal indicators that either focus on those media only, or that include online media as part of a broader assessment – as far as reliable methods to measure those aspects are available. Several indicators also assess risks related to infrastructure provision (for example 09.1, P7.1, G2.6, G6.3 and G6.4, T1.6, etc.).

Second, the introduction to the User Guide draws the attention to the growth in the number of distribution platforms, increased media delivery and content offer, increased consumer choice, and paradigm shift from a supply to a consumer-driven model, all following the recent economic and technological developments. It is acknowledged that new opportunities afforded by broadband, the Internet, convergence, blogging, social networking sites, mobile phones and other forms of instant electronic communication could result in the obsolescence of traditional means of measuring and ensuring media pluralism and an increased number of other tools which States could use to ensure pluralism. However, while it is true that the Internet plays an important role in the democratisation of the public sphere and widens the options available to citizens to join a public debate/communication, this does not (yet) invalidate anxieties about media concentration and risks for media pluralism in the traditional media sectors, which continue to play a predominant role for the creation and dissemination of diverse content in all Member States.¹²⁹

¹²⁹ Studies show, for instance, that the number of people using the internet as their primary source of news remains relatively limited in many countries. They also state that television remains the primary source of information for most people, in spite of the rise of new communication technologies such as the Internet, and that television is still widely considered to be the most influential medium in forming public opinion. See, amongst others: The State of the News Media (2009). An Annual Report on American Journalism. (Project for Excellence in Journalism); The Pew Research Center for the People & the Press, April 2008 Media Survey: Audience Segments in a Changing News Environment: Key News Audiences Now Blend Online and Traditional Sources; EUMAP (2005). *Television across Europe: Regulation, Policy and Independence (2005)*, Volume 1, Budapest: Open Society Institute, p.21, http://www.eumap.org/topics/media/television europe.





¹²⁸ A comparison of statistical data on most popular blogs and news sites from different providers and sources (such as Technorati, Nielsen, Blogpulse, PEW, Hitwise, etc.) show huge variations, which are partly the result of the use of different methodologies. This renders it difficult – at least for the time being – to develop reliable methods, based on suitable and methodologically reliable data.





8.2.8.2 Pan-European Ownership

Inclusion of one or more indicators on pan-European ownership of media was also suggested, with the justification that, when a sufficient proportion of the offer in the overall media market is represented by a pan-European or worldwide media company, there is a risk that content will become increasingly uniform in the countries where the company is represented.

Since media markets are still mainly national for linguistic and cultural reasons, the MPM's focus lies on assessing risks at Member State level. Potential problems arising in case of high levels of foreign ownership in Member States' media markets were considered, but possible economic and legal indicators were moved to the second tier, because of an insufficient evidentiary basis to permit conclusions to be drawn on any clear and consistent correlations between foreign ownership and the level of media pluralism. Considering that the internal market rules carry a presumption in favour of trans-frontier investment, second tier indicators on foreign ownership have been limited to non-EU ownership. But, even if the scope of these indicators would be broadened to include also intra-EU ownership, this would not alter the conclusion reached that the evidence is currently not developed to such a stage that clear and consistent correlations between foreign ownership and levels of media pluralism can be established. The issue of uniformity of media content across countries one potential consequence of pan-European ownership although there is no academic consensus as to its inevitability 130 - was also considered during the process of developing the indicators. At the indicator assessment stage - step 5 in the development of the riskbased framework, as described in section 6.4.3 of the present report - it was, however, decided to put the relevant cultural domain socio-demographic indicator, analysing the impetus amongst media suppliers to share and recycle content, into the second tier. Both measurement and implementation were considered problematic, implying that the indicator did not meet the "measurability" criterion of the SMART-test.

8.2.8.3 Over/Under-representation of Public Service Media or Commercial Media

Several – sometimes contradicting – suggestions were made by representatives of PSM, on the one hand, and the commercial media sector, on the other hand, reflecting the ongoing debate about the financing of public broadcasters in general, and the development of online services by public broadcasters in particular. The first category of comments called for more attention to be paid to under-financing and under-representation of PSM, for instance by adding separate indicators referring to the ratio of consumer spending on PSM – which could include the licence fee – or assessing regulatory caps on PSM spending on new media, or quantitative limitations regarding online services both in general, or in respect of some genres – like sports – or services which can be offered on line by PSM. The second category of comments criticised the perceived omission of risks relating to market foreclosure by a dominant publicly funded broadcaster, or risks to a sustainable advertising-funded landscape

Ownership in Central and Eastern European Media: Ownership, Policy Issues and Strategies" (available at http://europe.ifj.org/en/articles/eastern-empires-), foreign ownership may also bring potential benefits to developing media economies in Europe. Threats to media pluralism rather result from a lack of disclosure of the full extent of the holdings of transnational media enterprises in all the EU countries in which they operate, or too little respect for rights of employees, or for cultural and national particularities. The Media Pluralism Monitor deals with these issues in several indicators in the domains of cultural, political and geographical pluralism in the media.



C E U





in markets with dual-financed and/or overcompensated PSM. It was suggested that such threats be measured, for instance, through an indicator comparing the state aid available to the public broadcaster and the resources available to its main national free-to-air competitor. This would alleviate the concern that, all too often, the resources of the 'private sector' are lumped together and contrasted with those available to the public broadcaster, without any regard to the number of private channels existing on the market.

The study team is of the opinion that it has struck a fair balance between the risks of overand under-representation of either public or commercial media, aspiring to the highest possible level of neutrality in this sensitive debate currently taking place in most Member States and at the European level in the context of the application of state aid rules and the new Broadcasting Communication. The current version of the MPM measures various aspects of these risks through a number of economic, socio-demographic and legal indicators in the domains of media types and ownership (see in particular indicators T1.1-T1.5, T5.1-T5.3 and O1.1-O2.3). Inserting additional indicators might jeopardize this balance and would not lead to additional information that would permit any further improvement in the assessment of these risks. Often, indicators suggested by stakeholders are already covered by existing indicators and – in the light of the balance that had to be struck between comprehensiveness and user-friendliness – the team considers it inappropriate to duplicate those or split them into several separate indicators which would not lead to substantial new insights. Table 133

With regard to PSM presence in new media, the study team took as its starting point the Recommendation of the Committee of Ministers of the Council of Europe on the remit of public service media in the information society of 31 January 2007, which is in its view a reliable document. Such recommendations — adopted by consensus — result from benchmarking exercises and the guidelines or proposed measures in these instruments represent best practices and therefore qualify as European standards. In this Recommendation, the absence or under-representation of PSM in new media is considered a risk for pluralism, and member states are recommended to "guarantee public service media, via a secure and appropriate financing and organisational framework, the conditions required to carry out the function entrusted to them by member states in the new digital environment, in a transparent and accountable manner" (emphasis added). The amount of financing and proportion of employees dedicated to new media are therefore considered as the most relevant indicators for assessing the risk caused by absence or under-representation of PSM in new media, together with an indicator on regulatory safeguards in this area.

¹³³ This is also the reason why the study team prefers not to add, for instance, a "robust reference to measuring insufficient financing for independent media as a result of over-regulation in advertising", as it believes that the problem will sufficiently show up in indicator T3.2 (ratio of advertising expenditures per capita to GDP per capita).





¹³¹ European Commission (2009). (Second) Draft Communication on the application of State aid rules to public service broadcasting, 8 April 2009, available at the website of DG Competition: http://ec.europa.eu/competition/consultations/2009_broadcasting_review/broadcasting_review_en.pdf (the new communication will review and replace the 2001 Communication on the application of State aid rules to public service broadcasting, O.J. [2001] C 320/5).

Please note that these indicators have been revised in order to identify more precisely the underlying cause of the unequal spread of audiences and finances between public and commercial media, which can be either under-representation of public media or under-representation of commercial media.





The legal indicator on regulatory safeguards in this area has deliberately been formulated in a very general way, and does not aim to scrutinise the PSM's remit and financing. This would inevitably pull the user into the – politically contentious – discussion of the compatibility of this remit and financing with EU state aid rules, which requires complex legal and economic analysis. The study team therefore decided not to take up any of the additional indicators dealing with regulatory caps on PSM spending on new media, or quantitative limitations regarding online services in general or with regard to specific genres of services which can be offered online by PSM, as suggested by one of the stakeholders. This would clearly exceed the scope of the MPM. Some of these concerns have been addressed in indicator T5.1, by extending the questionnaire for assessing the effective implementation of regulatory safeguards with regard to PSM's presence in new media. It should, however, be stressed that the aim of that indicator is *not* to assess all opportunities and threats in relation to the development of new services by PSM, but merely to assess the risk consisting of the absence or insufficient engagement of PSM in new media.

Finally, it is important to note that the opposite risk, over-representation of PSM in new media, thereby threatening existing or new private initiatives, is also accounted for in the MPM, and will show up in other indicators, for instance O6.1-O6.3 (concentration in Internet content provision).

Some stakeholders questioned the mere inclusion of indicators relating to underrepresentation of certain media, drawing the attention to the fact that "the underrepresentation of one medium relative to the other media may be a sign of lack of demand by the public for that medium, which reduces the potential profits a company could make in entering the market". The study team appreciates these suggestions; however the MPM represents a monitoring tool aimed at detecting the presence of a potential risk for pluralism. Therefore all interpretations are left to the user who can decide to further investigate the situation depicted by using the MPM.

8.2.8.4 Concentration in News Agencies

One of the stakeholders pointed to the threat to media pluralism resulting from high concentration in the news agency market, and more particularly from the situation in which a great number of media all use the same source of information. To measure the risk related to insufficient pluralism of news agencies, it was suggested to include in the MPM another indicator applying a four-firm concentration ratio (CR4) in that market.

In response to this comment, it should be noted that most nations have only one national news agency because scale economies make it difficult to support multiple agencies. Media in all nations, however, have the ability to subscribe to international news agencies (like Reuters and Associated Press) and those from other nations (AFP, DPA, EFE, etc). Looking at the broader issue of concentration of news sources in general, the MPM contains several indicators assessing risks in this area, including an indicator focusing in particular on the probability of a threat arising through certain 'source monopolies' that may dominate the local news market and/or affect the public's access to alternative local news/information suppliers (G5.1).

8.2.9 Suitability of Particular Methodologies

The suitability and feasibility of certain suggested methods for measuring the indicators was questioned in the light of existing alternative methods and/or the lack of available data. Reliance on computerised content analysis was advocated together with the use of composite weeks in a more systematic manner.









The study team has carefully scrutinised proposed methods, checked their accuracy and consistency, and adjusted the relevant drafting in the report where appropriate. More details on proposed content analysis methods have now been included in the User Guide.

The same exercise was carried out with regard to what were perceived as vague terms or concepts. The use of the term 'minority' group was criticised in respect of women and elderly. However, in the academic literature, but also in policy documents on social inclusion and social justice, it is common to cover all social groups which face problems of exclusion and discrimination - inequality - in respect of access to various public resources, including the media, on the basis of their collective/group identities and differences from dominant groups under the terms 'marginalised', 'de-privileged', 'vulnerable' or 'minority' groups. It includes groups differentiated on the basis of ethnicity, nation, language, religion, but also on the basis of age, gender, sexual orientation, disability etc.¹³⁴

With regard to the measurement of ownership concentration, criticism has been expressed on the use of Top4 and Top8 measures. The study team would like to remark that those measures are simple to calculate and allow the user to detect a possible risk for pluralism. In case a risk is detected, the user will first check if that risk is counterbalanced by other factors or if the situation needs to be further investigated with more sophisticated tools. The suggestion to include indicators capturing the volatility of market shares and therefore the dynamic of market conditions is valuable. However, the application of such indicators and implementation of the related measurements would become too complicated. The same holds true for the suggestion to take into account the shareholders' structure within companies having a dominant share of the market.

Another gap pointed out was the lack of a theory on how to define relevant markets and the fact that the markets proposed are simply segmented on the basis of the technology adopted (*i.e.* terrestrial TV as one market, satellite, DSL and cable TV another, radio a third and so on). In addition, the study was criticised for proposing also to measure the level of concentration across all media types, but again without providing a theoretical justification for assessing concentration first on individual markets and then across all of them.

The study team acknowledges that the markets suggested in the study do not necessarily coincide with relevant markets in the sense of competition law, but – as the author of the previous comment notes himself – it is not required to measure concentration using antitrust markets for the purpose of assessing pluralism. Nor is it necessary to provide an extensive theoretical background in the User Guide to explain how users should apply HHI and Top4/Top8 measurements. For some indicators these methods apply to a particular media sector, others apply across media sectors, to provide the user with both a fragmented and a general picture of risks resulting from concentration. It is then for the user to decide whether a risk of high concentration in a particular sector can be mitigated by low risks in other sectors (or in the media landscape in general).

See, for instance, Marion, I.Y. (2005). *Pravednost i politika razlike*. Zagreb: Naklada Jesenski i Turk, pp. 57-64 (originally published under the title *Justice and the Politics of Difference*, Princeton University Press, and Internews Europe, the Media Diversity Institute & International Federation of Journalists (IFJ), "The Wider Picture: Social Cohesion, Media & Policy Leadership" in: *Media4Diversity - Taking the PUlse of Diversity in the Media, A Study on Media and Diversity in EU Member States and 3 EEA Countries*, Study for the European Commission (DG Employment, Social Affairs and Equal Opportunities, Unit G.4), March 2009, pp. 10-13. Available at: http://ec.europa.eu/social/main.jsp?langld=en&catld=89&newsld=512 or http://www.media-diversity.org/articles-publications/EUL1469 MediaDivers 090514 web v%5B1%5D.2.0.pdf.



C E U





8.2.10 Border Values

The use of identical border values in all Member States has been criticised by a number of stakeholders. In relation to this, some have stressed the inappropriateness of using the Monitor as a tool to compare the situation of media pluralism between EU Member States. They are not at all convinced that jurisdictions can – or should be - compared using this tool given that different data will be available in each country.

In particular, criticism focused on the use of the same thresholds for ownership concentration in different media markets and across all countries despite the fact that different markets may be characterised by different levels of fixed costs and barriers to entry. According to this critique, the magnitude of the fixed costs matters because if they are very high – the case in many media markets – concentration may be economically efficient. In addition, in order to cover these high fixed costs media companies may attempt to attract as many viewers as possible by offering a wide range of opinions and programs, thus compensating for the low degree of external pluralism with a high level of internal pluralism. Barriers to entry are also important because the higher the barriers to entry the more concerned one should be by a high level of concentration. It was suggested that this problem could have been mitigated if an indicator that assessed barriers to entry had been included, for example measurement of the rate of entry/exit of players in the market.

The study team would like to underline that a number of other stakeholders explicitly and strongly supported the use of identical border values and the possibility of comparison which the Monitor in its current version allows, although it does not mandate such comparison. The team is of the opinion that differences amongst Member States should not lead to deviations in border values that go beyond what is currently proposed in the ex ante profiling mechanism. In its current form, this mechanism allows a differentiation in border values for most of the economic indicators – while remaining uniform in formulation and measurement method across countries and across different media sectors - according to population size and GDP per capita. The majority of stakeholders consider these factors also effectively as the most relevant and appropriate. When a user finds the presence of other factors – such as entry barriers - so relevant as to motivate or justify why they need to be invoked as mitigating factors, he/she is free to do so at the stage of the ex post interpretation. In this phase, it is also possible to contrast low degrees of external pluralism with high levels of internal pluralism, to explain why certain actions need or need not be taken, since the MPM is specifically designed to look at all these various aspects at the same time, rather than focus on only one aspect, like external pluralism.

8.2.11 Testing of the Media Pluralism Monitor

Questions were raised with regard to the testing of the prototype and the lessons that had been drawn from this testing. It was suggested that the Chapter on the testing in non-EU countries should not be limited to QCT members' comments on the technical aspects, but also elaborate on the substantive comments they had on the principles and methods of the MPM. In reaction to these requests, the study team has provided more details on those issues in Chapter 7.2.

8.2.12 Overall Evaluation of the Media Pluralism Monitor

Various stakeholders responded to the five-point Likert items in the feedback form, evaluating the feasibility, effectiveness, scalability, user-friendliness and overall quality of the MPM. The answers show that the study receives wide appreciation for its quality; stakeholders consider it an academically sound, very detailed and very well drafted account









of the traditional indicators of media pluralism. All respondents scored the study as good or average; no one scored the overall quality of the work as poor. When the response was 'average', it was explained that this score was a composite resulting from, on the one hand, the MPM being seen as a thorough piece of work, "which is the best attempt yet at introducing an objective, neutral tool into debates on European media ownership", but, on the other hand, strong reservations about the practical application of the toolkit.

Some stakeholders questioned the utility of the MPM as currently most EU Member States already regulate this area (in addition to competition rules that also apply to prevent abusive concentration). It was underlined that the EU has no such competence to regulate media pluralism, but that this is and should remain a competence of the national governments.

Other stakeholders expressed support for the initiative taken by the European Commission and the study team for making a serious attempt to engage with the pluralism dossier in an objective, neutral manner. They underline that the media sector has long been concerned that regulation of their activities is influenced as much by abstract or political considerations as by empirical data – certainly when it comes to discussions about media pluralism. They are therefore positive about the initiative, which they see as a step forward in resolving the current lack of evidence-based policymaking.

When it comes to the user-friendliness of the MPM, the User guide is generally considered comprehensive and understandable, containing an appropriate level of detail. Despite the fact that the User Guide is seen as "very clear", some find it long to read and not so easy to navigate. One stakeholder suggested that the User Guide would benefit from integration as an 'online help function' into the Excel spreadsheet itself – if technically possible – to enable real interactivity and context-sensitive help and explanations.

The feedback form also contained the following working hypothesis¹³⁵ in relation to time frame and resources: three to five months for a first application, depending on availability of data in a country, and one to three months for subsequent applications, with a staff of 3,5 full time experts (FTE), consisting of 1 FTE expert with a legal background, 1 FTE expert with an economic background, 1 FTE expert with a social science background, 0,5 FTE risk expert. Reactions to this hypothesis were mixed. While some stakeholders tended to agree with it, others found the staff estimates very low. Some commentators were sceptical given the fact that media markets are increasingly complex constructions; they considered it unlikely that one lawyer and one economist would be adequately skilled to analyse properly the range of issues likely to arise.

Finally, with regard to its effectiveness, various stakeholders confirmed their confidence in the potential of the MPM to deliver what it is built for: a transparent and neutral monitoring tool; provide more transparency about the level of risks to media pluralism in the various Member States, and as such, contribute to public debate; ensure comparability between Member States – although it should be noted that some stakeholders strongly oppose the idea of comparability as such – and help users to define priorities in investigating problematic areas further and/or manage risks in relation to specific aspects of media pluralism.

This working hypothesis has not been further elaborated in Chapter 9, given the fact that the objective of the study was to construct a tool which would be open for use by a wide range of stakeholders. Hence, the time frame and resources required to implement the MPM may considerably vary depending on the user.



C E U



8.3 Stakeholder Workshop: Participants List

ADEM Skender Ministry of Culture

ANDRAU Pierre-Yves European Commission, INFSO A1

APPEL Ben Vlaamse Media Maatschappij

ARINO Monica Ofcom

ARRIAZA IBARRA Karen Universidad Complutense de Madrid, Dept. CAVP I

BARZANTI Fabrizio European University Institute

BASIC HRVATIN Sandra Faculty of Humanities Koper, Slovenia

BECKER Ann Lagardère SCA

BERGMAN-TAHON Anne Federation of European Publishers

BIANCHI Elena European Commission

BLANCHART Jean-Louis Service des Médias (Communauté française de Belgique)

BONEVA Axenia Ministry of culture
BRAAM Irene Bertelsmann AG

BRAVO IVORRA Sandra C.M.T.

BRUYNEEL Stijn Vlaamse Regulator voor de Media

BUCCIROSSI Paolo Mediaset

BURGGRAF Juergen ARD-Liaison Office
CARTON Johan Ernst & Young Advisory
CAVALLIN Jens University of Kalmar

CELOT Paolo EAVI - European Association for Viewers Interests

CELSING Anna Freelance

CHANSEL Joanna ACT - Association of Commercial Television in Europe

CHRISTODOULOU Andreas Ministry of Interior

CHRYSOPOULOU Sophia European Publishers Council

COLLIN MASHILE Dimakotso ICASA

COSTA E SILVA Elsa University of Minho (Portugal)

CUNNINGHAM Frank DG INFSO

DAL ZOTTO Cinzia MMTC, JIBS, Sweden & University of Neuchâtel, Switzerland

DE COCKBORNE Jean-Eric European Commission, INFSO A1

DE WIT Pieter CMFE

DEFREYNE Elise FUNDP-CRID

DEL RIO Olga UNIVERSIDAD AUTONOMA DE BARCELONA

DELAERE Simon IBBT - SMIT

DEMIRBILEK Huseyin RTUK

DESMARETZ Koen Flemish government









DESWARTE Céline Cullen International

DEVOLDERE Paul hyphen

DEZSERI Kalman European Commission, INFSO A1

D'HAENENS Leen K.U. Leuven

DING Susanne Beautragter der Bundesregierung für Kultur und Medien

DOERR Renate ZDF
DRAGOMIR Marius OSI

DU BOUËTIEZ Gaël European Intermediation

DUPONT Arnaud Headway International

ELORANTA Jaana Turku-Southwest Finland European Office

EPAMINONDAS Neophytos Cyprus Radio - Television Authority

EVENS Tom IBBT - MICT

EVERAERDT Jill Permanente Vertegenwoordiging bij de EU

FAUTRELLE Severine CANAL+

FERRO Luis GMCS - Department for the Media

FONTANEL Héloïse Media Consulting Group FORDYN Alex Vlaamse Dagbladpers

FRANK Nicola EBU

FUEG Oliver Centre for European Governance, University of Exeter GARCIA CASTILLEJO Angel Comision del Mercado de las Telecomunicaciones

GERBER Oliver Mission de la Suisse auprès de l'UE (Télécoms-Audiovisuel)

GILLIS Dieter Vlaamse Regulator voor de Media

GOERENS Pierre Service des médias et des communications, Luxembourg

GOMES DA SILVA Sérgio Department for the Media (Portugal)
GRUBER Marc European Federation of Journalists

GUARNERI Elena European Commission

GUTHUS Gudbrand Norwegian Media Authority / Medietilsynet

HAVRANEK Heidi Permanent Representation

HAUK Maxim ACT- Association of Commercial Television in Europe

HERROELEN Patrick Plantijn Hogeschool

HITCHENS Lesley University of Technology Sydney

INGLEBERT Xavier Direction du Développement des Médias
JELIC Tomislav Ministry of Culture, Republic of Croatia

JOSEPH Anne Reed Elsevier

JOSÈPHE Pascal International Médias Consultants Associés / Certimedia

KAKKAR Samant Veer LHC

KAPFER Daphne European Commission

KARSTENS Eric European Journalism Centre (EJC)









KERREMANS Robin ICRI K.U. Leuven - IBBT

KLIMKIEWICZ Beata Jagiellonian University, Krakow, Poland

KOOLS Ingrid VRM- Flemish Media Regulator

KUCZERAWY Aleksandra ICRI K.U. Leuven - IBBT

LAUF Edmund Commissariaat voor de Media (Dutch media authority)

LAVAL Estelle RTL Group

LEFEVER Katrien ICRI K.U. Leuven - IBBT

LEÓN BURGOS Diego Delegation Government Canary Islands

LEURDIJK Andra TNO Information and Communication Technologies

LEUSCH Patrick Deutsche Welle Akademie

LHOSTE Cécilia European Commission

LLORENS Carles Universitat Autònoma de Barcelona

LORENZON Carolina Mediaset

MAGGIORE Matteo BBC

MAHON David European Federation of Magazine Publishers

MAMPAEY Sandrien Vlaamse Dagbladpers

MARIA Corominas Piulats Consell de l'Audiovisual de Catalunya

MARTINS Luis Unversidade Nova de Lisboa MARTORELLI Simona RAI Radiotelevisione italiana

MCCAUSLAND Hannah ENPA - European Newspaper Publishers' Association

MEISSNITZER Heidemarie Perm. Repr. of Austria to the EU

MICHEL Frederic News Corporation

MIKELSONE Jolanta Permanent Representation of the Republic of Latvia to the EU

MILLAR Hartley Europrofile Ltd (Managment Partners)

MILLS WADE Angela European Publishers Council

MITROPOULOU Glykeria Representation Permanente de la Grèce Auprès de l'UE

MODOUX Magali Certimedia

MOHEDANO-BRÈTHES Rubén DG COMM - Audiovisual Task Force
MÒNICA Gasol Tost Consell de l'Audiovisual de Catalunya

MORRISSEY Bill Communications, Energy & Natural Resources Dept. Dublin

MOSSERAY Paul-Eric CSA - Communauté française Belgique

MURRI Claudio Time Warner Europe

NANDI Alok Architempo

NEHM Florian Axel Springer AG
NEHM Florian Axel Springer AG

NEYTS Freddy Roularta Media Group NV/SA

NI BHROIN Niamh Broadcasting Commission of Ireland

NIEMINEN Hannu University of Helsinki









NIERI Gina Mediaset

NIIRANEN Valtteri European Newspaper Publishers Association

O'BRIEN Anne Broadcasting Complaints Commission

OEKONOMOPULOS Silke EBU

OTTEN Rik Arteveldehogeschool

OZTURK Nurullah RTUK

PALMEIRO João Portuguese Media Confederation

PAMME Philip Media Authority of North-Rhine Westphalia

PAPAGEORGIOU Alia New Europe

PERSIANI Loucia Cyprus Radio - Television Authority

PERSSON Martin Ministry of Culture, Sweden
PETKOVIC Brankica Peace Institute, Ljubljana

PICARD Robert Jönköping International Business School - MMTC

PILCHER Philip British Sky Broadcasting Limited

REIJNDERS Nol Ministery of Education, Culture and Science

RIVIERE Irena EC

RIZZI Alessandro Italian Permanent Representation to the EU

ROEVER Andreas EU-Commission

ROSSI Guiseppe Mediaset

RUETTEN Wilfried European Journalism Centre

RUNGE Jan KEA

RUSSELL Mary Associated Newspapers Limited

SALOJÄRVI Virpi Helsinki EU Office

SCHICK Serge Headway International

SCHUMACHER Stephan Bertelsmann AG

SERRANO Estrela Entidade Reguladora para a Comunicação Social (ERC)

SJAATIL Kjersti European Commission

SNEED Vincent AER - Association of European Radios

SORTINO Sebastiano AGCOM

STOFFREGEN Katrin Cabinet Stoffregen

STOIMENOV Gueorgui Council for Electronic Media, Bulgaria STRANO Angelo PROJEURO European Consultant SUKOSD Miklos CMCS, Central European University

TAMBINI Damian London School of Economics

TERZIS Georgios VUB

THIEC Yvon Eurocinema

THOMPSON Mark OSI

TOM Krieps Conseil national des programmes









TRAIMER Matthias Federal Chancellery

TRAPPEL Josef University of Zurich, Switzerland
TURRIN Enrico Federation of European Publishers

TUTTLIES Utta ACT- Association of Commercial Television in Europe

VALCKE Peggy ICRI K.U. Leuven - IBBT

VAN DALEN Arjen University of Southern Denmark

VAN DEN BERG Karin Ministry of Education, Culture and Science

VAN DEN BULCK Hilde University of Antwerp

VAN GAAL Inge inma

VAN IERSEL Rob Dutch Permanent Representation to the EU

VAN LOON Ad X-Media Strategies

VAN ZOLINGEN Gino NLkabel (Dutch trade association cable companies)

VANDERZANDE Suzanne Media Task Force, EC

VANFLETEREN Luc Telenet

VAPTSAROVA Maya Council for Electronic Media

VAREINE Lucile Cabinet DN

VERHULST Stefaan Markle Foundation

VERILHAC Stephanie EADP

VON ZANTHIER Sabine Representation of Niedersachsen to the EU

VONDRACEK Anna KEA European Affairs

VOORHOOF Dirk UGent / VRM

WAGENER Laure Représentation permanente du Luxembourg auprès de l'UE

WALLNER Cornelia University of Vienna + SORA Institute Vienna

WATSON BROWN Adam European Commission, INFSO A1

WILLEMS Valérie Cullen International

WITTEK Alexander Eastern European Acquisition Pool

YAKOVENKO Indira PARFIP Lease

ZACCHETTI Matteo EC

ZACHAR Balazs Prime Minister's Office ZIEMER Sonja European Commission







8.4 List of Written Contributions

The study team would like to thank the following organisations and individuals for their valuable comments on the Preliminary Final Report:

Association of Commercial Television in Europe (ACT) (Ross Biggam)

Association of European Radios (AER) (Vincent Sneed)

Bertelsmann AG (Irene Braam, Stephan Schumacher)

Cavallin Jens, Department for Communication and Design, Kalmar University

European Broadcasting Union (EBU)

European Journalism Centre (EJC) (Eric Karstens)

European Newspaper Publishers' Association (ENPA) (Valtteri Niiranen)

European Federation of Magazine Publishers (FAEP) (David Mahon)

European Publishers Council (EPC)

Gatt Beatrice

Gibbons Tom, University of Manchester

Hans-Bredow-Institut (Wolfgang Schulz, Regine Sprenger)

Headway International (Arnaud Dupont)

Mediaset S.p.A.

Mitropoulou, Glykeria (Perm. Repr. of Greece to the EU – in personal name)

het Persinstituut / Nederlandse Nieuwsmonitor (Kees Spaan, Otto Scholten, Nel Ruigrok)

Van Dalen Arjen, Centre for Journalism – University of Southern Denmark

Verband Privater Rundfunk und Telemedien (VPRT)

Vlaamse Regulator voor de Media (Ingrid Kools, Stijn Bruyneel)

We are also grateful for the useful remarks submitted by Member States' authorities on the country reports in Annex III, and would like to thank, in particular, Caroline Uyttendaele, Pierre Goerens, Pedro Berhan da Costa and Vibeke G. Petersen who were very helpful in improving the country reports on Belgium, Luxembourg, Portugal and Denmark.









9 IMPLEMENTATION AND UPDATE OF THE MEDIA PLURALISM MONITOR

9.1 Organisational Issues Regarding Implementation

A detailed outline of the concrete implementation of the monitoring tool was not part of the remit of the present study. The research team would nevertheless like to formulate the following recommendations and stress a number of points which it believes are crucial for a transparent and reliable implementation.

9.1.1 Potential Users

The MPM is open for use by a wide range of stakeholders, including not only regulators or ministries, but also NGOs, parliamentary committees, academic scholars, civil society organisations, media companies, etc. It is recommended that implementation is done by a credible entity, in a transparent manner, and in consultation with stakeholders. The implementation can be a combined effort of multiple stakeholders, relying for instance on input from regulatory bodies, market actors, NGOs and academics.

Major tasks include ensuring access to databases that have been built by national regulatory agencies, international organisations and academic research centres; systematic data collection; the accumulation of new data in original research; processing data into the MPM; and the interpretation of results in national case studies as well as European, regional, and profile-based comparative perspectives. From the second cycle of implementation (see below) longitudinal perspectives are added. In national as well as comparative case studies regarding the state of media pluralism the use of appropriate numerical and qualitative evidence should be required.

One way to meet the need for different types of expertise is through the set up of expert panels. Such panels should include experts who are familiar with specific aspects of media pluralism across Europe (in the legal, socio-demographic and economic areas) as well as national experts who can access national data sources and conduct research in the respective national languages.

It is of the utmost importance that results obtained from the measurement of indicators are publicly shared and subjected to a wide and democratic debate. A broad range of stakeholders should be consulted before making decisions on regulatory, policy or other actions to be taken in reaction to reported risks.

9.1.2 Schedule of Implementation

How often should the MPM be implemented and what should be the schedule of its regular review and update? The research team suggests regular, biennial implementation (for the first time, in 2010 and followed up in 2012). In the period of two years, data could be systematically collected, the trends in media pluralism and related risks could be identified, and a proper time period could be secured for substantial discussion of results. In terms of the time required for data collection, a realistic estimate is that for a first implementation round, data could be collected and national reports produced in a period ranging between six and ten months. For subsequent rounds of implementation, the period of data collection and producing of national reports will be significantly less (our estimate is four to six months).









Where new data have to be produced, the timeframe may have to be adjusted in line with the special requirements that this imposes.

9.2 Updating the Media Pluralism Monitor

The research team also suggests regular review and update of the MPM itself. On the basis of the experiences of the biennial implementation process and its results, as well as regular surveys of the impact of new technological, market, social or policy trends that are relevant for media pluralism (cf. Chapter 3 of the present report), regular reviews of the MPM should be conducted. This may entail review of all or some indicators, as well as research methodologies and related data sources. In the process of review the relevance of each indicator and its corresponding methodology should be assessed in order to allow for necessary changes in the research methodology.

In a similar vein, trends in technological, market, social or policy development may make it necessary to include new indicators in the MPM. This may be especially important in the area of new media, where technological breakthroughs in hardware and software, new media genres, markets and business models as well as novel modes of social communications lead to massive changes in media use and restructuring of audiences (cf. Chapter 3). Such changes may require the introduction of new indicators in the MPM to the extent that appropriate and reliable methods are available. The development of new indicators and methods of measurement should be collaborative in nature and not be forced onto the MPM update cycle, considering that premature adoption of new indicators may have negative implications for the integrity of the MPM. In terms of organisation, the revision and update of the MPM should be conducted in a transparent way, by a panel of independent experts representing various types of expertise, disciplines, and regions in the EU, in cooperation with national experts, and representatives of media regulators.

In conclusion, a biennial implementation cycle could include measurement rounds in 2010 and 2012 to provide for a regular update of the indicators and to gather sufficient experience with practical assessment and possible data generation problems. In the run-up to a third implementation cycle, the methods could then be reviewed and the discussions necessary to ensure comparability of the measurement tools to be used across jurisdictions conducted. These discussions should be timed to occur in parallel to or shortly after the data collection process for the second implementation period to ensure that possible revisions to indicators would be measurable at the onset of the third implementation period in 2014.





icri

Independent Study on "Indicators for Media Pluralism in the Member States — Towards a Risk-Based Approach"



10 BIBLIOGRAPHY

Aalberg, T., & Jenssen, A. T. (2007). Gender Stereotyping of Political Candidates: An Experimental Study of Political Communication. *Nordicom Review*, Vol 28 (1), 17 – 33.

Ader, T. (2006). Cultural and Regional Remits in Broadcasting. *IRIS plus: Legal observations of the European Audiovisual Observatory*, Strasbourg, http://www.obs.coe.int/oea_publ/iris/iris_plus/iplus8_2006.pdf.en.

Albarran, A.B., & Dimmick, J. (1996). Concentration and Economics of Multiformity in the Communication Industries. *Journal of Media Economics*, Vol. 9 (4):41 – 49.

Alger, D. (1998). Megamedia: How Giant Corporations Dominate Mass Media, Distort Competition, and Endanger Democracy, Lanham: Rowman and Littlefield Publishers.

All Commons debates (2006). *Local Press Ownership*, 1 March 2006, http://www.theyworkforyou.com/debates/?id=2006-03-01b.372.0&s=god.

Alonsa, I. F., de Moragas, M., Blasco, J.J., & Nuria Almiron, G. (Eds.) (2006). *Press Subsidies in Europe*. Barcelona: Institute de la Comunicacio, Universitat Autonoma de Barcelona.

Andreev, S.A. (2003). *The Media and the Consolidation of Democracy in Central and Eastern Europe*, EUMAP. http://www.eumap.org/journal/features/2003/october/medacons.

Ariño, M. (2004). Competition Law and Pluralism in European Digital Broadcasting: Addressing the Gaps, *Communications & Strategies*, 54, 97-128.

Attentional. (2009). Study on the application of measures concerning the promotion of the distribution and production of European works in audiovisual media services (i.e. including television programmes and non-linear services) – Final Study Report. Study for the European Commission. http://ec.europa.eu/avpolicy/docs/library/studies/art4 5/final report.pdf

Australian Film Commission (2004). A review of the viability of creating an Indigenous Broadcasting Service and the regulatory arrangements that should apply to the digital transmission of such a service using spectrum in the broadcasting bands submission to the department of communications information technology and the arts.

Bagdikian, B. (2000). The Media Monopoly. Boston: Beacon Press.

Bakardjieva, M. (2005). Internet Society: The Internet in Everyday Life, Sage Publications Ltd.

Bakker, P. (2008). The Simultaneous Rise and Fall of Free and Paid Newspapers in Europe. *Journalism Practice*, Vol 2 (3), 427 – 443.

Baldi, P., & Hasebrink, U. (Eds.) (2007). Broadcasters and Citizens in Europe. Trends in Media Accountability and Viewer Participation, Bristol & Chicago: Intellect.

Baldwin, T. F., Stevens McVoy, D., & Steinfeld, C. (1996). *Convergence: Integrating Media, Information and Communication*. London: Sage Publications

Bamburac, N. M., Jusić, T., & Isanovic, A. (Eds.). (2006) *Stereotyping: Representation of women in print media in South East Europe.* Sarajevo: Mediacentar.

Banisar, D. (2007). Silencing Sources: An International Survey of Protections and Threats to Journalists' Sources, http://www.privacyinternational.org/foi/silencingsources.pdf.

Baranes, E., & Encaoua, D. (2002). The Relevant Market for Television: The French Case. *Communications & Strategies*, Vol. 47(3), 63 - 86.

Baynes, L. M. (2007). White Out: The Absence and Stereotyping of People of Color by the Broadcast Networks in Prime Time Entertainment Programming. In P.M. Napoli (Ed.), *Media Diversity and Localism: Meaning and Metrics* (pp. 227 – 267), Mawhaw: LEA Publishers.

BBC et al. (2002). *Multicultural broadcasting: concept and reality*. Report edited by Andrea Millwood Hargrave.









BBC (1997). The Face of Britain, internal document and video tape.

BBC (2005). *Not seen, not heard: learning disabled audiences and the media*, executive summary of the BBC research and video tape. London: BBC Diversity Centre, http://diversity.gateway.bbc.co.uk.

BBC (2006). A Research-based Study Mapping Black and Minority Ethnic (BME) Television and Film, Theatre and Arts-Based Independent Production Companies in Britain. London: BBC Diversity Centre.

Bašić, S.B., & Kučić, L.J. (2005). Monopoli. Družabna igra trgovanja z mediji. Ljubljana: Maska.

Beck, U. (1992). Risk Society: Toward a New Modernity. London: Sage.

Beck, U. (2006). Living in the world risk society. Economy & Society, Vol. 35 (3).

Becker, L.B. e.a. (2007). An Evaluation of Press Freedom Indicators. *International Communication Gazette*, Vol 69 (1), 5 – 28.

Berelson, B. (1952). Content Analysis in Communication Research, Glencoe: Free Press.

Berliner Institut für Vergleichende Sozialforschung (2005). *Cultural diversity and Mainstreaming in Employment*, http://fra.europa.eu/fraWebsite/material/pub/discussion/MainStreamFinRep.pdf.

Besley, T., Burgess, R., & Prat, A. (2002). *Mass Media and Political Accountability*, http://econ.lse.ac.uk/~tbesley/papers/medbook.pdf.

Bird & Bird (2003). *Market Definition in the Media Sector – Comparative Legal Analysis, Commission of the European Communities*, http://ec.europa.eu/competition/publications/studies/legal analysis.pdf.

Black, J. (2002). *Critical reflections on regulation*, http://www.lse.ac.uk/collections/CARR/pdf/DPs/Disspaper4.pdf.

Black, J. (2008). Forms and paradoxes of principles-based regulation. *Capital Markets Law Journal*, Vol. 3, 425-457.

Bosompra, K. (1989). African News in the World Press: A Comparative Content Analysis of a North and South Newspaper. *Africa Media Review*, Vol. 3 (3).

Booz. Allen & Hamilton (1992). *Pluralism and concentration in media* – *economic evaluation*, Study for the European Commission 6 February 1992.

Brousseau, E., & Curien, N. (Eds.) (2008). *Internet and Digital Economics: Principles, Methods and Applications*, Cambridge: Cambridge University Press.

Burgelin, O. (1972). Structural analysis and mass communication. In McQuail, D.ne (Ed.), *Sociology of Mass Communication*, 313–328, Harmondsworth: Penguin.

Bush, C.A. (2002). On the Substitutability of Local Newspaper, Radio, and Television Advertising in Local Business Sales. Media Bureau Staff Research Papers 2002-10, Media Ownership Working Group. Washington, D.C.: US Federal Communications Commission.

Cairncross, F. (1999). *The Death of Distance: How the Communications Revolution will Change Our Lives*. Boston: Harvard Business School Press.

Cammaerts, B., & Carpentier, N. (Eds.) (2007). *Reclaiming the Media*, Communication Rights and Democratic Media Roles. Bristol & Chicago: Intellect.

Castells, M. (2001). The Internet Galaxy. Oxford: Oxford University Press.

Cavallin, J. (2000). Public Policy Uses of Diversity Measures. In J. van Cuilenburg, & R. van der Wurff (Eds.), *Media and Open Societies: Cultural, Economic and Policy Foundations for Media Openness and Diversity in East and West* (pp. 105 – 170). Amsterdam: Het Spinhuis.

Cavallin, J. (1998). European Concentration Policies and Regulations on Media Concentration. *International Journal of Communications Law and Policy*, Issue 1.

Chiang, C.F. (2007). *Political Differentiation in Newspaper Markets*, http://www.econ.sinica.edu.tw/activities/past/20080219.pdfv.









Chapman, J., & Kinsey, M. (Eds.) (2008). *Broadcast Journalism: A Critical Introduction*. Londond, New York: Routledge.

Christensen, Ch. (2001). Minorities, Multiculturalism and Theories of Public Service. In U. Kivikuru (Ed.), *Contesting the Frontiers: Media and Dimensions of Identity* (pp. 81 – 103), Nordicom: Goeteborg.

Collins, R. (2007). *Media pluralism and concentration of ownership: the case of the United Kingdom*, http://www.cem.ulaval.ca/SRCEtranger/Royaume-Uni.pdf.

Compendium of Cultural Policies and Trends in Europe, *Media pluralism and content diversity in 39 countries (....)*, http://www.culturalpolicies.net/web/albania.php?aid=425.

Cooper, M. (2003). *Media Ownership and Democracy in the Digital Information Age – Promoting Diversity with First Amendment Principles and Market Structure Analysis*, http://cyberlaw.stanford.edu/attachments/mediabooke.pdf.

Cormack, M., & Hourigan, N. (Eds.) (2007). *Minority Language Media: Concepts, Critiques and Case Studies*. Clevendon: Multilingual Matters.

Cottle, S. (Ed.) (2000). *Ethnic Minorities and the Media: Changing Cultural Boundaries*. Buckingham: Open University Press.

Cooper, M. (2003). *Media Ownership and Democracy in the Digital Information Age – Promoting Diversity with First Amendment Principles and Market Structure Analysis*. http://cyberlaw.stanford.edu/attachments/mediabooke.pdf.

Cooper, M. (2007). When Law and Social Science Go Hand in Glove: Usage and Importance of Local and National News Sources – Critical Questions and Answers for Media Market Analysis. In P.M. Napoli (Ed.) *Media Diversity and Localism: Meaning and Metrics* (pp. 193 – 224). Mawhaw: LEA Publishers.

Cooper, M. (Ed.) (2007). The Case Against Media Consolidation. Evidence on Concentration, Localism and Diversity, http://www.fordham.edu/images/undergraduate/communications/caseagainstmediaconsolidation.pdf.

Cormack, M., & H. (Eds.) (2007). *Minority Language Media: Concepts, Critiques and Case Studies*. Clevendon: Multilingual Matters.

Christensen, C. M. (1997). *The innovator's dilemma: When new technologies cause great firms to fail.* Cambridge, MA: Harvard Business School Press.

Craufurd Smith, R. (Ed.) (2004). Culture and European Union Law, Oxford: Oxford University Press.

Craufurd Smith, R. (2004). Rethinking European Union Competence in the Field of Media Ownership: The Internal Market, Fundamental Rights and European Citizenship. *European Law Review*, 29(5), 652-672.

CRE (1998). Stereotyping and racism: findings from two attitude surveys, http://www3.northamptonshire.gov.uk/NR/rdonlyres/50AC3BDC-8572-48B2-BB98-990F4D8ACF88/0/stereotypingracism.pdf.

Collins, R. (2002). *Media and identity in contemporary Europe: consequences of global convergence.* Bristol: Intellect.

Council of Europe (1974). Resolution (74) 43 on Press Concentrations.

Council of Europe (1982). Declaration on freedom of expression and information, 29 April 1982.

Council of Europe (1991). Recommendation No. R (91) 5 on the right to short reporting on major events where exclusive rights for their television broadcast have been acquired in a transfrontier context, 11 April 1991; Council of Europe (1991). Recommendation No. R (91) 5 on the right to short reporting on major events where exclusive rights for their television broadcast have been acquired in a transfrontier context, 11 April 1991 http://www.ebu.ch/CMSimages/en/leg ref coe r91 5 short reporting 110491 tcm6-4376.pdf.

Council of Europe (1992). Synthesis Report on Media Concentrations in Europe.









Council of Europe (1992). European Charter for Regional or Minority Languages and Explanatory Report, Convention opened for signature on 5 November 1992, *European Treaty Series* No.148.

Council of Europe (1994). Recommendation No. R (94) 13 on measures to promote media transparency, 22 November 1994.

Council of Europe (1994). Activity Report of the Committee of Experts on Media Concentrations and Pluralism, December 1994.

Council of Europe (1995). Framework Convention for the Protection of National Minorities and Explanatory Report, http://conventions.coe.int/Treaty/EN/Treaties/Html/157.htm.

Council of Europe (1995). Recommendation 1277 (1995) On Migrants, Ethnic Minorities and Media, 30 June 1995.

Council of Europe (1996). Comparative table of national legislation of relevance in the area of media concentrations. Committee of Experts on Media Concentrations and Pluralism. MM-CM (96) 4 Rev..

Council of Europe (1996). Recommendation No. R (96) 10 on the guarantee of the independence of public service broadcasting and its Explanatory Memorandum, 11 September 1996.

Council of Europe (1997). Committee of Experts on Media Concentrations and Pluralism, Report on media concentrations and pluralism and pluralism in Europe (revised version), M-CM (97)6.

Council of Europe (1997). Recommendation No. R (97) 21 on the Media and the Promotion of a Culture of Tolerance, 30 October 1997.

Council of Europe (1999). Recommendation No. R (99) 1 of the Committee of Ministers to member states on Measures to promote Media Pluralism. 19 January 1999.

Council of Europe (1999). *Media and elections – Handbook (by Y. Lange*). Strasbourg: Council of Europe Publishing http://www.coe.int/t/dghl/standardsetting/media/Doc/Media&Elections en.pdf

Council of Europe (1999). Group of specialists on media pluralism. Pluralism in the multi-channel market: suggestions for regulatory scrutiny (by C. Marsden), MM-S-PL(1999)012def.

Council of Europe (2000). Steering Committee on the Mass Media. Report on Media Pluralism in the Digital Environment, CDMM, October 2000, http://www.humanrights.coe.int/media/documents/other/PL-Report(EN).doc.

Council of Europe (2000). Declaration on Cultural Diversity, 7 December 2000, https://wcd.coe.int/ViewDoc.jsp?id=389843.

Council of Europe (2000). Fifty years of media policy in the Council of Europe – a review (by B. Möwes), http://www.humanrights.coe.int/Media/documents/other/Historical%20document%20(A).doc.

Council of Europe (2000). Recommendation REC (2000) 7 on the right of journalists not to disclose their sources of information, 8 March 2000.

Council of Europe (2000). Recommendation REC (2000) 23 on the independence and functions of regulatory authorities for the broadcasting sector, 20 December 2000.

Council of Europe (2001). Recommendation 1506 (2001) on freedom of expression and information in the media in Europe, 24 April 2001.

Council of Europe (2001). (APMD - Advisory Panel to the CDMM on media concentrations, pluralism and diversity questions). Report on Media Diversity in Europe (by P. Bruck, D. Dörr, et al.). APMD (2003)001, December 2002,

http://www.humanrights.coe.int/Media/documents/ReportMediadiversity.doc.

Council of Europe (2002). Discussion Paper by the Secretariat on political advertising, adopted by the Standing Committee on Transfrontier Television on 12-13 December 2002. http://www.coe.int/t/e/human_rights/media/2 Transfrontier Television/Texts and documents/T-TT(2002)025_en.asp#TopOfPage.

Council of Europe (2002). Hearing on Exclusive broadcasting rights and short reporting, 29 April 2002, T-TT(2002), http://www.humanrights.coe.int/media/events/2002/Hearing%20TTT.rtf.









Council of Europe (2003). (APMD - Advisory Panel to the CDMM on media concentrations, pluralism and diversity questions). Comments on the draft Convention on Cultural Diversity prepared by the International Network of Cultural Policy (INCP) (by D. Dörr, M. Rosario Monaco, et al.), AP-MD(2003)004, http://www.coe.int/t/dghl/standardsetting/media/doc/ap-md(2003)004 EN.asp.

Council of Europe (2003). Recommendation Rec(2003)9 on measures to promote the democratic and social contribution of digital broadcasting, 28 May 2003.

Council of Europe (2003). Recommendation 1589 (2003) on freedom of expression in the media in Europe, 28 January 2003.

Council of Europe (2004). Recommendation Rec(2004)16 of the Committee of Ministers to the member states on the right of reply in the new media environment.

Council of Europe (2004). Recommendation 1641 (2004) on public service broadcasting, 27 January 2004.

Council of Europe (2004) Declaration of the Committee of Ministers on freedom of political debate in the media, 12 February 2004, https://wcd.coe.int/ViewDoc.jsp?id=118995&Lang=en.

Council of Europe (2004). (APMD - Advisory Panel to the CDMM on media concentrations, pluralism and diversity questions). Transnational Media Concentrations in Europe, November 2004, AP-MD (2004)7, http://www.coe.int/t/e/human_rights/media/AP-MD(2004)007_en.pdf.

Council of Europe (2005). Resolution No. 2 Cultural Diversity and Media Pluralism in Time of Globalisation, 10-11 March 2005.

Council of Europe (2006). Final report on the study commissioned to Mr D. WARD by the MC-S-MD "the assessment of content diversity in newspapers and television in the context of increasing trends towards concentration of media markets", 27 February 2006.

Council of Europe (2006). Recommendation Rec(2006)3 on the UNESCO Convention on the protection and promotion of the diversity of cultural expressions, 1 February 2006.

Council of Europe (2007). Recommendation Rec (2007)2 of the Committee of Ministers to member states on media pluralism and diversity of media content. 31 January 2007.

Council of Europe (2007). Recommendation CM/Rec(2007)3 on the remit of public service media in the information society, 31 January 2007.

Council of Europe (2007). Recommendation CM/Rec (2007)15 of the Committee of Ministers to member states on measures concerning media coverage of election campaigns, 7 November 2007 (Explanatory Memorandum CM(2007)155 add).

Council of Europe (2007). Recommendation CM/Rec(2007)16 of the Committee of Ministers to member states on measures to promote the public service value of the Internet, 7 November 2007.

Council of Europe (2007). Declaration of the Committee of Ministers on protecting the role of the media in democracy in the context of media concentration, 31 January 2007, https://wcd.coe.int/ViewDoc.jsp?id=1089615.

Council of Europe (2007). Guidelines of the Committee of Ministers of the Council of Europe on protecting freedom of expression and information in times of crisis, 26 September 2007, http://www.coe.int/t/e/legal affairs/legal co-

operation/fight against terrorism/2 adopted texts/Guidelines%20media%202008%20E.pdf.

Council of Europe (2008). Declaration of the Committee of Ministers on the independence and functions of regulatory authorities for the broadcasting sector, 26 March 2008, https://wcd.coe.int/com.instranet.InstraServlet?Index=no&command=com.instranet.CmdBlobGet&InstranetImage=260428&SecMode=1&DocId=1232302&Usage=2.

Council of Europe (2008). Framework Convention for the Protection of National Minorities: State Reports – focus on Article 9, http://www.coe.int/T/E/human_rights/minorities/.









Council of Europe (2008) European Charter for Regional or Minority Languages: States Reports – focus on Article 11, http://www.coe.int/t/e/legal affairs/local and regional democracy/regional or minority languages/2 Monitoring/Monitoring table.asp#TopOfPage.

Cullen International (2006). *Regulation of broadcasting issues under the new regulatory framework*. Study prepared for the European Commission (Information Society and Media Directorate-General), http://ec.europa.eu/information-society/policy/ecomm/doc/library/ext-studies/reg-bc-issues-under-nr-f/broadcasting-study-report.pdf.

Currah, A. (2009). What's Happening to Our News: An Investigation into the Likely Impact of the Digital Revolution on the Economics of News Publishing in the UK. Oxford: University of Oxford, Reuters Institute for the Study of Journalism.

Curran, J. (2000). Rethinking Media and Democracy. In J. Curran, & M. Gurevich. *Mass Media and Society*, London: Arnold.

Dahlgren, P. (2009). Media and Political Engagement. Citizens, Communication, and Democracy. New York: Cambridge University Press.

Dang Nguyen, G., & Phar, D. (2000). *Economie des telecommunications et de l'Internet*, Paris: Economica.

Davis, A. (2006). A road map for monitoring and evaluation in the media development sector. In *Media Matters: Perspectives on Advancing Media and Development from the Global Forum for Media Development*, http://www.internews.org/pubs/gfmd/mediamatters.pdf.

Department for Culture, Media and Sport (2005). *Liverpool Audiovisual Conference: Between Culture and Commerce*, 20-22 September.

de Witte, B. (2003). *The Value of Cultural Diversity*. Paper presented at the conference "Values in the Constitution of Europe", Florence, European University Institute.

DiCola, P. (2007). Employment and Wage Effects of Radio Consolidation. In P.M. Napoli (Ed.), *Media Diversity and Localism: Meaning and Metrics* (pp. 57 - 78). Mawhaw: LEA Publishers.

Dines, G., & Humez, J. (Eds.) (1995). Gender, Race and Class. London: Sage Publications.

Dorr, D. (1996). Vielfaltssicherung durch die EU. Media Perspektiven, Vol.2 (96), 87 - 92.

Doyle, G. (1997). From 'Pluralism' to 'Ownership': Europe's emergent policy on Media Concentration navigates the doldrums. *The Journal of Information, Law and Technology*, No. 3.

Doyle, G. (1998). Towards a pan-European Directive? From concentrations and pluralism to media ownership. *Communications Law*, Vol. 3 (1), 11 - 15.

Doyle, G. (2002). *Media Ownership: Concentration, Convergence and Public Policy*. London: Sage Publications.

Doyle, G. (Ed.) (2006). *The Economics of Mass Media.* 'Critical Writings in Economics' Book Series. Cheltenham: Edward Elgar Publishing.

Drok, N. (1998). Local and Regional Journalism in Europe, (EJTA: European Journalism Training Association).

du Plessis, R., & Li, X. (2004). *Cross-Media Ownership and Its Effect on Technological Convergence of Online News Content---A Content Analysis of 100 Internet Newspapers*, Paper presented at the annual meeting of the International Communication Association, New Orleans Sheraton, New Orleans, http://www.allacademic.com/meta/p113386 index.html.

The Dutch Media Authority (Commissariaat voor de Media) (2003). *A View on Media Concentration:* Concentration and Diversity of the Dutch Media 2002, Hilversum, http://www.cvdm.nl/.

ECOSOC (1993). Opinion of the Economic and Social Committee on the Commission Green paper on pluralism and media concentration in the internal market - an assessment of the need for Community action, O.J. [1993] C 304/17.









ECOSOC (2000). Opinion of the Economic and Social Committee on 'Pluralism and concentration in the media, O.J. [2000] C 40/19.

ECRI (2000). Examples of 'Good Practices' to fight against racism and intolerance in the European Media. CRI (2000) 19.

Einstein, M. (2004). Media Diversity: Economics, Ownership and the FCC. Mahwah: LEA.

Ericson, R. (2005). Governing through risk and uncertainty. *Economy and Society*, Vol. 34 (4), 659 – 672.

EUMAP (2005). *Television across Europe: Regulation, Policy and Independence (2005)*, Budapest: Open Society Institute, http://www.eumap.org/topics/media/television_europe.

European Association for Viewers Interests (EAVI) Consortium. *Assessment Criteria for Media Literacy Levels*, Study for the European Commission (2009, forthcoming), http://www.eavi.eu.

European Audiovisual Observatory (2005). *Media Regulation in the Interest of the Audience. IRIS plus*, Strasbourg: European Audiovisual Observatory, http://www.obs.coe.int/about/oea/pr/ipluscollec2005.html.

European Audiovisual Observatory (2007). *The Public Service Broadcasting Culture. Iris Special 2007 edition,* Strasbourg: European Audiovisual Observatory, http://www.obs.coe.int/about/oea/pr/irisspecial2007 1.html.

European Audiovisual Observatory (2008) *Yearbook 2008: Film, television and video in Europe.* http://www.obs.coe.int/oea_publ/yb/index2008.htm.

European Broadcasting Union (EBU) (2004). *The Prospects of the European Social Model in Public Service Broadcasting – Speech by A. Fikentscher*, EURO-MEI Conference, Prague, 25-26 June 2004, http://www.ebu.ch/CMSimages/en/leg p psb sd af 020704 tcm6-15178.pdf.

European Broadcasting Union (EBU) (2004). *Public service broadcasting in an Enlarging Europe: Contributing to European Policy Objectives- Speech by W. Rumphorst*, Amsterdam, 2 September 2004, http://www.ebu.ch/CMSimages/en/leg p psb wr 300804 tcm6-15161.pdf.

European Broadcasting Union (EBU) (2004). *The Position of Public Broadcasting in Europe: An Essential Territory for Cohesion – Speech by W. Rumphorst,* Madrid, 3 November 2004; http://www.ebu.ch/CMSimages/en/leg p psb wr 031104 tcm6-18580.pdf.

European Broadcasting Union (EBU) (2007). *Public Service Broadcasting – Model Law (by W. Rumphorst*), 21 February 2007, http://www.ebu.ch/CMSimages/en/leg p model law psb 210207 tcm6-50150.pdf.

European Broadcasting Union (EBU) (2007). ESCORT 2007 - EBU System of Classification of Radio and Television Programmes, http://www.ebu.ch/CMSimages/en/tec_doc_t3322-2007_tcm6-52544.pdf.

European Commission (1992). Green Paper, Pluralism and media concentration in the internal market, an assessment of the need for community action, 23 December 1992, COM(92) 480 final.

European Commission (1994). Communication from the Commission to the European Parliament and the Council – Follow-up to the consultation process relating to the Green Paper on 'Pluralism and media concentration in the internal market, an assessment of the need for community action, 5 October 1994, COM(94) 353 final.

European Commission (1998). Racism and Xenophobia in Europe, Eurobarometer Opinion Poll, no. 47.1.

European Commission (2001). Written question E-0907/01 by Antonios Trakatellis (PPE-DE) to the Commission, OJ [2001] C 350 E/54.

European Commission (2001). Answer given by Mr Vitorino on behalf of the Commission, OJ [2001] C 350 E/54.

European Commission (2001). Communication on the application of State aid rules to public service broadcasting, O.J. [2001] C 320/5.









European Commission (2003). Green Paper on Services of General Economic Interest, 21 May 2003, COM(2003) 270 final.

European Commission (2004). Communication from the Commission to the European Parliament, the Council, the European Economic and Social Committee and the Committee of the Regions, White Paper on services of general interest, 12 May 2004, COM(2004) 374 final.

European Commission (2005). Commission Staff Working Paper - Strengthening the Competitiveness of the EU publishing Sector. The role of media policy, 7 October 2005, SEC(2005) 1287.

European Commission (2005). Issues Paper for the Liverpool Audiovisual Conference: Media Pluralism – What should be the European Union's role? http://ec.europa.eu/avpolicy/docs/reg/modernisation/issue papers/ispa mediaplur en.pdf.

European Commission (2006) Bridging the Broadband Gap. Communication from the Commission to the Council, the European Parliament, the European Economic and Social Committee and the Committee of the Regions, COM (2006) 129 final.

http://eur-lex.europa.eu/LexUriServ.do?uri=COM:2006:0129:FIN:EN:PDF.

European Commission (2005). Why and how Europe seeks pluralism in audiovisual media (Fact Sheet on the Modernisation of the TVWF Directive), http://ec.europa.eu/information society/services/doc temp/tvwf-sht5 en.pdf.

European Commission (2007). Commission Staff Working Document - Media pluralism in the Member States of the European Union, 16 January 2007, SEC(2007) 32, http://ec.europa.eu/information_society/media_taskforce/doc/pluralism/media_pluralism_swp_en.pdf.

European Commission (2007). Communication from the Commission to the European Parliament, the Council, the European Economic and Social Committee and the Committee of the Regions, A European approach to media literacy in the digital environment, 20 December 2007, COM(2007) 833 final; http://ec.europa.eu/avpolicy/media_literacy/docs/com/en.pdf.

European Commission (2008). Communication from the Commission to the European Parliament, the Council, the European Economic and Social Committee and the Committee of the Regions. Eighth Communication on the application of Articles 4 and 5 of Directive 89/552/EEC 'Television without Frontiers', as amended by Directive 97/36/EC, for the period 2005/2006 [SEC (2008) 2310].

European Commission, Future Challenges Paper: 2009-2014, http://ec.europa.eu/dgs/health-consumer/events/future-challenges-paper.pdf.

European Commission (2009). (Second) Draft Communication on the application of State aid rules to public service broadcasting, 8 April 2009, available at: http://ec.europa.eu/competition/consultations/2009 broadcasting review/broadcasting review en.pdf.

European Communication Council (1999). *E-conomics: Strategies for the Digital Marketplace*. Berlin: Springer Verlag.

European Federation of Journalists (2002). *European Media Ownership – Threats on the Landscape*, http://www.ifj.org/pdfs/europeownershipupdate2003.PDF.

European Federation of Journalists (2003). *Crisis in Italian Media: How Poor Politics and Flawed Legislation Put Journalism Under Pressure*, http://www.ifjeurope.org/pdfs/Italy%20Mission%20Final.pdf.

European Federation of Journalists (EFJ) (2003). *Public Broadcasting for All: Campaign*, http://www.ifj.org/default.asp?lssue=pubbroadcampaign&Language=EN.

European Federation of Journalists (EFJ) (2004). Eastern Empires Foreign Ownership in Central and Eastern European Media: Ownership, Policy Issues and Strategies. http://europe.ifj.org/pdfs/easternempires.pdf

European Federation of Journalists (EFJ) (2004). *Protecting our sources of information – Why journalists need to resist legal attacks (by R. Brady)*, http://ics.leeds.ac.uk/papers/ks/exhibits/94/ifj-sources-handbook.pdf.









European Federation of Journalists (2005). *Media power in Europe: The big picture of ownership*, http://www.ifj.org/pdfs/EFJownership2005.pdf.

European Institute for the Media/Institut Européen de la Communication (1994). *La transparence dans le contrôle des médias*, Study for the European Commission, 210 p.

European Institute for the Media (2004). *Information of the citizen in the EU: obligation for the media* and the Institutions concerning the citizens right to be fully and objectively informed, Study for the European

Parliament,

http://www.epra.org/content/english/press/papers/European%20Citizen%20Information%20Project%20Final%20REPORT.pdf.

European Monitoring Centre on Racism and Xenophobia; WDR: (1999). *European Media Conference: Cultural Diversity – Against Racism*, Documentation, Köln.

European Newspaper Publishers' Association (ENPA) (1996) & (2007). Europeans Read Newspapers. Brussels: ENPA.

European Newspaper Publishers' Association (ENPA) (2005). *ENPA Response to the Commission Issues Paper on Media Pluralism – What Should Be the European Union's Role?*, http://ec.europa.eu/comm/avpolicy/docs/reg/modernisation/issue-papers/contributions/ip6-enpa.pdf.

European Parliament (1990). Resolution on media takeovers and mergers, O.J. [1990] C 68/137.

European Parliament (1982). Resolution on radio and television broadcasting in the European Community, O.J. [1982] C 087/110.

European Parliament (1985). Resolution on the economic aspects of the common market for broadcasting in the European Community, O.J. [1985] C 288/119.

European Parliament (1985). Resolution on a framework for a European media policy based on the Commission's Green Paper on the establishment of the common market for broadcasting, especially by satellite and cable, O.J. [1985] C 288/113.

European Parliament (1986). Resolution on the fifteenth report of the Commission of the European Communities on competition policy, O.J. [1986] C 322/442.

European Parliament (1989). Resolution on the European film and television industry, O.J. [1989] C 069/138.

European Parliament (1990). Resolution on the 18th report of the Commission on competition policy, O.J. [1990] C 038/108.

European Parliament (1991). Resolution on the Nineteenth report of the Commission of the European Communities on Competition Policy, O.J. [1991] C 048/168.

European Parliament (1992). Resolution on media concentration and diversity of opinions, O.J. [1992] C 284/44.

European Parliament (1994). Resolution on the Commission Green Paper ' Pluralism and media concentration in the internal market', O.J. [1994] C 044/177.

European Parliament (1994). Resolution on concentration of the media and pluralism, O.J. [1994] C 323/157.

European Parliament (1995). Resolution on pluralism and media concentration, O.J. [1995] C166/133.

European Parliament (1998). Resolution on the application of Articles 4 and 5 of Directive 89/552/EEC "Television without Frontiers", as amended by Directive 97/36/EC, for the period 2001-2002, O.J. [1998] C 193/110.

European Parliament (1998). *EU Anti-Discrimination Policy: From Equal Opportunities between Women and Men to Combating Racism*, Public Liberties Series, LIBE 102 EN, http://www.europarl.europa.eu/workingpapers/libe/102/default en.htm.









European Parliament (2004). Report on the risks of violation, in the EU and especially in Italy, of freedom of expression and information (Article 11(2) of the Charter of Fundamental Rights), 5 April 2004, A5-0230/2004 (Report Boogerd-Quaak).

European Parliament (2004). Resolution on the risks of violation, in the EU and especially in Italy, of freedom of expression and information, O.J. [2004] C 104 E/1026.

European Parliament (2008). Draft report on concentration and pluralism in the media in the European Union, 2007/2253(INI), Rapporteur: Marianne Mikko, A6-0303/2008, 10 July 2008, http://www.cmfe.eu/docs/1198488325 Mikko-report-media concentration pluralism.pdf.

European Parliament (2008). Draft report on measures to support alternative media in Europe in order to guarantee a pluralistic media environment and cultural diversity, Rapporteur: Karin Resetarits, 2008/2011(INI), 7 March 2008, http://www.europarl.europa.eu/sides/getDoc.do?pubRef=-//EP//NONSGML+COMPARL+PE-402.919+01+DOC+PDF+V0//EN&language=EN

European Parliament (2008). Report on Community Media in Europe, Rapporteur: Karin Resetarits, A6-0263/2008, 24 June 2008, http://www.europarl.europa.eu/sides/getDoc.do?pubRef=-//EP//NONSGML+REPORT+A6-2008-0263+0+DOC+PDF+V0//EN.

European Parliament (2008). Report on concentration and pluralism in the media in the European Union, 2007/2253(INI), Rapporteur: Marianne Mikko, 10 July 2008, http://www.europarl.europa.eu/sides/getDoc.do?type=REPORT&reference=A6-2008-0303&language=EN.

European Parliament (2008). Resolution of 25 September 2008 on Community Media in Europe, http://www.europarl.europa.eu/sides/getDoc.do?type=TA&reference=P6-TA-2008-0456&language=EN&ring=A6-2008-0263.

European Parliament (2008). Resolution of 25 September 2008 on concentration and pluralism in the media in the European Union, http://www.europarl.europa.eu/sides/getDoc.do?type=TA&reference=P6-TA-2008-0459&language=EN&ring=A6-2008-0303.

European Parliament (2008). Report on media literacy in a digital world, 2008/2129(INI), Rapporteur: Christa Prets, A6-0461/2008, 24 November 2008, http://www.europarl.europa.eu/sides/getDoc.do?type=REPORT&reference=A6-2008-0461&language=EN&mode=XML

European Publishers Council (EPC) (1997). *Memorandum to the European Commission concerning proposed EU legislation on media concentration*, http://www.epceurope.org/issues/Media concentration memo.shtml.

European Publishers Council (EPC) (1999). *Memorandum to the Economic and Social Committee on pluralism and media concentration*, http://www.epceurope.org/issues/memor.shtml.

European Publishers Council (EPC) (1997), *Draft proposals for a possible directive on media concentration and pluralism*, http://www.epceurope.org/issues/media.shtml.

European Publishers Council (2005). *Memorandum on Pluralism and Media Concentration addressed to the Members of the European Parliament's Intergroup on the Press, Communication and Freedom*, http://www.epceurope.org/issues/MemorandumPluralismMediaConcentration.shtml.

European Publishers Forum (2005). 21st Century Publishing in Europe "Promoting Knowledge, Information and Diversity", http://europa.eu.int/information society/media taskforce/doc/publishing/calls for action.pdf.

E.U. Network of Independent Experts on Fundamental Rights (2006) *Ethnic Profiling*. CFR-CDF Opinion4.2006, http://ec.europa.eu/justice_home/cfr_cdf/doc/avis/2006_4_en.pdf.

E.U. Network of Independent Experts on Fundamental Rights (2005). Report on the Situation of Fundamental Rights in the European Union and its Member States in 2005: Conclusions and Recommendations. CFR-CDF/Conclusions 2005.









European Union Agency for Fundamental Rights (2008) *Pilot Media Project: Experts and research groups for the analysis of media content*, (http://fra.europa.eu/fra/index.php?fuseaction=content.dsp cat content&catid=4864fb6b22239.

EURALVA. The European Alliance of Listeners' and Viewers' Associations, http://www.euralva.org/pages/resources.shtml.

Everitt, A. (2003). *New Voices: An evaluation of 15 access radio projects*, http://www.comminit.com/en/node/1938.

Everitt, A. (2003). New Voices: An update - October 2003, London, Radio Authority.

Favre, J., Peruško, Z., & Vartanova, E. (2008). Methodology for the monitoring media concentration and media content diversity Report prepared for the Group of specialists on media diversity (MC-S-MD).

Feintuck, M., & Varney, M. (2006). *Media Regulation, Public Interest and the Law.* Edinburgh: University Press.

Fiske, J. (1996). *Media Matters: Race and Gender in U.S. Politics*. Minneapolis & London: University of Minnesota Press.

Freedman, D. (2005). Promoting Diversity and Pluralism in Contemporary Communication Policies in United States and the United Kingdom. *International Journal of Media Management*, Vol. 7 (1-2), 16 – 23.

Fuchs, C. (2007). *Internet and Society: Social Theory in the Information Age* (Routledge Research in Information Technology and Society), Routledge.

GAH Group (1993). *Audience measurement in the EC.* Report for the European Commission (DG XV), September 1993, 104 p.

Gandy, O. (1982). *Beyond Agenda-Setting: Information Subsidies and Public Policy.* Norwood, NJ: Ablex Publishing.

Gandy, O. (1998). Communication and Race: A Structural Perspective, London: Arnold.

Gardam, T., & Levy, D. (2008) *The Price of Plurality – Choice, Diversity and Broadcasting Institutions in the Digital Age.* Oxford: Reuters Institute for the Study of Journalism.

Genzkow, M., & Shapiro, J. (2007). What Drives Media Slant? Evidence from U.S. Daily Newspapers (May 2007), http://faculty.chicagogsb.edu/matthew.gentzkow/biasmeas081507

Gerbarg, D. (1999). *The Economics, Technology, and Content of Digital Television*, Boston: Kluwer Academic Publishers.

Gerbner, G. (1995). Toward 'cultural indicators': the analysis of mass mediated public message systems. In Boyd-Barrett, O., & Newbold, C. (Eds.), *Approaches to media: a reader*, 144–152 London: Arnold.

Geser, H. (1992). Kleinstaaten im internationalen System [Small States in the International System]. Kölner Zeitschrift für Soziologie und Sozialpsychologie, Vol. 44 (4), 627 – 654.

Geser, H. (2001). Was ist eigentlich ein Kleinstaat? In R. Kirt, & A. Waschkuhn (Eds.), *Kleinstaaten-Kontinent Europa* (pp. 89 – 100). Baden-Baden: Nomos Verlagsgesellschaft.

Gibbons, T., & Young, D. (2008). *Conceptions of Pluralism*, Paper presented at the workshop 'Media Ownership in Europe', University of Exeter, 10 June 2008.

Gibbons, T. (1998). Regulating the Media, 2nd edn. London: Sweet & Maxwell.

Gillespie, M. (1995). Television, Ethnicity and Cultural Change, London, New York: Routledge.

Global Media Monitoring Project (2005). A study of women and men in the news by Margaret Gallagher. London: WACC, http://www.whomakesthe.news.org.

Graber, D., McQuail, D., & Norris, P. (eds.) (2008). *The Politics of News. The News of Politics, 2nd edition*, CQ Press: Washington.









Graham, D. (2005). Impact Study of Measures (Community and National) Concerning the Promotion of Distribution and Production of TV Programmes Provided for Under Article 25(a) of the TV Without Frontiers Directive, 24 May 2005, http://ec.europa.eu/avpolicy/docs/library/studies/finalised/4-5/27 03 finalrep.pdf.

Grisold, A. (1996). Press Concentration and Media Policy in Small Countries: Austria and Ireland Compared. *European Journal of Communication*, 1996, 11, 485-509.

Gruffydd Jones, E.H. (1998). Mass media, cultural activities and regional or minority languages. *International Conference on the European Charter for Regional or Minority Languages*, Council of Europe Publishing.

Gunn, S. (2008). Redefining Public Service Broadcasting: Multi-Platform Participation. *Convergence: The International Journal of Research into New Media Technologies*, Vol. 14 (1), 105 – 120, http://con.sagepub.com/cgi/reprint/14/1/105.

Gunter, A. C. (1992). Biased Press or Biased Public? Attitudes Toward Media Coverage of Social Groups. *The Public Opinion Quarterly*, Vol. 56 (2), 147 – 167.

Gustafson, K. E. (1995). Origins and Dynamics of Concentration. In K. E. Gustafsson (Ed.), *Media Structure and the State: Concepts, Issues, Measures* (pp. 79-95), Sweden: Mass Media Research Unit, School of Economics and Commercial Law.

Gustafson, K. E., & Weibull, L. (1996) & (2007). An overview and detailed description of European newspaper readership. In ENPA, *Europeans Read Newspapers* (pp. 39 – 93). Brussels: ENPA.

Habermas, J. (1995). The Structural Transformation of the Public Sphere. An Inquiry into a Category of Bourgeois Society. Cambridge Mass: The MIT Press.

Hall, S. (Ed) (1997). *Representation: Cultural Representations and Signifying Practices*, London: Sage Publications, The Open University.

Hallin, D.C., & Papathanassopoulos, S. (2002). Political clientelism and the media: southern Europe and Latin America in comparative perspective. *Media, Culture & Society*, Vol. 24, 175 - 195.

Hallin, D. C., & Mancini, P. (2004). *Comparing Media Systems: Three Models of Media and Politics*. Cambridge: Cambridge University Press.

Hallin, D. C. (2009). State Size as a Variable in Comparative Analysis. *International Communication Gazette*, Vol. 71 (1-2), 101 – 103.

Hans-Bredow-Institut for Medienforschung and European Institute for Media Law. (2006). *Co-Regulation Measures in the Media Sector.* Study for the European Commission, http://ec.europa.eu/comm/avpolicy/info centre/library/studies/index en.htm.

Hansen, A. et al. (1998) Mass Communication Research Methods, London: Macmillan Press.

Harcourt, A., & Verhulst, S., Support for Regulation and Transparency of Media Ownership and Concentration, Russia. Study of European Approaches to Media Ownership. Programme in Comparative Media Law and Policy, Project Cntr985886, http://www.medialaw.ru/e_pages/publications/e-conc.htm.

Harcourt, A. (2008). Report for the group of specialists on media diversity (MC-SMD) on methodology for the monitoring of media concentration, pluralism and diversity, February 2008.

Harding, J. (2006). Colour bind: last year's riots in the Paris suburbs highlighted press's lack of diversity. *Columbia Journalism Review*, July 2006.

Hartmann, P., & Husband, C. (1974). Racism and the Mass Media, London: Davis-Poynter.

Heinderyckx, F. (1993). Television News Programmes in Western Europe: A Comparative Study. *European Journal of Communication*, Vol. 8 (4), p. 425 – 450.

Helberger, N. (2005). Controlling Access to Content – Regulating Conditional Access in Digital Broadcasting, Information Law Series 15, Den Haag: Kluwer Law International.









Hill, B. (2006). Measuring Media Market Diversity: Concentration, Importance, and Pluralism. *Federal Communications Law Journal*, Vol. 58 (1), 169 – 194.

Hitchens, L., Media Ownership and Control: a European approach. *The Modern Law Review*, Vol. 57, 585 – 601.

Hitchens, L. (2006). Broadcasting Pluralism and Diversity – A Comparative Study of Policy and Regulation. Oxford and Portland, Oregon: Hart Publishing.

Holsti, O. et al. (1963). *Content Analysis: A Handbook with Applications for the Study of International Crisis*, Northwestern University Press.

Hotelling, H. (1929). Stability in Competition. *Economic Journal*, 39, 41-57.

House of Lords, Select Committee on Communications (2008). *The Ownership of the News*, http://www.parliament.the-stationery-office.com/pa/ld200708/ldselect/ldcomuni/122/122i.pdf.

Howley, K. (2005). Diversity, localism and the public interest: the politics of assessing media performance. *International Journal of Media and Cultural Politics*, Vol. 1 (1), 103-106.

Hoynes, W. (2002). Why media mergers matter. *openDemocracy*, 16 January 2002, http://www.opendemocracy.net/debates/article-8-24-47.jsp.

Hrvatin, S.B., & Petković, B. (2007). You Call This a Media Market? The Role of the State in the Media Sector in Slovenia. Ljubljana: Peace Institute.

Husband, C. (1998). Differentiated citizenship and the multi-ethnic public sphere. *The Journal of International Communication*, Vol. 5 (1-2), 134 - 148.

Husband, Ch. (Ed.) (1994). A Richer Vision: The Development of Ethnic Minority Media in Western Democracies, Kent: UNESCO Publishing.

IDATE (2007). Broadband Coverage in Europe. Final Report, 2007 Survey. Study for the European Commission, October 2007, http://ec.europa.eu/information_society/eeurope/i2010/docs/benchmarking/broadband_coverage_10 2007.pdf.

Institut Européen de la Communication/European Institute for the Media (1994). *La transparence dans le contrôle des médias*, Study for the European Commission, 210 p.

Internews Europe, the Media Diversity Institute & International Federation of Journalists (IFJ), edia4Diversity - Taking the PUlse of Diversity in the Media, A Study on Media and Diversity in EU Member States and 3 EEA Countries, Study for the European Commission (DG Employment, Social Affairs and Equal Opportunities, Unit G.4), March 2009, http://ec.europa.eu/social/main.jsp?langId=en&catId=89&newsId=512 or http://www.media-diversity.org/articles-publications/EUL1469 MediaDivers 090514 web v%5B1%5D.2.0.pdf.

IREX, Media Sustainability Index (MSI) - Europe and Eurasia - The Development of Sustainable Media in Europe and Eurasia 2006/07. http://www.irex.org/programs/MSI EUR/index.asp.

Jakubowicz, K. (2006). *Public Service Broadcasting: The Beginning of the End, or a New Beginning?* presentation at the EBU-MTV conference "From Secret Service to Public Service", 3 November 2006.

Jankowski, N., & Prehn, O. (2001). *Community Media in the Information Age: Perspectives and Prospects*, Hampton Press: Creskill.

Jones, G. (2004). *Minority-Language Audiovisual Media in Europe*, Mercator Media Center, http://www.aber.ac.uk/mercator/images/Bilbao.pdf.

Karppinen, K. (2009). Making a difference to media pluralism: a critique of the pluralistic consensus in European media policy. In Cammaerts, B., & Carpentier, N. (Eds.), *Reclaiming the Media – Communication Rights and Democratic Media Roles (ECREA Series)*, Intellect.

Karppinen, K. (2006). Media Diversity and the Politics of Criteria – Diversity Assessment and Technocratisation of European Media Policy. *Nordicom Review*, 27, 53 – 68.









Karstens, E. (2008). Risk management in media policy: The challenges of diversity, Magazine of the European Journalism Centre, http://www.ejc.net/magazine/article/risk management in media policy the challenges of diversity/.

Keane, J. (1991). Democracy, Risks and Reversals. *The Media and Democracy*. Oxford: Basil Blackwell Ltd.

Keen, A. (2007). The Cult of the Amateur: How Today's Internet is Killing Our Culture and Assaulting Our Economy. New York and London: Doubleday/Currency.

Kern European Affairs (KEA) (2007). *The State of Community Media in the European Union*, Study for the European Parliament, September 2007, http://www.europarl.europa.eu/meetdocs/2004 2009/documents/dv/691/691771/691771en.pdf.

Klimkiewicz, B. (2005). *Media Pluralism: European Regulatory Policies and the Case of Central Europe*, European University Institute Working Papers, RSCAS No. 2005/19, EUI Robert Schuman Centre for Advanced Studies, http://www.iue.it/RSCAS/WP-Texts/05 19.pdf.

Klute, E. & Goracci, M. (2004). *Thinking Forward – Making the Media More Diverse. A guide for change-agents*. Utrecht/Roma: Online/More Colour in the Media.

Krippendorff, K. (2004). Content Analysis: An Introduction to its Methodology, Thousand Oaks: Sage.

Kuhar, R. (2003). *Media representations of homosexuality: An analysis of the print media in Slovenia* 1970-2000. Ljubljana: Peace Institute.

Kuhar, R. (2006). Media and Minorities. In B. Petkovic (Ed.) *Media for Citizens*. Ljubljana: Peace Institute.

Küng, L., Picard, R.G., & Towse, R. (Eds.) (2008). The Internet and the Mass Media, London: Sage.

Ladeur, K.H. (2001). Proceduralisation and its Use in a Post-Modern Legal Policy. In O. De Schutter, N. Lebessis, & J. Paterson (Eds.), *Governance in the European Union* (pp. 53 – 69). Luxembourg: Office for Official Publications of the European Communities.

Lambino, A., Tebay, A., & Buzby, S. (2006). A Monitoring and Evaluation Toolkit for Media Development: What do available indicators and integrative approaches have to offer? In Internews/Global Forum for Media Development, Media Matters: Perspectives on Advancing Media and Development from the Global Forum for Media Development, http://www.internews.org/pubs/gfmd/mediamatters.pdf.

Lawson-Borders, G. (2006). *Media Organizations and Convergence: Case Studies of Media Convergence Pioneers*. Mahwah: LEA.

Lester, M. P. (Ed.) (1996). *Images that Injure. Pictorial Stereotypes in the Media.* Westport, Connecticut: Praeger.

Levy, D., & Gardam, T. (2008). The price of plurality. Choice, Diversity and Broadcasting Institutions in the Digital Age, Oxford: Reuters Institute for the Study of Journalism.

Levy, J. (2003). *Internal FCC Report "The Diversity Index"*, http://www.fcc.gov/ownership/materials/newly-released/diversityindex030703.pdf.

Lewis, P.M., & Jones, S. (eds.) (2006). From the Margins to the Cutting Edge: Community Media and Empowerment, Creskill: Hampton Press.

Léon, B. (2007). Commercialisation and Programming Strategies in European Public Television. A Comparative Study of Purpose, Genres and Diversity. *Observatorio (OBS) Journal*, Vol. 2, 81 – 102.

Libertus, M. (2000). To protect and to serve pluralism and the public service mission, Issue 5, 1-9, http://www.ijclp.net/.

Lord, C. (2008). Some Indicators of the Democratic Performance of the European Union and How They Might Relate to the RECON Models, RECON Online Working Paper 2008/11, http://www.reconproject.eu/main.php/RECON wp 0811.pdf?fileitem=5456276.









Lund, A. B. (2007). Media Markets in Scandinavia: Political Economy Aspects of Convergence and Divergence. *Nordicom Review: Media Structures and Practices. As Times Goes By...*, Vol. 28 (1), 121 – 134.

Maluquer, Carles Llorens (2006). The Lancelot Report and the Debate on Media Pluralism and Concentration in France. http://www.brcd.net/cac brcd/AppPHP/modules/publications/files/the lancelot report and the debate on media pluralism and concentration in france.pdf.

Marion, I.Y. (2005). *Pravednost i politika razlike*. Zagreb: Naklada Jesenski i Turk (originally published under the title *Justice and the Politics of Difference*, Princeton University Press.

Marsden, C. (2000). Pluralism in the multi-channel market. Suggestions for regulatory scrunity. *International Journal of Communications Law and Policy* 1999-2000/4, http://www.digital-law.net/IJCLP/4 2000/pdf/ijclp webdoc 5 4 2000.pdf.

McChesney, R.W. (1999). *Rich Media, Poor Democracy*. Communication Politics in Dubious Times. New York: The New Press.

McDowell, S.D., & Lee, J. (2007). Tracking "Localism" in Television Broadcasting: Utilizing and Structuring Public Information. In P.M. Napoli (Ed.) *Media Diversity and Localism: Meaning and Metrics* (pp. 177 – 191), Mawhaw: LEA Publishers.

McKenzie, R. (2003). *Digital Economics: How Information Technology Has Transformed Business Thinking*, Westport: Praeger.

McKnight, L.W., & Bailey, J. P. (Eds.) (1997). Internet Economics. Cambridge, Mass.: MIT Press.

McQuail, D. (1992). Media Performance: Mass Communication and the Public Interest, London: Sage.

McQuail, D. (1994). Audiences - Theory and Research Traditions. *Mass Communication Theory*. London, Thousand Oaks, New Delhi: Sage.

Media Diversity Institute, International Federation of Journalists & Internews Europe (2009). *Study on Media & Diversity*, Study for the European Commission, http://www.media4diversity.eu/.

Media Institute of Southern Africa (2007). *The African Media Barometer – Angola 2007*, http://www.misa.org/mediamonitoring/africanmedia.html.

MERCATOR (2008). *Minority Language Media in the European Union*, http://www.aber.ac.uk/~merwww/.

Merelman, R. (1996). Representing Black Culture. Racial Conflict and Cultural Politics in the United States, London, New York: Routledge.

Messing, V., & Bernáth, G. (1998). 'As Cutaways, Only in Mute' – Roma in the Hungarian Media, Office for National and Ethnic Minorities.

Milivojević, S. (2003). *Media Monitoring Manual*, Media Diversity Institute, London, http://www.media-diversity.org/PDFS/Media%20Monitoring%20Manual.pdf.

Minna, A., & Syvertsen, T. (2007). Public Service Broadcasting and New Technologies: Marginalisation Or Re-Monopolisation. In Els De Bens (Ed.) *Media Between Culture and Commerce* (pp. 167-178). Bristol: Intellect.

Moeller, R. (2007). COSO Enterprise Risk Management: Understanding the New Integrated ERM Framework. Hoboken, New Jersey: John Wiley & Sons.

Mullainathan, S., & Shleifer, A. (2005). The Market for News. *American Economic Review* (September 2005).

Mullan, B. (1996). *Not a Pretty Picture: Ethnic Minority Views on Television*, Brookfield Aldershot: Avebury.

Murdock, G. (2005) Public Broadcasting and Democratic Culture: Consumers, Citizens and Communards. In J. Wasko (Ed.) *A Companion to Television* (pp. 174 – 196). Blackwell Publishing.









Murschetz, P. (1997). State support of the press: Theory and practice: A survey of Austria, France, Norway and Sweden. Düsseldorf: European Institute for the Media.

Napoli, M.P. (2002). Audience Valuation and Minority Media: An Analysis of the Determinants of the Value of Radio Audiences. *Journal of Broadcasting and Electronic Media*, Vol. 46 (2), 169 – 184.

Napoli, P.M. (Ed.) (2007). *Media Diversity and Localism: Meaning and Metrics*, Mawhaw: LEA Publishers.

Nahtigal, N. (2008). Labor Relations in the Media in South Eastern European Countries. Regional overview for the project Labor Relations and Media. Analyzing the patterns of labor relations in the media of SEENPM-member countries. http://www.ijc.md/eng/index.php?option=com_content&task=view&id=157&Itemid=49.

Nassim N.T. (2007). The Black Swan: the impact of the highly improbable, New York: Random House.

Nassim N.T. (2001). Fooled by Randomness: the hidden role of chance in life and in markets, London: Penguin.

Negrine, R. (1998). *Parliament and the Media, A Study of Britain, Germany and France*. London: The Royal Institute of International Affairs.

Nekvapil, J. et. al (1998). Obraz Romů v středoevropských masmédiích po roce 1989 (The image of Roma in Central European Media After 1989), RSS Research Report no 125/1997.

Nguyen, G. D., & Phar, D. (2000). *Economie des telecommunications et de l'Internet*. Paris: Economica.

Noam, E. (2004). How to Measure Media Concentration, *Financial Times*, August 30, 2004, http://www.ft.com/cms/s/da30bf5e-fa9d-11d8-9a71-00000e2511c8.html. [N.B. forthcoming: *Media Ownership and Concentration in America*, Oxford: OUP, 2009]

Noam, E. (2007). Media Ownership and Concentration in America. New York: Oxford University Press.

Norris, P. (2001). *Digital Divide: Civic Engagement, Information Poverty and the Internet Worldwide*. Cambridge: Cambridge University Press.

Norris, P., & Pauling, B. (2008). *The Digital Future and Public Broadcasting*, http://www.nzonair.govt.nz/files/general/digi norr-paul 08.pdf.

OECD (1993). Competition policy and a changing broadcast industry, http://www.oecd.org/dataoecd/8/63/2376152.pdf.

OECD (1996). *Current status of communication infrastructure regulation cable television*, OCDE/GD(96)101, http://www.oecd.org/dataoecd/11/54/2091503.pdf.

OECD (1997). Regulatory Impact Analysis – Best Practices in OECD Countries, http://www.oecd.org/dataoecd/21/59/35258828.pdf.

OECD (1998). *Cross-ownership and convergence: policy issues*, DSTI/ICCP/TISP(98)3/FINAL, http://www.oecd.org/LongAbstract/0,3425.en/2649/34225/2091608/1/1/1/1/1.00.html.

OECD (1999). Working Party on the Information Economy. *Policy and regulation issues for network-based content services (by J. Beale)*, DSTI/ICCP/IE(96)9/FINAL.

OECD (2003). Futures Project on Emerging Systemic Risks, http://www.oecd.org/dataoecd/23/56/19134071.pdf.

OFCOM (2001). Briefing Update 9 – The Representation of Minorities on Television http://www.ofcom.org.uk/static/archive/bsc/pdfs/research/briefing9.pdf.

OFCOM (2002). *Multicultural Broadcasting: concept and reality.* http://www.ofcom.org.uk/static/archive/bsc/pdfs/research/multicultural.pdf.

OFCOM (2002). *A Compilation of Codes of Conduct.* http://www.ofcom.org.uk/static/archive/bsc/pdfs/research/mincode.pdf.









OFCOM (2003). Briefing update 12 – Ethnicity and disability on television 1997 to 2002. http://www.ofcom.org.uk/static/archive/bsc/pdfs/research/BU12 ethnic and disability.pdf.

OFCOM (2005). Statement on Programming for the Nations and Regions, http://www.ofcom.uk.

OFCOM (2005). Views in the nations: a summary of the qualitative and quantitative audience research carried out for Phase 3 of the PSB review, http://www.ofcom.uk.

OFCOM (2006). *Review of Media Ownership Rules*. London. http://www.ofcom.org.uk/research/media owners/rulesreview/.

OFCOM (2006). *Media Literacy Audit – Report on adult media literacy*, http://www.ofcom.org.uk/advice/media literacy/medlitpubrss/medialit audit.

OFCOM (2007). OFCOM Content Sanctions Committee: Consideration of sanction against Channel Four Television Corporation in respect of its service Channel 4 for Breaches of the Ofcom Broadcasting Code, http://www.ofcom.uk.

OFCOM (2008). *Media Literacy Audit, Report on UK Adults from Ethnic Minority Groups*. http://www.ofcom.org.uk/advice/media literacy/medlitpubrss/ml emg08/ml emg08/ml emg.pdf.

O'Malley, P. (2004). Risk, Uncertainty and Government, London: Glasshouse Press.

Open Society Institute (2005) and (2008). *Televison Across Europe: Regulation, Policy and Independence*, http://www.soros.org/initiatives/eu/articles-publications/tv_20080429, http://pdfserve.informaworld.com/446564 902115117.pdf.

OSCE (2003). The Impact of Media Concentration on Professional Journalism, http://www.osce.org/publications/rfm/2003/12/12244 102 en.pdf.

OSCE (2008). Access to information by the media in the OSCE region: Country Reports, http://www.osce.org/documents/rfm/2007/06/24251 en.pdf.

Ó Siochrú, S., Girard, B., & Mahan, A. (2002). *Global Media Governance*. Lanham, MD: Rowman & Littlefield Publishers.

Owen, B. M. (1999). The Internet Challenge to Television. Cambridge: Harvard University Press.

Palzer, C. (2002). Co-Regulation of the Media in Europe: European Provisions for the Establishment of Co-Regulation Frameworks. *IRIS plus* 2002/6.

Paukens, H., & Uebbing, S. (Eds.) (2006). *Tri-Medial Working in European Local Journalism*, DG Education and Culture: Leonardo da Vinci Pilot Projects.

PCMLP (2004) (Programme in Comparative Media Law & Policy at Oxford University). Self-Regulation of Digital Media Converging on the Internet: Industry Codes of Conduct in Sectoral Analysis, http://pcmlp.socleg.ox.ac.uk/selfregulation/.

Peer, L. (2007). The former audience and the future public:Conceptualizing and measuring new media use and its potential for democracy, Paper presented at the annual meeting of the American Political Science Association.

http://www.allacademic.com/meta/p_mla_apa_research_citation/2/1/1/4/6/p211461_index.html.

Petković, B. (Ed.) (2004). *Media Ownership and Its Impact on Media Independence*. Ljubljana: SEENPM and Peace Institute.

Picard, R.G., Winter, J.P., Maxwell, E., & Lacy, S. (1988). *Press Concentration and Monopoly: New Perspectives on Newspaper Ownership and Operation*. Norwood, N.J.: Ablex.

Picard, R.G. (1989). Media Economics: Concepts and Issues. London: Sage.

Picard, R.G. (1998). Measures of Concentration in the Daily Newspaper Industry. *Journal of Media Economics*, 61-74.

Picard, R.G. (1998). Media Concentration, Economics, and Regulation. In D. Graber, D. McQuail, & P. Norris (Eds.), *The Politics of News: The News of Politics* (pp. 193 – 217). *Washington*, D.C.: Congressional Quarterly Press.









Picard, R.G. (2002). *The Economics and Financing of Media Companies*. New York: Fordham University Press.

Picard, R. G. (2006). Issues and Challenges in the Provision of Press Subsidies. In Alonsa, I. F., de Moragas, M., Blasco, J.J., & Nuria Almiron, G. (Eds.). *Press Subsidies in Europe* (pp. 211 – 220). Barcelona: Institute de la Comunicacio, Universitat Autonoma de Barcelona.

Picard, R.G. (2007). Subsidies for Newspapers: Can the Nordic Model Remain Viable? In H. Bohrmann, E. Klaus, & M. Machill (Eds.), *Media Industry, Journalism Culture and Communication Policies in Europe*, Koln: Halem.

Pietikäinen, S. (2000). Discourses of differentiation: ethnic representations in newspaper *texts*, Jyväskylä: University of Jyväskylä.

Porter, V. (1995). Public service broadcasting and European regulation. *Mediaforum* 1995/3, 30 – 34.

Portraying Politics, A toolkit on gender and television (2005). A publication and DVD produced within the project Gender, Politics and Media: Challenging Stereotypes, Promoting Divesity, Streightening Equality, http://portrayingpolitics.org.

Postman, N. (1985). Amusing Ourselves to Death: Public Discourse in the Age of Show Business. New York: Penguin.

Preston, P. (2008) Making the News: Journalism and News Cultures in Europe. USA: Routledge.

Prosser, T., Goldberg, D., & Verhulst, S. (1996). The impact of new communications technologies on media concentrations and pluralism – Final Report.

Puppis, M. (2009). Media Regulation in Small States. *International Communication Gazette*, 71, 1-2, 7-17.

Puppis, M., & d'Haenens, L. (2009). Editorial. International Communication Gazette, 71, 1-2, 5-6.

Rebillard, F. (2007). Le web 2.0 en perspective. Une analyse socio-économique de l'internet, Paris: L'Harmattan, coll. Questions contemporaines, série Les industries de la culture et de la communication.

Reding, V., & Wallström, M. (2007). *Media pluralism: Commission stresses need for transparency, freedom and diversity in Europe's media landscape*, Press Release of the European Commission, IP/07/52, Brussels, 16 January 2007.

Reilly Center for Media and Public Affairs (2008). *The Breaux Symposium: New Models for News*. Baton Rouge: Louisiana State University.

Rheingold, H. (1998). *The Virtual Community*. Downloaded October 21, 2005 from www.rheingold.com/vc/book/.

Riggins, S.H. (Ed.) (1992). *Ethnic Minority Media: An International Perspective*, Newbury Park: Sage Publications.

Root, S. J. (1998). Beyond Coso: Internal Control to Enhance Corporate Governance. NY: John Wiley & Sons.

Rothstein, H., Huber, M., & Gaskell, G. (2006). A theory of risk colonization: the spiraling regulatory logics of societal and institutional risk. *Economy and Society*, Vol. 35 (1).

Rothstein, H., Irving, P., Walden, T., & Yearsley, R. (2006). The risks of risk-based regulation: Insights from the environmental policy domain. *Environment International*, Vol. 32, 1056 - 1065.

Rumphorst, W. (2006). *The Requirements for the Independence of Public Service Television*, paper presented at the EBU-MTV conference "From Secret Service to Public Service", 3 November 2006.

Sánchez-Tabernero, A. (1993). *Media Concentration in Europe: Commercial Enterprise and the Public.* London: John Libbey & Co.

Sánchez-Tabernero, A., & Carvajal, M. (2002). *Media Concentration in the European Market: New Trends and Challenges*, Pamplona, Spain: University of Navarra.









Santini, A. (1990). L'Étât et la press. Paris: LITEC.

Scannell, P. (1997). Britain: Public Service Broadcasting, from National Culture to Multiculturalism. In M. Raboy (Ed.) *Public Service Broadcasting in the 21st Century*, John Libbey Media: London.

Seiler, H. (2002). Harmonised Risk Based Regulation – a legal viewpoint. *Safety Science*, Vol. 40, 31 – 49.

Servaes, J. (Ed.). (2003). The European Information Society. A Reality Check. Bristol: Intellect Books.

Schejter, A., Kittler, J., Lim, K., Douai, A., & Balaji, M. (2007). Let's go down, and there confuse their language, that they may not understand one another's speech: Developing a Model for Comparative Analysis and Normative Assessment of Minority Media Rights. *Global Media Journal*, Vol 6 (10).

Schumpeter, J. (1975). Capitalism, socialism and democracy. New York: Harper & Row.

Schwarze, J. (2000). Medienfreiheit und Medianvielfalt im Europäischen Gemeinschaftsrecht. *ZUM* 10/2000, 779 – 800.

Smith, A. (1977). Subsidies and the press in Europe. London: PEP.

Splichal, S. (2008). Consultation on the request of Brankica Petković, Ljubljana, 18 February 2008.

Sproull, N.L. (1988). Handbook of Research Methods: A Guide for Practicioners and Students in the Social Sciences, London: Metuchen

Strengold, J. (1998). A racial divide widens on network TV. New York Times, A 12.

Sunstein, C. (2001). Republic.com. Princeton and Oxford: Princeton University Press.

de Swaan, A. (2001). Words of the World. The Global Language System, Cambridge: Polity Press.

SwissGIS (2007) (Swiss Centre for Studies on the Global Information Society). *On Media Monitoring – The Media and their Contribution to Democracy*. Summary of the SwissGIS Conference, University of Zurich, Switzerland, 29-30 June 2007, http://www.swissgis.uzh.ch/archiv/veranstaltungen/mediamonitoring.html.

ter Val, J. (Ed.) (2002). Racism and cultural diversity in the mass media: An overview of research and examples of good practice in the EU Member States. 1995-2000, http://fra.europa.eu/fraWebsite/material/pub/media report/MR-CH4-15-United-Kingdom.pdf.

Terzis, G. (Ed.) (2007). European Media Governance: National and Regional Dimensions. Bristol-Chicago: Intellect Books.

Transparency International, Anti-corruption handbook, http://transparency.org/policy_research/ach/.

Troyna, B. (1981). *Public awareness and the media: a study of reporting on race*. London: Commission for Racial Equality.

Turku School of Economics and Business & Rightscom (2004). *Publishing Market Watch - Sector Report 1: The European Newspaper Market*, Study for the European Commission (DG Enterprise), http://ec.europa.eu/enterprise/ict/policy/publ-ind/sr01-eur-newspaper-market.pdf.

UNCE, ETUC, & CEEP (1995). Joint Declaration on the prevention of racial discrimination and xenophobia and promotion of equal treatment at the workplace, http://www.erc-online.eu/content/default.asp?PageName=OpenFile&DocID=19177.

UNESCO (1977). Ethnicity and the Media: An Analysis of Media Reporting in the United Kingdom, Canada and Ireland. http://unesdoc.unesco.org/Ulis/cgi-bin/ulis.pl?catno=24719&set=49602F4B 1 25&gp=1&lin=1.

UNESCO (1997). Report of the European seminar on promoting independent and pluralistic media — With special focus on Central and Eastern Europe (Sofia, Bulgaria, 10-13 September 1997), http://unesdoc.unesco.org/images/0010/001095/109558Eo.pdf.

UNESCO (2003). Legislation on Community Radio Broadcasting. http://unesdoc.unesco.org/images/0013/001309/130970e.pdf









UNESCO (2005). Convention on the Protection and Promotion of the Diversity of Cultural Expressions. CLT-2005/CONVENTION DIVERSITE-CULT.REV, http://portal.unesco.org/en/ev.php-url ld-31038&url doi:10.2010/jeach.2011.html.

UNESCO (2007). From Paris to Sofia: Eight years of efforts to foster media independence and pluralism and to promote press freedom, http://unesdoc.unesco.org/images/0011/001115/111579E.pdf.

UNESCO (2007). *Medellin Report "Press Freedom: Safety of Journalists and Impunity"*, http://unesdoc.unesco.org/images/0015/001567/156773e.pdf.

UNESCO (2007). International Programme for the Development of Communication. *Defining indicators for media development – Background Paper (by A. Puddephatt)*, UNESCO: Paris, http://portal.unesco.org/ci/en/files/24288/11743196661media_development_indicators_background_paper.pdf.

UNESCO (2008). International Programme for the Development of Communication, *Media Development Indicators: A Framework for Assessing Media Development*, UNESCO: Paris, http://unesdoc.unesco.org/images/0016/001631/163102e.pdf.

United States (1978). *Proceedings of the Symposium on Media Concentration*. Washington, D.C.: Bureau of Competition, Federal Trade Commission, 14-15 December 1978.

Universidad Autonoma de Barcelona (2007). *Current trends and approaches to media literacy in Europe*, Study for the European Commission, http://ec.europa.eu/avpolicy/media literacy/studies/index en.htm.

UNRISD and UNESCO (1997). *Cultural Indicators of Development* by Terry McKinley, http://www.unesco.org/culture/worldreport/html_eng/cult_indicators_development1.pdf.

USAID (2006). Monitoring Country Progress in Central and Eastern Europe & Euroasia, Appendix 1: Indicators, http://www.usaid.gov/locations/europe-eurasia/country progress/tenth/appendix 1and2a.pdf.

Uyttendaele, C., & Dumortier, J. (1998). Free Speech on the Information Highway: European Perspectives. *John Marshall Journal of Computer & Information Law*, 905 – 936.

Valcke, P. (2004). Digitale Diversiteit – Convergentie van Media-, Telecommunicatie- en Mededingingsrecht [Digital Diversity – Convergence of Media, Telecommunications and Competition Law], Brussels: Larcier.

van Atteveldt, W. (2008). Semantic Network Analysis: Techniques for Extracting, Representing and Querying Media Content, Amsterdam: Vrije Universiteit.

Van Cuilenburg, J. (1998). Diversity Revisited: Towards a Critical Rational Model of Media Diversity. In K., Brants, J., Hermes, & L. van Zoonen (Eds.), *The Media in Question* (pp. 39 – 49). London: Sage.

Van Cuilenburg, J. (1999). Between Media Monopoly and Ruinous Media Competition. In Y. Zassoursky, & E. Vartanova (Eds.), *Media, Communications and the Open Society* (pp. 40 – 61). Moscow: Faculty of Journalism/IKAR Publisher.

Van Cuilenburg, J., & Van der Wurff, R. (Eds.) (2000). *Media and open societies*. Amsterdam: Het Spinhuis.

Van De Gronden, J., & De Vries, S. (2006). Independent competition authorities in the EU. *Utrecht Law Review*.

van der Wurff, R., Van Cuilenburg, J., & Keune, G. (2000). Competition, Media Innovation and Broadcasting. In J. Van Cuilenburg, & R. Van der Wurff (Eds.), *Media and Open Societies* (pp. 119 – 157). Amsterdam: Het Spinhuis.

van der Wurff, R., & Van Cuilenburg, J. (2001). Impact of Moderate and Ruinous Competition on Diversity: The Dutch Television Market. *The Journal of Media Economics*, Vol. 14 (4), 213 – 229.

van der Wurff, R., & Lauf, E. (Eds.). (2005) *Print and Online Newspapers in Europe: A Comparative Analysis in 16 Countries*. Amsterdam: Het Spinhuis.









Van Dijk, T. (Ed.) (1985). Discourse and Communication: New Approaches to the Analyses of Mass Media Discourse and Communication. Berlin, New York: Walter de Gruyter.

Van Dijk, T.(1991). Racism and the Press. London, New York: Routledge.

Van Dijk, J.A.G.M. (2005). The Network Society: Social Aspects of New Media, Sage Publications Ltd.

van Eijk, N. (2006). Search engines: Seek and ye shall find? The position of search engines. *IRIS plus*, 2006-7, http://www.obs.coe.int/oea publ/iris/iris plus/iplus2 2006.pdf

Van Kempen, H. (2006). Press-Party Parallelism and Its Effects in Sweden: A Longitudinal Study, 1979-2002. *Scaninavian Political Studies*, Vol. 29 (4), http://www.blackwell-synergy.com/action/showPdf?submitPDF=Full+Text+PDF+%28142+KB%29&doi=10.1111%2Fj.1467-9477.2006.00158.x.

Van Loon, A. (1992). Resolutie mediaconcentratie en pluralisme aangenomen. *Mediaforum* 1992/10, 106.

Van Loon, A. (1993). EG-Groenboek 'Pluralisme en mediaconcentratie in de interne markt. *Informatie en Informatiebeleid*, 1993/2, 32 – 41.

Verhulst, S. (2007). Mediation, Mediators, and New Intermediaries: Implications for the Design of New Communications Policies. In P.M. Napoli, *Media Diversity and Localism – Meaning and Metrics* (pp. 113 – 137), Mahwah, New Jersey, London: Lawrence Erlbaum Associates.

Vermeersch, P. (2001). *The Roma minority in Europe. The role of the media.* In XXXIX. Congress of AEJ, Bratislava, 56 – 59.

Von Feilitzen, C., & Carlsson, U. (Eds.) (2003). *Promote or Protect? Perspectives on Media Literacy and Media Regulations*. Göteborg: NORDICOM, Göteborg University.

Von Dohnanyi, J. (2003). *The Impact of Media Concentration on Professional Journalism*, http://www.osce.org/publications/rfm/2003/12/12244 102 en.pdf.

Ward, D., & Lange, B.-P. (Eds.) (2004). *The Media and Elections: A Handbook and Comparative Study* (pp. 264). LEA Publishing.

Ward, D. (2004). A mapping study of media concentration and ownership in ten European countries, http://www.cmpd.eu.com/reports/media concentration.pdf.

Ward, D, (2006). The Assessment of content diversity in newspapers and television in the context of increasing trends towards concentration of media markets, Final Report of the study commissioned by the MC-S-MD, MC-S-MD (2006) 001, S, http://www.coe.int/t/dghl/standardsetting/media/Doc/MC-S-MD(2006)001 en.pdf.

Willems, V. (1996). Pluralisme et concentrations dans le secteur de l'audiovisuel. Enjeux à l'aube de la société de l'information. In C. Doutrelepont (Ed.), *L'actualité du droit de l'audiovisuel Européen* (pp. 89 – 109). Brussel: Bruylant.

Williams, G. (1994). *Britain's Media – How They are Related*. London: Campaign for Press and Broadcasting Freedom.

Winsvold, M. (2007). Municipal Websites in the Local Public Debate: Supplying Facts or Setting Agenda?. *Nordicom Review*, Vol. 28 (2), 7 – 23.

de Witte, B. (2003). *The Value of Cultural Diversity*, paper presented at the conference "Values in the Constitution of Europe", European University Institute, Florence.

X, The State of the News Media, http://www.stateofthenewsmedia.org/2007/.

Young, S., Bourne, S., Younane, S. (2007). Contemporary Political Communications: Audiences, Politicians and the Media in International Research. *Sociology Compass*, Vol. 1 (1), 41 – 59.

Zittrain, J. (2008). The Future of the Internet--And How to Stop It. Yale University Press.



