# Using Canvas Outcomes in Pacific's General Education program to assess all students

Chris Goff - General Education
Nicholas McConnell - Academic Assessment

## **GE** Revision

- New GE program started Fall 2021
  - ► CORE 1 (Oral Communication & Problem Solving)
  - ► CORE 2 (Writing & Critical Thinking)
  - ▶ 7 Areas of Inquiry
  - ▶ 1 DEI course
- ► CORE 1 (Fall 2021)
  - ▶ 862 students across 36 sections
  - ▶ 20 different instructors

## **CORE 1 Learning Outcomes**

#### 1. Problem Solving

Identify and analyze a problem

Respond to a problem

#### 2. Information Literacy

Identify information needs

Critical and synthetic use of information

#### 3. Small Group Communication

Identify dynamics

Effective group participation

#### Canvas Outcomes tool

- Way to embed high-level outcomes (University, GE, program, etc.) in Canvas courses
- Instructors can enter assessment data while evaluating student work
- Results can be compiled across multiple sections, or even multiple courses

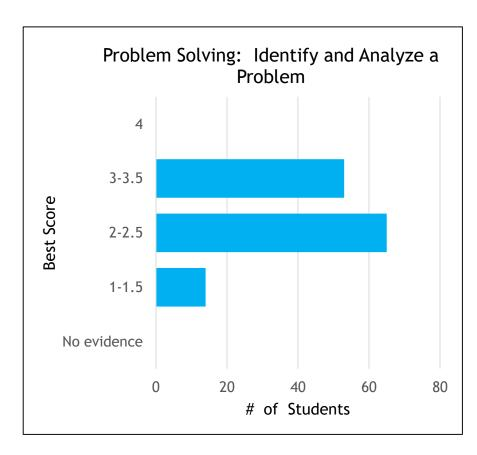
Criteria	Ratings						Pts	
Describe how the primary source offers insight to your group's wicked problem	20 pts Full Marks Use specific quotes or excell the primary source, and conthem to aspects of the wick problem. Connections are doin an organized way and accreflect the source's meaning	inect ed lescribed curately	source to the wicked problem. proble  Primary source content is not connected quoted directly, or arguments are source		warks usses the wicked blem without any nection to the primary ce. OR Misquotes or nterprets the primary	20 pt		
Provide reference information for the primary source	10 pts Full Marks Reference information is co author, title, date, publications source can be accessed (e.g.)	on, and hov	v the	uniquely identifies the source		urce	0 pts No Marks Insufficient information to verify the source	10 pt
Information Literacy: Critical and Synthetic Use of Information threshold: 2 pts	4 pts Accomplished (some students will demonstrate near graduation)	of inform satisfacto with resp problem context; evaluated analysis of is commu	should rate, near on) Analysi ation is orily develop	s d C C S S S S S S S S S S S S S S S S S	2 pts Developing (most students should demonstrate during CORE1)	ion ts; a on	1 pts Beginning Does not show evidence of understanding appropriate methods; evaluation of information is unsatisfactory; analysis of information does not show evidence of clarity or support by relevant information or analysis	

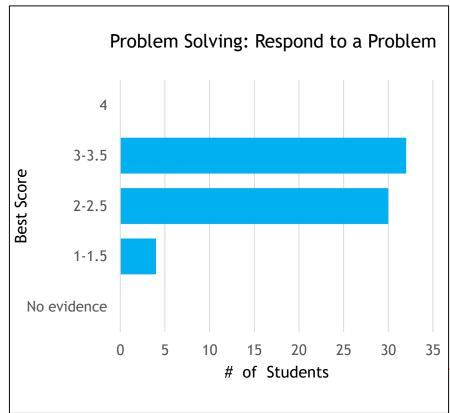
## Pilot: Assessment with Canvas Outcomes

- ► Fall 2021: asked for instructors to volunteer to assess one or more of the CORE 1 LOs in their section(s).
  - ▶ 5 instructors participated
  - 9 sections

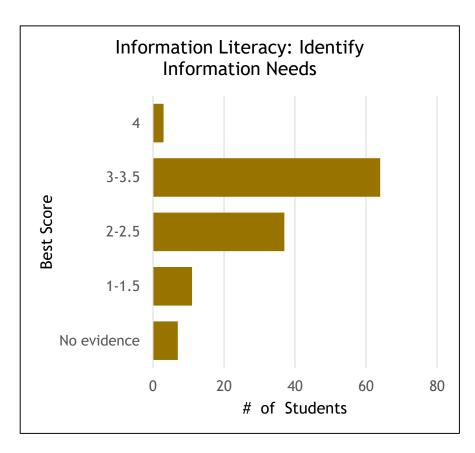
Outcome	# students scored	# instructors who scored
PS: identify & analyze	132	3
PS: Respond	66	1
IL: Identify needs	115	3
IL: Critical use	127	3
SG: Identify dynamics	15	1
SG: Effective participation		

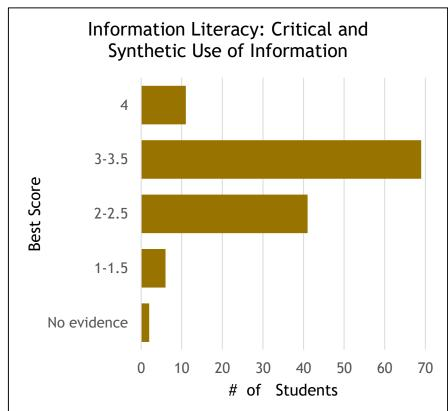
# **Problem Solving**



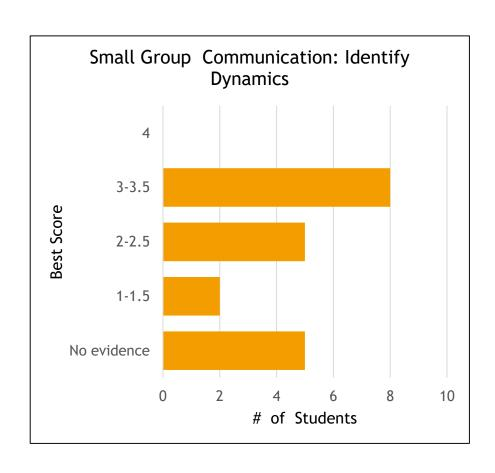


## **Information Literacy**





# **Small Group Communication**



No instructors scored the second LO in this area.

## Discussion

- Benefits
  - ► All students can be part of the sample
  - ► Data can be disaggregated
  - Use is similar to Canvas rubrics
- Challenges
  - ► Not all faculty use Canvas rubrics
  - Potential for instructor bias
  - Norming across sections

- Next steps
  - More work to be done in area of Small Group Communication
  - Cultivate faculty allies
  - ▶ Disaggregate pilot data
  - ▶ Repeat for CORE 2 in Spring 2022
  - Scale up to all sections of CORE 1 in Fall 2022