DOI: https://doi.org/10.29407/intensif.v6i1.16786

Fuzzy Method Design for IoT-Based Mushroom Greenhouse Controlling

Received: 24 October 2021 Accepted: 26 January 2022

26 January 2022 **Published:** 11 February 2022

⁴Sugianti, ⁵Fauzan Masykur ^{1,2,3,4,5}Teknik Informatika, Universitas Muhammadiyah Ponorogo

1,2,3,4,5 Ponorogo, Indonesia

F-mail: ¹angga raspi@umpo ac id ²m hanu@umpo ac id

1*Angga Prasetvo, 2Moh.Bhanu Setvawan, 3Yovi Litanianda,

E-mail: ¹angga_raspi@umpo.ac.id, ²m.banu@umpo.ac.id, ³yovi@umpo.ac.id, ⁴sugianti@umpo.ac.id, ⁵fauzan@umpo.ac.id

*Corresponding Author

Abstract— The ideal conditions for the oyster mushrooms growth are at a humidity of 65-75% and 29-31C during incubation, while the growth of stems should be at a humidity of 70-90% 29-32C. This ideal ecosystem is maintained by aeration and manual watering. Still, the results are not optimal in preventing damage to the mycelium during the incubation period, resulting in a decrease in crop yields. Automatic control has not created ideal conditions because air temperature and humidity regulation are only based on fans and sprayers that do not directly affect air conditions. Therefore, we need a method to manipulate the mushroom greenhouse space ecosystem, namely fuzzy logic, the application of fuzzy logic integrated with sensors, actuators, and microcontrollers with the Internet of Things to solve this problem. The results of the installation of fuzzy logic in the mushroom's greenhouse in this system can be seen from the fan's modulation response and the pump's duration. The test results of this control feature can manipulate temperature and humidity. Therefore, the oyster mushroom greenhouse produces an ideal state of 29.8C, the humidity of 68.97% RH, and the production has been proven to be optimal with an average daily harvest of 3.8kg.

Keyword—Fuzzy, Mushroom, Internet of Things



INTENSIF, Vol.6 No.1 February 2022

ISSN: 2580-409X (Print) / 2549-6824 (Online) DOI: https://doi.org/10.29407/intensif.v6i1.16786

I. INTRODUCTION

In Latin Volvariella volvacea, Oyster mushroom describes a category of mushrooms always cultivated by the population. Oyster mushrooms are tasty and have protein, nutrients, low prices, and people consume them as an alternative food. This oyster mushroom cultivation process requires accuracy and precision tolerance in regulating temperature and humidity that match the natural oyster mushroom habitat ecosystem to create optimal harvest output. One of the valuable roles to get optimal growth of oyster mushrooms is by maintaining air and humidity [1][2].

Usually, the temperature of oyster mushroom cultivation is maximally divided into two stages, namely: the incubation stage, which requires an air temperature of 29-31C with a humidity of 65-75%[3], the stage of making the body and fruit requires an air temperature of 29-32C with a humidity of 70-90% [4][5]. In the process of spraying and aeration of the greenhouse, oyster mushroom cultivators still manage the air and humidity manually., so for the incubation phase, the phase of making the mushroom body, it has not been able to achieve maximum conditions, not again when extreme transitions take place. So that it has an impact, the mushroom yields are shrinking because many mycelia are damaged during the incubation phase. Therefore, a fuzzy application procedure is needed to observe effective air temperature and humidity [6]. Fuzzy logic is always used in industry to control sensors, actuators, robotics.

For fuzzy logic to perform optimally in controlling it, a nodeMcu8266 microcontroller is needed, a DHT 11 sensor, an actuator in the form of a fan, and a pump. All devices will be connected to the internet of things (IoT) to facilitate the monitoring process. In previous studies [2][7][8], fuzzy logic can be integrated with IoT through a microcontroller into an intelligent system. It is reinforced by research [9][10] which states that fuzzy logic effectively regulates room temperature. Tsukamoto fuzzy is used in this study because of its advantages in dealing with the problem of uncertainty [11] and is more stable for multi-sensor data [12]. Several theoretical studies and IoT simulations [13] to produce a unified device require software integration with microcontrollers, sensors, and actuators to be mutually automated. While scientific studies on automatic control instrumentation[14], automatic temperature regulation can optimally increase oyster mushrooms' productivity.

II. RESEARCH METHOD

The system development method used in this research is the Waterfall method. The waterfall method is a method that is carried out from a system carried out one by one and sequentially. Therefore, if the first step has not been done, so has the second one. If the second step has not been done, so has the third one, and so on. This organized method can anticipate errors in making a program [18].

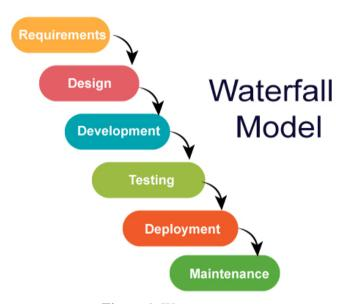


Figure 1. WATERFALL METHOD

Firstly, researchers plan a control system design for oyster mushrooms cultivation on mushrooms greenhouse using IoT based on fuzzy logic starting from processing preparation. Preparing tools, designing output variables and input variables, then determining the fuzzy set for each fuzzy variable. The fuzzification process is carried out by collecting data for each input variable, creating a membership function for each fuzzy set based on the smallest data value and the lowest data value for each fuzzy variable. Then, a rule is arranged for each input variable, as shown in Figure 2 Flowchart.

ISSN: 2580-409X (Print) / 2549-6824 (Online) DOI: https://doi.org/10.29407/intensif.v6i1.16786

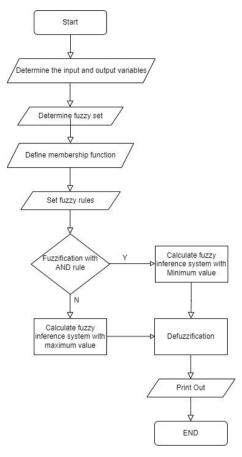


Figure 2. FLOWCHART FUZZY

A. Determination of Fuzzy Variable

This phase is an activity where fuzzy input and output value variables are formed based on the condition of the oyster mushroom greenhouse ecosystem. Parameter scores are obtained based on the value of sensor data processed through the fuzzification process, starting with creating a membership function as a weighted number for each input and output as in table.1.

Table 1. MODEL OF FUZZY RULE OYSTER MUSHROOM GREENHOUSE

Fuzzy Variables	Fuzzy Set	Score	Unit	
Temperature	Cold	[0, 23]	[0, 23] Celsius degree	
	Medium	[23, 30]		
	Hot	[30,100]		
Humidity	Dry	[0,40]	% (percen)	
	Humid	[40, 60]		
	Wet	[60,100]		
Fan aeration	Off	[0,90]	humidity	
	Slow	[80,180]		
	Fast	[180,255]		
Watering Motor	Off	[0, 40]	Milli liter	
	Little	[300, 700]		
	Much	[600, 1000]		

The membership variables in Table 1 have two inputs: temperature and humidity, then for the output of fan aeration and watering motor. The set membership function can be described as in Figure 3.

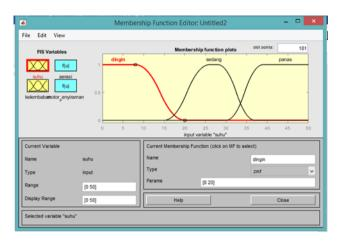


Figure 3. TEMPERATURE MEMBERSHIP FUNCTION.

The function of temperature membership in Figure.2 consists of condition variables. They are cold, medium, and hot. Meanwhile, the input humidity has three variables: dry, humid, and wet, as shown in Figure 4

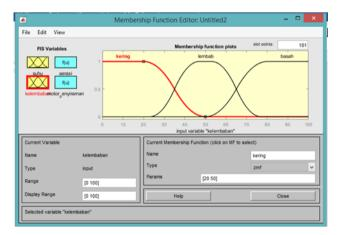


Figure 4. The function of humidity membership

Meanwhile, there are two conditions of membership set for the output or the actuator: fan aeration and spray pump. The fan performance process will be managed through pulse width modulation (PWM), which aims to control the condition of the fan rotation acceleration based on the value changes of fuzzy data to set the temperature of the mushroom greenhouse condition. At the same time, the spraying pump stabilizes the humidity.

INTENSIF, Vol.6 No.1 February 2022

ISSN: 2580-409X (Print) / 2549-6824 (Online) DOI: https://doi.org/10.29407/intensif.v6i1.16786

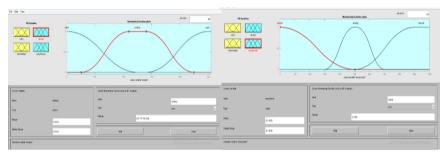


Figure 5. Membership Function Of Fan Aeration Output And Spraying Pump

B. The Formation of Rule Classification

Tabel 2. TABLE OF CLASSIFICATION RULE RESULTS

No	If	Antecedent	Then	Consequent
1		Cold Temperature and Low Humidity		Slow Fan and Much Watering
2		Cold Temperature and Medium		Slow Fan and Little Watering
		Humidity		
3		Cold Temperature and High Humidity		Fast Fan
4		Medium Temperature and Low		Slow Fan and Little Watering
		Humidity		
5		Medium Temperature Medium		Fan Off Watering Off
		Humidity		
6		Medium Temperature High Humidity		Fast Fan Little Watering
7		Hot Temperature Low Humidity		Fast Fan Much Watering
8		Hot Temperature Medium Humidity	•	Fast Fan Much Watering
9		Hot Temperature High Humidity	•	Fast Fan Little Watering

C. The Formation of Rule Classification

The manufacture of the prototype device consists of the functional requirements of the hardware as a gate for processing automation of sensor data values and transmitting commands to the actuator. Hardware requirements as in Table 3.

Tabel 3. HARDWARE SPECIFICATION

No	Hardware	Hardware Types	Functional System
1	Microcontroller	NodeMcU esp 8266	Device control and controller and
			data transmitted sensor through
			Wifi
2	Transducer	DHT 11	Sensors of temperature and
			humidity
3	Actuator	Fan dan nozzle pump	Output for controlling temperature
			and humidity.

As a hardware unit in Table.3, the software is needed as the controlling brain to perform automation. This software is built using C language, which is embedded fuzzy in the form of an algorithm, with the help of the Arduino IDE compiler. So that end users can monitor then add database interactions and web-based applications, which are built with the PHP language.

DOI: https://doi.org/10.29407/intensif.v6i1.16786

III. RESULT AND DISCUSSION

After the entire system on the prototype has been built, as shown in Figure 6, testing is carried out to find out how well fuzzy can manage the oyster mushroom greenhouse ecosystem. In addition, the operational feasibility process between the sensor and microprocessor also needs to be benchmarked.




Figure 6. PROTOTYPE OF HARDWARE AND SOFTWARE

A. System Test

Testing the actuator with PWM modulation connected to NodeMcu8266 which has embedded fuzzy logic, then a 12V power supply is provided to the fan motor.

Temperature	Cold	Medium	Hot	PWM Fan
(C)	Condition	Condition	Condition	
23,8C	1,00	0,00	0,00	24,72
24,5C	1,00	0,20	0,00	45,23
24,7C	1,00	0,80	0,00	47.35
26,7C	0,00	0,20	0,00	71.22
27,5C	0,00	1,00	0,00	72,46
28,4C	0,00	0,31	0,20	127,22
28,9C	0,00	0,28	0,80	135,24
29,7C	0,00	0,78	1,00	180,31
33,6C	0,00	0,40	0,30	183,21
35.2C	0.00	0.00	1.00	197.11

Tabel 4. THE RESULTS OF TESTING PWM FAN ACCUATOR

Overall, at a temperature range of 23C-35C, fuzzy can provide control input with a fan rotation PWM modulation response to maintain the temperature in the oyster mushroom greenhouse ecosystem. The variable area surface temperature and humidity results are shown in Figure 7.

ISSN: 2580-409X (Print) / 2549-6824 (Online) DOI: https://doi.org/10.29407/intensif.v6i1.16786

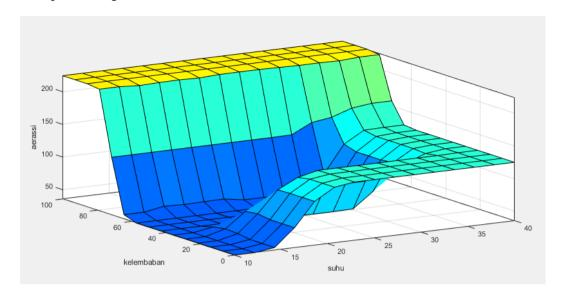


Figure 7. RANGE VARIABLE OF AREA, TEMPERATURE, AND HUMIDITY

While the testing result on greenhouse aeration obtained a humidity range of 58%-98%, the actuator can respond to fuzzy input commands through the nodemcu8266 microprocessor automation process, with a nozzle pump duration of 0.3-1.5 seconds. Test results as shown in Table. 5.

RH (%)	Dry Condition	Humid	Wet	Pump On
	_	Condition	Condition	_
58,3	1,00	0,00	0,00	1,42 second
68,4	1,00	0,00	0,00	1,37 second
68,8	0,90	0,30	0,00	1,32 second
69,1	0,70	0,45	0,00	1,13 second
69,8	0,35	0,78	0,20	0,71 second
74,6	0,00	0,90	0,00	0,51 second
78,3	0,00	0,96	0,00	0,56 second
83,3	0,00	1,00	0,31	0,34 second
85,5	0,00	1,00	0,45	0,38 second
90,2	0,00	0,00	1,00	0,3 second

Table 5. TESTING RESULTS OF NOZZLE PUMP AERATION

B. The Analysis of Feasibility Control

The feasibility analysis process for the performance of fuzzy logic integrated into the controller is carried out when the mushroom baglog incubation begins to appear, the pileus pinhead of the oyster mushroom until the mushroom spore mycelium begins to expand and can be harvested. The fuzzy logic results can manipulate environmental factors for the growth of oyster mushrooms, especially the temperature of the greenhouse mushroom ecosystem. IoT-based fuzzy controllers can control temperatures in the average range of 29.8C with an average harvest of 3.9kg per day. As in table 6.

	Before fuzzy control			
Days	Greenhouse Temperature	Harvest (kg/days)	Greenhouse Temperature	Harvest (kg/days)
1	35 C	1	33 C	3
2	33 C	2	31 C	3
3	33 C	2	32 C	3
4	34 C	1	32 C	3
5	34 C	1	28 C	4
6	33 C	2	29 C	5
7	35 C	1	29 C	5
8	34 C	1	27 C	4
9	33 C	2	28 C	5
10	35 C	1	29 C	4
Average	Average (33,9)	1,4	Average (29,8)	3,9

The results of the fuzzy logic performance in the controller on the daily harvest output are as shown in Figure 7.

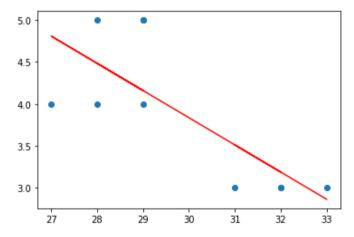


Figure 8. FUZZY CONTROL MANIPULATES TEMPERATURE ON HARVEST/DAY

Figure.8 shows that the fuzzy performance in manipulating temperature increased the daily harvest results of oyster mushrooms.

IV. CONCLUSION

T The fuzzy logic obtained a humidity in the range of 58%-98% with a nozzle pump duration of 0.3-1.5 seconds on temperature and humidity control with IoT testing results on greenhouse aeration. Overall at a temperature range average 33,9C-29,8C. It is concluded that this control can manipulate temperature, humidity in the oyster mushroom greenhouse in ideal conditions produce a perfect state of 29.8C, the humidity of 68.97% RH, and production has been

INTENSIF, Vol.6 No.1 February 2022

ISSN: 2580-409X (Print) / 2549-6824 (Online) **DOI:** https://doi.org/10.29407/intensif.v6i1.16786

proven to be optimal with an average daily harvest of 3.8kg. While for further development, it is necessary to create a more compact integrated circuit board path.

ACKNOWLEDGMENTS

Acknowledgments address the Ministry of Education and Culture, Research and Technology for providing financial support for Applied Leading Higher Education Research.

REFERENCES

- F. I. Ubaidillah, I. Istiadi, and M. Mukhsim, "Sistem Pemantauan Dan Pengendalian [1] Rumah Jamur Dengan Metode Fuzzy Secara Wireless," Simetris J. Tek. Mesin, Elektro dan Ilmu Komput., vol. 11, no. 1, pp. 223–232, 2020, doi: 10.24176/simet.v11i1.3975.
- [2] F. Masykur, A. Prasetyo, I. Widaningrum, A. F. Cobantoro, and M. B. Setyawan, "Application of Message Queuing Telemetry Transport (MQTT) Protocol in the Internet of Things to Monitor Mushroom Cultivation," in 2020 7th International Conference on Information Technology, Computer, and Electrical Engineering (ICITACEE), 2020, pp. 135-139, doi: 10.1109/ICITACEE50144.2020.9239118.
- P. Indraja, M. Madhava, S. Satyam, P. R. Chandra, and S. J. Prince, "Cultivation of [3] Milky Mushroom (Calocybeindica) in Greenhouse," Curr. J. Appl. Sci. Technol., vol. 40, no. 9, pp. 63–69, 2021, doi: 10.9734/cjast/2021/v40i931348.
- [4] N. S. Devi, D. Erwanto, and Y. B. Utomo, "Perancangan Sistem Kontrol Suhu Dan Kelembaban Pada Ruangan Budidaya Jamur Tiram Berbasis IoT," Multitek Indones., vol. 12, no. 2, p. 104, 2018, doi: 10.24269/mtkind.v12i2.1331.
- [5] N. Ritha and R. Wardovo, "Implementasi Neural Fuzzy Inference System dan Algoritma Pelatihan Levenberg-Marquardt untuk Prediksi Curah Hujan," IJCCS (Indonesian J. Comput. Cybern. Syst., vol. 10, no. 2, p. 125, 2016, doi: 10.22146/ijccs.15532.
- T. Kaewwiset and P. Yodkhad, "Automatic temperature and humidity control system by [6] using Fuzzy Logic algorithm for mushroom nursery," in 2017 International Conference on Digital Arts, Media and Technology (ICDAMT), 2017, pp. 396-399, doi: 10.1109/ICDAMT.2017.7905000.
- F. Rozie, I. Syarif, M. U. H. Al Rasyid, and E. Satriyanto, "Sistem Akuaponik untuk [7] Peternakan Lele dan Tanaman Kangkung Hidroponik Berbasis IoT dan Sistem Inferensi Fuzzy," J. Teknol. Inf. dan Ilmu Komput., vol. 8, no. 1, p. 157, 2021, doi: 10.25126/jtiik.0814025.
- [8] H. Fitriawan, K. A. D. Cahyo, S. Purwiyanti, and S. Alam, "Pengendalian Suhu dan Kelembaban pada Budidaya Jamur Tiram Berbasis IoT," J. Tek. Pertan. Lampung (Journal Agric. Eng., vol. 9, no. 1, p. 28, 2020, doi: 10.23960/jtep-l.v9i1.28-37.
- [9] F. Fahmizal, T. R. Orlando, B. B. Murti, M. Budiyanto, and A. Mayub, "Kendali Logika Fuzzy pada Sistem Electronic Control Unit (ECU) Air Conditioner Mobil," J. Teknol. Inf. dan Ilmu Komput., vol. 6, no. 1, p. 25, 2019, doi: 10.25126/jtiik.2019611045.
- [10]
- J. Ilmiah and M. Indonesia, "Multitekq," vol. 10, no. 1, pp. 48–56, 2016. M. K. Ardi, B. D. Setiawan, and M. A. Fauzi, "Optimasi Fuzzy Inference System [11] Tsukamoto Menggunakan Algoritme Genetika Untuk Mengetahui Lama Waktu Siram Pada Tanaman Strawberry variabel kelembaban merupakan nilai yang didapatkan dari hasil percobaan menggunakan sensor yang mana sensor ini nantinya me," J. Pengemb. Teknol. Inf. dan Ilmu Komput. Univ. Brawijaya, vol. 2, no. 10, 2018.
- [12] E. Nuraharjo et al., "PENDEKATAN LOGIKA FUZZY TSUKAMOTO UNTUK," pp. 978-979, 2020.

- [13] A. Prasetyo and A. R. Yusuf, "Integrated Device Electronic Untuk Sistem Irigasi Tetes Dengan Kendali Internet of Things," J. Ilm. Teknol. Inf. Asia, vol. 14, no. 1, p. 1, 2019, doi: 10.32815/jitika.v14i1.361.
- [14] A. Prasetyo, "Purwarupa Internet of Things Sistem Kewaspadaan," vol. 3, no. 3, pp. 201–205, 2018.
- [15] M. B. Setyawan, A. F. Cobantoro, A. Prasetyo, P. S. Informatika, F. Teknik, and U. M. Ponorogo, "Prototype Untuk Monitoring Presensi Siswa Menggunakan," vol. 13, no. 1, 2020.
- [16] I. Mahesa, A. G. Putrada, and M. Abdurohman, "Egg Quality Detection System Using Fuzzy Logic Method," Kinet. Game Technol. Inf. Syst. Comput. Network, Comput. Electron. Control, vol. 4, no. 3, pp. 207–216, 2019, doi: 10.22219/kinetik.v4i3.839.
- [17] A. A. Syahidi, F. Biabdillah, and F. A. Bachtiar, "Perancangan Dan Implementasi Fuzzy Inference System (FIS) Design And Implementation Of Fuzzy Inference System (FIS) Tsukamoto Method On Determination Of Dormitory Residents," J. Teknol. Inf. Dan Ilmu Komput., vol. 6, no. 1, pp. 55–62, 2019, doi: 10.25126/jtiik.201961228.
- [18] S. T. ind, Karambir, "A Simulation Model for the Spiral Software Development Life Cycle," Int. J. Innov. Res. Comput. Commun. Eng., vol. 03, no. 05, pp. 3823–3830, 2015, doi: 10.15680/ijircce.2015.0305013.