

Kinetik: Game Technology, Information System, Computer Network, Computing, Electronics, and Control Journal homepage: http://kinetik.umm.ac.id ISSN: 2503-2267

Vol. 7, No. 1, February, Pp. 99-110

99



Accessibility analysis of websites of provincial governments in Indonesia

Vinna Rahmayanti Setyaning Nastiti¹, Amelia Deastu², Gita Indah Marthasari^{*3}

Universitas Muhammadiyah Malang, Malang, Indonesia^{1,2,3}

Article Info

Keywords: Accessibility, Website, WCAG 2.0, TAW, aXe

Article history: Received: February 05, 2022 Accepted: February 25, 2022 Published: March 11, 2022

Cite:

V. R. Setyaning Nastiti, A. Deastu, and G. I. Marthasari, "Accessibility Analysis of Websites of Provincial Governments in Indonesia", *KINETIK*, vol. 7, no. 1, pp. 99-110, Feb. 2022. https://doi.org/10.22219/kinetik.v7i1.1406

*Corresponding author. Gita Indah Marthasari E-mail address: gita@umm.ac.id

1. Introduction

Abstract

Web accessibility means that people with disabilities can use, navigate, and interact with the website. The World Wide Web Consortium (W3C) has provided important guidelines on web accessibility known as the Web Content Accessible Guidelines (WCAG). The Indonesian government encourages the use of new media, namely website, via Presidential Instruction number 3 of 2003 concerning the National Policy and Strategy for e-government development, which mandates every government agency to build a website. In the previous study, the tools used had limitations and were unable to complete the websites evaluation. Therefore, in this study, WCAG 2.0 standard was applied to analyze the websites of provincial governments in Indonesia. Two accessibility evaluation tools were employed, namely TAW and aXe. In addition, for data analysis and interpretation, descriptive statistics and normality tests were applied. The results showed that the most common violation was found in perceivable principle. It was expected that the findings of this study could provide insight and recommendation for web developers working on provincial government website in Indonesia.

The use of website has been a concern to many groups, such as entrepreneurs, academics, marketing, mass media, company, and also the government. In Presidential Instruction number 3 of 2003 about "e-government policy" [1] which mandates every government agency to build a website in order to develop electronic-based government, the Indonesian government encourages the use of new media to improve the quality of public service. E-government is the use of information and communications technology (ICT) by the government in providing information and public service to the community [2]. Most of the previous studies in Indonesia focused on the administrative aspects and the social effects of e-government websites. Utama [3] had analyzed a number of issues related to e-government websites in Indonesia. Most of the government websites offer online public service that manually accessible. These website forms are more transactional than information-oriented.

Many website users have some disabilities, such as sensory (hearing and vision), motor (limited use of hands) and cognitive (language and learning disabilities) impairments. Sohaib [4] identidied the main disabilities that might hinder the website accessibility such as hearing impairment may require sound caption. The web accessibility can utilize the technology, such as as screen readers, voice recognition, alternative pointing devices, alternate keyboards, and the website display. According to WAI (Web Accessibility Initiative), web accessibility means that people with disabilities can understand, navigate and interact with the web, and they can also contribute to it [5].

The data statistics from Ministry of Communication and Information shows only 14 from 34 provinces in Indonesia that currently have proper e-government website [6]. There is no explanation related to the other 20 e-government websites with poor performance. Therefore, this study aims to evaluate the web accessibility of e-government in all provinces in Indonesia. There are some guidelines and tools to make accessible websites, such as Web Content Accessible Guidelines (WCAG) developed by World Wide Web Consortium (W3C), Section 508 US government initiative, American with Disabilities Act (ADA), Australian Disability Discrimination Act, and National Institute on Aging (NIA) guidelines [7]. WCAG, developed by W3C collaborating with individuals and organizations around the world, is aimed to provide the standard related to accessibility of web content that meets the needs of individuals, organizations and international governments [8].

There are many approaches, methods and tools for evaluating website accessibility based on WCAG 2.0 standard. Ahmi, et al. [9] evaluated the accessibility of 20 State Universities in Malaysia based on WCAG 2.0 and Section 508 of the Rehabilitation Act. They found crucial problems such as differentiation, keyboard accessibility, navigation ability, adaptability, and alternative text for non-text elements. Isa [10] evaluated homestay websites in Malaysia by using automatic accessibility evaluation tool called AChecker and found six critical accessibility errors,

100 Kinetik: Game Technology, Information System, Computer Network, Computing, Electronics, and Control namely: (i) Non-text content: IMG, ALT TEXT (1.1.1), (ii) Info and relationships: INPUT (1.3.1), (iii) Contrast: LINK, TEXT COLOR (1.4.3), (iv) Link destination: ANCHOR, TEXT (2.4.4), (v) Page Language: HTML (3.1.1), and (vi) Label or instructions: BODY, INPUT (3.3.2).

Similar studies have also been conducted to evaluate the accessibility of government websites in Bangladesh [11], Dubai [12], India [13][14], Saudi Arabia [15][16], Turkey [17], Kyrgyz Republic [18], Malaysia [19], and the United States [20]. Also in these studies [21][22][23][24][25], they evaluated the accessibility of education websites. Khan, et al. [26] conducted another study manually by using WCAG 2.0. They found that international news sites are more accessible than local sites. Ismail et al. [27] evaluated web accessibility of higher educations in North India by using automatic evaluation tools called TAW and aXe. The findings showed that the higher education websites affiliated with University of Kashmir and Cluster University of Srinagar were not fully accessible for users because of their problems (2646), warnings (15995), were not reviewed (1356), identified guidelines by TAW; and violation (1951), need assessment guidelines (1733) by aXe. Regarding to the website accessibility of Indonesian provincial governments by using Total Validator and aChecker. However, Vigo et al. [28] stated that automatic tool called TAW is better in terms of completeness related to the accuracy of the identification results of violations of accessibility [29]. Therefore, the research questions in this study were (1) How are the results of the evaluation of the provincial government's web accessibility in Indonesia using TAW and aXe? (2) What are the recommendations for the web accessibility?

This study is expected to provide insights related to web accessibility for web developer. The web pages provide assistance for visual, motoric, hearing, seizures, and cognitive or intellectual disabilities that is easy to read and accessed, so all web users can have equal and barrier-free access [27]. TAW and aXe can classify the web accessibility issues appropriately to help the web developer and web designer in creating informative and functional websites.

2. Methods

The steps of this study are collecting websites of provincial governments in Indonesia, testing, collecting the test results, and analyzing the data. The research flowchart can be seen in Figure 1.

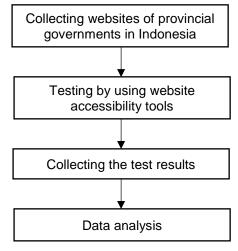


Figure 1. Research Flowchart

2.1 Data Collection

The data of provincial government websites were retrieved from www.indonesia.go.id in sub-page provincial government. In this page, there were 34 URLs from all provincial governments in Indonesia.

2.2 Testing with Tools

After collecting the websites of provincial governments, all the data were then tested by using automatic tools, namely TAW (test de accessibilidad web) and aXe (accessibility engine powering browser extensions). The tests were only conducted on the main page of the provincial government websites. TAW classified the issues as automatic issues (issues deemed to be violating WCAG guidelines) and manual issues (requires expert review). Meanwhile, aXe identified the problems and the frequency of occurrence of these problems. aXe also provided detailed description of known issues, information about the severity of the problem and the types of guidelines being violated [28].

© 2022 The Authors. Published by Universitas Muhammadiyah Malang This is an open access article under the CC BY SA license. (https://creativecommons.org/licenses/by-sa/4.0/)

2.2.1 Testing by Using TAW

TAW is an accessibility evaluation tool that can be accessed online at URL www.tawdis.net. The evaluation resulted from TAW were in the form of a group of accessibility issues classified into 4 classes, namely Problems (problems that need to be corrected), Warnings (problems that are not urgent to be fixed), and Not Reviewed (problems that still need to be reviewed by experts).

2.2.2 Testing by Using aXe

The use of the aXe in the accessibility evaluation was to find a detailed description of the problems on the web. The result of this tool was a list of errors from the accessibility aspect which were then classified into Violations (issues that violated the WCAG 2.0 standard) and Needs Review (requires expert review).

2.2.3 Data Analysis

The data resulted from testing by using TAW and aXe were then analyzed using descriptive statistical analysis and normality tests. The process of statistical data analysis was carried out using the SPSS Statistics version 25. The results of the descriptive statistical analysis were in the form of mean, standard deviation, variance, maximum, minimum, sum, range, kurtosis and skewness. Normality test aimed to determine whether the data were normally distributed or not. This study used Box Plot and QQ Plot as the graphical analysis and Kolmogrov-Smirnoff test as the statistical analysis.

3. Finding and Discussion

The first step of this study was collecting the URL data from the websites of the provincial governments in Indonesia on https://indonesia.go.id/province. The list of names of provincial governments in Indonesia along with their web addresses can be seen in Table 1. Based on the data, there are 34 provincial governments in Indonesia. These URL data were then analyzed by using TAW and aXe.

| | Table 1. Main Page of Indonesian Provincial Government Website | | | | | |
|----|--|---------------------------------------|--|--|--|--|
| No | Province | Web Address | | | | |
| 1 | Aceh | https://www.acehprov.go.id/ | | | | |
| 2 | Bali | https://www.baliprov.go.id/web/ | | | | |
| 3 | Banten | https://www.bantenprov.go.id/home | | | | |
| 4 | Bengkulu | http://bengkuluprov.go.id/ | | | | |
| 5 | Daerah Istimewa Yogyakarta | https://jogjaprov.go.id/home | | | | |
| 6 | Daerah Khusus Ibu Kota Jakarta | https://jakarta.go.id | | | | |
| 7 | Daerah Gorontalo | http://www.gorontaloprov.go.id/ | | | | |
| 8 | Jambi | http://jambiprov.go.id/v2/ | | | | |
| 9 | Jawa Barat | https://jabarprov.go.id | | | | |
| 10 | Jawa Tengah | www.jatengprov.go.id | | | | |
| 11 | Jawa Timur | http://www.jatimprov.go.id | | | | |
| 12 | KalimantanBarat | http://www.kalbarprov.go.id | | | | |
| 13 | Kalimantan Selatan | http://www.kalselprov.go.id/ | | | | |
| 14 | Kalimantan Timur | https://kaltimprov.go.id/beranda | | | | |
| 15 | Kalimantan Tengah | https://kalteng.go.id/home | | | | |
| 16 | Kalimantan Utara | http://www.kaltaraprov.go.id/ | | | | |
| 17 | Kepulauan Bangka Belitung | http://www.babelprov.go.id/ | | | | |
| 18 | Kepulauan Riau | http://www.kepriprov.go.id/ | | | | |
| 19 | Lampung | http://www.lampungprov.go.id/ | | | | |
| 20 | Maluku | http://www.malukuprov.go.id/ | | | | |
| 21 | Maluku Utara | http://www.malutprov.go.id/ | | | | |
| 22 | Nusa Tenggara Barat | https://www.ntbprov.go.id | | | | |
| 23 | Nusa Tenggara Timur | http://nttprov.go.id/2018/ | | | | |
| 24 | Papua | http://www.papua.go.id/ | | | | |
| 25 | Papua Barat | https://papuabaratprov.go.id/homeage/ | | | | |
| 26 | Riau | https://www.riau.go.id/home/ | | | | |
| 27 | Sulawesi Barat | http://berita.sulbarprov.go.id/ | | | | |
| 28 | Sulawesi Selatan | https://sulselprov.go.id/ | | | | |
| 29 | Sulawesi Tengah | https://www.sultengprov.go.id/ | | | | |
| 30 | Sulawesi Tenggara | http://www.sultraprov.go.id/ | | | | |
| 31 | Sulawesi Utara | http://www.sulutprov.go.id/ | | | | |

| 32 | Sumatera Barat | http://www.sumbarprov.go.id |
|----|------------------|--|
| 33 | Sumatera Selatan | https://sumselprov.go.id/index.phpmd=ct&id=1 |
| 34 | Sumatera Utara | http://www.sumutprov.go.id |

3.1 Testing by Using Accesibility Tools

3.1.1 Testing by Using TAW

After collecting the URLs, all URLs were then evaluated by using TAW software. The results of the evaluation of the 34 provincial government websites can be seen in Table 2, Table 3, and Table 4. In this table, the results of the identification of accessibility problems were classified into three groups, namely problems, warnings, and not reviewed. Each group was categorized based on the aspect violated, namely P (perceivable), O (observable), U (understandable), R (robust). Meanwhile, the SC (success criteria) column shows the number of WCAG guidelines that have been violated in that group.

Table 2. Test Results of 34 Main Pages of Provincial Government Websites using TAW

| Na | U | Р | roble | ems | |
|---|---|---|---------|---|-----------------------|
| No | Р | 0 | U | R | SC |
| 1 | 42 53 | 28 | 2 | 17 | 6 |
| 2 3 | 53 | 49 152 32 41 40 16 34 36 19 11 234 23 14 28 13 31 53 38 16 1 | 5 | 59 | 7 7 7 7 6 |
| | 154 10 12 64 23 | 152 | 2 | 2 | 7 |
| 4 5 | 10 | 32 | 1 | 6 | 7 |
| 5 | 12 | 41 | 6 | 11 | 7 |
| 6 | 64 | 40 | 1 | 9 | 6 |
| 7 | 23 | 16 | 2 | 10 | 6 7 7 7 7 |
| 8 | 47 | 34 | 1 | 73 | 7 |
| 9 | 41 | 36 | 3 | 17 | 7 |
| 10 | 10 | 19 | 5 | 36 | 7 |
| 11 | 14 | 11 | 2 | 39 | 7 |
| 12 | 25 | 234 | 6 | 7 | 8 |
| 13 | 61 | 23 | 1 | 11 | 5 |
| 14 | 8 | 14 | 2 1 | 11 | 7 |
| 15 | 10 | 28 | | 4 | 6 |
| 16 | 47 41 10 14 25 61 8 10 6 21 91 23 4 16 31 26 247 17 178 10 96 | 13 | 1 | 1 | 5 |
| 17 | 21 | 31 | 1 | 14 | 5 |
| 18 | 91 | 53 | 4 | 14 | 7 |
| 19 | 23 | 38 | 2 1 | 6 | 7 |
| 20 | 4 | 16 | 1 | 5 | 6 |
| 21 | 16 | 1 | 2 | 2 | 7 |
| 22 | 31 | 8 | 1 | 39 | 6 |
| 23 | 26 | 152 | 2 7 | 12 | 7 |
| 24 | 247 | 51 | | 8 | 9 |
| 25 | 17 | 8 152 51 30 151 34 41 7 11 15 | 3 | 12 | 6 |
| 26 | 178 | 151 | 3 | 57 | 8 |
| 27 | 10 | 34 | 2 12 | 14 | 7 |
| 28 | 96 | 41 | 12 | 72 | 8 |
| 29 | 5 19 | 7 | 1 | 13 | 5 |
| 30 | 19 | 11 | 9 | 13 | 8 |
| 31 | 89 | 15 | 5 | 20 | 9 |
| 32 | 112 | 19 | 8 | 12 | 7 |
| $\begin{array}{c} 7\\ 8\\ 9\\ 10\\ 11\\ 12\\ 13\\ 14\\ 15\\ 16\\ 17\\ 18\\ 19\\ 20\\ 21\\ 23\\ 24\\ 25\\ 26\\ 27\\ 28\\ 29\\ 30\\ 1\\ 32\\ 33\\ 34 \end{array}$ | 112 135 20 | 86 4 | 1 | $\begin{array}{c} 17\\59\\2\\6\\11\\9\\10\\73\\17\\36\\39\\7\\11\\1\\4\\1\\4\\1\\4\\1\\4\\6\\5\\2\\39\\12\\8\\12\\5\\7\\1\\4\\2\\1\\3\\20\\12\\0\\9\end{array}$ | 6 7 |
| 34 | 20 | 4 | 2 | 9 | 7 |

Table 3. Test Results of 34 Pages of Provincial Government Websites using TAW

| No | Warnings | | | | | |
|-----|----------|-----|----|-----|----|--|
| INO | Р | 0 | U | R | SC | |
| 1 | 106 | 32 | 6 | 7 | 14 | |
| 2 | 98 | 137 | 12 | 22 | 13 | |
| 3 | 203 | 37 | 0 | 117 | 9 | |
| 4 | 78 | 42 | 0 | 8 | 8 | |

© 2022 The Authors. Published by Universitas Muhammadiyah Malang

This is an open access article under the CC BY SA license. (https://creativecommons.org/licenses/by-sa/4.0/)

| Kinetik: Game Te | echnology, Informati | on System, Compute | er Network, Computing | , Electronics, and Control |
|------------------|----------------------|--------------------|-----------------------|---------------------------------------|
| | | , , | , | · · · · · · · · · · · · · · · · · · · |

103

| _ | | | | | | |
|---|----|-----|-----|----|-----|----|
| | 5 | 116 | 35 | 12 | 0 | 12 |
| | 6 | 24 | 49 | 6 | 0 | 12 |
| | 7 | 214 | 135 | 6 | 133 | 13 |
| | 8 | 133 | 12 | 0 | 73 | 9 |
| | 9 | 88 | 35 | 12 | 2 | 13 |
| | 10 | 90 | 93 | 12 | 24 | 13 |
| | 11 | 31 | 4 | 6 | 144 | 12 |
| | 12 | 358 | 83 | 12 | 2 | 13 |
| | 13 | 94 | 106 | 0 | 203 | 12 |
| | 14 | 185 | 47 | 6 | 1 | 13 |
| | 15 | 193 | 39 | 0 | 0 | 9 |
| | 16 | 15 | 3 | 0 | 1 | 5 |
| | 17 | 144 | 151 | 0 | 5 | 10 |
| | 18 | 117 | 80 | 12 | 0 | 13 |
| | 19 | 225 | 29 | 6 | 34 | 13 |
| | 20 | 141 | 41 | 6 | 0 | 12 |
| | 21 | 27 | 4 | 0 | 0 | 6 |
| | 22 | 76 | 93 | 0 | 5 | 9 |
| | 23 | 281 | 43 | 18 | 909 | 14 |
| | 24 | 124 | 107 | 18 | 0 | 13 |
| | 25 | 59 | 75 | 18 | 15 | 13 |
| | 26 | 311 | 89 | 6 | 16 | 13 |
| | 27 | 115 | 99 | 6 | 459 | 13 |
| | 28 | 127 | 120 | 19 | 25 | 14 |
| | 29 | 62 | 20 | 0 | 1 | 9 |
| | 30 | 64 | 47 | 12 | 81 | 14 |
| | 31 | 276 | 266 | 12 | 5 | 13 |
| | 32 | 146 | 27 | 12 | 58 | 11 |
| | 33 | 300 | 92 | 0 | 3 | 11 |
| - | 34 | 17 | 5 | 0 | 1 | 8 |
| | | | | | | |

Table 4. Test Results of 34 main Pages of Provincial Government Websites using TAW

| No | | Not | Rev | iewe | ed |
|----------------|---|--------|--------|------|----|
| INU | Ρ | 0 | U | R | SC |
| 1 | 4 | 6 7 | 4 | 1 | 15 |
| 2 3 | 4 | 7 | 5 | 0 | 16 |
| 3 | 4 | 7 | 5 | 0 | 16 |
| 4 5 6 | 4 | 6 | 6 | 0 | 16 |
| 5 | 4 | 5 | 7 | 0 | 16 |
| 6 | 4 | 7 | 6 | 0 | 17 |
| 7 | 4 | 7 | 6 | 0 | 17 |
| 8 | 4 | 6 | 5 | 0 | 15 |
| 9 | 4 | 7 | 5 | 0 | 16 |
| 10 | 4 | 7 | 5 | 0 | 16 |
| 11 12 13 | 4 | 6 | 5 | 0 | 15 |
| 12 | 4 | 7 | 4 5 | 0 | 15 |
| 13 | 3 | 5 | | 1 | 14 |
| 14 | 4 | 7 | 5 | 0 | 16 |
| 15 | 4 | 7 | 5 | 0 | 16 |
| 16 | 4 | 8 | 5 | 1 | 18 |
| 17 | 4 | 7 | 5 | 1 | 17 |
| 18 19 | 4 | 6 | 5 | 0 | 15 |
| 19 | 4 | 7 | 5 | 0 | 16 |
| 20 | 4 | 7 | 6 | 0 | 17 |
| 21 22 | 4 | 8 | 5 | 0 | 17 |
| 22 | 4 | 7 | 5 | 0 | 16 |
| 23 | 3 | 6 | 5 | 0 | 14 |

Cite: V. R. Setyaning Nastiti, A. Deastu, and G. I. Marthasari, "Accessibility Analysis of Websites of Provincial Governments in Indonesia", KINETIK, vol. 7, no. 1, pp. 99-110, Feb. 2022. https://doi.org/10.22219/kinetik.v7i1.1406

| 24 | 4 | 5 | 4 | 0 | 13 |
|----|---|---|---|---|----|
| 25 | 4 | 7 | 6 | 0 | 17 |
| 26 | 4 | 7 | 4 | 0 | 15 |
| 27 | 3 | 7 | 5 | 0 | 15 |
| 28 | 4 | 7 | 4 | 0 | 15 |
| 29 | 4 | 7 | 5 | 1 | 17 |
| 30 | 3 | 7 | 4 | 0 | 14 |
| 31 | 4 | 6 | 4 | 0 | 14 |
| 32 | 4 | 7 | 5 | 0 | 16 |
| 33 | 4 | 6 | 5 | 0 | 15 |
| 34 | 4 | 8 | 5 | 0 | 17 |

3.1.2 Accessibility Testing by Using aXe

104

The results of testing by using aXe were categorized into two groups, namely Violations and Needs Review. The results can be seen in Table 5.

| . 10 | tai vi <u>olations Foun</u> | a and Total Reviews fro | <u>m 34 Provincial Governn</u> | nent v |
|------|-----------------------------|-------------------------|--------------------------------|--------|
| | Website No | Total Violations Found | Total Needs Review | |
| | 1 | 77 | 41 | |
| | 2 | 33 | 29 | |
| | 3 | 99 | 128 | |
| | 4 | 64 | 52 | |
| | 5 | 136 | 240 | |
| | 6 | 74 | 136 | |
| | 7 | 60 | 60 | |
| | 8 | 103 | 39 | |
| | 9 | 31 | 33 | |
| | 10 | 56 | 6 | |
| | 11 | 29 | 11 | |
| | 12 | 144 | 125 | |
| | 13 | 60 | 20 | |
| | 14 | 117 | 24 | |
| | 15 | 136 | 29 | |
| | 16 | 14 | 14 | |
| | 17 | 46 | 34 | |
| | 18 | 80 | 176 | |
| | 19 | 122 | 52 | |
| | 20 | 13 | 24 | |
| | 21 | 16 | 7 | |
| | 22 | 43 | 42 | |
| | 23 | 79 | 56 | |
| | 24 | 63 | 73 | |
| | 25 | 60 | 106 | |
| | 26 | 94 | 74 | |
| | 27 | 164 | 76 | |
| | 28 | 112 | 127 | |
| | 29 | 10 | 25 | |
| | 30 | 47 | 36 | |
| | 31 | 46 | 83 | |
| | 32 | 58 | 20 | |
| | 33 | 160 | 103 | |
| | 34 | 11 | 14 | |
| | | | | |

Table 5. Total Violations Found and Total Reviews from 34 Provincial Government Websites

3.2 Data Analysis

Statistical analysis was conducted to interpret the evaluation results. The analysis was carried out by using descriptive statistics. The descriptive statistics resulted from aXe and TAW can be seen in Table 6.

In Table 6, it can be seen the minimum and maximum score of the evaluation by using TAW were 86 and 1492 respectively. The mean score was 446.5 and the standard deviation was 278.412 which means that TAW had low variability. Meanwhile, the minimum and maximum score of the evaluation by using aXe were 23 and 276. The mean

© 2022 The Authors. Published by Universitas Muhammadiyah Malang

This is an open access article under the CC BY SA license. (https://creativecommons.org/licenses/by-sa/4.0/)

score of aXe was 134.47 and the standard deviation was 85.887, these results show that aXe had low variability. Furthermore, normality test was carried out. The normality test aimed to know that the data from aXe and TAW were distributed normally.

| Table 6. Descriptive Statistics from TAW and axe | | | | | | |
|--|-------------|---------|--------|--|--|--|
| Statistics | | | | | | |
| | | TAW | aXe | | | |
| N | Valid | 34 | 34 | | | |
| IN | Missing | 0 | 0 | | | |
| Me | an | 446.50 | 134.47 | | | |
| Std. De | viation | 278.412 | 85.878 | | | |
| Skew | ness | 1.714 | .793 | | | |
| Std. Error of | Skewness | .403 | .403 | | | |
| Kurt | osis | 4.744 | .310 | | | |
| Std. Error of | of Kurtosis | .788 | .788 | | | |
| Minir | num | 86 | 23 | | | |
| Maxii | mum | 1492 | 376 | | | |
| Su | m | 15181 | 4572 | | | |
| | 25 | 283.50 | 63.50 | | | |
| Percentiles | 50 | 378.00 | 124.50 | | | |
| | 75 | 596.50 | 183.00 | | | |

Table 6. Descriptive Statistics from TAW and aXe

3.3 Normality Test

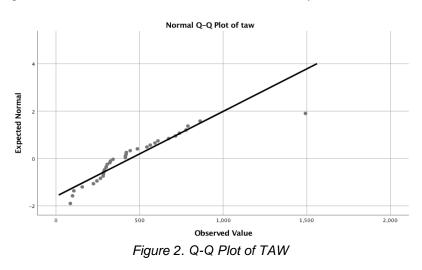
Normality test was conducted by using Kolmogorov-Smirnov. In Table 7, it can be seen that the result from aXe has a significance value below 0.05, i.e. 0.161, which means that the data were normally distributed. However, the data resulted from TAW shows that the significance value is below 0.05, i.e. 0.039, which means the data were not normally distributed.

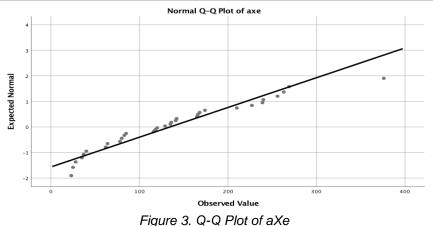
Table 7. Normality Test of TAW and aXe

| Tests of Normality | | | | | | | |
|--------------------|-----------|-------|------|-----------|----|------|--|
| | Kolmogor | Shapi | ro-W | ilk | | | |
| | Statistic | df | Sig. | Statistic | df | Sig. | |
| aXe | .129 | 34 | .161 | .934 | 34 | .041 | |
| TAW | .154 | 34 | .039 | .864 | 34 | .001 | |

3.4 Q-Q Plot

Q-Q Plot was used to visually determine whether the data were normally distributed or not. Figure 2 and Figure 3 show the Q-Q Plot of the TAW and aXe tools. In Figure 2, the data showed in Q-Q Plot of TAW were away from the diagonal line, which means the data were not normally distributed. Meanwhile in Figure 3, the data of Q-Q Plot of aXe moved away from the diagonal line, which means the data were not normally distributed.





3.5 Box Plot

Box plots of the TAW tool and the aXe tool can be seen in Figure 4. In Figure 4, TAW had outliner in the 23rd data, where the upper, middle, and lower quartile were 596.50, 378, and 283.5 respectively. The outlier for the aXe tool was in the 5th data. The upper, middle, and lower quartile were 183, 124.5 and 63.5 respectively.

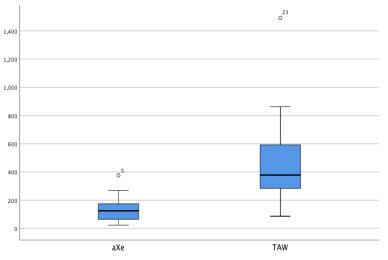


Figure 4. Box Plot of aXe and TAW

3.6 Discussion

Table 8 is the descriptive statistics resulted from TAW. In Table 8, it can be seen that the score of perceivable principle has the largest sum. Therefore, from these results the government needs to pay attention to this issue in the websites. According to the WCAG 2.0 guidelines [8] perceivable information and user interface components must be able to be displayed to users in a way that they can perceive. There are seven evaluated accessibility errors for perceivable; (i) 1.1.1 (Non-text Content: IMG, AL TEXT), (ii) 1.2.3 (Audio Description/ Media: Alt OBJECT), (iii) 1.3.1 (Info and Relationship: INPUT), (iv) 1.3.3 (Sensory Characteristic: TABLE, BODY), (v) 1.4.1 (Use of Color BODY, IMG), (vi) 1.4.3 (Contrast: LINK, TEXT COLOR), and (vii) 1.4.5 (Images of text: IMG) [10].

| | Table 8. Statistics from TAW | | | | | | |
|----|------------------------------|-------------|----------|----------------|--------|------------------|--|
| | | | S | Statistics | | | |
| | | Perceivable | Operable | Understandable | Robust | Success Criteria | |
| NI | Valid | 34 | 34 | 34 | 34 | 34 | |
| Ν | Missing | 2 | 2 | 2 | 2 | 2 | |
| | Mean | 190.88 | 118.29 | 15.06 | 88.35 | 33.91 | |
| N | 1inimum | 25 | 13 | 6 | 2 | 28 | |
| Μ | laximum | 493 | 324 | 35 | 921 | 37 | |
| | Sum | 6490 | 4022 | 512 | 3004 | 1153 | |

© 2022 The Authors. Published by Universitas Muhammadiyah Malang

This is an open access article under the CC BY SA license. (https://creativecommons.org/licenses/by-sa/4.0/)

The most common types of problems found by aXe from 34 provincial government sites can be seen in Table 9. In Table 9, it can be seen that the most common type of problem found is that elements must have sufficient color contrast.

107

| Table 9. Guidelines and Number of Violations based on aXe | | | | | | | |
|--|---------------------|-------|-------------------|--|--|--|--|
| Type of Guideline | Total Violations | Mean | Std. Deviation | | | | |
| Elements must have sufficient color contrast | 1080 | 38.57 | 33.220 | | | | |
| Links must have discernible text | 703 | 21.97 | 17.499 | | | | |
| Images must have alternate text | 452 | 15.59 | 22.225 | | | | |
| ARIA hidden element must not contain focusable elements | 55 | 7.86 | 10.511 | | | | |
| > elements must be contained in a or | 10 | 3.33 | 2.517 | | | | |
| Buttons must have discernible text | 34 | 3.09 | 4.392 | | | | |
| Frames must have title attribute | 50 | 2.78 | 2.922 | | | | |
| Form Elements must have labels | 32 | 2.29 | 1.684 | | | | |
| id attribute value must be unique | 14 | 1.56 | 1.333 | | | | |
| and must only directly contain , <script> or <template> elements</td><td>4</td><td>1.33</td><td>.577</td></tr><tr><td>Certain ARIA roles must contain particular children</td><td>8</td><td>1.14</td><td>.378</td></tr><tr><td>Timed refresh must not exist</td><td>2</td><td>1.00</td><td>.000</td></tr><tr><td>Elements must only use allowed ARIA attributes</td><td>1</td><td>1.00</td><td></td></tr><tr><td>ARIA input fields have an accessible name</td><td>4</td><td>1.00</td><td>.000</td></tr><tr><td>page must have means to bypass repeated blocks</td><td>1</td><td>1.00</td><td></td></tr><tr><td>html> elements must have a lang attribute</td><td>10</td><td>1.00</td><td>.000</td></tr><tr><td>Ensure that scrollable region has keyboard access</td><td>1</td><td>1.00</td><td></td></tr><tr><td><marquee> elements are deprecated and must not be used</td><td>4</td><td>1.00</td><td>.000</td></tr></tbody></table></script> | | | | | | | |

A study conducted by I Bagus [5] evaluated the Indonesian provincial governments using Total Validator and aChecker evaluation tools. Therefore, a comparison was made between the evaluation resulted by the tools used in the previous study and the tools used in this study, namely AChecker and Total Validator with TAW and aXe. The

| | o AChecker | Total | | |
|----|------------|-----------|-----|-----|
| No | | Validator | aXe | TAW |
| 1 | 1 | 9 | 23 | 86 |
| 2 | 4 | 10 | 25 | 99 |
| 3 | 16 | 25 | 28 | 107 |
| 4 | 30 | 46 | 35 | 157 |
| 5 | 49 | 145 | 37 | 224 |
| 6 | 52 | 156 | 40 | 245 |
| 7 | 64 | 263 | 62 | 266 |
| 8 | 64 | 378 | 62 | 282 |
| 9 | 74 | 392 | 64 | 284 |
| 10 | 91 | 393 | 78 | 286 |
| 11 | 112 | 478 | 80 | 290 |
| 12 | 113 | 430 | 80 | 300 |
| 13 | 126 | 481 | 83 | 300 |
| 14 | 141 | 450 | 85 | 306 |
| 15 | 155 | 538 | 116 | 322 |
| 16 | 156 | 503 | 118 | 326 |
| 17 | 161 | 623 | 120 | 341 |
| 18 | 173 | 533 | 129 | 415 |
| 19 | 205 | 559 | 135 | 416 |
| 20 | 217 | 626 | 136 | 419 |
| 21 | 229 | 642 | 141 | 421 |
| 22 | 315 | 672 | 142 | 444 |
| 23 | 314 | 711 | 165 | 487 |

| Table 10. Comparison between 4 Accessibility Evaluation Tools |
|---|
|---|

comparison between the total issues is presented in Table 10.

| 24 | 342 | 751 | 166 | 544 |
|-------|--|---|--|--|
| 25 | 368 | 763 | 168 | 564 |
| 26 | 364 | 896 | 174 | 592 |
| 27 | 423 | 902 | 210 | 610 |
| 28 | 484 | 1296 | 227 | 674 |
| 29 | 542 | 1049 | 239 | 715 |
| 30 | 628 | 1670 | 240 | 738 |
| 31 | 982 | N/A | 256 | 778 |
| 32 | N/A | N/A | 263 | 789 |
| 33 | N/A | N/A | 269 | 862 |
| 34 | N/A | N/A | 376 | 1492 |
| Total | 6995 | 16390 | 4572 | 15181 |
| | 25 26 27 28 29 30 31 32 33 34 | 25 368 26 364 27 423 28 484 29 542 30 628 31 982 32 N/A 33 N/A 34 N/A | 25 368 763 26 364 896 27 423 902 28 484 1296 29 542 1049 30 628 1670 31 982 N/A 32 N/A N/A 33 N/A N/A 34 N/A N/A | 25368763168263648961742742390221028484129622729542104923930628167024031982N/A25632N/AN/A26333N/AN/A376 |

In Table 10, the comparison between 4 evaluation tools for the number of problems (errors) resulted from aXe and TAW are lower than those resulted from AChecker and Total Validator with scores of 4572 and 15181 respectively. Hence, in terms of the number of problems (error) aXe and TAW show better performance compared to AChecker and Total Validator tools. In addition, AChecker and Total Validator has a N/A value which indicated the websites that were failed to be accessed during the accessibility tests. In this study, we prove that aXe and TAW could be more respresentative for the accessibility of pronvicial government website in Indonesia.

4. Conclusion

Web accessibility indicates the quality of user interaction with limited capabilities. One of the standards used as an accessibility guideline was WCAG 2.0 consisting of 4 principles, namely perceivable, observable, understandable, and robust. In this study, the accessibility evaluation of 34 provincial government websites was carried out by using TAW and aXe. Based on the evaluation using TAW, a number of violations of the WCAG guidelines were identified where the most violations were on the perceivable principle. Perceivable is a component to ensure that information and web elements are acceptable to users. Meanwhile, the evaluation using aXe identified a number of main problems, namely: color contrast of web elements, text from links, text as alternative images, ARIA (Accessible Rich Internet Applications) elements, user focus guiding elements, titles in I frames, text on buttons, and labels on formulas. Based on the evaluation using both tools, the websites that violated WCAG 2.0 standard the most were identified. However, the result from these two tools were different. TAW found the sites that are considered to violate the standard the most were East Nusa Tenggara Province with a score of 1492 and Riau Province with a score of 862. Meanwhile, aXe found that the provincial sites that were considered to have the most violations of the standard were Yogyakarta Province with a score of 376 and West Kalimantan Province with a score of 269.

References

- [1] A. F. Azmi and I. Budi, "Exploring practices and engagement of Instagram by Indonesia Government Ministries," Proc. 2018 10th Int. Conf. Inf. Technol. Electr. Eng. Smart Technol. Better Soc. ICITEE 2018, pp. 18–21, 2018. https://doi.org/10.1109/ICITEED.2018.8534799
- [2] Suhardi, A. Sofia, and A. Andriyanto, "Evaluating e-government and good governance correlation," J. ICT Res. Appl., vol. 9, no. 3, pp. 236– 262, 2015. https://doi.org/10.5614/itbj.ict.res.appl.2015.9.3.3
- [3] Utama, AA Gde Satia. The implementation of e-government in Indonesia. International Journal of Research in Business and Social Science (2147-4478), 9.7: 190-196, 2020. https://doi.org/10.20525/ijrbs.v9i7.929
- [4] Sohaib, Osama, and Kyeong Kang. "E-commerce web accessibility for people with disabilities." In Complexity in Information Systems Development, pp. 87-100. Springer, Cham, 2017. https://doi.org/10.1007/978-3-319-52593-8_6
- [5] K. Wille and C. Wille, "Measuring the Accessability Based on Web Content Accessibility Guidelines," pp. 164–169, 2016. https://doi.org/10.1109/IWSM-Mensura.2016.032
- [6] I. G. Bagus, N. Eka, S. S. Wijaya, and M. A. Ayu, "Evaluating the Accessibility of Province s' E-Government Websites in Indonesia." https://doi.org/10.1109/CITSM.2017.8089322
- [7] Y. AkgÜL and K. Vatansever, "Web Accessibility Evaluation of Government Websites for People with Disabilities in Turkey," J. Adv. Manag. Sci., no. January, pp. 201–210, 2016. https://doi.org/10.12720/joams.4.3.201-210
- [8] W. C. W. D. March, B. Caldwell, R. Trace, W. Chisholm, and G. Vanderheiden, "Web Content Accessibility Guidelines 2 . 0," no. March, pp. 1– 51, 2004.
- [9] A. Ahmi and R. Mohamad, "Web Accessibility of the Malaysian Public University Websites," Proc. Int. Conf. E-Commerce 2015, no. December, pp. 172–177, 2015.
- [10] W. A. R. W. M. Isa, A. I. H. Suhaimi, N. Ariffrn, N. F. Ishak, and N. M. Ralim, "Accessibility evaluation using Web Content Accessibility Guidelines (WCAG) 2.0," Proc. - 2016 4th Int. Conf. User Sci. Eng. i-USEr 2016, no. April 2014, pp. 1–4, 2017. https://doi.org/10.1109/IUSER.2016.7857924
- [11] M. Ahmed, Z. Yan, and M. Hasan, "Accessibility Analysis of Bangladesh Government Websites Based on WCAG 2 . 0," no. March, 2020.
- [12] M. B. Al Mourad, M. Hussein, F. Kamoun, and Z. Wattar, "Analysis of WCAG 2.0 data accessibility success criterion of e-government websites," Period. Eng. Nat. Sci., vol. 7, no. 1, pp. 496–503, 2019.
- [13] S. Dongaonkar, R. Vadali, and C. Dhutadmal, "Content Accessibility Evaluation of Government Website using WCAG (Web Content Accessibility Guidelines)," Proc. Second Int. Conf. Res. Intell. Comput. Eng., vol. 10, pp. 27–31, 2017. http://dx.doi.org/10.15439/2017R79

© 2022 The Authors. Published by Universitas Muhammadiyah Malang

This is an open access article under the CC BY SA license. (https://creativecommons.org/licenses/by-sa/4.0/)

- S. Paul and S. Das, "Accessibility and usability analysis of Indian e-government websites," Univers. Access Inf. Soc., vol. 0, no. 0123456789, [14] pp. 14-17, 2019. https://doi.org/10.1007/s10209-019-00704-8
- [15] H. S. Al-Khalifa, "The accessibility of Saudi Arabia government Web sites: An exploratory study," Univers. Access Inf. Soc., vol. 11, no. 2, pp. 201-210, 2012. https://doi.org/10.1007/s10209-010-0215-7
- [16] A. Al-Faries, H. S. Al-Khalifa, M. S. Al-Razgan, and M. Al-Duwais, "Evaluating the accessibility and usability of top saudi egovernment services," ACM Int. Conf. Proceeding Ser., pp. 60-63, 2013. https://doi.org/10.1145/2591888.2591898
- [17] Y. Akgül, "The accessibility, usability, quality and readability of Turkish state and local government websites an exploratory study," Int. J. Electron. Gov. Res., vol. 15, no. 1, pp. 62–81, 2019. https://doi.org/10.4018/IJEGR.2019010105
- R. Ismailova, "Web site accessibility, usability and security: a survey of government web sites in Kyrgyz Republic," Univers. Access Inf. Soc., [18] vol. 16, no. 1, pp. 257-264, 2017. https://doi.org/10.1007/s10209-015-0446-8
- [19] A. Ahmi and R. Mohamad, "Evaluating accessibility of Malaysian ministries websites using WCAG 2.0 and Section 508 Guideline," J.
- Telecommun. Electron. Comput. Eng., vol. 8, no. 8, pp. 177–183, 2016. S. Luján-Mora, R. Navarrete, and M. Peñafiel, "Egovernment and web accessibility in South America," 2014 1st Int. Conf. eDemocracy [20] eGovernment, ICEDEG 2014, pp. 77-82, 2014. https://doi.org/10.1109/ICEDEG.2014.6819953
- W. Arasid et al., "An Analysis of Website Accessibility in Higher Education in Indonesia Based on WCAG 2.0 Guidelines," IOP Conf. Ser. Mater. [21] Sci. Eng., vol. 306, no. 1, pp. 0-8, 2018. https://ui.adsabs.harvard.edu/link_gateway/2018MS&E..306a2130A/doi:10.1088/1757-899X/306/1/012130
- P. Acosta-Vargas, S. Lujan-Mora, and L. Salvador-Ullauri, "Evaluation of the web accessibility of higher-education websites," 2016 15th Int. [22] Conf. Inf. Technol. Based High. Educ. Training, ITHET 2016, 2016. https://doi.org/10.1109/ITHET.2016.7760703
- P. Windriyani, R. Ferdiana, and W. Najib, "Accessibility evaluation using WCAG 2.0 guidelines webometrics based assessment criteria (case [23] study: Sebelas Maret University)," Proc. - 2014 Int. Conf. ICT Smart Soc. "Smart Syst. Platf. Dev. City Soc. GoeSmart 2014", ICISS 2014, pp. 305–311, 2014. https://doi.org/10.1109/ICTSS.2014.7013192
- I. Wahbi, H. A., I. M., and M. N., "Evaluating Web Accessibility Metrics for Jordanian Universities," Int. J. Adv. Comput. Sci. Appl., vol. 7, no. 7, [24] pp. 113–122, 2016. https://dx.doi.org/10.14569/IJACSA.2016.070716
- C. Máñez-Carvajal, J. F. Cervera-Mérida, and R. Fernández-Piqueras, "Web accessibility evaluation of top-ranking university Web sites in [25]
- Spain, Chile and Mexico," Univers. Access Inf. Soc., no. 0123456789, pp. 1-6, 2019. https://doi.org/10.1007/s10209-019-00702-w H. Khan, M. Iqbal, and N. S. Bawan, "Web Accessibility Evaluation of News Websites Using WCAG 2.0," Res. J. Recent Sci., vol. 3, no. 1, [26]
- 2014 A. Ismail and K. S. Kuppusamy, "Web accessibility investigation and identification of major issues of higher education websites with statistical [27]
- measures: A case study of college websites," J. King Saud Univ. Comput. Inf. Sci., no. xxxx, 2019. https://doi.org/10.1016/j.jksuci.2019.03.011 M. Vigo and J. Brown, "Benchmarking Web Accessibility Evaluation Tools: Measuring the Harm of Sole Reliance on Automated Tests [28] Categories and Subject Descriptors." https://doi.org/10.1145/2461121.2461124
- N. Nurdin, R. Stockdale, and H. Scheepers, "Benchmarking indonesian local E-government," Proc. Pacific Asia Conf. Inf. Syst. PACIS 2012, [29] no. March 2020, 2012.