ChemComm

COMMUNICATION



View Article Online View Journal | View Issue

Check for updates

Cite this: Chem. Commun., 2022, 58, 294

Received 2nd August 2021, Accepted 12th November 2021

DOI: 10.1039/d1cc04154a

rsc.li/chemcomm

Pd-Catalysed oxidative carbonylation of α -amino amides to hydantoins under mild conditions[†][‡]

Aleksandr Voronov,^a Vinayak Botla,^a Luca Montanari,^a Carla Carfagna, ^b^b Raffaella Mancuso,^c Bartolo Gabriele, ^b^c Giovanni Maestri, ^ad Elena Motti ^ad and Nicola Della Ca ^b*^{ad}

The first example of palladium-catalysed oxidative carbonylation of unprotected α -amino amides to hydantoins is described here. The selective synthesis of the target compounds was achieved under mild conditions (1 atm of CO), without ligands and bases. The catalytic system overrode the common reaction pathway that usually leads instead to the formation of symmetrical ureas.

Imidazolidine-2,4-dione (hydantoin) is a privileged structural unit in natural products and pharmaceuticals,¹ such as Phenytoin, Ethotoin and Enzalutamide.² Hydantoins display an array of utilities that include their usage as ligands,³ directing groups,⁴ organocatalysts,⁵ intermediates in organic synthesis,⁶ and functional moieties in specialty polymers.⁷ Traditional routes to this scaffold include the Bucherer-Bergs reaction,⁸ the Urech⁹ and the Read¹⁰ syntheses, and the Biltz reaction.¹¹ Enantiopure hydantoins can provide additional key properties, which can be exploited in medicinal chemistry¹² and organic chemistry.¹³ Besides the well-established Urech and Read syntheses, the most common strategy to chiral imidazolidine-2,4-diones relies on the use of optically pure building blocks.¹⁴ In this context, α -amino acid derivatives are converted into the corresponding ureido compounds and then annulated by reacting with isocyanates or other unfriendly acylating agents (i.e. phosgene, triphosgene and 1,1-carbonyldiimidazole (CDI)) and an amine.^{1a} These stoichiometric strategies, despite their efficiency, suffer from limited atom-economy, and low generality and functional group tolerance. Alternatively, the optically enriched hydantoins can be accessed by elegant enantioselective transformations.¹⁵ Their general applicability is however weakened by the high cost of these catalytic systems, the limited availability of reagents or low enantioselectivity values. Therefore, catalytic protocols for the synthesis of chiral hydantoins featuring improved efficiency, atom-economy and versatility are still in high demand.¹⁶

Catalytic carbonylative approaches to hydantoins are highly attractive because they merge all of the above-mentioned issues. However, only a few examples have been reported so far.¹⁷ In 1994, Beller and co-workers reported a simple but remarkable synthesis of hydantoins by palladium-catalysed high-pressure carbonylation of aldehydes with urea derivatives (Scheme 1a).^{17a} More recently, McElwee-White et al. reported the first example of carbonylation of primary amino amides to hydantoins by means of the W(CO)₆ catalyst (Scheme 1b).^{17b} Meanwhile, a high pressure of CO (80 atm) and a stoichiometric amount of the base (DBU) were essential. This is a unique example of the catalytic carbonylative synthesis of hydantoins from amino amides. This challenging goal is indeed usually inaccessible because the palladium catalysed carbonylation of primary amino acids via catalytic CO insertion leads exclusively to the formation of urea¹⁸ or benzolactam derivatives.¹⁹

Here, we describe the first example of palladium-catalysed carbonylative transformation of α -amino amides to hydantoins under mild conditions and low CO pressure (1 atm) (Scheme 1c). Competitive pathways to urea and benzolactam derivatives are successfully circumvented, and carbonylation takes place without racemisation of the chiral centre.

Firstly, in the context of our work on the carbonylation of amines to ureas²⁰ in the presence of the PdI_2/KI catalytic system,²¹ we examined to what extent amino amides can be used as hydantoin precursors under palladium catalysis. The easily accessible amide of L-phenylalanine (*S*)-**1a** was selected as a model substrate.²² The initial attempts to direct the carbonylation of (*S*)-**1a** to imidazolidine-2,4-dione **2a** were completely unsuccessful. In fact, the PdI₂/KI catalytic system turned out to

^a Department of Chemistry, Life Sciences and Environmental Sustainability (SCVSA), University of Parma, Parco Area delle Scienze, 17/A, Parma 43124, Italy. E-mail: nicola.dellaca@unipr.it

^b Department of Industrial Chemistry "T. Montanari", University of Bologna, Bologna 40136, Italy

^c Laboratory of Industrial and Synthetic Organic Chemistry (LISOC),

Department of Chemistry and Chemical Technologies, University of Calabria, Via P. Bucci 12/C, Arcavacata di Rende 87036, Cosenza, Italy

^d CIRCC (Interuniversity Consortium Chemical Reactivity and Catalysis), via Celso Ulpiani 27, Bari 70126, Italy

 $[\]dagger$ The authors dedicate this manuscript to Prof. Mirco Costa on the occasion of his 80th birthday.

[‡] Electronic supplementary information (ESI) available. See DOI: 10.1039/ d1cc04154a

 81^b

 74^b

 65^b

3

5

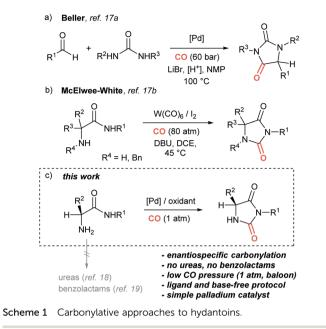
3

80

80

60



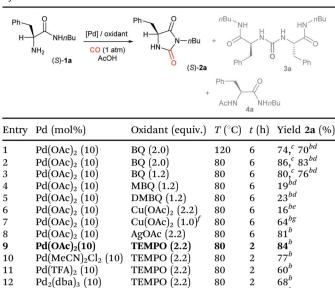


be as efficient in the synthesis of ureas as ineffective in the formation of hydantoins. Many experiments performed under various conditions, using different solvents and concentrations, afforded urea **3a** in quantitative yields and no traces of hydantoin **2a** were retrieved (see Table S1 in the ESI‡).

The formation of urea derivatives is also the most preferred pathway when primary amines, including unprotected amino esters, are carbonylated under milder palladium-based conditions.¹⁸ Exceptions to this behaviour include the palladium-catalysed oxidative carbonylation of *N*-protected amino acids to 3,4-dihydroisoquinolinones²³ and the synthesis of benzolactams by the palladium-catalysed carbonylation of *N*-unprotected amino esters.^{19a}

Inspired by the work of Garcia and Granell,^{19a} who were successful in preventing the formation of urea in favour of benzolactam derivatives, we decided to test the model substrate (S)-1a under similar carbonylative conditions. The use of $Pd(OAc)_2$ and benzoquinone (BQ) as oxidants, 1 atm of carbon monoxide (CO) and acetic acid as the solvent (Table 1) gratifyingly hindered the formation of both urea 3a and acetylamide 4a. Similarly, the formation of a benzolactam derivative via C-H activation^{19a} was not detected, and hydantoin 2a was obtained in 74% NMR yield (Table 1, entry 1). Importantly, the absolute configuration of the chiral centre of 2a was found to be S (Fig. S1 and S2 of the ESI[‡]).²⁴ Unfortunately, the ultimate purification of the target product was unsatisfactory due to the presence of traces of BO derivatives. A possible adduct of BQ and the product²⁵ were difficult to remove by chromatography. We were pleased to find that the yield increased on lowering the reaction temperature to 80 °C (Table 1, entry 2). Nonetheless, the purification issues persisted even though BQ was employed in a near stoichiometric amount (Table 1, entry 3). This led us to consider alternative oxidants. Methyl-p-benzoquinone (MBQ) and 2,6-dimethyl-p-benzoquinone (DMBQ) were however less efficient (Table 1, entries 4 and 5).

 Table 1
 Optimization study for the palladium-catalysed carbonylation to hydantoins^a



^{*a*} Reaction conditions: (*S*)-**1a** (0.3 mmol), CO (balloon, 1 atm), Pd catalyst, oxidant, and acetic acid (0.1 M). ^{*b*} Isolated yields. ^{*c*} NMR yields. ^{*d*} Impure of quinone. ^{*e*} Compounds **3a** and **4a** were isolated in 15% and 27% yields, respectively. ^{*f*} An atmosphere of CO and air (3:1) were employed. ^{*g*} Compound **4a** was isolated in 11% yield and traces of **3a** were detected.

TEMPO (2.2)

TEMPO (2.2)

TEMPO (2.2)

 $Pd(OAc)_2$ (5)

 $Pd(OAc)_2(2)$

 $Pd(OAc)_2$ (10)

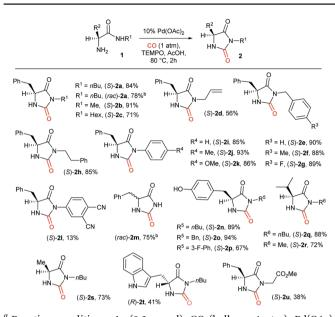
13

14

15

Copper(II) acetate, a common oxidant in palladium-catalysed reactions, gave satisfactory results only in combination with air (Table 1, entries 6 and 7). The purification of the final product was much easier, but compound 4a was formed in a higher amount, suggesting that the competitive acetylation of (S)-1a might be accelerated by a copper(II) species.²⁶ High yield and selectivity were achieved when 2.2 equivalents of silver acetate were used (Table 1, entry 8). However, we aimed to find a more sustainable oxidation system despite its high efficiency. Pleasingly, TEMPO provided the highest yield of (S)-2a, which could be easily isolated in this case (Table 1, entry 9). Remarkably, the use of 2.2 equiv. of TEMPO (see Table S2 in the ESI[‡]) caused a significant reduction of the reaction time (from 6 to 2 hours), too. Moreover, the acetylated compound 4a was no longer observed. In all reactions carried out with TEMPO, the selectivity reached values close to 99%, as only a reduced amount of the starting material was recovered. Other palladium precursors behaved well but were less efficient (Table 1, entries 10-12). The reduction of Pd(OAc)₂ from 10% to 5% and 2% was still acceptable in terms of yield, but longer reaction times were required (Table 1, entries 13 and 14). The optimal reaction temperature was 80 °C since at 60 °C lower performance was observed (Table 1, entry 15). Alternative polar solvents, such as MeCN and DMF, provided less satisfactory results and still required the combination with acetic acid (see Table S2 in the ESI[‡]).²⁴ Then, to explore the reaction scope (Table 2), an array of *a*-amino amides were smoothly prepared from the

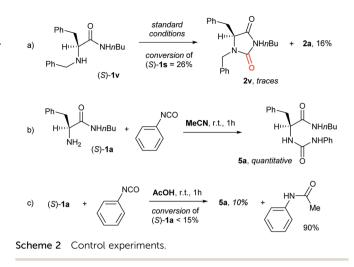
Table 2 Scope of the Pd-catalysed carbonylation of α -amino amides to hydantoins^a



^{*a*} Reaction conditions: **1a** (0.3 mmol), CO (balloon, 1 atm), Pd(OAc)₂ (10 mol%), TEMPO (2.2 equiv.), AcOH (3 mL, 0.1 M), 80 °C, and 2 h. Isolated yields. ^{*b*} From the corresponding (*rac*)-aminoamides.

corresponding esters (see the ESI[‡]) and submitted under the optimised reaction conditions (Table 1, entry 9).

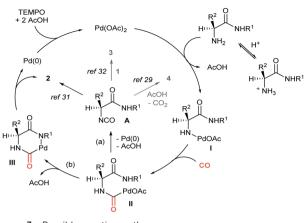
Firstly, the catalytic process was successfully extended to the racemic phenylalanine amide (rac)-1a that was converted to (rac)-2a in 78% yield. Different R¹ substituents were then explored. The methyl group on the amide nitrogen $(R^1 = Me)$ provided an excellent yield of compound 2b, while a longer alkyl chain (R^1 = Hex) seems to decrease the efficiency of the reaction (2c, 71%). The allyl substituent is only partially tolerated with the corresponding hydantoin 2d being obtained in 56% yield. The benzyl moiety was particularly beneficial to this transformation and nearly 90% yield was achieved with both electron withdrawing and electron releasing groups (2e-g, 88-90%). Substrate 1h, bearing a phenylethyl unit, afforded the desired product 2h in 85% yield. Aryl amides were also compatible with this process and allowed 2-arylhydantoins 2i-k to be prepared in excellent yields (85-93%). However, two strong EWGs at the ring (CN group) were detrimental to the process (2l, 13%). The unsubstituted amide of (rac)phenylalanine 1m was successfully converted to the hydantoin scaffold in a good yield (2m, 75%). Different natural amino acids were then considered. The hydroxyl function of tyrosine amides was well tolerated, delivering the expected carbonylated products 2n-p in good yields. A comparable outcome was observed for valine derivatives (2q-r, 72-88%) and alanine amide 1s (2s, 73%), while the N-butyl amide of tryptophan led to the desired product 2t in a poor 41% yield as the C-H activation at the C2 position of indole turned out to be a competitive pathway.²⁷ Finally, dipeptide 1u gave the corresponding hydantoin 2u in 38% yield.



A few control experiments were performed (Scheme 2) to gain preliminary insights into the reaction mechanism. Firstly, an attempt to carbonylate the secondary amino amide (S)-1v was performed under the standard conditions. Surprisingly, the expected product (S)-2v was detected in traces only and hydantoin (S)-2a was isolated in a limited amount (Scheme 2a). This would suggest the intermediacy in the sequence of an isocyanate, which, in turn, could be generated from primary amines only.20c,28 Keeping this in mind, the reaction of (S)-1a with phenyl isocyanate was performed in MeCN and AcOH (Scheme 2b and c). Urea 5a was quantitatively obtained in MeCN. In contrast, 10% of 5a was observed in AcOH together with N-phenylacetamide in 90% yield.²⁹ This is consistent with the complete suppression of urea 3 in reactions performed in acetic acid. Similarly, it could correlate with the formation of traces of acetamide 4, due to the reaction of an isocyanate intermediate with acetic acid,²⁹ under suboptimal conditions (Table 1).

Summarising, two reaction pathways are in principle possible. The first one involves an isocyanate intermediate (Scheme 3, pathway a) and the other a palladacycle one (Scheme 3, pathway b). Initially, $Pd(OAc)_2$ coordinates the free amino group leading to complex I. Insertion of CO leads to intermediate II, which can evolve to isocyanate A (pathway a). Compound 4 can be generated by the reaction of intermediate A with acetic acid.²⁹ Alternatively, it can derive directly from the free amino group³⁰ under acetate/acetic acid conditions. Product 2 can be formed from A by an intramolecular attack of the amide moiety to isocyanate.³¹ The formation of 3, which is usually the preferred product in conventional reaction media (Scheme 2b),^{1a,32} is completely prevented here mainly thanks to the acidic medium (Scheme 2c). Furthermore, the reaction of the amine with the isocyanate to afford 3 might be disfavoured in acidic media because 1 should be mostly in its protonated form. The alternative pathway b, where II leads to palladacycle III, which then undergoes reductive elimination to hydantoin 2, cannot be ruled out. In both pathways a and b, the Pd(0) species are promptly re-oxidised by TEMPO to $Pd(OAc)_2$.

In conclusion, we have developed a new palladium-catalysed carbonylative protocol to access hydantoins from α -amino



Scheme 3 Possible reaction pathways.

amides with excellent yields under very mild conditions. Importantly, the common formation of urea derivatives under palladium catalysis is completely circumvented here. The key features of the method include the use of largely available starting materials (α -amino amides and CO) and acetic acid as an environmentally friendly and cheap chemical. Moreover, the catalytic method does not require bases and ligands. Target compounds retain the chiral information of the reagent.

This work was benefited from the equipment and framework of the COMP-HUB Initiative, funded by the "Departments of Excellence" program of MIUR, 2018-2022. V. B. and N. D. are grateful to receive funding from the Horizon 2020 research and innovation programme under the MSCA-IF (METACYL, grant no. 894026).

Conflicts of interest

There are no conflicts to declare.

Notes and references

- (a) L. Konnert, F. Lamaty, J. Martinez and E. Colacino, *Chem. Rev.*, 2017, **117**, 13757; (b) M. Meusel and M. Gütschow, *Org. Prep. Proced. Int.*, 2004, **36**, 391; (c) E. Ware, *Chem. Rev.*, 1950, **46**, 403.
- 2 S. Cho, S.-H. Kim and D. Shin, Eur. J. Med. Chem., 2019, 164, 517.
- 3 (a) S. J. Sabounchei, M. Sayadi, M. S. Hashemi, A. Hashemi, D. Nematollahi, E. Salahifar and R. W. Gable, *Appl. Organomet. Chem.*, 2017, **31**, e3716; (b) M. Ruiz-Castañeda, A. M. Rodríguez, A. H. Aboo, B. R. Manzano, G. Espino, J. Xiao and F. A. Jalón, *Appl. Organomet. Chem.*, 2020, **34**, e6003.
- 4 J. A. Leitch, H. P. Cook, Y. Bhonoah and C. G. Frost, *J. Org. Chem.*, 2016, **81**, 10081.
- 5 M. Kheirabadi, N. Çelebi-Ölçüm, M. F. L. Parker, Q. Zhao, G. Kiss, K. N. Houk and C. E. Schafmeister, J. Am. Chem. Soc., 2012, 134, 18345.
- 6 (a) V. C. Oliveira, J. M. Oliveira, V. H. Menezes da Silva, I. U. Khan and C. R. D. Correia, *Adv. Synth. Catal.*, 2020, 362, 3395;
 (b) F. Fernández-Nieto, J. Mas Roselló, S. Lenoir, S. Hardy and J. Clayden, *Org. Lett.*, 2015, 17, 3838; (c) M. Beller, M. Eckert, W. A. Moradi and H. Neumann, *Angew. Chem., Int. Ed.*, 1999, 38, 1454.

- 7 (a) V. Ravichandran, R. K. Rai, V. Kesavan and A. Jayakrishnan, J. Biomater. Sci. Polym. Ed., 2017, 28, 2131; (b) R. K. Rai and A. Jayakrishnan, New J. Chem., 2019, 43, 3778.
- 8 M. Kalník, P. Gabko, M. Bella and M. Koóš, *Molecules*, 2021, 26, 4024.
- 9 F. Urech, Justus Liebigs Ann. Chem. Pharm., 1873, 165, 99.
- 10 W. T. Read, J. Am. Chem. Soc., 1922, 44, 1746.
- 11 H. Biltz, Ber. Dtsch. Chem. Ges., 1908, 41, 1379.
- 12 S. Hotha, J. C. Yarrow, J. G. Yang, S. Garrett, K. V. Renduchintala, T. U. Mayer and T. M. Kapoor, *Angew. Chem., Int. Ed.*, 2003, **42**, 2379.
- 13 (a) F. Chen, C.-F. Lu, J.-Q. Nie, G.-C. Yang, Z.-X. Chen and N.-G. Dong, *Tetrahedron: Asymmetry*, 2015, **26**, 180; (b) G.-J. Lu, J.-Q. Nie, Z.-X. Chen, G.-C. Yang and C.-F. Lu, *Tetrahedron: Asymmetry*, 2013, **24**, 1331.
- 14 (a) L. Konnert, L. Gonnet, I. Halasz, J.-S. Suppo, R. M. de Figueiredo, J.-M. Campagne, F. Lamaty, J. Martinez and E. Colacino, *J. Org. Chem.*, 2016, **81**, 9802; (b) H. Liu, Z. Yang and Z. Pan, *Org. Lett.*, 2014, **16**, 5902; (c) N. Declas, F. Le Vaillant and J. Waser, *Org. Lett.*, 2019, **21**, 524.
- 15 (a) J. Song, Z.-J. Zhang, S.-S. Chen, T. Fan and L.-Z. Gong, J. Am. Chem. Soc., 2018, 140, 3177; (b) J. Izquierdo, J. Etxabe, E. Duñabeitia, A. Landa, M. Oiarbide and C. Palomo, Chem. – Eur. J., 2018, 24, 7217; (c) R. C. Atkinson, F. Fernández-Nieto, J. Mas Roselló and J. Clayden, Angew. Chem., Int. Ed., 2015, 54, 8961; (d) K. Tomohara, T. Yoshimura, R. Hyakutake, P. Yang and T. Kawabata, J. Am. Chem. Soc., 2013, 135, 13294.
- 16 For selected catalytic routes to chiral hydantoins, see:
 (a) J. F. Briones and G. S. Basarab, *Chem. Commun.*, 2016, 52, 8541;
 (b) A. Kondoh, Y. Ota, T. Komuro, F. Egawa, K. Kanomata and M. Terada, *Chem. Sci.*, 2016, 7, 1057;
 (c) T. Mashiko, N. Kumagai and M. Shibasaki, *J. Am. Chem. Soc.*, 2009, 131, 14990.
- 17 (a) M. Beller, M. Eckert, W. A. Moradi and H. Neumann, Angew. Chem., Int. Ed., 1999, 38, 1454; (b) S. M. Dumbris, D. J. Díaz and L. McElwee-White, J. Org. Chem., 2009, 74, 8862.
- 18 K. Orito, M. Miyazawa, T. Nakamura, A. Horibata, H. Ushito, H. Nagasaki, M. Yuguchi, S. Yamashita, T. Yamazaki and M. Tokuda, J. Org. Chem., 2006, 71, 5951.
- 19 (a) J. Albert, X. Ariza, T. Calvet, M. Font-Bardia, J. Garcia, J. Granell, A. Lamela, B. López, M. Martinez, L. Ortega, A. Rodriguez and D. Santos, *Organometallics*, 2013, **32**, 649; (b) L. Zeng, H. Li, J. Hu, D. Zhang, J. Hu, P. Peng, S. Wang, R. Shi, J. Peng, C.-W. Pao, J.-L. Chen, J.-F. Lee, H. Zhang, Y.-H. Chen and A. Lei, *Nat. Catal.*, 2020, **3**, 438.
- 20 (a) R. Mancuso, D. S. Raut, N. Della Ca', F. Fini, C. Carfagna and B. Gabriele, *ChemSusChem*, 2015, 8, 2204; (b) N. Della Ca', P. Bottarelli, A. Dibenedetto, M. Aresta, B. Gabriele, G. Salerno and M. Costa, *J. Catal.*, 2011, 282, 120; (c) B. Gabriele, G. Salerno, R. Mancuso and M. Costa, *J. Org. Chem.*, 2004, 69, 4741.
- 21 R. Mancuso, N. Della Ca', L. Veltri, I. Ziccarelli and B. Gabriele, *Catalysts*, 2019, **9**, 610.
- 22 The aminoamide L-1a was prepared from the corresponding L-amino acid methyl ester (see ESI‡ for details).
- 23 L. Zhang, C. Wang, J. Han, Z.-B. Huang and Y. Zhao, J. Org. Chem., 2016, 81, 5256.
- 24 See ESI‡ for details.
- 25 S. Bittner, Amino Acids, 2006, 30, 205.
- 26 S. Yamada, S. Terashima and M. Wagatsuma, *Tetrahedron Lett.*, 1970, **11**, 1501.
- (a) H. Han, S.-D. Yang and J.-B. Xia, J. Org. Chem., 2019, 84, 3357;
 (b) J. Ying, Q. Gao and X.-F. Wu, J. Org. Chem., 2019, 84, 14297.
- 28 B. Gabriele, R. Mancuso, G. Salerno and M. Costa, *Chem. Commun.*, 2003, 486.
- 29 W. R. Sorenson, J. Org. Chem., 1959, 24, 978.
- 30 H. S. Prasad, G. R. Srinivasa and D. Channe Gowda, *Synth. Commun.*, 2005, 35, 1189.
- 31 J. S. Nowick, D. L. Holmes, G. Noronha, E. M. Smith, T. M. Nguyen and S.-L. Huang, *J. Org. Chem.*, 1996, **61**, 3929.
- 32 Y. Chen, L. Su, X. Yang, W. Pan and H. Fang, *Tetrahedron*, 2015, 71, 9234.