Ouachita Baptist University

Scholarly Commons @ Ouachita

Scholars Day Conference

Scholars Day 2022

Apr 27th, 3:50 PM - 4:05 PM

Bacteriophages: Paving the Road for the Future of Medicine

Luke Brinkerhoff Ouachita Baptist University

Follow this and additional works at: https://scholarlycommons.obu.edu/scholars_day_conference



Part of the Bacteria Commons, and the Genetic Processes Commons

Brinkerhoff, Luke, "Bacteriophages: Paving the Road for the Future of Medicine" (2022). Scholars Day Conference. 8.

https://scholarlycommons.obu.edu/scholars_day_conference/2022/honors_theses_a/8

This Thesis is brought to you for free and open access by the Carl Goodson Honors Program at Scholarly Commons @ Ouachita. It has been accepted for inclusion in Scholars Day Conference by an authorized administrator of Scholarly Commons @ Ouachita. For more information, please contact mortensona@obu.edu.

Bacteriophages: Paving the Foad for the Euture of Medicine

Josoph Weyman Luke Brinkerhoff Quachita Baptis University

Antibiotics? Effective Indefinitely?



History

ALexander Fleming, in 1928, had created the first antibiotic, Penicillin. It was a world renowned invention that has saved many lives. Hundreds of other antibiotics have been created since then.

Future

Scientists predict that, by the year 2050, antibiotic resistance will become a global catastrophe, wiping out millions of lives, especially in lower developed countries.

Resistance

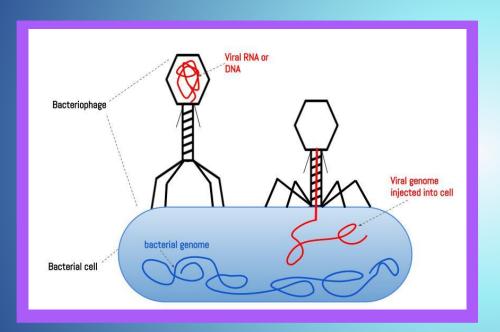
Like other creatures in nature, bacteria, replicate and create more generations, each one having more favorable characteristics for their environment. Antibiotic resistant bacteria are able to live and reproduce offspring that are also resistant to everyday antibiotics. This leaves antibiotics to become ineffective in treatments.

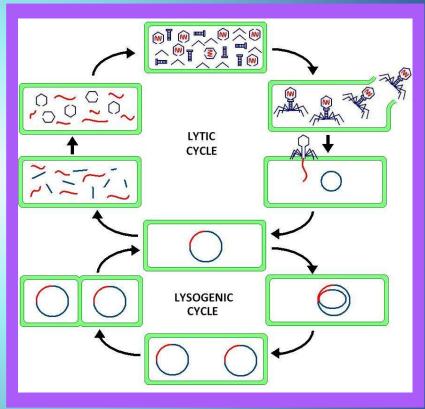
Solution?

Thankfully, science has provided a possible solution to combat antibiotic resistance...



Bacteriophage Infection Infographics

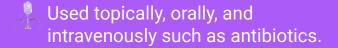






Phage Therapy!





First popularized in France in the 1920's, but later overshadowed by the introduction of antibiotics.

Used mostly in eastern European countries such as Russia, Poland, Georgia.

For now, FDA only allows use in "life-or-death" instances.

Rising popularity and research could provide ethics towards FDA decision.



Nothing can kill me! I'm resistant... OH NO! BACTERIOPHAGES! WHAT A WORLD! WHAT A WORLD!



Personal Research: INTRODUCTION

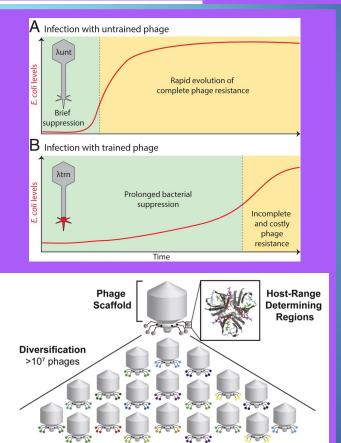
Two phages: BisKit and SketchMex phages acting on Gordonia terrae bacteria.



Concentrations! Phage/Host reactions expected to occur in a 1:1 ratio, meaning one phage infects one bacterial host cell.

Temperament vs. Lytic Phages: Which is better for research? Which is better for therapy?

Benefits of phage research?



Personal Research: STEP 1

- Obtain phage lysates and titers!
- Phage lysates are collected for stock in experimentation. Titers are used to quantify pfu concentration as well as phage infectability.



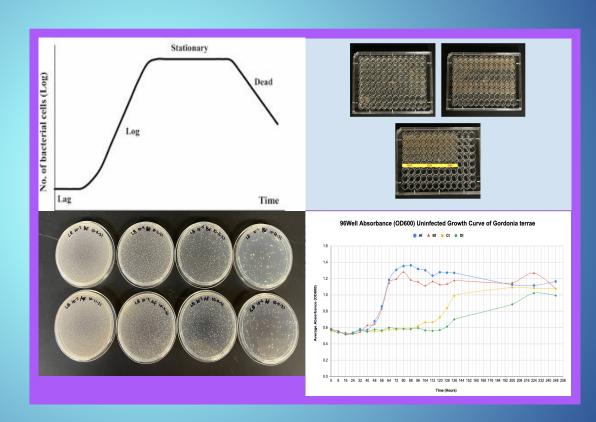


Full Plate Titer 3-5 Results Comparison			
Titer	Plate	6 Day Count	6 Day Titer (pfu/mL)
3 (10-4-21)	BK (1E-6)	28	2.80E+09
4 (10-18-21)	BK (1E-6)	156	1.56E+10
5 (10-20-21)	BK (1E-6)	132	1.32E+10
3 (10-4-21)	SM (1E-6)	96	9.60E+09
4 (10-18-21)	SM (1E-6)	180	1.80E+10
5 (10-20-21)	SM (1E-6)	172	1.72E+10

Conclusion: Based on the results obtained, it is best for the project to choose the 10^-6 concentration for both phages moving forward.


Personal Research: STEP 2

- Establish a growth curve for Uninfected.
- Pour plates and assays are used to quantify colony concentration as well as growth curve characteristics.

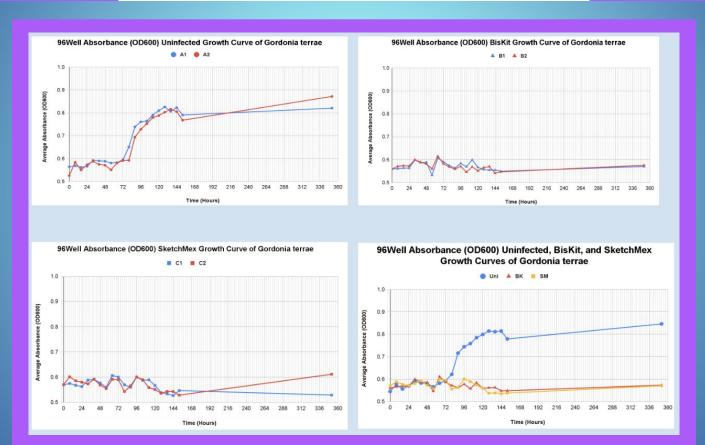


Personal Research: STEP 3

- Establish a growth curve for Uninfected, Biskit, and SketchMex.
- Titers, pour plates, and assays are used to quantify phage and colony concentrations as well as growth curve characteristics for all three subjects.

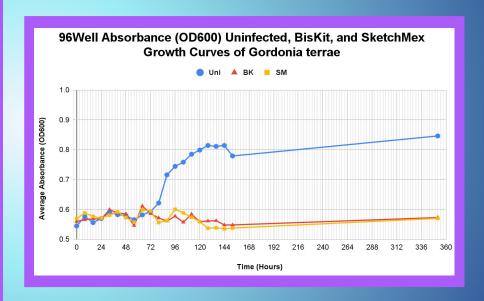


Personal Research: STEP 3 (Cont.)



Conclusions and Future

- Results!
- Need to establish TEMPERATE phages for research purposes.
- Change host/phage ratio? 2 bacterial host cells for every one phage?
- More research needed for this project!
- More research completed means more credibility for the FDA to allow phage therapy in the United States!



Acknowledgements

My Lord and Savior, Jesus Christ!

The National Science Foundation!

My Thesis References!

Ouachita Baptist University and the Jones Science Building and Faculty!

My Mentor, Dr. Ruth Plymale!

My Readers, Dr. Nathan Reyna and Dr. Jay Curlin!

The Carl Goodson Honors program and director, Dr. Barbara Pemberton!

My friends and family!

The love of my life, Morgan Booher!