East Tennessee State University

Digital Commons @ East Tennessee State University

Appalachian Student Research Forum & Jay S. Boland Undergraduate Research Symposium

2022 ASRF Schedule

Apr 7th, 9:00 AM - 12:00 PM

Affinity of Arctomeles dimolodontus and other Old-World Badgers (Melinae: Mustelidae: Carnivora)

Charles P. Bruce ETSU

Steven C. Wallace ETSU

Follow this and additional works at: https://dc.etsu.edu/asrf

Bruce, Charles P. and Wallace, Steven C., "Affinity of Arctomeles dimolodontus and other Old-World Badgers (Melinae: Mustelidae: Carnivora)" (2022). *Appalachian Student Research Forum & Jay S. Boland Undergraduate Research Symposium*. 38. https://dc.etsu.edu/asrf/2022/schedule/38

This Poster Presentation is brought to you for free and open access by the Events at Digital Commons @ East Tennessee State University. It has been accepted for inclusion in Appalachian Student Research Forum & Jay S. Boland Undergraduate Research Symposium by an authorized administrator of Digital Commons @ East Tennessee State University. For more information, please contact digilib@etsu.edu.



Abstract

Mustelids, members of the weasel family, are the most species rich and ecologically diverse family within the order Carnivora. However, fossil mustelids are poorly understood due to their rarity in the fossil record. Fossils of "Eurasian" badgers in particular, subfamily Melinae, only include three stem and two crown genera: Arctomeles, Arctonyx, Ferinestrix, Meles, and Melodon. Today, melines are restricted to the Old World, but fossils of stem taxa have also been discovered in North America. Here, we discuss the occurrence of the fossil meline Arctomeles dimolodontus currently known only from the Gray Fossil Site of East Tennessee, USA, and its phylogenetic position within stem Melinae. A total of 34 dental characters across 8 taxa were selected because some taxa, such as "Arctomeles" sotnikovae and Ferinestrix vorax, are known only from teeth (or cranial fragments). A search of all possible trees using PAUP (set for maximum parsimony) yielded a single most parsimonious tree. Topology of that tree suggests that *Ferinestrix* is nested within crown group Melinae, rather than the stem group, and is the sister to extant Arctonyx, the hog badger. Results also suggest that "Arctomeles" sotnikovae does not group within the monophyletic clade formed by A. dimolodontus and A. pliocaenicus, but instead nests "A." sotnikovae as a closely related, but separate, lineage to Melodon. Based on these findings, we propose that the ancestral stock of crown Melinae is more closely related to Arctomeles than Meles as previous research has suggested. Furthermore, the dental morphology within stem Melinae is relatively conservative for a generalized diet, although exceptions exist in some derived forms, such as Arctonyx and *Ferinestrix*, which may explain why PAUP nested the two as sister taxa. *Arctonyx* is an exclusively Old-World lineage, so it is likely that the Arctonyx-Ferinestrix clade had an Old-World origin, after which Ferinestrix migrated into North America and Arctonyx remained in the Old World. This begs the question: why do some melines migrate into North America while other contemporary forms do not? All stem meline genera have occurrences from Eurasia, yet only Arctomeles and Ferinestrix are known to have migrated into North America. This is likely because of the environmental constraints on where these different genera can live, but much remains unknown about the ecology of fossil melines to know for certain. Further study of this disparity can lead to a greater understanding of how the earth's climate has changed since the Neogene and how this change impacts flora and fauna.

Introduction

The extinct badger genus, Arctomeles, was first described from Europe, and subsequently included four species from the Old-World, A. pliocaenicus, A. ferus, A. gennevauxi, and A. suillus, until the discoveries of two species from North America, "A." sotnikovae from Ellesmere Island, Canada and A. dimolodontus from East Tennessee, USA (Viret, 1939; Teilhard de Chardin, 1945; Roshchin, 1949; Stach, 1951; Tedford and Harington, 2003; Wallace and Wang, 2004). This genus, according to Wallace and Wang (2004), is a basal member of the Eurasian subfamily Melinae, which today is restricted to the Old World, but rare fossil taxa attributed to this subfamily have been discovered across three widespread localities in North America, including those mentioned above and Ferinestrix vorax from Hagerman Fossil Beds in Idaho, USA (Bjork, 1970; Wolsan and Sotnikova, 2013).

Though *Taxidea taxus*, the American badger, was traditionally grouped within Melinae, genetic analyses now show a separate evolutionary history from the primarily Old-World meline badgers (Koepfli et al., 2008; Sato, 2016; Law, et al. 2018); and in fact, distinct from all other members of the family. As a result, it seems that the taxa mentioned thus far are among several musteloids that have converged upon a "badger" ecomorph; in addition to the stink badgers (Mephitidae) of Southeast Asia and the honey badgers (Mellivorinae) of Africa/Asia (Owen, 2006; Sato, 2016).

According to Koepfli et al. (2008), the extant melines *Meles*, the Eurasian badger, and *Arctonyx*, the hog badger, are sister taxa that diverged around 4.4 Ma to 3.6 Ma. Additionally, Madurell-Malapeira et al. (2009) propose that Arctomeles, Arctonyx, and Meles diverged in the early Pliocene of Asia from a "Meles" stock. Melodon and Ferinestrix are two extinct meline genera known alongside Arctomeles, although little is known about these taxa (Wolsan and Sotnikova, 2013). *Melodon* is believed to be a basal meline, and is known only from Asia, which supports a Eurasian origin for stem Melinae (Zdanksy, 1924; Wolsan and Sotnikova, 2013). Ferinestrix is known from both Asia and North America; F. rapax from Asia and F. vorax from North America (Bjork, 1970; Wolsan and Sotnikova, 2013). Ferinestrix is a relatively large stem meline, with uniquely hypercarnivorous dention; in contrast to the mostly generalized dentition possessed by the rest of stem Melinae (Wolsan and Sotnikova, 2013; Sato, 2016).

Fossils of Arctomeles dimolodontus were first reported from the Gray Fossil Site (GFS) of East Tennessee, USA (Wallace and Wang, 2004); an early Pliocene-aged sinkhole deposit that records a hot, humid woodlands environment which was home to a wide variety of flora and fauna (Schubert and Mead, 2011; Samuels and Schap, 2021). A. dimolodontus is one of the most abundant fossil carnivorans found at the GFS, possessing an MNI of 5 individuals based on right P4 and M1. Original description from Wallace and Wang (2004) included a simple description and cladistic analysis based solely on upper dentition, but new cranial material warrants a more detailed description and analysis including more meline taxa. However, fossil remains of other North American melines ("A." sotnikovae and F. *vorax*) are scarce and fragmentary, with descriptions consisting only of craniodental material. Furthermore, according to Wallace and Wang (2004), "A." sotnikovae most likely belongs in the genus Melodon instead, based on a reexamination of its P4 morphology in comparison to the P4 of other *Melodon* and *Arctomeles* species. Thus, there would be a total of three stem meline genera known from North America.

Methods

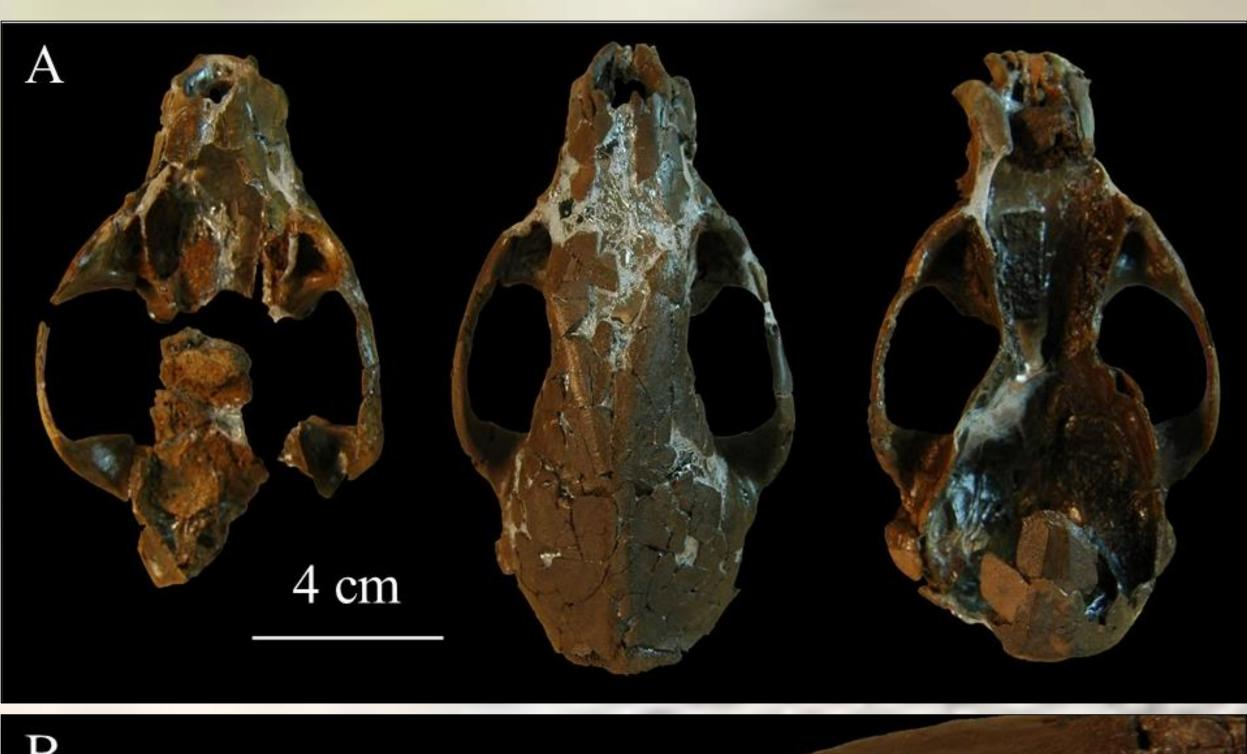
Specimens were observed for character selection using digital images as well as physical specimens. Physical specimens include ETMNH-Z 252 Meles meles, ETMNH 8270 Arctomeles dimolodontus, USNM 256678 Arctonyx collaris, and USNM 152622 Meles meles. Digital images include Figures 3-8 of UMMP 53343 Ferinestrix vorax and GIN-BF 987 F. rapax from Wolsan and Sotnikova (2013), figures of Arctomeles pliocaenicus from Stach (1951), and PMU M3814 Melodon incertum. Arctonyx collaris, Meles meles, and Melodon incertum are used as representatives of their genera in this cladistic analysis. Some basal melines, such as Arctomeles ferus, A. gennevauxi, and A. suillus, were not included because of limited access.

A character matrix was created with a total of 34 characters across 8 taxa (Table 1). Characters were selected on the dentition of stem Melinae specimens because some of these taxa, such as "Arctomeles" sotnikovae and Ferinestrix vorax, are known only from fragmentary dental material, (Bjork, 1970; Tedford and Harrington, 2003). Characters were analyzed with PAUP set to maximum parsimony to run the cladistic analysis. Additionally, where missing character states exist for the outgroup, *Melodon incertum*, the basal character state 0 is hypothesized based on the most likely ancestral condition.




Figure 1. Extant meline badgers: Meles meles, the Eurasian badger (Left), and Arctonyx collaris, the hog badger (Right). Note: Extant badger images by Byrdyak, Kallerna, and Limparungpatthanakij posted on Wikimedia Commons

BRUCE, C.P., Department of Geosciences, Don Sundquist Center of Excellence in Paleontology, East Tennessee State University, Johnson City, Tennessee, 37614, USA, brucec@etsu.edu WALLACE, S.C., Department of Geosciences, Don Sundquist Center of Excellence in Paleontology, East Tennessee State University, Johnson City, Tennessee, 37614, USA, wallaces@etsu.edu









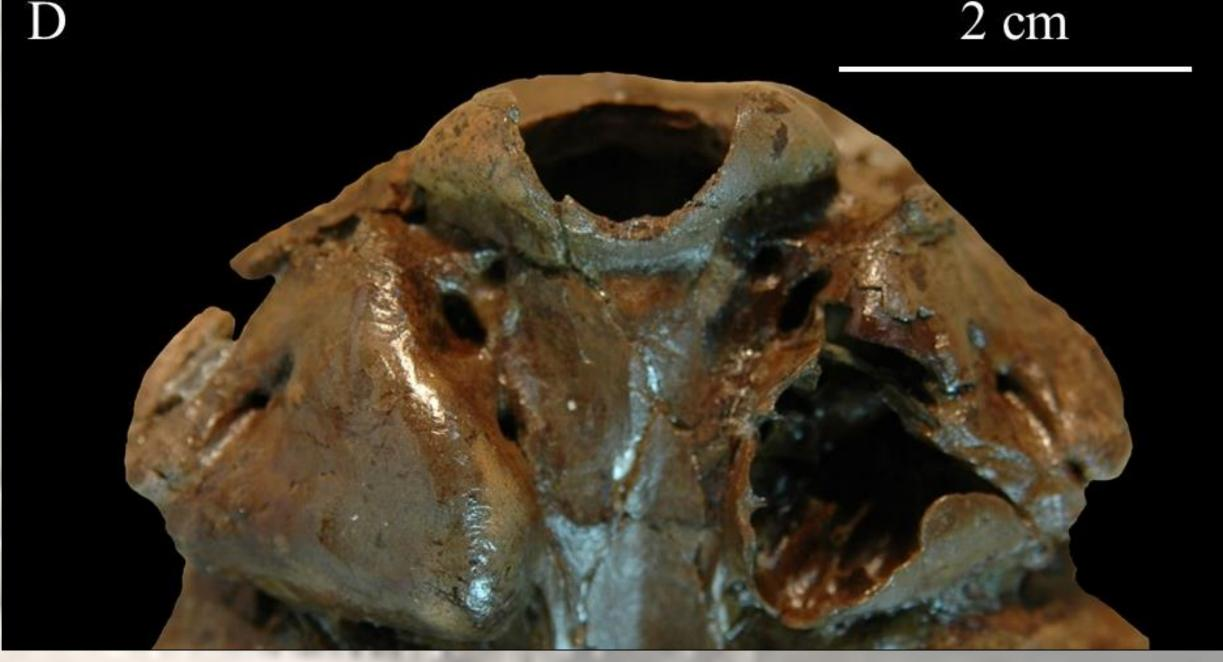


Figure 2. Dorsal view of three partial skulls (ETMNH 10880, 8270, 6742 from left to right) of Arctomeles dimolodontus (A). Occlusal view of right dentary (ETMNH 8270) of A. dimolodontus (B). Occlusal view of left maxillary (ETMNH 6742) of A. dimolodontus (C). Ventral view of basicranium (ETMNH 6742) of A. dimolodontus (D).

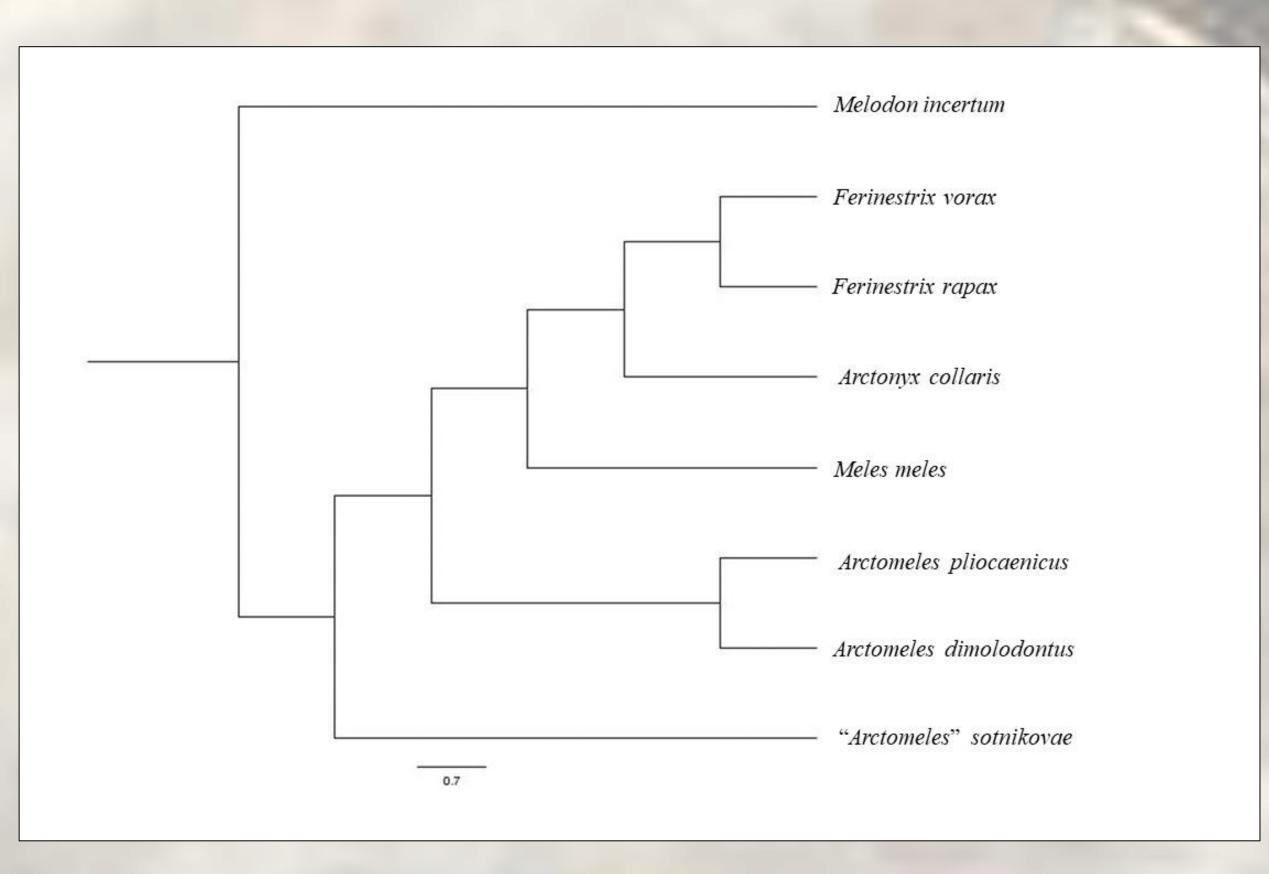


Figure 3. Most parsimonious tree based on 34 craniodental characters across 8 Melinae taxa (see Table 1).

Affinity of Arctomeles dimolodontus and other Old-World Badgers (Melinae: Mustelidae: Carnivora)

Results

PAUP retained a single most parsimonious tree (Figure 3), after analyzing over 10,395 possible phylogenies, with a tree length of 59, consistency index (CI) of 0.7288 (0.6923 excluding uninformative characters), homoplasy index (HI) of 0.2712 (0.3077 excluding uninformative characters), retention index (RI) of 0.6444, and the rescaled consistency index of 0.4697. Five characters, based on the presence of a stylar shelf on the premolars, proved to be parsimony uninformative: all taxa examined retain the basal state. The Bootstrap analyses on 1000 replicates resulted in a 50% majority consensus tree (Figure 3). The consensus tree yielded a polytomy among *M. meles*, the Arctomeles clade, and the Arctonyx-Ferinestrix clade with a bootstrap value of 57. The Arctomeles clade yielded a bootstrap value of 61. The Arctonyx-Ferinestrix clade yielded a bootstrap value of 69, and the Ferinestrix clade yielded a bootstrap value of 88.

Table 1. Character Matrix

Character	1	2	3	4	5	6	7	8	9	10	11	12	13	14	15	16	17	18	19	20	21	22	23	24	25	26	27	28	29	30	31	32	33	34
Meles meles	0	0	0	0	0	1	1	0	0	0	0	1	0	0	1	0	1	0	1	1	1	0	1	1	0	0	1	0	0	0	0	1	1	1
Arctonyx															Q.																			
collaris	2	1	2	1	0	2	2	0	0	0	0	1	0	0	1	0	0	0	2	1	1	0	1	1	0	1	2	1	1	1	2	0	0	1
Arctomeles	0	0		0	4	0	0	4	0		0	0	0	0	•	1	0	0		-	-	0	4	1	0		4	0	0	0		4	4	1
dimolodontus	0	0	1	0	1	0	0	1	0	1	0	0	0	0	2	1	0	0	1	1	1	0	1	1	0	1	1	0	0	0	I	1	I	1
Arctomeles sotnikovae	?	?	?	?	?	?	?	?	?	?	?	?	?	?	?	?	?	?	1	0	1	?	?	?	?	0	1	?	?	?	?	?	?	0
	•	•	•	•	•	·	·	•	•	•	•	•	•	•	-	•	·	Ŀ.	1	U	-	•	•	•	•	U	1	•	•	•	•	•	•	U
Arctomeles pliocaenicus	?	?	?	?	?	?	?	0	0	0	0	0	0	0	?	0	0	0	1	1	1	0	1	1	0	1	1	0	0	0	1	?	?	1
Ferinestrix																																		
rapax	1	0	1	2	1	2	2	0	0	0	0	1	0	0	1	1	1	0	1	0	0	1	0	0	1	0	3	2	2	2	3	1	0	0
Ferinestrix																																		
vorax	?	?	?	2	1	?	?	?	?	?	?	?	?	?	?	?	1	0	?	?	?	1	0	0	1	?	?	2	2	2	3	1	0	?
Melodon																																		
incertum	?	?	0	0	0	?	?	0	0	0	0	0	0	0	0	0	0	0	0	0	0	0	0	0	0	0	0	0	0	0	0	0	0	0
Note: "?" desig	rnat	es c	hara	acte	rs th	nat d	canr	ot ł	be s	core	ed																							

nes characters mai camper de score

Discussion

Character states do not follow a linear trend in derived characters. For instance, tooth crowding appears to go in two different evolutionary directions among the observed stem melines relative to the basal condition: more crowded and less crowded. Future cladistic analyses will include additional and refined characters of the basicranium (Figure 2). Cladistical results presented here suggest that Ferinestrix is nested within the crown group Melinae, rather than the stem group as previously suggested by Wolsan and Sotnikova (2013). Moreover, our analysis (Figure 3) presents the sister taxon of *Ferinestrix* as *Arctonyx*. According to Koepfli et al. (2008), molecular evidence suggests the divergence of Arctonyx and Meles around 4.4 Ma to 3.6 Ma. Fossils show that Ferinestrix existed from at least 3.6 Ma to 3.1 Ma (Bjork 1970; Wolsan and Sotnikova, 2013), supporting the divergence of *Ferinestrix* after *Meles* and *Arctonyx* as proposed by Koepfli et al. (2008). Results here also suggests that "Arctomeles" sotnikovae does not group within the monophyletic clade formed by A. dimolodontus and A. pliocaenicus. Wallace and Wang (2004) also suggest that "A." sotnikovae does not belong within the genus Arctomeles, but instead appears closer to the genus Melodon. Conversely, our phylogeny suggests that "A." sotnikovae is a closely related, but separate, lineage from *Melodon*. If true, the taxon may represent a new genus.

Madurell-Malapeira et al. (2009) proposed that Arctomeles, Arctonyx, and Meles evolved from a "Meles" stock, yet our results suggest an earlier divergence of Arctomeles than Meles. Therefore, we propose that the ancestral stock of crown Melinae is more closely related to Arctomeles than Meles. Furthermore, the dental morphology within stem Melinae is relatively conservative with a generalized diet, although exceptions exist in the derived forms with specialized diets such as Arctonyx and Ferinestrix. This conservative dental morphology reflects the broad ecology of non-specialist melines. Arctonyx is an exclusively Old-World lineage, so it is likely that the Arctonyx-Ferinestrix clade had an Old-World origin, after which Ferinestrix migrated into North America and Arctonyx remained in the Old World.

Conclusions

- *Ferinestrix* is nested within crown Melinae, rather than as a basal member.

- outside the higher clades suggesting a unique classification.

Acknowledgements

We thank the ETSU Department of Geosciences and the Don Sundquist Center of Excellence in Paleontology for funding and access to modern collections for this research. We also thank all the faculty, staff, and volunteers at the Gray Fossil Site for access to fossil collections, their hard work excavating, preparing, and housing fossils, and their many contributions to paleontology.

References

Bjork, P. R. 1970. The Carnivora of the Hagerman local fauna (late Pliocene) of southwestern Idaho. Transactions of the American Philosophical Society, New Series 60:1-54.

Koepfli, K.-P., K. A. Deere, G. J. Slater, C. Begg, K. Begg, L. Grassman, M. Lucherini, G. Veron, and R. K. Wayne. 2008. Multigene phylogeny of the Mustelidae: Resolving relationships, tempo and biogeographic history of a mammalian adaptive radiation. BMC Biology, 6:10. <u>https://doi.org/10.1186/1741-7007-6-10</u> Law, C. J., G. J. Slater, and R. S. Mehta. 2018. Lineage diversity and size disparity in Musteloidea: Testing patterns of adaptive radiation using molecular and fossilbased methods. Systematic Biology, 67:127–144. https://doi.org/10.1093/sysbio/syx04/ Madurell-Malapeira, J., A. Santos-Cubedo, and J. Marmi. 2009. Oldest European occurence of Meles (Mustelidae, Carnivora) from the Middle Pliocene (MN16) of Almenara-Casablanca-4 karstic site (Castellón, Spain). Journal of Vertebrate Paleontology, 29:961–965. Owen, P. R. 2006. Description of a new late Miocene American badger (Taxidiinae) utilizing high-resolution x-ray computed tomography. Palaeontology, 49:999-1011. https://doi.org/10.1111/j.1475-4983.2006.00590.x Roshchin, A. D. 1949. Novyi rod iskopaemogo zhivotnogo semei stva Mustelidae iz pliotsena Odessy. Trudy Odesskogo Gosudarstvennogo Universiteta 7: 97–107. Samuels, J. X., and J. Schap. 2021. Early Pliocene leporids from the Gray Fossil Site of Tennessee. The Eastern Paleontologist, 8:1-23. Sato, J. J. 2016. The systematics and taxonomy of the world's badger species – A review. Badgers: systematics, biology, conservation and research techniques, 1-30. Schubert, B. W., & Mead, J. I. 2011. Gray Fossil Site: 10 Years of Research. West Press. Stach, J. 1951. Arctomeles pliocaenicus nowy rodzaj I gatunek z podrodziny borsukowatych. Acta Geologica Polonica, 2:129–158. Tedford, R. H., and C. R. Harington. 2003. An Arctic mammal fauna from the Early Pliocene of North America. Nature, 425:388–390. https://doi.org/10.1038/nature01892

Beijing: Institut de Géobiologie, 3–36.

Faculté des Sciences de Lyon 37: 1–26.

https://doi.org/10.1038/nature02819

Wolsan, M., and M. Sotnikova. 2013. Systematics, evolution, and biogeography of the Pliocene stem meline badger *Ferinestrix* (Carnivora: Mustelidae). Zoological Journal of the Linnean Society, 167:208–226. https://doi.org/10.1111/j.1096-3642.2012.00868.x Zdansky, O. 1924. Jungtertiäre Carnivoren Chinas. Palaeontologia Sinica, Series C 2:1–155.

• Arctonyx and Ferinestrix are sister taxa; likely because of their highly specialized dentition.

• Based on these findings, the ancestral stock of crown Melinae is more closely related to Arctomeles, than Meles.

• Generic reassignment of "Arctomeles" sotnikovae, proposed by Wallace and Wang (2004), is supported. Moreover, "A." sotnikovae falls

Teilhard de Chardin, P. 1945. Les formes fossiles. In: Teilhard de Chardin P, Leroy P. Les Mustélidés de Chine. Publications de l'Institut de Géobiologie, No. 12.

Viret, J. 1939. Monographie paléontologique de la faune de Vertébrés des sables de Montpellier. III. Carnivora fissipedia. Travaux du Laboratoire de Géologie de la

Wallace, S. C., & Wang, X. 2004. Two new carnivores from an unusual late Tertiary forest biota in eastern North America. Nature, 431, 556–559.