



University of Groningen

To preserve the family or not to preserve the family; that's the question

Vischer, Anne-Fleur; Grietens, Hans; Knorth, Erik J.; Post, Wendy J.

IMPORTANT NOTE: You are advised to consult the publisher's version (publisher's PDF) if you wish to cite from it. Please check the document version below.

Publication date: 2016

Link to publication in University of Groningen/UMCG research database

Citation for published version (APA):

Vischer, A-F., Grietens, H., Knorth, E. J., & Post, W. J. (2016). To preserve the family or not to preserve the family; that's the question. Paper presented at EUSARF 2016, Oviedo, Spain.

Other than for strictly personal use, it is not permitted to download or to forward/distribute the text or part of it without the consent of the author(s) and/or copyright holder(s), unless the work is under an open content license (like Creative Commons).

The publication may also be distributed here under the terms of Article 25fa of the Dutch Copyright Act, indicated by the "Taverne" license. More information can be found on the University of Groningen website: https://www.rug.nl/library/open-access/self-archiving-pure/taverneamendment.

If you believe that this document breaches copyright please contact us providing details, and we will remove access to the work immediately and investigate your claim.


Downloaded from the University of Groningen/UMCG research database (Pure): http://www.rug.nl/research/portal. For technical reasons the number of authors shown on this cover page is limited to 10 maximum.

Download date: 12-10-2022

To preserve the family, or not to preserve the family: That is the question.

Anne-Fleur Vischer a.vischer@rug.nl

Hans Grietens Erik J. Knorth Wendy J. Post



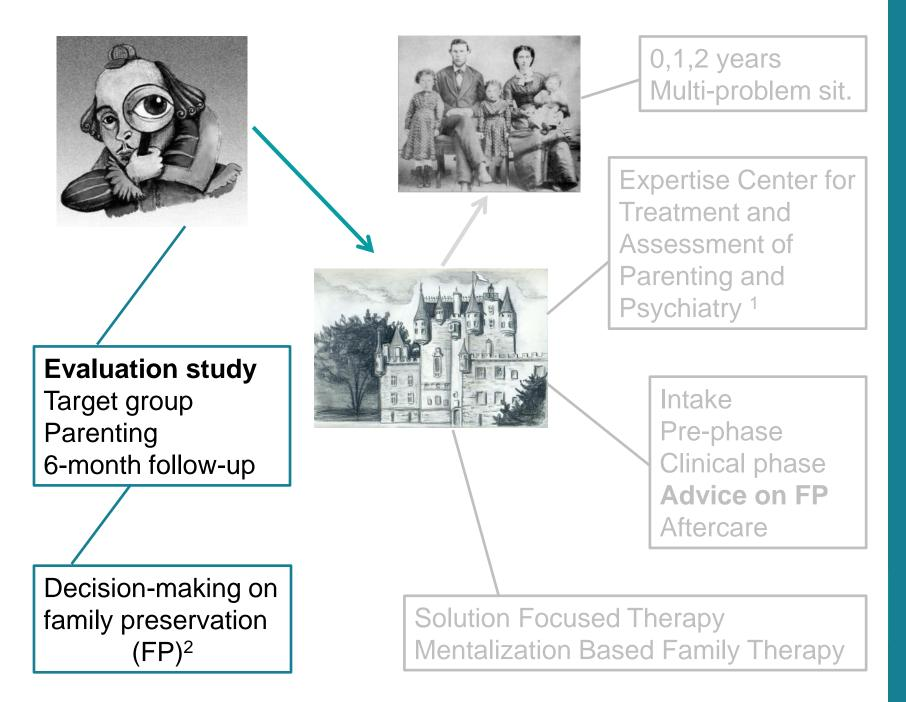



0,1,2 years Multi-problem sit.

Expertise Center for Treatment and Assessment of Parenting and Psychiatry ¹

Intake
Pre-phase
Clinical phase
Advice on FP
Aftercare

Solution Focused Therapy Mentalization Based Family Therapy










Admission → **Intake** → **Intervention**




May'13 - Oct '14 File complete N=70

Admission form Psych. reports Evaluations Intake report

Coding system³ >100 variables
3 coders

The same or not the same: that is the question⁴



Family preservation (FP)

N = 30

No family preservation (NFP)

N = 27

FP NFP










FAMILY LEVEL			FP =30)	NFP (n=27)	
		n	%	n	%
Problem area					
	Parenting abilities	30	100	27	100
	Parent-child interaction	14	46.7	12	44.4
\longrightarrow	Partner relation	27	90.0	20	74.1*
	Housing	28	93.3	23	85.2
	Financial	25	83.3	22	81.5
\longrightarrow	Social network	29	96.7	23	85.2*
	Professional network	19	63.3	20	74.1
	Pregnancy	21	70.0	20	74.1
	# Problem areas family level	M 6.57	SD 1.19	M 6.48	SD 1.64
Type of service use					
	Parenting	30	100	27	100
\longrightarrow	Psychological (incl. addiction)	26	86.7	19	70.4*
	Practical	29	96.7	27	100
	Crisis	13	43.3	13	48.1
\longrightarrow	Probation	11	36.7	3	11.1***
	# Types of service use	M 3.63	SD .92	M 3.30	SD .72 ^a
Parent characteristics		30		27	
\rightarrow	Age first becoming parent n=27, n=24	M 21.76	SD 5.28	M 25.44	SD 5.34 ^b
	# psychological problems	M 1.92	SD .90	M 2.20	SD .91
	# problem areas	M 4.13	SD 1.30	M 4.43	SD 1.21
	# types trauma childhood	M 1.98	SD 1.10	M 1.40	SD .76
	# Problem areas all family members	M 16.30	SD 3.09	M 16.44	SD 4.37

PARENT LEVEL		Mothers				Fathers			
			FP		NFP		FP		NFP
		(n	ı=25)		(n=28)		n=23)	(1	n=21)
		n	%	n	%	n	%	n	%
Problem areas									
Physical		10	34.5	8	30.8	6	26.1	9	42.9
Incarceration		1	3.4			10	43.5	6	28.6
Services		15	51.7	20	76.9**	10	43.5	13	61.9
Trauma		17	58.6	17	65.4	11	47.8	10	47.6
Substance abuse	9	12	41.4	6	23.1	15	65.2	11	52.4
Intellectual disal	bility	11	37.9	17	65.4**	10	43.5	13	61.9
DSM classification	on	20	69.0	20	76.9	12	52.2	14	66.7
	Clear	5	17.2	6	23.1	5	21.7	3	14.3
	Unclear	18	62.1	16	61.5	9	39.1	12	57.1
Psychological		28	96.6	26	100.0	22	95.7	20	95.2
	Insight problems	13	44.8	15	57.7	9	39.1	13	61.9
\longrightarrow	Emotion regulation	18	62.1	17	65.4	18	78.3	11	52.4*
\longrightarrow	Int. problems	19	65.5	22	84.6*	12	52.2	13	61.9
	Mood swings	7	24.1	8	30.8			1	4.8
Adverse childhood exp.		27	93.1	23	88.5	18	78.3	14	66.7
	Abuse and/or neglect	17	58.6	10	38.5	4	17.4	4	19.0
	Abuse	10	34.5	7	26.9	1	4.3		
\rightarrow	Neglect	15	51.7	4	15.4**	4	17.4	4	19.0
	Problems rel. to parents	12	41.1	8	30.8	6	26.1	3	14.3
	Problems rel. to self	24	82.8	22	84.6	18	78.3	13	61.9

CHILD LEVEL		FP ()			NFP	
		(n	= 30)		(n=23)	
		n	%	n	%	
Placement at admission						
With parents		8	26.7	5	21.7	
With parents	under superv.	5	16.7	3	13.0	
Without bio. Parents		17	56.7	15	65.2	
# placements caretaker n=27,23		M .74	SD .90	M .96	SD 1.39	
# placing living arrang.n=22,21	M 1.18	SD 1.14	M 1.38	SD2.22		
Problem areas (at least one)		29	96.7	21	91.3	
Emotion		17	56.7	5	21.7***	
Behavior		10	33.3	10	43.5	
Cognition		2	6.7	3	13.0	
Physical		24	80.0	17	73.9	
Adverse/traur	natic exp.	25	83.3	19	82.6	
	Witness of domestic violence	13	43.3	8	34.8	
	Physical neglect	14	46.7	11	47.8	
	Emotional neglect	16	53.3	10	43.5	
\longrightarrow	Physical abuse	9	30.0	2	8.7**	
	Emotional abuse	3	10.0	2	8.7	
	Violence during pregnancy	6	20.0	4	17.4	
	Child-abuse, type unknown			2	8.7	
	Child abuse, presumed	2	6.7			
	Other traumatic event(s)	6	20.0	7	30.4	
	# types of child abuse	M 2.27	SD 1.68	M 1.96	SD 1.36	
# problem areas		M 2.6	SD 1.07	M 2.35	SD 1.43	

FP families > partner-relation, social network

FP mothers <
services,
intellectual
disability, intern.
problems



FP families > partner-relation, social network

FP mothers <
services,
intellectual
disability, intern.
problems



FP parents
younger
when
becoming
parent

FP mothers > negect in childhood

FP families > partner-relation, social network

FP mothers <
services,
intellectual
disability, intern.
problems

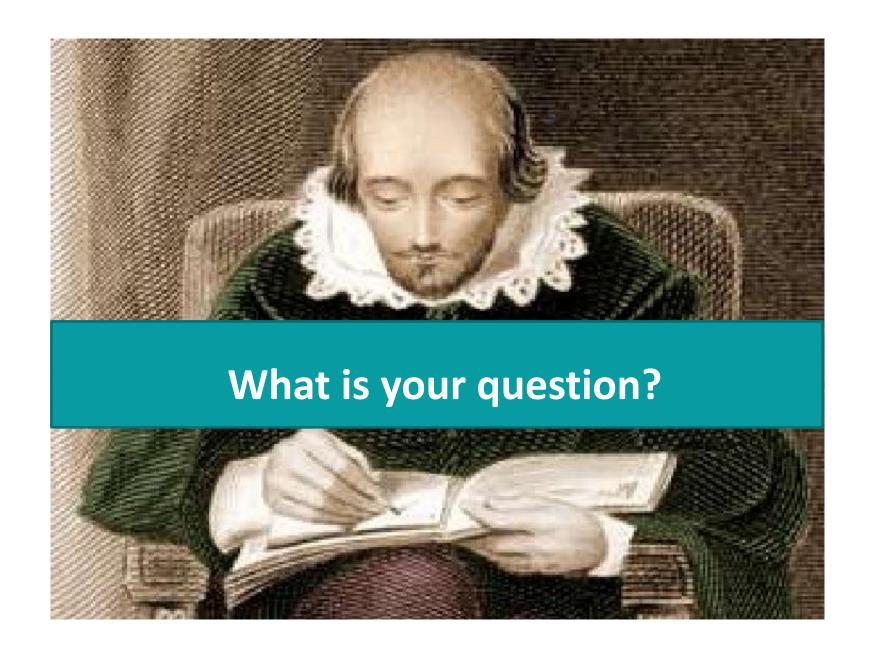
FP families > service use: psychological, probation



FP parents
younger
when
becoming
parent

FP children > emotional problems, physical abuse

FP mothers > negect in childhood



References

- ¹ Vischer, A.W.K., Grietens, H., Knorth, E.J., & Mulder, H. (2016). Assessing parenting in the context of reunification of infants and toddlers and their families: How to face the challenges? Manuscript accepted for publication in Infant Mental Health Journal.
- ² Baumann, D.J., Fluke, J.D., Dalgleish, L., & Kern, H. (2013). The decision making ecology. In A. Shlonsky, & R. Benbenishty (eds.), From evidence to outcomes in child welfare: An international reader (pp. 24-40). New York, NY: Oxford University Press.
- ³ Konijn, C., Bruinsma, W., Lekkerkerker, L., De Wilde, E. J., & Eijgenraam, K. (2009). Ontwikkeling en onderzoek naar het Classificatiesysteem Aard Problematiek Jeugdzorg (CAP-J) [Development and evaluation of a taxonomy to classify types of problems in youth care]. Utrecht, the Netherlands: Nederlands Jeugdinstituut.
- Reith, W., Hofman, R., Stams, G.J.J.M., & Van Yperen, T.A. (2008). Hulpverleningsdoelen categoriseren met de Doelenboom. Ontwikkeling van een categorieënsysteem voor hulpverleningsdoelen in een jeugdzorginstelling [Categorizing treatment goals with the Goaltree. Development of a taxonomy for treatment goals in a youth care organisation]. Kind en Adolescent, 29(4), 221-234.
- ⁴ Trentacosta, C. J., Hyde, L. W., Shaw, D. S., Dishion, T. J., Gardner, F., & Wilson, M. (2008). The relations among cumulative risk, parenting, and behavior problems during early childhood. *Journal of Child Psychology and Psychiatry, 49,* 1211-1219.