



#### University of Groningen

#### Phenology

Visser, Marcel

Published in:

Frontiers 2022: Noise, Blazes and Mismatches

IMPORTANT NOTE: You are advised to consult the publisher's version (publisher's PDF) if you wish to cite from it. Please check the document version below.

Document Version Publisher's PDF, also known as Version of record

Publication date: 2022

Link to publication in University of Groningen/UMCG research database

Citation for published version (APA):
Visser, M. (2022). Phenology: Climate change is shifting the rhythm of nature. In P. Sarasas (Ed.),
Frontiers 2022: Noise, Blazes and Mismatches: Emerging Issues of Environmental Concern (Vol. 4, pp. 41-58). (United Nations Environment Programme Frontiers Reports; Vol. 4). United Nations Environment Prógramme (UNEP).

Copyright

Other than for strictly personal use, it is not permitted to download or to forward/distribute the text or part of it without the consent of the author(s) and/or copyright holder(s), unless the work is under an open content license (like Creative Commons).

The publication may also be distributed here under the terms of Article 25fa of the Dutch Copyright Act, indicated by the "Taverne" license. More information can be found on the University of Groningen website: https://www.rug.nl/library/open-access/self-archiving-pure/taverneamendment.

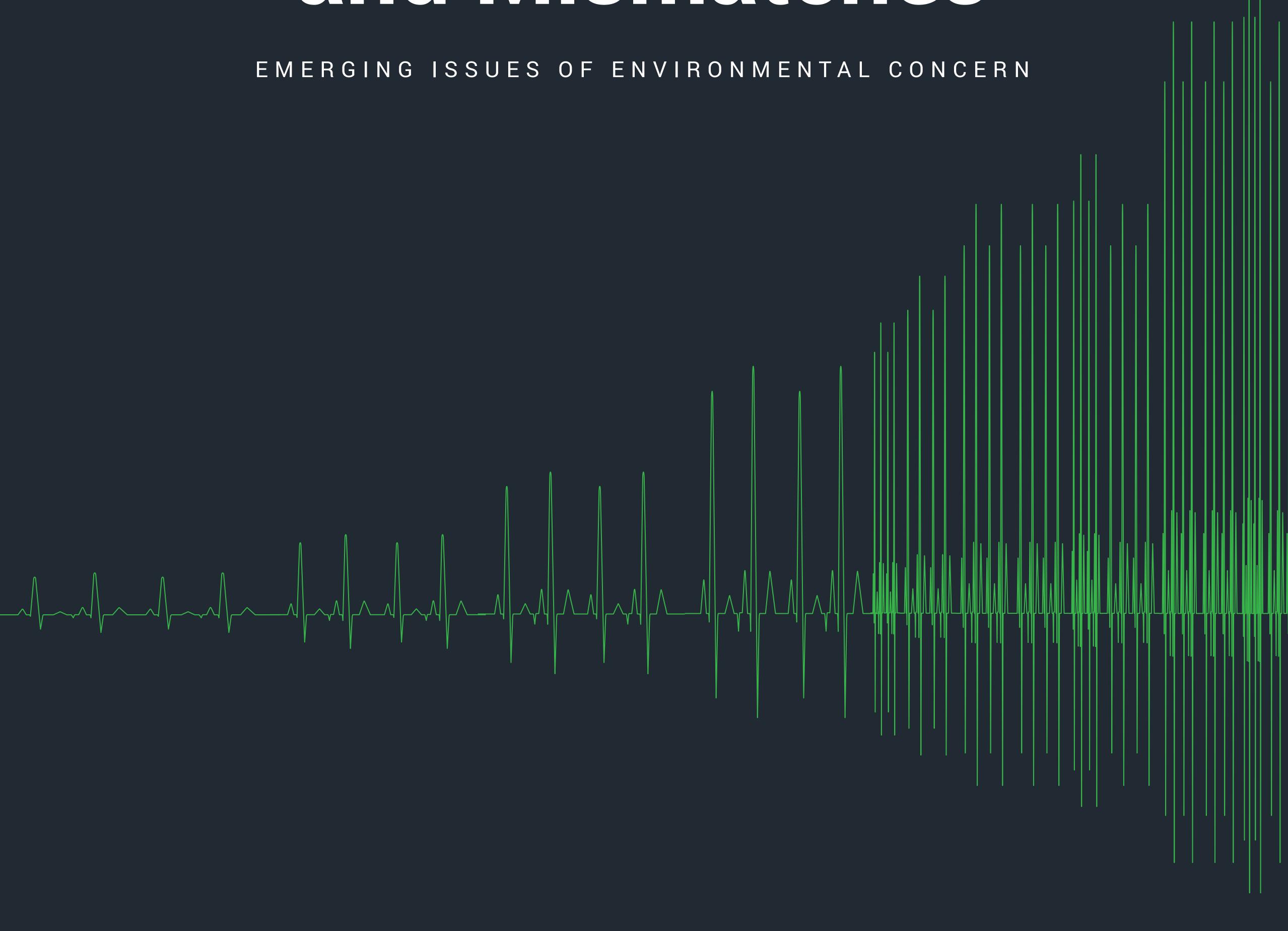
Take-down policy

If you believe that this document breaches copyright please contact us providing details, and we will remove access to the work immediately and investigate your claim.

Downloaded from the University of Groningen/UMCG research database (Pure): http://www.rug.nl/research/portal. For technical reasons the number of authors shown on this cover page is limited to 10 maximum.

Download date: 20-11-2022

# Noise, Blazes and Mismatches





#### Frontiers 2022

#### © 2022 United Nations Environment Programme

ISBN: 978-92-807-3917-6 Job number: DEW/2415/NA

This publication may be reproduced in whole or in part and in any form for educational or non-profit services without special permission from the copyright holder, provided acknowledgement of the source is made. The United Nations Environment Programme would appreciate receiving a copy of any publication that uses this publication as a source.

No use of this publication may be made for resale or any other commercial purpose whatsoever without prior permission in writing from the Secretariat of the United Nations. Applications for such permission, with a statement of the purpose and extent of the reproduction, should be addressed to the Director, Communication Division, United Nations Environment Programme, P. O. Box 30552, Nairobi 00100, Kenya.

#### **Disclaimers**

The designations employed and the presentation of the material in this publication do not imply the expression of any opinion whatsoever on the part of the Secretariat of the United Nations concerning the legal status of any country, territory or city or area or of its authorities, or concerning the delimitation of its frontiers or boundaries.

Some illustrations or graphics appearing in this publication may have been adapted from content published by third parties to illustrate the authors' own interpretations of the key messages emerging from such third-party illustrations or graphics. In such cases, the material in this publication does not imply the expression of any opinion whatsoever on the part of United Nations Environment Programme concerning the source materials used as a basis for such graphics or illustrations.

Mention of a commercial company or product in this document does not imply endorsement by the United Nations Environment Programme or the authors. The use of information from this document for publicity or advertising is not permitted. Trademark names and symbols are used in an editorial fashion with no intention on infringement of trademark or copyright laws.

The views expressed in this publication are those of the authors and do not necessarily reflect the views of the United Nations Environment Programme. We regret any errors or omissions that may have been unwittingly made.

#### © Maps, photos and illustrations as specified

#### Suggested citation

United Nations Environment Programme (2022). Frontiers 2022: Noise, Blazes and Mismatches - Emerging Issues of Environmental Concern. Nairobi.

#### **Production**

United Nations Environment Programme. https://www.unep.org/frontiers

# Frontiers 2022

EMERGING ISSUES OF ENVIRONMENTAL CONCERN

# Contents

This report is designed to be read on screens. Some pages may not print with a legible font size on a standard A4.

# 1.Listening to cities

From noisy environments to positive soundscapes


# **2**.

# Wildfires under climate change

A burning issue

# 3. Phenology

Climate change is shifting the rhythm of nature



1. Surround sound: our acoustic environment	8
2. Sound effects	9
3. Turning down the volume	11
4. Healthy decisions for positive soundscapes	12
References	13



1. Waves of extreme wildfires	24
2. Human influences on wildfires	26
3. Changing climate, changing fire weather	28
4. Wildfire management improvements in the face of further climate changes	30
References	31



1. Timing is everything for ecosystem harmony	42
2. Disruption in ecosystem harmony	43
3. Evolving toward new synchronies	45
4. Bridges to new harmonies	46
References	47

# Foreword

Humanity has altered the planet in many detrimental ways, from the warming of our climate to the ever-diminishing wildernesses on land and in the sea. But in such a complex system as the Earth, science must always keep searching – for both solutions to problems already identified and new threats coming our way.

UNEP's Frontiers Report does this by identifying and exploring areas of emerging or ongoing environmental concern. The 2022 edition delves into three issues: noise pollution in cities, the growing threat of wildfires and shifts in seasonal events – such as flowering, migration and hibernation, an area of study known as phenology.

As cities grow, noise pollution is identified as a top environmental risk. High levels of noise impair human health and well-being – by disrupting sleep or drowning out the beneficial and positive acoustic communications of many animal species that live in these areas. But solutions are at hand, from electrified transport to green spaces – which must all be included in city planning with a view to reducing noise pollution.

Meanwhile, recent years have seen devastating wildfires across the world, from Australia to Peru. The trends towards more dangerous fire-weather conditions are likely to increase, due to rising concentrations of atmospheric greenhouse gases and the attendant escalation of wildfire risk factors. The next decade will be critical in building greater resilience and adaptive capacity to wildfires – including on the wildland-urban interface. In particular, further research should address vulnerable groups' exposure to hazards before, during and after extreme wildfires and action taken to increase efforts to prevent and prepare for wildfires.

Although wildfires are a striking impact of climate change, phenological shifts are equally worrying. Plants and animals often use temperature, the arrival of rains and daylength as cues for the next stage in a seasonal cycle. Yet climate change is accelerating too quickly for many plant and animal species to adapt, causing disruption to the functioning of ecosystems. Rehabilitating habitats, building wildlife corridors to enhance habitat connectivity, shifting boundaries of protected areas and conserving biodiversity in productive landscapes can help as immediate interventions. However, without strong efforts to reduce greenhouse gas emissions, these conservation measures will only delay the collapse of essential ecosystem services.

This report helps us understand that learning from ecosytems and how to live within them in harmony are objectives that we all need to adopt. We cannot have a healthy society without a healthy environment. And we need good science to inform responsible policies that back a healthy environment, which the Frontiers Report provides.



**Inger Andersen Executive Director** United Nations Environment Programme

# Acknowledgements

#### **Listening to cities: From noisy environments** to positive soundscapes

#### **Author**

Francesco Aletta, Bartlett School of Environment, Energy and Resources, University College London, London, United Kingdom

#### Reviewers

**Angel Dzhambov**, Faculty of Public Health, Medical University of Plovdiv, Plovdiv, Bulgaria

Cecelia Anderson, United Nations Human Settlement Programme (UN-Habitat), Nairobi, Kenya

Dominique Potvin, Faculty of Science, Health, Education and Engineering, University of the Sunshine Coast, Moreton Bay, Australia

Guillermo Rey-Gozalo, Department of Applied Physics, University of Extremadura, Badajoz, Spain

Hui Ma, School of Architecture, Tianjin University, Tianjin, China

Jin Yong Jeon, Department of Architectural Engineering, Hanyang University, Seoul, Republic of Korea

Jose Chong, UN-Habitat, Nairobi, Kenya

Paulo Henrique Trombetta Zannin, Department of Mechanical Engineering, Federal University of Paraná, Paraná, Brazil

Sohel Rana, UN-Habitat, Nairobi, Kenya

#### Wildfires under climate change: A burning issue

#### **Authors**

Andrew Dowdy, University of Melbourne, Melbourne, Australia

Luke Purcell, AFAC National Resource Sharing Centre, Melbourne, Australia

Sarah Boulter, Griffith University, Brisbane, Australia Livia Carvalho Moura, Institute for Society, Population and Nature, Brasilia, Brazil

#### Reviewers

Cristina Del Rocio Montiel-Molina, Department of Geography, Complutense University of Madrid, Madrid, Spain

Juan Pablo Argañaraz, Gulich Institute (CONAE-UNC), CONICET, Córdoba, Argentina

Matthew P. Thompson, Rocky Mountain Research Station, U.S. Forest Service, Colorado, USA Sheldon Strydom, Department of Geography and Environmental Sciences, School of Geo and Spatial Science, North-West University, Mafikeng, South Africa

#### Phenology: Climate change is shifting the rhythm of nature

#### **Author**

Marcel E. Visser, Department of Animal Ecology, Netherlands Institute of Ecology (NIOO-KNAW), Wageningen, The Netherlands

#### Reviewers

Elsa Cleland, Division of Biological Sciences, University of California San Diego, USA

Gary Tabor, Center for Large Landscape Conservation, Montana, USA

Geetha Ramaswami, Nature Conservation Foundation, Bangalore, India

Jan van Gils, Royal Netherlands Institute for Sea Research, 't Horntje, The Netherlands

Kelly Ortega-Cisneros, Department of Biological Sciences, University of Cape Town, South Africa **Leonor Patricia Cerdeira Morellato,** Department of Botany, São Paulo State University, São Paulo, Brazil Rebecca Asch, Department of Biology, East Carolina University, USA

Shoko Sakai, Center for Ecological Research, Kyoto University, Japan

Yann Vitasse, Swiss Federal Research Institute WSL, Birmensdorf, Switzerland

#### **UNEP Reviewers**

Andrea Hinwood, Dianna Kopansky, Edoardo Zandri, Jian Liu, Maarten Kappelle and Susan Mutebi-Richards, UNEP, Nairobi, Kenya

#### **Special thanks are extended to**

Yasuyuki Aono, Osaka Prefecture University, Japan; Tatiana Bogdanova, Global Forest Watch, USA; Katherine Culbertson, University of California, Berkeley, USA; Alexandra Horton, United Kingdom; Frederik Baumgarten, Swiss Federal Research Institute, Switzerland, Angeline Djampou, Audrey Ringler, Brigitte Ohanga, Caroline Mureithi, Conor Purcell, Daniel Cooney, Jane Muriithi, Josephine Wambua, Kaisa Uusimaa, Katie Elles, Keishamaza Rukikaire, Magda Biesiada, Maria Vittoria Galassi, Miranda Grant, Moses Osani, Nada Matta, Nandita Surendran, Neha Sud, Nicolien Schoneveld-de Lange, Pauline Mugo, Pooja Munshi, Reagan Sirengo, Richard Waiguchu, Salome Chamanje, Samuel Opiyo, Sharif Shawky, Sofia Mendez, Tito Kimathi, Tal Harris, Virginia Gitari, Wambui Ndungu, Yawo Konko and Yunting Duan, UNEP, Nairobi, Kenya

#### **Production team**

Production heads: Edoardo Zandri and Maarten Kappelle, UNEP, Nairobi, Kenya Chief editor: Pinya Sarasas, UNEP, Nairobi, Kenya Technical support: Allan Lelei and Rachel Kosse, UNEP, Nairobi, Kenya

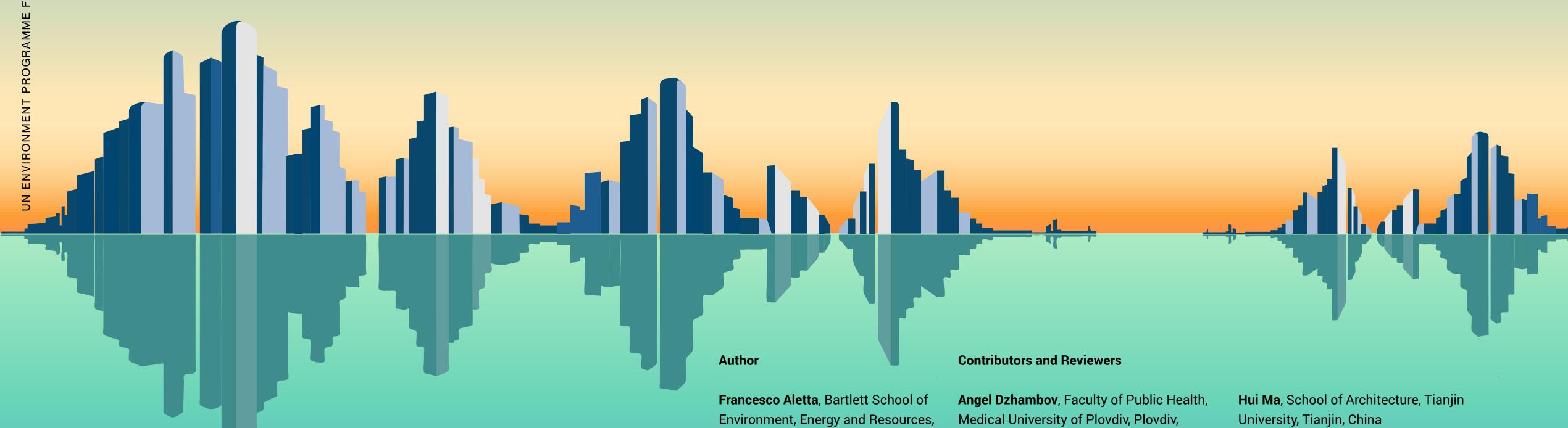
#### Illustrations, design and layout

Carlos Reyes, Reyes Work, Barcelona, Spain

Science editor: Catherine McMullen, Canada

# Listening to cities

#### From noisy environments to positive soundscapes



University College London, London, **United Kingdom** 

Bulgaria

Cecelia Anderson, United Nations Human Settlements Programme (UN-Habitat), Nairobi, Kenya

Dominique Potvin, Faculty of Science, Health, Education and Engineering, University of the Sunshine Coast, Moreton Bay, Australia

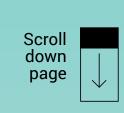
Guillermo Rey-Gozalo, Department of Applied Physics, University of Extremadura, Badajoz, Spain

Jin Yong Jeon, Department of Architectural Engineering, Hanyang University, Seoul, Republic of Korea

Jose Chong, UN-Habitat, Nairobi, Kenya Paulo Henrique Trombetta Zannin,

Department of Mechanical Engineering, Federal University of Paraná, Paraná, Brazil Sohel Rana, UN-Habitat, Nairobi, Kenya

# Surround sound: our acoustic environment





# What is a soundscape?

The International Organization for Standardization (ISO) defines a soundscape as "[the] acoustic environment as perceived or experienced and/or understood by a person or people, in context". 10 In other words, soundscape encompasses the way people perceive, experience and respond to the full range of sounds in a place at a given time. 11 As an emerging discipline, soundscape studies try to look at the issue of urban acoustic environments more holistically, taking a listener-centred perspective. 12 The soundscape approach tends to focus on context, on wanted rather than unwanted sounds, and on individual preference rather than discomfort. 13

Sounds are complex physical phenomena originating in the vibration from a source that propagates energy into a medium as an acoustic wave. Sounds happen continuously and are everywhere: there is no such thing as 'silence' on the planet. As physical phenomena, sounds are neither positive nor negative. They acquire meaning and produce an effect only when considered from the perspective of a listener. When sounds are unwanted, they become noise. When noises are too loud and persist too long, they become noise pollution.

Today, noise pollution is a major environmental problem, cited as a top environmental risk to health across all age and social groups and an addition to the public health burden. Prolonged exposure to high levels of noise impairs human health and well-being, which is a growing concern for both the public and policymakers.¹ Across the European Union, at least 20 per cent of citizens are currently exposed to road traffic noise levels that are considered harmful to health. This estimate is an average, with urban areas showing a far higher percentage.² Noise pollution comes from conventional sources, such as roads, railways, airports, and industry; however, high noise levels may also come from domestic or leisure activities. Traffic and other urban noises affect not only human well-being, but also disturb and endanger the survival of species crucial to the urban environment.³

Decibels (dB) are the units of measure for indicating the intensity or loudness of a sound that help predict thresholds when a noise starts to annoy people or when sleep disturbance emerges. While the loudness of noise is important, the frequency, in terms of high or low pitch, and temporal patterns of sound also determine the physical and psychological effects it has on the listener.<sup>4</sup>

Physically, proximity to very loud abrupt sounds, such as a gunshot over 140 dB, could rupture the ear's tympanic membrane, causing immediate hearing loss. Listening to music with earphones at the maximum volume – ranging between 90 and 100 dB at the eardrum – could start to cause hearing damage after only 15 minutes per day. Regular exposure to over 85 dB for an 8-hour day or longer can cause permanent hearing damage. Long-term exposures, even at relatively lower noise levels that are common in urban areas, can also damage both physical and mental health.

Sound quality cannot be judged only by its physical properties, however. The definition of noise as unwanted sound implies a psychological concept.<sup>6</sup> While it is necessary to reduce noise levels when they are physically harmful to people, it may not be a sufficiently broad evaluation. It is becoming more relevant to consider soundscapes that contribute to people's physical as well as psychological well-being, especially in the urban environment.<sup>7</sup>

Yet, most people would agree that a silent world is not desirable because sounds can enrich our lives, restore feelings of health and well-being, and convey meaning to our everyday experiences. They help define the characteristics of places and cultures and shape the quality of life. Some urban sounds may be unique to a community and add to its cultural identity, up to the point of becoming historical acoustic landmarks. The sounds of Big Ben in London or the calls to prayer from the Masjid al-Haram in Makkah, for example, are evocative experiences. In its broader understanding, acoustic comfort should not be seen merely as the absence of noise, but rather as a situation where environmental sounds offer ample opportunities for people to thrive and look after both their physical and mental well-being.

#### Noise measurement

The pressure or intensity of sound is commonly expressed in decibels, or dB. Since the range of sound pressure that the human ear can detect is so large, the decibel scale is logarithmic: a scale based on powers of 10.

On the dB scale, the lowest audible sound, perceived as near-complete silence, is 0 dB. A sound 10¹ times greater in pressure than 0 dB is assigned a sound level of 10 dB. But this increment of 10 dB is generally perceived as a doubling of loudness by the ear. A sound 100 times more intense than 0 dB, or 10², is assigned 20 dB, and so on. That is, each increase of 10 dB is equivalent to an increase of sound pressure by another factor of 10.

Beyond pain threshold  10 <sup>14</sup> times  140 dB	Fireworks or gunshot within 1 m
Threshold of pain  10 <sup>13</sup> times  130 dB	Jackhammer or machine gun at 10 m
Threshold of discomfort  10 <sup>12</sup> times  120 dB	Jet taking off 60 m away
10 <sup>11</sup> times 110 dB	Loud thunder, chainsaw or leaf blower
Perceived as very loud 10 <sup>10</sup> times 100 dB	Ambulance siren 30 m away
10 <sup>9</sup> times 90 dB	Lawnmower or passing motorcycle
10 <sup>8</sup> times 80 dB	Heavy city traffic noise audible within vehicle
Perceived as moderately loud  10 <sup>7</sup> times  70 dB	Vacuum cleaner 3 m away
10 <sup>6</sup> times 60 dB	A normal conversation
10 <sup>5</sup> times 50 dB	Rain
Perceived as quiet 10 <sup>4</sup> times 40 dB	Library
10 <sup>3</sup> times	Soft whisper or ticking clock
10 <sup>2</sup> times more intense than 0 dB	Rustling leaves
Barely audible 10 or 10¹ times more intense than 0 dB 10 dB	Normal breathing

Threshold of hearing

Perceived as near-complete silence

0 dB

ranging from mild and temporary distress to severe and chronic physical impairment. Night-time noise disturbs sleep and affects well-being the following day. Estimates suggest that in Europe 22 million and 6.5 million people suffer from chronic noise annoyance and sleep disturbance, respectively.<sup>2</sup> The elderly, pregnant woman and shift workers are among those at risk of noise-induced sleep disturbance.<sup>2,14</sup>

Noise-induced awakenings can trigger a range of physiological and

Noise-induced awakenings can trigger a range of physiological and psychological stress responses because sleep is necessary for hormonal regulation and cardiovascular functioning. There is increasing evidence that traffic noise exposure is a risk factor for the development of cardiovascular and metabolic disorders such as elevated blood pressure, arterial hypertension, coronary heart disease and diabetes. A conservative estimate indicates that long-term exposure to environmental noise contributes to 48,000 new cases of ischemic heart disease and causes 12,000 premature deaths annually in Europe.

Two 15-year-long studies of long-term residents of Toronto, Canada found that exposure to road traffic noise elevated risks of acute myocardial infarction and congestive heart failure, and increased the incidence of diabetes mellitus by 8 per cent, and hypertension by 2 per cent. These studies have already taken into account the confounding effects of traffic-related air pollution that are associated with the same outcomes. An analysis of national health and noise data from Korea estimated that for every 1 decibel increase in daytime noise exposure, cases of cardio- and cerebrovascular diseases increase by 0.17 to 0.66 per cent.

The World Health Organization (WHO) Regional Office for Europe conducted systematic reviews to assess the associations between noise and health outcomes to develop guidelines and provide recommendations for protecting human health from exposure to environmental noise originating from various sources. The health outcomes include annoyance; cardiovascular and metabolic effects; cognitive impairment; effects on sleep; hearing impairment and tinnitus; adverse birth outcomes; and quality of life, mental health and well-being. The noise sources considered in these reviews include road traffic, railways, aircraft, wind turbines, and leisure activities such as attending sporting or concert events, listening to music through personal devices, and other recreational pastimes.

Based on these reviews, the WHO recommends certain exposure thresholds to avoid adverse health effects. The thresholds are reported in terms of a day, evening and night noise level combined; and a night only noise level. These are time-averaged noise indicators for the relevant time period, expressed in dB and monitored at the receiving end on the most exposed side of a building. The limits recommended for the night period are always lower compared to the full 24-hour period, since specific noise sources and events may be more noticeable with less activity, leading to sleep disturbance and more awakenings. Scientific evidence used in the WHO review, from studies representing numerous regions on different continents, provides the basis for the recommended exposure thresholds. This comprehensive coverage supports adoption of these thresholds to inform noise control policies around the world.

In contrast, some sounds bring health benefits, particularly sounds from nature. A number of systematic reviews documented empirical research from both clinical physiological and subjective psychological studies of well-being in response to acoustic environments.<sup>21,22</sup> The reviews reported the positive influence of natural sound and quietness on physical and mental health. The importance of natural sounds to general well-being may also be associated with evolutionary advantages. Natural sounds may signal a safe environment, reduce anxiety and offer mental recuperation, while a lack of natural sound may provoke a more alert and vigilant state, especially for those from vulnerable groups.<sup>23,24</sup>

12,000

premature deaths and contributes to

48,000

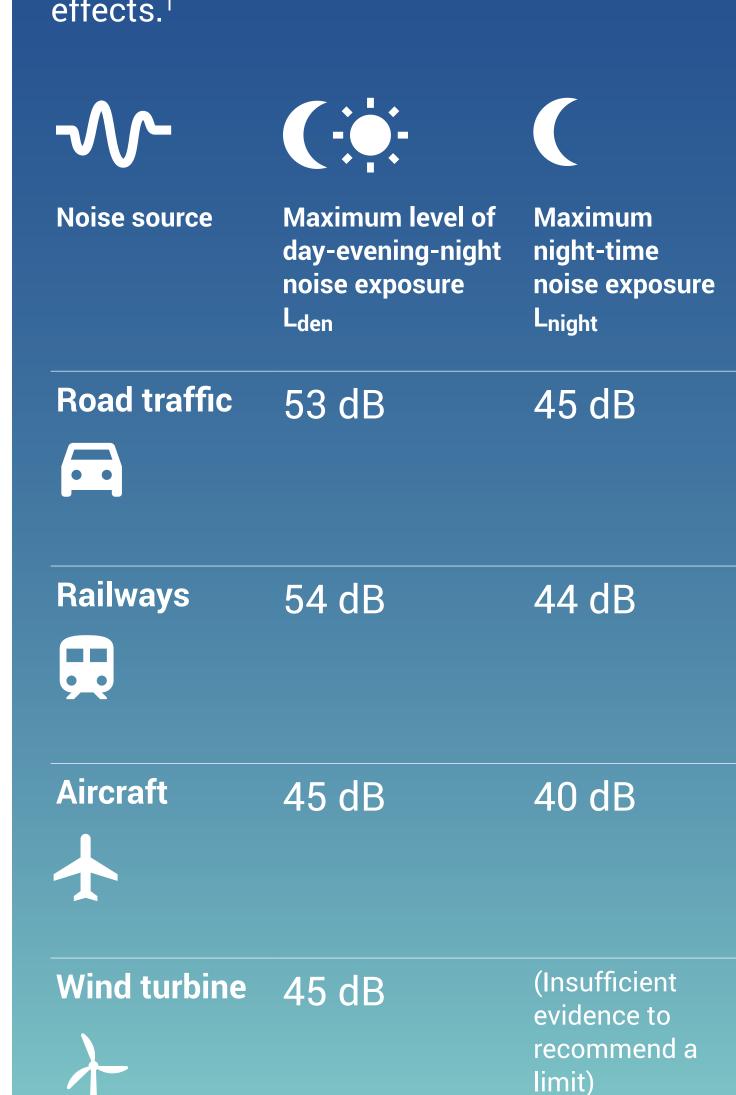
new cases of ischemic heart disease yearly.

# 22 million

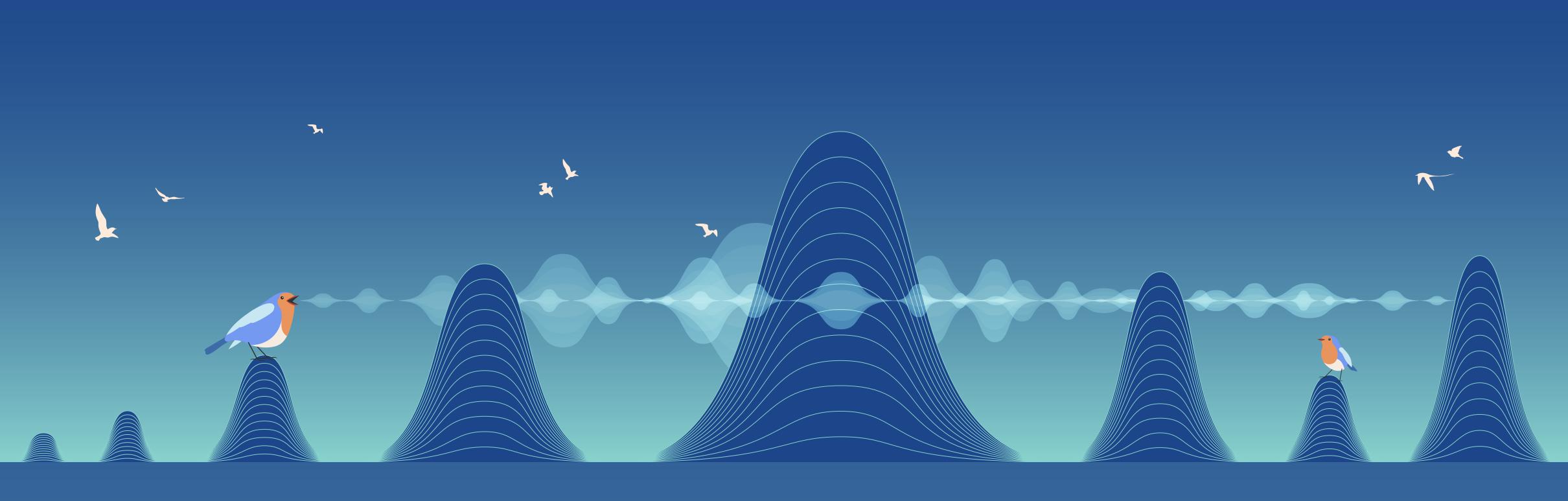
people in Europe suffer from chronic noise annoyance.

# WHO recommendations on noise levels

Noise exposure should be kept below the following levels to avoid any harmful health effects.<sup>1</sup>



# Drowned out by noise: Creatures of the city



Acoustic communication is vital for many animal species. Acoustic signals are used in a variety of communication contexts, including territory defence, warning of danger, locating or attracting a mate, and caring for offspring. While abrupt and unpredictable sounds may be perceived as a threat by animals, chronic acoustic disturbance such as traffic noise can interfere with acoustic communication and alter behaviours in a range of species.<sup>1,25-27</sup>

Abandoning noisy sites may seem the obvious response, but some animals adapt to noisy conditions instead, by altering their vocalization timing or pattern to avoid having their signal masked. In European cities, robins seem to sing more at night to avoid high acoustic interference during the day, while in the city parks in Bogota, Colombia, rufous-collared sparrows start the dawn chorus earlier in the morning at a site with heavy daytime traffic.<sup>28,29</sup> Some frogs exhibit gap-calling behaviour as they time their calls to breaks in noise.<sup>30</sup>

Other species modify their signals by switching their vocal frequency, or pitch, and amplitude to counteract low-frequency traffic noise. Many city bird species with natural low-frequency vocalizations sing at higher frequencies in areas of urban noise. 31-33 Studies in 30 city-forest paired locations in continental Europe, Japan and the United Kingdom have found that urban great tits sing higher-pitched songs than their forest-dwelling counterparts. 34-36 Zebra finches and white-crowned sparrows slow down their tunes in response to city noise. 37,38 These types of vocal modification have also been observed in frogs and insects, such as grasshoppers, living next to noisy highways. 39-42

These changes certainly help animals to be heard in noisy environments, but sometimes altered vocalization patterns are considered less attractive by potential mates, therefore affecting reproductive success.<sup>3,30</sup> And if species are not behaviourally flexible in producing or receiving signals, the inability to communicate may eliminate them from their habitats, with possible significant ecological implications.<sup>3,27</sup>

# From noise mitigation to desirable soundscape

and recreational activities has well-documented negative impacts on physical and mental well-being. Noise abatement is a public health issue and it has become imperative for urban planners to increasingly create and preserve quiet spaces to deliver pleasant urban soundscapes.

Exposure to environmental noise sources such as road traffic, air traffic, railways, machinery, industry



#### Both sight and sound influence human perception of surroundings. Landscape affects soundscape,

and vice versa. Visual surroundings are a vital consideration in soundscape planning and design.

#### **Tree belts** Roadside tree belts can shield noise when planted in sufficiently high biomass density.

Noise attenuation can be enhanced by the correct choice of species, trunk size, length and depth of the belt, distance from noise source, and planting scheme.

# acoustic energy, diffuse noise and reduce

street amplification. Tree belts, shrubs, green walls and green roofs have positive visual effects in addition to helping amplify natural sounds by attracting urban wildlife.

Vegetation in urban environments can absorb

#### Vegetated roofs attenuate sound by absorbing propagation over

**Green roofs** 

rooftops from street to quiet sides.

#### Soundscape encompasses the way people perceive, experience and respond to the

Soundscape

sounds of a given place at a given time. Soundscape planning aims to deliver pleasant acoustic environments that enhance appreciation of places by people. Soundscape design considers contextual characteristics of the place, including perceived acoustic parameters, physical features, natural factors, purpose, usage and user community. **Electric vehicles** 

#### Even electric vehicles emit noise when driven at speeds above 50 km/hr from tyre contact with the road. Solutions such as

porous asphalt surfaces can lower noise emission at higher speeds.

# berms, gabions, and use of acoustic insulation

**Pathway intervention** 

materials and architectural features in buildings can break the chain of noise propagation. Mitigation at source

Noise mitigation measures differ in effectiveness.

Engineering solutions aim to obstruct the pathway

between source and receiver. Measures such as

noise barriers along highways or railways, earth

#### Emission reduction at source is the most effective, including restriction of traffic flow or speed, quieter vehicle engines and low-noise road surfaces.

#### have proved effective. Fibreglass from decommissioned wind turbine blades in Denmark have shown a barrier effect

**Noise barriers** 

reduction of traffic noise levels by 6-7 dB. **Vegetated noise barriers** Vegetation increases the absorption and reduces the propagation of sound. Customized placement of tree

Barriers placed near source or receiver can significantly

reduce noise. Both traditional and innovative materials,

made from recycled materials such as plastic and car tyres,

#### rows behind traditional highway noise barriers or layers of vegetation on rigid noise walls can reduce noise levels by up to 12 dB.

#### **Ecosystem services** The mental health benefits from natural sounds and

general quietness are considered psychological ecosystem services provided by nature. Exposure to natural sounds contributes to relaxation, stress recovery and psychological restoration.

**Green space** Urban green space and vegetation produce positive psychological effects. Public parks, gardens and other small green areas provide pleasant sounds from nature, such as rustling leaves, swaying tree branches and chirping birds.

Natural sounds support stress recovery and

soundscapes.

**Quiet space** Quiet urban areas offer acoustic relief to city inhabitants from noisy surroundings, a prerequisite for mental restoration and well-being. Natural sounds found in urban


parks, gardens, and other green spaces

positively contribute to peaceful and quiet

**Place-making** Everyday sounds of a particular place that are immediately recognizable help create the identity of the place. When these sounds are unique and convey a distinct sense of place, with a significance beyond the local community, they become acoustic landmarks, termed soundmarks.

attention restoration.

# 3. Turning down the volume



"When general noise reduction is difficult to achieve overall, it is important to guarantee local access to quietness for people in public spaces."

Like most sources of pollution, noise is an issue that must be managed. Regulatory frameworks and legal requirements are in place in many countries and are sometimes coordinated multilaterally, such as in the European Union. 43,44 Common measures usually address the sources of noise as they are the most cost-effective and straightforward to enforce. Source interventions include management of road, rail and air traffic flow, use of low-noise road surfaces and rail tracks, improved aerodynamics and components for aircraft, and shifts away from internal combustion engines to quieter propulsion systems.<sup>2</sup>

Public bodies, industry, and research have focused mainly on these kinds of technological developments. The alternative receiver-oriented measures, like installing noise barriers, are typically less cost-effective and only solve a problem locally, with potential negative landscape impacts as an additional drawback.

Noise mitigation in cities can also be achieved with indirect approaches. In the national plan to combat noise and reduce its sources, the Government of Egypt has incorporated measures with environmental co-benefits. These include encouraging the use of bicycles, and adopting building energy standards to reduce noise emission from air conditioning systems. <sup>43,45</sup> In Berlin, Germany, new cycle lanes on wide roads have been used as an indirect noise abatement strategy aimed at reducing the available driving space for motorized vehicles. More than 500,000 residents were originally exposed to night noise levels higher than 50 dB, so many city roads with two lanes per direction and volumes of transit up to 20,000 daily units were narrowed to single-lane roads, releasing space for bicycles and pedestrians. This moved the source of the sound emission towards the middle of the roads, away from residential settings. Overall, it achieved a reduction in night noise levels for more than 50,000 residents.<sup>2</sup>

In April 2019, the Ultra-Low Emission Zone came into effect in Central London and expanded in late 2021 to include an area encompassing 3.8 million people. 46,47 While the scheme was mainly driven by a desire to improve air quality, encouraging the use of electric and hybrid vehicles has noise-reduction benefits as these vehicles are much quieter compared with internal combustion engine vehicles, especially at low speeds. 48 However, the detectability of quiet vehicles may become a safety concern for pedestrians and consequently a new challenge. 49,50

Looking at cities with complex vertical development and tight road networks, Hong Kong stands out as a challenging case where land use and urban morphology are key factors affecting the spatial distribution of noise sources in the built environment.<sup>51,52</sup> With over one million residents exposed to road traffic noise at levels higher than the 70 dB limit, the authorities adopted a relatively aggressive policy centred on infrastructure design and land-use planning, with limited success.<sup>53-55</sup>

The WHO noise guidelines also emphasize that policy attention should not simply focus on areas with high noise levels, but also on where positive soundscapes exist or can be created. 1,56,57 Many environmental noise policies and local authorities' actions acknowledge that when general noise reduction is difficult to achieve overall, it is important to guarantee local access to quietness for people in public spaces.<sup>57</sup> The focus in most urbanized contexts has, therefore, been on identifying and protecting areas of quietness, and restoration of environmental assets that are embedded in the city fabric.<sup>45</sup> Quiet urban parks, converted canal towpaths and rail spurs, pocket green and blue areas within apartment blocks, in courtyards, gardens and other leisure areas are places where people can escape city noise. Access to nearby quiet areas contributes to the health and well-being of local communities.<sup>58</sup> While noise level is an important aspect, soundscape quality is also contextual and influenced by non-acoustic factors, including the feeling of safety, which may be a notable concern for women and for parents. 23,58,60 Quiet areas are more generally understood as places with pleasant soundscapes or where unwanted sounds are mostly absent; they are often combined with positive landscaping elements, like greenery and water features. 59-61 Providing or protecting these spaces is a more passive, yet still valuable, way of regulating against noise in urban areas.

"Quiet areas are more generally understood as places with pleasant soundscapes or where unwanted sounds are mostly absent."

# Amplified effects on the vulnerable and marginalized

The effects of noise on health are not uniform among individuals or across population groups. Specific individual differences can increase a person's vulnerability. An individual's sensitivity to noise is considered a relatively stable and partly genetic trait, independent of exposure level. Noise sensitivity manifests as a heightened degree of vigilance and physiological reactivity to sounds. High sensitivity to noise can exacerbate stress responses and may be associated with an individual's general ill-health. 63

Age also seems to shape our reaction to sounds, with the very young and the elderly at higher risk from the effects of particular noises. 64-66 Evidence of gender differences in vulnerability to noise is mixed, where differences may be rooted in the way men and women perceive and deal with stressors in general. 67,68

At the population scale, some social groups are more vulnerable than others.<sup>69</sup> Poorer individuals have fewer housing choices, often forcing them to live near environmental stressors such as waste dumps, industrial areas, and roads with high traffic density.<sup>70,71</sup>

Subsequent long-term exposure to such environmental stressors can compromise the underlying health conditions of individuals living in these communities.<sup>72</sup> Studies from many major cities suggest that marginalized communities are more exposed to higher environmental noise levels, with indications that noise exposure inequalities also divide along ethnic lines in certain multiracial societies.<sup>73-79</sup>

Having access to public green spaces and local quiet areas can improve soundscape quality and buffer the negative impact of noise. Evidence suggests that the positive health effects of green spaces and neighbourhood greenness are strongest in communities of the most socioeconomically deprived groups. However, the access to high-quality public green spaces for marginalized communities is limited compared to that available for affluent communities. Robbs 100 public green spaces for marginalized communities.

# 4. Healthy decisions for positive soundscapes

"Noise pollution should be considered within a broader range of environmental challenges through integrated policies, particularly for the combination of noise and air pollution."

Over the past several decades, policymakers have achieved some progress in addressing noise pollution as an environmental and public health issue. However, two major shortcomings have emerged. First is the inherent limitation of using a reactive approach — when the primary focus is retroactively reducing noise levels. The second is thinking of sound only in terms of discomfort, such as transport and industrial noise, rather than investigating how to promote sounds that provide comfort. These two points need to be urgently addressed to achieve livable cities and support for research-informed interventions is crucial in this process.

To overcome the first shortcoming, in any urban development strategy, environmental sounds should be considered at the earliest possible stage of planning and design to prevent them from becoming an afterthought – one that could involve significant expense. According to data from Europe, more than 50 per cent of actions intended to manage noise focus on the source, which is often effective but will not necessarily provide soundscape quality.<sup>2</sup> A very limited percentage of measures dealing with environmental sounds resort to land use or urban planning, while growing evidence from research indicates that this approach would be the most sustainable path.<sup>85,86</sup> Therefore, it is crucial that experts in environmental acoustics and urban soundscapes are involved in urban development processes and that they communicate with local stakeholders.<sup>87</sup>

Furthermore, noise pollution should be considered within a broader range of environmental challenges through integrated policies, particularly for the combination of noise and air pollution. Many countries surveyed by the European Environment Agency report successful policies that provide co-benefits, including traffic calming measures, green vehicle fleets, energy-efficient buildings, tree and shrub plantings to create and link green corridors, and incorporating downcycled materials into engineered noise control solutions.<sup>2</sup>

To address the second shortcoming, there needs to be an extension of the scope of policymaking through a shift from only managing environmental sounds when they cause noise pollution to considering environmental sounds as opportunities for promoting healthy living environments for all age, gender and social groups. The Government of Wales aspires to preserve or cultivate positive soundscapes, defined as "where natural sounds such as flowing water, birdsong, the wind in the trees and human conversation are more prominent than background traffic noise".<sup>57</sup>

For positive soundscapes to thrive, while keeping noise pollution within acceptable bounds, new approaches need to account for people's perception rather than just their exposure; this will complement and augment the dB measure to characterize soundscapes. Although desirable for some contexts like urban parks or residential areas, simple silence or quiet cannot be the standard for assessing the quality of every urban space. We need our cities to be aurally diverse and inclusive, to support mixed uses; this is something silence alone cannot deliver.


The link between time spent in natural environments and general well-being is accepted by more people after their pandemic experiences. The COVID-19 lockdowns brought new appreciation for urban green spaces of every kind. Urban planners are looking to 'build back better' after the pandemic by including more green space, and some are particularly concerned that those green spaces, and their benefits, are delivered to often-ignored poorer neighbourhoods and those housing marginalized groups. Policymakers, urban planners, community members and other stakeholders involved in creating more livable cities need to keep the sounds of the new and renewed spaces under consideration.

"We need our cities to be aurally diverse and inclusive, to support mixed uses; this is something silence alone cannot deliver."

### Lockdown soundscapes

When the SARS-CoV-2 virus spread at the end of 2019, governments around the world responded with measures to contain the infection rates.<sup>88</sup> The halt of most non-essential commercial and social activities, local commuting, and other travel led to less pollution, including noise.<sup>89</sup>

Many research groups and governmental agencies reported decreasing noise levels, particularly in urbanized areas.<sup>90</sup> In Paris, monitoring detected an average reduction of 7.6 dB for road traffic noise over the whole network with the first lockdown on 17 March 2020.<sup>91</sup> Air traffic noise in the Charles de Gaulle airport area also decreased significantly, with reductions reaching 20.4 dB.



In Madrid, the reduction of road traffic and the absence of people on the streets led to sound level reductions in the 4–6 dB range. <sup>92</sup> In a study conducted in London across 11 locations, comparing data from the peak of local lockdown measures, an average reduction of 5.4 dB was observed. <sup>93</sup> In San Francisco, the sudden drop in human noise meant people could hear more natural sounds, such as birdsong. <sup>94</sup> In Mumbai, noise levels were monitored at different locations during the Ganesh Chaturthi festival celebrations under COVID-19-related municipal restrictions in 2020. Compared with measurements in 2018 and 2019, noise level reductions ranged between 27.5 and 28.5 dB. <sup>95</sup> This general pandemic-related quieting could be detected at a global scale via seismologic investigations that reported substantial decreases in noise during lockdown. <sup>96</sup>

The long-term environmental implications of the COVID-19 crisis are still unclear and current global research should provide further insights. The unexpected silence from human sound sources triggered a debate among academic communities and the public on how modern cities could sound and whether we are doing enough to achieve positive soundscapes.

Although there is consensus that the limitations imposed by lockdown measures led to lower noise levels in many cities, the maximum observed reductions for traffic noise were still typically in the region of only 6–10 dB. While this would be perceptually noticeable in most situations, it is not always enough to bring noise pollution to safe levels according to WHO recommendations. For cities to improve their soundscape quality, different strategies for planning and infrastructural changes would develop healthier acoustic environments.

#### References

- 1. World Health Organization (2018). Environmental Noise Guidelines for the European Region. Copenhagen: WHO Regional Office for Europe. https:// www.euro.who.int/en/health-topics/environment-and-health/noise/ environmental-noise-guidelines-for-the-european-region
- 2. European Environment Agency (2020). Environmental noise in Europe 2020. Luxembourg: Publications Office of the European Union. https://doi. org/10.2800/686249
- 3. Francis, C.D. and Barber, J.R. (2013). A framework for understanding noise impacts on wildlife: an urgent conservation priority. Frontiers in Ecology and the Environment 11(6). https://doi.org/10.1890/120183
- 4. Basner, M., Brink, M., Bristow, A., de Kluizenaar, Y., Finegold, L., Hong, J. et al. (2015). ICBEN review of research on the biological effects of noise 2011-2014 17(75), 57-82. https://doi.org/10.4103/1463-1741.153373
- 5. World Health Organization (2015). Hearing loss due to recreational exposure to loud sounds: A review. Geneva: World Health Organization. https://www.who.int/pbd/deafness/Hearing\_loss\_due\_to\_recreational\_ exposure\_to\_loud\_sounds.pdf
- 6. Kjellberg, A. (1990). Subjective, behavioral and psychophysiological effects of noise. Scandinavian Journal of Work, Environment and Health 16(suppl 1), 29-38. https://doi.org/10.5271/sjweh.1825
- 7. Kang, J., Aletta, F., Gjestland, T.T., Brown, L.A., Botteldooren, D., Schulte-Fortkamp, B. et al. (2016). Ten questions on the soundscapes of the built environment. Building and Environment 108, 284-294. https://doi. org/10.1016/j.buildenv.2016.08.011
- 8. Brown, A.L. (2010). Soundscapes and environmental noise management. Noise Control Engineering Journal 58(5), 493-500. https://doi. org/10.3397/1.3484178
- 9. Yelmi, P. (2016). Protecting contemporary cultural soundscapes as intangible cultural heritage: sounds of Istanbul. *International Journal of Heritage* Studies 22(4), 302-311. http://dx.doi.org/10.1080/13527258.2016.1138237

- 10. International Organization for Standardization (2014). ISO 12913-1:2014 Acoustics — Soundscape — Part 1: Definition and conceptual framework. Geneva: ISO.
- 11. Sztubecka, M., Skiba, M., Mrówczý, M. and Mathias, M. (2020). Noise as a Factor of Green Areas Soundscape Creation. Sustainability 12(3), 999. https://doi.org/10.3390/su12030999
- 12. Kang, J., and Schulte-Fortkamp, B. (eds.). (2015). Soundscape and the Built Environment. Boca Raton: CRC Press.
- 13. Brown, A.L. (2012). A Review of Progress in Soundscapes and an Approach to Soundscape Planning. International Journal of Acoustics and Vibration, 17(2), 73-81. http://doi.org/10.20855/ijav.2012.17.2302
- 14. Halperin, D. (2014). Environmental noise and sleep disturbances: A threat to health? Sleep Science, 7(4), 209-212. http://doi.org/10.1016/j. slsci.2014.11.003
- 15. Münzel, T., Gori, T., Babisch, W. and Basner, M. (2014). Cardiovascular effects of environmental noise exposure. European Heart Journal 35(13), 829-836. https://doi.org/10.1093/eurheartj/ehu030
- 16. Münzel, R., Schmidt, F.P., Steven, S., Herzog, J., Daiber, A. and Sørensen, M. (2018). Environmental Noise and the Cardiovascular System. Journal of the American College of Cardiology, 71(6), 688-697. https://doi. org/10.1016/j.jacc.2017.12.015
- 17. Bai, L., Shin, S., Oiamo, T.H., Burnett, R.T., Weichenthal, S., Jerrett, M. et al. (2020). Exposure to Road Traffic Noise and Incidence of Acute Myocardial Infarction and Congestive Heart Failure: A Population-Based Cohort Study in Toronto, Canada. Environmental Health Perspectives 128(8). https://doi.org/10.1289/EHP5809
- 18. Shin, S., Bai, L., Oiamo, T.H., Burnett, R.T., Weichenthal, S., Jerrett, M. et al. (2020). Association Between Road Traffic Noise and Incidence of Diabetes Mellitus and Hypertension in Toronto, Canada: A Population-Based Cohort Study. Journal of the American Heart Association, 9(6). https://doi.org/10.1161/JAHA.119.013021

- 19. Oh, M., Shin, K., Kim, K. and Shin, J. (2019). Influence of noise exposure on cardiocerebrovascular disease in Korea. *Science of The Total Environment*, 651, Part 2, 1867-1876. https://doi.org/10.1016/j.scitotenv.2018.10.081
- 20. World Health Organization (1999). Guidelines for Community Noise. *Geneva: World Health Organization*.
- 21. Erfanian, M., Mitchell, A.J., Kang, J. and Aletta, F. (2019). The Psychophysiological Implications of Soundscape: A Systematic Review of Empirical Literature and a Research Agenda. *International Journal of Environmental Research and Public Health*, 16(19), 3533. https://doi.org/10.3390/ijerph16193533
- 22. Aletta, F., Oberman, T. and Kang, J. (2018). Associations between Positive Health-Related Effects and Soundscapes Perceptual Constructs: A Systematic Review. *International Journal of Environmental Research and Public Health* 15(11), 2392. https://doi.org/10.3390/ijerph15112392
- 23. Andringa, T.C., and Lanser, J.J.L. (2013). How pleasant sounds promote and annoying sounds impede health: A cognitive approach. *International Journal of Environmental Research and Public Health*, 10(4), 1439-1461. https://doi.org/10.3390/ijerph10041439
- 24. Buxton, R.T., Pearson, A.L., Allou, C., Fristrup, K. and Wittemyer, G. (2021). A synthesis of health benefits of natural sounds and their distribution in national parks. *Proceedings of the National Academy of Sciences*, 118(14). https://doi.org/10.1073/pnas.2013097118
- 25. Francis, C.D., Ortega, C.P. and Cruz, A. (2011). Noise Pollution Filters
  Bird Communities Based on Vocal Frequency. *PLoS ONE* 6(11): e27052.
  https://doi.org/10.1371/journal.pone.0027052
- 26. Halfwerk, W., Lohr, B. and Slabbekoorn, H. (2018). Impact of Man-Made Sound on Birds and Their Songs. In *Effects of Anthropogenic Noise on Animals*. Slabbekoorn, H., Dooling, R., Popper, A., Fay, R. (eds). *Springer Handbook of Auditory Research*, 66. Springer, New York, NY. https://doi.org/10.1007/978-1-4939-8574-6\_8
- 27. Kunc, H.P. and Schmidt, R. (2019). The effects of anthropogenic noise on animals: a meta-analysis. *Biology Letters*, 15(11). http://doi.org/10.1098/rsbl.2019.0649

- 28. Fuller, R.A., Warren, P.H. and Gaston, K.J. (2007). Daytime noise predicts nocturnal singing in urban robins. *Biology Letters* 3(4), 368-370. http://doi.org/10.1098/rsbl.2007.0134
- 29. Dorado-Correa, A.M., Rodríguez-Rocha, M. and Brumm, H. (2016).

  Anthropogenic noise, but not artificial light levels predicts song behaviour in an equatorial bird. *Royal Society Open Science*, 3(7). http://doi.org/10.1098/rsos.160231
- 30. Potvin, D.A. (2017). Coping with a changing soundscape: avoidance, adjustments and adaptations. *Animal Cognition* 20(1), 9-18. https://doi.org/10.1007/s10071-016-0999-9
- 31. Brumm, H. and Zollinger, S.A. (2013). Chapter 7, 187-227: Avian Vocal Production in Noise. In *Animal communication and noise*. Brumm, H. (ed.). Berlin: Springer-Verlag. https://doi.org/10.1007/978-3-642-41494-7
- 32. Francis, C.D., Ortega, C.P. and Cruz, A. (2011). Noise Pollution Filters
  Bird Communities Based on Vocal Frequency. *PLoS ONE* 6(11), 305-313.
  https://doi.org/10.1371/journal.pone.0027052
- 33. Slabbekoorn, H. and den Boer-Visser, A. (2006). Cities change the songs of birds. *Current Biology* 16(23), 2326-2331. http://doi.org/10.1016/j. cub.2006.10.008
- 34. Hamao, S., Watanabe, M. and Mori, Y. (2011). Urban noise and male density affect songs in the great tit *Parus major*. *Ethology Ecology & Evolution*, 23(2), 111-119. http://doi.org/10.1080/03949370.2011.554881
- 35. Mockford, E.J. and Marshall, R.C. (2009). Effects of urban noise on song and response behaviour in great tits. *Proceedings of the Royal Society B: Biological Sciences* 276(1669), 2979-2985. http://doi.org/10.1098/rspb.2009.0586
- 36. Zollinger, S.A., Slater, P.J.B., Nemeth, E. and Brumm, H. (2017). Higher songs of city birds may not be an individual response to noise. *Proceedings of the Royal Society B: Biological Sciences*, 284(1860), 20170602. http://dx.doi.org/10.1098/rspb.2017.0602
- 37. Potvin, D.A., Curcio, M.T., Swaddle, J.P. and MacDougall-Shackleton, S.A. (2016). Experimental exposure to urban and pink noise affects brain development and song learning in zebra finches (*Taenopygia guttata*). *PeerJ Life and Environment*, 4. https://doi.org/10.7717/peerj.2287

- 38. Moseley, D.L., Derryberry, G.E., Phillips, J.N., Danner, J.E., Danner, R.M., Luther, D.A. *et al.* (2018). Acoustic adaptation to city noise through vocal learning by a songbird. *Proceedings of the Royal Society B: Biological Sciences* 285(1888). http://doi.org/10.1098/rspb.2018.1356
- 39. Caorsi, V.Z., Both, C., Cechin, S., Antunes, R. and Borges-Martins, M. (2017). Effects of traffic noise on the calling behavior of two Neotropical hylid frogs. *PLoS one*, 12(8). https://doi.org/10.1371/journal.pone.0183342
- 40. Higham, V., Deal, N.D.S., Chan, Y.K., Chanin, C., Davine, E., Gibbings, G. *et al.* (2021). Traffic noise drives an immediate increase in call pitch in an urban frog. *Journal of Zoology* 313(4). https://doi.org/10.1111/jzo.12866
- 41. Lampe, U., Reinhold, K. and Schmoll, T. (2014). How grasshoppers respond to road noise: developmental plasticity and population differentiation in acoustic signalling. *Functional Ecology*, 28(3), 660–668. https://doi.org/10.1111/1365-2435.12215
- 42. Parris, K.M., Velik-Lord, M. and North, J.M.A. (2009). Frogs call at a higher pitch in traffic noise. *Ecology and Society* 14(1), 25. http://www.ecologyandsociety.org/vol14/iss1/art25/
- 43. Schwela, D. (2021). Environmental noise challenges and policies in lowand middle-income countries. *South Florida Journal of Health*, 2(1). https://doi.org/10.46981/sfjhv2n1-003
- 44. European Parliament and Council (2002). Directive 2002/49/EC relating to the assessment and management of environmental noise. *Brussels: Publications Office of the European Union.*
- 45. Egypt, Ministry of Environment (2021). The National Plan to Combat Noise and Reduce its Sources. *Egyptian Environmental Affairs Agency*. https://www.eeaa.gov.eg/ar-eg/مناعوض وما/ءاو ماراءاو ما
- 46. Greater London Authority (2019). Central London Ultra Low Emission Zone Four month report. *London: Greater London Authority.*
- 47. Transport for London (2021). Guide to ULEZ expansion. *Transport for London*. https://tfl.gov.uk/modes/driving/ultra-low-emission-zone/ulez-expansion. Accessed 21 September 2021.

- 48. Campello-Vicente, H., Peral-Orts, R., Campillo-Davo, N. and Velasco-Sanchez, E. (2017). The effect of electric vehicles on urban noise maps. *Applied Acoustics*, 116, 59-64. https://doi.org/10.1016/j. apacoust.2016.09.018
- 49. Misdariis, N. and Pardo, L.F. (2017). The sound of silence of electric vehicles Issues and answers. *The 46th International Congress and Exposition on Noise Control Engineering (InterNoise)*. Hong-Kong, China, 27-30 August 2017. https://hal.archives-ouvertes.fr/hal-01708883
- 50. Neurauter, L., Roan, M., Song, M., Miller, M., Glenn, E. and Walters, J. (2020). Quiet car detectability: Impact of artificial noise on ability of pedestrians to safely detect approaching electric vehicles. *Virginia Tech*. http://hdl.handle.net/10919/97586
- 51. Brown, A.L., Lam, K.C. and van Kamp, I. (2015). Quantification of the exposure and effects of road traffic noise in a dense Asian city: a comparison with western cities. *Environmental Health*, 14(22). http://doi.org/10.1186/s12940-015-0009-8
- 52. Lam, K.C., Ma, W., Chan, P.K., Hui, W.C., Chung, K.L., Chung, Y.T. *et al.* (2013). Relationship between road traffic noisescape and urban form in Hong Kong. *Environmental Monitoring and Assessment* 185, 9683-9695. https://doi.org/10.1007/s10661-013-3282-4
- 53. Cai, C., Mak, C.M. and He, X. (2019). Analysis of Urban Road Traffic Noise Exposure of Residential Buildings in Hong Kong Over the Past Decade. *Noise & Health* 21(101), 142-154. https://pubmed.ncbi.nlm.nih.gov/32719301/
- 54. Cheung, K.M.C., Wong, H.Y.C., Hung, W.C.T., Lau, K.K., Yim, Y.C.S. and Lee, Y.C.R. (2019). Development and application of specially designed windows and balconies for noise mitigation in Hong Kong. *Inter-Noise and Noise-Con Congress and Conference Proceedings, InterNoise19*. Madrid, Spain, September 2019. http://www.sea-acustica.es/fileadmin/INTERNOISE\_2019/Fchrs/Proceedings/2101.pdf
- 55. China-Hong Kong, Environmental Protection Department (2020). *Environmental Noise*. https://www.epd.gov.hk/epd/noise\_education/web/ ENG\_EPD\_HTML/index/index.html Accessed 21 September 2021.
- 56. UN-Habitat (2020). City-wide Public Space Assessment Toolkit A guide to community-led digital inventory and assessment of public spaces.

  Nairobi: United Nations Human Settlements Programme.

- 57. Wales, Ministry of Environment (2018). Noise and Soundscape Action Plan 2018-2023. *Cardiff: Ministry of Environment*. https://gov.wales/sites/default/files/publications/2019-04/noise-and-soundscape-action-plan.pdf
- 58. Payne, S.R. and Bruce, N. (2019). Exploring the Relationship between Urban Quiet Areas and Perceived Restorative Benefits. *International Journal of Environmental Research and Public Health,* 16(9), 1611. https://doi.org/10.3390/ijerph16091611
- 59. Cerwén, G. (2019). Listening to Japanese Gardens: An Autoethnographic Study on the Soundscape Action Design Tool. *International Journal of Environmental Research and Public Health* 16(23), 4648. https://doi.org/10.3390/ijerph16234648
- 60. European Environment Agency (2014). Good practice guide on quiet areas. *Luxembourg: Publications Office of the European Union.* https://doi.org/10.2800/12611
- 61. European Environment Agency (2016). Quiet Areas in Europe The environment unaffected by noise pollution. *Luxembourg: Publications Office of the European Union*. https://doi.org/10.2800/7586
- 62. Kliuchko, M., Heinonen-Guzejev, M., Vuust, P., Tervaniemi, M. and Brattico, E. (2016). A window into the brain mechanisms associated with noise sensitivity. *Scientific Reports*, 6, 39236. https://doi.org/10.1038/srep39236
- 63. Baliatsas, C., van Kamp, I., Swart, W., Hooiveld, M. and Yzermans, J. (2016). Noise sensitivity: symptoms, health status, illness behavior and co-occurring environmental sensitivities. *Environmental Research*, 150, 8-13. https://doi.org/10.1016/j.envres.2016.05.029
- 64. Basner, M., Babisch, W., Davis, A., Brink, M., Clark, C., Janssen, S. *et al.* (2014). Auditory and non-auditory effects of noise on health. *The Lancet*, 383(9925), 1325-1332. https://doi.org/10.1016/s0140-6736(13)61613-x
- 65. Stansfeld, S. and Clark, C. (2015). Health Effects of Noise Exposure in Children. *Current Environmental Health Report*, 2, 171-178. https://doi.org/10.1007/S40572-015-0044-1
- 66. Van Kamp, I. and Davies, H. (2013). Noise and health in vulnerable groups: A review. *Noise & Health*, 15(64), 153-159. https://doi.org/10.4103/1463-1741.112361

- 67. Eriksson, C., Bluhm, G., Hilding, A., Östenson, C.G. and Pershagen, G. (2010). Aircraft noise and incidence of hypertension Gender specific effects. *Environmental research*, 110(8), 764-772. https://doi.org/10.1016/j.envres.2010.09.001
- 68. Orban, E., McDonald, K., Sutcliffe, R., Hoffmann, B., Fuks, K.B., Dragano, N. et al. (2016). Residential road traffic noise and high depressive symptoms after five years of follow-up: Results from the Heinz Nixdorf recall study. *Environmental health perspectives*, 124(5), 578-585. https://doi.org/10.1289/ehp.1409400
- 69. Dreger, S., Schüle, S.A., Hilz, L.K. and Bolte, G. (2019). Social inequalities in environmental noise exposure: A review of evidence in the WHO European Region. *International Journal of Environmental Research and Public Health*, 16(6), 1011. https://doi.org/10.3390/ijerph16061011
- 70. Dale, L.M., Goudreau, S., Perron, S., Ragettli, M.S., Hatzopoulou, M. and Smargiassi, A. (2015). Socioeconomic status and environmental noise exposure in Montreal, Canada. *BMC Public Health*, 15(1), 1-8. https://doi.org/10.1186/s12889-015-1571-2
- 71. Taylor, D.E. (2014). Toxic Communities: Environmental Racism, Industrial Pollution, and Residential Mobility. *NYU Press*. https://www.jstor.org/stable/24889758
- 72. Hajat, A., Hsia, C. and O'Neill, M.S. (2015). Socioeconomic disparities and air pollution exposure: a global review. *Current Environmental Health Reports*, 2(4), 440-450. https://doi.org/10.1007/s40572-015-0069-5
- 73. Casey, J.A., Morello-Frosch, R., Mennitt, D.J., Fristrup, K., Ogburn, E.L. and James, P. (2017). Race/ethnicity, socioeconomic status, residential segregation, and spatial variation in noise exposure in the contiguous United States. *Environmental Health Perspectives*, 125(7), 077017. https://doi.org/10.1289/EHP898
- 74. Choi, E., Bhandari, T.R. and Shrestha, N. (2020). Social inequality, noise pollution, and quality of life of slum dwellers in Pokhara, Nepal. *Archives of Environmental & Occupational Health*, 1-12. https://doi.org/10.1080/193 38244.2020.1860880

- 75. Hoffimann, E., Barros, H. and Ribeiro, A.I. (2017). Socioeconomic inequalities in green space quality and accessibility Evidence from a Southern European city. *International Journal of Environmental Research and Public Health*, 14(8), 916. https://doi.org/10.3390/ijerph14080916
- 76. Kohlhuber, M., Mielck, A., Weiland, S.K. and Bolte, G. (2006). Social inequality in perceived environmental exposures in relation to housing conditions in Germany. *Environmental Research*, 101(2), 246-255. https://doi.org/10.1016/j.envres.2005.09.008
- 77. Lam, K.C. and Chan, P.K. (2008). Socio-economic status and inequalities in exposure to transportation noise in Hong Kong. *Open Environmental Sciences Journal*, 2(1), 107-113. http://doi.org/10.2174/1876325100802010107
- 78. Nega, T.H., Chihara, L., Smith, K. and Jayaraman, M. (2013). Traffic noise and inequality in the twin cities, Minnesota. *Human and Ecological Risk Assessment: An International Journal*, 19(3), 601-619. https://doi.org/10.1080/10807039.2012.691409
- 79. Verbeek, T. (2019). Unequal residential exposure to air pollution and noise: A geospatial environmental justice analysis for Ghent, Belgium. *SSM-Population Health*, 7, 100340. https://doi.org/10.1016/j.ssmph.2018.100340
- 80. World Health Organization (2016). Urban green spaces and health. *Copenhagen: WHO Regional Office for Europe*. https://www.euro.who.int/en/health-topics/environment-and-health/urban-health/publications/2016/urban-green-spaces-and-health-a-review-of-evidence-2016
- 81. Casey, J.A, James, P., Cushing, L., Jesdale, B.M. and Morello-Frosch, R. (2017). Race, Ethnicity, Income Concentration and 10-Year Change in Urban Greenness in the United States. *International Journal of Environmental Research and Public Health* 14(12), 1546. https://doi.org/10.3390/ijerph14121546
- 82. De Vries, S., Buijs, A.E. and Snep, R.P. (2020). Environmental Justice in The Netherlands: Presence and Quality of Greenspace Differ by Socioeconomic Status of Neighbourhoods. *Sustainability* 12(15), 5889. https://doi.org/10.3390/su12155889

- 83. Mitchell, R.J., Richardson, E.A., Shortt, N.K. and Pearce, J.R. (2015).

  Neighborhood Environments and Socioeconomic Inequalities in Mental

  Well-Being. *American Journal of Preventive Medicine* 49(1), 80-84. https://doi.org/10.1016/j.amepre.2015.01.017
- 84. Wolch, J.R., Byrne, J. and Newell, J.P. (2014). Urban green space, public health, and environmental justice: The challenge of making cities 'just green enough'. *Landscape and Urban Planning*, 125, 234-244. https://doi.org/10.1016/j.landurbplan.2014.01.017
- 85. Bild, E., Coler, M., Pfeffer, K., and Bertolini, L. (2016). Considering sound in planning and designing public spaces: A review of theory and applications and a proposed framework for integrating research and practice. *Journal of Planning Literature*, 31(4), 419-439. http://doi.org/10.1177/0885412216662001
- 86. Lam, K.C., Ma, W., Chan, P.K., Hui, W.C., Chung, K.L., Chung, Y.T. *et al.* (2013). Relationship between road traffic noisescape and urban form in Hong Kong. *Environmental Monitoring and Assessment,* 185(12), 9683-9695. https://doi.org/10.1007/s10661-013-3282-4
- 87. Van Renterghem, T., Dekoninck, L. and Botteldooren, D. (2020). Multi-stage sound planning methodology for urban redevelopment. *Sustainable Cities and Society*, 62, 102362. https://doi.org/10.1016/j.scs.2020.102362
- 88. Brown, A.L. and Horton, R. (2020). A planetary health perspective on COVID-19: a call for papers. *The Lancet*, 395(10230). http://doi.org/10.1016/S0140-6736(20)30742-X
- 89. Dutheil, F., Baker, J.S. and Navel, V. (2020). COVID-19 as a factor influencing air pollution? *Environmental pollution*, 263. http://doi.org/10.1016/j.envpol.2020.114466
- 90. Asensio, C., Aumond, P., Can, A., Gascó, L., Lercher, P., Wunderli, J.M. *et al.* (2020). A Taxonomy Proposal for the Assessment of the Changes in Soundscape Resulting from the COVID-19 Lockdown. *International Journal of Environmental Research and Public Health,* 17(12), 4205. https://doi.org/10.3390/ijerph17124205

- 91. Bruitparif (2020). Les effets du confinement sur l'environnement sonore au sein de la zone dense francilienne. 11 mai 2020. https://www.bruitparif.fr/bruitparif/
- 92. Asensio, C., Pavón, I. and de Arcas, G. (2020). Changes in noise levels in the city of Madrid during COVID-19 lockdown in 2020. *Journal of the Acoustical Society of America*, 148(3), 1748-1755. https://doi.org/10.1121/10.0002008
- 93. Aletta, F., Oberman, T., Mitchell, A., Tong, H., and Kang, J. (2020).

  Assessing the changing urban sound environment during the COVID-19 lockdown period using short-term acoustic measurements. *Noise Mapping* 7(1), 123-134. https://doi.org/10.1515/noise-2020-0011
- 94. Derryberry, E.P., Phillips, J.N., Derryberry, G.E., Blum, M.J., and Luther, D. (2020). Singing in a silent spring: Birds respond to a half-century soundscape reversion during the COVID-19 shutdown. *Science*, 370(6516), 575-579. https://doi.org/10.1126/science.abd5777
- 95. Kalawapudi, K., Singh, T., Vijay, R., Goyal, N. and Kumar, R. (2020). Effects of COVID-19 pandemic on festival celebrations and noise pollution levels. *Noise Mapping* 8, 89-93. https://doi.org/10.1515/noise-2021-0006
- 96. Lecocq, T., Hicks, S.P., Van Noten, K., Van Wijk, K., Koelemeijer, P., De Plaen *et al.* (2020). Global quieting of high-frequency seismic noise due to COVID-19 pandemic lockdown measures. *Science*, 369(6509), 1338-1343. https://doi.org/10.1126/science.abd2438
- 97. Frumkin, H. (2021). COVID-19, the Built Environment, and Health. *Environmental Health Perspectives*, 129(7), 075001. https://doi.org/10.1289/EHP8888
- 98. Berdejo Espinola, V., Suárez Castro, A.F., Amano, T., Fielding, K.S., Oh, R.R.Y., and Fuller, R.A. (2021). Urban green space use during a time of stress: A case study during the COVID-19 pandemic in Brisbane, Australia. *People and Nature*. https://doi.org/10.1002/pan3.10218

- 99. Ugolini, F., Massetti, L., Calaza-Martínez, P., Cariñanos, P., Dobbs, C., Ostoić, S.K. *et al.* (2020). Effects of the COVID-19 pandemic on the use and perceptions of urban green space: An international exploratory study. *Urban Forestry & Urban Greening*, 56, 126888. https://doi.org/10.1016/j. ufug.2020.126888
- 100.Geary, R.S., Wheeler, B., Lovell, R., Jepson, R., Hunter, R., and Rodgers, S. (2021). A call to action: Improving urban green spaces to reduce health inequalities exacerbated by COVID-19. *Preventive Medicine*, 145, 106425. https://doi.org/10.1016/j.ypmed.2021.106425
- 101.Mell, I. and Whitten, M. (2021). Access to nature in a post Covid-19 world: Opportunities for green infrastructure financing, distribution and equitability in urban planning. *International Journal of Environmental Research and Public Health*, 18(4), 1527. https://doi.org/10.3390/ijerph18041527

#### **Graphic references**

#### **Noise measurement**

- Encyclopedia Britannica. (2021). The decibel scale. https://www.britannica.com/science/sound-physics/The-decibel-scale Accessed 30 December 2021
- Hearing Health Foundation. (2021). What are safe decibels? https://hearing-healthfoundation.org/keeplistening/decibels Accessed 31 August 2021.
- Münzel, T., Sørensen, M., Gori, T., Schmidt, F.P., Rao, X., Brook, J. *et al.* (2017). Environmental stressors and cardio-metabolic disease: part I-epidemiologic evidence supporting a role for noise and air pollution and effects of mitigation strategies. European Heart Journal 38(8), 550-556. https://doi.org/10.1093/eurheartj/ehw269

#### Sound check: How noisy are cities?

#### **AFRICA**

- Abuja, Nigeria Algiers, Algeria Cape Coast Metropolis, Ghana Ibadan, Nigeria - Morogoro, Tanzania - Nairobi, Kenya
- Schwela, D. (2021). Environmental noise challenges and policies in low-and middle-income countries. *South Florida Journal of Health* 2(1), 26-45. https://doi.org/10.46981/sfjhv2n1-003

#### Cairo, Egypt

Abas, S. and Tamura, A. (2003). Analysis of road traffic noise level and control in Greater Cairo, Egypt. *Acoustical Science and Technology* 24(6), 358-364. https://doi.org/10.1250/ast.24.358

#### **NORTH AMERICA**

#### Atlanta, USA, Los Angeles, USA

Lee, E. Y., Jerrett, M., Ross, Z., Coogan, P. F. and Seto, E. Y. (2014). Assessment of traffic-related noise in three cities in the United States. *Environmental Research* 132, 182-189. https://doi.org/10.1016/j.envres.2014.03.005

#### Montreal, Canada

Ragettli, M. S., Goudreau, S., Plante, C., Fournier, M., Hatzopoulou, M., Perron, S. *et al.* (2016). Statistical modeling of the spatial variability of environmental noise levels in Montreal, Canada, using noise measurements and land use characteristics. *Journal of Exposure Science & Environmental Epidemiology* 26(6), 597-605. https://doi.org/10.1038/jes.2015.82

#### New York, USA

McAlexander, T.P., Gershon, R.R. and Neitzel, R.L. (2015). Street-level noise in an urban setting: assessment and contribution to personal exposure. *Environmental Health* 14(1), 1-10. https://doi.org/10.1186/s12940-015-0006-y

#### San Diego, USA

San Diego County Government (2015). Noise Element. City of San Diego General Plan, 29 June. https://www.sandiego.gov/planning/programs/genplan. Accessed 7 July 2021

#### **Toronto, Canada**

Drudge, C., Johnson, J., MacIntyre, E., Li, Y., Copes, R., Ing, S. *et al.* (2018). Exploring night-time road traffic noise: A comprehensive predictive surface for Toronto, Canada. *Journal of Occupational and Environmental Hygiene* 15(5), 389-398. https://doi.org/10.1080/15459624.2018.1442006

#### **LATIN AMERICA**

**Bogota, Colombia - Puerto Vallarta, Mexico** 

Schwela, D. (2021). Environmental noise challenges and policies in low-and middle-income countries. *South Florida Journal of Health* 2(1), 26-45. https://doi.org/10.46981/sfjhv2n1-003

#### Santiago, Chile

Suárez, E. and Barros, J.L. (2014). Traffic noise mapping of the city of Santiago de Chile. *Science of the Total Environment* 466, 539-546. https://doi.org/10.1016/j.scitotenv.2013.07.013

#### Talca, Chile

Calquín, F., Ponce-Donoso, M., Vallejos-Barra, Ó. and Plaza, E. (2019). Influence of urban trees on noise levels in a central Chilean city. *Revista de la Facultad de Ciencias Agrarias UNCuyo* 51(1), 41-53. https://revistas.uncu.edu.ar/ojs3/index.php/RFCA/article/view/2336/1709

#### **EUROPE**

Barcelona, Spain

Lagonigro, R., Martori, J. C. and Apparicio, P. (2018). Environmental noise inequity in the city of Barcelona. *Transportation Research Part D: Transport and Environment* 63, 309-319. https://doi.org/10.1016/j.trd.2018.06.007

#### Belgrade, Serbia

Paunović, K., Belojević, G. and Jakovljević, B. (2014). Noise annoyance is related to the presence of urban public transport. *Science of the Total Environment* 481, 479-487. https://doi.org/10.1016/j.scitotenv.2014.02.092

#### **London, United Kingdom**

Smith, R.B., Beevers, S.D., Gulliver, J., Dajnak, D., Fecht, D., Blangiardo, M. *et al.* (2020). Impacts of air pollution and noise on risk of preterm birth and stillbirth in London. *Environment International* 134, 105290. https://doi.org/10.1016/j.envint.2019.105290

#### Lyon, France

Pierrette, M., Marquis-Favre, C., Morel, J., Rioux, L., Vallet, M., Viollon, S. *et al.* (2012). Noise annoyance from industrial and road traffic combined noises: A survey and a total annoyance model comparison. *Journal of Environmental Psychology* 32(2), 178-186. https://doi.org/10.1016/j.jen-vp.2012.01.006

#### Madrid, Spain

Linares, C., Culqui, D., Carmona, R., Ortiz, C. and Díaz, J. (2017). Short-term association between environmental factors and hospital admissions due to dementia in Madrid. *Environmental Research* 152, 214-220. https://doi.org/10.1016/j.envres.2016.10.020

#### Nis, Serbia

Prascevic, M.R., Mihajlov, D.I. and Cvetkovic, D.S. (2014). Measurement and evaluation of the environmental noise levels in the urban areas of the city of Nis (Serbia). *Environmental Monitoring and Assessment* 186(2), 1157-1165. https://doi.org/10.1007/s10661-013-3446-2

#### Paris, France

Méline, J., Van Hulst, A., Thomas, F., Karusisi, N. and Chaix, B. (2013). Transportation noise and annoyance related to road traffic in the French RECORD study. *International Journal of Health Geographics* 12(1), 1-13. https://doi.org/10.1186/1476-072X-12-44

#### Rome, Italy

Ancona, C., Badaloni, C., Mattei, F., Cesaroni, G., Stafoggia, M. and Forastiere, F. (2017). 2053-Health impact assessment of air pollution, noise, and lack of green in Rome. *Journal of Transport & Health* 5, S42-S43. https://doi.org/10.1016/j.jth.2017.05.331

#### Stockholm, Sweden

Edqvist, M. and Wärnsby, M. (2014). Environmental Noise in Urban Areas - Moving towards Greater Acceptance?. *Noise & Vibration Worldwide*, 45(2). https://doi.org/10.1260%2F0957-4565.45.2.25

#### Tirana, Albania

Laze, K. (2017). Findings from measurements of noise levels in indoor and outdoor environments in an expanding urban area: a case of Tirana. *Noise Mapping* 4(1), 45-56. https://doi.org/10.1515/noise-2017-0003

#### **Tokat, Turkey**

Ozer, S., Yilmaz, H., Yeşil, M. and Yeşil, P. (2009). Evaluation of noise pollution caused by vehicles in the city of Tokat, Turkey. *Scientific Research and Essays* 4(11), 1205-1212. https://academicjournals.org/journal/SRE/article-abstract/5C0659218851

#### **WEST ASIA**

#### Ahvaz, Iran

Mohammadi, M. J., Charkhloo, E., Geravandi, S., Takdastan, A., Rahimi, S., Yari, A. R. *et al.* (2017). Road traffic noise in urban environments in Ahvaz city, Iran. *Fresenius Environmental Bulletin* 26(4), 2746-2751. https://core.ac.uk/download/pdf/211573334.pdf

#### Amman, Jordan

Jamrah, A., Al-Omari, A. and Sharabi, R. (2006). Evaluation of traffic noise pollution in Amman, Jordan. *Environmental Monitoring and Assessment* 120(1), 499-525. https://doi.org/10.1007/s10661-005-9077-5

#### Beirut, Lebanon - Damascus, Syria - Tabriz, Iran

Schwela, D. (2021). Environmental noise challenges and policies in low-and middle-income countries. *South Florida Journal of Health* 2(1), 26-45. https://doi.org/10.46981/sfjhv2n1-003

#### Erbil, Iraq

Saber, S. (2014). Environmental noise with solutions: A case study. *International Journal of Advanced and Applied Sciences* 1(2), 6-14. http://www.science-gate.com/IJAAS/V1I2.html

#### Hebron

Salhab, Z. and Amro, H. (2012). Evaluation Of Vehicular Noise Pollution In The City Of Hebron, Palestine. *International Journal of Modern Engineering Research* 2(6), 4307-4310. https://www.semanticscholar.org/paper/Evaluation-Of-Vehicular-Noise-Pollution-In-The-City-Salhab-Amro/1b657b61eeee5caffeab7b7a98f8fbe5b9c750f6

#### Irbid, Jordan

Odat, S.A. (2015). Noise Pollution in Irbid City-Jordan. *Fluctuation and Noise Letters* 14(04), 1550037. https://doi.org/10.1142/S0219477515500376

#### **SOUTH ASIA**

#### Asansol, India - Kathmandu, Nepal - Moradabad, India

Schwela, D. (2021). Environmental noise challenges and policies in low-and middle-income countries. *South Florida Journal of Health* 2(1), 26-45. https://doi.org/10.46981/sfjhv2n1-003

#### Colombo, Sri Lanka

Nagodawithana, N. S., Pathmeswaran, A., Pannila, A. S., Wickramasinghe, A. R. and Sathiakumar, N. (2016). Environmental pollution by traffic noise in the city of Colombo, Sri Lanka. *Asian Journal of Water, Environment and Pollution* 13(3), 67-72. https://doi.org/10.3233/AJW-160028

#### Delhi, India

Akhtar, N., Ahmad, K. and Gangopadhyay, S. (2012). Road traffic noise mapping and a case study for Delhi region. *International Journal of Applied Engineering and Technology* 2(4), 39-45. https://www.cibtech.org/J-EN-GINEERING-TECHNOLOGY/PUBLICATIONS/2012/Vol\_2\_No\_4/06-015... Nasim...Road...Region...39-45.pdf

#### Dhaka, Bangladesh

Riyad, R.H., Amin, A. and Mazumder, M. (2020). A Study of Noise Pollution by Traffic during Peak and Off Peak Hour in Dhaka City. *Journal of Innovations in Civil Engineering and Technology*, 2(2), 43-53. https://dergipark.org. tr/en/pub/jiciviltech/issue/58477/787543

#### Faisalbad, Pakistan - Islamabad, Pakistan - Karachi, Pakistan

Rahman Farooqi, Z. U., Nasir, M. S., Nasir, A., Zeeshan, N., Ayub, I., Rashid, H. *et al.* (2017). Evaluation and analysis of traffic noise in different zones of Faisalabad—an industrial city of Pakistan. *Geology, Ecology, and Landscapes* 1(4), 232-240. https://doi.org/10.1080/24749508.2017.1389454

#### Jaipur, India

Agarwal, S. and Swami, B. L. (2010). Status of ambient noise levels in Jaipur City. *Environment Conservation Journal* 11(1-2), 105-108. https://environcj.in/wp-content/uploads/issues/2010/12/105-108.pdf

#### Kolkata, India

Buragohain, D. (2020). A report on noise level status in different areas of South Kolkata, India. *International Research Journal of Modernization in Engineering Technology and Science* 2(3), 395-398. https://www.irjmets.com/uploadedfiles/paper/volume2/issue\_3\_march\_2020/249/1628082963.pdf

#### Rajshahi, Bangladesh

Bari, M.N., Biswas, A. and Baki, A.A. (2018). *Conference: Determination of Noise Level of Different Places of Rajshahi City*. Khulna, 9-11 February 2018. Khulna University of Engineering & Technology, Bangladesh

#### Tangail, Bangladesh

Hoque, M. M. M., Basak, L. K., Rokanuzzaman, M. and Roy, S. (2013). Level of noise pollution at different locations in Tangail municipal area, Bangladesh. *Bangladesh Journal of Scientific Research* 26(1-2), 29-36. https://doi.org/10.3329/bjsr.v26i1-2.20228

#### EAST ASIA, SOUTH EAST ASIA AND THE PACIFIC

#### **Auckland, New Zealand**

Auckland Council (2016). Noise and vibration, 8 July. https://unitaryplan. aucklandcouncil.govt.nz/HTMLSept/Part%203/Chapter%20H/6%20General/Chapter%20H%20-%206.2%20Noise%20and%20vibration.htm. Accessed 7 July 2021

#### Bangkok, Thailand - Kota Bharu, Malaysia - Kuala Lumpur, Malaysia

Schwela, D. (2021). Environmental noise challenges and policies in low-and middle-income countries. *South Florida Journal of Health* 2(1), 26-45. https://doi.org/10.46981/sfjhv2n1-003

#### **Hong Kong, China**

To, W. M., Mak, C. M. and Chung, W. L. (2015). Are the noise levels acceptable in a built environment like Hong Kong? *Noise & Health* 17(79), 429. https://doi.org/10.4103/1463-1741.169739

#### Hanoi, Viet Nam - Ho Chi Minh City, Viet Nam

Nguyen, T.L., Nguyen, H.Q., Yano, T., Nishimura, T., Sato, T. Morihara, T. et al. (2012). Comparison of models to predict annoyance from combined noise in Ho Chi Minh City and Hanoi. *Applied Acoustics* 73(9), 952-959. https://doi.org/10.1016/j.apacoust.2012.04.005

#### **Hue, Viet Nam**

Nguyen, M. K. (2014). Community response to road traffic noise in Hue City, Vietnam. *Environment and Natural Resources J* 12(2), 24-28. https://ssrn.com/abstract=3237251

#### Jakarta, Indonesia

Prasetyo, S., Kusnoputranto, H., Alikodra, H. and Koestoer, R. (2016). Model of noise propagation in urban area: A case study in Jakarta. *OIDA International Journal of Sustainable Development* 9(02), 45-50. https://ssrn.com/abstract=2739810

#### Manila, The Philippines

Dulay, L.E.R., Galvan, M.D.K.P., Puyaoan, R.J.M., Sison, A.A.Y., Natanauan, N.S. and Hernandez, P.M.R. (2018). Occupational noise exposure of traffic enforcers in selected streets in the city of Manila. *Acta Medica Philippina* 52(3). https://doi.org/10.47895/amp.v52i3.406

#### Melbourne, Australia

Hanigan, I. C., Chaston, T. B., Hinze, B., Dennekamp, M., Jalaludin, B., Kinfu, Y. *et al.* (2019). A statistical downscaling approach for generating high spatial resolution health risk maps: a case study of road noise and ischemic heart disease mortality in Melbourne, Australia. *International Journal of Health Geographics* 18(1), 1-10. https://doi.org/10.1186/s12942-019-0184-x

## Soundscape management: From noise mitigation to desirable soundscape

#### Sight and sound

Ratcliffe, E. (2021). Sound and soundscape in restorative natural environments. *Frontiers in Psychology* 12:570563. https://doi.org/10.3389/fpsyg.2021.570563

#### **Green solutions**

Van Renterghem, T. (2019). Towards explaining the positive effect of vegetation on the perception of environmental noise. *Urban Forestry & Urban Greening* 40. https://doi.org/10.1016/j.ufug.2018.03.007

#### Soundscape

Brown, L. A. (2012). A Review of Progress in Soundscapes and an Approach to Soundscape Planning. *International Journal of Acoustics and Vibration* 17(2), 73-81. https://doi.org/10.20855/ijav.2012.17.2302

Epstein, M.J. (2019). Healing the urban soundscape: reflections and reverberations. *Cities & Health* 5, 74-81. https://doi.org/10.1080/23748834.2019.1 676628

Kang, J., Aletta, F., Gjestland, T.T., Brown, L.A., Botteldooren, D., Schulte-Fort-kamp, B., Lercher, P. et al. (2016). Ten questions on the soundscapes of the built environment. *Building and Environment* 108, 284-294. https://doi.org/10.1016/j.buildenv.2016.08.011

Sztubecka, M., Skiba, M., Mrówczy´, M. and Mathias, M. (2020). Noise as a Factor of Green Areas Soundscape Creation. *Sustainability* 12, 999. https://doi.org/10.3390/su12030999

#### **Tree belts**

Van Renterghem, T. (2014). Guidelines for optimizing road traffic noise shielding by non-deep tree belts. *Ecological Engineering* 69, 276-286. http://dx.doi.org/10.1016/j.ecoleng.2014.04.029

#### **Green roofs**

Nilsson, M., Klæboe, R., Bengtsson, J., Forssén, J., Hornikx, M., Van der Aa, B., Rådsten-Ekman, M. *et al.* (2013). Novel solutions for quieter and greener cities. Report of the research project "HOlistic and Sustainable Abatement of Noise by optimized combinations of Natural and Artificial means" (HOSANNA). Chalmers University of Technology. https://research.chalmers.se/en/publication/208780

#### **Electric vehicles**

- Campello-Vicente, H., Peral-Orts, R., Campillo-Davo, N. and Velasco-Sanchez, E., (2017). The effect of electric vehicles on urban noise maps. *Applied Acoustics*, 116. http://dx.doi.org/10.1016/j.apacoust.2016.09.018
- Cesbron, J., Bianchetti, S., Pallas, M-A., Le Bellec, A., Gary, V. and Klein, P. (2021). Road surface influence on electric vehicle noise emission at urban speed. *Noise Mapping* 8(1), 217-227. https://doi.org/10.1515/noise-2021-0017

#### **Pathway intervention**

Brown, A.L. and van Kamp, I. (2017). WHO Environmental Noise Guidelines for the European Region: A Systematic Review of Transport Noise Interventions and Their Impacts on Health. *International Journal of Environmental Research and Public Health* 14, 873. https://doi.org/10.3390/ijerph14080873

#### Mitigation at source

Nilsson, M., Klæboe, R., Bengtsson, J., Forssén, J., Hornikx, M., Van der Aa, B., Rådsten-Ekman, M. *et al.* (2013). Novel solutions for quieter and greener cities. Report of the research project "HOlistic and Sustainable Abatement of Noise by optimized combinations of Natural and Artificial means" (HOSANNA). Chalmers University of Technology. https://research.chalmers.se/en/publication/208780

#### **Noise barriers**

European Environment Agency (2020). Environmental noise in Europe — 2020. Luxembourg: Publications Office of the European Union. https://doi.org/10.2800/686249

#### **Vegetated noise barriers**

- Nilsson, M., Klæboe, R., Bengtsson, J., Forssén, J., Hornikx, M., Van der Aa, B., Rådsten-Ekman, M. *et al.* (2013). Novel solutions for quieter and greener cities. Report of the research project "HOlistic and Sustainable Abatement of Noise by optimized combinations of Natural and Artificial means" (HOSANNA). Chalmers University of Technology. https://research.chalmers.se/en/publication/208780
- Van Renterghem, T., Forssén, J., Attenborough, K., Jean, P., Defrance, J., Hornikx, M. and Kang, J. (2015). Using natural means to reduce surface transport noise during propagation outdoors. *Applied Acoustics*, 92. http://dx.doi.org/10.1016/j.apacoust.2015.01.004

#### **Ecosystem services**

- Bratman, G.N., Hamilton, J.P. and Daily, G.C. (2012). The impacts of nature experience on human cognitive function and mental health. *Annals of the New York Academy of Sciences* 1249(1), 118-136. http://doi.org/10.1111/j.1749-6632.2011.06400.x
- Francis, C.D., Newman, P., Taff, B.D., White, C., Monz, C.A., Levenhagen, M. *et al.* (2017). Acoustic environments matter. Synergistic benefits to humans and ecological communities. *Journal of Environmental Management* 203, 245-254. http://doi.org/10.1016/j.jenvman.2017.07.041
- Ratcliffe, E. (2021). Sound and soundscape in restorative natural environments. *Frontiers in Psychology* 12:570563. https://doi.org/10.3389/fpsyg.2021.570563
- Veisten, K., Smyrnova, Y., Klæboe, R., Hornikx, M., Mosslemi, M. and Kang, J. (2012). Valuation of Green Walls and Green Roofs as Soundscape Measures: Including Monetised Amenity Values Together with Noise-attenuation Values in a Cost-benefit Analysis of a Green Wall Affecting Courtyards. *International Journal of Environmental Research and Public Health* 9, 3770-3788. https://doi.org/10.3390/ijerph9113770

#### **Green space**

- Alvarsson, J.J., Wiens, S. and Nilsson, M.E. (2010). Stress recovery during exposure to nature sound and environmental noise. *International Journal of Environment & Public Health* 7, 1036–1046. https://doi.org/10.3390/ijerph7031036
- Van Renterghem, T. (2019). Towards explaining the positive effect of vegetation on the perception of environmental noise. *Urban Forestry & Urban Greening* 40. https://doi.org/10.1016/j.ufug.2018.03.007

#### **Quiet space**

- Cerwén, G. (2019). Listening to Japanese Gardens: An Autoethnographic Study on the Soundscape Action Design Tool. *International Journal of Environmental Research and Public Health* 16(23), 4648; https://doi.org/10.3390/ijerph16234648
- Matsinos, G.Y., Tsaligopoulos, A. and Economou, C. (2017). Identifying the Quiet Areas of a Small Urban Setting: The Case of Mytilene. *Global NEST Journal* 19, 674–681. https://doi.org/10.30955/gnj.001817

#### **Place-making**

Yelmi, P. (2016). Protecting contemporary cultural soundscapes as intangible cultural heritage: sounds of Istanbul. *International Journal of Heritage Studies* 22(4), 302-311. http://dx.doi.org/10.1080/13527258.2016.1138237





Recent years have seen devastating wildfires in many regions of the world, following heatwaves and droughts. Much news coverage focuses on Northern hemisphere wildfires destroying towns, such as during the extraordinary 2020 fire season in the western United States.<sup>1</sup> The extensive 2021 evacuations from the Greek island of Euboea brought haunting images of what researchers suggest will become more frequent events in Mediterranean countries.<sup>2</sup>

Catastrophic wildfires rage in the global South as well. In 2019/2020, Australia experienced the unprecedented Black Summer fires, with news stories and shocking images broadcast internationally.<sup>3</sup> Despite being a country shaped by fire in many ways, the sheer scale and intensity of the Black Summer fires brought into focus how global warming is adding to wildfire risk.<sup>4-7</sup> The fires burned over 24 million hectares, thousands of homes were destroyed and 33 people lost their lives.<sup>3</sup> The 2019-2020 massive fires destroyed critical habitats for hundreds of species, including those already threatened with extinction.<sup>8</sup>

In Latin America, the rapid and widespread deforestation of savannahs and tropical rainforests, compounded by droughts and the limitations of existing fire management policies, has led to disastrous wildfires in recent decades. 9-11 In 2019, more than 6 million hectares burned in the Chiquitania, Cerrado and Amazon regions in Bolivia, Brazil, Colombia, Paraguay and Peru, mostly within protected areas of native vegetation. 12,13 During the dry season of 2020, another long and destructive wave of wildfires swept through the area. 14,15 Across Africa, fires are visible in satellite imagery throughout the year, adding up to vast burned areas in observation and monitoring records. 15

Over continents and biomes, there are similarities among these extreme wildfire events in the form of underlying risk factors, hazards and consequences for society and the environment. Long-term effects on physical and mental health are not limited to those fighting wildfires, evacuated, or suffering great loss. 16-20 Smoke and particulate matter from wildfires deliver significant consequences for human health in downwind settlements, sometimes thousands of kilometres from the source. 21-23 Research suggests that the most vulnerable – women, children, elderly, disabled and the poor – suffer the worst ongoing damage from their wildfire exposure, echoing the acknowledged understanding of this same result as the common outcome from most disasters. 24,25

The observed trends towards more dangerous fire weather conditions for wildfires are likely to continue increasing, due to mounting concentrations of atmospheric greenhouse gases and attendant escalation of extreme-wildfire risk factors. 4,6,26-34 Beyond changing climate, the heightened intensity of some wildfires can be attributed to land-use change and fire management approaches that do not appreciate the close relationships, evolved over millennia, between vegetation and fire. 11,35-38

With compounding effects of a heating climate that extends fire seasons and can deliver more natural ignition events, of changes in land use that introduce more combustible fuel and ignition risks, and of more communities built at the wildland-urban interface, significant challenges lie ahead as we learn more about how to live with the fire component of the ecosystems we occupy.

"The observed trends towards more dangerous weather conditions for wildfires are projected to continue increasing, due to mounting concentrations of atmospheric greenhouse gases, with escalating risk

factors."

On 11 July 2012, more than 25,000 hectares of boreal forests were burning across central and eastern Siberia, Russia. Uncontrolled wildfires were alight from Yugra in the west to Sakhalin in the east. This satellite image shows fires raging near the Aldan River in Yakutia on 10 July 2012.

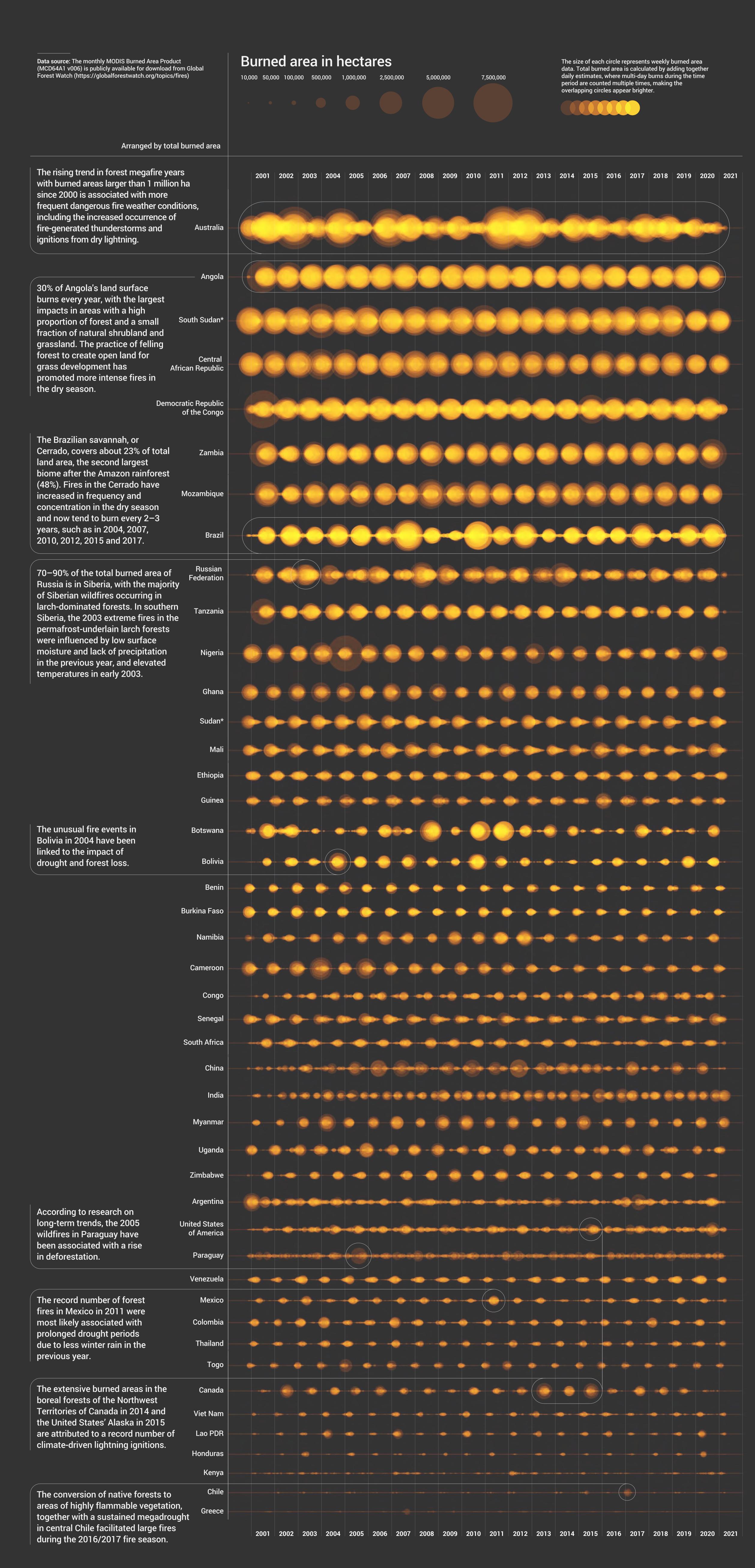
Source: NASA Earth Observatory

# Burned areas in the last two decades

This chart illustrates global burned area patterns from 2000 to March 2021, using the remote sensing data set from NASA's Moderate Resolution Imaging Spectroradiometer (MODIS).

From 2002 to 2016, approximately 423 million hectares of the Earth's land surface burned annually, the majority (67%) on the African continent.<sup>39</sup> A related analysis estimated that from 2003 to 2016 over 13 million individual fires occurred globally, each lasting 4–5 days. 15 On average, each ignition burned an area of 440 hectares globally, while in Australia individual fires burned up to 1,790 hectares.<sup>15</sup>

The data includes all types of burned areas detected - including cropland, pasture, and natural vegetation – regardless of the ignition source, fire types, or reason for burning.





# Wildfires in the Anthropocene

# Fire ecology

#### What is a wildfire?

A wildfire is a free-burning vegetation fire, including fires that can pose significant risk to social, economic, or environmental values. It may be started maliciously, accidentally, or through natural means.38

A wildfire can be short in duration and small in area but more commonly burns for an extended period of time and over a wide area. The behaviour of a wildfire can be largely benign around its perimeter but will sometimes be characterized by periods of rapid spread and intense behaviour at its front, against which suppression and other risk mitigation efforts may be ineffective. The impacts of a wildfire may be immediately and directly apparent or may materialize some time after the fire is extinguished.<sup>38</sup>

as clearing land after industrial deforestation and for agriculture or human settlement, managing pastures for grazing livestock, and negligence.38 Depending on the interactions between vegetation and climate, wildfires

While wildfires can occur naturally, most are a result of human actions such

generally behave according to a pattern specific to the surrounding ecosystem, known as the fire regime. The attributes of a fire regime include frequency, burn extent, intensity, severity and seasonality.

# Wildfire and ecosystems

Wildfires play a key role in maintaining ecological functions and biodiversity. Many ecosystems evolved to incorporate wildfire recurrence and depend on them to maintain ecosystem health. For instance, some plants need recurring fires to trigger germination and burn off competing vegetation. Because species in a given habitat have adapted to a specific fire regime, any change can impact both species and ecosystem as a whole.

#### Wildfires can occur naturally when three elements combine:

**Fuel** 

Ignition heat from the sun sufficient combustible or lightning strike materials to feed the to ignite a fire flames

Weather conditions such as temperature, wind, or relative humidity to enable spread

#### **Types of wildfires** Depending on biomass fuel and weather conditions, there are three

types of wildfire. A single fire event may exhibit all or a combination of these three fire types.

# **Crown fires**

**Ground fires** 

These ascend from ground to tree crown and can spread through the forest canopy. Common in Mediterranean-climate woodlands and boreal forests. The most intense and dangerous wildfires, often the most difficult to suppress. Spread generally requires heavy fuel loads and strong winds.

These burn through leaf litter, dead material and vegetation on the ground. Predominant and frequent in grasslands and savannahs where productivity is high. Also common in woodlands and forests where litter is the main fuel. Surface fires can spread vertically by igniting bushes and shrubs to become crown fires.

Difficult to fully suppress, ground fires can smoulder over winter and may re-emerge in spring. Most common in peatlands and bogs, and can develop into surface fires.

These burn decomposed organic subsurface layers of soil and usually do not produce visible flames.


**Surface fires** 

In fire-prone ecosystems, many plant species depend on recurring fires in their life cycle. Fires trigger flowering, seed dispersal, or seed germination.<sup>36</sup>

Fire-dependent plants



in cones for years until a fire event triggers their release.



and in perennial grasses.

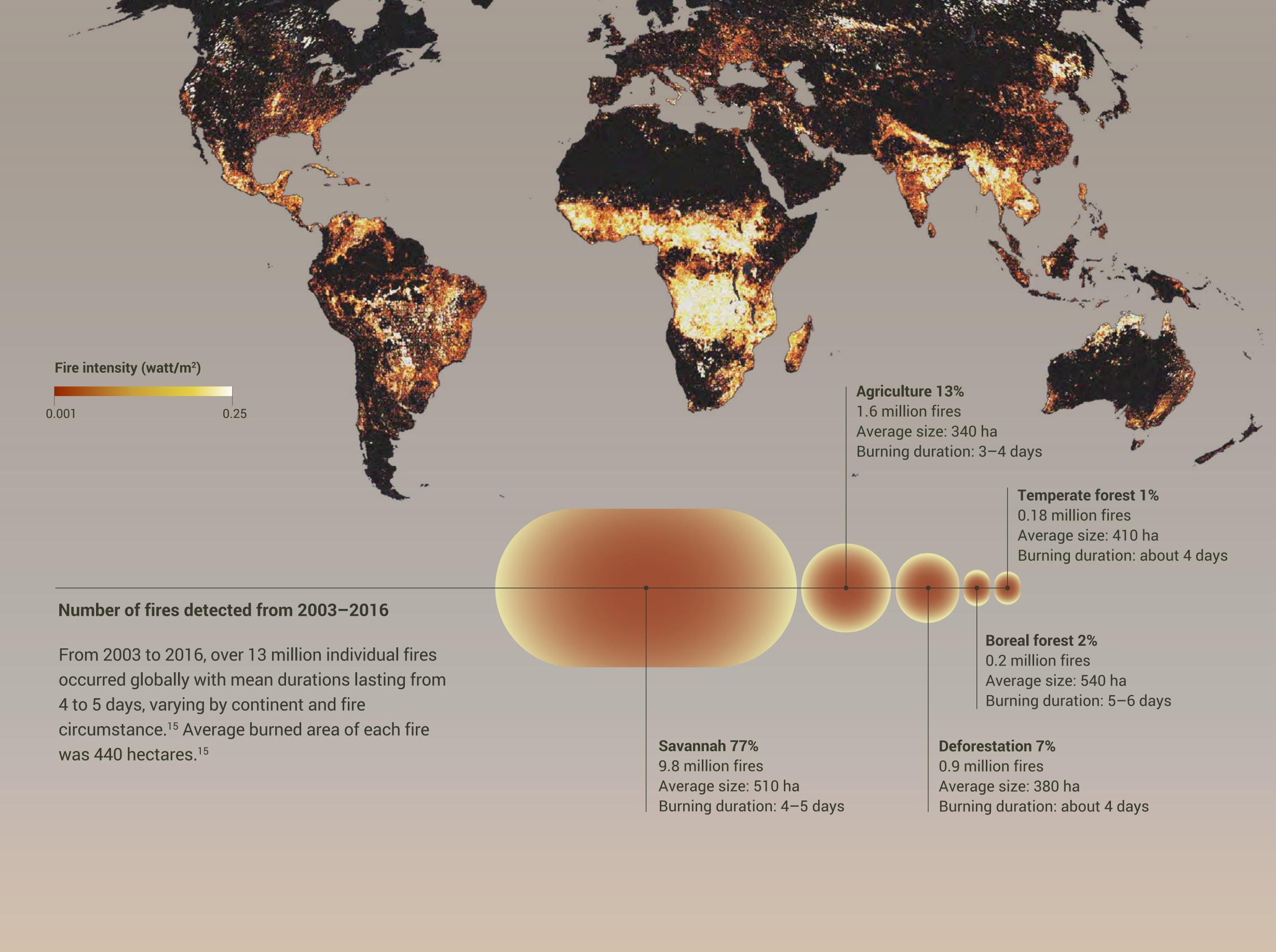
fire-prone shrublands.

#### The map shows active fires of all types observed from 1 January to 20 September 2021. The image was created by merging still frames extracted from NASA's time-lapse video of active fires. For best viewing

Where fires burn

**See the timelapse** ▶

of the dynamic changes in fire intensities over time, go to NASA Scientific Visualization Studio.



#### **Biome Tropical Tropical** rainforest savannah

Fire regimes are changing

Changing fire regimes in selected biomes

dry forests

The table adapted from Bowman et al. (2011)<sup>35</sup> summarizes how

following global industrialization.

Mid-latitude

desert

regimes in selected biomes from low to high latitudes have changed

**Mid-latitude North** 

**American seasonally** 

**Boreal** 

forest

Frequent fires in dry Infrequent high-intensity Very infrequent Infrequent fires following Frequent low-intensity **Pre-industrial** wet periods that enable surface fires limiting low-intensity surface fires season causing spatial crown fires causing fire regime replacement of entire with negligible long-term heterogeneity in tree recruitment of trees fuel build-up effects on biodiversity density forest stands Increased high-intensity Frequent surface fires Reduced fire due to heavy Frequent fires due to the Fire suppression causing **Post-industrial** wildfires associated with associated with forest grazing causing increased introduction of alien high densities of juveniles fire regime clearance causing a switch and infrequent woody species flammable grasses global warming causing to flammable grassland or loss of soil carbon and high-intensity crown fires recruitment agricultural fields switch to treeless vegetation Source: Adapted from Bowman et al. (2011)<sup>35</sup>. Published with permission from John Wiley & Sons Ltd. Photo credit for mid-latitude North American seasonally dry forest: kenkistler / Shutterstock.com

Land use

1985

Land-use change

range of ecosystems.<sup>35</sup>

Land-use changes associated with agriculture, deforestation and urban

development are driving substantial changes to fire patterns in a wide

People frequently use fires to manage land where wildfires are rare, or

Land use

2020

suppress fires where wildfires are common. Land conversion from becomes ecosystem conversion at larger scale.41 native vegetation changes fuel properties that may lead to higher severity or frequency of wildfires. In Brazil, land-use changes such as deforestation and agriculture have resulted in an increase in fires across the country, including in the Amazon rainforest region where fires were previously rare.

2010-2020

Around the Mediterranean, reduction in pastoral activities has converted

In tropical rainforests where most species have not evolved to recover

rapidly from fire, wildfire is often used to convert forests to ranches and

farmlands. This land clearing changes fire regimes at local scale, which

grasslands into highly flammable shrublands.<sup>36</sup>

Agriculture Fire scars Savannah Pasture Source: MapBiomas Project - Collection 6 of the Annual Series of Land Use and Land Cover Maps of Brazil available at http://mapbiomas.org. MapBiomas Project is a multi-institutional initiative to generate annual land use and land cover maps from automatic classification processes applied to satellite imagery.

Fire scars

Forest

Urban development at the wildland-urban interface requires that fire risks

**Expanding wildland-urban interface** 

be managed and aggressively suppressed, resulting in changes to natural increased in the last decades. Rapid urbanization along the forest fire regimes.<sup>42</sup> edges, accumulation of biomass fuels from decades of fire suppression and extreme drought and heat exacerbated by climate change Land development not only modifies vegetation, but the fire suppression contribute to the surge in large fires. and exclusion policies, intended to protect human lives and properties, also lead to fuel accumulation and severe fires when they do burn.35,37

The burned area and average size of wildfires in California, USA, have

Fires in Fires in Fires in Fires in Fires in Fires in 2020s 1980s 2000s 2010s 970s 1990s

# Source: NASA Earth Observatory (https://earthobservatory.nasa.gov/images/148908/whats-behind-californias-surge-of-large-fires)

fire-tolerant species to flourish.

Fire and invasive species

Human activity is largely responsible for introducing invasive species

that can alter fire regimes by changing the vegetation structure within the ecosystem, changing fuel quantity and properties.<sup>37</sup> Altered fire regimes can create conditions unsuitable for native

vegetation to recover after a wildfire, but suitable for invading

Across many ecoregions of the USA, invasion by certain non-native grasses has increased fire occurrence by 230% and fire frequency by 150%.44 Many invasive grasses have high fuel biomass and low moisture, creating

grasses germinate seeds when cued by heat and smoke.

conditions favourable for wildfires. Some of the most successful invasive



"Globally, many types of extreme weather events are now more intense and occurring more frequently than in the past due to anthropogenic climate change. Hotter temperatures, coupled with more droughts, lead to longer fire seasons and more likelihood of dangerous fire weather conditions."

Globally, many types of extreme weather events are now more intense and occurring more frequently than in the past due to anthropogenic climate change.<sup>27,28</sup> Long-term warming trends show that most years are now hotter than those observed before 1950 in 41 out of the world's 45 regions.<sup>28</sup> Hotter temperatures, coupled with more droughts, lead to longer fire seasons and more likelihood of dangerous fire weather conditions.<sup>1,26-34,60,66</sup>

Research focusing on western North America shows that heatwaves and multi-year droughts are not only fostering more wildfires, but the wildfires are increasing in severity and burning larger areas. 30,34,61 In South America, severe and prolonged droughts and higher air temperatures are associated with increased fire incidence and severity in humid tropical areas and seasonally flooded wetlands, including areas where wildfires were unprecedented. 14,62-65 In the temperate climate region of Australia, rainfall in the period leading to the fire season has declined by over 10 per cent since the late 1990s. 67 Based on over 100 years of data, 2019 was Australia's hottest and driest year on record. 5,66,67 In Chile, New Zealand and parts of Africa, research has also shown the influence of climate change in increased drought conditions and forest fire activity. 62,68-71 In Southern Europe and around the Mediterranean Sea, climate change is likewise driving more dangerous fire weather conditions as the entire Basin transitions into a more arid system. 228,35,72,73

Lightning is an important natural ignition source for wildfires and frequency of lightning strikes in some parts of the world are projected to increase with a changing climate. In recent years climate-driven lightning ignitions account for the majority of burned areas in the North American boreal forests. An increased frequency of dry lightning — a type of lightning that occurs with little or no precipitation — has also been documented in some parts of southeast Australia in recent decades, while some areas experienced a decline. Of the total area burned by wildfires, a significant proportion can be attributed to lightning ignitions, because they can occur variably over time and space and they spread in remote regions that are difficult to reach with response capabilities.

Another phenomenon that has become more frequently reported in Australia and North America in recent decades is the fire-generated thunderstorm. Activities A characteristic of more extreme fire events, these thunderstorms form in wildfire smoke plumes, generating what are known as pyrocumulonimbus clouds. The frequency of weather conditions associated with the occurrence of fire-generated thunderstorms is increasing over time in parts of southern Australia, with these increases projected to continue. Fire-generated thunderstorms can contribute to more dangerous conditions for fires on the ground, including more erratic wind speeds and changes in direction, as well as generating lightning that can ignite new fires far beyond the fire front. They illustrate the risk of dangerous feedback loops between the fire and atmospheric processes.

Available biomass fuel is a key factor driving fire intensity under the uncertain influence of climate change. Fuel loads may increase due to the CO<sub>2</sub> fertilization effect when higher carbon dioxide concentrations at ground level encourage certain plant types to thrive. 91-93 While the bulk of organic material could increase, lower relative humidity would turn the greater bulk into dry fuels for wildfires. Fuel load has also increased due to the practice of wildfire exclusion in some cases. 26,94 Better comprehension of fire-dependent ecosystems, and fire ecology as a whole, is fostering the shift toward integrated fire management including the use of controlled and prescribed burning at appropriate times and under the correct conditions to reduce fuel loads. 42,95

While climate change is already influencing wildfires, wildland fires may likewise be influencing climate change. 28,96,97 Loss of the Amazon rainforest and thawing of Arctic permafrost are considered two possible tipping elements that could potentially accelerate climate change. 28,98,99 Recent research has indicated deforestation in the Amazon is shifting the region from a carbon sink to a carbon source and permafrost thaw is accelerating in the Siberian Arctic, with fires as contributing factors in both cases. 87,88,100

In November 2019, numerous bushfires were burning north of Sydney, Australia, with thick smoke blowing towards the coastal cities of Coffs Harbour and Port Macquarie. Air quality in the affected cities reached hazardous levels. Record-breaking temperatures, strong winds and a persistent lack of rainfall enabled massive bushfires across the state of New South Wales.

Source: NASA Earth Observatory.

#### Climate change:

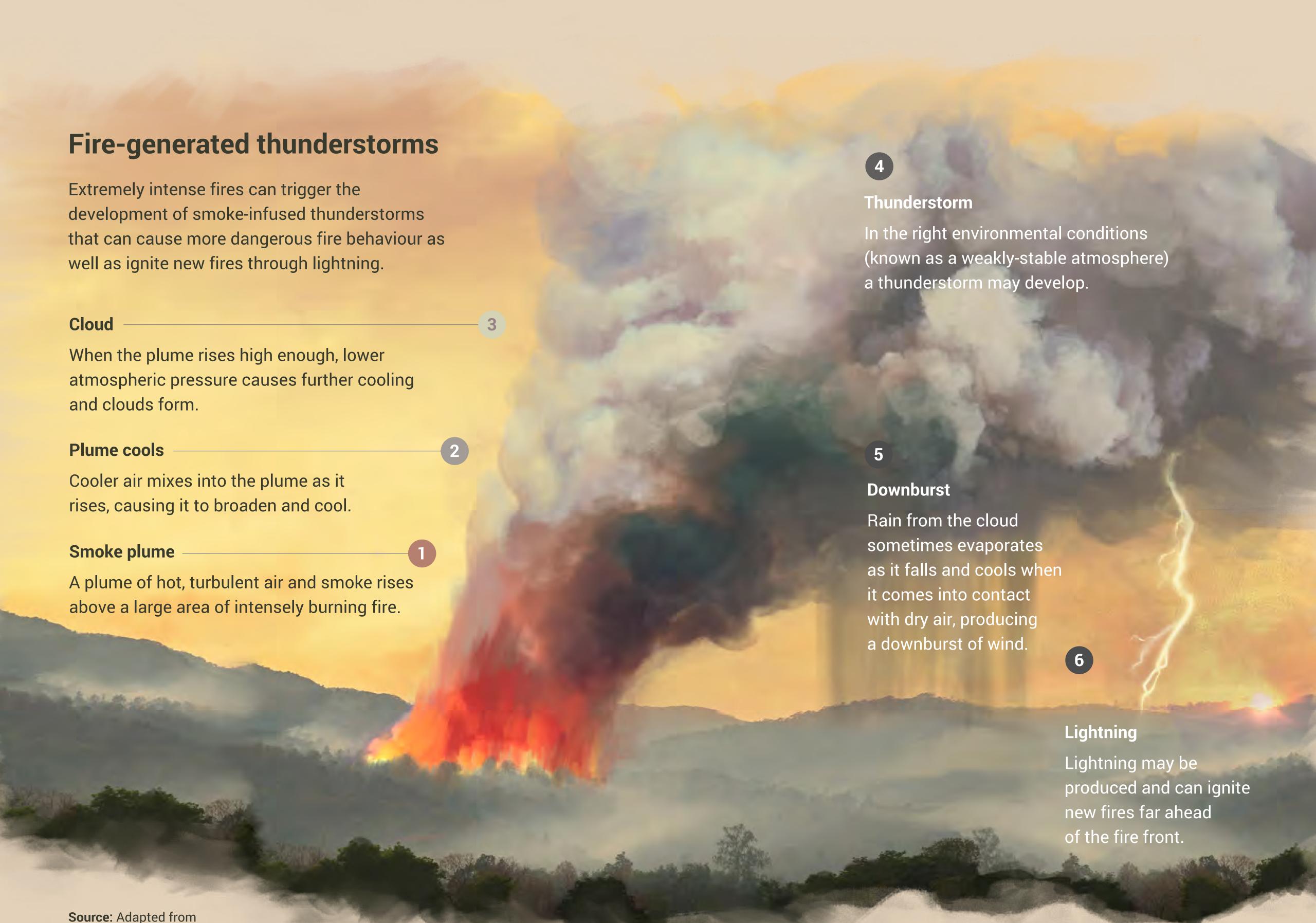
# Fire weather is becoming more extreme



Climate change is increasing the risk of large and more intense fires. 5,6,42 Climate directly affects the production and condition of biomass, and weather that supports fire ignition and propagation. In the months preceding fire season, prolonged warm and dry weather reduces vegetation moisture, increasing risks of fire ignitions that may develop into wildfires and spread. In contrast, unusually high rainfall increases plant growth that then may serve as fuel in the next dry season. Large fires in woody ecosystems occur during prolonged drought events, such as in regions affected by El Niño variability. 5,36

#### **Lightning ignition**

Lightning is an important natural ignition source for wildfires. Lightning strikes are projected to increase in frequency in some parts of the world as climate changes. Lightning ignition is the predominant driver of massive wildfires in the boreal forests of North America and northern Siberia.<sup>60</sup>





## Water pollution

Following severe wildfires, elevated sediment levels in rivers increase turbidity, alter water temperatures, and affect fish abundance.

National Environmental Science Programme

of the Australian Government 2020

Post-wildfire erosion brings a range of nutrients and contaminants into water bodies, affecting water quality and aquatic species.

Nutrients such as nitrogen and phosphorous released into water bodies can cause eutrophication and reduce the levels of dissolved oxygen, posing a risk to aquatic organisms.

See page 40 for a complete reference.

## Erosion

Wildfires increase the susceptibility of soil to erosion when exposed to postfire precipitation. Erosion normally occurs before vegetation has redeveloped. Slope failures can lead to catastrophic debris flows and landslides in some environments.

## Ocean fertilization

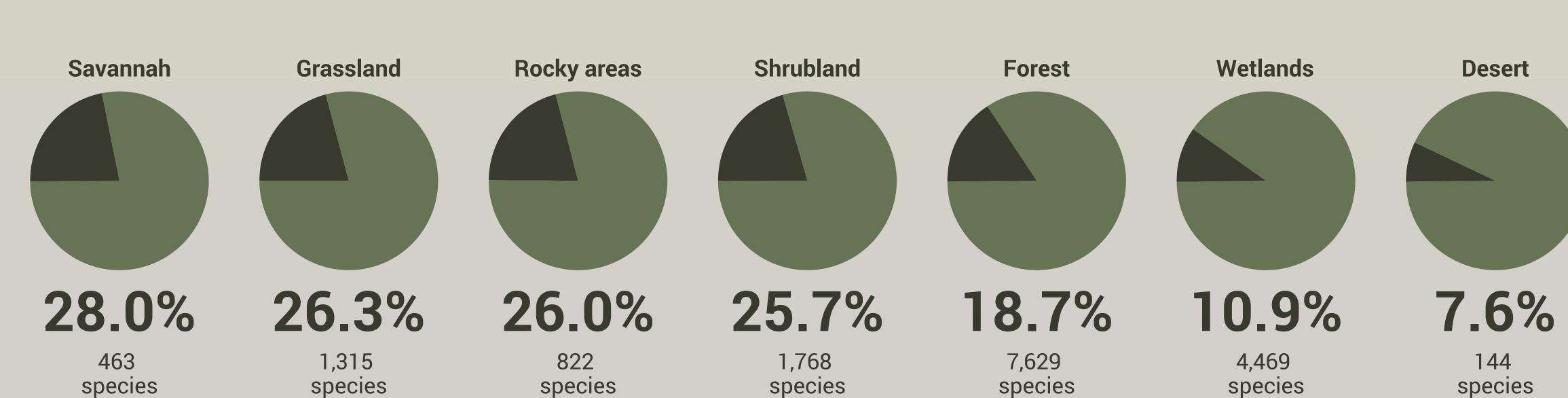
Large, intense wildfires release enormous amounts of aerosols, including bio-essential trace metals such as iron. Atmospheric transport of iron-rich aerosols from the 2019/2020 Australian extreme wildfires caused large-scale algal blooms in the South Pacific over a 4-month period.

## **Biodiversity loss**

More frequent and more intense wildfires can produce a long-term change in plant species composition and structure of forest ecosystems. Reburns may also become more common, potentially reducing post-fire regeneration. Depending on the original forest type, reburns could possibly result in a shift to non-forest vegetation.

# Species under threat of altered fire regimes

Percentage of species threatened by altered fire regimes including fire exclusion per habitat



# Wildfire management improvements in the face of further climate changes

As the loss and damages from extreme wildfires mount, needs for both prevention and response management approaches are gaining attention. The threats will only increase as anthropogenic climate change intensifies, including in cases where land-use changes fail to follow best practices to conserve ecosystem resilience and landscape integrity.

While developed country practices have often emphasized fire exclusion, many developing countries lack capacity to manage fires, beyond responding once the disaster becomes an immediate threat to life and property. Effective fire management is important in fire-dependent ecosystems, such as savannahs and grasslands, where fuel loads build up and increase fire risks, especially in the peak of the dry season.<sup>53</sup> Whether ignited by lightning or humans, fuel loads that have accumulated over years or decades can result in uncontrollable wildfires. In contrast to total fire exclusion approaches, recognition of indigenous practices that maintain manageable fuel loads and productive ecosystems through periodic controlled burns is now a common practice in some regions. 50,57,59,107,110 However, certain countries still follow wildfire suppression policies, where attempts to exclude fire completely from the landscape can add to the intensity and severity of dry season wildfires.<sup>55</sup>

# **Community-owned solutions in Latin America**



Divinópolis, Minas Gerais, Brazil Credit: Christyam de Lima / Shutterstock.com

The absence of adequate fire management policies in Latin America dates back some centuries. 55,101,102 Yet increasing extreme wildfire events have demanded special attention from rural, traditional and indigenous communities, who are not only directly affected by such disturbances, but are also restrained in managing their own territories in some cases.<sup>10</sup> These peoples have therefore implemented ancient fire management practices that deliver the safest outcomes by protecting themselves, conserving the natural ecosystems essential to their livelihoods, producing crops, and preventing wildfires spreading. 10,50,103

In the last decade some Latin American governments have recognized traditional fire knowledge and learn from these ancient fire management techniques to adjust their wildfire prevention strategies. 55,103 In 2014, a pilot programme of integrated fire management was initiated in Brazil, encouraged by the Brazilian-German Cooperation Project "Prevention, Control and Monitoring of Bushfires in the Cerrado", and inspired by a successful Australian abatement and carbon sequestration accounting methodology. 104,105

The programme started in 3 Cerrado protected areas and after 5 years scaled up to 74 areas distributed across all Brazilian biomes.

This integrated fire management reduced the area burned by late dry season wildfires by up to 57% and mitigated 36% of the associated greenhouse gas emissions. 50,106 In addition, more than 2,000 local, traditional and indigenous fire brigade members are being hired and trained annually to operate in preventive and suppression activities, as well as to collect data for assessing the effects of different fire regimes on plant and animal species. 107,108 A concerted effort to hire and train indigenous women from the Xerente community includes focus on equipment, mobilization and controlled fire techniques, safety, as well as general environmental education. 108

The programme's reach is still limited to some protected areas, and most of the Brazilian territory is still highly vulnerable to catastrophic wildfires, such as those experienced in 2019 and 2020. Nevertheless, there is great potential for rural landowners and the government to scale up these successful management practices to reduce repeated annual wildfire losses and risks.

Longer fire seasons as influenced by climate warming can hamper the practice of controlled burns since the conditions for safely undertaking these fuel reduction burns are specific. Rising temperatures and increasing fuel availability, through longer growing seasons and hotter, drier weather, may change opportunities for safe controlled burns, which has consequences for the long-term management of wildfire risk.91

Long-range planning depends upon various cooperative components among countries and world regions, including the sharing of resources such as aircraft and firefighters between the Northern and Southern Hemispheres. This worked well when fire seasons did not overlap. Now, with longer fire seasons and more intense demand on firefighting resources during extreme wildfires, this sharing of capabilities will become increasingly difficult.<sup>3,34</sup>


The Royal Commission investigating Australia's 2019/2020 fires presented a wide-ranging set of recommendations, comprehensively covering improved planning, policies, and practices; increased fire-fighting capabilities; enhancing community resilience; and land management strategies that include indigenous practices of controlled burning.3 The recommendations supported improved design standards for buildings and infrastructure at the wildland-urban interface. This could provide a practical means to incorporate climate change science into routine practices for enhanced resilience, using knowledge of how risk factors have already changed and are likely to continue changing.

The next decade will be critical in building greater resilience and adaptive capacity to wildfires. Use of participatory approaches and involvement of vulnerable groups in all phases of preparedness and response is necessary. 109 Implications for children, women, elderly, people with disabilities, and other at-risk groups can affect whole communities and society at large, both at the time of the extreme event and for years afterwards. Local knowledge can help address questions of ecological integrity and social justice. 110 Calls for further research should address vulnerable groups' exposure to hazard risks before, during and after extreme wildfires.

Additional and improved research on reducing fire risk should include cost assessments integrated with social science and environmental assessments of how effective different actions might be.110 Enhanced scientific understanding of extreme wildfires should examine how land-use change or land management affects these events. Further research should explore how lightning and vegetation conditions may change in the future, noting considerable uncertainty due to the limitations of currently available climate modelling methods, especially through observations and data collection on extremes including wildfire-generated thunderstorm systems.84

Pressure will become more pronounced with further loss and damage that climate changes bring. To avoid the disastrous impacts of worsening extreme wildfires, our ability as communities to prepare for, respond to and manage these extreme fire events must match or exceed the rate of climate change influence accelerating their threat.

# Building resilience: new tools and approaches to wildfire management



coast of Australia towards the broad South Pacific. The oceanic deposition of wildfire aerosols stimulated large-scale phytoplankton blooms.

The increased frequency and intensity of natural disasters are posing a greater challenge to existing approaches to disaster risk reduction. New tools offer an enhanced ability to address systemic disaster risk. Globally, refinements in modelling and observations

data, including from remote sensing capabilities – satellites, ground-based radar, lightning detection, and data processing facilitate improved systems for monitoring, predicting and managing wildfires. The monitoring and data handling power offered by systems such as the European Union's Copernicus programme on Earth observations and the US National Aeronautics and Space Administration are supporting efforts worldwide. 112 The Latin-American Regional

Network for Remote Sensing and Forest Fires enables joint efforts and resolutions for fire management operations in Latin America. 113 Brazil's National Institute for Space Research promotes research and enhances monitoring capacity throughout the region with the Queimadas Programme, developing innovative tools for wildfire risk detection and frequently updated heat source information. 114

South Africa uses a nested model for fire prevention and management, through the Working on Fire programme, in which

provincial fire protection associations coordinate with district and

local counterparts to develop community skills and employment

focused on fire management and firefighting. 115

conditions, providing guidance to fire agencies to help with decision-making over a broad range of timescales. Climate change projections are also provided to emergency management groups, including fire agencies and planners. This aids evidence-based decision-making on climate hazards related to environmental management, energy, infrastructure, health and finance sectors. 116 The Australian National Disaster Risk Reduction Framework,

Australia now has long-range prediction capability for fire weather

endorsed into national policy in March 2020, identifies climate change as a fundamental driver for building disaster resilience and taking a systems approach to managing the complexity inherent in disaster reduction and response. 117 It recognizes the importance of developing resilient communities through social and economic networks that cooperate and share responsibility in responding to disasters and adapting to climate change. 118,119 In recent years, the country's approach to disaster management has included an emphasis on strengthening resilience and capacity before disaster strikes. 117 Establishing a network and national capability of knowledge and skills through partnerships, education and professional programmes across sectors is fundamental not

only for wildfire management, but also for broader resilience to

natural disasters. 120

#### References

- 1. Higuera, P.E. and Abatzoglou, J.T. (2021). Record setting climate enabled the extraordinary 2020 fire season in the western United States. Global Change Biology 27(1), 1-2. https://doi.org/10.1111/gcb.15388
- 2. Ruffault, J., Curt, T., Moron, V., Trigo, R.M., Mouillot, F., Koutsias, N. et al. (2020). Increased likelihood of heat-induced large wildfires in the Mediterranean Basin. Scientific Reports 10(1), 1-9. https://doi. org/10.1038/s41598-020-70069-z
- 3. Australia, Commonwealth of Australia (2020). Royal Commission into National Natural Disaster Arrangements. Australian Government. https://naturaldisaster.royalcommission.gov.au
- 4. Dowdy, A.J., Ye, H., Pepler, A., Thatcher, M., Osbrough, S.L., Evans, J.P. et al. (2019). Future changes in extreme weather and pyroconvection risk factors for Australian wildfires. Scientific Reports 9(1), 1-11. https://doi. org/10.1038/s41598-019-46362-x
- 5. Abram, N.J., Henley, B.J., Gupta, A.S., Lippmann, T.J., Clarke, H., Dowdy, A.J. et al. (2021). Connections of climate change and variability to large and extreme forest fires in southeast Australia. Communications Earth & Environment 2(1), 1-17. https://doi.org/10.1038/s43247-020-00065-8
- 6. Canadell, J.G., Meyer, C.P., Cook, G.D., Dowdy, A., Briggs, P.R., Knauer, J. et al. (2021). Multi-decadal increase of forest burned area in Australia is linked to climate change. *Nature Communications* 12, 6921. https://doi. org/10.1038/s41467-021-27225-4
- 7. Van Oldenborgh, G.J., Krikken, F., Lewis, S., Leach, N.J., Lehner, F., Saunders, K.R. et al. (2021). Attribution of the Australian bushfire risk to anthropogenic climate change. Natural Hazards and Earth System Sciences 21(3), 941-960. https://doi.org/10.5194/nhess-21-941-2021
- 8. Ward, M., Tulloch, A.I., Radford, J.Q., Williams, B.A., Reside, A.E., Macdonald, S.L. et al. (2020). Impact of 2019-2020 mega-fires on Australian fauna habitat. Nature Ecology & Evolution 4(10), 1321-1326. https://doi.org/10.1038/s41559-020-1251-1
- 9. Holz, A., Paritsis, J., Mundo, I.A., Veblen, T.T., Kitzberger, T., Williamson, G.J. et al. (2017). Southern Annular Mode drives multicentury wildfire activity in southern South America. Proceedings of the National Academy of Sciences 114(36), 9552-9557. https://doi.org/10.1073/ pnas.1705168114

- 10. Eloy, L., Hecht, S., Steward, A., Mistry, J. (2019). Firing up: Policy, politics and polemics under new and old burning regimes. The Geographical Journal 185(1), 2-9. https://doi.org/10.1111/geoj.12293
- 11. Schmidt, I.B. and Eloy, L. (2020). Fire regime in the Brazilian Savanna: Recent changes, policy and management. Flora 268, 151613. https://doi. org/10.1016/j.flora.2020.151613
- 12. INPE (2020). Portal de dados abertos e sistema de monitoramento do Programa Queimadas. Instuto Nacional de Pesquisas Espacias. https:// queimadas.dgi.inpe.br/queimadas/dados-abertos/
- 13. Vargas-Cuentas, N.I. and Roman-Gonzalez, A. (2021). Satellite-Based Analysis of Forest Fires in the Bolivian Chiquitania and Amazon Region: Case 2019. IEEE Aerospace and Electronic Systems Magazine 36(2), 38-54. https://doi.org/10.1109/MAES.2020.3033392
- 14. Garcia, L.C., Szabo, J.K., de Oliveira Roque, F., Pereira, A.D.M.M., da Cunha, C.N., Damasceno-Júnior, G.A. et al. (2021). Record-breaking wildfires in the world's largest continuous tropical wetland: Integrative fire management is urgently needed for both biodiversity and humans. Journal of Environmental Management 293, 112870. https://doi. org/10.1016/j.jenvman.2021.112870
- 15. Andela, N., Morton, D.C., Giglio, L., Paugam, R., Chen, Y., Hantson, S. et al. (2019). The Global Fire Atlas of individual fire size, duration, speed and direction. Earth System Science Data, 11, 529-552. https://doi. org/10.5194/essd-11-529-2019
- 16. Navarro, K.M., Kleinman, M.T., Mackay, C.E., Reinhardt, T.E., Balmes, J.R., Broyles, G.A. et al. (2019). Wildland firefighter smoke exposure and risk of lung cancer and cardiovascular disease mortality. Environmental Research 173, 462-468. https://doi.org/10.1016/j.envres.2019.03.060
- 17. Marlier, M.E., Bonilla, E.X. and Mickley, L.J. (2020). How do Brazilian fires affect air pollution and public health?. GeoHealth 4(12), e2020GH000331. https://doi.org/10.1029/2020GH000331
- 18. Aguilera, R., Corringham, T., Gershunov, A., and Benmarhnia, T. (2021). Wildfire smoke impacts respiratory health more than fine particles from other sources: observational evidence from Southern California. *Nature* Communications, 12(1), 1-8. https://doi.org/10.1038/s41467-021-21708-0

- 19. Chen, G., Guo, Y., Yue, X., Tong, S., Gasparrini, A., Bell, M.L. *et al.* (2021). Mortality risk attributable to wildfire-related PM2.5 pollution: a global time series study in 749 locations. *The Lancet Planetary Health*, 5(9), E579-E587. https://doi.org/10.1016/S2542-5196(21)00200-X
- 20. Silveira, S., Kornbluh, M., Withers, M.C., Grennan, G., Ramanathan, V. and Mishra, J. (2021). Chronic Mental Health Sequelae of Climate Change Extremes: A Case Study of the Deadliest Californian Wildfire. *International Journal of Environmental Research and Public Health* 18(4), 1487. https://doi.org/10.3390/ijerph18041487
- 21. Ikeda, K. and Tanimoto, H. (2015). Exceedances of air quality standard level of PM2.5 in Japan caused by Siberian wildfires. *Environmental Research Letters* 10(10), 105001. https://doi.org/10.1088/1748-9326/10/10/105001
- 22. Ford, B., Val Martin, M., Zelasky, S.E., Fischer, E.V., Anenberg, S.C., Heald, C.L. *et al.* (2018). Future fire impacts on smoke concentrations, visibility, and health in the contiguous United States. *GeoHealth* 2(8), 229-247. https://doi.org/10.1029/2018GH000144
- 23. Bencherif, H., Bègue, N., Kirsch Pinheiro, D., du Preez, D.J., Cadet, J-M, da Silva Lopes, F.J. *et al.* (2019). Investigating the Long-Range Transport of Aerosol Plumes Following the Amazon Fires (August 2019): A Multi-Instrumental Approach from Ground-Based and Satellite Observations. *Remote Sensing* 12(22), 3846. https://doi.org/10.3390/rs12223846
- 24. Machado-Silva, F., Libonati, R., Melo de Lima, T.F., Peixoto, R.B., de Almeida França, J.R., de Avelar Figueiredo Mafra Magalhães, M. *et al.* (2020). Drought and fires influence the respiratory diseases hospitalizations in the Amazon. *Ecological Indicators* 109, 105817. https://doi.org/10.1016/j.ecolind.2019.105817
- 25. Masri, S., Scaduto, E., Jin, Y. and Wu, J. (2021). Disproportionate Impacts of Wildfires among Elderly and Low-Income Communities in California from 2000–2020. *International Journal of Environmental Research and Public Health* 18(8), 3921. https://doi.org/10.3390/ijerph18083921
- 26. Abatzoglou, J.T. and Williams, A.P. (2016). Impact of anthropogenic climate change on wildfire across western US forests. *Proceedings of the National Academy of Sciences* 113(42), 11770-11775. https://doi.org/10.1073/pnas.1607171113

- 27. Hoegh-Guldberg, O., Jacob, D., Taylor, M., Bindi, M., Brown, S., Camilloni, I. et al. (2018). Impacts of 1.5°C Global Warming on Natural and Human Systems. In Global warming of 1.5°C. An IPCC Special Report on the impacts of global warming of 1.5°C above pre-industrial levels and related global greenhouse gas emission pathways, in the context of strengthening the global response to the threat of climate change, sustainable development, and efforts to eradicate poverty. Masson-Delmotte, V., Zhai, P., Pörtner, H.O., Roberts, D., Skea, J., Shukla, P.R. et al. (eds.). In Press. https://www.ipcc.ch/sr15/
- 28. The Intergovernmental Panel on Climate Change (2021). Summary for Policymakers. In *Climate Change 2021: The Physical Science Basis.*Contribution of Working Group I to the Sixth Assessment Report of the Intergovernmental Panel on Climate Change. https://www.ipcc.ch/report/sixth-assessment-report-working-group-i/
- 29. Kirchmeier-Young, M.C., Gillett, N.P., Zwiers, F.W., Cannon, A.J. and Anslow, F.S. (2019). Attribution of the influence of human-induced climate change on an extreme fire season. *Earth's Future* 7(1), 2–10. https://doi.org/10.1029/2018EF001050
- 30. Williams, A.P., Abatzoglou, J.T., Gershunov, A., Guzman Morales, J., Bishop, D.A., Balch, J.K. *et al.* (2019). Observed impacts of anthropogenic climate change on wildfire in California. *Earth's Future* 7(8), 892-910. https://doi.org/10.1029/2019EF001210
- 31. Australia, Bureau of Meteorology (2020). Special Climate Statement #73. Bureau of Meteorology, Victoria, Australia. http://www.bom.gov.au/climate/current/statements/
- 32. Barbero, R., Abatzoglou, J.T., Pimont, F., Ruffault, J. and Curt, T. (2020). Attributing increases in fire weather to anthropogenic climate change over France. *Frontiers in Earth Science* 8, 104. https://doi.org/10.3389/feart.2020.00104
- 33. Lewis, S.C., Blake, S.A., Trewin, B., Black, M.T., Dowdy, A.J., Perkins-Kirkpatrick, S.E. *et al.* (2020). Deconstructing factors contributing to the 2018 fire weather in Queensland, Australia. *Bulletin of the American Meteorological Society* 101(1), S115-S122. https://doi.org/10.1175/BAMS-D-19-0144.1

- 34. Abatzoglou, J.T., Juang, C.S., Williams, A.P., Kolden, C.A. and Westerling, A.L. (2021). Increasing synchronous fire danger in forests of the western United States. *Geophysical Research Letters* 48(2), e2020GL091377. https://doi.org/10.1029/2020GL091377
- 35. Bowman, D.M.J.S., Balch, J., Artaxo, P., Bond, W.J., Cochrane, M.A., D'Antonio, C.M. *et al.* (2011). The human dimension of fire regimes on Earth. *Journal of Biogeography* 38(12), 2223-2236. https://doi.org/10.1111/j.1365-2699.2011.02595.x
- 36. Bond, W.J. and Keane, R.E. (2017). Fires, Ecological Effects of. *Elsevier*. https://doi.org/10.1016/B978-0-12-809633-8.02098-7
- 37. Cochrane, M.A. and Bowman, D.M.J.S. (2021). Manage fire regimes, not fires. *Nature Geoscience* 14(7), 455-457. https://doi.org/10.1038/s41561-021-00791-4
- 38. United Nations Environment Programme and GRID-Arendal (2021).

  Spreading like Wildfire: The Rising Threat of Extraordinary Landscape
  Fires. UNEP. Nairobi, GRID-Arendal, Arendal. https://www.grida.no
- 39. Giglio, L., Boschetti, L., Roy, D.P., Humber, M.L. and Justice, C.O. (2018). The Collection 6 MODIS burned area mapping algorithm and product. Remote Sensing of Environment, 217, 72-85. https://doi.org/10.1016/j.rse.2018.08.005
  - Giglio, L., Boschetti, L., Roy, D.P., Humber, M.L. and Justice, C.O. (2018). Monthly MODIS Burned Area Product (MCD64A1 v006). Accessed on 07/10/2021 from Global Forest Watch (https://globalforestwatch.org/)
- 40. Krebs, P., Pezzatti, G.B., Mazzoleni, S., Talbot, L.M. and Conedera, M. (2010). Fire regime: history and definition of a key concept in disturbance ecology. *Theory in Biosciences*, 129(1), 53–69. https://doi.org/10.1007/s12064-010-0082-z
- 41. Myers, R.L. (2006). Living with Fire Sustaining Ecosystems & Livelihoods through Integrated Fire Management. *The Nature Conservancy*. https://www.cbd.int/doc/pa/tools/Living%20with%20Fire.pdf
- 42. Bowman, D.M., Kolden, C.A., Abatzoglou, J.T., Johnston, F.H., van der Werf, G.R. and Flannigan, M. (2020). Vegetation fires in the Anthropocene. *Nature Reviews Earth & Environment* 1(10), 500-515. https://doi.org/10.1038/s43017-020-0085-3

- 43. Fidelis, A. (2020). Is fire always the "bad guy"?. *Flora* 268, 151611. https://doi.org/10.1016/j.flora.2020.151611
- 44. Fusco, E.J., Finn, J.T., Balch, J.K., Chelsea Nagy, R. and Bradley, B.A. (2019). Invasive grasses increase fire occurrence and frequency across US ecoregions. *Proceedings of the National Academy of Sciences* 116(47) 23594-23599. https://doi.org/10.1073/pnas.1908253116
- 45. Pivello, V.R., Vieira, I., Christianini, A.V., Ribeiro, D.B., da Silva Menezes, L., Berlinck, C.N. *et al.* (2021). Understanding Brazil's catastrophic fires: Causes, consequences and policy needed to prevent future tragedies. *Perspectives in Ecology and Conservation* 19(3), 233-255. https://doi.org/10.1016/j.pecon.2021.06.005.
- 46. Armenteras, D., Dávalos, L.M., Barreto, J.S., Miranda, A., Hernández-Moreno, A., Zamorano-Elgueta, C. *et al.* (2021). Fire-induced loss of the world's most biodiverse forests in Latin America. *Science Advances* 7(33), eabd3357. https://doi.org/10.1126/sciadv.abd3357
- 47. Bento-Gonçalves, A. and Vieira, A. (2020). Wildfires in the wildland-urban interface: Key concepts and evaluation methodologies. *Science of the Total Environment* 707, 135592. https://doi.org/10.1016/j.scitotenv.2019.135592
- 48. Baylis, P. and Boomhower, J. (2019). *Moral hazard, wildfires, and the economic incidence of natural disasters.* National Bureau of Economic Research, Working paper 26550. https://doi.org/10.3386/w26550
- 49. Laris, P. and Wardell, D.A. (2006). Good, bad or 'necessary evil'?
  Reinterpreting the colonial burning experiments in the savanna landscapes of West Africa. *Geographical Journal* 172(4), 271-290. https://doi.org/10.1111/j.1475-4959.2006.00215.x
- 50. Mistry, J., Bilbao, B.A. and Berardi, A. (2016). Community owned solutions for fire management in tropical ecosystems: case studies from Indigenous communities of South America. *Philosophical Transactions of the Royal Society B: Biological Sciences* 371(1696), 20150174. http://dx.doi.org/10.1098/rstb.2015.0174
- 51. Thompson, M.P., MacGregor, D.G., Dunn, C.J., Calkin, D.E. and Phipps, J. (2018). Rethinking the Wildland Fire Management System. *Journal of Forestry* 116(4), 382–390. https://doi.org/10.1093/jofore/fvy020

- 52. Brotons, L., Aquilué, N., de Cáceres, M., Fortin, M-J. and Fall, A. (2013)
  How Fire History, Fire Suppression Practices and Climate Change Affect
  Wildfire Regimes in Mediterranean Landscapes. *PLoS ONE* 8(5), e62392.
  https://doi.org/10.1371/journal.pone.0062392
- 53. Durigan, G. and Ratter, J.A. (2016). The need for a consistent fire policy for Cerrado conservation. *Journal of Applied Ecology* 53(1), 11-15. https://doi.org/10.1111/1365-2664.12559
- 54. Batista, E.K.L., Russell-Smith, J., França, H. and Figueira, J.E.C. (2018). An evaluation of contemporary savanna fire regimes in the Canastra National Park, Brazil: Outcomes of fire suppression policies. *Journal of Environmental Management* 205, 40-49. https://doi.org/10.1016/j.jenvman.2017.09.053
- 55. Moura, L.C., Scariot, A.O., Schmidt, I.B., Beatty, R. and Russell-Smith, J. (2019). The legacy of colonial fire management policies on traditional livelihoods and ecological sustainability in savannas: Impacts, consequences, new directions. *Journal of Environmental Management* 232, 600-606. https://doi.org/10.1016/j.jenvman.2018.11.057
- 56. Cochrane, M.A. (2019). Burning questions about ecosystems. *Nature Geoscience* 12, 86–87. https://doi.org/10.1038/s41561-019-0306-x
- 57. Russell-Smith, J., Cook, G.D., Cooke, P.M., Edwards, A.C., Lendrum, M., Meyer, C.P. and Whitehead P.J. (2013). Managing fire regimes in north Australian savannas: applying Aboriginal approaches to contemporary global problems. *Frontiers in Ecology and the Environment* 11(s1), e55-e63. https://doi.org/10.1890/120251
- 58. Russell-Smith, J., McCaw, L. and Leavesley, A. (2020). Adaptive prescribed burning in Australia for the early 21st Century—context, status, challenges. *International Journal of Wildland Fire* 29(5), 305-313. https://doi.org/10.1071/WF20027
- 59. Russell-Smith, J., Moura, L.C., Yates, C., Beatty, R., Mafoko, J. and Johnston, S. (2021). Market-based options for supporting sustainable fire management of fire-prone Cerrado (savanna) remnant landscapes. *Biodiversidade Brasileira BioBrasil* (2), 153–167. https://doi.org/10.37002/biobrasil.v11i2.1725

- 60. Kharuk, V.I., Ponomarev, E.I., Ivanova, G.A., Dvinskaya, M.L., Coogan, S.C. and Flannigan, M.D. (2021). Wildfires in the Siberian taiga. *Ambio* 50(11), 1953-1974. https://doi.org/10.1007/s13280-020-01490-x
- 61. Hanes, C.C., Wang, X., Jain, P., Parisien, M.A., Little, J.M. and Flannigan, M.D. (2019). Fire-regime changes in Canada over the last half century. *Canadian Journal of Forest Research* 49(3), 256-269. https://doi.org/10.1139/cjfr-2018-0293
- 62. Kitzberger, T., Perry, G.L.W., Paritsis, J., Gowda, J.H., Tepley, A.J., Holz, A. et al. (2016). Fire-vegetation feedbacks and alternative states: common mechanisms of temperate forest vulnerability to fire in southern South America and New Zealand. *New Zealand Journal of Botany* 54(2), 247-272. https://doi.org/10.1080/0028825X.2016.1151903
- 63. Brando, P., Macedo, M., Silvério, D., Rattis, L., Paolucci, L., Alencar, A. *et al.* (2020). Amazon wildfires: Scenes from a foreseeable disaster. *Flora* 268, 151609. https://doi.org/10.1016/j.flora.2020.151609
- 64. Marengo, J.A., Cunha, A.P., Cuartas, L.A., Deusdará Leal, K.R., Broedel, E., Seluchi, M.E. *et al.* (2021). Extreme Drought in the Brazilian Pantanal in 2019–2020: Characterization, Causes, and Impacts. *Frontiers in Water* 3, 13. https://doi.org/10.3389/frwa.2021.639204
- 65. Naumann, G., Podesta, G., Marengo, J., Luterbacher, J., Bavera, D., Arias-Muñoz, C. et al. (2021). The 2019-2021 extreme drought episode in La Plata Basin. Publications Office of the European Union, Luxembourg. https://doi.org/10.2760/773
- 66. Dowdy, A.J. (2018). Climatological Variability of Fire Weather in Australia. *Journal of Applied Meteorology and Climatology* 57(2), 221-234. https://doi.org/10.1175/JAMC-D-17-0167.1
- 67. Australia, Bureau of Meteorology and CSIRO (2020). State of the Climate 2020. http://www.bom.gov.au/state-of-the-climate/
- 68. Strydom, S. and Savage, M.J. (2017). Potential impacts of climate change on wildfire dynamics in the midlands of KwaZulu-Natal, South Africa. *Climatic Change* 143(3), 385-397. https://doi.org/10.1007/s10584-017-2019-8

- 69. González, M.E., Gómez González, S., Lara, A., Garreaud, R. and Díaz Hormazábal, I. (2018). The 2010–2015 Megadrought and its influence on the fire regime in central and south central Chile. *Ecosphere* 9(8), e02300. https://doi.org/10.1002/ecs2.2300
- 70. Kouassi, J-L.K., Wandan, N.E. and Mbow, C. (2018). Assessing the Impact of Climate Variability on Wildfires in the N'Zi River Watershed in Central Côte d'Ivoire. *Fire* 1(3),36. https://doi.org/10.3390/fire1030036
- 71. Kraaij, T., Baard, J.A., Arndt, J., Vhengani, L. and Van Wilgen, B.W. (2018). An assessment of climate, weather, and fuel factors influencing a large, destructive wildfire in the Knysna region, South Africa. *Fire Ecology* 14(2), 1-12. https://doi.org/10.1186/s42408-018-0001-0
- 72. Dupuy, J., Fargeon, H., Martin, N., Pimont, F., Ruffault, J., Guijarro, M. *et al.* (2019). Climate Change Impact on Future Wildfire Danger and Activityin Southern Europe: A Review. *Annals of Forest Science* 77(2), 1-24. https://doi.org/10.1007/s13595-020-00933-5
- 73. Ertugrul, M., Varol, T., Ozel, H.B., Cetin, M. and Sevik, H. (2021). Influence of climatic factor of changes in forest fire danger and fire season length in Turkey. *Environmental Monitoring and Assessment* 193(1), 1-17. https://doi.org/10.1007/s10661-020-08800-6
- 74. Dowdy, A.J. and Mills, G.A. (2012). Characteristics of lightning-attributed wildland fires in south-east Australia. *International Journal of Wildland Fire* 21(5), 521-524. https://doi.org/10.1071/WF10145
- 75. Ganteaume, A., Camia, A., Jappiot, M., San-Miguel-Ayanz, J., Long-Fournel, M. and Lampin, C. (2012). A review of the main driving factors of forest fire ignition over Europe. *Environmental Management* 51(3), 651-662. https://doi.org/10.1007/s00267-012-9961-z
- 76. Romps, D.M., Seeley, J.T., Vollaro, D. and Molinari, J. (2014). Projected increase in lightning strikes in the United States due to global warming. *Science* 346(6211), 851-854. https://doi.org/10.1126/science.1259100
- 77. Collins, K.M., Price, O.F. and Penman, T.D. (2015). Spatial patterns of wildfire ignitions in south-eastern Australia. *International Journal of Wildland Fire* 24(8), 1098-1108. https://doi.org/10.1071/WF15054

- 78. Abatzoglou, J.T., Kolden, C.A., Balch, J.K., and Bradley, B.A. (2016). Controls on interannual variability in lightning-caused fire activity in the western US. *Environmental Research Letters* 11(4), 045005. https://doi.org/10.1088/1748-9326/11/4/045005r
- 79. Balch, J.K., Bradley, B.A., Abatzoglou, J.T., Nagy, R.C., Fusco, E.J. and Mahood, A.L. (2017). Human-started wildfires expand the fire niche across the United States. *Proceedings of the National Academy of Sciences* 114(11), 2946-2951. https://doi.org/10.1073/pnas.1617394114
- 80. Mariani, M., Holz, A., Veblen, T.T., Williamson, G., Fletcher, M.-S., and Bowman, D.M.J.S. (2018). Climate change amplifications of climate-fire teleconnections in the Southern Hemisphere. *Geophysical Research Letters* 45(10), 5071–5081. https://doi.org/10.1029/2018GL078294
- 81. Nagy, R., Fusco, E., Bradley, B., Abatzoglou, J.T. and Balch, J. (2018). Human-related ignitions increase the number of large wildfires across US ecoregions. *Fire* 1(1), 4. https://doi.org/10.3390/fire1010004
- 82. Veraverbeke, S., Rogers, B., Goulden, M., Jandt, R.R., Miller, C.E., Wiggins, E.B. *et al.* (2017). Lightning as a major driver of recent large fire years in North American boreal forests. *Nature Climate Change* 7(7), 529–534. https://doi.org/10.1038/nclimate3329
- 83. Dowdy, A. J. (2020). Climatology of thunderstorms, convective rainfall and dry lightning environments in Australia. *Climate Dynamics* 54(5), 3041-3052. https://doi.org/10.1007/s00382-020-05167-9
- 84. Fromm, M., Lindsey, D.T., Servranckx, R., Yue, G., Trickl, T., Sica, R. et al. (2010). The untold story of pyrocumulonimbus. *Bulletin of the American Meteorological Society* 91(9),1193-1210. https://doi.org/10.1175/2010BAMS3004.1
- 85. Dowdy, A.J., Fromm, M.D and McCarthy, N. (2017). Pyrocumulonimbus lightning and fire ignition on Black Saturday in southeast Australia. *Journal of Geophysical Research: Atmospheres* 122(14), 7342-7354. https://doi.org/10.1002/2017JD026577
- 86. Dowdy, A.J. and Pepler, A. (2018). Pyroconvection risk in Australia: Climatological changes in atmospheric stability and surface fire weather conditions. *Geophysical Research Letters* 45(4), 2005-2013. https://doi.org/10.1002/2017GL076654

- 87. Kablick III, G., Fromm, M., Miller, S., Partain, P., Peterson, D., Lee, S. *et al.* (2018). The Great Slave Lake pyroCb of 5 August 2014: Observations, simulations, comparisons with regular convection, and impact on UTLS water vapor. *Journal of Geophysical Research: Atmospheres* 123(21), 12-332. https://doi.org/10.1029/2018JD028965
- 88. Peterson, D.A., Campbell, J.R., Hyer, E.J., Fromm, M.D., Kablick, G.P., Cossuth, J.H. *et al.* (2018). Wildfire-driven thunderstorms cause a volcanolike stratospheric injection of smoke. *NPJ Climate and Atmospheric Science* 1(1), 1-8. https://doi.org/10.1038/s41612-018-0039-3
- 89. Zuev, V.V., Gerasimov, V.V., Nevzorov, A.V. and Savelieva, E.S. (2019). Lidar observations of pyrocumulonimbus smoke plumes in the UTLS over Tomsk (Western Siberia, Russia) from 2000 to 2017. *Atmospheric Chemistry and Physics* 19(5), 3341-3356. https://doi.org/10.5194/acp-19-3341-2019
- 90. Di Virgilio, G., Evans, J.P., Blake, S.A., Armstrong, M., Dowdy, A.J., Sharples, J. *et al.* (2019). Climate change increases the potential for extreme wildfires. *Geophysical Research Letters* 46(14), 8517-8526. https://doi.org/10.1029/2019GL083699
- 91. Clarke, H., Pitman, A.J., Kala, J., Carouge, C., Haverd, V. and Evans, J. (2016). An investigation of future fuel load and fire weather in Australia. *Climatic Change* 139(3), 591-605. https://doi.org/10.1007/s10584-016-1808-9
- 92. Haverd, V., Smith, B., Canadell, J.G., Cuntz, M., Mikaloff-Fletcher, S., Farquhar, G. *et al.* (2020). Higher than expected CO2 fertilization inferred from leaf to global observations. *Global Change Biology*, 26(4), 2390-2402. https://doi.org/10.1111/gcb.14950
- 93. Mondal, P. and McDermid, S.S. (2021). Editorial for Special Issue: "Global Vegetation and Land Surface Dynamics in a Changing Climate". *Land* 10(1), 45. https://doi.org/10.3390/land10010045
- 94. Moreira, F., Ascoli, D., Safford, H., Adams, M.A., Moreno, J.M., Pereira, J.M.C. *et al.* (2020). Wildfire management in Mediterranean-type regions: paradigm change needed. *Environmental Research Letters* 15(1), 011001. https://doi.org/10.1088/1748-9326/ab541e
- 95. Ingalsbee, T. (2017). Whither the paradigm shift? Large wildland fires and the wildfire paradox offer opportunities for a new paradigm of ecological fire management. *International Journal of Wildland Fire*, 26(7), 557-561. https://doi.org/10.1071/WF17062

- 96. Hugelius, G., Loisel, J., Chadburn, S., Jackson, R.B., Jones, M., MacDonald, G. *et al.* (2020). Large stocks of peatland carbon and nitrogen are vulnerable to permafrost thaw. *Proceedings of the National Academy of Sciences* 117(34), 20438-20446. https://doi.org/10.1073/pnas.1916387117
- 97. Yanagiya, K. and Furuya, M. (2020). Post-Wildfire Surface Deformation Near Batagay, Eastern Siberia, Detected by L-Band and C-Band InSAR. *Journal of Geophysical Research: Earth Surface* 125(7), e2019JF005473. https://doi.org/10.1029/2019JF005473
- 98. Lenton, T.M., Held, H., Kriegler, E., Hall, J.W., Lucht, W., Rahmstorf, S. and Schellnhuber, H.J. (2008). Tipping elements in the Earth's climate system. *Proceedings of the National Academy of Sciences* 105(6), 1786-1793. https://doi.org/10.1073/pnas.0705414105
- 99. Steffen, W., Rockström, J., Richardson, K., Lenton, T.M., Folke, C., Liverman, D. *et al.* (2018). Trajectories of the Earth System in the Anthropocene. *Proceedings of the National Academy of Sciences* 115(33), 8252-8259. https://doi.org/10.1073/pnas.1810141115
- 100. Gatti, L.V., Basso, L.S., Miller, J.B., Gloor, M., Gatti Domingues, L., Cassol, H.L. *et al.* (2021). Amazonia as a carbon source linked to deforestation and climate change. *Nature* 595(7867), 388-393. https://doi.org/10.1038/s41586-021-03629-6
- 101. Rodríguez-Trejo, D. A., Martínez-Hernández, P. A., Ortiz-Contla, H., Chavarría-Sánchez, M. R. and Hernandez-Santiago, F. (2011). The present status of fire ecology, traditional use of fire, and fire management in Mexico and Central America. *Fire Ecology* 7(1), 40-56. https://doi.org/10.4996/fireecology.0701040
- 102. Sletto, B. (2008). The knowledge that counts: institutional identities, policy science, and the conflict over fire management in the Gran Sabana, Venezuela. *World Development* 36(10), 1938-1955. https://doi.org/10.1016/j.worlddev.2008.02.008
- 103. Bilbao, B., Mistry, J., Millán, A. and Berardi, A. (2019). Sharing Multiple Perspectives on Burning: Towards a Participatory and Intercultural Fire Management Policy in Venezuela, Brazil, and Guyana. *Fire* 2(3), 39. https://doi.org/10.3390/fire2030039

- 104. Australia, Commonwealth of Australia (2018). Carbon Credits (Carbon Farming Initiative Savanna Fire Management Emissions Avoidance) Methodology Determination. https://www.industry.gov.au/regulations-and-standards/methods-for-the-emissions-reduction-fund/savanna-fire-management-emissions-avoidance-method
- 105. Schmidt, I.B., Moura, L.C., Ferreira, M.C., Eloy, L., Sampaio, A.B., Dias, P.A. et al. (2018). Fire management in the Brazilian savanna: First steps and the way forward. *Journal of Applied Ecology* 55(5), 2094-2101. https://doi.org/10.1111/1365-2664.13118
- 106. Berlinck, C.N. and Batista, E.K. (2020). Good fire, bad fire: It depends on who burns. *Flora* 268, 151610. https://doi.org/10.1016/j. flora.2020.151610
- 107. de Moraes Falleiro, R., Steil, L., de Oliveira, M.S., Lando, I., Machado, L.D.O.R., Cunha, A.M.C. *et al.* (2021). Histórico, Avaliação, Oportunidades e Desafios do Manejo Integrado do Fogo nas Terras Indígenas Brasileiras. *Biodiversidade Brasileira BioBrasil* (2), 75-98. https://revistaeletronica.icmbio.gov.br/BioBR/article/view/1742
- 108. Government of Brazil (2021). Ibama contrata mais de 1,5 mil brigadistas, o equivalente a 89,8% do previsto no edital. 22 September 2021. https://www.gov.br/pt-br/noticias/meio-ambiente-e-clima/2021/09/ibama-contrata-mais-de-1-5-mil-brigadistas-o-equivalente-a-89-8-do-previsto-no-edital. Accessed 12 January 2022
- 109. Bello, O., Bustamante, A. and Pizarro, P. (2021). Planning for disaster risk reduction within the flamework of the 2030 Agenda for Sustainable Development. *Project Documents* (LC/TS.2020/108), Santiago, Economic Commission for Latin America and the Caribbean (ECLAC). https://repositorio.cepal.org/bitstream/handle/11362/46639/1/S2000452\_en.pdf
- 110. Douglas K. Bardsley, Thomas A.A. Prowse & Caren Siegfriedt (2019).

  Seeking knowledge of traditional Indigenous burning practices to inform regional bushfire management. *Local Environment* 24:8, 727-745, https://doi.org/10.1080/13549839.2019.1640667
- 111. Paveglio, T.B. (2021). From Checkers to Chess: Using Social Science Lessons to Advance Wildfire Adaptation Processes. *Journal of Forestry*, 119(6), 618-639. https://doi.org/10.1093/jofore/fvab028

- 112. United States of America, National Aeronautics and Space
  Administration. (2022). Fire Information for Resource Management
  System. https://firms.modaps.eosdis.nasa.gov/. Accessed 4 February
  2022.
- 113. RedLaTIF (2021). Red Latinoamericana de Teledetección e Incendios Forestales. http://www.redlatif.org/en/. Accessed 10 December 2021.
- 114. Instituto Nacional de Pesquisas Espaciais (2021). Situação Atual, 9
  December. https://queimadas.dgi.inpe.br/queimadas/portal-static/
  situacao-atual. Accessed 9 December 2021.
- 115. South Africa, Department of Forestry, Fisheries, and the Environment (2021). Working on Fire. https://www.dffe.gov.za/projectsprogrammes/workingonfire
- 116. AFAC (2018). Fire and Emergency Services and Climate Change.

  Position Version 1.0, 24 October 2018. https://www.afac.com.au/docs/default-source/doctrine/afac-position-fire-and-emergency-services-and-climate-change.pdf
- 117. Australia, Department of Home Affairs (2018). *National Disaster Risk Reduction Framework*. https://www.homeaffairs.gov.au/emergency/files/national-disaster-risk-reduction-framework.pdf
- 118. Westcott, R., Ronan, K., Bambrick, H. and Taylor, M. (2020). Natural hazards and adaptive response choices in a changing climate: Promoting bushfire preparedness and risk reduction decision-making. *Social Sciences & Humanities Open* 2(1), 100065. https://doi.org/10.1016/j. ssaho.2020.100065
- 119. Wunder, S., Calkin, D.E., Charlton, V., Feder, S., de Arano, I.M., Moore, P. *et al.* (2021). Resilient landscapes to prevent catastrophic forest fires: Socioeconomic insights towards a new paradigm. *Forest Policy and Economics* 128, 102458. http://dx.doi.org/10.1016/j.forpol.2021.102458
- 120. Australian Institute for Disaster Resilience (2021). AIDR Service Statement 2021-2025 Our approach. https://www.aidr.org.au/media/8807/aidr-approach-2021-25\_2021-07-13\_v11\_digital.pdf

# **Graphic references**

# Areas burned by fires in the last two decades

## Angola

Catarino, S., Romeiras, M.M., Figueira, R., Aubard, V., Silva, J.M.N. and Pereira, J.M.C. (2020). Spatial and Temporal Trends of Burnt Area in Angola: Implications for Natural Vegetation and Protected Area Management. *Diversity*, 12, 307. https://doi.org/10.3390/d12080307

#### Australia

Canadell, J.G., Meyer, C.P., Cook, G.D., Dowdy, A., Briggs, P.R., Knauer, J. *et al.* (2021). Multi-decadal increase of forest burned area in Australia is linked to climate change. *Nature Communications* 12, 6921. https://doi.org/10.1038/s41467-021-27225-4

# **Bolivia**

Heyer, J.P., Power, M.J., Field, R.D. and van Marle, M.J. (2018). The impacts of recent drought and fire in lowland Bolivia on forest loss and regional smoke emissions. *Biogeosciences*. https://doi.org/10.5194/bg-2017-462

# Brazil

- Le Stradic, S. and Buisson, E. (2021). Restoring savannas and tropical herbaceous ecosystems, Encyclopedia of the Environment: The Cerrado biome. https://www.encyclopedie-environnement.org/en/zoom/cerrado-biome/
- Schmidt, I.B. and Eloy, L. (2020). Fire regime in the Brazilian Savanna:

  Recent changes, policy and management. *Flora* 268, 151613. https://doi.org/10.1016/j.flora.2020.151613

### Canada

Veraverbeke, S., Rogers, B., Goulden, M., Jandt, R.R., Miller, C.E., Wiggins, E.B. *et al.* (2017) Lightning as a major driver of recent large fire years in North American boreal forests. *Nature Climate Change* 7, 529–534. https://doi.org/10.1038/nclimate3329

## Chile

McWethy, D.B., Pauchard, A., Garcı´a, R.A., Holz, A., Gonza´lez, M.E., Veblen, T.T. *et al.* (2018) Landscape drivers of recent fire activity (2001-2017) in south-central Chile. *PLoS ONE* 13(8):e0201195. https://doi.org/10.1371/journal.pone.0201195

### Mexico

Zúñiga-Vásquez, J.M., Cisneros-González, D. and Pompa-García, M. (2017).

Drought regulates the burned forest areas in Mexico: the case of 2011, a record year. *Geocarto International* 34, 1–14. https://doi.org/10.1080/101 06049.2017.1415986

# **Paraguay**

Chen, Y., Morton, D.C., Jin, Y., Collatz, G.J., Kasibhatla, P.S., van der Werf, G.R. *et al.* (2013). Long-term trends and interannual variability of forest, savanna and agricultural fires in South America. *Carbon Management*, 4(6), 617-638. https://doi.org/10.4155/cmt.13.61

### Russia 2003

- Forkel, M., Thonicke, K., Beer, C., Cramer, W., Bartalev, S. and Schmullius, C. (2012). Extreme fire events are related to previous-year surface moisture conditions in permafrost-underlain larch forests of Siberia. *Environmental Research Letters*, 7(4), 044021. https://doi.org/10.1088/1748-9326/7/4/044021
- Ponomarev E.I., Kharuk, V.I. and Ranson, K.J. (2016). Wildfires Dynamics in Siberian Larch Forests. *Forests*, 7(6), 125. https://doi.org/10.3390/f7060125

# Wildfires in the Anthropocene

#### What is a wildfire?

38. UNEP and GRID-Arendal (2021).

# Wildfire and ecosystems

36. Bond and Keane (2017).

Keane R.E. (2019). Fire Ecology. In: Manzello S. (eds) Encyclopedia of Wildfires and Wildland-Urban Interface (WUI) Fires. Springer, Cham. https://doi.org/10.1007/978-3-319-51727-8\_254-1

# Types of wildfires

- Keeley, J. E. (2012). Ecology and evolution of pine life histories. *Annals of Forest Science* 69, 445–453. https://doi.org/10.1007/s13595-012-0201-8
- Pyne, S. (2010). The Ecology of Fire. *Nature Education Knowledge* 3(10):30. https://www.nature.com/scitable/knowledge/library/the-ecology-of-fire-13259892/
- Xanthopoulos G. and Athanasiou, M. (2020). Crown Fire. In: Manzello S.L. (eds) Encyclopedia of Wildfires and Wildland-Urban Interface (WUI) Fires. Springer, Cham. https://doi.org/10.1007/978-3-319-52090-2\_13

## Fire-dependent plants

- 36. Bond and Keane (2017)
- Keeley, J. E. (2012). Ecology and evolution of pine life histories. *Annals of Forest Science* 69, 445–453. https://doi.org/10.1007/s13595-012-0201-8
- Keeley, J.E. and Fotheringham, C.J. (2000). Role of fire in regeneration from seed. In Fenner, M. (ed.), Seeds: the ecology of regeneration in plant communities. Chapter 13. CAB International. http://dx.doi.org/10.1079/9780851994321.0000

#### Where fires burn

- 15. Andela *et al*. (2019)
- Giglio, L., Boschetti, L., Roy, D.P., Humber, M.L. and Justice, C.O. (2018).

  The Collection 6 MODIS burned area mapping algorithm and product.

  Remote Sensing of Environment, 217, 72-85. https://doi.org/10.1016/j.
  rse.2018.08.005

# Fire regimes are changing

# Changing fire regimes in selected biomes and Land-use change

- 35. Bowman *et al.* (2011)
- 36. Bond and Keane (2017)
- 42. Bowman *et al.* (2020)
- Shlisky, A. (2007). Fire, ecosystems and people: Threats and strategies for global biodiversity conservation. Wildfire conference 2007, Seville, Spain. https://www.researchgate.net/publication/259657820
- MapBiomas Project (2020). Collection 6 of the Annual Series of Land Use and Land Cover Maps of Brazil, 16 August. https://mapbiomas.org/infograficos-1?cama\_set\_language=en. Accessed 1 December 2021.
- Souza, C.M. Jr., Shimbo, Z.J., Rosa, M.R., Parente, L.L., Alencar, A.A., Rudorff, B.F.T. *et al.* (2020). Reconstructing Three Decades of Land Use and Land Cover Changes in Brazilian Biomes with Landsat Archive and Earth Engine. *Remote Sensing* 12(17), 2735. https://doi.org/10.3390/rs12172735
- NASA Earth Observatory (2022). What's behind California's surge of large fires? https://earthobservatory.nasa.gov/images/148908/whats-behind-californias-surge-of-large-fires

# Fire and invasive species

- 44. Fusco et al. (2019)
- Halofsky, J.E., Peterson, D.L. and Harvey, B.J. (2020). Changing wildfire, changing forests: the effects of climate change on fire regimes and vegetation in the Pacific Northwest, USA. *Fire Ecology*, 16, 4 https://doi.org/10.1186/s42408-019-0062-8
- Hamilton, N.P., Yelenik, S.G., Durboraw, T.D., Cox, R.D. and Gill, N.S. (2021).
  Understanding Grass Invasion, Fire Severity, and *Acacia koa* Regeneration for Forest Restoration in Hawai'i Volcanoes National Park. *Land* 10, 962. https://doi.org/10.3390/land10090962
- Pausas, J.G. and Keeley, J.E. (2014). Abrupt Climate-Independent Fire Regime Changes. *Ecosystems* 17, 1109–1120. https://doi.org/10.1007/s10021-014-9773-5

# **Climate change:**

# Fire weather is becoming more extreme

- 36. Bond and Keane (2017)
- 42. Bowman *et al*. (2020)
- Keeley, J.E. and Syphard, A.D. (2016). Climate Change and Future Fire Regimes: Examples from California. *Geosciences*, 6(3):37. https://doi.org/10.3390/geosciences6030037
- Rogers, B.M., Balch, J.K., Goetz, S.J., Lehmann, C.E.R. and Turetsky, M. (2020). Focus on changing fire regimes: interactions with climate, ecosystems, and society. *Environmental Research Letters*, 15(3), p.030201. https://doi.org/10.1088/1748-9326/ab6d3a

# **Lightning ignition**

- 36. Bond and Keane (2017)
- 42. Bowman et al. (2020)
- Kharuk, V.I., Ponomarev, E.I., Ivanova, G.A. Dvinskaya, M.L., Coogan, S.C.P. and Flannigan, M.D. (2021). Wildfires in the Siberian taiga. Ambio. https://doi.org/10.1007/s13280-020-01490-x
- Veraverbeke, S., Rogers, B., Goulden, M., Jandt, R.R., Miller, C.E., Wiggins, E.B. *et al.* (2017). Lightning as a major driver of recent large fire years in North American boreal forests. *Nature Climate Change* 7, 529–534. https://doi.org/10.1038/nclimate3329

# **Fire-generated thunderstorms**

Australia, National Environmental Science Programme (2020). Fire-generated thunderstorms and climate change in Australia. https://nespclimate.com.au/wp-content/uploads/2021/05/ESCC\_Fire-Generated-Thunderstorms\_Brochure.pdf

# Impacts of extreme wildfires on the Earth's system

Atmospheric pollution

Lapere, R., Mailler, S. and Menut, L. (2021). The 2017 Mega-Fires in Central Chile: Impacts on Regional Atmospheric Composition and Meteorology Assessed from Satellite Data and Chemistry-Transport Modeling.

\*Atmosphere 12, 344. https://doi.org/10.3390/atmos12030344\*

Changed albedo

- 42. Bowman *et al.* (2020)
- de Magalhães, N., Evangelista, H., Condom, T., Rabatel, A. and Ginot, P. (2019). Amazonian biomass burning enhances tropical Andean glaciers melting. *Scientific Reports*, 9(1), 1-12. https://doi.org/10.1038/s41598-019-53284-1

Carbon sink turns into carbon source

42. Bowman *et al*. (2020)

Water pollution

- Bladon, K.D., Emelko, M.B., Silins, U. and Stone, M. (2014). Wildfire and the future of water supply. *International Journal of Environmental Science and Technology* 48(16), 8936–8943. https://doi.org/10.1021/es500130g
- Hauer, F.R. and Spencer, C.N. (1998). Phosphorus and nitrogen dynamics in streams associated with wildfire: a study of immediate and longterm effects. *International Journal of Wildland Fire* 8(4), 183-198. https://doi.org/10.1071/WF9980183
- Yu, M., Bishop, T.F. and Van Ogtrop, F.F. (2019). Assessment of the decadal impact of wildfire on water quality in forested catchments. *Water* 11(3) 533. https://doi.org/10.3390/w11030533

### Erosion

Bladon, K.D., Emelko, M.B., Silins, U. and Stone, M. (2014). Wildfire and the future of water supply. *International Journal of Environmental Science and Technology* 48(16), 8936–8943. https://doi.org/10.1021/es500130g

#### Ocean fertilization

Tang, W., Llort, J., Weis, J., Perron, M.M.G., Basart, S., Li, Z. *et al.* (2021). Widespread phytoplankton blooms triggered by 2019–2020 Australian wildfires. *Nature*, 597(7876), 370–375. https://doi.org/10.1038/s41586-021-03805-8

## Biodiversity loss

Halofsky, J.E., Peterson, D.L. and Harvey, B.J. (2020). Changing wildfire, changing forests: the effects of climate change on fire regimes and vegetation in the Pacific Northwest, USA. *Fire Ecology* 16(4), 1-26. https://doi.org/10.1186/s42408-019-0062-8

Species under threat of altered fire regimes

Kelly, L.T., Giljohann, K.M., Duane, A., Aquilué, N., Archibald, S., Batllori, E. *et al.* (2020). Fire and biodiversity in the Anthropocene. *Science*, 370(6519). https://doi.org/10.1126/science.abb0355

# Phenology

Climate change is shifting the rhythm of nature



# 1. Timing is everything for ecosystem harmony




Image credit: Meyers Lexicon book from 1908 and Nicku / Shutterstock.com.

# Phenology in the tropics

A key feature of tropical climates is the lack of distinct seasonal temperature variations. In contrast, changes in rainfall and the switch between dry and wet seasons define clearer phases within annual cycles of the tropics. In the frequency and intensity of rainfall, or its absence, is a crucial driver of phenological changes in tropical plants, as well as sunlight, humidity, and the subtle temperature changes. In the high species diversity in tropical ecosystems, phenological responses to those drivers are various and complex, within species and communities.

Rainfall patterns in tropical regions are highly influenced by the El Niño/La Niña Southern Oscillation (ENSO), characterized by its alternating warm and cool phases of sea surface temperature in the equatorial Pacific Ocean.<sup>36</sup> These anomalies occur every 2-7 years and typically last for 9-12 months.<sup>36</sup> Tropical plant communities respond to ENSO events, such as El Niño-induced mass flowering or drought-affected fruiting. 17,18,20,37 More frequent and more intense extreme weather events, delivered by ENSO and climate change, are likely to further disrupt the timing of leafing, flowering and fruit production.<sup>17,18</sup> Such phenological changes will have cascading effects on dependent herbivores, nectarivores and frugivores, as well as other functional groups within the ecosystems. 17,19 Long-term observations of phenological change in the tropics are still scarce, and predicting the magnitude of phenological shifts and mismatches remains a challenge.<sup>18</sup>

Timing is critical in the natural world. Birds' chicks must be hatched when there is food to nourish them, pollinators must be active when their host plants flower, and snow hares must change their colour from white to brown as the snow disappears. Phenology examines the timing of recurring life-cycle stages, driven by environmental forces, and how interacting species respond to changes in timing within an ecosystem. Plants and animals often use temperature, daylength, the arrival of rains, or other physical changes as cues for the next stage in their seasonal cycle. When spring arrives earlier, many birds react by breeding sooner, matching the advanced emergence of food for their nestlings as temperatures warm. Because temperature is such a strong influence on these cues, phenological shifts over the past decades are among the most visible consequences of global climate change, at least in temperate and polar regions of the world.

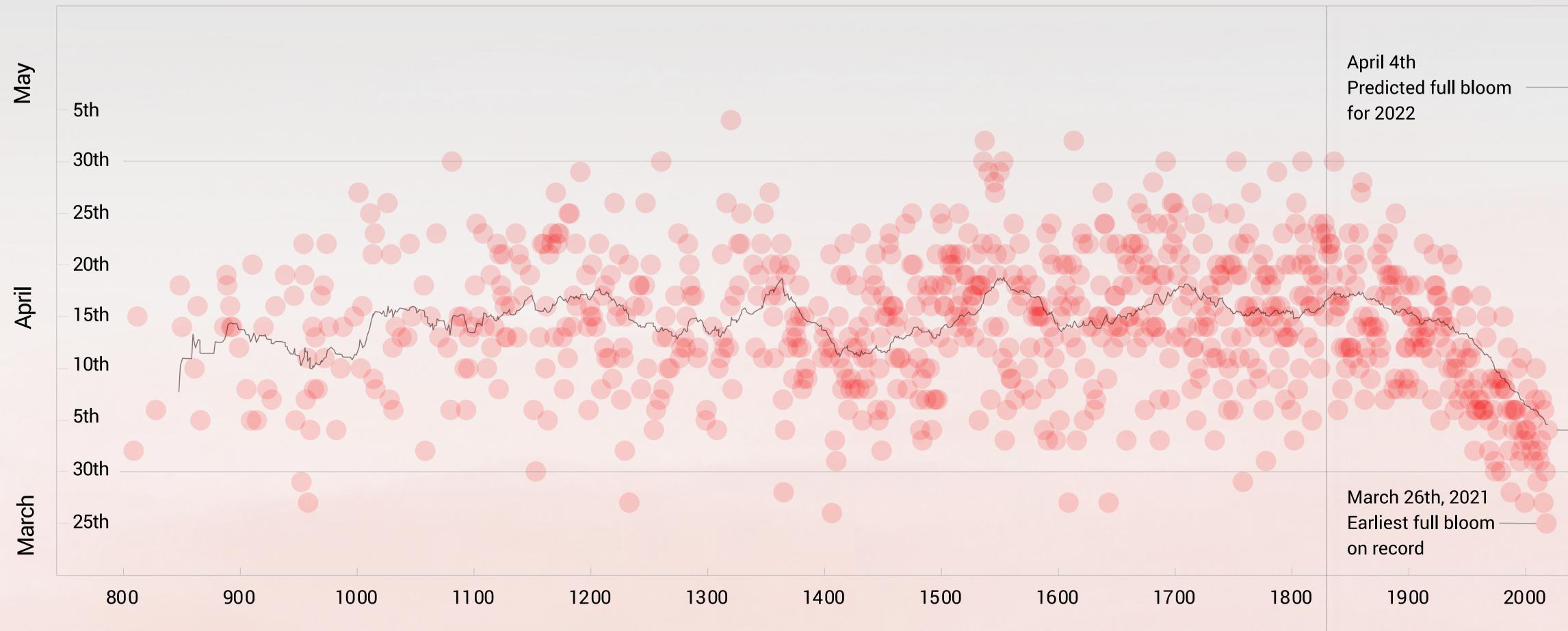
Temperature is not the only environmental variable that affects phenology. At higher latitudes, another critical variable is photoperiod, or daylength, varying at different times of year.<sup>3-5</sup> While photoperiod itself is not affected by climate change, the degree to which temperature affects phenology can depend on it: in some systems, high temperatures will cue the next stage during a long photoperiod, but not during a shorter one.<sup>3,6,7</sup> At higher latitudes, some plants and insects also need a spell of low temperature, called winter chilling, to respond well to warmer temperatures once they arrive.<sup>8-10</sup> Some species depend on fire to cue life-cycle stages, such as fire-stimulated seed release from cones and seed germination.<sup>11,12</sup> An aquatic example is the influence of rain on river discharges that in turn influence the timing and duration of the migration of fishes, along with water temperature and photoperiod factors.<sup>13-15</sup>

Understanding phenology in tropical regions is more complicated than in regions that have clear annual seasonal cycles, due to less variations in temperature and daylight. Tropical species show diverse phenological strategies, individuals within a population may not synchronize, and cycles can be shorter than 12 months. Different factors, including rain, drought, moisture availability and abundant exposure to sunlight, can trigger the next life-cycle stage in tropical regions. Tr-21

A major concern with phenological changes in response to climate change is that not all interdependent species in a particular ecosystem shift in the same direction or at the same rate. 16,22-26 The reason for varying shifts is that each organism is sensitive to different environmental drivers, or shows different levels of sensitivity to a single environmental driver. 5,17,27,28 Within food chains, plants may shift their development more quickly than animals that feed on them, leading to phenological mismatches. Detailed studies on various life-cycle stages across a wide range of plant and animal species have detected significant phenological mismatches. 16,22,30-34 These mismatches between predator and food source within a food web will affect individuals' growth, reproduction and survival rates, with eventual repercussions for whole populations and ecosystems.

# Blooming of cherry blossom over 1,200 years

Trendline is 50-year moving average



Data source:

Historical data courtesy of

Dr. Yasuyuki Aono, Osaka Prefecture

University, Japan, available at

http://atmenv.envi.osakafu-u.ac.jp/

aono/kyophenotemp4/

Data from 1950 courtesy of Japan Meteorological Agency, available at http://www.data.jma.go.jp/sakura/ data/index.html The blooming of cherry blossom (*Prunus jamasakura*) marks the arrival of springtime in Japan and is central to Japanese culture. Celebration of cherry blossom has been traced back to around 712 A.D.<sup>38</sup> Phenological observations in Kyoto have been historically recorded in old diaries and chronicles.<sup>39-41</sup> Researchers have assembled a phenological data series of full-flowering dates of cherry blossom from these documents, dating back as early as 812 A.D.<sup>39-41</sup>

Over 1,200 years, the full-flowering dates started as early as late March and as late as early May.<sup>42</sup>

Blossoming has advanced progressively to earlier dates since 1830s, which also coincided with rising temperatures based on meteorological observations, with the bias effects of urban heat already eliminated. 41,42

# Disruption in ecosystem harmony

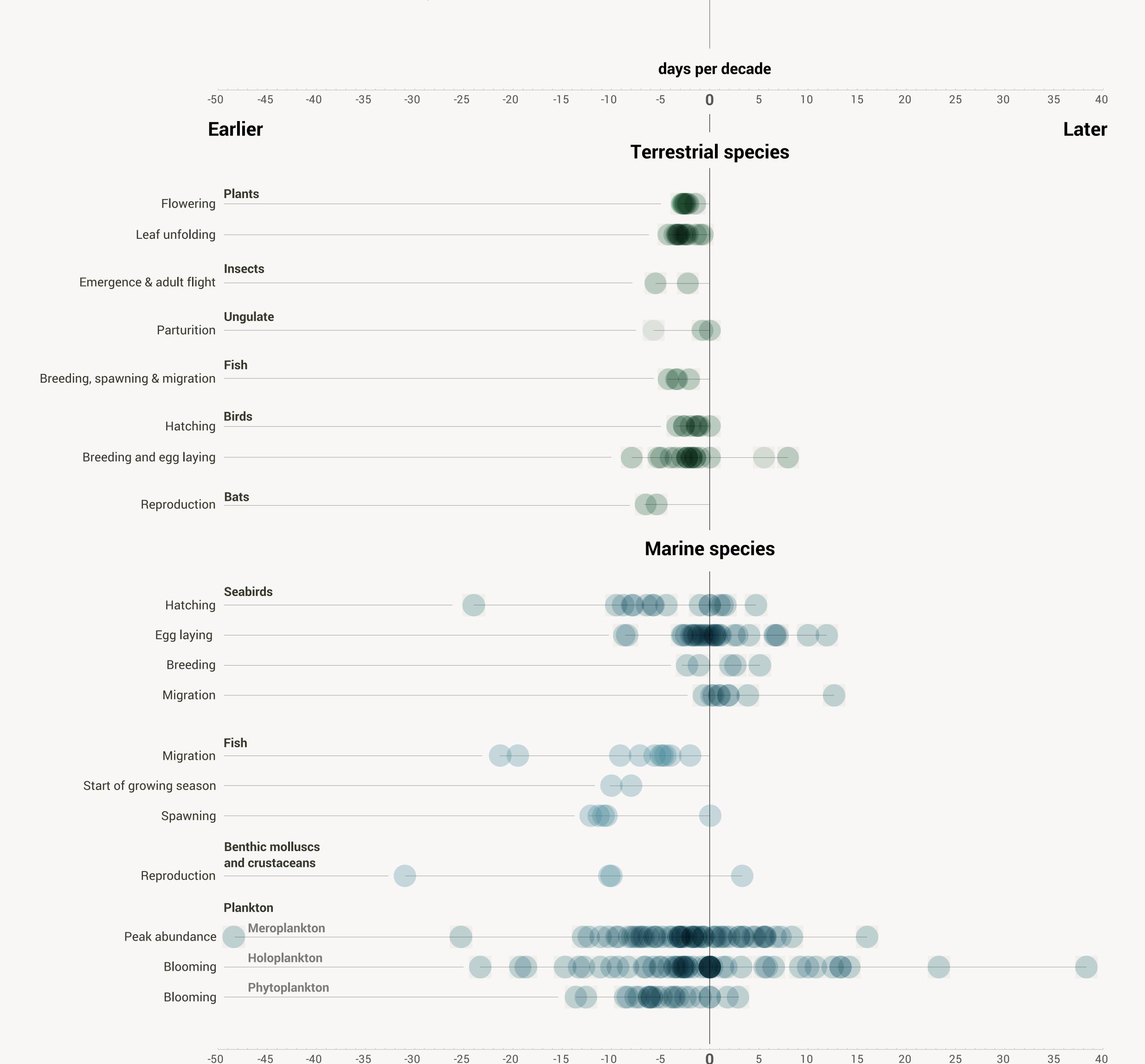
Shifts in phenology due to climate change have been detected at a variety of stages: reproduction, flowering, leaf-out, onset of larval development, moult, hibernation, migration, and others. Supporting data come from studies comparing phenological shifts among large sets of species - plants, insects, fish, amphibians, birds and mammals, for which phenological events have been recorded over the long term through observations in both hemispheres. 16,23,29-33,43-51 Researchers have also tracked an increasing probability of phenological mismatches across multiple regions, including through 10,000 data sets on plants and animals across the United Kingdom, terrestrial species in the Alps, over 1,200 time series of phenological trends in the southern hemisphere, and marine species across different oceans, among others. 16,19,23,32,43,51

# Identifying shifts, tracking trends

In the early 2000s, researchers published a few pioneering broadscale assessments of phenological shifts that became models for ongoing work.<sup>22,29,30</sup> A synthesis of those databases indicate that the life stages of 203 plant and animal species advanced by about 2.8 days per decade.<sup>30</sup> Since then, additional ecosystems and biomes have been assessed for phenological trends. The visualization below presents the observed phenological shifts within taxonomic groups tracked in recent assessments. 31-33,49

Each circle represents a quantified rate of phenological response of a particular species as it shifts a life-cycle stage to earlier or later by a number of days per decade. Circles appear as overlapping when two or more species in the same taxonomic group shift at similar rates.

See page 57 for complete references.





# **Hungry birds** and early caterpillars

**Earlier** 

A long-standing, well-known example of phenological mismatch is between the great tit (Parus major) and its caterpillar food. 54,55 This small hole-nesting songbird is found across Asia and Europe and produces unusually large broods. The parents must provide large amounts of nourishment for fast-growing nestlings in the 18 days it takes for their full development. Adults may deliver caterpillars at the rate of almost one per minute during that period.<sup>72</sup> To ensure this level of food supply, the birds use temperature as a cue to time their breeding so the nestlings arrive at the peak abundance of caterpillars on oak trees. For similar reasons, the hatching of caterpillar eggs is timed with the emergence of oak trees' young foliage.<sup>73</sup>

Field observations show varying phenological responses in these two interacting species across different sites. 54,55,74,75 The great tit population in the Netherlands has advanced its egg-laying in response to warming trends, but the shift is not enough to match the peak of the caterpillar population. 54,55,74 Forecasts indicate that the caterpillars' phenology will continue to advance faster than the birds' in the coming decades, further increasing the mismatch.76 In contrast, a 47-year population study in the United Kingdom found that both birds and caterpillars shift their timing at approximately the same rate, keeping the interaction in synchrony.<sup>75</sup> Similar results were found in Belgium and the Czech Republic. 77,78 These findings demonstrate the complexity in phenological responses among species and populations in different environments.<sup>27,80</sup>

Studies on birds provide ample evidence of mismatches affecting successful breeding. Species such as pied flycatchers (Ficedula hypoleuca) and great tits (Parus major) need their chicks to hatch when their normal food supply of caterpillars is most abundant. 52-55 This peak food-supply period is short, covering only a few weeks, so the correct timing is crucial. Other birds, like the common murres (*Uria aalge*), need to precisely time their reproduction to the inshore migration of their main prey, small forage fish.<sup>56</sup>

Later

days per decade

Within the annual cycle, different life stages need to synchronize. For migratory species, annual cycles involve stages of moving to breeding grounds, reproducing, moulting and returning to wintering grounds. Some life-cycle stages, like reproduction, are highly temperature-sensitive. With warming temperatures, reproductive phenology is shifting, while other stages, like moult, are more sensitive to photoperiods, so they are not occurring in synchrony.<sup>57,58</sup>

Phenological responses differ throughout marine ecosystems and seasonal cycles, leading to mismatches between species and among groups in the food web.31,32,43,59 Research shows that phenological responses to climate change happen faster in marine environments than on land. The different marine groups, from plankton to higher-up predators, all shift their phenology at different rates, indicating that climate change can cause mismatches in whole oceanic communities as well. 31,32,60,61

Differences in the rates of phenological responses to warming across terrestrial, freshwater and marine ecosystems could ultimately affect species that depend on different ecosystems to host phenological transitions to the next life-cycle stage. Examples include fish that migrate between marine and freshwater ecosystems, and many insects, amphibians and birds whose life-cycle stages depend on both terrestrial and aquatic ecosystems.<sup>24,62-64</sup> Mismatched phenological shifts could cause widespread food-web disruptions and ecological consequences.<sup>26</sup>

While phenological responses to climate change are well-documented, remaining questions about links to populations and consequences for ecosystems deserve greater attention.<sup>34,51</sup> In the Arctic, after snowmelt, the vegetation that caribou (Rangifer tarandus) mothers and calves depend on has advanced significantly due to higher temperatures. Now caribou calves are born too late, leading to a 75 per cent decrease in offspring. 65 In roe deer (Capreolus capreolus), the increased mismatch between birth date and food availability also decreases calves' survival chances. 66

Asynchronous changes in the phenology of a broad range of interacting species have the potential to disrupt the functioning of whole ecosystems and the provision of ecosystem services on which human systems depend.34,61 Shifts in the phenology of commercially important marine species and their prey have significant consequences for all aspects of fisheries. 47,67-69 Phenological responses in crops to seasonal variations will be challenging food production in the face of climate change. For example, fruit trees that bloom early and then experience late-season frosts result in large economic losses for orchards.<sup>70</sup> Phenological shifts are already complicating climate-smart agricultural adaptation for major crops around the world.<sup>71</sup>



# Sea turtles

A range of migratory sea turtles have responded to rising seawater temperatures by shifting their timing of nesting. Loggerhead sea turtles (*Caretta caretta*) are found to nest earlier, while leatherback sea turtles (*Dermochelys coriacea*) have delayed nesting. 99-102

However, the observed shifts in nesting phenology are likely insufficient to track optimal environmental conditions. Description 101-103 Beach temperatures during incubation influence hatching success and directly determine the sex of hatchling – females are produced in higher temperatures. In a rapidly changing climate, hatching success and biased sex ratio will have implications for sea turtle populations.

# Baleen whales

Most baleen whales migrate seasonally between low-latitude calving grounds and higher-latitude feeding grounds, where they prey on dense concentrations of krill or forage fishes.<sup>85,104,105</sup>

Many baleen species are known to shift migratory timings, depending on prey availability. In the past 27 years, fin and humpback whales have advanced their arrival by 1 day/year at the Gulf of St. Lawrence feeding grounds off eastern Canada. This is likely due to earlier ice break-up and rising sea surface temperature, which triggers earlier plankton bloom and influences prey abundance.<sup>85</sup> Shorter-distance migrants like fin whales may reduce migration due to temperature changes and less winter sea

rising sea surface temperature, which triggers earlier plankton bloom and influences prey abundance.<sup>85</sup> Shorter-distance migrants like fin whales may reduce migration due to temperature changes and less winter sea ice, but it is harder for long-distance migrants like humpback whales to correctly time their arrival for abundant prey.<sup>85</sup>

Colombia's Gorgona National Natural Park is an important breeding and calving ground for Eastern South Pacific humpback whales. Their arrival

has shifted up to 1 month earlier over the last 3 decades. This is likely due

to changes in sea ice formation in Antarctic feeding grounds affecting

krill availability, and less prey being a cue to return to tropical waters. 105

Eastern North Pacific blue whales are also known to alter migration, arriving at their feeding grounds off California approximately 42 days earlier than 10 years ago. This shift was associated with at least a 2°C increase in sea surface temperature, and the resultant krill abundance. 106

Although phenotypic plasticity – the ability to adapt in response to changing environmental signals – allows these species to adjust migratory timings, modifying the timing of a life stage can negatively affect another within the annual life cycle. Remaining longer on feeding grounds can cut reproduction time, and vice versa. <sup>106</sup> Adaptation in human activities, including fisheries, maritime traffic, and exploratory seismic testing, is also needed to accommodate whales' changing sojourns within and outside protected areas. <sup>105</sup>

# **Evolving toward** new synchronies

Climate change attribution for observed mismatches depends upon long-term research on the phenology of interacting species within an ecosystem. Long-term studies are essential, but the major challenge is proving causality. Climate change may influence temperatures and rainfall, but other factors may simultaneously influence species responses, such as land-use change, resource overexploitation, invasive species, and other ecological stressors. Uncertainty around causality can be partly addressed by minimizing variables: observing responses either in different locations, comparing populations in areas with a lot of warming to those with a little, or in different time periods, comparing populations in years with rapidly increasing temperatures to years with slower increases. 76,107 These approaches allow a better estimate of the specific effect of temperature increase on species' phenology, although they do not solve issues involving other environmental factors influenced by temperature. For instance, in many regions, precipitation patterns change dramatically with varying climatic conditions, altering the timing, frequency and intensity of rainy seasons. 108,109 As data accumulate, researchers realize that combinations of phenological mechanisms – temperature, photoperiod and precipitation, for instance – may need to align for the phenological cue to take effect.

A strong phenological shift in a population in response to environmental change indicates a large proportion of the individuals have the ability to change timing in the same direction, known as phenological plasticity. 110 Empirical evidence suggests that this plasticity is the main source of observed climate-related phenological shifts.<sup>111</sup> But individual or population plasticity may not be able to keep up with the rapid environmental changes we are experiencing. 112 Species also require genetic change to adapt successfully, which is more likely in species with short generation time, like insects, than in trees that regenerate over decades. 113 There are a handful of examples where genetic change, as a response to climate change, can be recognized as microevolution, mainly in insects and some birds. 114,115 Overall, genetic changes are happening at a much slower rate than the climate is changing.

Phenological microevolution, the process of natural selection where genetic changes shift the phenology of species to better fit the changed climate, most likely played an important role in species and ecosystem adaptation to past warming periods. 113 Still, as the rate of warming is much faster now – perhaps by as much as a factor of 100 – even microevolution will likely emerge too slowly for current rates of climate change. 116


In practice, conservation and ecosystem management measures could be taken to encourage favourable conditions for microevolution. 117 One measure is to support and nurture the genetic diversity of populations, as this is the crucial prerequisite for microevolution and natural selection. Increasing ecological connectivity through habitat corridors would enable plant colonization and movement of animal species with novel genetic material within a particular ecosystem, promoting genetic diversity and increasing the chances of successful adaptation. 118

# Out of reach

The red knot (Calidris canutus) is a medium-sized shorebird in the sandpiper family. The global population is in decline and considered Near Threatened. The 6 subspecies of red knot migrate remarkably long distances from the high Arctic breeding grounds to wintering grounds across different continents. 119

A subspecies, Calidris canutus canutus, breeds In the last 3 decades, snowmelt duration in in central and northern Siberia, and migrates the high Arctic has progressively advanced to warmer areas along the coast of Mauritania, by 0.5 days/year, resulting in the early notably Banc d'Arguin National Park. As the emergence and abundance of insects. This shift in insect phenology causes a series of snow starts to melt, they mate and lay eggs. stages. 120,121

Since the birds have not adjusted their breeding phenology, offspring miss the peak of their food abundance. Poor food resources mean poor growth. Juvenile red knots become smaller and have shorter bills during summers with early snowmelt. 120



Instead, they can only consume shallowly buried rhizomes of seagrass (Zostera noltii) and rare species of bivalve (Dosinia isocardia).

location and one part of the life cycle with another part that takes place halfway across the globe. 120



Note: The illustration is not drawn to scale.

# Bridges to new harmonies

Phenological shifts can only be determined from long-term records. Data collection is conducted by scientific institutions, universities, governments, and NGOs. Initiatives such as the African Phenology Network, Australia's TERN project, India's SeasonWatch, the UK Nature's Calendar, and the USA National Phenology Network include observations by citizens to track plants, insects, birds and mammals. These comprehensive data sets allow scientists to single out species and locations most at risk. They also provide data for IPCC estimates of tolerable warming rates for ecosystems, underpinning governmental objectives to reduce global warming to limits set by the Paris Agreement. 122

# Phenological monitoring and citizen science

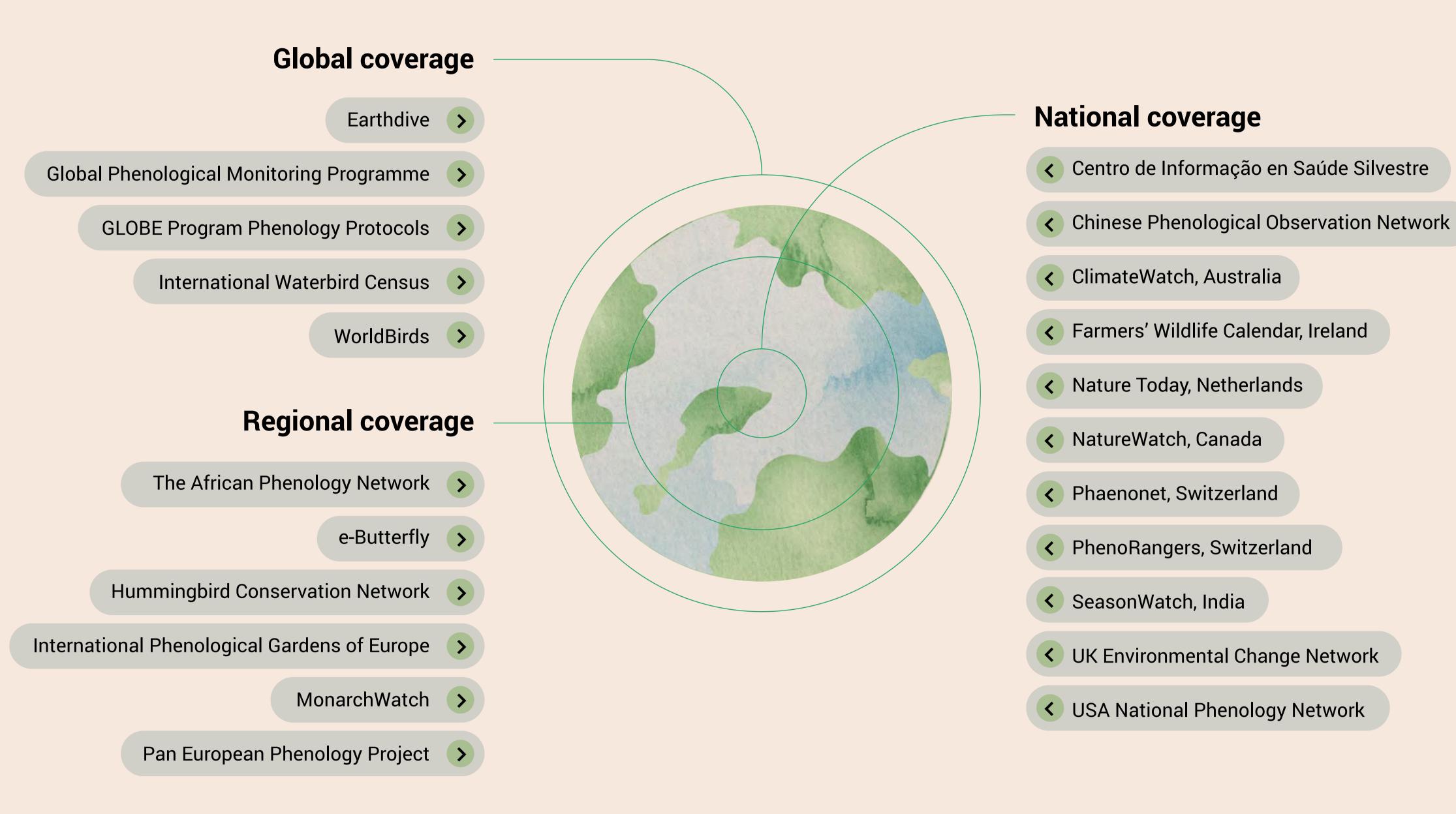
Farmers, gardeners and nature-lovers have been applying their understanding of phenological stages all around the world, for centuries. Regional and local networks allow participants to exchange knowledge and advice on diverse environments and ecosystems. With modern communication tools, identifying and tracking the development of plants and animals has become a common pastime in many countries. 123

Formal phenological gardens contain a selected array of plants to monitor their responses to changing local conditions. Scientists working with national botanical gardens and other long-established efforts set up areas within those confines to grow the same selection of plants across different latitudes, longitudes and elevations, and collect data to compare phenological responses over time. These large-scale plant-behaviour observation systems offer data sets for other researchers to establish baselines and track trends for their own work. 124

By studying the phenology and adaptive changes of keystone species, the collected data provide solid biological evidence of climate changes and adaptive responses from living collections that supports long-term monitoring of climate change biology. 125

Less formal phenological gardens are an important teaching tool about the crucial timing in the life cycles of species, but they too must follow certain protocols for data quality. The Global Learning and Observations to Benefit the Environment (GLOBE) Program offers guidelines for thousands of participating schools in 125 countries. 126 After three decades, the GLOBE Program is now expanding its methods, protocols, and databases to also include citizen scientists' observations. 127 Citizen science contributions to phenological knowledge span from noting flowering dates in their gardens to observations of migrating herds for verifying aerial and satellite images. 128 An enduring citizen science project, the Christmas Bird Count initiated by the US National Audubon Society in 1900, covers most of North America and has provided solid data on the decline of bird populations over more than a century. 129

# A selection of phenology citizen science projects and activities



Phenological shifts and mismatches, attributed to climate change, have been affecting agricultural ecosystem services for decades.<sup>1,71,130-132</sup> To ameliorate problems of advanced growing seasons, growing stages curtailed by heat or drought, and other climate-change repercussions, farmers have been selecting more climate-resilient cultivars. 133 Adopting new techniques, trying new seeds, sharing seed banks, and exploiting extension services are all aspects of climate-smart agriculture, promoted by the Food and Agriculture Organization of the United Nations, many NGOs, and national and sub-national agencies. 134 Limited research has studied how phenological shifts and mismatches

affect natural resource management and biodiversity conservation, with

managers often unclear on how to incorporate the data into practice. 135,136 Phenological data could inform climate response, optimize implementation of monitoring, and support climate change vulnerability assessment. 135 This is especially important in less-studied areas, such as many southern hemisphere locations. 18,19 Managers need to consider how phenological changes affect their current strategies. For example, fisheries managers typically survey fish populations annually, targeting dates when populations were most abundant in an area historically. Phenological shifts could result in surveys conducted at the wrong time of the year, which would skew population estimates and catch allowances. 60 Recent reviews of multiple specific case studies have mapped out examples of phenology, phenological shifts, and phenological mismatches

in extended coverage.<sup>27,32,33,49</sup> This wider perspective considering larger numbers of species, ecosystems and regions and diverse phenological mechanisms at work can inform the approaches needed to help human communities and ecosystems adapt to climate-changed conditions. Larger-scale efforts to strengthen the integrity of biological diversity will build resilience and adaptability throughout ecosystems. 137 Rehabilitating

habitats, building habitat corridors to enhance ecological connectivity and genetic diversity, adjusting protected-area boundaries as species' ranges shift, and conserving biodiversity in productive landscapes are all necessary immediate management interventions. 138,139 In conclusion, anthropogenic climate change leads to phenological shifts in both terrestrial and aquatic ecosystems. These shifts can lead to mismatches, with major consequences for individuals, populations,

communities and whole ecosystems. Climate change is accelerating too quickly for many species to adapt through their natural phenological capacity.<sup>140</sup> Preserving the integrity of functioning biological diversity, ending habitat destruction, and pursuing ecosystem restoration will bolster the natural systems upon which we depend. However, without continued efforts to drastically reduce greenhouse gas emissions, these conservation measures will only delay the loss of those essential ecosystem services. For species and ecosystems to match accelerated rhythms set by climate change, time and opportunity to achieve new harmonies will be needed.

# All season-dependent activities are inherently risky, from hot spells causing a poor wheat harvest or marine heatwaves affecting local

fish stocks, to unseasonal weather impinging on travel and tourism.

Food production and phenology

affected by phenological shifts as climate change accelerates.2 Warming trends have shifted the phenological stages of a variety of staple crops over decades and across continents.71,141-145 The change in growth stages has consequences on crop yields and quality. 144-147 The shifts have been observed in crops ranging from

But food production is the most critical socioeconomic activity

cereals such as barley, maize, rice, rye, sorghum, soybean and wheat, to cotton, grapevines, and fruit trees such as apple, cherry, pear and mango.71,143,148-154 At the same time, crop management decisions on sowing date and cultivar choice have direct effects on crop phenology. 71,155 They are often used as adaptation strategies to counteract climate-induced phenological changes.<sup>71</sup>

Many highly productive regions suffer more frequent, extreme climate-related events that also interfere with critical growth stages.<sup>161</sup> Climate-scenario crop models project that many global

challenges from soil degradation, unsustainable farming, pests, and

With the constant introduction of new varieties and variations in the

sowing calendar, farming practices and climate have a combined

influence on diverse changes in crop phenology.<sup>71,151,155-160</sup>

regions will experience reductions in yields, with additional

water scarcity. 162 Adaptation practices focus on implementing sustainable management, including organic fertilizer use, combining legumes with grasses, optimizing irrigation, breeding plants selectively, and choosing more resilient cultivars.71 Projections of agricultural productivity often incorporate adaptation to climate change in their

predictions, with the call for more observational evidence on the effectiveness of adaptation practices.<sup>161</sup>



have been observed in and projected for species that are important to inland and marine fisheries in some regions. 166 Shifting species' phenologies and environmental conditions under climate change present challenges for fisheries management. 166 With observed shifts in timing of critical life stages and geographic distribution, common practices used by fisheries authorities, such as closed fishing seasons and areas, may not provide adequate protection. 59,163,166 Management measures and restrictions should consider existing and emergent

critical habitats, and changes in spawning sites, nursery grounds and

migratory corridors. An ecosystem-wide approach that is adaptive to both

climate and environmental changes is essential for sustainable fisheries

# management within resilient ecosystems. 166

**Inland fisheries** Patterns of rainfall and snowfall altered by climate change affect the availability, quality and flow regime of fresh water. These are important phenological cues for species in freshwater habitats, and modifications in water flow and levels, as well as flood events, affect the timing of migration and spawning. 166-168

# **Marine heatwaves**

The 2012 intense marine heatwave warmed north Atlantic waters by 1-3°C, inducing a phenological response in lobsters and majorly affecting fisheries in the Gulf of Maine. Cued by rising temperatures, lobsters migrated inshore earlier, moulted faster, and reached legal fishing size sooner. The longer fishing season, overharvesting, and unmet market demand led to a price collapse. 169

**The Sardine Run** A seasonal mass migration of sardines (Sardinops sagax) from the temperate waters of the Agulhas Bank towards the sub-tropical waters off the northern coast of KwaZulu-Natal, South Africa, occurs annually. From May to July,

the phenomenon attracts many opportunistic marine predators, as well as fishing activities and tourism.<sup>170</sup> Records over 60 years show a progressive delay in arrival of sardines off Durban by 1.3 days/ decade. This delay coincided with a change in the threshold thermal range for sardines as the 21°C isotherm shifted south. 170 If the shifting trends continue, the sardine run may no longer extend

as far north, or the run may collapse in the long

term, with implications for predators, fisheries

and tourism.<sup>170,171</sup>

# References

- Lieth, H. (1974). Purposes of a Phenology Book. In *Phenology and Seasonality Modeling. Ecological Studies (Analysis and Synthesis)*. Lieth H. (ed.). Springer, Berlin, Heidelberg. Vol. 8. https://doi.org/10.1007/978-3-642-51863-8\_1
- Liang, L. (2019). Phenology. Reference Module in Earth Systems and Environmental Sciences. https://doi.org/10.1016/B978-0-12-409548-9.11739-7
- 3. Flynn, D.F.B. and Wolkovich, E.M. (2018). Temperature and photoperiod drive spring phenology across all species in a temperate forest community. *New Phytologist* 219(4), 1353-1362. https://doi.org/10.1111/nph.15232
- Adole, T., Dash, J., Rodriguez-Galiano, V. and Atkinson, P.M. (2019).
   Photoperiod controls vegetation phenology across Africa. *Communications Biology*, 2, 391. https://doi.org/10.1038/s42003-019-0636-7
- 5. Ren, S., Vitasse, Y., Chen, X., Peichl, M. and An, S. (2022). Assessing the relative importance of sunshine, temperature, precipitation, and spring phenology in regulating leaf senescence timing of herbaceous species in China. *Agricultural and Forest Meteorology* 313, 108770. https://doi.org/10.1016/j.agrformet.2021.108770
- 6. Gienapp, P., Hemerik, L. and Visser, M.E. (2005). A new statistical tool to predict phenology under climate change scenarios. *Global Change Biology* 11(4), 600–606. https://doi.org/10.1111/j.1365-2486.2005.00925.x
- 7. Way, D.A. and Montgomery, R.A. (2014). Photoperiod constraints on tree phenology, performance and migration in a warming world. *Plant, Cell & Environment* 38(9), 1725-1736. https://doi.org/10.1111/pce.12431
- 8. Forrest, J.R.K. (2016). Complex responses of insect phenology to climate change. *Current Opinion in Insect Science* 17, 49-54. https://doi.org/10.1016/j.cois.2016.07.002
- 9. Marshall, K.E., Gotthard, K. and Williams, C.M. (2020). Evolutionary impacts of winter climate change on insects. *Current Opinion in Insect Science* 41, 54-62. https://doi.org/10.1016/j.cois.2020.06.003
- 10. Wang, H., Wang, H., Ge, Q. and Dai, J. (2020) The Interactive Effects of Chilling, Photoperiod, and Forcing Temperature on Flowering Phenology of Temperate Woody Plants. *Frontiers in Plant Science* 11(443), 1-12. https://doi.org/10.3389/fpls.2020.00443

- 11. Bowman, D.M.J.S., Kolden, C.A., Abatzoglou, J.T., Johnston, F.H., van der Werf, G.R., Flannigan, M. (2020). Vegetation fires in the Anthropocene.

  Nature Reviews Earth & Environment 1, 500–515. https://doi.org/10.1038/s43017-020-0085-3
- 12. Keeley, J.E. and Fotheringham, C.J. (2000). Role of fire in regeneration from seed. In *Seeds: the ecology of regeneration in plant communities*. Fenner, M. (Eds.). CABI. Chapter 14. 311-330. https://doi.org/10.1079/9780851994321.0311
- 13. Bailly, D., Agostinho, A.A. and Suzuki, H.I. (2008). Influence of the flood regime on the reproduction of fish species with different reproductive strategies in the Cuiabá River, Upper Pantanal, Brazil. *River Research and Applications* 24(9), 1218-1219. https://doi.org/10.1002/rra.1147
- 14. Arevalo, E., Maire, A., Tétard, S., Prévost, E., Lange, F., Marchand, F. *et al.* (2021). Does global change increase the risk of maladaptation of Atlantic salmon migration through joint modifications of river temperature and discharge? *Proceedings of the Royal Society B* 288(1964), 20211882. http://doi.org/10.1098/rspb.2021.1882
- 15. Teichert, N., Benitez, J.P., Dierckx, A., Tétard, S., De Oliveira, E., Trancart, T., Feunteun, E. and Ovidio, M. (2020). Development of an accurate model to predict the phenology of Atlantic salmon smolt spring migration. Aquatic Conservation: Marine and Freshwater Ecosystems 30(8), 1552-1565. https://doi.org/10.1002/aqc.3382
- 16. Chambers, L.E., Altwegg, R., Barbraud, C., Barnard, P., Beaumont, L.J. *et al.* (2013) Phenological Changes in the Southern Hemisphere. *PLOS ONE* 8(10), e75514. https://doi.org/10.1371/journal.pone.0075514
- 17. Butt, N., Seabrook, L., Maron, M., Law, B.S., Dawson, T.P., Syktus, J. *et al.* (2015). Cascading effects of climate extremes on vertebrate fauna through changes to low-latitude tree flowering and fruiting phenology. *Global Change Biology* 21(9), 3267-3277. https://doi.org/10.1111/gcb.12869
- 18. Sheldon, K.S. (2019). Climate Change in the Tropics: Ecological and Evolutionary Responses at Low Latitudes. *Annual Review of Ecology, Evolution, and Systematics* 50, 303–33. https://doi.org/10.1146/annurevecolsys-110218-025005

- 19. Morellato, L.P.C., Alberton, B., Alvarado, S.T., Borges, B., Buisson, E., Camargo, M.G.G. *et al.* (2016). Linking plant phenology to conservation biology. *Biological Conservation* 195, 60-72. https://doi.org/10.1016/j. biocon.2015.12.033
- 20. Ramaswami, G., Datta, A., Reddy, A., and Quader, S. (2018). Tracking phenology in the tropics and in India: the impacts of climate change. In *Biodiversity and Climate Change: An Indian Perspective*. Bhatt, J.R., Das, A. and Shanker, K. (eds.). 45-69. New Delhi: Ministry of Environment, Forest and Climate Change, Government of India. https://www.ncf-india.org/other/1116
- 21. Sakai, S. and Kitajima, K. (2019). Tropical phenology: Recent advances and perspectives. *Ecological Research*, 34(1), 50-54. https://doi.org/10.1111/1440-1703.1131
- 22. Parmesan, C. and Yohe, G. (2003). A globally coherent fingerprint of climate change impacts across natural systems. *Nature* 421(6918), 37-42. https://doi.org/10.1038/nature01286
- 23. Thackeray, S.J., Sparks, T.H., Frederiksen, M., Burthe, S., Bacon, P.J., Bell, J.R. *et al.* (2010). Trophic level asynchrony in rates of phenological change for marine, freshwater and terrestrial environments. *Global Change Biology* 16(12), 3304-3313. https://doi.org/10.1111/j.1365-2486.2010.02165.x
- 24. Donnelly, A., Caffarra, A. and O'Neill, B.F. (2011). A review of climate-driven mismatches between interdependent phenophases in terrestrial and aquatic ecosystems. *International Journal of Biometerology* 55(6), 805-817. https://doi.org/10.1007/s00484-011-0426-5
- 25. Stevenson, T.J., Visser, M.E., Arnold, W., Barrett, P., Biello, S., Dawson, A. *et al.* (2015). Disrupted seasonal biology impacts health, food security and ecosystems. *Proceedings of the Royal Society B: Biological Sciences* 282(1817), 20151453. https://doi.org/10.1098/rspb.2015.1453
- 26. Kharouba, H.M., Ehrlén, J., Gelman, A., Bolmgren, K., Allen, J.M., Travers, S.E. and Wolkovich, E.M. (2018). Global shifts in the phenological synchrony of species interactions over recent decades. *Proceedings of the National Academy of Sciences of the United States of America* 115(20), 5211–5216. https://doi.org/10.1073/pnas.1714511115

- 27. Chmura, H.E., Kharouba, H.M., Ashander, J., Ehlman, S.M., Rivest, E.B. and Yang, L.H. (2019). The mechanisms of phenology: the patterns and processes of phenological shifts. *Ecological Monographs* 89(1), e01337. https://doi.org/10.1002/ecm.1337
- 28. Stemkovski, M., Pearse, W.D., Griffin, S.R., Pardee, G.L., Gibbs, J., Griswold, T. *et al.* (2020). Bee phenology is predicted by climatic variation and functional traits. *Ecology Letters* 23(11), 1589-1598. https://doi.org/10.1111/ele.13583
- 29. Root, T.L., Price, J.T., Hall, K.R., Schneider, S.H., Rosenzweig, C. and Pounds, J.A. (2003). Fingerprints of global warming on wild animals and plants. *Nature* 421(6918), 57-60. https://doi.org/10.1038/nature01333
- 30. Parmesan, C. (2007). Influences of species, latitudes and methodologies on estimates of phenological response to global warming. *Global Change Biology* 13(9), 1860–1872. https://doi.org/10.1111/j.1365-2486.2007.01404.x
- 31. Poloczanska, E.S., Brown, C.J., Sydeman, W.J., Kiessling, W., Schoeman, D.S., Moore, P.J. *et al.* (2013). Global imprint of climate change on marine life. *Nature Climate Change* 3(10), 919-925. https://doi.org/10.1038/nclimate1958
- 32. Poloczanska, E.S., Burrows, M.T., Brown, C.J., Molinos, J.G., Halpern, B.S., Hoegh-Guldberg, O. *et al.* (2016). Responses of marine organisms to climate change across oceans. *Frontiers in Marine Science* 3(62). https://doi.org/10.3389/fmars.2016.00062
- 33. Renner, S.S. and Zohner, C.M. (2018). Climate change and phenological mismatch in trophic interactions among plants, insects, and vertebrates. *Annual Review of Ecology, Evolution, and Systematics* 49, 165-182. https://doi.org/10.1146/annurev-ecolsys-110617-062535
- 34. Visser, M.E. and Gienapp, P. (2019). Evolutionary and demographic consequences of phenological mismatches. *Nature Ecology & Evolution* 3(6), 879-885. https://doi.org/10.1038/s41559-019-0880-8
- 35. Staggemeier, V.G., Camargo, M.G.G., Diniz-Filho, J.A.F., Freckleton, R., Jardim, L. and Morellato, L.P.C. (2019). The circular nature of recurrent life cycle events: a test comparing tropical and temperate phenology. *Journal of Ecology* 108(2), 393-404. https://doi.org/10.1111/1365-2745.13266

- 36. World Meteorological Organization (2021). FAQs El Niño/La Niña. https://public.wmo.int/en/about-us/frequently-asked-questions/el-niño-la-niña. Accessed 22 January 2021.
- 37. Detto, M., Wright, S.J., Calderón, O. and Muller-Landau, H.C. (2018).

  Resource acquisition and reproductive strategies of tropical forest in response to the El Niño-Southern Oscillation. *Nature Communications* 9, 913. https://doi.org/10.1038/s41467-018-03306-9
- 38. Moriuchi E. and Basil, M. (2019). The Sustainability of Ohanami Cherry Blossom Festivals as a Cultural Icon. *Sustainability* 11(6), 1820. https://doi.org/10.3390/su11061820
- 39. Aono, Y. and Kazui, K. (2008). Phenological data series of cherry tree flowering in Kyoto, Japan, and its application to reconstruction of springtime temperatures since the 9th century. *International Journal of Climatology* 28(7), 905-914. https://doi.org/10.1002/joc.1594
- 40. Aono, Y. and Saito, S. (2010). Clarifying springtime temperature reconstructions of the medieval period by gap-filling the cherry blossom phenological data series at Kyoto, Japan. *International Journal of Biometeorology* 54, 211-219. https://doi.org/10.1007/s00484-009-0272-x
- 41. Aono, Y. (2015). Cherry blossom phenological data since the seventeenth century for Edo (Tokyo), Japan, and their application to estimation of March temperatures. *International Journal of Biometeorology* 59, 427–434. https://doi.org/10.1007/s00484-014-0854-0
- 42. Primack, R.B., Higuchi, H. and Miller-Rushing, A.J. (2009). The impact of climate change on cherry trees and other species in Japan. *Biological Conservation* 142(9),1943-1949. https://doi.org/10.1016/j. biocon.2009.03.016
- 43. Edwards, M. and Richardson, A.J. (2004). Impact of climate change on marine pelagic phenology and trophic mismatch. *Nature* 430, 881–84. https://doi.org/10.1038/nature02808
- 44. Cleland, E.E., Chuine, I., Menzel, A., Mooney, H.A. and Schwartz, M.D. (2007). Shifting plant phenology in response to global change. *Trends in Ecology & Evolution* 22(7), 357-365. https://doi.org/10.1016/j. tree.2007.04.003

- 45. Morellato, L.P.C., Camargo, M.G.G. and Gressler, E. (2013). A review of plant phenology in South and Central America. In *Phenology: an integrative environmental science*. Schwartz, M.D. (eds.). Chapter 6. 91–113. Dordrecht: Springer. https://doi.org/10.1007/978-94-007-6925-0\_6
- 46. Vitasse, Y., Signarbieux, C. and Fu, Y.H. (2018). More uniform spring phenology across elevations. *Proceedings of the National Academy of Sciences of the United States of America* 115(5), 1004-1008. https://doi.org/10.1073/pnas.1717342115
- 47. Staudinger, M.D., Mills, K.E., Stamieszkin, K., Record, N.R., Hudak, C.A. *et al.* (2019). It's about time: a synthesis of changing phenology in the Gulf of Maine ecosystem. *Fisheries Oceanography* 28(5), 532–566. https://doi.org/10.1111/fog.12429
- 48. Gérard, M., Vanderplanck, M., Wood, T. and Michez, D. (2020). Global warming and plant–pollinator mismatches. *Emerging Topics in Life Sciences* 4(1), 77–86. https://doi.org/10.1042/ETLS20190139
- 49. Iler, A.M., CaraDonna, P.J., Forrest, J.R.K. and Post, E. (2021).

  Demographic Consequences of Phenological Shifts in Response to
  Climate Change. *Annual Review of Ecology, Evolution, and Systematics* 52,
  221–245. https://doi.org/10.1146/annurev-ecolsys-011921-032939
- 50. Lima, D.F., Mello, J.H.F., Lopes, I.T., Forzza, R.C., Goldenberg, R. and Freitas, L. (2021). Phenological responses to climate change based on a hundred years of herbarium collections of tropical Melastomataceae. *PLOS ONE* 16(5), e0251360. https://doi.org/10.1371/journal. pone.0251360
- 51. Vitasse, Y., Ursenbacher, S., Klein, G., Bohnenstengel, T., Chittaro, Y., Delestrade, A. *et al.* (2021). Phenological and elevational shifts of plants, animals and fungi under climate change in the European Alps. *Biological Reviews* 96(5),1816–1835. https://doi.org/10.1111/brv.12727
- 52. Visser, M.E., Noordwijk, A.V., Tinbergen, J.M. and Lessells, C.M. (1998). Warmer springs lead to mistimed reproduction in great tits (Parus major). *Proceedings of the Royal Society of London. Series B: Biological Sciences* 265(1408), 1867-1870. https://doi.org/10.1098/rspb.1998.0514

- 53. Both, C. and Visser, M.E. (2001). Adjustment to climate change is constrained by arrival date in a long-distance migrant bird. *Nature* 411(6835), 296–298. https://doi.org/10.1038/35077063
- 54. Visser, M.E., Holleman, L.J.M. and Gienapp, P. (2006). Shifts in caterpillar biomass phenology due to climate change and its impact on the breeding biology of an insectivorous bird. *Oecologia* 147, 164–172. https://doi.org/10.1007/s00442-005-0299-6
- 55. Visser, M.E., te Marvelde, L. and Lof, M.E. (2012). Adaptive phenological mismatches of birds and their food in a warming world. *Journal of Ornithology* 153(1), 75–84. https://doi.org/10.1007/s10336-011-0770-6
- 56. Regular, P.M., Hedd, A., Montevecchi, W.A., Robertson, G.J., Storey, A.E. and Walsh, C.J. (2014). Why timing is everything: Energetic costs and reproductive consequences of resource mismatch for a chick rearing seabird. *Ecosphere* 5(12), 1-13. https://doi.org/10.1890/es14-00182.1
- 57. Moyes, K., Nussey, D.H., Clements, M.N., Guinness, F.E., Morris, A., Morris, S. *et al.* (2011). Advancing breeding phenology in response to environmental change in a wild red deer population. *Global Change Biology* 17(7), 2455–2469. https://doi.org/10.1111/j.1365-2486.2010.02382.x
- 58. Tomotani, B.M., van der Jeugd, H., Gienapp, P., de la Hera, I., Pilzecker, J., Teichmann, C. and Visser, M.E. (2018). Climate change leads to differential shifts in the timing of annual cycle stages in a migratory bird. *Global Change Biology* 24(2), 823-835. https://doi.org/10.1111/gcb.14006
- 59. Asch, R.G., Stock, C.A. and Sarmiento, J.L. (2019). Climate change impacts on mismatches between phytoplankton blooms and fish spawning phenology. *Global Change Biology* 25(8), 2544–2559. https://doi.org/10.1111/gcb.14650
- 60. Asch, R.G. (2015). Climate change and decadal shifts in the phenology of larval fishes in the California Current ecosystem. *Proceedings of the National Academy of Sciences of the United States of America* 112(30), E4065-E4074. https://doi.org/10.1073/pnas.1421946112
- 61. Asch, R.G. (2019). Changing seasonality of the sea: past, present, and future. In *Predicting Future Oceans, Sustainability of Ocean and Human Systems Amidst Global Environmental Change*. Cisneros-Montemayor, A.M., Cheung, W.W.L. and Ota, Y. (eds.). Chapter 4. 39-51. https://doi.org/10.1016/B978-0-12-817945-1.00004-6

- 62. Dahl, J., Dannewitz, J., Karlsson, L., Petersson, E., Löf, A. and Ragnarsson, B. (2004). The timing of spawning migration: implications of environmental variation, life history, and sex. *Canadian Journal of Zoology* 82(12), 1864–1870. https://doi.org/10.1139/z04-184
- 63. Li, Y., Cohen, J.M. and Rohr, J.R. (2013). Review and synthesis of the effects of climate change on amphibians. *Integrative Zoology* 8(2), 145-161. https://doi.org/10.1111/1749-4877.12001
- 64. Nash, L.N., Antiqueira, P.A.P., Romero, G.Q., de Omena, P.M. and Kratina, P. (2021). Warming of aquatic ecosystems disrupts aquatic—terrestrial linkages in the tropics. *Journal of Animal Ecology* 90(7), 1623-1634. https://doi.org/10.1111/1365-2656.13505
- 65. Post, E. and Forchhammer, M.C. (2008). Climate change reduces reproductive success of an Arctic herbivore through trophic mismatch. *Philosophical Transactions of the Royal Society B: Biological Sciences* 363(1501), 2367-2373. https://doi.org/10.1098/rstb.2007.2207
- 66. Plard, F., Gaillard, J.M., Coulson, T., Hewison, A.M., Delorme, D., Warnant, C. and Bonenfant, C. (2014). Mismatch between birth date and vegetation phenology slows the demography of roe deer. *PLoS Biology* 12(4), e1001828. https://doi.org/10.1371/journal.pbio.1001828
- 67. Brander, K. (2010). Impacts of climate change on fisheries. *Journal of Marine Systems* 79(3-4), 389-402. https://doi.org/10.1016/j. jmarsys.2008.12.015
- 68. The Food and Agriculture Organization of the United Nations (FAO) (2018). *Impacts of climate change on fisheries and aquaculture: Synthesis of current knowledge, adaptation and mitigation options*. http://www.fao.org/3/i9705en/I9705EN.pdf
- 69. Rogers, L.A. and Dougherty, A.B. (2019). Effects of climate and demography on reproductive phenology of a harvested marine fish population. *Global Change Biology* 25(2), 708-720. https://doi.org/10.1111/gcb.14483
- 70. Vitasse, Y., Schneider, L., Rixen, C., Christen, D. and Rebetez, M. (2018). Increase in the risk of exposure of forest and fruit trees to spring frosts at higher elevations in Switzerland over the last four decades. Agricultural and Forest Meteorology 248, 60-69. https://doi.org/10.1016/j. agrformet.2017.09.005

- 71. Fatima, Z., Ahmed, M., Hussain, M., Abbas, G., Ul-Allah, S., Ahmad, S. *et al.* (2020). The fingerprints of climate warming on cereal crops phenology and adaptation options. *Scientific Reports* 10(1), 18013. https://doi.org/10.1038/s41598-020-74740-3
- 72. Perrins, C.M. (1991). Tits and their caterpillar food supply. *Ibis* 133(1), 49-54. https://doi.org/10.1111/j.1474-919X.1991.tb07668.x
- 73. Van Asch, M., Tienderen, P.H., Holleman, L.J.M. and Visser, M.E. (2007). Predicting adaptation of phenology in response to climate change, an insect herbivore example. *Global Change Biology* 13(8), 1596–1604. https://doi.org/10.1111/j.1365-2486.2007.01400.x
- 74. Visser, M.E., Gienapp, P., Husby, A., Morrisey, M., de la Hera, I., Pulido, F. *et al.* (2015). Effects of spring temperatures on the strength of selection on timing of reproduction in a long-distance migratory bird. *PLoS Biology* 13(4), e1002120. https://doi.org/10.1371/journal.pbio.1002120
- 75. Charmantier, A., Mccleery, R.H., Cole, L.R., Perrins, C., Kruuk, L.E.B. and Sheldon, B.C. (2008). Adaptive Phenotypic Plasticity in Response to Climate Change in a Wild Bird Population. *Science* 320(5877), 800-803. https://doi.org/10.1126/science.1157174
- 76. Visser, M.E., Lindner, M., Gienapp, P., Long, M.C. and Jenouvrier, S. (2021). Recent natural variability in global warming weakened phenological mismatch and selection on seasonal timing in great tits (*Parus major*). *Proceedings of the Royal Society B* 288(1963), 20211337. https://doi.org/10.1098/rspb.2021.1337
- 77. Bauer, Z., Trnka, M., Bauerová, J., Možný, M., Štěpánek, P., Bartošová, L. *et al.* (2010). Changing climate and the phenological response of great tit and collared flycatcher populations in floodplain forest ecosystems in Central Europe. *International Journal of Biometeorology* 54, 99–111. https://doi.org/10.1007/s00484-009-0259-7
- 78. Matthysen, E., Adriaensen, F. and Dhondt, A.A. (2010). Multiple responses to increasing spring temperatures in the breeding cycle of blue and great tits (*Cyanistes caeruleus, Parus major*). *Global Change Biology* 17(1), 1-16. https://doi.org/10.1111/j.1365-2486.2010.02213.x
- 79. Bonamour, S. (2021). Great tit response to climate change. *Nature Climate Change* 11, 802-807. https://doi.org/10.1038/s41558-021-01160-0

- 80. Cole, E.F., Regan, C.E. and Sheldon, B.C. (2021). Spatial variation in avian phenological response to climate change linked to tree health. *Nature Climate Change* 11, 872–878. https://doi.org/10.1038/s41558-021-01140-4
- 81. Robinson, R.A., Crick, H.Q.P., Learmonth, J.A., Maclean, I.M.D., Thomas, C.D., Bairlein, F. *et al.* (2009). Travelling through a warming world: climate change and migratory species. *Endangered Species Research* 7(2), 87-99. https://doi.org/10.3354/esr00095
- 82. Joly, K., Gurarie, E., Sorum, M.S., Kaczensky, P., Cameron, M.D., Jakes, A.F. *et al.* (2019). Longest terrestrial migrations and movements around the world. *Scientific Reports* 9, 15333. https://doi.org/10.1038/s41598-019-51884-5
- 83. Intergovernmental Panel on Climate Change (2019). Summary for Policymakers. In: *IPCC Special Report on the Ocean and Cryosphere in a Changing Climate*. https://www.ipcc.ch/srocc/chapter/summary-forpolicymakers/
- 84. Intergovernmental Panel on Climate Change (2021). Summary for Policymakers. In: Climate Change 2021: The Physical Science Basis.

  Contribution of Working Group I to the Sixth Assessment Report of the Intergovernmental Panel on Climate Change. https://www.ipcc.ch/report/ar6/wg1/
- 85. Ramp, C., Delarue, J., Palsbøll, P.J., Sears, R. and Hammond, P.S. (2015). Adapting to a Warmer Ocean—Seasonal Shift of Baleen Whale Movements over Three Decades. *PLOS ONE* 10(3), e0121374. https://doi.org/10.1371/journal.pone.0121374
- 86. Kubelka, V., Sandercock, B.K., Székely, R. and Freckleton, R.P. (2022). Animal migration to northern latitudes: environmental changes and increasing threats. *Trends in Ecology & Evolution* 37(1), 30-41. https://doi.org/10.1016/j.tree.2021.08.010
- 87. Saino, N., Ambrosini, R., Rubolini, D., von Hardenberg, J., Provenzale, A., Hüppop, K. *et al.* (2011). Climate warming, ecological mismatch at arrival and population decline in migratory birds. *Proceedings of the Royal Society B: Biological Sciences* 278(1707), 835–842. https://doi.org/10.1098/rspb.2010.1778

- 88. Secretariat of the Convention on the Conservation of Migratory Species of Wild Animals (2014). *A Review of Migratory Bird Flyways and Priorities for Management.* https://www.cms.int/sites/default/files/publication/CMS\_Flyways\_Reviews\_Web.pdf
- 89. Lamaris, *et al.* (2018). Arctic geese tune migration to a warming climate but still suffer from a phenological mismatch. *Current Biology* 28(15), 2467–2473. https://doi.org/10.1016/j.cub.2018.05.077
- 90. Bairlein, F. (2016). Migratory birds under threat. *Science* 354(6312), 547-548. https://doi.org/10.1126/science.aah6647
- 91. The Zoological Society of London (ZSL) (2010). Climate change impacts on migratory species The path ahead. https://www.cbd.int/cop/cop-10/doc/unep-cms-cop10-cc-en.pdf.
- 92. Secretariat of the Convention on the Conservation of Migratory Species of Wild Animals (2022). *Ecological Connectivity*. https://www.cms.int/en/topics/ecological-connectivity
- 93. BirdLife International (2021). *IUCN Red List for birds*. http://datazone. birdlife.org/species/factsheet/white-stork-ciconia-ciconia/text
- 94. Jovani, R. AND Tella, J.L. (2004) Age-related environmental sensitivity and weather mediated nestling mortality in white storks *Ciconia ciconia*. *Ecography* 27(5), 611–618. https://www.jstor.org/stable/3683463
- 95. Tobolka, M., Zolnierowicz, K.M. and Reeve, N.F. (2015). The effect of extreme weather events on breeding parameters of the White Stork *Ciconia ciconia. Bird Study* 62(3), 377-385. https://doi.org/10.1080/000636 57.2015.1058745
- 96. Culbertson, K.A., Garland, M.S., Walton, R.K., Zemaitis, L. and Pocius, V.M. (2021). Long-term monitoring indicates shifting fall migration timing in monarch butterflies (*Danaus plexippus*). *Global Change Biology* 28(3), 727-738. https://doi.org/10.1111/gcb.15957
- 97. Taylor, O.R., Lovett, J.P., Gibo, D.L., Weiser, E.L., Thogmartin, W.E., Semmens, D.J. *et al.* (2019). Is the timing, pace, and success of the monarch migration associated with sun angle? *Frontiers in Ecology and Evolution*, 7, 442. https://doi.org/10.3389/fevo.2019.00442

- 98. Lameris, T.K., van der Jeugd, H.P., Eichhorn, G., Dokter, A.M., Bouten, W., Boom, M.P. *et al.* (2018). Arctic geese tune migration to a warming climate but still suffer from a phenological mismatch. *Current Biology*, *28*(15), 2467-2473. https://doi.org/10.1016/j.cub.2018.05.077
- 99. Robinson, N.J., Valentine, S.E., Tomillo, P.S., Saba, V.S., Spotila, J.R. and Paladino, F.V. (2014). Multidecadal trends in the nesting phenology of Pacific and Atlantic leatherback turtles are associated with population demography. *Endangered Species Research*, 24(3), 197-206. https://doi.org/10.3354/esr00604
- 100. Patrício, A.R., Hawkes, L.A., Monsinjon, J.R., Godley, B.J. and Fuentes, M.M.P.B. (2021). Climate change and marine turtles: recent advances and future directions. *Endangered Species Research* 44, 363-395. https://doi.org/10.3354/esr01110
- 101. Almpanidou, V., Katragkou, E. and Mazaris, A.D. (2017). The efficiency of phenological shifts as an adaptive response against climate change: a case study of loggerhead sea turtles (Caretta caretta) in the Mediterranean. *Mitigation and Adaptation Strategies for Global Change* 23(7), 1143–1158. https://doi.org/10.1007/s11027-017-9777-5
- 102. Butler, C.J. (2019). A Review of the Effects of Climate Change on Chelonians. *Diversity*11(8), 138. https://doi.org/10.3390/d11080138
- 103. Monsinjon, J., Lopez-Mendilaharsu, M., Lara, P., Santos, A., dei Marcovaldi, M.A., Girondot, M. and Fuentes, M.M. (2019). Effects of temperature and demography on the phenology of loggerhead sea turtles in Brazil. *Marine Ecology Progress Series*, 623, 209-219. https://doi.org/10.3354/meps12988
- 104. Moore, S.E., Haug, T., Víkingsson, G.A. and Stenson, G.B. (2019).

  Baleen whale ecology in arctic and subarctic seas in an era of rapid habitat alteration. *Progress in Oceanography* 176, 102118. https://doi.org/10.1016/j.pocean.2019.05.010
- 105. Avila, I.C., Dormann, C.F., García, C., Payán, L.F. and Zorrilla, M.Z. (2020). Humpback whales extend their stay in a breeding ground in the Tropical Eastern Pacific. *ICES Journal of Marine Science* 77(1), 109–118. https://doi.org/10.1093/icesjms/fsz251

- 106. Szesciorka, A.R., Ballance, L.T., Širović, A., Rice, A., Ohman, M.D., Hildebrand, J.A. and Frank, P.J.S. (2020). Timing is everything: Drivers of interannual variability in blue whale migration. *Scientific Reports* 10, 7710. https://doi.org/10.1038/s41598-020-64855-y
- 107. Both, C., Artemyev, A.V., Blaauw, B., Cowie, R.J., Dekhuijzen, A.J., Eeva, T. et al. (2004). Large-scale geographical variation confirms that climate change causes birds to lay earlier. *Proceedings of the Royal Society of London Series B-Biological Sciences* 271(1549), 1657–1662. https://doi.org/10.1098/rspb.2004.2770
- 108. Dunham, A.E., Razafındratsima, O.H., Rakotonirina, P., Wright, P.C. (2018). Fruiting phenology is linked to rainfall variability in a tropical rain forest. *Biotropica* 50(3), 396-404. https://doi.org/10.1111/btp.12564
- 109. Suonan, J., Classen, A.T., Sanders, N.J. and He, J.S. (2019). Plant phenological sensitivity to climate change on the Tibetan Plateau and relative to other areas of the world. *Ecosphere* 10(1), e02543. https://doi.org/10.1002/ecs2.2543
- 110. Bradshaw, A.D. (1965). Evolutionary significance of phenotypic plasticity in plants. *Advances in Genetics* 13, 115–155. https://doi.org/10.1016/S0065-2660(08)60048-6
- 111. Charmantier, A. and Gienapp, P. (2014). Climate change and timing of avian breeding and migration: evolutionary versus plastic changes. *Evolutionary Applications* 7(1), 15–28. https://doi.org/10.1111/eva.12126
- 112. Zettlemoyer, M.A. and Peterson, M.L. (2021). Does Phenological Plasticity Help or Hinder Range Shifts Under Climate Change? *Frontiers in Ecology and Evolution* 9, 392. https://doi.org/10.3389/fevo.2021.689192
- 113. Visser, M.E. (2008). Keeping up with a warming world: assessing the rate of adaptation to climate change. *Proceedings of the Royal Society B: Biological Sciences* 275(1635), 649-659. https://doi.org/10.1098/rspb.2007.0997
- 114. Van Asch, M., Salis, L., Holleman, L.J., Van Lith, B. and Visser, M.E. (2013). Evolutionary response of the egg hatching date of a herbivorous insect under climate change. *Nature Climate Change* 3(3), 244–248. https://doi.org/10.1038/nclimate1717

- 115. Helm, B., Van Doren, B.M., Hoffmann, D. and Hoffmann, U. (2019). Evolutionary response to climate change in migratory pied flycatchers. *Current Biology* 29(21), 3714-3719. https://doi.org/10.1016/j. cub.2019.08.072
- 116. Diffenbaugh, N.S. and Field, C.B. (2013). Changes in ecologically critical terrestrial climate conditions. *Science* 341(6145), 486–492. https://doi.org/10.1126/science.1237123
- 117. Hoffmann, A.A. and Sgrò, C.M. (2011). Climate change and evolutionary adaptation. *Nature* 470(7335), 479-85. https://doi.org/10.1038/nature09670.
- 118. Tabor, G. (2019). Ecological connectivity: A bridge to preserving biodiversity. In UNEP Frontiers 2018/19 Emerging issues of environmental concern. United Nations Environment Programme, Nairobi. https://www.unep.org/frontiers
- 119. BirdLife International (2018). Species factsheet: Calidris canutus. http://datazone.birdlife.org/species/factsheet/red-knot-calidris-canutus.

  Accessed on 09 December 2021.
- 120. van Gils, J.A., Lisovski, S., Lok, T., Meissner, W., Ożarowska, A., de Fouw, J. *et al.* (2016). Body shrinkage due to Arctic warming reduces red knot fitness in tropical wintering range. *Science* 352(6287), 819-821. https://doi.org/10.1126/science.aad6351
- 121. Bowden, J.J., Eskildsen, A., Hansen, R.R., Olsen, K., Kurle, C.M. and Høye, T.T. (2015). High-Arctic butterflies become smaller with rising temperatures. *Biology Letters* 11(10), 20150574. http://dx.doi. org/10.1098/rsbl.2015.0574
- 122. Intergovernmental Panel on Climate Change (2014). *Climate Change*2014: Impacts, Adaptation, and Vulnerability. Part B: Regional Aspects.
  Contribution of Working Group II to the Fifth Assessment. https://www.ipcc.ch/report/ar5/wg2/
- 123. Mäder, P., Boho, D., Rzanny, M., Seeland, M., Wittich, H.C., Deggelmann, A. *et al.* (2021). The Flora Incognita app Interactive plant species identification. *Methods in Ecology and Evolution* 12(7), 1335-1342. https://doi.org/10.1111/2041-210X.13611

- 124. Renner, S.S. and Chmielewski, F.M. (2022). The International Phenological Garden network (1959 to 2021): its 131 gardens, cloned study species, data archiving, and future. *International Journal of Biometeorology* 66(1), 35-43. https://doi.org/10.1007/s00484-021-02185-y
- 125. Huang, H., Liao, J., Zhang, Z. and Zhan, Q. (2017). Ex situ flora of China. *Plant Diversity* 39(6), 357-364. https://doi.org/10.1016/j.pld.2017.12.001
- 126. The GLOBE Program (2021). GLOBE Impact Around the World. https://www.globe.gov/about/impact-and-metrics. Accessed 24 Dec 2021.
- 127. Murphy, T., Riebeek Kohl, H., Ristvey Jr, J.D., Chambers, L.H., and Bourgeault, J. (2018). Global citizen science using the GLOBE Program. https://ui.adsabs.harvard.edu/abs/2018AGUFMED54A..03M/abstract
- 128. Dickinson, J.L., Zuckerberg, B. and Bonter, D.N. (2010). Citizen science as an ecological research tool: challenges and benefits. *Annual Review of Ecology, Evolution, and Systematics* 41(1), 149–172. https://doi.org/10.1146/annurev-ecolsys-102209-144636
- 129. Langham, G.M., Schuetz, J.G., Distler, T., Soykan, C.U. and Wilsey, C. (2015). Conservation Status of North American Birds in the Face of Future Climate Change. *PLOS ONE* 10(9), e0135350. https://doi.org/10.1371/journal.pone.0135350
- 130. Castex, V., Beniston, M., Calanca, P., Fleury, D. and Moreau, J. (2018). Pest management under climate change: The importance of understanding tritrophic relations. *Science of The Total Environment* 616-617, 397-407. https://doi.org/10.1016/j.scitotenv.2017.11.027
- 131. Marcinkowski, P. and Piniewski, M. (2019). Effect of climate change on sowing and harvest dates of spring barley and maize in Poland. *International Agrophysics* 32(2), 265-271. https://doi.org/10.1515/intag-2017-0015
- 132. Bai, H., Xiao, D., Zhang, H., Tao, F. and Hu, Y. (2019). Impact of warming climate, sowing date, and cultivar shift on rice phenology across China during 1981–2010. *International Journal of Biometeorology* 63(8), 1077–1089. https://doi.org/10.1007/s00484-019-01723-z
- 133. Acevedo, M., Pixley, K., Zinyengere, N., Meng, S., Tufan, H., Cichy, K. *et al.* (2020). A scoping review of adoption of climate-resilient crops by small-scale producers in low-and middle-income countries. *Nature Plants* 6(10), 1231-1241. https://doi.org/10.1038/s41477-020-00783-z

- 134. Zilberman, D., Lipper, L., McCarthy, N., and Gordon, B. (2018). Innovation in response to climate change. In *Climate smart agriculture*. Lipper, L., Thornton, P., Campbell, B.M., Baedeker, T., Braimoh, A., Bwalya, M. *et al.* (Eds). Springer, Cham. Vol 52. 49-74. https://doi.org/10.1007/978-3-319-61194-5
- 135. Enquist, C.A., Kellermann, J.L., Gerst, K.L. and Miller-Rushing, A.J. (2014). Phenology research for natural resource management in the United States. *International Journal of Biometeorology* 58(4), 579–589. https://doi.org/10.1007/s00484-013-0772-6
- 136. Kharouba, H.M. and Wolkovich, E.M. (2020). Disconnects between ecological theory and data in phenological mismatch research. *Nature Climate Change* 10(5), 406-415. https://doi.org/10.1038/s41558-020-0752-x.
- 137. Seddon, N., Turner, B., Berry, P., Chausson, A. and Girardin, C.A.J. (2019). Grounding nature-based climate solutions in sound biodiversity science. *Nature Climate Change* 9(2), 84–87. https://doi.org/10.1038/s41558-019-0405-0
- 138. Prober, S.M., Doerr, V.A.J., Broadhurst, L.M., Williams, K.J. and Dickson, F. (2019). Shifting the conservation paradigm: a synthesis of options for renovating nature under climate change. *Ecological Monographs* 89(1), e01333. https://doi.org/10.1002/ecm.1333
- 139. Bergstrom, D. M., Wienecke, B. C., van den Hoff, J., Hughes, L., Lindenmayer, D. B., Ainsworth, T. D. *et al.* (2021). Combating ecosystem collapse from the tropics to the Antarctic. *Global change Biology* 27(9), 1692-1703. https://doi.org/10.1111/gcb.15539
- 140. Radchuk, V., Reed, T., Teplitsky, C. Van De Pol, M., Charmantier, A., Hassall, C. *et al.* (2019). Adaptive responses of animals to climate change are most likely insufficient. *Nature Communications* 10, 3109. https://doi.org/10.1038/s41467-019-10924-4
- 141. Estrella, N., Sparks, T.H. and Menzel, A. (2007). Trends and temperature response in the phenology of crops in Germany. *Global Change Biology* 13(8), 1737-1747. https://doi.org/10.1111/j.1365-2486.2007.01374.x
- 142. Wang, Z., Chen, J., Xing, F., Han, Y., Chen, F., Zhang, L. *et al.* (2017).

  Response of cotton phenology to climate change on the North China Plain from 1981 to 2012. *Scientific Reports* 7, 6628. https://doi.org/10.1038/s41598-017-07056-4

- 143. Abed, A., Bonhomme, M., Lacointe, A., Bourgeois, G. and Baali-Cherif, D. (2019). Climate change effect on the bud break and flowering dates of the apple trees in mountainous and plain regions of Algeria. *Advances in Horticultural Science* 33 (3), 417-431. https://doi.org/10.13128/ahs-24618
- 144. Chmielewski, F.-M., Müller, A. and Bruns, E. (2004). Climate changes and trends in phenology of fruit trees and field crops in Germany, 1961–2000. *Agricultural and Forest Meteorology* 121(1–2), 69-78. https://doi.org/10.1016/S0168-1923(03)00161-8
- 145. Tao, F., Yokozawa, M., Xu, Y., Hayashi, Y. and Zhang, Z. (2006). Climate changes and trends in phenology and yields of field crops in China, 1981–2000. *Agricultural and Forest Meteorology* 138(1-4), 82–92. https://doi.org/10.1016/j.agrformet.2006.03.014
- 146. Nguyen-Sy, T., Cheng, W., Tawaraya, K., Sugawara, K. and Kobayashi, K. (2019). Impacts of climatic and varietal changes on phenology and yield components in rice production in Shonai region of Yamagata Prefecture, Northeast Japan for 36 years. *Agronomy & Crop Ecology* 22(3), 382-394. https://doi.org/10.1080/1343943X.2019.1571421
- 147. Azmat, M., Ilyas, F., Sarwar, A., Huggel, C., Ashra, S.V., Hui, T. *et al.* (2021). Impacts of climate change on wheat phenology and yield in Indus Basin, Pakistan. *Science of The Total Environment* 790, 148221. https://doi.org/10.1016/j.scitotenv.2021.148221
- 148. Tomasi, D., Jones, G.V., Giust, M., Lovat, L. and Gaiotti, F. (2011).

  Grapevine Phenology and Climate Change: Relationships and Trends in the Veneto Region of Italy for 1964–2009. *American Journal of Enology and Viticulture* 62, 329-339. https://doi.org/10.5344/ajev.2011.10108
- 149. Rajan, S. (2012). Phenological Responses to Temperature and Rainfall: A Case Study of Mango. In *Tropical Fruit Tree Species and Climate Change.* Sthapit, B.R., Ramanatha Rao, V. and Sthapit, S.R. (Eds.) Bioversity International, New Delhi, India. https://cgspace.cgiar.org/handle/10568/105191
- 150. Xiao, D., Tao, F., Liu, Y., Shi, W., Wang, M., Liu, F. *et al.* (2013) Observed changes in winter wheat phenology in the North China Plain for 1981–2009. *International Journal of Biometeorology* 57, 275–285. https://doi.org/10.1007/s00484-012-0552-8

- 151. Ahmad, S., Abbas, G., Fatima, Z., Khan, R.J., Anjum, M.A., Ahmed, M. et al. (2017). Quantification of the impacts of climate warming and crop management on canola phenology in Punjab, Pakistan. *Journal of Agronomy and Crop Science* 203(5), 442-452. https://doi.org/10.1111/jac.12206
- 152. Subedi, S. (2019). Climate change effects of Nepalese fruit production. Advances in Plants & Agriculture Research 9(1), 141-145. https://doi.org/10.15406/apar.2019.09.00426
- 153. Tan, Q., Liu, Y., Dai, L. and Pan, T. (2021). Shortened key growth periods of soybean observed in China under climate change. *Scientific Reports* 11, 8197. https://doi.org/10.1038/s41598-021-87618-9
- 154. Kunz, A. and Blanke, M. (2022). "60 Years on"—Effects of climatic change on tree phenology—A Case Study Using Pome Fruit. *Horticulturae* 8(2), 110. https://doi.org/10.3390/horticulturae8020110
- 155. Rezaei, E.E., Siebert, S. and Ewert, F. (2017). Climate and management interaction cause diverse crop phenology trends. *Agricultural and Forest Meteorology* 233, 55-70. https://doi.org/10.1016/j.agrformet.2016.11.003
- 156. Zhang, T., Huang, Y. and Yang, X. (2012). Climate warming over the past three decades has shortened rice growth duration in China and cultivar shifts have further accelerated the process for late rice. *Global Change Biology* 19(2), 563-570. https://doi.org/10.1111/gcb.12057
- 157. He, L., Asseng, S., Zhao, G., Wu, D., Yang, X., Zhuang, W. *et al.* (2015). Impacts of recent climate warming, cultivar changes, and crop management on winter wheat phenology across the Loess Plateau of China. *Agricultural and Forest Meteorology* 200, 135-143. https://doi.org/10.1016/j.agrformet.2014.09.001
- 158. Abbas, G., Ahmad, S., Ahmad, A., Nasim, W., Fatima, Z., Hussain, S. et al. (2017). Quantification the impacts of climate change and crop management on phenology of maize-based cropping system in Punjab, Pakistan. *Agricultural and Forest Meteorology* 247, 42-55. https://doi.org/10.1016/j.agrformet.2017.07.012
- 159. Karapinar, B. and Özertan, G. (2020). Yield implications of date and cultivar adaptation to wheat phenological shifts: a survey of farmers in Turkey. *Climatic Change* 158, 453–472. https://doi.org/10.1007/s10584-019-02532-4

- 160. Liu, Y., Chen, Q., Ge, Q., Dai, J. and Dou, Y. (2018). Effects of climate change and agronomic practice on changes in wheat phenology. *Climatic Change* 150(3-4), 273-287. https://doi.org/10.1007/s10584-018-2264-5
- 161. Porter, J.R., L. Xie, A.J., Challinor, K., Cochrane, S.M., Howden, M.M., Iqbal, D.B. et al. (2014) Food security and food production systems. In: Climate Change 2014: Impacts, Adaptation, and Vulnerability. Part A: Global and Sectoral Aspects. Contribution of Working Group II to the Fifth Assessment Report of the Intergovernmental Panel on Climate Change. Field, C.B. Barros, V.R., Dokken, D.J., Mach, K.J., Mastrandrea, M.D., Bilir, T.E. et al. (Eds.). Cambridge University Press, Cambridge, United Kingdom and New York, NY, USA. pp. 485-533. https://www.ipcc.ch/report/ar5/wg2/
- 162. Rosenzweig, C., Elliott, J., Deryng, D., Ruane, A. C., Müller, C., Arneth, A. et al. (2014). Assessing agricultural risks of climate change in the 21st century in a global gridded crop model intercomparison. *Proceedings of the National Academy of Sciences of the United States of America* 111(9), 3268-3273. https://doi.org/10.1073/pnas.1222463110
- 163. Peer, A.C. and Miller, T.J. (2014). Climate Change, Migration Phenology, and Fisheries Management Interact with Unanticipated Consequences. *North American Journal of Fisheries Management* 34, 94–110, 2014. https://doi.org/10.1080/02755947.2013.847877
- 164. Doney, S.C., Ruckelshaus, M., Emmett Duffy, J., Barry, J.P., Chan, F., English, C.A. *et al.* (2012). Climate Change Impacts on Marine Ecosystems. *Annual Review of Marine Science* 4(1), 11-37. https://doi.org/10.1146/annurev-marine-041911-111611
- 165. Thaxton, W., Taylor, J. and Asch, R. (2020). Climate-associated trends and variability in ichthyoplankton phenology from the longest continuous larval fish time series on the east coast of the United States. *Marine Ecology Progress Series* 650, 269–287. https://doi.org/10.3354/meps13404

- 166. The Food and Agriculture Organization of the United Nations (FAO) (2018). *Impacts of climate change on fisheries and aquaculture: Synthesis of current knowledge, adaptation and mitigation options*. http://www.fao.org/3/i9705en/I9705EN.pdf
- 167. Krabbenhoft, T.J., Platania, S.P. and Turner, T.F. (2014). Interannual variation in reproductive phenology in a riverine fish assemblage: implications for predicting the effects of climate change and altered flow regimes. *Freshwater Biology* 59(8), 1744-1754. https://doi.org/10.1111/fwb.12379
- 168. Woods, T., Kaz, A. and Giam, X. (2021). Phenology in freshwaters: a review and recommendations for future research. *Ecography*(44), 1-14. https://doi.org/10.1111/ecog.05564
- 169. Mills, K., Pershing, A., Brown, C., Chen, Y., Chiang, F.-S., Holland, D. *et al.* (2013). Fisheries management in a changing climate: Lessons from the 2012 ocean heat wave in the Northwest Atlantic. *Oceanography* 26(2), 191–195. https://doi.org/10.5670/oceanog.2013.27
- 170. Fitchett, J.M., Grab, S.W. and Portwig, H. (2019). Progressive delays in the timing of sardine migration in the southwest Indian Ocean. *South Africa Journal of Science* 115(7/8), 5887. https://doi.org/10.17159/sajs.2019/5887
- 171. Teske, P.R., Emami-Khoyi, A., Golla, T.R., Sandoval-Castillo, J., Lamont, T., Chiazzari, B. *et al.* (2021). The sardine run in southeastern Africa is a mass migration into an ecological trap. *Science Advances* 7(38), eabf4514. https://doi.org/10.1126/sciadv.abf4514

# **Graphic references**

# **Identifying shifts, tracking trends**

#### **Plants**

- 33. Renner and Zohner (2018)
- Anderson, J.T., Inouye, D.W., McKinney, A.M., Colautti, R.I. and Mitchell-Olds, T. (2012). Phenotypic plasticity and adaptive evolution contribute to advancing flowering phenology in response to climate change. Proceedings of the Royal Society B: Biological Sciences 279(1743), 3843-3852. https://doi.org/10.1098/rspb.2012.1051
- Askeyev, O.V., Tischin, D., Sparks, T.H. and Askeyev, I.V. (2005). The effect of climate on the phenology, acorn crop and radial increment of pedunculate oak (Quercus robur) in the middle Volga region, Tatarstan, Russia. International Journal of Biometeorology 49(4), 262-266. https://doi. org/10.1007/s00484-004-0233-3
- Ehrlén, J. and Valdés, A. (2020). Climate drives among year variation in natural selection on flowering time. *Ecology Letters 23*(4), 653-662. https://doi.org/10.1111/ele.13468
- Lambert, A.M., Miller Rushing, A.J. and Inouye, D.W. (2010). Changes in snowmelt date and summer precipitation affect the flowering phenology of Erythronium grandiflorum (glacier lily; Liliaceae). American Journal of Botany 97(9), 1431-1437. https://doi.org/10.3732/ajb.1000095
- Kudo, G. and Cooper, E.J. (2019). When spring ephemerals fail to meet pollinators: mechanism of phenological mismatch and its impact on plant reproduction. Proceedings of the Royal Society B: Biological Sciences 286(1904), 20190573. https://doi.org/10.1098/rspb.2019.0573

### Insects

Konvicka, M., Benes, J., Cízek, O., Kuras, T. and Kleckova, I. (2016). Has the currently warming climate affected populations of the mountain ringlet butterfly, Erebia epiphron (Lepidoptera: Nymphalidae), in low-elevation mountains? European Journal of Entomology 113, 295. https://doi. org/10.14411/eje.2016.036

Macgregor, C.J., Thomas, C.D., Roy, D.B., Beaumont, M.A., Bell, J.R., Brereton, T. et al. (2019). Climate-induced phenology shifts linked to range expansions in species with multiple reproductive cycles per year. Nature Communications 10(1), 1-10. https://doi.org/10.1038/s41467-019-12479-w

# **Ungulates**

- Froy, H., Martin, J., Stopher, K.V., Morris, A., Morris, S., Clutton Brock, T.H. et al. (2019). Consistent within individual plasticity is sufficient to explain temperature responses in red deer reproductive traits. Journal of Evolutionary Biology 32(11), 1194-1206. https://doi.org/10.1111/ jeb.13521
- Plard, F., Gaillard, J-M., Coulson, T., Hewison, A.J.M., Delorme, D., Warnant, C. et al. (2014). Mismatch between birth date and vegetation phenology slows the demography of roe deer. PLOS Biology 12, e1001828. https:// doi.org/10.1371/journal.pbio.1001828
- Renaud, L.A., Pigeon, G., Festa-Bianchet, M. and Pelletier, F. (2019). Phenotypic plasticity in bighorn sheep reproductive phenology: from individual to population. Behavioral Ecology and Sociobiology 73(4), 1-13. https://doi.org/10.1007/s00265-019-2656-1
- Stopher, K.V., Bento, A.I., Clutton-Brock, T.H., Pemberton, J.M. and Kruuk, L.E. (2014). Multiple pathways mediate the effects of climate change on maternal reproductive traits in a red deer population. Ecology 95(11), 3124-3138. https://doi.org/10.1890/13-0967.1

#### **Fishes**

Friedland, K.D., Reddin, D.G., McMenemy, J.R. and Drinkwater, K.F. (2003). Multidecadal trends in North American Atlantic salmon (Salmo salar) stocks and climate trends relevant to juvenile survival. Canadian Journal of Fisheries and Aquatic Sciences 60(5), 563-583. https://doi.org/10.1139/ f03-047

- Kennedy, R.J. and Crozier, W.W. (2010). Evidence of changing migratory patterns of wild Atlantic salmon Salmo salar smolts in the River Bush, Northern Ireland, and possible associations with climate change. Journal of Fish Biology 76(7), 1786-1805. https://doi.org/10.1111/j.1095-8649.2010.02617.x
- Kovach, R.P., Joyce, J.E., Echave, J.D., Lindberg, M.S. and Tallmon, D.A. (2013). Earlier migration timing, decreasing phenotypic variation, and biocomplexity in multiple salmonid species. PloS one 8(1), e53807. https://doi.org/10.1371/journal.pone.0053807
- Ohlberger, J., Thackeray, S.J., Winfield, I.J., Maberly, S.C. and Vøllestad, L.A. (2014). When phenology matters: age-size truncation alters population response to trophic mismatch. Proceedings of the Royal Society B: Biological Sciences 281(1793), 20140938. https://doi.org/10.1098/ rspb.2014.0938

#### Birds

- Arlt, D. and Pärt, T. (2017). Marked reduction in demographic rates and reduced fitness advantage for early breeding is not linked to reduced thermal matching of breeding time. Ecology and Evolution 7(24), 10782-10796. https://doi.org/10.1002/ece3.3603
- Both, C. and Visser, M.E. (2005). The effect of climate change on the correlation between avian life history traits. Global Change Biology 11(10), 1606-1613. https://doi.org/10.1111/j.1365-2486.2005.01038.x
- D'Alba, L., Monaghan, P. and Nager, R.G. (2010). Advances in laying date and increasing population size suggest positive responses to climate change in common eiders Somateria mollissima in Iceland. Ibis 152(1), 19-28. https://doi.org/10.1111/j.1474-919X.2009.00978.x
- de Villemereuil, P., Rutschmann, A., Ewen, J.G., Santure, A.W. and Brekke, P. (2019). Can threatened species adapt in a restored habitat? No expected evolutionary response in lay date for the New Zealand hihi. *Evolutionary* Applications 12(3), 482-497. https://doi.org/10.1111/eva.12727

- Fletcher, K., Howarth, D., Kirby, A., Dunn, R. and Smith, A. (2013). Effect of climate change on breeding phenology, clutch size and chick survival of an upland bird. *Ibis* 155(3), 456-463. https://doi.org/10.1111/ibi.12055
- Gaston, A.J., Gilchrist, H.G., Mallory, M.L. and Smith, P.A. (2009). Changes in seasonal events, peak food availability, and consequent breeding adjustment in a marine bird: a case of progressive mismatching. *The Condor* 111(1), 111-119. https://doi.org/10.1525/cond.2009.080077
- Imlay, T.L., Mills, J., Saldanha, S., Wheelwright, N.T. and Leonard, M.L. (2018). Breeding phenology and performance for four swallows over 57 years: relationships with temperature and precipitation. *Ecosphere* 9(4), e02166. https://doi.org/10.1002/ecs2.2166
- Kentie, R., Coulson, T., Hooijmeijer, J.C., Howison, R.A., Loonstra, A.J., Verhoeven, M.A. et al. (2018). Warming springs and habitat alteration interact to impact timing of breeding and population dynamics in a migratory bird. Global Change Biology 24(11), 5292-5303. https://doi. org/10.1111/gcb.14406
- Ludwig, G.X., Alatalo, R.V., Helle, P., Lindén, H., Lindström, J. and Siitari, H. (2006). Short-and long-term population dynamical consequences of asymmetric climate change in black grouse. *Proceedings of the Royal Society B: Biological Sciences* 273(1597), 2009-2016. https://doi.org/10.1098/rspb.2006.3538
- McDermott, M.E. and DeGroote, L.W. (2016). Long term climate impacts on breeding bird phenology in Pennsylvania, USA. *Global Change Biology* 22(10), 3304-3319. https://doi.org/10.1111/gcb.13363
- McDermott, M.E. and DeGroote, L.W. (2017). Linking phenological events in migratory passerines with a changing climate: 50 years in the Laurel Highlands of Pennsylvania. *PLoS One* 12(4), e0174247. https://doi.org/10.1371/journal.pone.0174247
- Moe, B., Stempniewicz, L., Jakubas, D., Angelier, F., Chastel, O., Dinessen, F. *et al.* (2009). Climate change and phenological responses of two seabird species breeding in the high-Arctic. *Marine Ecology Progress Series* 393, 235-246. https://doi.org/10.3354/meps08222
- Møller, A.P. (2008). Climate change and micro-geographic variation in laying date. *Oecologia* 155(4), 845-857. https://doi.org/10.1007/s00442-007-0944-3

- Nilsson, A.L.K., Slagsvold, T., Røstad, O.W., Knudsen, E., Jerstad, K., Cadahia, L. *et al.* (2019). Territory location and quality, together with climate, affect the timing of breeding in the white-throated dipper. *Scientific Reports* 9(1), 1-11. https://doi.org/10.1038/s41598-019-43792-5
- Rosenfield, R.N., Hardin, M.G., Bielefeldt, J. and Keyel, E.R. (2017). Are life history events of a northern breeding population of Cooper's Hawks influenced by changing climate? *Ecology and Evolution* 7(1), 399-408. https://doi.org/10.1002/ece3.2619
- Sanz, J.J., Potti, J., Moreno, J., Merino, S. and Frias, O. (2003). Climate change and fitness components of a migratory bird breeding in the Mediterranean region. *Global Change Biology* 9(3), 461-472. https://doi.org/10.1046/j.1365-2486.2003.00575.x
- Sauve, D., Divoky, G. and Friesen, V.L. (2019). Phenotypic plasticity or evolutionary change? An examination of the phenological response of an arctic seabird to climate change. *Functional Ecology* 33(11), 2180-2190. https://doi.org/10.1111/1365-2435.13406
- Schaefer, T., Ledebur, G., Beier, J. and Leisler, B. (2006). Reproductive responses of two related coexisting songbird species to environmental changes: global warming, competition, and population sizes. *Journal of Ornithology* 147(1), 47-56. https://doi.org/10.1007/s10336-005-0011-y
- Vatka, E., Orell, M. and Rytkönen, S. (2011). Warming climate advances breeding and improves synchrony of food demand and food availability in a boreal passerine. *Global Change Biology* 17(9), 3002-3009. https://doi.org/10.1111/j.1365-2486.2011.02430.x
- Visser, M.E., Gienapp, P., Husby, A., Morrisey, M., de la Hera, I., Pulido, F. *et al.* (2015). Effects of spring temperatures on the strength of selection on timing of reproduction in a long-distance migratory bird. *PLoS Biology* 13(4), e1002120. https://doi.org/10.1371/journal.pbio.1002120
- Watanuki, Y., Ito, M., Deguchi, T. and Minobe, S. (2009). Climate-forced seasonal mismatch between the hatching of rhinoceros auklets and the availability of anchovy. *Marine Ecology Progress Series* 393, 259-271. https://doi.org/10.3354/meps08264

- Weatherhead, P.J. (2005). Effects of climate variation on timing of nesting, reproductive success, and offspring sex ratios of red-winged blackbirds. *Oecologia* 144(1), 168-175. https://doi.org/10.1007/s00442-005-0009-4
- Wegge, P. and Rolstad, J. (2017). Climate change and bird reproduction: warmer springs benefit breeding success in boreal forest grouse. *Proceedings of the Royal Society B: Biological Sciences* 284(1866), 20171528. https://doi.org/10.1098/rspb.2017.1528

#### **Bats**

Linton, D.M. and Macdonald, D.W. (2018). Spring weather conditions influence breeding phenology and reproductive success in sympatric bat populations. *Journal of Animal Ecology* 87(4), 1080-1090. https://doi.org/10.1111/1365-2656.12832

# Marine species

- 31. Poloczanska *et al.* (2013)
- 32. Poloczanska *et al.* (2016)







United Nations Avenue, Gigiri
P.O. Box 30552, 00100 Nairobi, Kenya
Tel. +254 20 762 1234
unep-publications@un.org
www.unep.org

