Dispersive optical model description of nucleon scattering on Pb and Bi isotopes

Xiuniao Zhao ,¹ Weili Sun,²,* R. Capote ,³,† E. Sh. Soukhovitskiĩ ,⁴ D. S. Martyanov ,⁴ and J. M. Quesada 55 ¹Graduate School of China Academy of Engineering Physics, Beijing 100088, China ²Institute of Applied Physics and Computational Mathematics, Beijing 100094, China ³NAPC-Nuclear Data Section, International Atomic Energy Agency, Vienna A-1400, Austria ⁴Joint Institute for Energy and Nuclear Research, Minsk-Sosny 220109, Belarus ⁵Departmento de Física Atómica, Molecular y Nuclear, Universidad de Sevilla, Apartado 1065, Sevilla E-41080, Spain

(Received 18 February 2020; revised manuscript received 18 April 2020; accepted 22 May 2020; published 18 June 2020)

A recently derived dispersive optical model potential (DOMP) for ²⁰⁸Pb is extended to consider the nonlocality in the real potential and the shell gap in the definition of the nuclear imaginary potentials near the Fermi energy. The modified DOMP improves the simultaneous description of nucleon scattering on ²⁰⁸Pb and of the ²⁰⁸Pb particle-hole bound states. This potential is shown to give a very good description of nucleon scattering data on near-magic targets ^{206,207}Pb and ²⁰⁹Bi.

DOI: 10.1103/PhysRevC.101.064618

I. INTRODUCTION

The nuclear optical model has been comprehensively applied to analyze the elastic scattering of pions, nucleons, and heavier particles by nuclei over a wide range of energies [1-3]. The requirement of causality, namely that the scattering wave is not emitted before the incident wave arrives [4], led to the need to consider dispersion effects in the nuclear scattering, and allowed the combination of the optical model potential and the shell model potential into a dispersive optical model potential (DOMP) [5]. The DOMP combined both nuclear reaction (E > 0) and nuclear structure (E < 0) information to minimize the number of parameters and improve the predictive capabilities of relevant observables.

Pioneering work on DOM potentials for strongly deformed nuclei was the contribution of Romain and Delaroche [6], who analyzed the nucleon scattering data on ¹⁸¹Ta and tungsten isotopes. An explicit treatment of the nonlocality of the surface imaginary potential and the Hartree-Fock (HF) potential was introduced following Perey-Buck recipes [7].

Mahaux and Sartor suggested in 1991 [8,9] that the absorptive potential will be asymmetric at large positive and negative energies with respect to the Fermi energy E_F . The DOM analysis of neutron scattering on ²⁷Al [10] showed the importance of the asymmetry of the volume absorptive potential and the corresponding dispersive contributions to describe σ_T data for energies above 100 MeV.

Many studies have also dealt with nucleon scattering on near-magic nuclei. A global spherical potential for nucleoninduced reactions derived by Koning and Delaroche [11] used local dispersive OMPs as a starting point [12]. Recently,

a global dispersive spherical potential for neutron-induced reactions was derived by Morillon and Romain [13], where an explicit nonlocal HF-like potential was used; bound-state data were also studied [14].

Dispersive optical model has been extensively developed by Washington University (St. Louis) researchers to study nucleon scattering on magic and near-magic nuclei as reviewed recently by Dickhoff and Charity [15]. The need to introduce asymmetric imaginary volume potentials far from the Fermi energy was confirmed in Ref. [16] and led to an improved description of spectroscopic factors of the bound states [17]. An energy gap called E_P near the Fermi energy was introduced in Ref. [17] to describe elastic nucleon scattering data on magic nuclei. Additionally, the importance of the spatial nonlocality in the DOM potential, including both the real and imaginary parts, was highlighted in Refs. [17-22] to describe both the nucleon scattering as well as bound-state data. Nonlocality in the DOM was also shown to have a large impact on calculated (p, d) transfer cross sections [23].

Phenomenological local DOM potentials following the Lane formulation [24,25] have been developed by authors [26–32] and mostly applied to describe nucleon scattering on well-deformed target nuclei using a coupled-channel formalism. Calculated scattering cross sections included quasielastic (p, n) scattering data; e.g., see Ref. [33]. Those potentials very accurately describe available experimental data of nucleon scattering from keV up to 150-200 MeV of incident nucleon energy. However, deformed nuclei do not have bound-state experimental data available as the bound states are very fragmented due to the deformation.

The analysis of nucleon scattering of ²⁰⁸Pb by DOMP was recently undertaken [32]. The DOMP from Ref. [32] was also used to test the derived DOMP at negative energies using our methodology [34]. Calculated DOMP energies of the particle-hole bound states were compared to other calculated

^{*}sun_weili@iapcm.ac.cn

[†]r.capotenoy@iaea.org

	Volume	Surface	Spin-orbit	Coulomb		
Real Potential	$V_0 = 81.5 + 0.0292(A - 208) \text{ MeV}$ $\beta = 0.912 \text{ fm}$ $C_{\text{viso}} = 29.35 \text{ MeV}$ $+ \text{ dispersive } (\Delta V_{\text{v}})$	Dispersive $(\Delta V_{ m s})$	$V_{\rm SO} = 7.61 \mathrm{MeV}$ $\lambda_{\rm so} = 0.006 \mathrm{MeV^{-1}}$ + dispersive ($\Delta V_{\rm so}$)	$C_{\text{Coul}} = 1.288 \text{MeV}$		
Imaginary Potential	$A_{\rm v}=12.81~{ m MeV}$ $B_{ m v}=65.56~{ m MeV}$ $E_{ m a}=56~{ m MeV}$ $lpha=0.12~{ m MeV}^{1/2}$	$W_0 = 19.66 \text{ MeV}$ $B_s = 8.99 \text{ MeV}$ $C_s = 0.025 \text{ MeV}^{-1}$ $C_{\text{wiso}} = 50.71 \text{ MeV}$	$W_{SO} = -3.1 \text{MeV}$ $B_{so} = 160 \text{MeV}$			
Potential Geometry (fm)	$r_{HF} = 1.226 - 0.00176(A - 208)$ $a_{HF} = 0.647 + 0.002417(A - 208)$ $r_{v} = 1.321$ $a_{v} = 0.6267 - 0.00658(A - 208)$	$r_{\rm s} = 1.1858 + 0.03418(A - 208)$ $a_{\rm s} = 0.6195$	$r_{\text{so}} = 1.194$ $a_{\text{so}} = 0.6426$	$r_{\rm c} = 1.27$ $a_{\rm c} = 0.671$		

TABLE I. Dispersive optical-model potential parameters for nucleon induced reactions on lead and bismuth isotopes.

values [13,14] as well as to the existing experimental data [35]. Some inconsistencies in the data description were found in Ref. [34] including problems to describe accurately the total cross sections in the region from 5 up to 10 MeV and, at the same time, achieve a nice description of the bound-state data. A very recent publication from the Washington University (St. Louis) group also studied the nucleon scattering on ²⁰⁸Pb by DOMP using their own methodology [36].

In this work, some of the physical ideas advanced by Mahaux and Sartor [8], the CEA Bruyères-le-Châtel group [6,13,14], and the Washington University (St. Louis) group [16,17] will be tested using our phenomenological DOMP framework to study the impact on calculated observables. Our main goal is to derive a Lane consistent potential for lead and bismuth isotopes that reproduces very well both scattering and bound-state data.

II. DISPERSIVE SPHERICAL OPTICAL MODEL POTENTIAL

A dispersive optical model is defined by energy-dependent real V_i (i=HF, v, s, C, so) and imaginary W_i (i=v, s, so) functionals for the so-called Hartree-Fock (HF), volume (v), surface (s), Coulomb (C) and spin-orbit (so) potentials, respectively and also by the corresponding dispersive contributions to the real potential ΔV_v , ΔV_s , and ΔV_{so} , which are calculated analytically from the corresponding imaginary potentials [31,37,38]. The general formulation of the Lane-consistent spherical dispersive optical potential has been published previously (e.g., see Eqs. (1)–(3) in Ref. [34]) and is not repeated here. Note that our formulation considers the Coulomb corrections in all orders through an effective

TABLE II. The average particle (hole) single-particle energies E_P (for neutrons and protons) in MeV for nucleon-induced reaction on selected targets.

	²⁰⁶ Pb	²⁰⁷ Pb	²⁰⁸ Pb	²⁰⁹ Bi
$E_{P}(n)$ $E_{P}(p)$	-6.75	-6.74	-3.95	-4.62
	-3.57	-3.72	-3.81	-3.81

energy shift in the potential definition; i.e., the effect of Coulomb interaction on the nuclear interaction is not an averaged energy-independent constant as usually done (e.g., see Koning-Delaroche potential definition [11]).

It is well known (see, e.g., Ref. [15]) that the real meanfield potential $V_{HF}(\mathbf{r}, \mathbf{r}')$ is nonlocal and energy independent. A parametrization of such nonlocal potential was postulated by Perey and Buck to be of Gaussian type [7]:

$$V_{\text{HF}}(\mathbf{r}, \mathbf{r}') = V(\mathbf{r}) \exp\left(-|\mathbf{r} - \mathbf{r}'|^2/\beta^2\right), \tag{1}$$

where the parameter β is a nonlocality range given in fermi. The local energy approximation of such nonlocal potential [7] then results in the following implicit equation:

$$V_{\rm HF}(E) = A_{\rm HF} \exp\left\{-\frac{\mu \beta^2}{(\hbar c)^2} [E + V_{\rm HF}(E)]\right\}.$$
 (2)

Note that both $A_{\rm HF}$ and the potential $V_{\rm HF}(E)$ in Eq. (2) are assumed to be positive. To obtain the potential depth $V_{\rm HF}(E)$ at a given energy E it is necessary to solve the Eq. (2) by iterations. Note that both $A_{\rm HF}$ and β are independent of iterations on $V_{\rm HF}$ for a given energy E. The reduced mass μ in the formula is calculated using relativistic kinematics and, therefore, is also a function of the incident nucleon energy E. The isospin dependence of the potential (the Lane term [24,25]) was considered in real $V_{\rm HF}(E)$ and imaginary surface $W_{\rm S}(E)$ potentials as follows:

$$A_{\rm HF} = V_0 \left[1 + (-1)^{Z'+1} \frac{C_{\rm viso}}{V_0} \frac{N - Z}{A} \right], \tag{3}$$

$$A_{s} = W_{0} \left[1 + (-1)^{Z'+1} \frac{C_{\text{wiso}}}{W_{0}} \frac{N - Z}{A} \right], \tag{4}$$

where V_0 , $C_{\rm viso}$, W_0 , and $C_{\rm wiso}$ are undetermined constants. Many authors found that the imaginary volume potential does not depend on the isospin. The isospin constants $C_{\rm viso}$ and $C_{\rm wiso}$ should be determined mainly using quasielastic (p, n) scattering data.

¹Solution of Eq. (2) can be expressed explicitly through the special function Lambert W (as known as the product logarithm) as $V_{\rm HF}(E) = \frac{W[A_{\rm HF}\lambda \exp{(-\lambda E)}]}{\lambda}$, where $\lambda \equiv \frac{\mu\beta^2}{(\hbar c)^2}$.

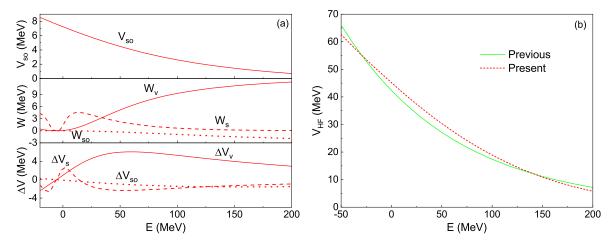


FIG. 1. DOMP depths and dispersive contributions as a function of E for the $n+\frac{208}{100}$ Pb reaction between -50 and 200 MeV. (a) Potential depths for real spin-orbit V_{so} (top panel), imaginary spin-orbit W_{so} , volume W_{v} , and surface W_{s} potentials (middle panel), and corresponding dispersive contributions ΔV_{so} , ΔV_{v} , and ΔV_{s} (bottom panel) and (b) "Hartree-Fock" potential depth from Ref. [34] (previous, solid) compared to the present one (dashed) given by Eq. (2).

The energy dependencies for the imaginary volume term $W_{\rm v}$, the imaginary surface term $W_{\rm s}$, and the spin-orbit imaginary term W_{so} are taken as the ones suggested by Brown and Rho [39], Delaroche et al. [40], and Koning et al. [11], respectively. The imaginary potentials used in all our studies so far are local ones. Some groups advocate the need to consider nonlocal imaginary potentials [6,19,20], but this is deferred to future works. In this work, following Mahaux et al. [8] and Molina et al. [10], a modified definition for the imaginary part of the OMP is taken as follows:

$$W_{\rm v}(E) = \begin{cases} 0 & E_{\rm F} < E < E_{\rm P} \\ A_{\rm v} \frac{(E - E_{\rm P})^2}{(E - E_{\rm v})^2 + (B_{\rm v})^2} & E > E_{\rm P} \end{cases}, (5)$$

$$W_{v}(E) = \begin{cases} 0 & E_{F} < E < E_{P} \\ A_{v} \frac{(E - E_{P})^{2}}{(E - E_{P})^{2} + (B_{v})^{2}} & E > E_{P} \end{cases}, (5)$$

$$W_{s}(E) = \begin{cases} 0 & E_{F} < E < E_{P} \\ A_{s} \frac{(E - E_{P})^{2}}{(E - E_{P})^{2} + (B_{s})^{2}} & , (6) \\ \times \exp(-C_{s}|E - E_{P}|) & E > E_{P} \end{cases}$$

$$W_{so}(E) = \begin{cases} 0 & E_{F} < E < E_{P} \\ W_{SO} \frac{(E - E_{P})^{2}}{(E - E_{P})^{2} + (B_{so})^{2}} & E > E_{P} \end{cases}. (7)$$

$$W_{\text{so}}(E) = \begin{cases} 0 & E_{\text{F}} < E < E_{\text{P}} \\ W_{\text{SO}} \frac{(E - E_{\text{P}})^2}{(E - E_{\text{P}})^2 + (B_{\text{so}})^2} & E > E_{\text{P}} \end{cases}$$
(7)

The imaginary part of the DOM potential is assumed to be zero inside the shell gap Δ , which is related to the average energy of the single-particle (single-hole) states E_P as $\Delta =$ $2(E_P - E_F)$. Obviously, there are no states in the shell gap, and therefore we have to set the absorption to zero. A similar definition of the shell gap was employed in Refs. [16,17]. Both E_P and E_F are different for neutron- and proton-induced reactions. For nuclei far from magic E_P is approximately equal $E_{\rm F}$, and therefore the shell gap is zero and can be neglected. The symmetry condition $W(2E_F - E) = W(E)$ is used to extend the imaginary part of the OMPs for energies below the Fermi energy. This analytical extension is needed for the calculation of the dispersive corrections.

Asymmetric absorptive potentials were used in many analysis of DOMPs derived on different targets [26–32]. Following Mahaux and Sartor [9], the assumption that the imaginary potential $W_v(E)$ is symmetric about $E = E_F$ [according to equation $W(2E_F - E) = W(E)$] is modified above some fixed energy E_a , which is expected to be close to 60 MeV, but it is treated as a parameter.

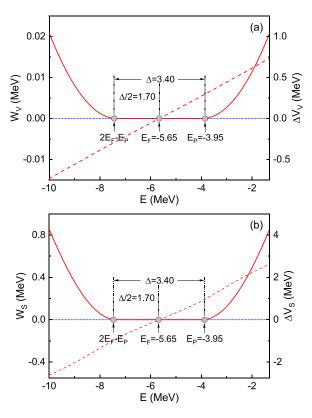


FIG. 2. Energy dependence of the imaginary potential depths (solid curve) and corresponding dispersion correction terms (dashed curve) near the Fermi energy $E_{\rm F}$ calculated for the $n+^{208}{\rm Pb}$ reaction. The effect of the assumed shell gap $\Delta = 2(E_P - E_F) = 3.4 \text{ MeV}$ on the imaginary potentials is clearly seen. (a) Volume imaginary potential (left Y-axis) and corresponding dispersive correction (right Y-axis) and (b) Surface imaginary potential (left Y-axis) and corresponding dispersive correction (right Y-axis).

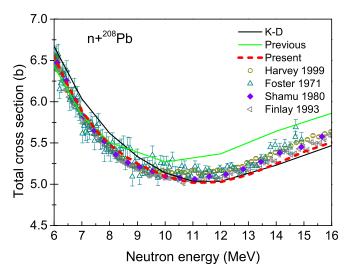


FIG. 3. Comparison of the calculated total cross section for the $n+^{208}\text{Pb}$ reaction with measurements. Calculations using the Koning-Delaroche potential [11], the DOMP from our previous work [34], and the current DOMP are shown. Experimental data are taken from EXFOR [45] and Refs. [46–49].

Optical model code OPTMAN [41–43] that includes the calculation of (p, n) quasielastic scattering [33] was used for cross-section calculations for positive energies.

The parameters of the dispersive optical model potential were searched for by minimizing the quantity χ^2 in the usual way [44]. All experimental data used in the fitting process are taken from the EXFOR database [45] which is exactly the same database used to derive the DOMPs describing scattering on ²⁰⁸Pb target and published in Refs. [32,34].

Additionally, the calculation of ^{208}Pb bound states that depends on the real potential [34] is also used in the DOMP optimization using the experimental data quoted in Ref. [35]. Newly derived DOMP parameters are listed in Table I and corresponding average particle (hole) energies $E_{\text{P}}(n)$ and $E_{\text{P}}(p)$ that define the imaginary potentials are listed in Table II.

Figure 1(a) shows the obtained energy dependence of the real spin-orbit potential, of the imaginary (absorptive) potentials, and of the corresponding dispersive correction terms near the Fermi energy for the $n+^{208}$ Pb reaction. A comparison of the energy dependence of the Hartree-Fock $V_{\rm HF}$ potential is shown in Fig. 1(b). "Previous" refers to the $V_{\rm HF}$ potential from Ref. [34] which is compared to the local approximation of the nonlocal potential used in this work [see Eq. (2) labeled as "Present"].

The depth of Hartree-Fock $V_{\rm HF}$ potential given by Eq. (2) is lower below the Fermi energy, falls more slowly up to 100 MeV and decreases faster above that energy as compared

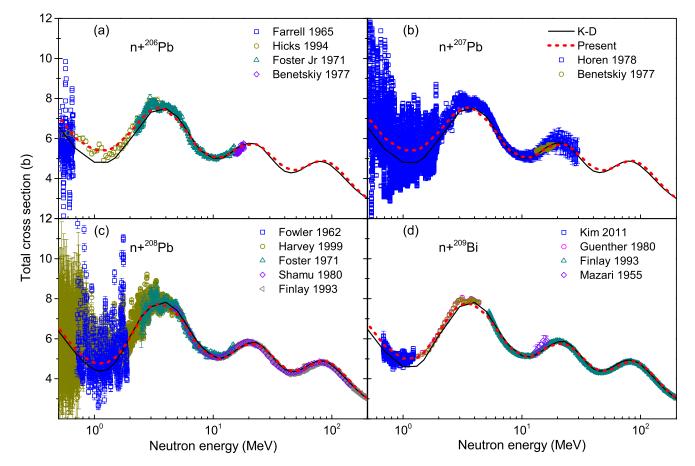


FIG. 4. Comparison of calculated total cross section for (a) $n+^{206}$ Pb, (b) $n+^{207}$ Pb, (c) $n+^{208}$ Pb, and (d) $n+^{209}$ Bi reactions with measurements, as well as the results of Koning-Delaroche calculations [11]. Experimental data are taken from Refs. [46–57].

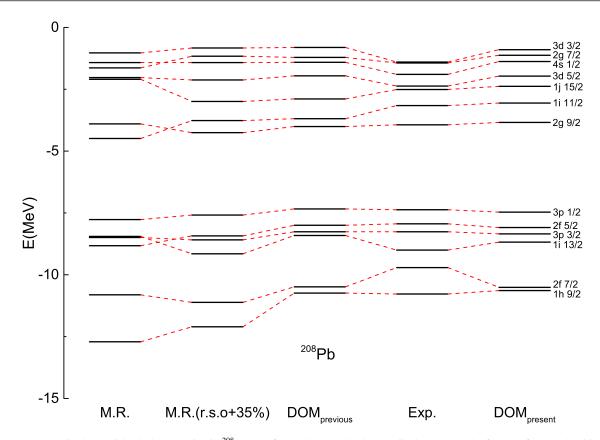


FIG. 5. Neutron single-particle (hole) energies in 208 Pb, the first and second columns display the results from Ref. [14], the third column shows those of Ref. [34], and the fifth column contains those of the current work. In the fourth column, the experimental values taken from Ref. [35] are shown. Note that $E_F \approx -5.6$ MeV and it defines the N = 126 shell. Levels below -5 MeV are hole levels; above that are particle levels.

to the exponentially decreasing potential used in Ref. [34]. A shallower potential well at negative energies given by the Perey-Buck nonlocal approximation [7] improved the description of the bound states as well as scattering data, as will be shown below.

Figure 2 shows the energy dependence of the imaginary (absorptive) potentials and corresponding dispersive-correction terms near the Fermi energy for the $n+^{208}{\rm Pb}$ system. The figure clearly shows that the imaginary potentials vanish from the energy $(2E_{\rm F}-E_{\rm P})$ up to the energy $E_{\rm P}$ reflecting the shell gap. However, the dispersive correction remains nonzero in that region, as discussed in Refs. [37,38].

III. RESULTS AND DISCUSSION

The calculation of neutron total cross section for the ²⁰⁸Pb target using our DOMP is compared with the results of Koning-Delaroche [11] and our previously derived DOMP [34] in Fig. 3 in the energy range from 6 up to 16 MeV. The potential from Ref. [34] was worse than Koning-Delaroche description [11] in this region. Results from the current work shows a clear improvement over our previous work, and these DOMP results are in good agreement with data as well as with Koning-Delaroche potential calculations in this energy region.

The calculation of neutron total cross sections for ²⁰⁶Pb, ²⁰⁷Pb, ²⁰⁸Pb, and ²⁰⁹Bi are compared in Fig. 4 with the results

TABLE III. Spectroscopic factors of valence-neutron-particle states (denoted by quantum numbers in bold) and valence-neutron-hole states in ²⁰⁸Pb.

	$3d_{3/2}$	$2g_{7/2}$	$4s_{1/2}$	$3d_{5/2}$	$1j_{15/2}$	$1i_{11/2}$	$2g_{9/2}$	$3p_{1/2}$	$2f_{5/2}$	$3p_{3/2}$	$1i_{13/2}$	$2f_{7/2}$	$1h_{9/2}$
This work	0.90	0.89	0.92	0.90	0.73	0.74	0.78	0.83	0.77	0.86	0.70	0.93	0.97
Ref. [35]	0.90	0.86	0.91	0.88	0.82	0.82	0.81	0.80	0.81	0.81	0.81	0.85	0.85
Ref. [61]	0.72	0.80	0.61	0.77	0.55	0.73	0.67	0.79	0.73	0.71	0.62	0.53	0.51
Ref. [62]	0.79	0.79	0.81	0.78	0.79	0.79	0.88	0.78	0.74	0.82	0.83	0.70	0.81
Ref. [63]	0.80	0.82	0.86	0.83	0.71	0.75	0.86	0.73	0.82	0.76	0.72	0.59	0.44
Ref. [64]	0.72	0.76	0.80	0.78	0.66	0.86	0.94	0.94	0.91	0.94	0.92	0.75	0.82
Ref. [65]	0.88	0.92	0.83	0.90	0.62	0.89	0.97	0.95	0.92	0.94	0.87	0.70	0.84

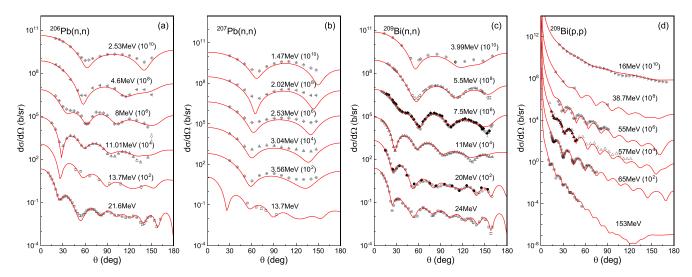


FIG. 6. Comparison of nucleon elastic scattering angular distributions with measurements at different incident nucleon energies. (a) ²⁰⁶Pb (n,n) angular distributions, (b) ²⁰⁷Pb (n,n) angular distributions, (c) ²⁰⁹Bi (n,n) angular distributions, and (d) ²⁰⁹Bi (p,p) angular distributions.

of Koning-Delaroche potential [11] from 500 keV up to 200 MeV of incident neutron energy. The calculated total cross section using this DOMP is in fair agreement with Koning-Delaroche results above 5 MeV, but reproduces better the experimental data below that energy for all targets.

The real part of our derived DOM potential is the shell model potential, which can be used to calculate the energies of the bound single-particle states of the magic nuclei ^{208}Pb . This potential includes the sum of the Hartree-Fork term $V_{HF}(E_{nlj})$, the real spin-orbit term $V_{so}(E_{nlj})$, and all dispersive correction terms $\Delta V_v(E_{nlj})$, $\Delta V_s(E_{nlj})$, and $\Delta V_{so}(E_{nlj})$ with the corresponding geometry form factors.

The experimental values of the neutron single-particle energies of the various single-particle and hole states for ²⁰⁸Pb were taken from Ref. [35]. The predicted singleparticle (single-hole) energies are compared with the experimental data in Fig. 5. Results labeled "DOM(MR)" and "DOM(MR+35%)" represent the Morillon and Romain calculations from Ref. [14]; the label "DOM $_{previous}$ " corresponds to calculations from our previous publication [34], and the label "DOM_{present}" represents the current work. The description of the single-particle bound states is significantly improved compared to Ref. [14], and slight improvement can be seen relative to our previous work. The order of both particle and hole states agrees with the experimental one; the particle energies agree well for the five single-particle levels near the Fermi energy; the agreement deteriorates for more unbound states. A similar situation is observed for hole states: better agreement near the Fermi energy, worse for deeper hole states.

The neutron single-particle energies for last single-particle state and first single-hole state were calculated for the 208 Pb target; the absolute values of these two energies define the neutron separation energies $S_n(A)$ and $S_n(A+1)$. The calculated values of $S_n(A)$ and $S_n(A+1)$ are 7.47 and 3.85 MeV, respectively. These results are in excellent agreement with the corresponding experimental data 7.37 and 3.94 MeV [58,59]. The root mean square (rms) radii for each orbit and

single-particle densities were also calculated and the agreement with results from Ref. [35] is similar to what we already published for 208 Pb [34].

The spectroscopic factor is given by the following expression:

$$S_{\text{nlj}} = \int \bar{u}_{\text{nlj}}^{2}(r) [m/\bar{m}(r; E_{\text{nlj}})] dr$$

$$= \int u_{\text{nlj}}^{2}(r) \frac{[m_{\text{H}}^{*}(r; E_{\text{nlj}})/m]}{[\bar{m}(r; E_{\text{nlj}})/m]} dr$$

$$= \int u_{\text{nlj}}^{2}(r) \frac{\left[1 - \frac{d}{dE} V_{\text{HF}}(r; E)\big|_{E=E_{\text{nlj}}}\right]}{\left[1 - \frac{d}{dE} \Delta V(r; E)\big|_{E=E_{\text{nlj}}}\right]} dr.$$
 (8)

where \bar{u}_{nlj} is the eigenstate of the full microscopic mean field, and u_{nlj} is the eigenstate of its local equivalent that we use. Normalized eigenstates were used in spectroscopic factor calculations; details of the definition can be found in Refs. [35,60]. The spectroscopic factors of valence neutron particle and hole states in ²⁰⁸Pb are compared in Table III with previous calculations from Refs. [35,61–65] (values were taken from Ref. [8], except Johnson *et al.* values [35]). A reasonable agreement is observed.

Figure 6 shows calculated elastic scattering angular distributions of neutrons and protons incident on ²⁰⁶Pb, ²⁰⁷Pb, and ²⁰⁹Bi for different incident nucleon energies. Results for ²⁰⁸Pb are similar to those presented in Ref. [34] and are not shown in this paper. The results for both neutron and proton elastic scattering describe the experimental data rather well over the entire energy and angular range. Slight underestimation of data below 5 MeV of neutron incident energy is probably associated with the missing compound-elastic contribution.

Figure 7 shows elastic scattering analyzing powers of neutrons and protons incident on ²⁰⁸Pb and ²⁰⁹Bi for different incident nucleon energies. Results for ²⁰⁸Pb are similar to those presented in Ref. [34] in the regions where data are available; the agreement is reasonable but not perfect. A

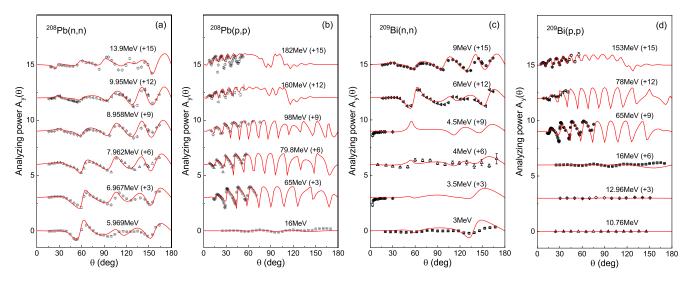


FIG. 7. Nucleon elastic scattering analyzing powers compared with the experimental data at different incident nucleon energies. (a) ²⁰⁸Pb (n,n) analyzing powers, (b) ²⁰⁸Pb (p,p) analyzing powers, (c) ²⁰⁹Bi (n,n) analyzing powers, and (d) ²⁰⁹Bi (p,p) analyzing powers.

similar level of agreement is observed for nucleon scattering on $^{209}\mathrm{Bi}$.

The newly fitted DCCOM potential has not been tested on quasielastic (p, n) scattering to the isobaric analog states (IAS) of the target nucleus, which represent the best test of the isovector part of the optical potential.

Figures 8 and 9 show the calculated quasielastic (p, n) angular distribution for scattering on 208 Pb, and on 206 Pb and 209 Bi targets, respectively. Reasonable agreement with data is achieved showing the Lane consistency of the derived DOMP, i.e., the same potential describes both neutron and proton scattering indistinctly, including the quasielastic (p, n) scattering which is defined by the isovector potential. However, additional work is needed to clarify a potential improvement of the quasielastic data description by introducing a shift of the isovector and isoscalar geometries as recently proposed by Danielewicz *et al.* [66]. In fact, our calcula-

tions underestimate the oscillations in data as observed in Ref. [66].

IV. CONCLUSIONS

In order to improve the description of the nucleon scattering data and the bound-state energies using a dispersive potential, this work considered the nonlocality of the real potential as suggested by Perey and Buck [7] and extensively used in papers by CEA Bruyères-le-Châtel and Washington University (St. Louis) groups, and the impact of the large shell gap in magic nuclei on the definition of the imaginary potential [8,10]. The improved physical model allowed to derive a Lane-consistent dispersive optical model potential that accurately describes scattering data for nucleon-induced reactions on the double-magic target ²⁰⁸Pb. The real part of the same DOMP, which corresponds to the shell potential, gives

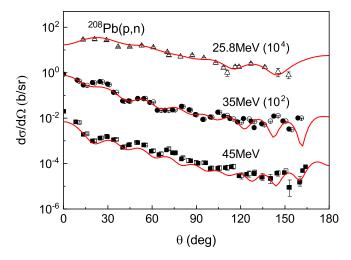


FIG. 8. Calculated angular distributions of the quasielastic (p, n) scattering on 208 Pb target.

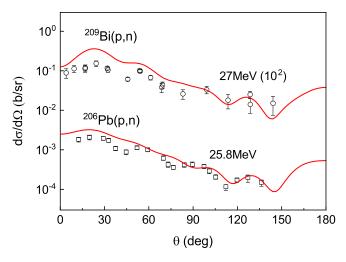


FIG. 9. Calculated angular distributions of the quasielastic (p, n) scattering on 206 Pb and 209 Bi targets.

a good description of the bound-state data. Newly derived potential is also shown to give a good description of nucleon scattering on near-magic lead and Bi isotopes, which is very important for applications.

ACKNOWLEDGMENTS

This work is partly supported by Science Challenge Projects No. TZ2018001 and No. TZ2018005.

- [1] P. E. Hodgson, *The Optical Model of Elastic Scattering* (Clarendon Press, Oxford, UK, 1963).
- [2] P. E. Hodgson, *Nuclear Reactions and Nuclear Structure* (Oxford University Press, Oxford, UK, 1971).
- [3] P. E. Hodgson, The nuclear optical model: Introductory overview, in *Proceedings of the Specialists' Meeting on the Nucleon Nucleus Optical Model up to 200 MeV, Bruyères-le-Châtel, France, NEA/NSC/DOC(1997)14* (OECD, Paris, 1997), p. 13, http://www.nea.fr/html/science/om200/.
- [4] C. Mahaux, H. Ngô, and G. R. Satchler, Causality and the threshold anomaly of the nucleus-nucleus potential, Nucl. Phys. A 449, 354 (1986).
- [5] C. Mahaux and R. Sartor, Calculation of the Shell-Model Potential from the Optical-Model Potential, Phys. Rev. Lett. 57, 3015 (1986).
- [6] P. Romain and J. P. Delaroche, A dispersive coupled channel analysis of nucleon scattering from ¹⁸¹Ta and ^{182,184,186}W up to 200 MeV, in *Proceedings of the Specialists' Meeting on the Nucleon Nucleus Optical Model up to 200 MeV, Bruyères-le-Châtel, France, NEA/NSC/DOC(1997)14* (OECD, Paris, 1997), p. 167, http://www.nea.fr/html/science/om200/.
- [7] F. G. Perey and B. Buck, A non-local potential model for the scattering of neutrons by nuclei, Nucl. Phys. **32**, 353 (1962).
- [8] C. Mahaux and R. Sartor, Single-particle motion in nuclei, in Advances in Nuclear Physics, edited by J. W. Negele and E. Vogt (Plenum, New York, 1991), Vol. 20.
- [9] C. Mahaux and R. Sartor, Dispersion relation approach to the mean field and spectral functions of nucleons in ⁴⁰Ca, Nucl. Phys. A 528, 253 (1991).
- [10] A. Molina, R. Capote, J. M. Quesada, and M. Lozano, Dispersive spherical optical model of neutron scattering from ²⁷Al up to 250 MeV, Phys. Rev. C 65, 034616 (2002).
- [11] A. J. Koning and J. P. Delaroche, Local and global nucleon optical models from 1 keV to 200 MeV, Nucl. Phys. A 713, 231 (2003).
- [12] A. J. Koning (private communication) (2000).
- [13] B. Morillon and P. Romain, Dispersive and global spherical optical model with a local energy approximation for the scattering of neutrons by nuclei from 1 keV to 200 MeV, Phys. Rev. C 70, 014601 (2004).
- [14] B. Morillon and P. Romain, Bound single-particle states for neutrons from a global spherical optical model, Phys. Rev. C **74**, 014601 (2006).
- [15] W. H. Dickhoff, and R. J. Charity, Recent developments for the optical model of nuclei, Prog. Part. Nucl. Phys. 105, 252 (2019).
- [16] R. J. Charity, L. G. Sobotka, and W. H. Dickhoff, Asymmetry Dependence of Proton Correlations, Phys. Rev. Lett. 97, 162503 (2006).
- [17] J. M. Mueller, R. J. Charity, R. Shane, L. G. Sobotka, S. J. Waldecker, W. H. Dickhoff, A. S. Crowell, J. H. Esterline, B. Fallin, C. R. Howell, C. Westerfeldt, M. Youngs, B. J. Crowe III, and R. S. Pedroni, Asymmetry dependence of nucleon correlations in spherical nuclei extracted from a dispersive-optical-model analysis, Phys. Rev. C 83, 064605 (2011).

- [18] S. J. Waldecker, C. Barbieri, and W. H. Dickhoff, Microscopic self-energy calculations and dispersive optical-model potentials, Phys. Rev. C **84**, 034616 (2011).
- [19] W. H. Dickhoff, D. Van Neck, S. J. Waldecker, R. J. Charity, and L. G. Sobotka, Nonlocal extension of the dispersive optical model to describe data below the Fermi energy, Phys. Rev. C 82, 054306 (2010).
- [20] M. H. Mahzoon, R. J. Charity, W. H. Dickhoff, H. Dussan, and S. J. Waldecker, Forging the link Between Nuclear Reactions and Nuclear Structure, Phys. Rev. Lett. 112, 162503 (2014).
- [21] H. Dussan, M. H. Mahzoon, R. J. Charity, W. H. Dickhoff, and A. Polls, Elastic nucleon-nucleus scattering as a direct probe of correlations beyond the independent-particle model, Phys. Rev. C 90, 061603(R) (2014).
- [22] M. H. Mahzoon, M. C. Atkinson, R. J. Charity, and W. H. Dickhoff, Neutron Skin Thickness of ⁴⁸Ca from a Nonlocal Dispersive Optical-Model Analysis, Phys. Rev. Lett. 119, 222503 (2017).
- [23] A. Ross, L. J. Titus, F. M. Nunes, M. H. Mahzoon, W. H. Dickhoff, and R. J. Charity, Effects of nonlocal potentials on (p, d) transfer reactions, Phys. Rev. C 92, 044607 (2015).
- [24] A. M. Lane, New term in the nuclear optical potential: implications for (p,n) mirror state reactions, Phys. Rev. Lett. 8, 171 (1962).
- [25] A. M. Lane, Isobaric spin dependence of the optical potential and quasi-elastic (p,n) reactions, Nucl. Phys. **35**, 676 (1962).
- [26] E. Sh. Soukhovitskiĩ, R. Capote, J. M. Quesada, and S. Chiba, Dispersive coupled-channel analysis of nucleon scattering from ²³²Th up to 200 MeV, Phys. Rev. C **72**, 024604 (2005).
- [27] R. Capote, E. S. Soukhovitskiï, J. M. Quesada, and S. Chiba, Is a global coupled-channel dispersive optical model potential for actinides feasible?, Phys. Rev. C 72, 064610 (2005).
- [28] R. Capote, S. Chiba, E. Sh. Soukhovitskii, J. M. Quesada, and E. Bauge, A global dispersive coupled-channel optical model potential for actinides, J. Nucl. Sci. Technol. 45, 333 (2008).
- [29] R. Capote, M. Herman, P. Obložinský, P. G. Young, S. Goriely, T. Belgya, A. V. Ignatyuk, A. J. Koning, S. Hilaire, V. A. Plujko et al., RIPL–Reference Input Parameter Library for calculation of nuclear reactions and nuclear data evaluations, Nucl. Data Sheets 110, 3107 (2009). Numerical data available at https:// www-nds.iaea.org/RIPL-3/.
- [30] R. Li, W. Sun, E. S. Soukhovitskiï, J. M. Quesada, and R. Capote, Dispersive coupled-channels optical-model potential with soft-rotator couplings for Cr, Fe, and Ni isotopes, Phys. Rev. C 87, 054611 (2013).
- [31] E. S. Soukhovitskiĭ, R. Capote, J. M. Quesada, S. Chiba, and D. S. Martyanov, Nucleon scattering on actinides using a dispersive optical model with extended couplings, Phys. Rev. C 94, 064605 (2016).
- [32] W. Sun, J. Wang, E. Sh. Soukhovitskiï, R. Capote, and J. M. Quesada, Description of nucleon scattering on ²⁰⁸Pb by a fully Lane-consistent dispersive spherical optical model potential, EPJ Web Conf. 146, 12010 (2017).
- [33] J. M. Quesada, R. Capote, E. Sh. Soukhovitskiĩ, and S. Chiba, Approximate Lane consistency of the dispersive coupled-

- channels potential for actinides, Phys. Rev. C **76**, 057602 (2007).
- [34] X. Zhao, W. Sun, E. S. Soukhovitskii, D. S. Martyanov, J. M. Quesada, and R. Capote, Analysis of neutron bound states of ²⁰⁸Pb by a dispersive optical model potential, J. Phys. G 46, 055103 (2019).
- [35] C. H. Johnson, D. J. Horen, and C. Mahaux, Unified description of the neutron-²⁰⁸Pb mean field between -20 and +165 MeV from the dispersion relation constraint, Phys. Rev. C **36**, 2252 (1987).
- [36] M. C. Atkinson, M. H. Mahzoon, M. A. Keim, B. A. Bordelon, C. D. Pruitt, R. J. Charity, and W. H. Dickhoff, Dispersive optical model analysis of ²⁰⁸Pb generating a neutron-skin prediction beyond the mean field, Phys. Rev. C 101, 044303 (2020).
- [37] J. M. Quesada, R. Capote, A. Molina, and M. Lozano, Dispersion relations in the nuclear optical model, Comput. Phys. Commun. 153, 97 (2003).
- [38] J. M. Quesada, R. Capote, A. Molina, M. Lozano, and J. Raynal, Analytical expressions for the dispersive contributions to the nucleon-nucleus optical potential, Phys. Rev. C 67, 067601 (2003).
- [39] G. E. Brown and M. Rho, The giant Gamow-Teller resonance, Nucl. Phys. A 372, 397 (1981).
- [40] J. P. Delaroche, Y. Wang, and J. Rapaport, Neutron-⁹⁰Zr mean field from a dispersive optical model analysis, Phys. Rev. C 39, 391 (1989).
- [41] E. S. Soukhovitskiï, S. Chiba, O. Iwamoto, K. Shibata, T. Fukahori, and G. B. Morogovskiï, Programs OPTMAN and SHEMMAN version 8, Technical Report JAERI-Data/Code 2005-002, Japan Atomic Energy Research Institute, 2005 (unpublished).
- [42] E. Sh. Soukhovitskiï, S. Chiba, O. Iwamoto, K. Shibata, T. Fukahori, and G. B. Morogovskiï, Programs OPT-MAN and SHEMMAN Version 8, Technical Report JAERI-Data/Code 2005-002, Japan Atomic Energy Research Institute, 2005, https://inis.iaea.org/collection/NCLCollectionStore/ _Public/36/116/36116793.pdf.
- [43] E. Sh. Soukhovitskiï, G. B. Morogovskiï, S. Chiba, O. Iwamoto, and T. Fukahori, Physics and Numerical Methods of OPTMAN: A Coupled-channels Method Based on Soft-rotator Model for a Description of Collective Nuclear Structure and Excitation, Technical Report JAERI-Data/Code 2004-002, Japan Atomic Energy Research Institute, 2004, https://inis.iaea.org/collection/NCLCollectionStore/_Public/36/116/36116778.pdf.
- [44] E. Sh. Sukhovitskiï, S. Chiba, R. Capote, J. M. Quesada, O. Iwamoto, K. Shibata, T. Fukahori, and G. B. Morogovskiï, Supplement to OPTMAN code, manual version 10, Technical Report JAEA-Data/Code 2008-025, Japan Atomic Energy Agency, 2008, https://jopss.jaea.go.jp/pdfdata/JAEA-Data-Code-2008-025.pdf.
- [45] EXchange FORmat database (EXFOR) is maintained by the Network of Nuclear Reaction Data Centers, www-nds.iaea.org/ nrdc/. Data are available online (e.g., at www-nds.iaea.org/ exfor/).
- [46] J. A. Harvey (1999). Data available online in Ref. [45].
- [47] D. G. Foster Jr., and D. W. Glasgow, Neutron total cross sections, 2.5–15 MeV. I. Experimental, Phys. Rev. C 3, 576 (1971).

- [48] E. Shamu, P. W. Lisowski, M. S. Moore, and G. L. Morgan, Neutron total cross sections of ²⁰⁸Pb, ²³²Th, and ²³⁸U from 5 to 150 MeV, Lawrence Berkeley National Laboratory Report LBNL-11118, 128, (1980) (unpublished).
- [49] R. W. Finlay, W. P. Abfalterer, G. Fink, E. Montei, T. Adami, P. W. Lisowski, G. L. Morgan, and R. C. Haight, Neutron total cross sections at intermediate energies, Phys. Rev. C 47, 237 (1993).
- [50] J. A. Farrell, G. C. Kyker Jr., E. G. Bilpuch, and H. W. Newson, A possible "doorway" state in ²⁰⁹Pb and ²⁰⁸Pb, Phys. Lett. 17, 286 (1965).
- [51] S. F. Hicks, J. M. Hanly, S. E. Hicks, G. R. Shen, and M. T. McEllistrem, Neutron scattering cross sections for ^{204,206}Pn and neutron and proton amplitudes of *E*2 and *E*3 excitations, Phys. Rev. C **49**, 103 (1994).
- [52] B. A. Benetskiy, A. B. Klyachko, V. V. Nefedov, I. M. Frank, and I. V. Shtranikh, Energy dependence of total neutron cross-section for Pb-206 in the energy interval 15-18 MeV, Neutronnaya Fizika, Part 2, Proc. 4th All Union Conference on Neutron Physics, Kiev, 18-22 Apr, Number 2, p.44 (1977) (in Russian); also published as IAEA Technical Report INDC(CCP)-118 (Part 2), in Russian, https://www-nds.iaea.org/publications/indc/indc-ccp-0118_part_II.pdf.
- [53] D. J. Horen, J. A. Harvey, and N. W. Hill, Doorway states in *s*-, *p*-, and *d*-wave entrance channels in ²⁰⁷Pb+*n* reaction, Phys. Rev. C **18**, 722 (1978).
- [54] J. L. Fowler and E. C. Campbell, Total neutron cross section of Pb²⁰⁸, Phys. Rev. 127, 2192 (1962).
- [55] G. D. Kim, H. J. Woo, T. K. Yang, S. Y. Lee, and Y. O. Lee, Measurement of fast neutron total cross sections on ^{nat}Ta and ^{nat}Bi in the MeV energy range, J. Korean Phys. Soc. 59, 2233 (2011).
- [56] P. T. Guenther, A. B. Smith, and J. F. Whalen, Fast-neutron cross sections of elemental bismuth, Nucl. Sci. Eng. 75, 69 (1980).
- [57] T. W. Bonner, F. Alba, A. Fernández, and M. Mazari, Scattering of fast neutrons in Pb and Ag, Phys. Rev. 97, 985 (1955).
- [58] M. J. Martin, Nuclear data sheets for A = 208, Nucl. Data Sheets **108**, 1583 (2007).
- [59] J. Chen and F. G. Kondev, Nuclear data sheets for A = 209, Nucl. Data Sheets 126, 373 (2015).
- [60] A. E. L. Dieperink and I. Sick, Impact of magnetic electron scattering on spectroscopic factors, Phys. Lett. B 109, 1 (1982).
- [61] C.-H. Li and V. Klemt, Distribution of single-particle strengths in the $^{208}\text{Pb}\pm1$ nuclei, Nucl. Phys. A **364**, 93 (1981).
- [62] R. P. J. Perazzo, S. L. Reich, and H. M. Sofía, Renormalization of particle and hole states in ²⁰⁸Pb, Nucl. Phys. A 339, 23 (1980).
- [63] V. Bernard and N. Van Giai, Effects of collective modes on the single-particle states and the effective mass in ²⁰⁸Pb, Nucl. Phys. A 348, 75 (1980).
- [64] I. Hamamoto and P. Siemens, Large effect of core polarization on the single-particle spectra around ²⁰⁸Pb, Nucl. Phys. A 269, 199 (1976).
- [65] P. Ring and E. Werner, Distribution of single-particle strengths in the nuclei ²⁰⁷Tl, ²⁰⁷Pb, ²⁰⁹Bi and ²⁰⁹Pb, Nucl. Phys. A 211, 198 (1973).
- [66] P. Danielewicz, P. Singh, and J. Lee, Symmetry energy III: Isovector skins, Nucl. Phys. A 958, 147 (2017).