

Virginia Commonwealth University VCU Scholars Compass

Division of Community Engagement Resources

Division of Community Engagement

2015

Building Community-Engagement Infrastructure at Warp Speed: Leveraging Enterprise Data and Partnerships

Valerie Holton
Virginia Commonwealth University, vholton@vcu.edu

Kathleen Shaw Virginia Commonwealth University

Follow this and additional works at: http://scholarscompass.vcu.edu/community_resources

Part of the <u>Higher Education Commons</u>

Downloaded from

http://scholarscompass.vcu.edu/community resources/38

This Conference Proceeding is brought to you for free and open access by the Division of Community Engagement at VCU Scholars Compass. It has been accepted for inclusion in Division of Community Engagement Resources by an authorized administrator of VCU Scholars Compass. For more information, please contact libcompass@vcu.edu.

Building Community-Engagement Infrastructure at Warp Speed: Leveraging Enterprise Data and Partnerships

Abstract

This was presented at the pre-conference workshop on November 16, 2015 at the annual meeting of IARSLCE in Boston, Massachusetts.

Keywords

enterprise data, partnerships, community engagement, infrastructure, community-engaged research, vcu, virginia commonwealth university, engagement, community, civic engagement

Disciplines

Higher Education



Building Community-Engagement Infrastructure at Warp Speed: Leveraging Enterprise Data and Partnerships

Valerie Holton, PhD, LCSW, Director for Community-Engaged Research Kathleen Shaw, MBA, Vice Provost for Planning and Decision Support

Pre-Conference Workshop, Annual meeting of IRSLCE Boston Massachusetts, November 16, 2015

Agenda

- Welcome and Introductions
- State of the Field
- Strategies for Developing Infrastructure
- Lessons Learned



Learning Goals

Through attending this workshop, participants will:

- Understand the national context grounding the use of this information
- Identify key data to collect on community engagement related activities and outcomes
- Identify university partners for collaboration
- Learn about strategies to use existing enterprise data collection mechanisms collect reliable and comprehensive data



Hello my name is

We are a premier urban, public research university focused on academic success.



Established in **1838**



Located in **Richmond, Virginia**



More than **171,000** alumni worldwide





About Richmond


- » Virginia's capital city
- » Home to six Fortune 500 companies
- » Growing innovation ecosystem
- » Thriving arts community





The VCU population

- » 31,288 students
- » 100 countries represented in student population
- » 11, 388 employees
- » 2,170 full-time instructional faculty





Academic programs

schools and one college

222

degree and certificate programs

64 baccalaureate degree programs

74 master's degree programs

40 doctoral degree programs

3 first-professional degree programs

41 post-baccalaureate and post-master's certificate programs







VIRGINIA COMMONWEALTH UNIVERSITY STRATEGIC PLAN: QUEST FOR DISTINCTION

Theme I

Become a leader among national research universities in providing all students with high-quality learning/living experiences focused on inquiry, discovery and innovation in a global environment.

Theme II

Attain distinction as a fully integrated urban, public research university through contributions in human health, research, scholarship and creative expression that advance knowledge and enhance the quality of life.

Theme III

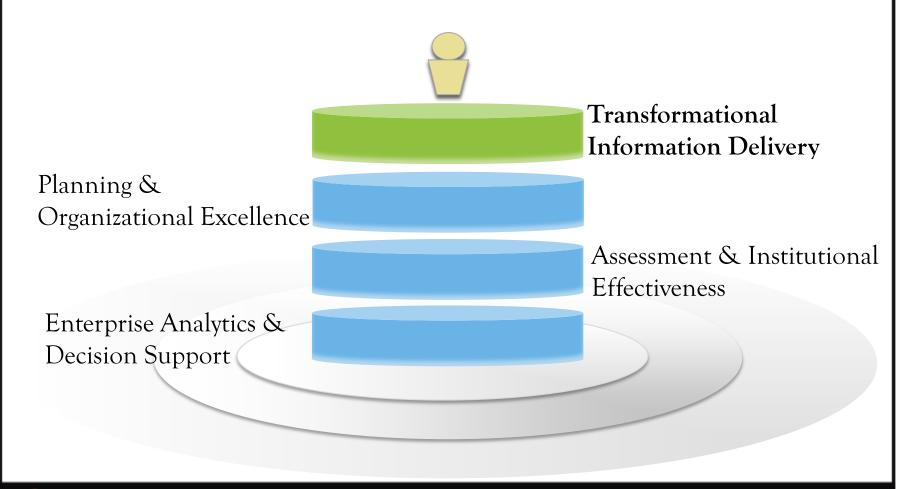
Become a national model for community engagement and regional impact.





Division of Community Engagement

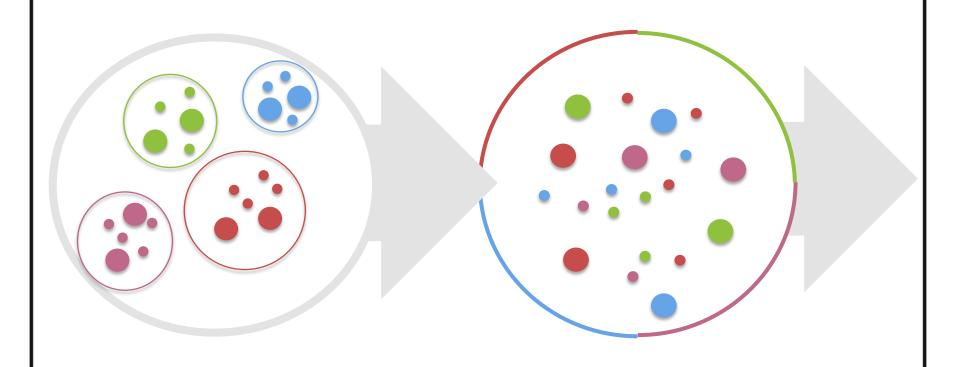
Integrated Planning & Decision Support





More on Institutional Research

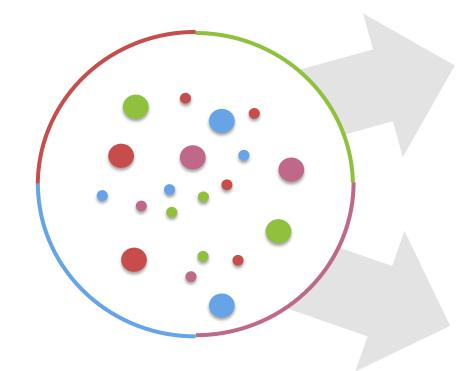
Integrated Information Delivery



Adapted from 2Tevolutions and Educause 2015



Data Optimized





Seeing the whole picture



Leveraging data for informed planning and decision support



Public mission

Why do we necessitions we need and policies tutional data on comressitutional Data of the last tutional policies and policies tutional tutional policies of the last tutional policies of the last tutional policies of the last tutional policies of tutional polici

es and in

Telling the

story

Quality

management

networking and collaboration



State of the Field

- Agree there is a need for this kind of data
- No consistent measures
- No ONE way to collect the information
- Largely focused on understanding the landscape



Carnegie Community-Engagement Classification





President's Honor Roll





Anchor institutions are defined as, "place-based entities such as universities and hospitals that are tied to their surroundings by mission, invested capital, or relationships to customers, employees, and vendors"

(Dubb, McKinley, & Howard, 2013, p. v)



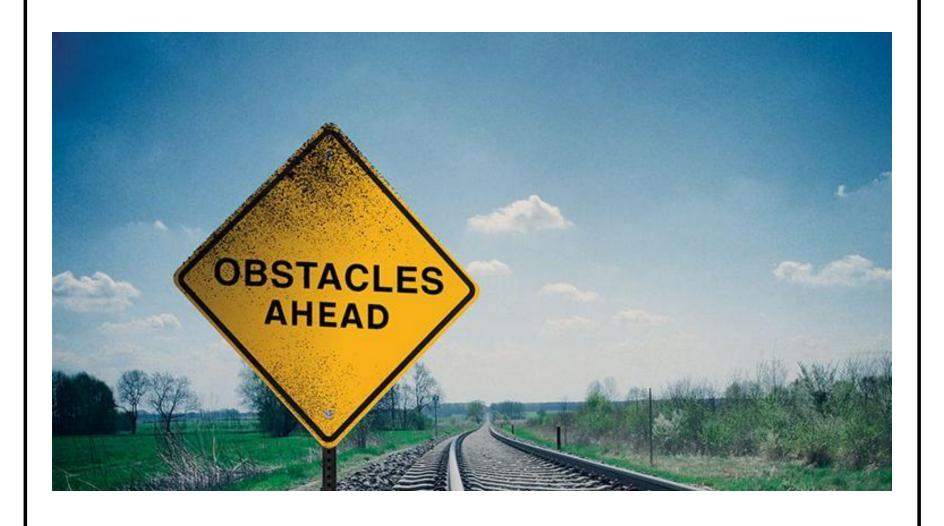
Make it rea

What are you working on collecting?

What obstacles are you facing?

What is working?








What needs to be collected?

Who else would like this information?



What is the (operational) definition?



Who would be good partner(s)?

How can the information be gathered?





Find Internal Partners

- Who else has or wants this information?
- Who is collecting similar information?
- Who understands institutional data?
- How are they using data?
- Formal vs informal?





Who are potential partners?

- Institutional Research
- Student Affairs
- Office of Research
- Human Resources
- Libraries

- Development
- Academic Affairs
- Government Relations
- Public Affairs

And who else?





Working with Institutional Research

- Who are they (you)?
- What do they (you) do?
- How can you help each other?

Keep in mind ...





5

الما المال Identify and define what you want to collect

```
o.tntr. march in file. [F défiler and défile
  past part. (as DE-, FILE2)]
define |di'fain| v.tr. 1 give the exact meaning of (a
  word etc.). 2 describe or explain the scope of (define
  one's position). 3 make clear, esp. in outline (well-
   defined image). 4 mark out the boundary or limits
   of. 5 (of properties) make up the total character of.
   definable adj. definer n. [ME f. OF definer ult. f.
    L definire (as DE-, finire finish, f. finis end)]
  definite /'definit/ adj. 1 having exact and discernible
                     ar and distinct not vague. See the note
```



Term	Definition
Community	A group of people external to the campus who are affiliated by geographic proximity, special interest, similar situation or shared values. Communities may share characteristics such as age, ethnicity, gender, or sexual orientation.
Partnership	Sustained collaboration between institutions of higher education and communities for the mutually beneficial exchange, exploration, and application of knowledge, information, and resources. Examples are research, capacity building, or economic development.
Community Outreach	The application and provision of institutional resources, knowledge or services that directly benefits the community. Examples include music concerts, athletic events, student volunteers, public lectures, or health fairs.
Community Engagement	The collaboration between institutions of higher education and their larger communities for the mutually beneficial exchange of knowledge and resources in the context of partnership and reciprocity. It can involve partnerships and coalitions that help mobilize resources and influence systems and serve as catalysts for initiating and/or changing policies, programs, and practices.
Community- Engaged Scholarship	The creation and dissemination of knowledge and creative expression in furtherance of the mission and goals of the university and in collaboration with the community. Community-engaged scholarship (CES) addresses community needs through research, teaching and service in a mutually beneficial partnership. The quality and impact of CES are determined by academic peers and community partners.
Community- Engaged Service	The application of one's professional expertise that addresses a community-identified need and supports the goals and mission of the university and the community. Community-engaged service may entail the delivery of expertise, resources and services to the community.
Community- Engaged Teaching/Learnin g	A pedagogical approach that connects students and faculty with activities that address community-identified needs through mutually beneficial partnerships that deepened students' academic and civic learning. Examples are service-learning courses or service-learning clinical pratica.



Identify Data Collection Mechanism(s)

Considerations:

- Level of data collection and dissemination
- Existing vs new system
- Systematic vs episodic
- Quality and type of the infrastructure
- Resources



Examples of Existing Data Collection Systems

- HR and student information systems (e.g. Banner)
- Institutional Review Board
- Sponsored Programs
- Human Resources
- Publications (Web of Science, PubMed)
- Faculty reporting
- Internships

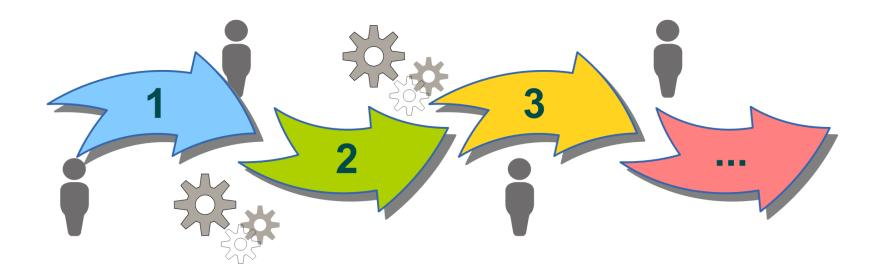


CE Data Collected at VCU

- Service-Learning
- Community-Engaged Research (CEnR)
- Student Community Service
- Faculty/Staff Community Service
- University-Community partnerships
- Impact as an anchor



Service Learning: Partners and Process





Operational Definitions

Community-Engaged Teaching/Learning

A pedagogical approach that connects students and faculty with activities that address community-identified needs through mutually beneficial partnerships that deepened students' academic and civic learning. Examples are service-learning courses or service-learning clinical pratica.

Service Learning

Approved service-learning courses, which meet following requirements:

- 20 hours of student service
- Service meets communityidentified need
- Student reflection connects service & learning



Service-Learning

Data collection tool(s)	Web-based Report*	Centralized database	Banner	
VCU definition	An intentional teaching strategy that engages students in organized service activities and guided reflection			
Operationalized as	Approved service-learning courses, which meet following requirements:			
	 20 hours of student service Service meets community-identified need Student reflection connects service & learning 			
	Course syllabi reviewed & approved by DCE. Once approved, course is tagged as "SRV LRN" in Banner.			
Data collected	 Enrollment figures (# of courses, faculty, students, service hours) 	Data filtered by unit	 Faculty & student demographics available 	

*Student & faculty surveys to assess impact.

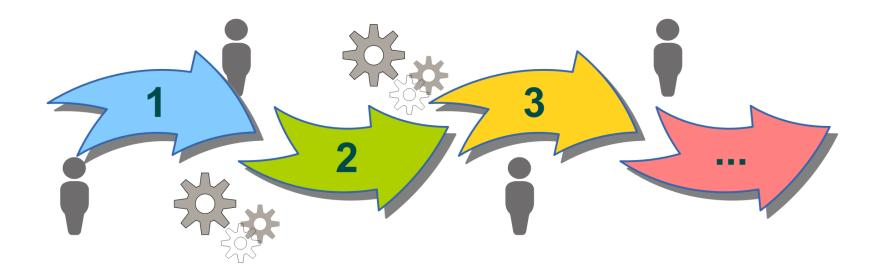


Service-Learning Continued

Data collection tool	Student Survey	Centralized database	No
Data collected	Process Outcomes • Reflection activities • Integration of service	Learning OutcomesCultural diversityCivic engagement	Behavioral outcomesIntention to continue serving @ partner site
Data collection tool	Instructor Survey	Centralized database	No
Data collected	Supportive Climate President & Provost Dean Department chair Colleagues Students	 Process Outcomes Use of various supports provided by DCE Helpfulness of used supports 	Impact on Scholarship Teaching skills Research innovation Job satisfaction Sense of community



CEnR: Partners and Process





Community-Engaged Research

A collaborative process between the researcher and community partner that creates and disseminates knowledge and creative expression with the goal of contributing to the discipline and strengthening the well-being of the community. CEnR identifies the assets of all stakeholders and incorporates them in the design and conduct of the different phases of the research process.

Operational Definition

Approved human-subjects IRB protocols with at least one community partner* involved in the proposed study?

*A community partner is an individual or organization that is not affiliated with VCU or VCU Health Systems (e.g. VA Health Systems, a non profit or NGO, a business) but who is engaged with VCU or VCU Health Systems in this proposed study.



Name and Location of Partner

Please provide the following details about each community partner. If there are more than 5 community partners, please provide the following information on the 5 most significant community partners. If a community partner is a collaboration of multiple partners, please indicate the name of the larger collaboration and the zip code or country of the location where the majority of the research is taking place.

- Name of the organization
- Zip code or Country of the organization



Role of Community Partner

Which of the three statements below best describes the role of the community partner in the study?

- Access: Community partners only provide access to study subjects or project sites. They <u>are not involved with</u> study design, subject recruitment, data collection, or data analysis.
- Guidance: Community partners do not make decisions about the study design or conduct, but <u>provide guidance to the researcher</u> about the study design, subject recruitment, data collection, or data analysis.
- **Decision-making**: Community partners <u>make decisions</u> with the researcher(s) about the study's research activities and/or help conduct those activities (i.e. study design, subject recruitment, data collection, and/or data analysis).

Adapted from Khodyakov, D., Stockdale, S., Jones, A., Mango, J., Jones, F., & Lizaoloa, E. (2012). On measuring community participation in research. *Health Education & Behavior*, 40(3), 346-354.



Community-Engaged Research (CEnR)

Data collection tool(s)	IRB protocol	Centralized database	IRB database
VCU definition	A collaborative process between the researcher and community partner that creates and disseminates knowledge and creative expression with the goal of contributing to the discipline and strengthening the well-being of the community		
Operationalized as	Approved human subjects research IRB protocols that indicate the involvement of a community partner		
Data collected	# of CEnR IRB protocols# of partners involved	Data filtered by:UnitEngagement levels (access, guidance, &	 Partner demographics (Name & address) # of CEnR IRB protocols that had



external funding

decision)

12 Month Employee Community Service

Data collection tool(s)	Electronic leave requests	Centralized database	Human Resources

Employee community service is reported and collected in accordance with Virginia's state policy "School Assistance and Volunteer Service Leave" known as "Community Service Leave" (CSL) at VCU.

Operationalized as

Approved community service leave. 12 month employees can use up to 16 hours in paid leave annually to volunteer at:

- Organizations & schools within or outside their communities
- Organizations must engage in meeting human, educational, environmental, or public safety needs

Supervisors must approve CSL requests before granted. Part-time 12-month faculty and part-time staff have pro-rated CLS hours.

Data collected

- # of Employees
- # of Hours



With whom are you or could you partner?

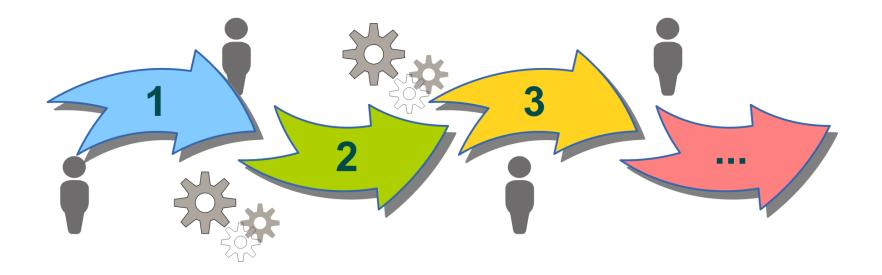
What data collection mechanisms are you or could you use?

What is working?





Student Community Service: Partners and Process





Student Community Service

Data collection tool(s)	Email requests	Centralized database	RamServe in	
			development*	

US President's Higher Education Community Service Honor Roll definition Activities designed to improve the quality of life of off-campus community residents, particularly low-income individuals

Operationalized as

Following activities are included as student community service:

- Service-learning
- Co-curricular activities
- Internships (unpaid & paid)
- AmeriCorps
- General community service

Data collected

- # of Students
- # of Hours

Data filtered by:

Service type
 (SL, internships, & general community service)

*RamServe is a mobile app that students can use to enter & track their service in real-time. Target rollout started Fall 2015.





What is RamServe?

RamServe is a mobile app where students can enter & track their community service.

Fun & Simple to Use



- Register organizations in your Service Profile
- Enter hours in real-time



- View & download your service record
- Desktop version available

Getting Started is as Easy as 1-2-3



Download App



Set Up Service Profile



Enter hours as you go!





Components

Service Profile

Volunteer Organizations

- Community-based (i.e., nonprofits, schools, etc.)
- VCU Organizations (i.e., Ramspantry)

VCU Organizations

Student orgs, academic programs

Service-Learning Courses

Enter Hours

- Hours & Date
- Org. Served
- **Need Addressed**
- Skill Provided
- Brief Description (tweet)
- Satisfaction rating
- VCU Org (if app.)
- VCU SL course (If app.)

Personal Tracking

- Set Personal Goals
- Download report
- Co-Curricular Transcript (automatic)



Community-University Partnerships

Data collection tool(s)	Unit Survey	Centralized database	Partnership Map
VCU definition	A sustained collaboration between institutions of higher education and communities for the mutually beneficial exchange, exploration, and application of knowledge, information, and resources (vcu). Partnerships must be between: A VCU employee or unit and an external organization Activity supports teaching, research, service, and/or patient care Currently active Has been active for at least 2 years		
Operational as			
Data collected	 # of partnerships & their # of units # of faculty/staff # students # of partners 	 Data filtered by Unit Partnership activity (teaching, research, service, patient care) 	 Data filtered by Geographic reach Focus area (standardized list – economic development, education, etc.)





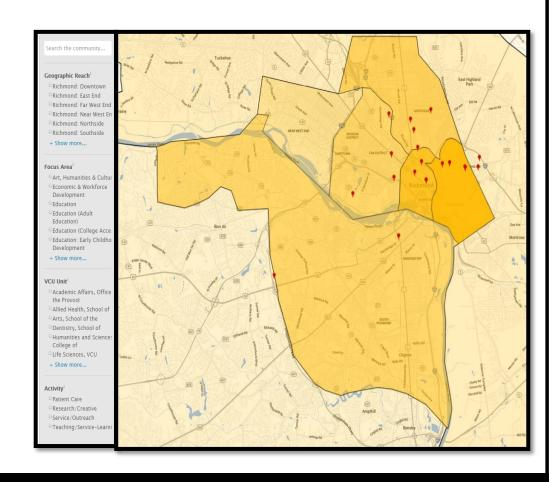
Share the Data

- Who is the audience?
- Who can help you share the data?
- What format is needed?



Partnership Map

- Connect
- Coordinate
- Collaborate
- Identify areas of opportunity





Focus Areas

Arts, Humanities & Culture

Criminal Justice & Public Safety

Early Childhood Development

Economic & Workforce Development

Education

Education: School-based (pk-12)

Education: Out-of-school Time

Education: College Access & Readiness

Education: Adult Education

Environment & Sustainability

Equity, Diversity & Inclusion

Food Access & Nutrition

Health & Wellness

Homelessness & Housing

Immigrant & Refugee Populations

Injury & Violence Prevention

Older Adults/Aging

Public Policy, Government & Nonprofit Sector

Urban Planning & Community Development

Veterans

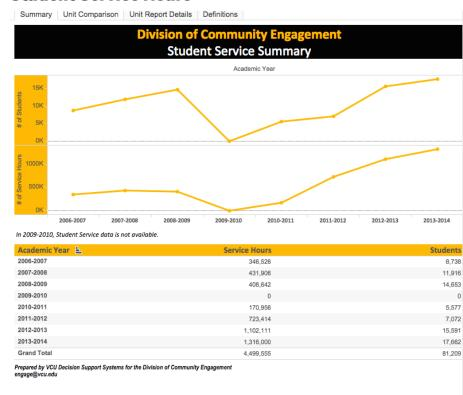


Data Dashboard

University-wide data

- Service-learning
- Student service
- CEnR

Student Service Hours





Who would be interested in the data you are collecting?

How can you use the data to inform decision-making?

How can you use the data to tell your story?





Ensure Data Quality

- Universal definitions
- Data governance structure
- Systems integration
- Communications and training
- Compliance





Incorporate Community Partner Perspective





Data Information Management Council

Council for Community Engagement

Community Engagement Data Joint Task Force

To guide & assist with the continued development of data infrastructure to track and assess impact of VCU's community engagement activities on students, faculty & staff, and community partners.



Member Roles & Responsibilities

Assistance & Guidance

To have relevant expertise to provide guidance.

Expertise can include:

- Administrative & technical knowledge about current/potential data mechanisms
- Community engagement knowledge and experience

Process Improvement

To assist in **evaluating** and improving data collection processes.

Includes, but not limited to:

- Evaluation of existing mechanisms
- Operationalization of terms
- Identify key data points
- Identify key units & existing mechanisms

Feasibility & Prioritizing

- To assist in assessing the feasibility of proposed data collection efforts
- To provide guidance in identifying and prioritizing future efforts



Lessons Learned



made with *@ Recite.com

Thanks UNC Greensboro!

is the JUICE worth the SOULEEZE?



Start with the landscape



Be clear about who, what, how and why ... before you ask for information



Incorporate multiple approaches to gathering information



Move towards impact measurement



Resources

- Holton, V. & Jettner, J.F. (2015). Measuring & Monitoring Impact of Community Engagement: A Brief Review of Existing and Planned Systematic Data Collection Mechanisms: 2015 Report. Virginia Commonwealth University, Richmond, VA. http://scholarscompass.vcu.edu/community_resources/34/
- Holton, V. & Jettner, J.F., Shaw, K. (2015). Exploring the Use of a Pilot Anchor Framework to Measure VCU's Impact on the Region. Virginia Commonwealth University, Richmond, VA.

 http://scholarscompass.vcu.edu/community_resources/28/
- Holton, V. & Jettner, J.F. (2015). *Identifying Regional Priorities and Opportunities*. Virginia Commonwealth University, Richmond, VA. http://scholarscompass.vcu.edu/community_resources/27/
- Resler, M. (2015). *To What End? How We Put Your Engagement Data to Work*. Virginia Commonwealth University, Richmond, VA. http://scholarscompass.vcu.edu/community_resources/29/
- VCU Partnership Map http://communitynetwork.vcu.edu/partnerMap
- VCU Data Dashboard (temporary) https://public.tableau.com/s/profile/vcu.decision.support.systems#!/



Questions?

Comments?

Suggestions?



Community-Engaged Scholarship

Defining

- Scholarship on CE
- Scholarship produced from CE methods/activities

To identify articles

- Library databases
- Search by VCU
- Query keywords

Keywords

"Community Engaged Research" or "CEnR"

"Community-Based Participatory Research"

or "CBPR"

"Participatory Action Research" or "PAR"

"Action Research" or "AR"

"Community Based"

"Service Learning"

"Patient Centered"

"Translational Science"

"Community Engagement"

"Civic Engagement"

