CLOUD SECURITY USING LEAST SIGNIFICANT BIT STEGNOGRAPHY

A.SIVASANAKRI¹,R.JOTHI²,Dr CHANDRASEKAR³
Assistant professor ,Department of computer Applications
Dhanalakshmi Srinivasan college of Arts and Science for women perambalur

ABSTRACT

The Cloud Computing is a dynamic term, which gives question free information rethinking office which keep the client from weights of nearby stockpiling issues. Presently a-days, distributed computing demonstrated its significance where it is being utilized by little and large associations. The significance of distributed computing is because of the different administrations gave by the cloud. One of these administrations is capacity as an administration (SaaS) which permits clients to store their information in the cloud information bases. The disadvantage of this administration is the security challenge since an outsider deals with the information. The clients need to have a sense of security to store their information in the cloud. Thus, we need for models that will upgrade the information security. The picture steganography is an approach to shield information from unapproved access. Picture steganography permits clients to hide mystery information in a cover picture.

KEYWORDS: Cloud Computing, Data Storage Security, LSB, Data hiding, Steganography, PSNR, MSE

INTRODUCTION

Steganography and cryptography are the two distinctive data concealing methods which give privacy and honesty of information Steganography strategy intends to send a message on a channel, where some other sort of data is as of now being sent The objective of steganography is to shroud messages inside other "innocuous" advanced media in a way that doesn't permit any individual to try and recognize the presence of mystery message The fundamental objective of steganography is to impart safely so as to try not to attract doubt to the transmission of a concealed information Cryptography conceals the substance of a mystery message from an unapproved individual however the substance of the message is noticeable In cryptography, the structure of a message is mixed so as to make it aimless and indiscernible way Basically, cryptography offers the capacity of communicating data between people in a manner that keeps an outsider from understanding it. The fundamental reason in cryptography is to make message idea incomprehensible, while steganography intends to shroud mystery message. Computerized pictures are brilliant transporters of concealed data. In proposed a strategy for consolidating steganography and cryptography for mystery information correspondence. In this proposed an elite JPEG steganography alongside a replacement encryption approach. The methodology utilizes the discrete cosine change (DCT) strategy which utilized in the recurrence space for concealing encoded information inside picture.

The information put away in the cloud might be regularly refreshed by the client, including addition, cancellation, alteration, affixing, recuperating, and so forth Thus, for this dynamic activity, it should be further developed innovation to keep information misfortune from the cloud information stockpiling focuses. Last yet not the least server farms are running in an at the same time, participated and in disseminated way. Each client' information is put away in various actual areas arbitrarily. Subsequently conveyed conventions for capacity rightness affirmation will significance be most accomplishing a powerful and secure cloud information stockpiling framework in the genuine word. Steganography is the way toward stowing away of a mystery information inside a conventional message and the extraction of it at its objective. Steganography makes a stride farther by concealing a scrambled message so nobody suspects than cryptography. Steganography and cryptography are two distinctive data concealing strategies, where we change the message to make it importance dark to a malignant people who block it. It depends on concealing message in unsuspected mixed media

information and is by and large utilized covertly correspondence between recognized gatherings. The method replaces unused or unimportant pieces of the computerized media with the mystery information. The idea is to install the shrouded object into an essentially bigger item so the change is imperceptible by the natural eye

PROBLEM STATEMENT

In this proposed a procedure of joining cryptography and steganography to tackle the issue of unapproved information access. Steganography additionally can be executed to cryptographic information with the goal that it expands the security of this information In this strategy initially scramble a message utilizing replacement figure technique and afterward insert the encoded message inside a JPEG picture utilizing DCT in recurrence area. A replacement figure is one in which each character in the plaintext is fill in for another character in the code text Thus the substance of the message seems inane to the outsider. Subsequently it is extremely hard to identify shrouded message in recurrence space and hence we use change like DCT in our proposed strategy. The mix of these two

strategies will improve the security of the information implanted and will fulfill the prerequisites, for example, limit, security and power for secure information transmission over an open channel Furthermore, if an aggressor were to vanquish the steganographic strategy to identify the message from the stego-object, he would even now require the cryptographic technique to decode the scrambled message The expected recipient should have the option to recuperate the inserted information effectively, with no blunders.

Steganography

Steganography is a Greek word which means hid composing. "Steganos" signifies "covered " and "graphy " signifies "expressing" . Hence, Steganography isn't just the specialty of concealing information yet in addition concealing the reality of transmission of mystery information. Steganography

shrouds the mystery information in another document so that lone the beneficiary knows the presence of message. In old time, the information was ensured by concealing it on the rear of wax, composing tables, and stomach of bunnies or on the scalp of the slaves. Yet, the present the majority of individuals send the information as text, pictures, video, and sound over the medium. To securely transmission of secret information, the interactive media objects like sound, video, pictures are utilized as a cover sources to shroud the information.

RELATED WORKS

In [1] B. Li, J. He, J. Huang, and Y. Q. Shi et al presents Steganography and steganalysis points significant in data stowing away. Steganography alludes to the innovation of concealing information into advanced media without drawing any doubt, while steganalysis is the specialty of identifying the presence of steganography. This paper gives a review on steganography and steganalysis for advanced pictures, basically covering the crucial ideas, the advancement of steganographic strategies for pictures in spatial portrayal and in JPEG design, and the improvement of the comparing steganalytic plans. Some usually utilized methodologies for improving steganographic security and upgrading steganalytic capacity are summed up and conceivable examination patterns are talked about.

In [2] A. D. Ker, P. Bas, R. B"ohme, R. Cogranne, S. Craver, T. Filler et al presents There has been a blast of scholarly writing on steganography steganalysis in the previous twenty years. With a couple of exemptions, such papers address reflections of the stowing away and discovery issues, which ostensibly have gotten disengaged from this present reality. Most distributed outcomes, including by the creators of this paper, apply "in research facility conditions" and some are intensely supported by presumptions and admonitions; huge difficulties stay unsolved to execute great steganography and steganalysis by and by. This position paper sets out a portion of the significant inquiries which have been left unanswered, just as featuring some that have just been tended to effectively, for steganography and steganalysis to be utilized in reality.

In [3] T. Pevn'y, P. Bas, and J. Fridrich et al presents a novel strategy for recognition of steganographic techniques that install in the spatial space by adding a low-adequacy autonomous stego signal, an illustration of which is LSB coordinating. To begin with, contentions accommodated demonstrating contrasts between adjoining pixels utilizing firstrequest and second-request Markov chains. Subsets of test progress likelihood grids are then utilized as highlights for a steganalyzer executed by help vector machines. The exactness of the introduced steganalyzer is assessed on LSB coordinating and four information bases. The steganalyzer accomplishes better exactness with deference than earlier workmanship and gives stable outcomes across different cover sources. Since the list of capabilities dependent on second-request Markov chain is high dimensional, we address the issue of revile of utilizing dimensionality a component calculation and show that the revile didn't happen in our examinations.

In [4] J. Fridrich and J. Kodovsk'y et al presents a novel general procedure for building steganography finders for computerized pictures. The cycle begins with collecting a rich model of the clamor segment as an association of numerous assorted submodels framed by joint disseminations of neighboring examples from quantized picture commotion residuals got utilizing direct and non-straight high-pass channels. As opposed to past methodologies, we make the model gathering a piece of the preparation cycle driven by tests drawn from the comparing cover-and stego-sources. Gathering classifiers are utilized to collect the model just as the last steganalyzer because of their low computational multifaceted nature and capacity to productively work with high-dimensional component spaces and enormous preparing sets. We exhibit the proposed structure on three steganographic calculations intended to shroud messages in pictures spoke to in the spatial space: HUGO, edgeadaptive calculation by Luo et al. [32], and optimally coded ternary ± 1 inserting. For every calculation, we apply a basic submodel-determination method to expand the location precision per model dimensionality and show how the discovery soaks with expanding intricacy of the rich model. By noticing the contrasts between how extraordinary submodels participate in location, a fascinating transaction between the installing and discovery is uncovered.

In [5] Y. Shi, P. Sutthiwan, and L. Chen et al presents It is seen that the co-event grid, one sort of textural highlights proposed by Haralick et al., has assumed a basic job in steganalysis. Then again, the information covered up in the picture surface territory has been realized hard to distinguish for quite a long time, and the cutting edge steganographic plans will in general insert information into muddled surface region where the factual demonstrating gets troublesome. In view of these perceptions, we propose to learn and use the textural highlights from the rich writing in the field of surface order for additional improvement of the advanced steganalysis. As an exhibition, a gathering of textural highlights, including the nearby paired examples, Markov areas and coteries, and Laws' covers, have been chosen to shape another arrangement of 22,153 highlights, which are utilized with the FLD-based group classifier to steganalyze the BOSSbase. A normal identification precision of 83.92% has been accomplished. It is normal that this new methodology can upgrade our capacity in steganalysis.

PROPOSED PROCESS

In this strategy, odd pixels are separated, first and last pieces of picture are extricated from pixels estimations of a picture. The conceivable blend of these two pieces are 00, 01, 10 and 11. In the event that we need to insert 0 and the mix are 01 and 10 then 0 is installed however on the off chance that the blend are 00 and 11, at that point they are made 00 or 11 by adding or deducting 1 from the most un-critical piece. On the off chance that the information bit is 0 and the blends are 01 and 10 then the information bit is inserted something else if the mixes are 00 and 11 they are made 01 and 10 by performing cycle or activity. In the event that the information cycle is 1 and the mixes are 00 and 11 then the information bit is installed something else if the blends are 01 and 10 they are made 00 and 11 by performing bitxor activity.

Least significant bit algorithm

Least critical piece (LSB) addition is a typical and basic way to deal with insert data in a picture document. In this technique the LSB of a byte is supplanted with a M's cycle. This procedure functions admirably for picture steganography. To the natural stego-picture will appear the indistinguishable from the transporter picture. For concealing data inside the pictures, the LSB (Least Significant Byte) technique is typically utilized. To a PC a picture record is essentially a document that shows various tones and powers of light on various territories of a picture. The best kind of picture documents to shroud data inside is a 24 Bit BMP (Bitmap) picture. At the point when a picture is of high caliber and goal it is simpler to shroud data inside picture. Albeit 24 Bit pictures are best for concealing data because of their size. A few people may pick 8 Bit BMP"s or potentially another picture arrangement, for example, GIF. The explanation being is that posting of enormous pictures on the web may stir doubt. The most un-huge piece for example the eighth piece is utilized to change to a touch of the mystery message. When utilizing a 24-bit picture, one can store 3 pieces in every pixel by changing a touch of every one of the red, green and blue shading segments.

ARCHITECTURE DIAGRAM

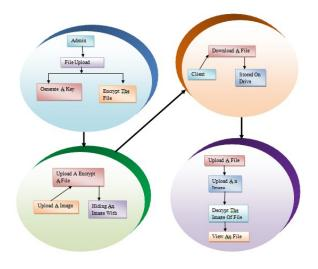


Fig Architecture diagram

PROPOSED PROCESS

- File encryption using DES
- Hiding Data
- Transferring data
- Retrieving Data
- Redundancy evaluation

Synchronization information and scrambling measure

FILE ENCRYPTION USING DES

The Data Encryption Standard is a square code, which means a cryptographic key and calculation are applied to a square of information all the while instead of the slightest bit at a time. To scramble a plaintext message, DES bunches it into 64-cycle blocks. The Data Encryption Standard was before a dominating symmetric-key calculation for the encryption of electronic information. It was exceptionally powerful in the progression of current cryptography in the scholastic world. Created in the mid 1970s at IBM and dependent on a previous plan by Horst Feistel, the calculation was submitted to the National Bureau of Standards (NBS) following the organization's challenge to propose a contender for the insurance of unclassified electronic delicate, government information The extraordinary scholarly examination the calculation got over the long haul prompted the cutting edge comprehension of square codes and their cryptanalysis.

DES is currently viewed as unreliable for some applications. This is mainly because of the 56-cycle key size being excessively little; in January, 1999, distributed.net and the Electronic Frontier Foundation teamed up to openly break a DES key in 22 hours and 15 minutes (see sequence). There are likewise some outcomes which exhibit hypothetical shortcomings in the code, despite the fact that they are infeasible to mount practically speaking. The calculation is accepted to be basically secure as Triple DES, in spite of the fact that there are hypothetical assaults. Lately, the code has been supplanted by the Advanced Encryption Standard (AES). Moreover, DES has been removed as a norm by the National Institute of Standards and Technology (once in the past the National Bureau of Standards).

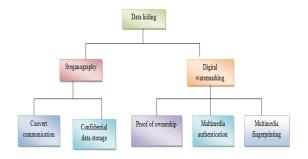


HIDING DATA

This is cycle were the information can be covered up in a wave record for this the client as to give two qualities one is the key document and the following is document information to stow away. The information is covered up in another wave document with the blend of wave record, key record and concealed

information record. These information are joined and put away in the yield wave record.

To conceal the content we need two document one is the picture and another is the content contain record which text is to be hided in that specific picture document. For that we need to make reference to the picture record alongside the right way of the document and afterward we need to specify the content record which as to be hided in that picture now the content has been hided in the picture. Information covering up is a product advancement explicitly utilized in item programming (OOP) to shroud interior article subtleties (information individuals). Information stowing away guarantees selective information admittance to class individuals and secures object respectability by forestalling unintended or expected changes. Information covering up additionally diminishes framework unpredictability for expanded heartiness by restricting interdependencies between programming parts.



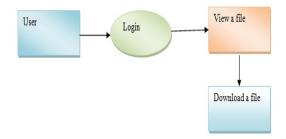
Transferring data

Pictures are the most famous cover objects for Steganography on account of enormous measure of excess pieces which are reasonable for information transmission on the Internet An illustration of a picture design that utilizes this pressure procedure is JPEG (Joint Photographic Experts Group) JPEG is the most well known picture document design on the Internet and the picture sizes are little a direct result of the pressure, hence making it the most un-dubious calculation to utilize. The JPEG design utilizes a discrete cosine change to picture content change is a generally utilized instrument for recurrence change The working strategy for Steganography is talked about as follows. To pack a picture into JPEG design, the RGB shading portrayal is first changed over to a YUV portrayal space and separate each shading plane into 8 x 8 squares of pixels In this portrayal the Y part relates to the luminance (or splendor) and the U and V segments compare to chrominance (or shading) The natural eye is more delicate to changes in the brilliance (luminance) of a pixel than to changes in its tone. Subsequently it is conceivable to eliminate a ton of shading data from a picture without losing a lot of value The truth of the matter is misused by the JPEG pressure by down testing the shading information to lessen the size of the record. The shading parts (U and V) are split in flat and vertical ways, hence diminishing the document size by a factor of 2.



RETRIEVING DATA

To recover the information we need that picture document alone. Just we need to give the picture with the full record way at that point simply notice the document name in which we need to recover the information and the record way where we need to convey the information. This is one of the more tied down approach to send an information without knowing the interlopers that whether we are sending a picture or a test so that will be no likelihood that of loss of information or taking of information. The application additionally receives the more tied down language as device to execute the application cycle. This will be more useful in the military perspective to send the information with more security than the typical encryption unscrambling. and



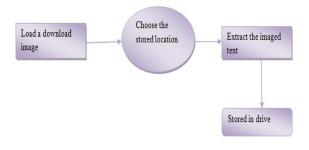
REDUNDANCY EVALUATIO

The excess of uniform quantization is assessed by the visual veiling impact and splendor affectability of human visual framework. In this part, wavelet coefficients are handled to do repetition assessment, yet not to be encoded. The computation on self-contrast impact and neighborhood concealing impact has been indicated in the all-inclusive arrangement of JPEG2000 for acknowledging nonuniform quantization. The all-inclusive piece of JPEG2000

standard is counseled to choose boundary esteems in the initial two stages. In the initial step, self-contrast covering impact is considered. In the subsequent advance, the local covering impact is abused to deal with the wavelet coefficients as the accompanying:

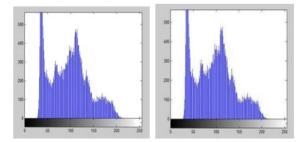
SYNCHRONIZATION INFORMATION AND SCRAMBLING MEASURE:

Synchronization data is inserted into each code block before the mystery message. The initial segment of the synchronization data is a 2-digit banner that shows whether a specific code block contains mystery message. The banner can be set to "11" or "00," that signifies "yes" or "no," individually. Just twofold zeros are to be implanted into a code block when it has too little concealing ability to hold the synchronization data. The decoder will be educated by the banner to quit any pretense of extricating from this code block. The second piece of the synchronization data is a 12-bit section that demonstrates the length of the mystery message implanted in this code block.



RESULT AND DISCUSSION

Essentially cell phone is a lot simpler to get to our online records and client inclines toward versatile applications for their work. So he has number of records their login id and passwords and there is an opportunity to fail to remember these login id and passwords, in such circumstance client can store restricted measure of data or information on cloud, by versatile utilizing Steganography, which will make sure about client information from cloud overseer. In the event that client or client is putting away their data on cloud, at that point they can undoubtedly get to information from any area with no strain of losing significant information. This application appropriate for low measures of information with less handling force and low battery use. Subsequently it builds the exhibition of the general application and the cell phone. This methodology joins and improves the trust in portable processing just as improves the proficiency of distributed computing, so client can utilize versatile applications with safer route with no strain of information harm.



PSNR between image (1) and image (2) = +43.01

MSE between image (1) and image (2) = 0.0075

CONCLUSION

The created stenographic instrument is utilized to scramble and unscramble the picture. In this venture, security to private information is accomplished through various levels with the blend of both cryptographic and stenographic systems. During the time spent installing data into the cover picture, an effective edge technique is utilized. A touch of data is embedded into a pixel in particular if the pixel fulfills limit worth and position imperative. The implanting picture can be of any arrangement (jpeg, pjg, gif, png). The produced stegno-picture is in .png design on the grounds that the picture nature of this organization is sensible with the record size. All the activities are finished with easy to understand interface. Any client, either a sender or a beneficiary can work the device with no essential information just by clicking a couple of catches.

REFERENCES

[1] Z. Liu, L. Xu, C. Lin, J. Dai, and S. Liu, "Image encryption scheme by using iterative random phase encoding in gyrator transform domains," Optics and Lasers in Engineering, vol. 49, no. 4, pp. 542–546, 2011.

[2] G. Zhang and Q. Liu, "A novel image encryption method based on total shuffling scheme," Optics Communications, vol. 284, no. 12, pp. 2775 – 2780, 2011.

- [3] J. Fridrich, "Symmetric ciphers based on two-dimensional chaotic maps," Int. J. Bifurcat. and Chaos, vol. 8, no. 6, pp. 1259–1284, 1998.
- [4] Shabir A. Parah, Javaid A. Sheikh, Abdul M. Hafiz and G.M. Bhat, "Data hiding in scrambled images: A new double layer security data hiding technique," Computers and Electrical Engineering, vol. 40, pp. 70-82, 2014.
- [5] Bala Krishnan Raghupathy, N. Rajesh Kumar and N.R. Raajan., "An Enhanced Bishop Tour Scheme for Information Hiding". International Journal of Applied Engineering Research, Volume 9, Number 1(2014) pp: 145-151.
- [6] D. Narasimhan et al., "An Improved Dual Enciphering Intrigue for Banking Process using Adaptive Huffmann Coding", IEEE International

- Conference on Electrical, Computer and Communication Technologies (ICECCT), 2015,doi: 10.1109/ICECCT.2015.7226094.
- [7] Y. Wu, S.S. Agaian, J.P. Noonan, "Sudoku Associated Two Dimensional Bijections for Image Scrambling," arXiv:1207.5856, 2012.
- [8] Guosheng Gu and Jie Ling, "A fast image encryption method by using chaotic 3D cat maps," Optik, vol.125, pp. 4700-4705, 2014.
- [9] G. Manikandan, M. Kamarasan and N.Sairam, "A New Approach for Secure Data Transfer based on Wavelet Transform", International Journal of Network Security, vol. 15,no. 1,pp. 88-94, Jan 2013.
- [10] R. Zunino, "Fractal circuit layout for spatial de correlation of images," Electronics Letters, vol. 34, no. 20, pp. 1929–1930, 1998.