# A systematic review investigating the use of microbiology outcome measures in randomized controlled trials evaluating antimicrobial stewardship interventions published between 2011 and 2021

Tin Man Mandy Lau 10 1\*, Rhian Daniel2, Kathryn Hughes3, Mandy Wootton4, Kerry Hood1 and David Gillespie1

<sup>1</sup>Centre for Trials Research, Cardiff University, Cardiff, UK; <sup>2</sup>Division of Population Medicine, Cardiff University, Cardiff, UK; <sup>3</sup>PRIME Centre Wales, Division of Population Medicine, Cardiff University, Cardiff, UK; <sup>4</sup>Specialist Antimicrobial Chemotherapy Unit, Public Health Wales, University Hospital of Wales, Cardiff, UK

\*Corresponding author. E-mail: lautm@cardiff.ac.uk

Received 4 October 2021; accepted 21 January 2022

**Introduction:** Antimicrobial stewardship interventions (ASIs) aim to reduce the emergence of antimicrobial resistance. We sought to systematically evaluate how microbiological outcomes have been handled and analysed in randomized controlled trials (RCTs) evaluating ASIs.

**Methods:** We searched PubMed and Embase from 2011–21. Studies were selected if they were RCTs evaluating ASIs. A narrative synthesis approach was taken, identifying whether the study reported any microbiological data (bacterial genus/species; bacterial colony counts; prevalence of bacterial, microbiologically defined infections; and antibiotic susceptibility, measured pre-randomization or post-randomization in one arm only) or outcomes (post-randomization data compared between arms). Studies with or without microbiological data/outcomes were summarized in terms of study characteristics, methods of reporting and analysis of these outcomes.

**Results:** We identified 117 studies, with 34 (29.1%) collecting microbiological data and 18 (15.4%) reporting microbiological outcomes. Most studies with microbiological outcomes were conducted in secondary care (12/18, 66.7%) and targeted adult populations (14/18, 77.8%), and the intervention involved biomarker-guided rapid diagnostic testing (7/18, 38.9%). The overall quality of reporting and analysing microbiological outcomes was low and inconsistent. The selected study population in analyses and methods of handling missing data were unclear.

**Conclusions:** This review demonstrates that the quality of handling and reporting microbiological outcomes in RCTs of ASIs was low. The lack of consistency and clarity made it difficult to compare the findings across studies, limiting policy- and clinical decision-making. Therefore, there is a clear need for the development of guidance for handling microbiological outcomes in RCTs and adopting appropriate methods to evaluate these data carefully.

#### Introduction

Antimicrobial resistance (AMR) is considered to be one of the major global public health threats of the 21st century. The emergence of AMR has led to approximately 700000 deaths per year, treatment failures, serious illnesses, increases in healthcare costs, higher costs in second- or third-line drugs and difficult-to-control common infections in hospital. AMR occurs naturally, but the emergence and spread of new resistance mechanisms may have been greatly accelerated by the overuse and misuse of antimicrobials in primary and secondary care settings as well as in agriculture. Although global actions have previously

been taken to reduce the use of antibiotics and combat the emergence and spread of AMR,<sup>7-11</sup> AMR has remained high and the global antibiotic consumption has increased substantially.<sup>12</sup> Assuming no policy changes, global antibiotic consumption is projected to have a further 200% increase by 2030.<sup>12</sup> In the UK, antimicrobials in human medicine are one of the main drivers of AMR, with an estimated 8.8% to 23.0% of antibiotic prescriptions issued by general practices classified as inappropriate.<sup>13</sup>

The first use of the term 'antimicrobial stewardship' was published by McGowan and Gerding in 1996. <sup>14</sup> This article highlighted the issues of increasing AMR and the urgent need to determine the impact of antimicrobial use. This article suggested

'antimicrobial-use stewardship' to determine the best methods to prevent and control AMR. Nowadays, antimicrobial stewardship interventions (ASIs) primarily measure the appropriate and judicious use of antimicrobials; other aims include to optimize clinical outcomes for the patient, to reduce adverse effects and to reduce the cost. <sup>7,14–16</sup> Some researchers have suggested that AMR should not be the primary goal of stewardship. <sup>15</sup> However, the primary reason why ASIs are necessary is to control the growth of AMR. <sup>16,17</sup> Although some observational studies suggested that the reduction of antimicrobial use should lead to a reduction in AMR, there are no prospective high-quality randomized controlled trial (RCT) studies demonstrating that ASIs can reduce AMR. <sup>16</sup> The evidence in this field remains sparse, and therefore being able to accurately and reliably report on AMR is important. <sup>16,18,19</sup>

Measuring AMR involves the collection, processing and analysis of microbiological data. These data are complex and high dimensional;<sup>20</sup> each sample could contain multiple organisms, each having a different level of resistance to antibiotics. Common microbiological outcomes include the prevalence of certain pathogenic organisms at the sample site, bacterial load, number of different organisms found, organisms resistant to one or more different classes of antimicrobial (MDR) and the presence of specific AMR mechanisms (e.g. carbapenemase producers).<sup>21</sup> However, the creation of composite microbiological outcome measures may not be reliable to measure the intervention impact or provide meaningful understanding, as the event rates are often low and no standardized definitions of terms such as MDR exist.<sup>15,22</sup>

Methods of analysing microbiological outcomes in RCTs are varied and depend on the collected data and the estimand of interest. An estimand is a precise description of the treatment effect to be estimated that reflects the clinical question posed by a given clinical trial objective. Sa such, a carefully defined estimand should influence decision-making around study design, data collection and statistical modelling approaches (including selecting the correct study population and handling of missing data) to ensure that the study results are both interpretable and clinically meaningful. However, it is unclear which methods are appropriate for analysing the microbiological outcomes in ASIs of RCTs, and appropriate for assessing both the organism growth and account for changes in recovery due to organism growth.

To the best of our knowledge, no systematic review has studied how microbiological outcomes are handled and analysed in ASIs. The aim of this study was to systematically review and synthesize RCTs evaluating ASIs to investigate how these complex multivariate data have been used and analysed.

#### Methods

#### Protocol and registration

The review protocol was registered on the PROSPERO database (CRD42021226585).

#### Search strategy

We aimed to include all RCTs of ASIs published in the past 10 years. The databases used to identify the studies were PubMed and Embase. Studies were included if they were published between 1 February 2011

and 1 February 2021. The full search terms for PubMed and Embase are available in Tables S1 and S2 (available as Supplementary data at JAC-AMR Online). The searches were limited to published studies of ASI using an RCT design, written in the English language and involving human subjects. Studies were excluded if they were focused on HIV, were not RCTs or were narrative or systematic reviews.

#### **Definitions**

ASIs were interventions that aimed to reduce inappropriate antibiotic use and limit the spread of AMR. Interventions were defined as ASI if they included a component that aimed to improve antibiotic prescribing or reduce AMR (e.g. changing professional behaviour in antibiotic prescribing, effective or appropriate treatment, decision support tool, reduced duration).

Information was recorded on whether microbiological outcomes or other microbiological data were collected or used in the study. Data considered as microbiological data or outcomes included bacterial genus/species; bacterial colony counts; the prevalence of bacterial, microbiologically defined infections; and antibiotic susceptibility (e.g. MIC). A microbiological outcome was defined as any microbiological data collected post-randomization where a between trial group comparison of some summary of these data was planned. Other microbiological data were defined as auxiliary microbiological data (e.g. data collected prerandomization only or post-randomization in one arm only and therefore precluding a comparison of trial groups). The microbiological data included both microbiological outcome and auxiliary microbiological data.

The economic status of a study's contributing countries was categorized as low, lower-middle, upper-middle and high income, according to the World Bank classifications in 2020. Information on whether the study was conducted in primary, community or secondary care settings was collected. The study was classified as being conducted in primary care if implemented in general practices, pharmacies or dental practices; conducted in a community setting if implemented in university lectures, schools, community pharmacies, children's day care services or playgroups; and conducted in secondary care if implemented in hospital clinics, ICUs or hospital wards. Due to the small number of studies in community settings, these were combined with primary care in the analysis.

Information on the infection or disease targeted by the study was also collected. These were categorized as abdominal infection, bacteraemia, respiratory illness or infection, sepsis, urinary tract infections (UTIs), no specific infection or diseases targeted, and others. Categorizations for the infection or disease were reviewed by two reviewers (T.M.M.L. and D.G.). Infections or diseases included in each category can be found in Table S3.

Studies were categorized according to the intervention types. Categorizations included audit and feedback, clinical decision support, delayed prescribing, education, optimal dosing, rapid diagnostic testing (i.e. microbiological rapid diagnostic testing and biomarker-guided rapid diagnostic testing), guideline implementation, restrictive and others. <sup>18,27</sup> Studies were double counted if the intervention was a multimodal or bundle intervention.

#### Pilot data extraction

Before performing the full review, a data extraction form was developed and tested through a pilot data extraction. The pilot extraction form was tested by all co-authors (D.G., R.D., K.H., M.W. and K.H.) on the first 100 articles extracted from PubMed and Embase databases. Additional suggestions and amendments to the search teams were made.

#### Study selection and data extraction

The primary reviewer (T.M.M.L.) screened titles and abstracts identified by the search and applied the inclusion criteria. Articles were excluded in the

Systematic review JAR

following order: (i) duplication; (ii) systematic review or meta-analysis; (iii) HIV focused; (iv) no abstract or conference abstract; (v) non-RCT design; and (vi) not ASI. For possibly relevant articles, the full article was obtained and carried forward to a full-text screening phase. Articles that met all inclusion criteria were progressed to the data extraction stage. The quality of included studies was appraised using the Cochrane risk of bias tool. <sup>28</sup> For completeness, we attempted to include subsequent analytic papers and published study protocols from the included studies using the method of forward (find all articles that cite back to a specific article) and backward (find all the cited references in a single article) citation searching using Google Scholar and Web of Science. A random 10% of the final included studies were assessed by an independent reviewer (D.G.). Disagreements were resolved at a meeting between reviewers.

Data extraction included study title, author, year of publication, location of the study, economic status, setting (primary/community setting or secondary care setting), study design (individual RCT or cluster RCT), study population, infection(s) being targeted, description of the intervention and sample size. To assess the use of microbiological outcome(s), we extracted data on the type of samples that were collected; timepoint(s) at which the samples were collected; number of samples available; laboratory methods used to analyse the samples; and statistical methods used to analyse the output from the laboratory analysis. To assess whether a microbiological outcome was mentioned in the study protocol as part of the research objective, we collected data from the published study protocol, protocol provided as supplementary material or summary protocol using the provided Clinical Trials Registration (CTR) number where appropriate.

#### Synthesis

Due to the nature of the research questions, a statistical meta-analysis was not suitable. A narrative synthesis guided by the methods described by Popay et al. 12 was used. This guide includes topics on developing a theoretical model and a preliminary synthesis for a narrative review, exploring the relationships in the data, and assessing the robustness of the synthesis product with the authorship team. As one component of this approach, the included studies were first divided into those that collected and did not collect microbiological data, with the former further divided based on whether or not the microbiological data included microbiological outcomes. Of the studies with microbiological outcomes, the studies were summarized in the following themes: (i) study design and setting; (ii) sample type; (iii) sample collections; (iv) type of microbiological outcomes; (v) laboratory work and definitions; (vi) the use of microbiological measures as the primary study outcome; and (vii) methods of statistical analysis.

#### Results

#### Characteristics of included ASIs

Our search strategy identified 8540 articles through PubMed and Embase, and an additional 22 articles were identified through reference list searches. After title and abstract screening, 233 articles were selected for full-text screening. Of those 233 articles, 97 were excluded and 136 articles (from 117 studies) were determined to meet the study content inclusion criteria. Thirty-three subsequent analytical articles were identified through forward and backward citation searching. A total of 169 articles concerning 117 studies were therefore included in the systematic review (Figure 1). Study characteristics and type of interventions of the final 117 studies can be found in Table S4.

Of the included studies, 34 (34/117, 29.1%) collected microbiological data and the remaining 83 studies (83/117, 70.9%) did not. The majority of the included studies targeted adults

only (85/117, 72.6%), were conducted in Europe (61/117, 52.1%), were conducted in high-income countries (89/117, 76.1%) and targeted respiratory illness or infections (60/117, 51.3%). For studies with microbiological data, the majority of studies were individual RCTs (30/34, 88.2%), were conducted in a secondary care setting (27/34, 79.4%) and targeted specific infections or diseases (31/34, 91.2%). In studies without microbiological data, the majority of studies were conducted in a primary or community setting (52/83, 62.7%), targeted respiratory illness or infection (48/83, 57.8%) and had more than two-thirds of the studies conducted across multiple centres (61/83, 73.5%). Fifty-one studies were multimodal interventions (51/117, 43.6%). The most common types of intervention in studies with microbiological data included biomarkerguided rapid diagnostic testing (12/34, 35.3%), clinical decision support (11/34, 32.4%) and optimal dosing (6/34, 17.6%) (Figure 2). Among the included studies without microbiological data, the intervention frequently included education (40/83, 48.2%), audit and feedback (26/83, 31.3%) and clinical decision support (24/83, 28.9%). Published study protocols were found for 4 (4/34, 11.8%) of the studies with microbiological data and 21 (21/83, 25.3%) of the studies without microbiological data. For the remaining 93 studies, summary protocols were identified for 37 studies using the provided CTR number (https://clinicaltrials. gov/) (13/34 (38.2%) of the studies with microbiological data and 24/84 (28.6%) of the studies without microbiological data) (Table 1). There was no obvious link between the publication year and whether the study protocol detail was found (Figure S1).

The risk of bias for the majority of the included studies was assessed to be 'some' or 'high'. Specifically, 66 studies (66/117, 56.4%) were classified as having a high risk of bias, 40 studies (40/117, 34.2%) were classified as having some risk of bias, and the remaining 11 studies (11/117, 9.4%) were classified as having a low risk of bias. The reasons for studies being classified as having high/some risk of bias included non-blinded study designs (randomization, personnel and outcome assessors), not reporting on the technique that used to implement the random allocation sequence, and some information not being provided to assess the bias (e.g. reasons for drop-out and other missing data).

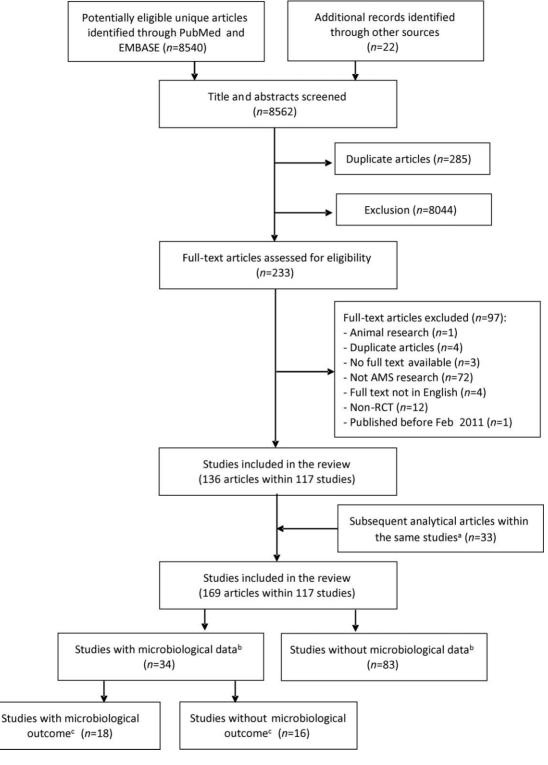
#### ASIs with microbiological data

Among the 34 studies with microbiological data, the most common sample types collected were from blood (12/34, 35.2%), respiratory samples (10/34, 29.4%) and urine (8/34, 23.5%). The most common microbiological data collected were detection of microorganisms at baseline (21/34, 61.8%), prevalence of microbiologically defined infection (6/34, 17.6%). The study characteristics between studies with and without microbiological outcomes are outlined in Table S5. Microbiological data extracted for studies without collected microbiological outcomes are outlined in Table S6.

#### ASIs with microbiological outcome

Study design and setting

Of the 34 studies that collected microbiological data, 18 studies reported microbiological outcome measures (18/34, 52.9% of those with microbiological data, and 18/117, 15.4% of the total included studies). The majority of the studies were



**Figure 1.** Inclusion and exclusion of studies in the systematic literature review. <sup>a</sup>Included secondary analytical papers from the 117 studies. <sup>b</sup>Microbiological data collected at any point during the studies. <sup>c</sup>Microbiological outcome collected post-randomization with comparisons made between trial groups.



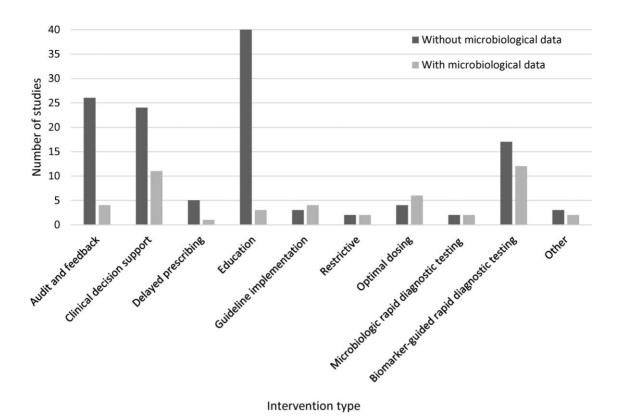


Figure 2. Number of included studies by intervention type and with or without microbiological data.

individual RCTs (14/18, 77.8%) with multiple centres involved (16/18, 88.9%), were conducted in a secondary care setting (12/18, 66.7%), were conducted in high-income countries (15/18, 83.3%), targeted adult populations (14/18, 82.4%), targeted a specific infection or diseases (17/18, 94.4%) and involved biomarker-guided rapid diagnostic testing (7/18, 38.9%). Half of the primary papers pertaining to studies that collected microbiological outcome were published between 2018 and 2021 (Figure 3).

#### Sample type

Of the 18 studies with microbiological outcomes, 10 studies ascertained the outcomes from the collected samples and the remaining 8 (8/18, 44.4%) ascertained the outcomes from hospital records, routine microbiological testing, national databases or care home records.

Of those studies with collected samples, five studies (5/10, 50.0%) collected samples from urine, four (4/10, 40.0%) from blood, four (4/10, 40.0%) from respiratory samples and two (2/10, 20.0%) from stool.

#### Sample collections

Of those 10 studies with collected samples, 6 studies (6/10, 60.0%) collected samples at fixed timepoints, 3 studies (3/10, 30.0%) collected samples when an infection developed and 1 study (1/10, 10.0%) included all samples collected during a prespecified time window (e.g. between Days 8 and 45). Four studies

(4/10, 40.0%) mentioned the number of samples obtained at each timepoint, and six studies (6/10, 60.0%) stated the number of samples included in the analyses. Of those studies that reported missing samples, the proportion of missing samples varied between timepoints and type of sample, ranging from 0% to 56%. Only one study detailed the reason for missing samples (insufficient for analysis and therefore not processed in the laboratory). One study compared the sample collections at each timepoint between trial arms, and one study mentioned there were no important measured differences between participants with and without the microbiological outcome. However, no study compared the demographics of the participants with and without a sample collected or detailed the reasons for missing samples (e.g. patient refused, withdrew consent, or study error).

For the remaining eight studies where the microbiological outcomes were extracted, data were extracted from the hospital records, routine microbiological testing during hospitalization, national databases or care home records. The data sources were unclearly described in some studies. The denominators of these microbiological outcomes were based on all randomized participants, and therefore it was unclear whether these data were available for all recruited participants and, if not, the proportion of participants with samples available.

#### Types of microbiological outcome

The microbiological outcomes evaluated in ASIs were varied. The most common outcomes were the presence of microbiologically defined infections (13/18, 72.2%) such as *Clostridioides difficile* 

**Table 1.** Characteristics of included ASIs by whether microbiological data were collected

Study characteristics	Without microbiological data (N=83), n (%)	With microbiological data (N=34), n (%)
Setting		
Primary/community	52 (62.7)	7 (20.6)
Secondary	31 (37.3)	27 (79.4)
Centre	51 (57.5)	27 (75.4)
Single centre	22 (26.5)	13 (38.2)
Multicentre	61 (73.5)	21 (61.8)
Randomization	01 (73.3)	21 (01.0)
Individual	44 (53.0)	30 (88.2)
Cluster	39 (47.0)	4 (11.8)
Targeted population	33 (47.0)	4 (11.0)
Adults only (>18 years)	57 (68.7)	28 (82.4)
Children only (<18 years)	18 (21.7)	2 (5.9)
Both	4 (4.8)	3 (8.8)
Unknown	4 (4.8)	1 (2.9)
Country	4 (4.8)	1 (2.3)
	4 (4.8)	3 (8.8)
Multicounty	79 (95.3)	29 (85.3)
Single country Europe	79 (93.3) 42 (50.6)	19 (55.9)
North America	12 (14.5)	6 (17.6)
South America	3 (3.6)	1 (2.9)
Asia	19 (22.9)	4 (11.8)
Eastern Africa		
Australia	1 (1.2)	0 (0.0)
Economic status	2 (2.4)	1 (2.9)
	61 (73.5)	28 (82.4)
High Upper middle	15 (18.1)	5 (14.7)
Lower middle	4 (4.8)	1 (2.9)
Low	1 (1.2)	0 (0.0)
Mixture of economic status <sup>a</sup>	2 (2.4)	0 (0.0)
Specific infection or diseases targeted <sup>b</sup>	2 (2.4)	0 (0.0)
No specific infection or diseases targeted	20 (23.8)	3 (8.8)
Abdominal infection	0 (0.0)	3 (8.8)
Bacteraemia	0 (0.0)	2 (5.9)
Respiratory illness or infection	48 (57.8)	
		12 (35.3) 3 (8.8)
Sepsis UTIs	2 (2.4)	
Other	6 (7.2) 8 (9.6)	4 (11.8) 10 (29.4)
ASIs <sup>c</sup>	8 (9.0)	10 (29.4)
Audit and feedback	26 (21 2)	/. /11 0\
Clinical decision support	26 (31.3)	4 (11.8)
Delayed prescribing	24 (28.9)	11 (32.4)
Education	5 (6.0) 40 (48.2)	1 (2.9) 3 (8.8)
Guideline implementation		
·	3 (3.6)	4 (11.8)
Optimal dosing Biomarker-quided rapid diagnostic testing	4 (4.8) 17 (20.5)	6 (17.6) 12 (35.3)
, , ,		
Microbiological rapid diagnostic testing Restrictive	2 (2.4)	2 (5.9)
Restrictive Other	2 (2.4)	2 (5.9)
	3 (3.6)	2 (5.9)
Study protocol	21 /25 2)	/ (11.0)
With published study protocol	21 (25.3)	4 (11.8)
Without published study protocol	62 (74.7)	30 (88.2)
Unable to identify	32 (38.6)	12 (35.3)

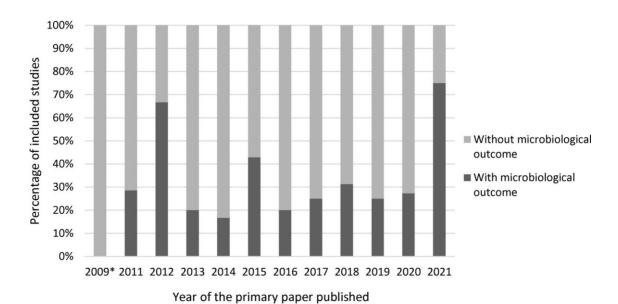
Continued

Table 1. Continued

Study characteristics	Without microbiological data (N=83), n (%)	With microbiological data (N=34), n (%)
Attached as supplementary material	6 (7.2)	5 (14.7)
Summary protocol using the CTR number	24 (28.9)	13 (38.2)
Year of the primary paper published	21 (20.3)	13 (36.2)
2009 <sup>d</sup>	2 (2.4)	0 (0.0)
2011	5 (6.0)	2 (5.9)
2012	1 (1.2)	2 (5.9)
2013	12 (14.5)	3 (8.8)
2014	5 (6.0)	1 (2.9)
2015	8 (9.6)	6 (17.6)
2016	12 (14.5)	3 (8.8)
2017	9 (10.8)	3 (8.8)
2018	11 (13.3)	5 (14.7)
2019	9 (10.8)	3 (8.8)
2020	8 (9.6)	3 (8.8)
2021	1 (1.2)	3 (8.8)
Microbiological outcome		
No	83 (100.0)	16 (47.1)
Yes	0 (0.0)	18 (52.9)

<sup>&</sup>lt;sup>a</sup>Two studies were conducted in multiple countries from different economic strata (one study conducted in lower-middle, upper-middle and high countries; one study conducted in lower-middle and upper-middle countries).

<sup>&</sup>lt;sup>d</sup>We have included two secondary analytic papers that were published between 2011 and 2021, but the primary trial paper was published in 2009.



**Figure 3.** Percentage of the included studies with microbiological outcome by year of the primary paper published. \*We have included two secondary analytic papers that were published between 2011 and 2021, where the primary trial paper was published in 2009.

<sup>&</sup>lt;sup>b</sup>Two studies (one study without and one study with microbiological data) targeted multiple infections, one study targeted UTI, abdominal-biliary infection, pneumonia and non-purulent cellulitis, and one study targeted acute respiratory infection and UTI. These two studies were double coded in the relative categories.

<sup>&</sup>lt;sup>c</sup>Fifty-one studies were multimodal interventions (36 studies without and 15 studies with microbiological data). These 51 studies were double coded in the relative categories.

year	
þ	
2. Summary of the 18 ASI studies with microbiological outcomes arranged by year	
outcomes	
logical	
9.	
8 ASI studies with microl	
with	
ndies	
SI stu	
Ä	
18	
f the	
0	
summary of the 1	
. •	
<b>Table 2.</b> Su	
ă	
₽	

Ref.	Setting	ASI type	Infection	lype of sample and collection timepoints/ Data extracted from	Micro-data at baseline	rollero-outcomes (% of randomized participants included in the analysis)	Reason for missing data	Analytic approaches
30 st	Secondary	ASI studies with a sample collected  Secondary Guideline implementation, biomarker-guided rapid diagnostic testing	Sepsis	Stool sample at baseline and Days 7, 28 and 180	1. Microbiological documentation (Escherichia documentation (Escherichia coli, Klebsiella pneumoniae, Pseudomonas aeruginosa, Streptococcus pneumoniae, Haemophilus influenzae, Staphylococcus aureus, C. difficile)  2. MDR pathogen (XDR, pandrugresistant)	Infection-associated adverse events until Day 180° (96.2%)     New infection by MDRO until Day 180 (96.2%)     New infection by C. difficile until Day 180 (96.2%)     Mortality associated with baseline infection by MDRO (96.2%)     Faecal colonization by Days 7, 28 and 180 (CDI and MDRO) (96.2%)	All analyses excluded 10 participants who withdrew consent and requested data removal	Cox PH regression and logistic regressions
44	Primary	Biomarker-guided rapid diagnostic testing	Respiratory illness or infection	Sputum sample/throat swab at baseline and Week 4	Sputum analyses included colour, bacteria and antibiotic resistance	Percentage of tested antibiotics to which at least one cultured, potentially pathogenic bacterial species (from sputum) was resistant (18.7%)     Percentage of total bacteria load from throat swabs that grew on the antibiotic selective plate (82.2%)	Sample data not available at Week 4	Logistic regression
#	Primary	Microbiological rapid diagnostic testing	E <sub>0</sub>	Urine and stool samples at baseline and 2 weeks	Microbiologically confirmed UTI and UTI with causative organisms resistant to any first-line antibiotic (NIT, TMP or fosfomycin)	1. Concordant antibiotic usage (microbiologically confirmed UT1+ antibiotic use + susceptibility to antibiotic) <sup>a</sup> (76%) 2. Microbiologically confirmed UT1 at 2 weeks (68.5%) 3. Antibiotic resistance in urine and stool organisms at 2 weeks [CIP, third-generation cephalosporins (caused by ESBLs), gentamicin, carbapenems] (varied by each antibiotic) 4. Recurrence of UTI within 3 months (unknown)	Urine, stool sample or the study-diary data not collected	Logistic regression

45

ı	pa
	tinu
	Con
1	

i-

Downloaded from https://academic.oup.com/jacamr/article/4/1/dlac013/6535984 by guest on 11 March 2022

Logistic regression	Logistic regression	Logistic regression	$\chi^2$ test for association in a 2 × 2 table
Analysis 2, 3, 4 and 5 excluded those without samples. Analysis 6 was based on those who underwent reoperation or additional drainage. Analysis 7 excluded those who left the hospital on the day of death. Reason unknown for analysis 8	Consent withdrawn, did not fulfil inclusion criteria, other reasons, and missing the reference microbiological data	No urine test on Day 5	N/A
1. Microbiological failure between Day 8 and Day 45 (100%) 2. The emergence of MDR bacteria in surveillance samples (89.4%) 3. The emergence of MDR bacteria in clinical samples (89.8%) 4. The emergence of MDR bacteria in surveillance samples and clinical samples and clinical samples of patients with fungi detected (90.3%) 5. Number of patients with fungi detected (90.3%) 6. Number of superinfections (13.3%) 7. Number of superinfections (30.5%) 8. Bacteraemia between Day 8 and Day 45 (94.8%)	Appropriate antibiotic treatment on the day after consultation (significant growth of uropathogens (UTI) in urine culture) <sup>a</sup> (90.7%)     The microbiological cure rate (no significant growth in the control urine sample after 14 days) (unknown)	Antimicrobial activity in urine samples on Days 3, 4 or 5 (bacterial assay to detect antibiotics in the urine) (82,4%)	1. Surgical-site infection or recurrent intra-abdominal infection with a resistant pathogen <sup>a</sup> (100%) 2. CDI (100%) 3. Extra-abdominal infection with a resistant pathogen (100%)
1. Most frequently isolated pathogens from surgical samples (Enterobacteriaceae, enterococi, anaerobes) 2. Most frequently isolated MDR pathogens from surgical samples (ESBL-producing Enterobacteriaceae, AmpC-hyperproducing Enterobacteriaceae) 3. A list of MDR bacteria cultured from surveillance samples or/ and clinical samples 4. The emergence of fungi	Reference culture and susceptibility test [significant growth of uropathogens (UTI), resistance to TMP, sulfamethoxazole, NIT and mecillinam (pivmecillinam)]	ON	Culture detection (E. coli, Streptococcus species, Bacteroides species, Enterococcus species, albicans)
Blood, pus or fluid collected from reoperation, or percutaneous drainage, surgical (reoperation or percutaneous drainage) and surveillance samples between 8 and 45 days	Urine sample at baseline and Day 14	Urine sample at Days 3, 4 or 5	Cultures from the abdomen, surgical samples, blood or fluid at baseline, and initial and subsequent infections
Abdominal infection	E <sub>0</sub>	Respiratory illness or infection	Abdominal infection
Optimal dosing	Microbiological rapid diagnostic testing	Biomarker-guided rapid diagnostic testing	Optimal dosing
Secondary	Primary	Primary	Secondary

33

34

Reason for missing Analytic approaches	Analysis 1 excluded hoisson regression those with baseline model, Cox only. Analysis 2, 3 proportional and 4 excluded those with one visit and and colonized with non-parametric mRSA, VAN-resistant creprococci and CIP- test unspecified) or CAZ-resistant Gram-negative bacilli at baseline, respectively. Analysis 5 based on positive sample/ number of samples collected. Reason unknown for analysis 6	Reason unknown Logistic regression	Analysis based on the Student's t-tests, number of samples Mann-Whitney collected U-tests and 2×2
Micro-outcomes (% of randomized participants R included in the analysis)	1. MDRO (all MDRO, MRSA, And VAN-resistant enterococci, t CAZ-resistant Gram-negative bacilli, CIP-resistant Gram-negative bacilli) overall and by all indwelling devices, urinary catheters, feeding tubes <sup>a</sup> (76.3%)  2. New MRSA acquisition (26.3%)  3. New VAN-resistant enterococci acquisition (11.5%)  4. First new CIP-resistant or CAZ-resistant Gram-negative bacilli acquisition (11.8%)  5. Number of MDRO-positive samples (unknown)  6. Mean number of MDRO isolated from each anatomic site (unknown)	1. Patient with infections (86.8%) 2. With wound infection (97.6%) 3. With pneumonia (97.6%) 4. With sepsis, multiple organ dysfunction syndrome (95.1%) 5. With urinary infections (95.1%)	Mean time to appropriate And antimicrobials     microbiologically verified of
Micro-data at baseline	92	9	92
Type of sample and collection timepoints/	Surveillance samples (nares, oropharynx, enteral feeding tube insertion site, suprapublic catheter site, groin, perianal area and wounds) at baseline and Day 15, and then monthly for up to 1 year	Sputum, blood and urine samples for culture were performed routinely for microbiological examinations on the patients when infection, bacteriemia or sepsis was suspected	Blood, urine, airway and intra-abdominal samples at baseline, three times per week
Infection	Bacteraemia	Other	Other
ASI type	Educational	Clinical decision support, biomarker-guided rapid diagnostic testing	Clinical decision support, biomarker-guided rapid diagnostic
Ref. Setting	Primary	47 Secondary	48 Secondary

Table 2. Continued

Continued		

Downloaded from https://academic.oup.com/jacamr/article/4/1/dlac013/6535984 by guest on 11 March 2022

:	Logistic regression	Poisson, linear and logistic regression	Poisson regression	$2 \times 2 \chi^2$ or Fisher's exact test	$2 \times 2 \chi^2$ test
		Unclear			
:	Ψ Σ <u>.</u>		N/A	N/A	(r
-	1. CU1 within 180 days (100%) 2. New MDRO within 180 days (100%)	Number of pathogens (100%)     Number of antibiotic-resistant pathogens to hospital discharge, death or 56 days (94.3%)     Presence of CDI and MRSA infection up to hospital discharge, death or 56 days (94.3%)	Rate of CDI (100%)	1. All-cause mortality: included relapse of the bacteraemia, local suppurative complications, and readmission or extended hospital stay <sup>a</sup> (100%) 2. Relapse of bacteraemia (100%) 3. New clinically or microbiologically documented infection (100%) 4. Resistance development (100%) 5. CDI (adverse events) (100%)	Favourable microbiological response (absence of the original baseline pathogen) (100%)
d from elsewhere	Number of participants with MDRO, UTI, community-acquired pneumonia, cellulitis and pneumonia	9	Rate of CDI	Bacteria type (E. coli, K. pneumoniae, other Enterobacteriaceae, Acinetobacter spp., P. aeruginosa, other) and MDR Gram-negative bacteraemia	Gram-negative bacteria (E. coli, K. pneumoniae, Acinetobacter baumannii, carbapenem- resistant strains, P. aeruginosa, carbapenem-resistant strains, ESBL-producing strains) and Gram-positive bacteria (Enterococcus spp., S. aureus)
ASI studies without samples collected and with the microbiological outcome extracted from elsewhere	Hospital data at pre-randomization and any time during inpatient stay	Routine microbiology testing during inpatient stay	CDI was defined according to each facility's (nursing home) established protocol	Microbiological documentation during inpatient stay and supplemented by access national or regional healthcare databases	Patients' medical records
nd with the micro	UII, abdominal infection, respiratory illness or infection,	Respiratory illness or infection	ILI	Bacteraemia	Other
ıt samples collected a	Clinical decision support, guideline implementation	Guideline implementation	Clinical decision support, educational	Optimal dosing	Secondary Audit and feedback
ASI studies withou	Secondary	so Secondary	51 Primary	32 Secondary	52 Secondary

D
Ð
7
~
-:=
÷
$\subseteq$
0
Ü
7
ē
Ω
.0

Ref.	Setting	ASI type	Infection	Type of sample and collection timepoints/ Data extracted from	Micro-data at baseline	Micro-outcomes (% of randomized participants included in the analysis)	Reason for missing data	Analytic approaches
23	Secondary	Secondary Audit and feedback, No educational, restrictive	O N	The Intermountain Healthcare enterprise data warehouse	9 2	Incidence of CDI in the study hospitals (100%)	N/A	Analysis not performed due to low event
45		Secondary Clinical decision support, biomarker-guided rapid diagnostic testing	Sepsis	Standard laboratory tests (microbial cultures repeated on Day 3, Day 5 and at ICU discharge)	9	MRSA (91.4%)     Third-generation     cephalosporin resistant     (ESBL) (81.0%)     Enterobacteria or Klebsiella     species (82.8%)	Not mentioned	prevalence $2 \times 2 \chi^2$ test
55		Secondary Clinical decision support, biomarker-guided rapid diagnostic testing	Other	Hospital records (microbiological examinations)	9	Characteristics of infectious episodes, type of infection, severity, clinician confidence, bacteriologically documented, confirmed by infectious disease specialist (100%)	N/A	$2 \times 2 \chi^2$ test and Kruskal-Wallis test

<sup>a</sup>Primary outcome. CAZ, ceftazidime; CIP, ciprofloxacin; NIT, nitrofurantoin; Ref. reference; TMP, trimethoprim; VAN, vancomycin.

Downloaded from https://academic.oup.com/jacamr/article/4/1/dlac013/6535984 by guest on 11 March 2022

Table 3. Summary for the six studies that included a microbiological outcome in the primary study objective

Primary aim of the study	Setting	ASI type	Infection	Primary outcome	Study sample size calculations	Statistical methods	Sample collections	Primary outcome results	Keason tor missing data
To investigate if PCT-guided early discontinuation of antimicrobials could reduce the rate of infection-associated adverse events in sepsis <sup>30</sup>	Secondary	Guideline implementation, biomarkerguided rapid diagnostic testing	Sepsis	The rate of infection- associated adverse events composed of any new case of CDI, MDRO and death that was associated with MDROs or CDI at baseline. CDI and MDROs were detected from stool samples collected at baseline and on follow-up Days 7, 28 and 180	266 patients with 80% power at the 5% level demonstrate a 30% decrease in the standard of care arm to a 15% decrease in the PCT arm	regression model	Unclear the number of samples that were collected and analysed	256/266 (96.2%) randomized patients were included in the analysis. The infection-associated adverse event was detected in 29/256 (11.3%) patients	10 patients withdrew consent and requested data removal
To compare 7 versus 14 days of antibiotic therapy for uncomplicated Gram-negative bacteraemia <sup>32</sup>	Secondary	Secondary Optimal dosing	Bacteraemia	All-cause mortality including relapse of bacteraemia, hospital readmission, extended hospitalization beyond 14 days, distant complications and suppurative complications	600 patients with 80% power a 10% $\alpha$ -risk to exclude the noninferiority of shortcourse to long-course antibiotic therapy with a 10% non-inferiority margin	$2 \times 2 \chi^2$ test	Surveillance sampling was not conducted	All 604 randomized patients were included in the analysis. The primary all-cause mortality was found in 284/604 (47.0%) patients, and relapse of bacteraemia was found in 16/604, (2.6%) patients	Not applicable
To compare the concordant antibiotic use on Day 3 between the POCT and standard care arms <sup>31</sup>	Primary	Microbiological rapid diagnostic testing	II	Concordant antibiotic use defined by antibiotic prescriptions and the susceptibility of UTI pathogens isolated in the laboratory. Urine samples at baseline and 2 weeks	614 female adults, with 90% power at the 5% level is to detect a difference of 15 percentage points difference and allowed for a 25% loss to follow up	Multi-level logistic regression	Baseline urine: 96% collected; 95.6% analysed. Follow-up urine: 69.4% collected; 68.5% analysed.	497/644 (77.1%) randomized females were included in the analysis. 207/497 (41.6%) females categorized as concordant antibiotic use	Missing 2 week diary or urinalysis data
The effect of adding POC susceptibility testing to POC culture on the appropriate use of antibiotics in general practice <sup>33</sup>	Primary	Microbiological rapid diagnostic testing	E <sub>5</sub>	Appropriate antibiotic prescribing defined by antibiotic prescriptions and urinalysis. Urine samples were collected at baseline consultation and 14 days	750 elderly women to detect a 10 percentage-point difference between the two groups with 80% probability at 5% level, assuming an intraclass correlation of 0.2 between patients in the same practice, and account for possible dropouts and sub-	Logistic regression model	Unknown for baseline urine, 38.3% with a follow-up urine sample	341/376 (90.7%) randomized women were included in the analysis. 241/363 (66.4%) women categorized as an appropriate choice of treatment	Consent withdrawal, did not fulfil inclusion criteria, others and missing the reference microbiological data

Table 3. Continued

Primary aim of the study	Setting	ASI type	Infection	Primary outcome	Study sample size calculations	Statistical methods	Sample collections	Primary outcome results	Reason for missing data
To compare the prevalence of failure conditions between a fixed-duration and a longer course of antibiotic therapy <sup>34</sup>	Secondary	Secondary Optimal dosing	Abdominal infection	Surgical-site infection (definitions included organisms isolated from cultures), recurrent intra- abdominal infection or death within 30 days	The study assumed a 5% level to detect a 10% difference in complication rate between groups and four interim analyses. These parameters suggested 505 patients per group, and a total of 1120 patients is needed to allow for 10% dropouts and withdrawals	$2 \times 2 \chi^2$ test	Unclear the number of samples that were collected and analysed	517/518 (99.8%) randomized participants were included in the analysis, 114/517 (22.1%) participants with failure conditions	Withdrawal of consent after receiving antibiotic therapy
If a targeted infection Primary programme can reduce the prevalence of MDROs and incident device-related infections <sup>29</sup>	Primary	Educational	Bacteraemia	Prevalence density rate of MDROs, defined as the total number of MDROs isolated per visit averaged over the duration of a resident's participation.  Surveillance samples were obtained at baseline and Day 15, and then monthly for up to 1 year	A total of 12 nursing homes, with a mean of 137 beds each, were planned to enrol to detect a 30% reduction (rate ratio, 0.70) in MDRO prevalence with 80% power at a 5% level	Mixed- effects multilevel Poisson regression model	The study detailed the number of active surveillance swabs collected for each follow-up	316/418 (75.6%) randomized residents were included in the analysis. 3031 positive MDROs (29.6%) were detected from all indwelling devices	The resident with baseline visits only and no follow-up

Systematic review JAR

nfections (CDI) and UTI, which were investigated in seven (7/18, 38.9%) and three (3/18, 16.7%) studies, respectively. The other common outcomes included the presence of bacteria resistant to a certain type of antimicrobial, any antimicrobial or a list of predefined antimicrobials (4/18, 22.2%); MDR organisms (MDROs) (4/18, 22.2%); detection of bacteraemia (3/18, 16.7%); MRSA (3/18, 16.7%); and other resistant pathogens (3/18, 16.7%) (Table 2).

#### Laboratory work and definitions

For the eight studies with microbiological outcomes extracted from elsewhere (i.e. not collected directly from participants as part of study processes), laboratory guidelines that were used to define the outcomes were unclear. Only two studies (2/8, 25.0%) reported the guidelines that the laboratory followed to define microbiological outcomes and one study (1/8, 12.5%) reported the guidelines that the laboratory followed to process the samples.

For the seven studies where a sample was collected and infection outcomes reported, six studies (6/7, 85.7%) detailed or provided a reference for the methods that the laboratory used to identify an infection. For the three studies (2/3, 66.7%) that collected a sample and reported MDROs, two studies provided two distinct definitions of MDRO. For the three studies that collected a sample and antibiotic resistance outcome, two studies (2/3, 66.7%) provided methods or breakpoints they followed to define a resistant organism (e.g. EUCAST). Laboratory procedures used to process the samples were mentioned in six (6/10, 60.0%) of these studies where a sample was collected.

# The use of microbiological measures as the primary study outcome

Four studies had a published study protocol, and three studies provided the study protocol as supplementary material. For the remaining 11 studies, a summary protocol was found for 7 studies using the provided CTR number. We were unable to find a study protocol for the remaining four studies. Using information extracted from the study protocol and the study papers, six studies' primary outcomes comprised some element of microbiological data. Of those, five studies collected samples (5/6, 83.3%) and three studies (3/6, 50.0%) were conducted in a primary care setting, and the intervention types included microbiological rapid diagnostic testing (n=2), optimal dosing (n=2), guideline implementation (n=1), biomarker-guided rapid diagnostic testing (n=1) and educational (n=1). Details of the primary objectives, sample size calculations, statistical methods, sample collections, primary outcome results and reasons for missing data are available in Table 3.

Among the studies that included a microbiological outcome as the primary study objective, outcomes included relapse of bacteraemia (n=1), surgical-site infection (organisms isolated from cultures, n=1), MDROs (n=1), infection-associated adverse events (included CDI and MDROs, n=1) and the use of inappropriate antibiotics by performing urinalysis to test whether the uropathogen was susceptible to the prescribed antibiotic (n=2). All primary outcomes were reduced to a binary variable. In terms of exclusion, two studies excluded participants without a sample, two studies excluded participants who withdrew consent and one study excluded participants without follow-up visits.

Methods of statistical analysis

Almost all studies (15/18, 83.3%) with at least one microbiological outcome reduced to a binary variable. These outcomes typically involved dividing the number of positive samples (e.g. positive for a particular bacterial species, or a panel of organisms considered to be pathogenic, or resistant to one or more antimicrobials) by either the number of all recruited participants or the number of samples collected. Three studies (3/18, 16.7%) presented outcomes as rate ratios (e.g. ratios of the CDI rate of 0.04 per 1000 days). Three studies (3/18, 16.7%) presented outcomes as quantitative variables (e.g. the number of antibiotic-resistant pathogens). However, the median value of these quantitative variables was less than one due to a small number of events. It is unclear whether these outcomes were clinically meaningful.

Seven studies (7/18, 38.9%) evaluated the difference between trial arms using univariable analyses such as Pearson's  $\chi^2$  test. Eleven studies (11/18, 61.1%) performed regression analysis to estimate the effectiveness of the ASI where logistic regression was the most common statistical method (9/18, 50.0%). Of those studies where regression analysis was performed, four (4/11, 36.4%) detailed the covariates that were adjusted for in the regression analyses; the remaining studies did not provide any or enough information on the covariates.

#### **Discussion**

We have undertaken the first narrative systematic review focusing on the use of microbiological outcomes in ASIs to investigate how these outcomes have been handled and summarized. This review has provided a summary of the quality of current reporting of microbiological outcome data in this field.

Of the 117 included ASIs, 15.4% reported microbiological outcomes, 5.1% had a microbiological outcome as their primary outcome and 3.4% had outcomes that were resistance related.  $^{29-34}$ 

#### Laboratory work and definitions

We found that laboratory procedures for sample processing and guidelines used by the laboratory to define an infection and resistance were inadequately detailed. For both bacterial identification and particularly for antimicrobial susceptibility testing, the accuracy of results is dependent on whether the most up-to-date laboratory procedures are employed. A detailed description of the laboratory guidelines, standard operating procedures and definitions is essential to for both replicating the research but also for comparing results across different studies. Without reference to a standard, it is easy to imply the quality of the testing results.

#### Reporting on sample collections

Very few studies described the collection of samples. Of those where this was reported, we found a large variation in the proportion of samples that were collected and analysed. Furthermore, no study compared the demographics of the population in whom samples were obtained or detailed the reasons for missing samples. These missing samples were potentially unexpected and were not considered as part of the trial design. Eventually,

this could have introduced the possibility of differential selection bias by trial arm.  $^{35,36}$ 

#### Analysis of microbiological outcome

We found that the denominators used in microbiological outcome analysis were frequently based on all randomized participants, without restriction on whether the sample data were obtained. This makes an implicit assumption that, in the absence of a sample, the event of interest was absent. The estimand framework provides a guide for appropriately considering what it is a research team wants to estimate, and from there aids in considering the appropriate target population and how to handle missing data and other intercurrent events.<sup>25</sup> As such, additional sensitivity analyses should be considered where the denominator of the outcome is restricted to participants with a sample collected, and the mechanism underpinning any missing samples is investigated and attempts are made to account for this (as these mechanisms could introduce selection bias in the estimate of the intervention effect). For studies with no samples collected and where microbiological data were extracted from elsewhere. the data sources were mostly unclearly described. It was unclear whether the data were available for all recruited participants and the auality of the data was also unknown.

Microbiological data are complex, quantitative and multidimensional, as organisms vary in volume and growth, and their resistance to an antimicrobial will depend on the antimicrobial susceptibility breakpoints, which themselves change over time. However, we found that the creation of composite measures represented as dichotomous variables was the most common method used to summarize microbiological outcomes, such as the presence or absence of infection (e.g. microbiologically defined CDI) or the presence of resistance. This method comes with several disadvantages, and the paper published by Altman and Royston<sup>37</sup> has described these disadvantages in detail, which include information loss, reduced statistical power and underestimated variation in outcomes between groups. Moreover, it is questionable how clinically meaningful these dichotomous variables are due to the complexity of the microbiological data. In microbiology observational research, more flexible methods, e.g. based on machine learning algorithms, have been widely applied to address classification and interaction problems. 20,38 Although none of the included studies used machine learning methods, the feasibility of doing so for the analysis of ASIs in RCTs may be worth exploring.

#### Strengths and limitations

This systematic review has several strengths. First, our narrative search approach proved a unique and detailed overview for the use of microbiological outcomes in ASIs. Second, we restricted the ASI studies to RCT design, which means the estimand should be carefully selected and pre-defined, and information on these outcomes (including missing data handling) should be more precise. Finally, this review followed the preferred reporting items for systematic reviews and meta-analyses statement. In limitations of our review were, firstly, we only searched PubMed and Embase and excluded non-English studies and unpublished studies. It is possible that some ASIs published elsewhere and in other languages were missed. Secondly, we

limited the ASI studies using an RCT design, therefore our findings might not apply to non-randomized research designs. And lastly, only 10% of the final included studies were double coded by an independent reviewer; although the agreement was high (94.2%) and the discrepancies were minor, it is possible that a small proportion of studies have been wrongly coded and excluded. Our findings were consistent with two previously conducted reviews that highlighted a small number of ASIs in this field, dominated by low-quality research. <sup>18,19</sup> The issue of unclear laboratory procedures and definitions has also been highlighted in a literature review. <sup>42</sup>

#### Summary and recommendations

The primary reason for conducting ASIs is to control AMR, 16,43 and hence microbiological outcome data should be collected with elevated importance. However, we found that only a minority of RCTs evaluating ASI have collected microbiological (and in particular AMR) outcomes. Furthermore, when microbiological outcomes have been considered, the impact of ASIs on these is unclear since most studies considered these outcomes as secondary, with consequentially no consideration of sampling, selection bias and statistical power. Without proper consideration of these, the whole process could be argued a waste of time and money, and of patients' effort to provide samples. Results from studies in this field need to be robust to provide a basis for clinical decision-making and policymakers, therefore guidance development is needed for reporting and analysing microbiological outcomes in RCTs of ASI, as summarized in the following recommendations:

- (i) AMR should be considered an important key secondary outcome even if not a primary outcome.
- (ii) Sampling, selection bias, and statistical power should be considered during study design.
- (iii) Laboratory procedures for sample processing and guidelines used by the laboratory should be reported.
- (iv) Reasons for missing samples should be reported in detail and the consequences for selection bias carefully examined.
- (v) Sensitivity analyses, e.g. where the denominator for the microbiological outcome is restricted to participants with a collected sample, should be considered.
- (vi) Appropriate estimands of interest and methods of analysis should be explored due to the complexity of the microbiological data.

# **Acknowledgements**

The success of this systematic review required help from all authors who are also my PhD supervisors. We would like to thank all anonymous reviewers for their useful suggestions. Kathryn H. would like to acknowledge the support from the PRIME Centre Wales, which is funded by Health and Care Research Wales. M.L., D.G. and Kerry H. would like to acknowledge the support from the Centre for Trials Research, which is funded by Health & Care Research Wales and Cancer Research UK.

# **Transparency declarations**

None to declare.



### Supplementary data

Tables S1 to S6 and Figure S1 are available as Supplementary data at  $\it JAC\text{-}AMR$  Online.

#### References

- 1 Prestinaci F, Pezzotti P, Pantosti A. Antimicrobial resistance: a global multifaceted phenomenon. *Pathog Glob Health* 2015; **109**: 309–18.
- Review on Antimicrobial Resistance. Antimicrobial Resistance: Tackling a Crisis for the Health and Wealth of Nations. https://amr-review.org/sites/default/files/AMR%20Review%20Paper%20-%20Tackling%20a%20crisis%20for%20the%20health%20and%20wealth%20of%20nations 1.pdf.
- Nesher L, Rolston KVI. The current spectrum of infection in cancer patients with chemotherapy related neutropenia. *Infection* 2014; **42**: 5–13.
- US Department of Health and Human Services. Antibiotic Resistance Threats in the United States. https://www.cdc.gov/drugresistance/pdf/ar-threats-2013-508.pdf.
- Patel SJ, Saiman L. Antibiotic resistance in neonatal intensive care unit pathogens: mechanisms, clinical impact, and prevention including antibiotic stewardship. *Clin Perinatol* 2010; **37**: 547–63.
- Mladenovic-Antic S, Kocic B, Velickovic-Radovanovic R *et al.* Correlation between antimicrobial consumption and antimicrobial resistance of *Pseudomonas aeruginosa* in a hospital setting: a 10-year study. *J Clin Pharm Ther* 2016; **41**: 532–7.
- WHO. Global Action Plan on Antimicrobial Resistance. https://www.who.int/publications/i/item/9789241509763.
- WHO. Tackling Antimicrobial Resistance (AMR) Together: Working Paper 5.0: Enhancing the Focus on Gender and Equity. https://www.who.int/antimicrobial-resistance/national-action-plans/AMRGenderEquityGuidance-Sept2018.pdf.
- **9** WHO. Antimicrobial Resistance: a Manual for Developing National Action Plans, Version 1. https://www.who.int/publications/i/item/9789241549530.
- WHO. Turning Plans Into Action for Antimicrobial Resistance (AMR): Working Paper 2.0: Implementation and Coordination. https://www.who.int/antimicrobial-resistance/publications/AMR-Turning-plans-into-action-working-paper-march-2019.pdf?ua=1.
- Courtenay M, Castro-Sanchez E, Fitzpatrick M *et al.* Tackling antimicrobial resistance 2019-2024–the UK's five-year national action plan. *J Hosp Infect* 2019; **101**: 426–7.
- Popay J, Roberts H, Sowden A *et al.* Guidance on the Conduct of Narrative Synthesis in Systematic Reviews: A Product From the ESRC Methods Programme, Version 1. 2006. https://www.lancaster.ac.uk/media/lancaster-university/content-assets/documents/fhm/dhr/chir/NSsynthesisguidanceVersion1-April2006.pdf.
- Smieszek T, Pouwels KB, Dolk FCK *et al.* Potential for reducing inappropriate antibiotic prescribing in English primary care. *J Antimicrob Chemother* 2018; **73** Suppl 2: ii36–43.
- McGowan J Jr, Gerding D. Does antibiotic restriction prevent resistance? *New Horiz* 1996; **4**: 370–6.
- Schweitzer VA, van Werkhoven CH, Rodríguez Baño J et al. Optimizing design of research to evaluate antibiotic stewardship interventions: consensus recommendations of a multinational working group. *Clin Microbiol Infect* 2020; **26**: 41–50.
- Morris AM. Antimicrobial stewardship programs: appropriate measures and metrics to study their impact. *Curr Treat Options Infect Dis* 2014; **6**: 101–12.
- Fishman N. Antimicrobial stewardship. *Am J Infect Control* 2006; **34**: S55–63.

- Schweitzer VA, van Heijl I, van Werkhoven CH *et al.* The quality of studies evaluating antimicrobial stewardship interventions: a systematic review. *Clin Microbiol Infect* 2019; **25**: 555–61.
- Baur D, Gladstone BP, Burkert F *et al.* Effect of antibiotic stewardship on the incidence of infection and colonisation with antibiotic-resistant bacteria and *Clostridium difficile* infection: a systematic review and meta-analysis. *Lancet Infect Dis* 2017; **17**: 990–1001.
- Qu K, Guo F, Liu X *et al.* Application of machine learning in microbiology. *Front Microbiol* 2019; **10**: 827.
- MacDougall C, Polk RE. Antimicrobial stewardship programs in health care systems. *Clin Microbiol Rev* 2005; **18**: 638–56.
- Magiorakos A-P, Srinivasan A, Carey R *et al.* Multidrug-resistant, extensively drug-resistant and pandrug-resistant bacteria: an international expert proposal for interim standard definitions for acquired resistance. *Clin Microbiol Infect* 2012; **18**: 268–81.
- Peduzzi P, Henderson W, Hartigan P et al. Analysis of randomized controlled trials. *Epidemiol Rev* 2002; **24**: 26–38.
- Ilstrup DM. Statistical methods in microbiology. *Clin Microbiol Rev* 1990; **3**: 219–26.
- EMA. ICH E9 (R1) Addendum on Estimands and Sensitivity Analysis in Clinical Trials to the Guideline on Statistical Principles for Clinical Trials. https://www.ema.europa.eu/en/documents/scientific-guideline/ich-e9-r1-addendum-estimands-sensitivity-analysis-clinical-trials-guideline-statistical-principles\_en.pdf.
- Silvestri EE, Yund C, Taft S *et al.* Considerations for estimating microbial environmental data concentrations collected from a field setting. *J Expo Sci Environ Epidemiol* 2017; **27**: 141–51.
- Davey P, Marwick CA, Scott CL *et al.* Interventions to improve antibiotic prescribing practices for hospital inpatients (updated protocol). *Cochrane Database Syst Rev* 2017: CD003543.
- Higgins JPT, Altman DG, Gøtzsche PC et al. The Cochrane Collaboration's tool for assessing risk of bias in randomised trials. *BMJ* 2011; **343**: d5928.
- Mody L, Krein SL, Saint S *et al.* A targeted infection prevention intervention in nursing home residents with indwelling devices: a randomized clinical trial. *JAMA Intern Med* 2015; **175**: 714–23.
- Kyriazopoulou E, Liaskou-Antoniou L, Adamis G *et al.* Procalcitonin to reduce long-term infection-associated adverse events in sepsis. a randomized trial. *Am J Resp Crit Care* 2021; **203**: 202–10.
- Butler CC, Francis NA, Thomas-Jones E *et al.* Point-of-care urine culture for managing urinary tract infection in primary care: a randomised controlled trial of clinical and cost-effectiveness. *Brit J Gen Pract* 2018; **68**: e268–78.
- Yahav D, Franceschini E, Koppel F *et al.* Seven versus 14 days of antibiotic therapy for uncomplicated Gram-negative bacteremia: a noninferiority randomized controlled trial. *Clin Infect Dis* 2019; **69**: 1091–8.
- **33** Holm A, Cordoba G, Sørensen TM *et al.* Effect of point-of-care susceptibility testing in general practice on appropriate prescription of antibiotics for patients with uncomplicated urinary tract infection: a diagnostic randomised controlled trial. *BMJ Open* 2017; **7**: e018028.
- Sawyer RG, Claridge JA, Nathens AB *et al.* Trial of short-course antimicrobial therapy for intraabdominal infection. *New Engl J Med* 2015; **372**: 1996–2005.
- Bell ML, Fiero M, Horton NJ *et al.* Handling missing data in RCTs; a review of the top medical journals. *BMC Med Res Methodol* 2014; **14**: 118.
- Little RJ, D'Agostino R, Cohen ML *et al.* The prevention and treatment of missing data in clinical trials. *New Engl J Med* 2012; **367**: 1355–60.
- Altman DG, Royston P. The cost of dichotomising continuous variables. *BMJ* 2006; **332**: 1080.

- Ghannam RB, Techtmann SM. Machine learning applications in microbial ecology, human microbiome studies, and environmental monitoring. *Comput Struct Biotechnol J* 2021; **19**: 1092–107.
- Cook JA, Hislop J, Altman DG *et al.* Specifying the target difference in the primary outcome for a randomised controlled trial: guidance for researchers. *Trials* 2015; **16**: 12.
- Ghert M. The reporting of outcomes in randomised controlled trials: the switch and the spin. *J Bone Joint Res* 2017; **6**: 600–1.
- Page MJ, McKenzie JE, Bossuyt PM *et al.* The PRISMA 2020 statement: an updated guideline for reporting systematic reviews. *BMJ* 2021; **372**: n71
- Ashley EA, Lubell Y, White NJ *et al.* Antimicrobial susceptibility of bacterial isolates from community acquired infections in Sub-Saharan Africa and Asian low and middle income countries. *Trop Med Int Health* 2011; **16**: 1167–79.
- Department of Health and Social Care. UK Five Year Antimicrobial Resistance Strategy 2013 to 2018. https://assets.publishing.service.gov.uk/government/uploads/system/uploads/attachment\_data/file/244058/20130902\_UK\_5\_year\_AMR\_strategy.pdf.
- Francis NA, Gillespie D, White P *et al.* C-reactive protein point-of-care testing for safely reducing antibiotics for acute exacerbations of chronic obstructive pulmonary disease: the PACE RCT. *Health Technol Assess* 2020; **24**: 1–108.
- Montravers P, Tubach F, Lescot T *et al.* Short-course antibiotic therapy for critically ill patients treated for postoperative intra-abdominal infection: the DURAPOP randomised clinical trial. *Intens Care Med* 2018; **44**: 300–10.
- Do NTT, Ta NTD, Tran NTH *et al.* Point-of-care C-reactive protein testing to reduce inappropriate use of antibiotics for non-severe acute respiratory infections in Vietnamese primary health care: a randomised controlled trial. *Lancet Glob Health* 2016; **4**: e633–41.

- Maravić-Stojković V, Laušević-Vuk L, Jović M *et al.* Procalcitonin-based therapeutic strategy to reduce antibiotic use in patients after cardiac surgery: a randomized controlled trial. *Srp Arh Celok Lek* 2011; **139**: 736–42.
- Jensen JU, Hein L, Lundgren B *et al.* Procalcitonin-guided interventions against infections to increase early appropriate antibiotics and improve survival in the intensive care unit: a randomized trial. *Crit Care Med* 2011; **39**: 2048–58.
- Ridgway JP, Robicsek A, Shah N et al. A randomized controlled trial of an electronic clinical decision support tool for inpatient antimicrobial stewardship. *Clin Infect Dis* 2021; **72**: e265–71.
- Hellyer TP, McAuley DF, Walsh TS *et al.* Biomarker-guided antibiotic stewardship in suspected ventilator-associated pneumonia (VAPrapid2): a randomised controlled trial and process evaluation. *Lancet Resp Med* 2020: **8**: 182–91.
- Nace DA, Hanlon JT, Crnich CJ *et al.* A multifaceted antimicrobial stewardship program for the treatment of uncomplicated cystitis in nursing home residents. *JAMA Intern Med* 2020; **180**: 944–51.
- Rattanaumpawan P, Upapan P, Thamlikitkul V. A noninferiority cluster-randomized controlled trial on antibiotic postprescription review and authorization by trained general pharmacists and infectious disease clinical fellows. *Infect Control Hosp Epidemiol* 2018; **39**: 1154–62.
- Stenehjem E, Hersh AL, Buckel WR *et al.* Impact of implementing antibiotic stewardship programs in 15 small hospitals: a cluster-randomized intervention. *Clin Infect Dis* 2018; **67**: 525–32.
- Annane D, Maxime V, Faller JP *et al.* Procalcitonin levels to guide antibiotic therapy in adults with non-microbiologically proven apparent severe sepsis: a randomised controlled trial. *BMJ Open* 2013; **3**: e002186.
- Layios N, Lambermont B, Canivet J-L *et al.* Procalcitonin usefulness for the initiation of antibiotic treatment in intensive care unit patients. *Crit Care Med* 2012; **40**: 2304–9.