

# Agricultural market dynamics based on data evidence

Team: Luiza Petrosyan, Hervé Falciani, Estelle Raso, Antonia Ferrer-Sapena, Fernanda Peset, Pablo Lara, Juan Bejarano

## DATAUSE Project in collaboration with KPI RISK ETHICS & COMPLIANCE





DATAUSE: datos y agricultura. PID2019-105708RB-C21 Proyectos I+D+i Retos Investigación» (MICINN/FONDOS FEDER)





# **About the Project**

The project is based on facilitating the consumption of agricultural data by determining data quality, interoperability and reusability based on stable and standardised indicator models and building capacities for reuse.



## **Related Areas**

- **Open Data and FAIR Data**
- Agriculture
- SDG
- Economics and trade/logistics (pricing)
- World Food Programme











# **About the Project**

**Particular goals:** 

- **1** Identify infrastructures and operators for interoperability.
- 2. Implement a stable system for assessing the quality of datasets.
- 3. Experiment with descriptive and predictive indices and models that can be automated.
- 4. Explore emerging technologies FinTech: Blockchain 0 Hunger (B0H)




Answering questions like:

- How reusable is data in the area of agriculture?
- Which global players are indispensable in the data ecosystem?
- What are the emerging open data reuse and research technologies that can be harnessed for agriculture?
- What descriptive and predictive indices can be useful in the

medium and long term?





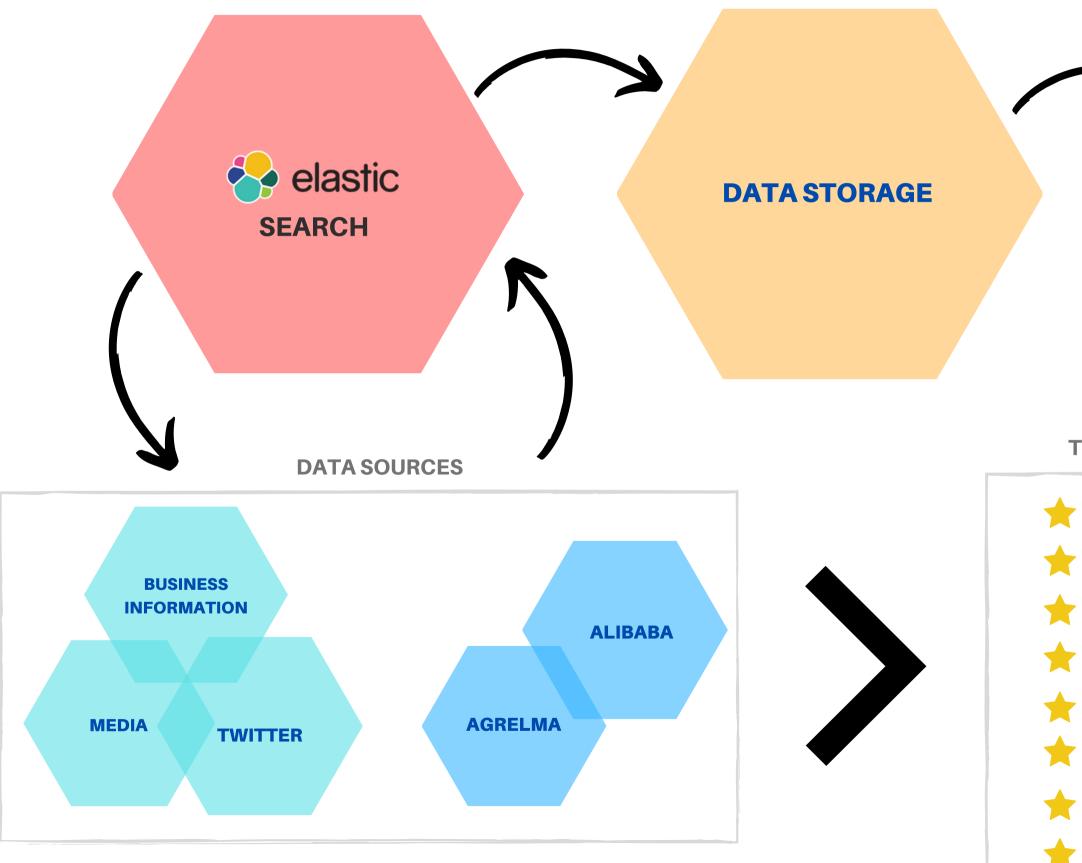


## Main Targets of the Research

- Characterise the evolution of the agricultural products and their commercial supply through existing data (in this case is coffee)
  - A systematic protocol for downloading data from several sources
  - Using different sources to make possible to characterise the dynamics of the coffee market
- Aims to build a monitoring and analysis KPI tool with the final results .

## **Data Processing**











### **TARGETED DATA**

- **Market Prices**
- **Suppliers Offers**
- **News & insights**
- Seasonality data
- Import/Export
- **Production**
- **Surpluses**
- **SDG related**

### **REAL TIME DASHBOARD**

## **Known Data**

## According to GODAN 14 key categories of data have emerged, of which three stand out: Geodata, Weather Data and Market Data.

<b>ADMINISTRATION AND LEGISLATION DATA</b>	NATURAL EN
Government, Agricultural Law and	
Regulation	
<ul> <li>Official Records</li> </ul>	• El
Government Finance Data	• H
Rural development project data	■ Sc
AGRONOMIC DATA, AGRICULTURAL TECHNOLOGIES	SOC
	■ La
Production advice	р
Pest and disease management data	
	■ In





### **RESOURCES, EARTH AND VIRONMENT DATA**

leterological data levation data lydrological data oil data

### **IO-ECONOMIC DATA**

and use data and roductivity data alue chain data frastructure data larket data

### https://www.godan.info/pages/agriculture

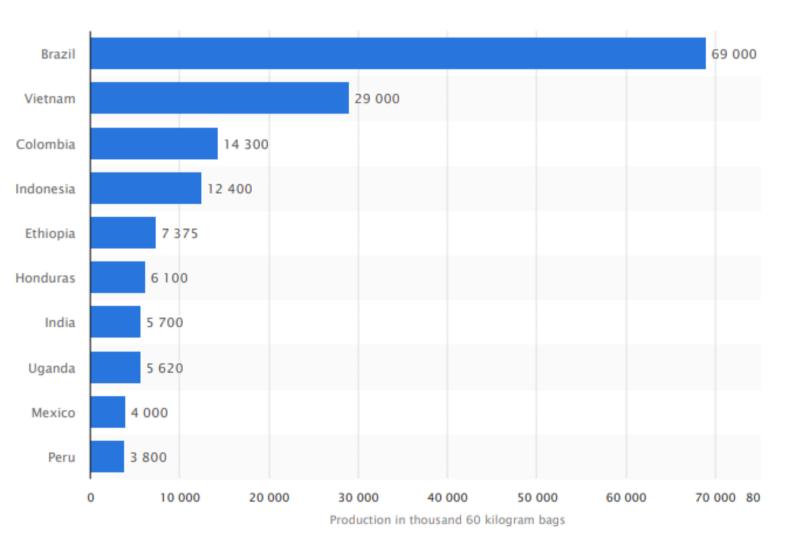
## **Data Updates**





**Top 3 exporter countrie's** open portals as a data source

### Coffee production worldwide in 2020, leading countries.









Details: Worldwide; ICO; 2020

PLATFORM

© Statista 2021 🎮



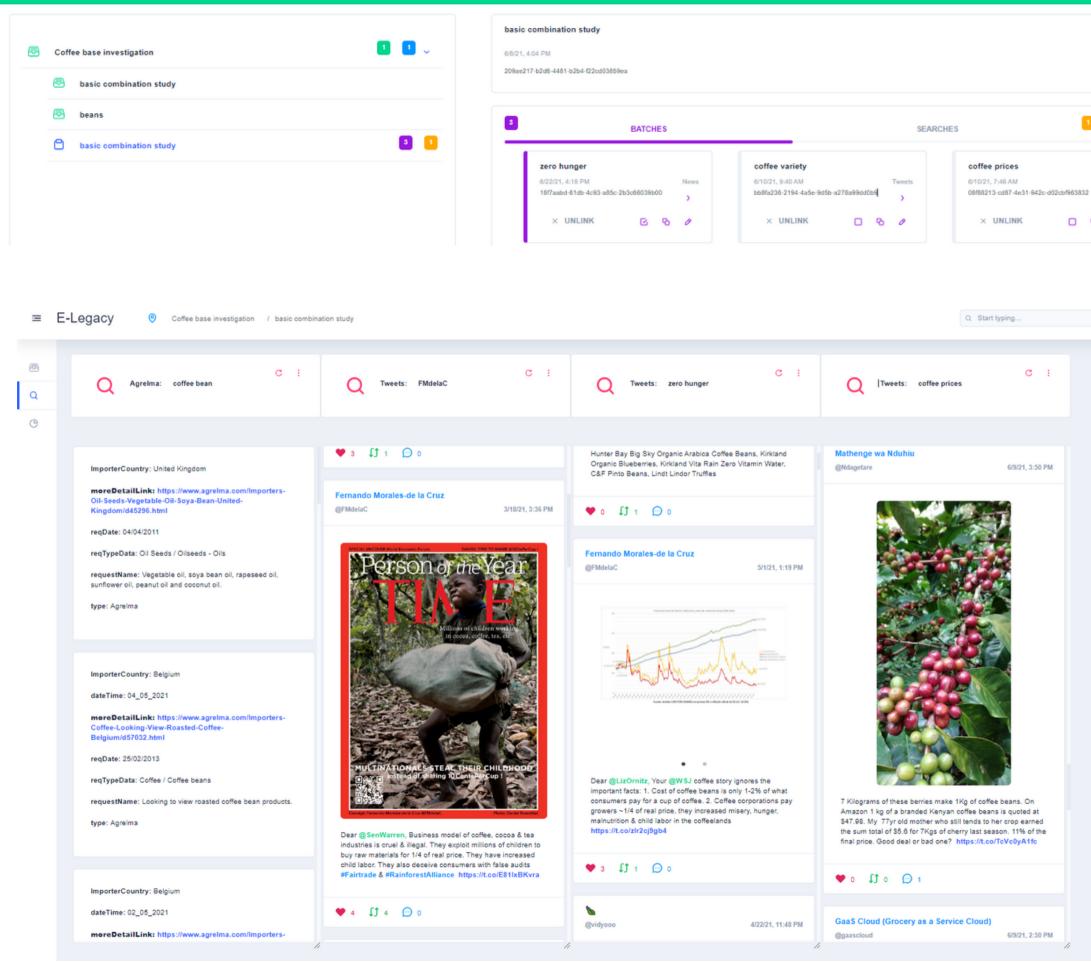


### Known data that are not updated quickly



**UN** Comtrade Database

## opencorporates



		0	×	â	8	ŵ	÷	
•	RESOUR	CES						
Tweets								

## News V P

## Several sources for tracking information by keywords.

## **Our Team**



### Hervé Falciani

KPI Risk Ethics & Compliance



Luiza Petrosyan

Researcher


Pablo Lara Navarra Resercher

Antonia Ferrer-Sapena

Creative Head







Estelle Raso

KPI Risk Ethics & Compliance

Fernanda Peset

**Creative Head** 



Juan Sebastian Bejarano

Researcher

# Thank you!

## **Contact DATAUSE**



www.datause.es





