

Review of Diagnostic Testing of Mastitis

Chris Davison

2021-11

www.strath.ac.uk/engineering

Who Am I?

- Engineer (Electrical & Electronic)
- University Of Strathclyde Research in data analysis & sensor integration in the Agri sector
- Finishing EngD "Decision Support Systems for Animal Welfare and Precision Livestock Farming")
- Previous work on Cows, Steers, and Engineers
- Detecting mastitis before skilled herdsman
- Predicting beef feed intake & identifying good growers
- Detecting heat stress in cattle
- Develop motion bolus to detect rumination internally



Introduction

- Prevalent
- Expensive
- Decreases Welfare
- At sub-clinical stage, many animals can self-cure
- Catch it early, and take steps to encourage it not to take hold? Increase frequency of milking?
- Farmers typically won't notice till clinical level
- Swelling, clots, reduction in yield

Tradition

- Somatic Cell Count
- Enzymatic Response
- California Mastitis Test
- Milk Conductivity



Traditional - Somatic Cell Counting

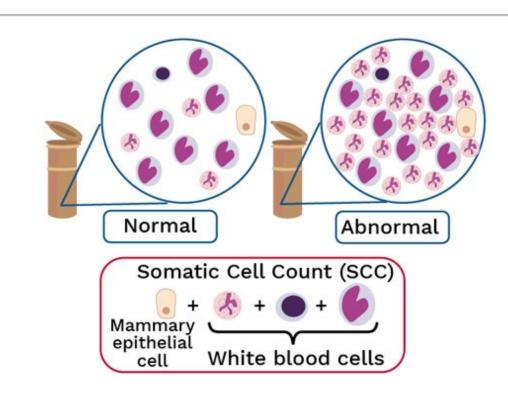
Usually a *lab* test, done at *bulk* level

- Indicator of 'milk quality'
- £££ and time/labour
- Can return –ve due to infrequent sampling
- Reactive, not proactive
- Bacteria breaches epithelial wall, leeching leukocytes into milk -> increased SCC count

Count varies based on pathogen, herd age, parity, stress, and day-to-day variation

FIGURE 1

Illustration of somatic cell count for normal and abnormal milk samples



Traditional – California Mastitis Test

- Fast (< 1min)
- Local, not lab
- Rough estimate of SCC
 - 5 scores, ranging from negative to >5,000,000 SCC
- Subjective
 - Perhaps not too severe, given the approximate nature of the test
- Acute clinical mastitis can be missed as pathogens kill off somatic cells




Figure (3-1): California mastitis test A- Paddle contain inflamed milk, B-Adding California reagent, C- Precipitation and gel formation in positive cases, D- Purple due to alkalinity and gel formed due to increased leucocyte presence.

Traditional – Enzymes & Bacteriology

- Look for *proxies*, that *typically* occur during mastitis -proteins
- Typically lab-based
- Slow, laborious
- On-farm variants can lack specificity
- Can't target treatment to a specific pathogen. On-farm culture systems may detect Grampositive/gram-negative, or aerobic vs coliform bacteria.
- Perhaps useful if your farm, or your geographic region, has a tendency toward specific pathogens

Traditional – Milk Conductivity



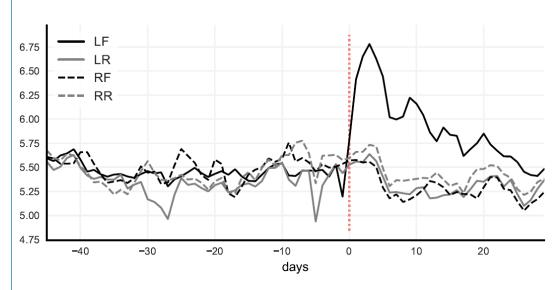
Milk conductivity kind of a 'side effect' of sensors already in place for Automatic Milkers (measuring milk constitutents).

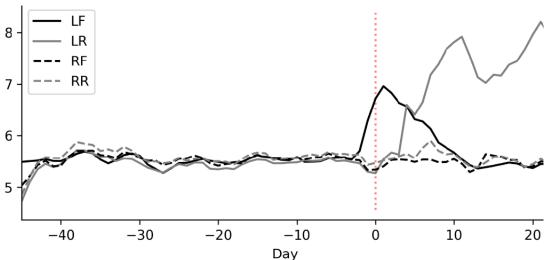
Electrical conductivity can be a sign of inflammation

 Increase in sodium, potassium, and calcium ions due to blood capillary permeability & destruction of ionpumping systems

Can tell you which quarter to sample (if symptoms not outwardly visible to farmer)

Traditional - Milk Conductivity





However...

- May fluctuate
 - ...due to cow physiology
 - ...due to dietary factors
- May be a lagging indicator
 - **Image 1** shows conductivity rises *after* herdsman's diagnosis
- Cow-dependant
- (typically) performs worse on sub-clinical cases

Tradition – Pros/Cons

Method	Pros	Cons
Somatic Cell Count	Industry standard (*)Quantitative	(Usually) lab-basedReactiveTypically bulk-sampled
Enzymatic Activity	(Can be) On-farmQuick	(typically) lab-based(on farm) Not specificReactive
California Mastitis Test	Farm-basedQuickCheap	SubjectiveImprecise
Milk Conductivity	Increasingly available 'by default'Farm-based	Can fluctuateNot specific to mastitis

Novel Approaches

- Lateral Flow
- Automated PCR
- Sensor Combinations



Why do we want novel?

reactive → proactive

Wait until cow displaying symptoms visible to farmer, or otherwise reason to be suspicious.
Leaves opportunity for cow's welfare to diminish, and milk (thus profit) to be lost. May require increase in use of medication long-term

subjective → objective

 Based on the interpretation of herdsman. If multiple people evaluate the herd, may get subtle differences over time

Economically attractive

• Better able to judge when an animal is sick, or *not sick*, to potentially reduce amount of milk dumped and antibiotics used

×

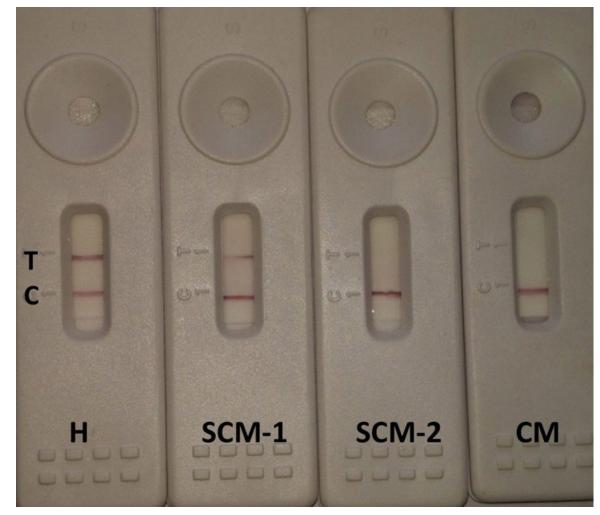
Novel - Lateral Flow & PCR

Lateral Flow

- Identify specific bacteria, so can specify treatment
- Ongoing InnovateUK project. Details sparse at the moment, but due to finish soon.

PCR

- Polymerase Chain Reaction
- Detect DNA
- Interpretation can be a little challenging (small amounts of DNA can result in a positive)
- On-farm kits recently available



Novel - Sensor Combination

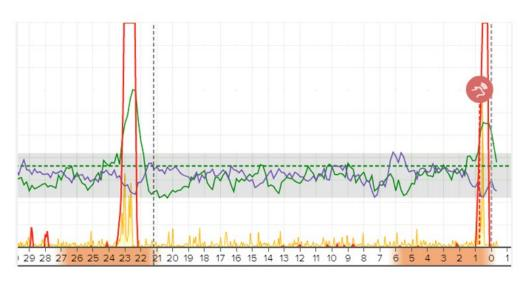
- Farms increasingly filled with technology
- Pedometers
- Behaviour monitoring collars
- Automatic Milking Systems

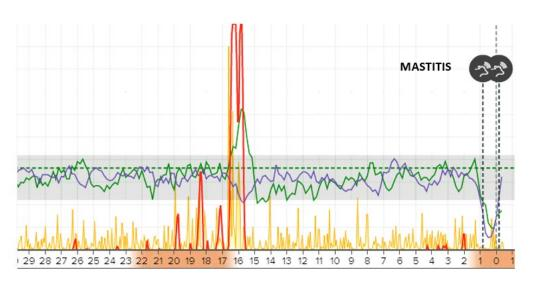
This work

- InnovateUK 102083 CowHealth & IoF2020
- Commercial Farm 285 HF, 18 months of data, 4 Fullwood Merlin2, 71 Mastitis



Behaviour Monitoring Collars





Used mainly for oestrus detection (*Image 1*)

- Rise in eating and activity, fall in rumination
- Orange is predicted oestrus window

Some systems provide indications of rumination, eating, and overall activity.

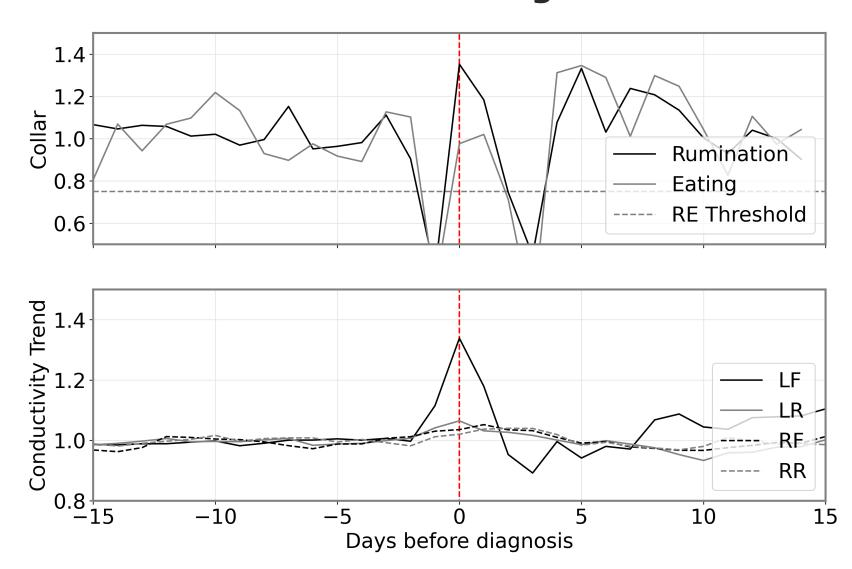
eating, rumination, activity

Can't be used *directly* for mastitis/disease inference, but gives a strong indicator of cow welfare

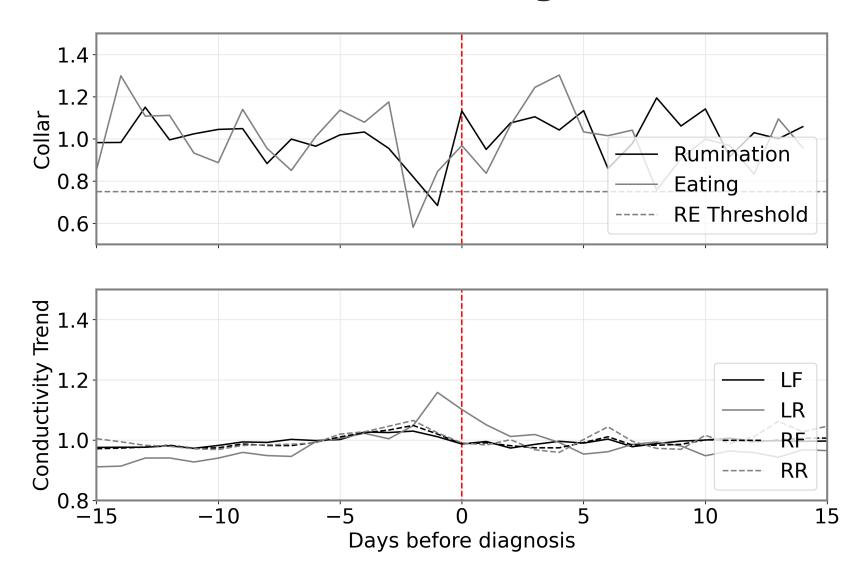
• >30% drop in **eating** + **rumination** observed

Note: I was working with Afimilk as part of my industrial PhD

Collar & Conductivity



Collar & Conductivity

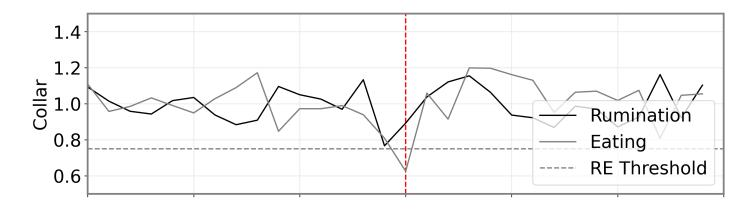


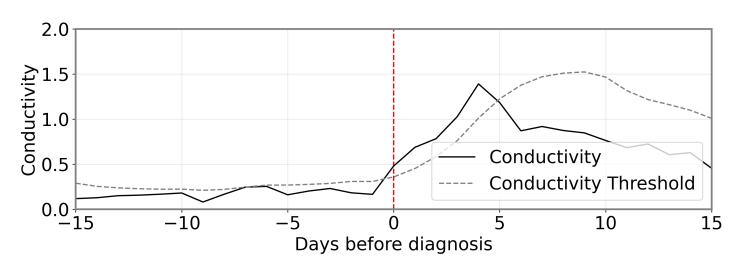
Ш

Collar & Conductivity

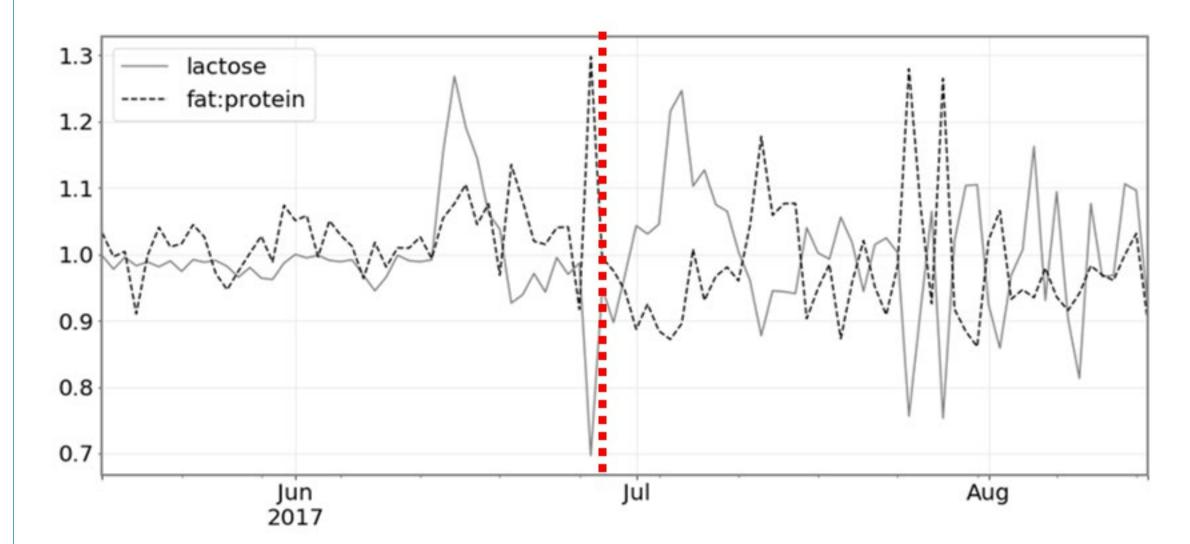
Misses some

- Rumination didn't drop far enough
- Rumination dropped earlier than eating
- Eating & Conductivity *did* alert

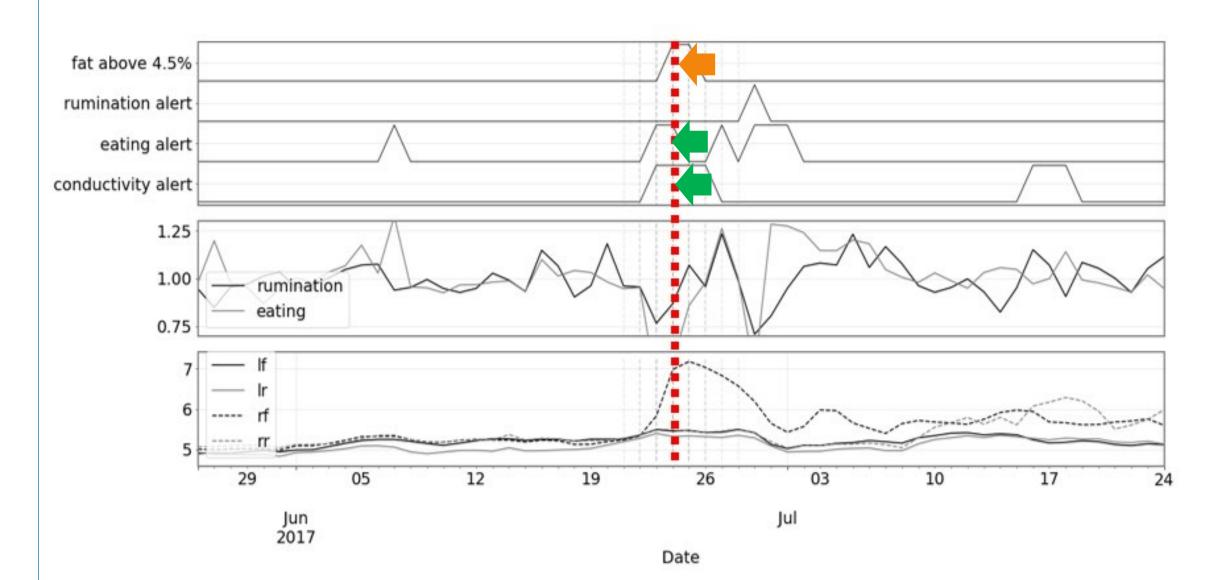




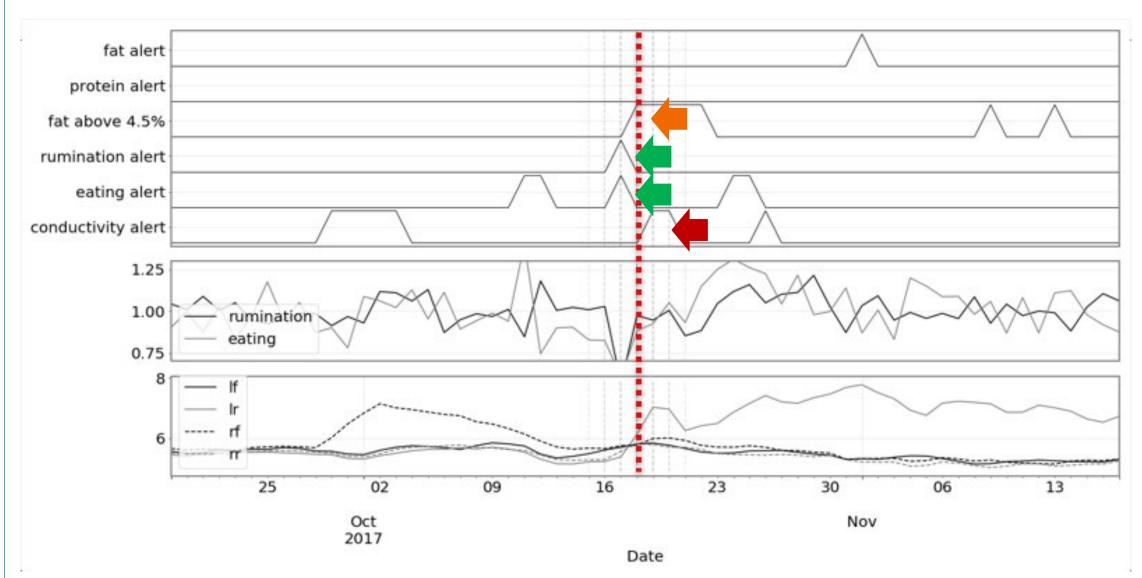
Milk constituents?



Mastitis Detection #1 - 4QC & Collar



Mastitis Detection #2 - 4QC & Collar



How good is sensor combination?

Alert	Alerts within ± 3 days (*)		Alerts up to 3 days before (*)	
Rumination drop (R)	72	84%	66	77%
Eating drop (E)	74	86%	71	83%
Simultaneous R&E	53	62%	51	59%
Conductivity	44	51%	32	38%
Lactose	60	70%	51	59%
Fat	42	49%	33	38%
Protein	28	33%	14	16%
Fat:Protein Ratio	41	48%	33	38%

In 67% (58) of cases, a combination of 2 or more alerts was generated

Discussion / Conclusions

No real gold-standard

SCC the 'standard', but not rapid or cheap enough for frequent widespread application

Automatic PCR testing in robotic milkers?

Sensor fouling? Cost? What about non-AMS farms?

Benefit of automated systems

We know when some cows are more susceptible. Tune the system to account for this.

Difficulty of sensor combination

• Equipment providers (often) don't want to cooperate. Want to corner the market. Little 'standards' for data exchange (brittle).

Long-term ... breeding of mastitis-resistant cows?

Hard to predict what knock-on consequences this could have...yield, health etc?

Acknowledgements

- Weatherup Farm
- Home of most of our data gathering efforts
- Cooperative, communicative, and enthusiastic
- InnovateUK 102083 CowHealth















Z

 \times

References

- Abingdon Health, "A Rabid Test To Identify Mastitis in Cattle", Web, https://www.abingdonhealth.com/rapid-test-identify-mastitis-cattle/, accessed: 2021-10-13
- Adkins, Pamela RF, and John R. Middleton. "Methods for diagnosing mastitis." *Veterinary Clinics: Food Animal Practice* 34.3 (2018): 479-491.
- Afimilk, AfiCollar: Advanced Neck Collar for Cow Monitoring, Web, https://www.afimilk.com/cow-monitoring#afi-collar, accessed: 2021-10-13
- Agriculture, Horticulture, and Dairy Board (AHDB), "Mastitis Control Plan", Web, https://ahdb.org.uk/mastitis-control-plan, accessed: 2021-09-28
- Davison, C., et al. "Predicting feed intake using modelling based on feeding behaviour in finishing beef steers." Animal 15.7 (2021): 100231.
- DEF CON 29 Sick Codes The Agricultural Data Arms Race Exploiting a Tractor Load of Vulns [video], DEFCON Conference, https://www.youtube.com/watch?v=zpouLO-GXLo, 2021
- Fullwood Packo, M²erlin, Web, https://fullwoodpacko.com/solutions/robotic-milking/merlin/, accessed: 2021-10-13
- GlasData, Web, https://glas-data.co.uk/, accessed: 2021-10-13

References #2

- Jensen, D., et al. "Comparison of data driven mastitis detection methods." *Precision Livestock Farming'19*. Teagasc, 2019. 626-632
- Khatun, M., et al. "Development of a new clinical mastitis detection method for automatic milking systems." *Journal of dairy science* 101.10 (2018): 9385-9395.
- Martins, Sofia AM, et al. "Biosensors for on-farm diagnosis of mastitis." *Frontiers in bioengineering and biotechnology* 7 (2019): 186.
- The Internet of Food and Farm 2020 The Dairy Trial Herdsman+ [video], Science Animated, on behalf of University of Strathclyde, https://www.youtube.com/watch?v=E4yzgzOHnBY, 2020
- University of Birmingham, Rapid diagnostic test for bovine mastitis on the horizon, 2018, Web, https://phys.org/news/2018-05-rapid-diagnostic-bovine-mastitis-horizon.html, accessed: 2021-10-13
- University of Nottingham, Machine learning could improve the diagnosis of mastitis infections in cows, 2020, Web, https://phys.org/news/2020-03-machine-diagnosis-mastitis-infections-cows.html, accessed: 2021-10-13
- Viguier, Caroline, et al. "Mastitis detection: current trends and future perspectives." Trends in biotechnology 27.8 (2009): 486-493.
- Wollowski, L., et al. "Diagnosis and classification of clinical and subclinical mastitis utilizing a dynamometer and a handheld infrared thermometer", *Journal of Dairy Science*, (2018)