

UvA-DARE (Digital Academic Repository)

Communication interference in sympatrically occurring moth species

Juárez, M.L.; Ruiz, M.J.; Fernández, P.C.; Goane, L.; Villagrán, M.E.; Arce, O.E.A.; Armiñana, A.; Páez Jerez, P.G.; de la Vega, M.H.; Vera, M.T.; Groot, A.T.

DOI

10.1111/eea.12374

Publication date 2016

Document Version
Final published version
Published in
Entomologia Experimentalis et Applicata

LicenseArticle 25fa Dutch Copyright Act

Link to publication

Citation for published version (APA):

Juárez, M. L., Ruiz, M. J., Fernández, P. C., Goane, L., Villagrán, M. E., Arce, O. E. A., Armiñana, A., Páez Jerez, P. G., de la Vega, M. H., Vera, M. T., & Groot, A. T. (2016). Communication interference in sympatrically occurring moth species. *Entomologia Experimentalis et Applicata*, 158(1), 25-33. https://doi.org/10.1111/eea.12374

General rights

It is not permitted to download or to forward/distribute the text or part of it without the consent of the author(s) and/or copyright holder(s), other than for strictly personal, individual use, unless the work is under an open content license (like Creative Commons).

Disclaimer/Complaints regulations

If you believe that digital publication of certain material infringes any of your rights or (privacy) interests, please let the Library know, stating your reasons. In case of a legitimate complaint, the Library will make the material inaccessible and/or remove it from the website. Please Ask the Library: https://uba.uva.nl/en/contact, or a letter to: Library of the University of Amsterdam, Secretariat, Singel 425, 1012 WP Amsterdam, The Netherlands. You will be contacted as soon as possible.

UvA-DARE is a service provided by the library of the University of Amsterdam (https://dare.uva.nl)

Download date:11 Nov 2022



Communication interference in sympatrically occurring moth species

M.L. Juárez^{1,2}*, M.J. Ruiz^{1,2,3}, P.C. Fernández^{2,4}, L. Goane^{1,2}, M.E. Villagrán³, O.E.A. Arce⁵, A. Armiñana¹, P.G. Páez Jerez¹, M.H. de la Vega¹, M.T. Vera^{1,2,#} & A.T. Groot^{6,7#}

¹Cátedra de Terapéutica Vegetal, Facultad de Agronomía y Zootecnia, Universidad Nacional de Tucumán, Florentino Ameghino s/n, 4000 Tucumán, Argentina, ²Consejo Nacional de Investigaciones Científicas y Técnicas (CONICET), Tucumán, Argentina, ³Sección Zoología Agrícola, Estación Experimental Agroindustrial Obispo Colombres, Las Talitas, T4104AUD, Tucumán, Argentina, ⁴Estación Experimental Agropecuaria Delta del Paraná, INTA, Buenos Aires, Argentina, ⁵Cátedra de Biometría y Técnica Experimental, Facultad de Agronomía y Zootecnia, Universidad Nacional de Tucumán, Tucumán, Argentina, ⁶Department of Entomology, Max Planck Institute for Chemical Ecology, Hans-Knöll Strasse 8, 07745 Jena, Germany, and ⁷Institute for Biodiversity and Ecosystem Dynamics, University of Amsterdam Science Park 904, 1098 XH Amsterdam, The Netherlands

Accepted: 27 July 2015

Key words: Helicoverpa gelotopoeon, Heliothis virescens, Neotuerta platensis, heliothines, sex pheromone, antagonist, attraction, inhibition, Lepidoptera, Noctuidae

Abstract

In moth species, females emit a species-specific sex pheromone that is perceived over long distance by conspecific males. The species-specificity in the chemical communication channel is achieved by a combination of unique components in specific ratios and sometimes also by interspecific behavioural antagonists to deter sympatrically occurring heterospecific males. In this study, we determined possible antagonistic effects in *Helicoverpa gelotopoeon* Dyar (Lepidoptera: Noctuidae) males to the major sex pheromone component of sympatrically occurring heliothine moths, Z11-16:Ald, as well as to the sex pheromone of the sympatrically occurring *Heliothis virescens* (Fabricius) (Lepidoptera: Noctuidae) (Z11-16:Ald and Z9-14:Ald). We also explored whether other co-occurring species are attracted to these pheromone blends. Our field experiments showed that the addition of Z11-16:Ald alone or in combination with Z9-14:Ald inhibited trap catches of *H. gelotopoeon* males and that this inhibition depended on the concentration of these compounds. In addition, other moth species were attracted to the blends. Together, our results confirm the antagonistic effect of heterospecific sex pheromone compounds of *H. virescens* to *H. gelotopoeon*.

Introduction

In moth sexual communication, females emit a speciesspecific sex pheromone blend that attracts conspecific males from a distance (Wyatt, 2003; Cardé & Haynes, 2004). The species-specificity is determined by a combination of the components and their relative amounts (Cardé & Haynes, 2004; Symonds & Elgar, 2008). In closely related species, sex pheromones may contain the same pheromone components, albeit in different proportions (Cardé & Haynes, 2004). This overlap in components generates the chance of communication interference and even crossmatings (Mitchell, 1976; Evenden et al., 1999; Symonds & Elgar, 2008). To avoid heterospecific attraction, the pheromone blend may also contain inhibitory compounds, which are known as antagonists (Cossé et al., 1998; Quero & Baker, 1999; Gemeno et al., 2006; Eizaguirre et al., 2007). These antagonistic pheromone compounds thus play a role in maintaining reproductive isolation between closely related species that coexist and have overlapping pheromone blends (Fadamiro & Baker, 1997; Vickers & Baker, 1997; Cardé & Haynes, 2004; Lelito et al., 2008).

South America has ca. 100 species of noctuid moths (Lepidoptera: Noctuidae), many of which have overlapping geographic distributions and share at least part of their host plant range (Pastrana et al., 2004). Particularly in Argentina, among the pests that cause economic

^{*}Correspondence: M.L. Juárez, Cátedra de Terapéutica Vegetal, Facultad de Agronomía y Zootecnia, Universidad Nacional de Tucumán, Florentino Ameghino s/n, 4000 Tucumán, Argentina. E-mail: lau_zoo@yahoo.com.ar

^{*}Shared last authors.

losses, four species of heliothines co-occur: Heliothis virescens (Fabricius), Helicoverpa zea (Boddie), Helicoverpa gelotopoeon Dyar, and the recently introduced Helicoverpa armigera (Hübner). All four species are generalists, with a wide host range, including tobacco (Nicotiana tabacum L.), maize (Zea mays L.), cotton (Gossypium hirsutum L.), soybean (Glycine max L. Merr.), chickpea (Cicer arietinum L.), alfalfa (Medicago sativa L.), and bean (Phaseolus vulgaris L.), among other crops (Reed & Pawar, 1982; Fitt, 1989; Cork & Lobos, 2003; Mastrangelo et al., 2014). In addition, the specialist Heliothis subflexa (Guenée) occurs when Physalis spec. plants are present (Bado et al., 2005).

In South American heliothine moths, (Z)-11-hexadecenal (Z11-16:Ald) is the major sex pheromone component (Roelofs et al., 1974; Vickers et al., 1991; Groot et al., 2005), except H. gelotopoeon, which has (Z)-9-hexadecenal (Z9-16:Ald) as the major pheromone component (Cork & Lobos, 2003). The species-specificity of the pheromone blend in H. virescens, H. zea, and H. armigera is due to the relative amount of minor components (Table 1). For example, in H. virescens the minor component (Z)-9-tetradecenal (Z9-14:Ald) is critical for the attraction of conspecific males (Roelofs et al., 1974; Teal et al., 1986), whereas in H. zea and H. armigera it is the addition of Z9-16:Ald in different proportions (Nesbitt et al., 1980; Pope et al., 1984). In H. gelotopoeon, hexadecanal (16:Ald) is the secondary critical sex pheromone component (Table 1). Interestingly, Z11-16:Ald is absent in the female pheromone blend of this species (Cork & Lobos, 2003).

Behavioural antagonism to pheromone compounds has been reported in these five heliothine species (Table 1). For example, the addition of low amounts of Z9-14:Ald (the secondary component in H. virescens) in a H. zea pheromone blend significantly reduced the captures of H. zea males (Shaver et al., 1982). In addition, traps with

H. virescens and H. zea females placed together reduced the captures of H. zea males (Haile et al., 1973; Lopez & Witz, 1988). Also, the addition of Z11-16:OAc and Z11-16:OH, present in the pheromone of H. subflexa, significantly inhibited the attraction of H. zea males (Fadamiro & Baker, 1997; Lelito et al., 2008) and H. virescens males (Vickers & Baker, 1997; Groot et al., 2006; Lelito et al., 2008). In H. armigera, Z9-14:Ald and Z11-16:OH have also been reported to elicit an inhibitory response (Kehat et al., 1980; Kehat & Dunkelblum, 1990). In H. gelotopoeon, an inhibitory effect was found for Z11-16:Ald (Cork & Lobos, 2003).

As antagonistic behaviour has evolutionary significance and a possible practical application as a pest management tool, we conducted field experiments to compare the response of H. gelotopoeon males in the presence of Z11-16:Ald alone or in combination with Z9-14:Ald, the critical secondary sex pheromone component of H. virescens. In addition, we explored whether other co-occurring species were attracted to the various blends.

Materials and methods

Experimental site and general experimental procedures

Trapping experiments were carried out in two commer-

soybean fields near El Timbó (26°41.841'S, 65°06.834'W) and Las Cejas (26°52.428'S, 64°44.872'W), Tucumán province, northwest Argentina. The experiments were run during the summer season over a period of 3 months (January – March 2014). In each field site, we set up plots and each plot was used for a given experiment. Plots were spaced 30 m apart and consisted of three linear arrangements of traps placed 15 m apart. Inside each linear arrangement, we placed one trap per treatment (i.e., three replicates per treatment). Traps were hung 1.5 m above ground level, and trap position in each linear arrange-

Component	Heliothis virescens	Helicoverpa zea	Helicoverpa armigera	Helicoverpa gelotopoeon	Heliothis subflexa
Z11-16:Ald	++++	++++	++++	Antagonist	++++
Z9-14:Ald	+++	Antagonist	Antagonist		
16:Ald		++		++++	
14:Ald				++	
Z7-16:Ald		++			
Z9-16:Ald		+++	+++	++++	+++
Z11-16:OH Z11-16:OAc	Antagonist Antagonist	Antagonist Antagonist	Antagonist	Antagonist	+++

Table 1 Sex pheromone components of co-occurring heliothine species in South America

^{++++:} major sex pheromone component, +++: critical secondary sex pheromone component, ++: minor sex pheromone component, and antagonist: component that avoids attraction between heterospecifics.

ment within a plot was randomized. In all trapping experiments, the synthetic pheromone blends were placed in locally produced traps (Huber & Hoffmann, 1979). Specifically, traps consisted of 1-l plastic buckets with four equally spaced holes each (5 cm diameter) drilled through the vertical wall, 2 cm below the lid. The buckets contained water with a thin layer of light motor oil to kill the captured males. The septa were fixed by the wire to the underside of lids of traps. Every 2-3 days, trapped moths were collected from the traps, after which the traps were rotated to avoid position effects. Experiments finished when all treatments were permuted over all possible positions within each linear arrangement. The collected males were stored either at 8 °C or in 70% alcohol for species identification.

Male trapping experiments

To determine the effect on the response of *H. gelotopoeon* males and other species to the addition of Z11-16:Ald and Z9-14:Ald to H. gelotopoeon pheromone, four doseresponse experiments were performed (see Table 2). (1) Response of males to high concentrations of Z11-16:Ald: either 10, 50, or 100% of this component was added to the H. gelotopoeon pheromone blend, which consisted of Z9-16:Ald, 16:Ald, and 14:Ald (referred to as Hg blend). (2) Response of males to low concentrations of Z11-16:Ald; either 1 or 10% of this component was added to the Hg blend. (3) Change in the response as a result of the addition of the two critical sex pheromone components of H. virescens pheromone, Z11-16:Ald and Z9-14:Ald (referred to as Hv blend); either 1, 10, 50, or 100% of this blend was added to the Hg blend. (4) Specific comparison of the response of H. gelotopoeon males to the Hg vs. Hg blend with 1% Hv blend, to verify our results of experiment 3 when adding the Hv to the Hg blend at the lowest dose (1%).

Preparation of pheromone lures

Pheromone compounds used to prepare the lures were purchased from Pherobank (Wageningen, The Nether-

Table 2 Amount (µg) of Z11-16:Ald and Z9-14:Ald (Heliothis virescens sex pheromone components) added to Helicoverpa gelotopoeon pheromone blends (16:Ald, 14:Ald, and Z9-16:Ald) used in the various experiments

lands). The treatment solutions were prepared in hexane and contained the major pheromone component of H. gelotopoeon (Z9-16:Ald) plus the corresponding amounts of the other two components, 16:Ald and 14: Ald, in the proportions reported by Cork & Lobos (2003). In addition, and depending on the treatment, the blends also contained different amounts of Z11-16: Ald (experiments 1 and 2) or Z11-16:Ald and Z9-14: Ald (experiments 3 and 4) in the respective proportions (see Table 2). Butylated hydroxytoluene (BHT, 1%) was added to avoid degradation of the compounds. Red rubber septa (Pherobank) were soaked in hexane for 24 h, air dried for 3-4 h, and stored until used. Each septum received 100 µl of the treatment solutions and contained 100 µg of Z9-16:Ald, with all the other components in the corresponding amounts. To confirm the proportions of each compound, each solution was checked on a gas chromatograph (GC) before they were loaded onto the septa. After the addition of the pheromone blend, the septa were dried for 40 min, wrapped in aluminium foil, placed in plastic bags, and preserved at -20 °C. Control traps contained septa soaked only in hexane.

Chemical analysis

To verify the purity and composition of the treatment solutions, GC analysis was performed at the Departamento de Química Aplicada y Alimentos, Facultad de Agronomía, Universidad de Buenos Aires, Argentina, using an Agilent 7890A equipped with a HP-5 column (30 m \times 0.32 mm i.d. \times 0.25 μ m film thickness; Agilent Technologies, Wilmington, DE, USA), and a flame ionization detector (FID). The oven temperature was programmed from 60 °C (held for 2 min) to 180 °C at 15 °C per min, then to 230 °C at 5 °C per min, and to 245 °C at 20 °C min and then held for 10 min. Samples were injected in the splitless mode with the injector purged at 30 s with nitrogen as the carrier gas at 27.6 cm s⁻¹ flow velocity.

Component	Treatment ¹					
	Hg blend	1%	10%	50%	100%	Control ³
16:Ald	100	100	100	100	100	
14:Ald	2	2	2	2	2	
Z9-16:Ald	100	100	100	100	100	
Z11-16:Ald ^{1,2}	_	1	10	50	100	
Z9-14:Ald ²	-	0.05	0.50	2.50	5	

¹In experiments 1 and 2, the addition of 1–100% refers to the addition of Z11-16:Ald.

²In experiments 3 and 4, the addition of 1–100% refers to the addition of Z11-16:Ald and

³The rubber septa were soaked with the solvent hexane only.

Species identification

The species captured in all traps were identified using diagnostic characters of the male genitalia (Hardwick, 1965; Pastrana et al., 2004). Individuals were placed in a Petri dish and, with the aid of fine forceps, the genitalia were dissected from the abdomen and the aedeagus was removed. The aedeagus was then everted, which allowed proper identification. Voucher samples were deposited in the laboratory of Cátedra de Terapéutica Vegetal, Facultad de Agronomía y Zootecnia, Universidad Nacional de Tucumán, Argentina.

Statistical analysis

Data of all experiments were analysed using InfoStat and R software (Di Rienzo et al., 2012; R Core Team, 2015). Each species and site was analysed separately and all treatments, except the control (hexane) with which we did not catch any males, were included in the statistical analysis. For experiments 1-3, the trap catches were log transformed to stabilize the variance. To determine the dose effect of Z11-16:Ald (experiments 1 and 2) or the Hv blend (experiments 3) on the number of H. gelotopoeon males caught per trap, different mixed effect regression models were explored and the model with the least mean square error was chosen. The fixed factor was dose, whereas the random factor was the combination of the linear arrangement and rotation. Experiment 4 was analysed using generalized linear mixed models (GLMM) with Poisson error distribution and log link function using the lme4 package from R (Bates et al., 2014). Dose and site were the fixed factors and the random factor was the combination of rotation and linear arrangement within each site. Least significant difference (LSD) test with Sidak's correction for multiple comparisons was used to compare means among doses

(Bretz et al., 2001). To model trap catches of the other species, we used a non-linear regression for experiment 1 and GLMM for experiment 3.

Results

Helicoverpa gelotopoeon was captured in all experiments. Overall, the field experiments showed that the addition of Z11-16:Ald alone or in combination with Z9-14:Ald inhibited the catches of H. gelotopoeon males in a dose-dependent manner. Specifically, when we tested the effect of Z11-16:Ald to determine an inhibitory effect of H. gelotopoeon males (experiment 1), we found that Z11-16:Ald strongly reduced the response of H. gelotopoeon males: when adding 50 or 100% we hardly caught any males at all, whereas the addition of 10% already reduced the number of males caught from a mean (\pm SEM) of 56.7 \pm 9.3 to 5 ± 2 males per trap in El Timbó and from 102.3 ± 22.7 to 2.3 ± 0.7 males per trap in Las Cejas. The trap catches fitted an exponential function (Figure 1A, Table 3).

When we evaluated lower doses (experiment 2), Z11-16:Ald also reduced the response of *H. gelotopoeon* males. These data fitted a linear function (Figure 1B, Table 3). The addition of 1% Z11-16:Ald reduced the average trap catches from 20.3 \pm 2.9 to 8.7 \pm 3.3 males per trap in El Timbó and from 120.3 \pm 12.2 to 92.3 \pm 5.9 males per trap in Las Cejas. In traps with 10% Z11-16:Ald, we caught $2.3\,\pm\,0.9$ and $21\,\pm\,3.2$ males per trap in El Timbó and Las Ceias, respectively.

When adding the Hv blend to the Hg blend (experiment 3), we also found a reduction in the trap captures. These data fitted an exponential function (Figure 1C, Table 3). The addition of 1% Hv blend reduced the trap

Table 3 Parameters for the regression models obtained to explain the relationship between *Helicoverpa gelotopoeon* and *Neotuerta platensis* males trapped when Z11-16:Ald was added to the Hg blend alone or in combination with Z9-14:Ald ($H\nu$ blend) at various doses in three experiments in soybean fields in El Timbó and Las Cejas, Tucumán, Argentina

Species	Experiment	Site	a	95% CI	b	95% CI	r^2
H. gelotopoeon	1	El Timbó	0.96	0.84-1.08	-0.14	-0.19-[-0.08]	0.71
		Las Cejas	1.23	1.13-1.33	-0.24	-0.32-[-0.16]	0.88
	2	El Timbó	0.71	0.61-0.81	-0.05	-0.07 - [-0.03]	0.49
		Las Cejas	1.56	1.48-1.64	-0.07	-0.09-[-0.05]	0.77
	3	El Timbó	0.94	0.78-1.10	-0.31	-0.41-[-0.21]	0.74
		Las Cejas	1.2	0.98 - 1.42	-0.16	-0.28-[-0.04]	0.79
N. platensis	1	El Timbó	0.04	0.00-0.08	0.03	0.01-0.05	0.52
		Las Cejas	0.12	0.02-0.22	0.02	0.01-0.03	0.50

For experiments 1 and 3: $y = a \times e^{b \times [dose]}$; for experiment 2: $y = a + b \times [dose]$.

Experiment 1: Hg blend with the addition of Z11-16:Ald at 1 and 10%; Experiment 2: Hg blend with the addition of Z11-16:Ald at 10, 50, and 100%; Experiment 3: Hg blend with the addition of Hv blend at 1, 10, 50, and 100%.

catches from an average of 61.7 ± 8.4 to 36.3 ± 4.6 H. gelotopoeon males per trap in El Timbó and from 100 ± 6.7 to 91.7 ± 10.9 males per trap in Las Cejas. Trap captures with 10% Hv blend added to the Hg blend were 0.3 ± 0.3 and 4.7 ± 2.7 males per trap in El Timbó and Las Cejas, respectively. In traps to which 50% Hv blend was added, an average of 0.3 ± 0.3 and 1 ± 1 males per trap were caught in El Timbó and Las Cejas, respectively. With the addition of 100% Hv blend, we captured in total three males in Las Cejas and none in El Timbó.

When we added only the lowest dose of $H\nu$ blend to the Hg blend (experiment 4), in El Timbó we caught an average of 9.7 \pm 3.5 males per trap baited with the Hg blend, compared to 3 \pm 0.6 males per trap baited with Hg blend +1% $H\nu$ blend (Figure 1D). In Las Cejas, the number of males caught in the traps with 1% $H\nu$ blend was significantly reduced from 111.7 \pm 4.4 to 32.7 \pm 7.4 males per trap (Figure 1D).

In addition to H. gelotopoeon, we caught H. virescens males, specifically in traps with the Hg blend to which the Hv blend was added (experiment 3). In El Timbó, we

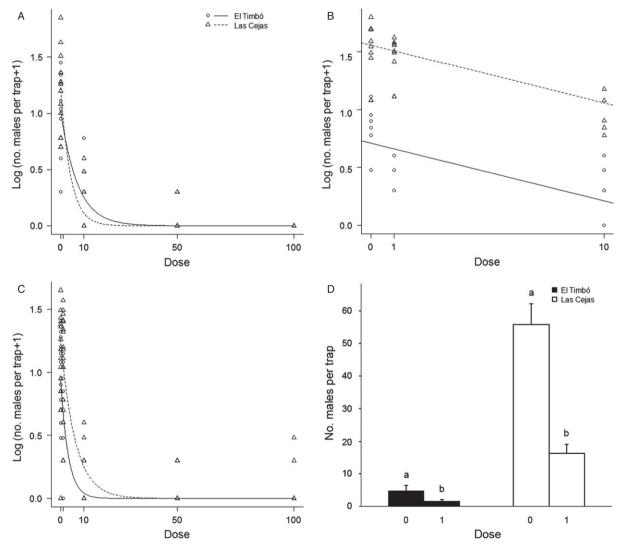
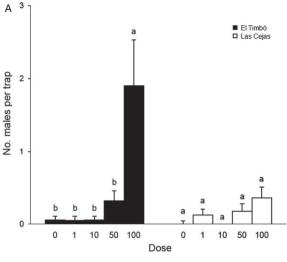
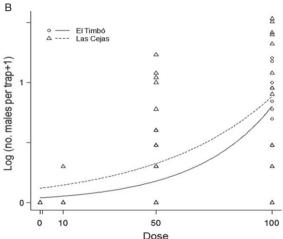
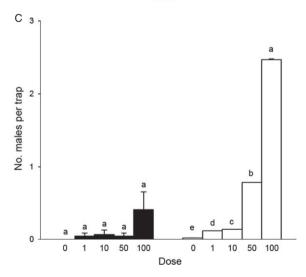


Figure 1 Number of *Helicoverpa gelotopoeon* males per trap in dose-response experiments with various concentrations of Z11-16:Ald and Hv blend added to Hg blend in soybean fields in El Timbó and Las Cejas, Tucumán, Argentina. (A) Experiment 1: addition of 0, 10, 50, or 100% Z11-16:Ald to Hg blend; (B) experiment 2: addition of 0, 1 or 10% Z11-16:Ald to Hg blend; (C) experiment 3: addition of 0, 1, 10, 50, or 100% Hv blend to Hg blend; (D) mean (+ SE) number of males per trap after addition of 0 or 1% Hv blend to Hg blend. The lines in A-C correspond to the mixed effect regression models. Data analysis in D is based on generalized linear mixed models (GLMM): means within a location capped with different letters are significantly different (P<0.05).







found a significant dose-response effect (Figure 2A): in traps with no Hv blend added to the Hg blend, we captured an average of 0.7 \pm 0.3, in traps with the addition of 1 or

Figure 2 Number of other moth species males per trap in doseresponse experiments with various concentrations of Z11-16:Ald and Hv blend added to Hg blend in soybean fields in El Timbó and Las Cejas, Tucumán, Argentina. (A) Mean (+ SE) number of Heliothis virescens males per trap in experiment 3: 0, 1, 10, 50, or 100% Hv blend to Hg blend; (B) number of Neotuerta platensis males per trap in experiment 1: addition of 0, 10, 50, or 100% Z11-16:Ald to Hg blend.; (C) mean (+ SE) number of N. platensis males in experiment 3. In A and C, means within a location capped with the same letter are not significantly different (P>0.05). In B, the lines correspond to the mixed effect regression models.

10% Hv blend we captured 0.7 \pm 0.7 H. virescens males per trap, in traps with 50% Hv blend added to the Hg blend we caught 3.3 \pm 0.9 males, whereas the addition of 100% Hv blend resulted in a trap catch of 19.7 \pm 4.3 H. virescens males per trap. In Las Cejas, we caught much fewer H. virescens males (Figure 2A): in traps with no Hv blend added to the Hg blend, we captured no males, in traps with 1% Hv blend, we caught 1 ± 0.6 males per trap, in traps with 10% Hv blend we did not catch any H. virescens males, in traps with 50% Hv blend added to the Hg blend we caught 1.3 \pm 0.9 males per trap, and in traps with 100% Hv blend we caught 2.7 \pm 0.7 H. virescens males per trap.

Besides H. gelotopoeon and H. virescens, we also caught Neotuerta platensis (Berg) (Lepidoptera: Noctuidae) males at relatively high numbers (Figure 2B and C). Most captures occurred in the Hg blend to which 100% Z11-16:Ald was added alone or in combination with Z9-14:Ald (Figure 2B and C). For experiment 1, in El Timbó, we did not catch any individuals in traps without Z11-16:Ald added to the Hg blend or in traps to which 10% Z11-16:Ald was added. In traps with 50% Z11-16: Ald we caught an average of 4.3 \pm 0.9 males per trap and in traps with 100% Z11-16:Ald we caught 25 \pm 3.8 N. platensis males per trap. In Las Cejas, we captured no males in traps without Z11-16: Ald added to the Hg blend, whereas we caught 0.3 \pm 0.3 males per trap with 10% Z11-16:Ald, 21.3 \pm 3.8 males per trap with 50% Z11-16:Ald, and 67.7 \pm 2.3 males per trap with 100% Z11-16:Ald. These data fitted an exponential function (Figure 2B, Table 3). For experiment 3, in El Timbó we captured no N. platensis males in traps without Hv blend added to the Hg blend; when 1% Hv blend was added to the Hg blend we captured an average of 0.7 ± 0.7 males per trap, in traps with 10% Hv blend we caught 1 \pm 0.6 males per trap, in traps with 50% Hv blend we caught 0.7 ± 0.3 males per trap and in traps to which 100% $H\nu$ blend was added we caught 5.7 \pm 4.2 males per trap. In Las Cejas, the GLMM analysis revealed a significant dose-response effect (Figure 2C): in traps with no Hv

blend added to the Hg blend, we captured an average of 0.3 ± 0.3 N. platensis males per trap, in traps with 1% Hv blend we caught 2 \pm 2 males per trap, in traps with 10% Hv blend we caught 2.3 \pm 1.2 males per trap, in traps with 50% Hv blend we caught 12.7 \pm 2.6 males per trap, and in traps with 100% Hv blend we caught 40 \pm 7.9 males per trap.

Discussion

Our field experiments revealed that both the major sex pheromone component of co-occurring heliothine species, Z11-16:Ald, as well as the Hv blend have an inhibitory effect on H. gelotopoeon males. In addition, other moth species responded in a dose-dependent way.

The compound Z11-16:Ald clearly acts as a strong antagonist for H. gelotopoeon males: significantly fewer H. gelotopoeon males were caught when Z11-16:Ald was present at 10%, whereas at higher doses we hardly caught any H. gelotopoeon males. Cork & Lobos (2003) reported a reduction in trap captures when Z11-16:Ald was present at 1%, although with some variability across the season. We also found variable results at this low dose, depending on the field site, which could be attributable to differences in abundance of H. gelotopoeon: in El Timbó, the number of H. gelotopoeon males caught was lower in all traps compared to the number of males captured in Las Cejas. Thus, it seems that 1% Z11-16:Ald is the response threshold at which the attraction of H. gelotopoeon males can already be inhibited. The addition of the sex pheromone blend of H. virescens (Z11-16:Ald and Z9-14:Ald) also elicited an inhibitory response in H. gelotopoeon males. Whether Z9-14:Ald alone has an inhibitory effect on H. gelotopoeon males remains to be tested. As H. gelotopoeon females do not produce any Z11-16:Ald, the antagonistic effect of Z11-16:Ald alone and in combination with Z9-14:Ald on trap catches of H. gelotopoeon males indicates that communication interference exists between H. gelotopoeon and other co-occurring heliothine moths. This interference could be exploited in pest management strategies, for example by saturating the air with Z11-16:Ald alone or with the pheromone blend of H. virescens, which would likely cause mating disruption in both H. gelotopoeon and H. virescens. Mating disruption is a successful pest management strategy used against other moth species (Witzgall et al., 2010).

Besides the inhibitory response that we found in H. gelotopoeon males, other co-occurring species responded to the blends tested. Heliothis virescens males were captured mostly in traps baited with Hg blend with the addition of 100% Hv blend. The fact that we only caught H. virescens males in traps baited with the Hg blend

and 100% Hv blend confirms that H. virescens males are only attracted when Z9-14:Ald is added (Roelofs et al., 1974; Teal et al., 1986). In addition, we caught many N. platensis males in traps baited with the Hg blend and 50 or 100% of Z11-16:Ald, as well as in traps baited with the Hg blend and 50 or 100% of Hv blend. Neotuerta platensis is distributed in Argentina, Brazil, and Uruguay and associated mostly with plants from the families Fabaceae, Laureaceae, Portulacaceae, Cactaceae, and Vitaceae (Pastrana et al., 2004). Information regarding this species is scarce and to our knowledge there are no records on its impact as a crop pest, nor on its sex pheromone composition. Because traps with the Hg blend alone (Z9-16:Ald, 16:Ald, 14:Ald) did not catch N. platensis males, and the addition of Z9-14:Ald did not increase trap catches of N. platensis, it seems that Z11-16:Ald could be a compound involved in the response of N. platensis males. It would be interesting to analyse the chemical composition in the female sex pheromone gland and determine the response of *N. platensis* to traps baited only with Z11-16:

In summary, our results confirm the antagonistic effect of heterospecific sex pheromone compounds of H. virescens to H. gelotopoeon males. Because the use of antagonistic compounds to hamper the communication channels of insect pests has potential as a pest management tool, it would be useful to explore the use of Z11-16:Ald and Z9-14:Ald in mating disruption experiments. In addition, we found that N. platensis males were attracted to many pheromone blends that we used, especially blends containing as much Hg pheromone as Z11-16:Ald. This indicates that Z11-16:Ald could be involved in the response of *N. platensis* males.

Acknowledgements

We are grateful to Enrique Lobos for the kind donation of the traps. We also thank Martín Salazar (El Timbó) and Agroalas (Las Cejas), for their support and help with the trapping experiments conducted in both fields. We appreciate the help from Daniel Lopez in formatting the figures. We thank two anonymous reviewers for their helpful suggestions and comments. Funding was provided by a CIUNT Research Project to MHV.

References

Bado SG, Cerri AM & Vilella F (2005) Fauna insectil asociada a cultivos de dos especies de Physalis (Solonaceae) en Argentina. Boletín de Sanidad Vegetal, Plagas 31: 321-333.

Bates D, Maechler M, Bolker BM & Walker S (2014) _lme4: Linear Mixed-Effects Models Using Eigen and S4_. R Package v.

- 1.1-7 & ArXiv e-print. Available at: http://arxiv.org/abs/ 1406,5823 (accessed May 2015).
- Bretz F, Genz A & Hothorn LA (2001) On the numerical availability of multiple comparison procedures. Biometrical Journal 43: 645-656.
- Cardé RT & Haynes KF (2004) Structure of the pheromone communication channel in moths. Advances in Insect Chemical Ecology (ed. by RT Cardé & JG Millar), pp. 283-332. Cambridge University Press, Cambridge, UK.
- Cork A & Lobos EA (2003) Female sex pheromone components of Helicoverpa gelotopoeon: first heliothine pheromone without (Z)-11-hexadecenal. Entomologia Experimentalis et Applicata 107: 201-206.
- Cossé AA, Todd JL & Baker TC (1998) Neurons discovered in male Helicoverpa zea antennae that correlate with pheromonemediated attraction and interspecific antagonism. Journal of Comparative Physiology 182: 585-594.
- Di Rienzo RJ, Casanoves F, Balzarini MG, Gonzalez L, Tablada M & Robledo CW (2012) InfoStat v. 2012. Grupo InfoStat, FCA, Universidad Nacional de Córdoba, Córdoba, Argentina.
- Eizaguirre M, Albajes R, López C, Sans A & Gemeno C (2007) Inhibition of pheromone response in Sesamia nonagrioides by the pheromone of the sympatric corn borer, Ostrinia nubilalis. Pest Management Science 63: 608-614.
- Evenden ML, Judd GJR & Borden JH (1999) Simultaneous disruption of pheromone communication in Choristoneura rosaceana and Pandemis limitata with pheromone and antagonist blends. Journal of Chemical Ecology 25: 501-517.
- Fadamiro HY & Baker TC (1997) Helicoverpa zea males (Lepidoptera: Noctuidae) respond to the intermittent fine structure of their sex pheromone plume and an antagonist in a flight tunnel. Physiological Entomology 22: 316-324.
- Fitt GP (1989) The ecology of Heliothis species in relation to agroecosystems. Annual Review of Entomology 34: 17-52.
- Gemeno C, Sans A, López C, Albajes R & Eizaguirre M (2006) Pheromone antagonism in the European corn borer moth Ostrinia nubilalis. Journal of Chemical Ecology 32: 1071-1084.
- Groot A, Gemeno C, Brownie C, Gould F & Schal C (2005) Male and female antennal responses in Heliothis virescens and H. subflexa to conspecific and heterospecific sex pheromone compounds. Environmental Entomology 34: 256–263.
- Groot AT, Horovitz JL, Hamilton J, Santangelo RG, Schal C & Gould F (2006) Experimental evidence for interspecific directional selection on moth pheromone communication. Proceedings of the National Academy of Sciences of the USA 103:
- Haile DG, Snow JW & Goodenough JL (1973) Reduced captures of tobacco budworm and corn earworm males in the electric grid traps baited simultaneously with virgin females of both species. Journal of Economic Entomology 66: 739-740.
- Hardwick DF (1965) The corn earworm complex. Memoirs of the Entomological Society of Canada 97: 5-247.
- Huber RT & Hoffmann MP (1979) Development and evaluation of an oil trap for use in pink bollworm pheromone mass trapping and monitoring programs. Journal of Economic Entomology 72: 695-697.

- Kehat M & Dunkelblum E (1990) Behavioral response male Heliothis armigera (Lepidoptera: Noctuidae) moths in a flight tunnel to combinations of components identified from female sex pheromome glands. Journal of Insect Behavior 3: 75-84.
- Kehat MS, Gothilf E, Dunkelblum E & Greenberg S (1980) Field evaluations of female sex pheromone components of the cotton bollworm, Heliothis armigera. Entomologia Experimentalis et Applicata 27: 188-193.
- Lelito JP, Myrick AJ & Baker TC (2008) Interspecific pheromone plume interference among sympatric heliothine moths: a wind tunnel test using live, calling females. Journal of Chemical Ecology 34: 725-733.
- Lopez JD & Witz JA (1988) Influence of Heliothis virescens sex pheromone dispensers on captures of H. zea males in pheromone traps relative to distance and wind direction. Journal of Chemical Ecology 14: 265-276.
- Mastrangelo T, Paulo DF, Bergamo LW, Morais EGF, Silva M et al. (2014) Detection and genetic diversity of a heliothine invader (Lepidoptera: Noctuidae) from north and northeast of Brazil. Journal of Economic Entomology 107: 970-980.
- Mitchell ER (1976) Inhibition of pheromone perception by male cabbage loopers Lepidoptera-Noctuidae and beet armyworms: proximity vs. atmospheric permeation. Environmental Entomology 5: 770-772.
- Nesbitt BF, Beevor PS, Hall DR & Lester R (1980) (Z)-9-Hexadecenal: a minor component of the female sex pheromone of Heliothis armigera. Entomologia Experimentalis et Applicata 27: 306-308.
- Pastrana JA, Di Iorio OR, Navarro F, Chalup A & Villagran ME (2004) Lepidoptera. Catálogo de Insectos Fitófagos de la Argentina y sus Plantas Asociadas (ed. by HA Cordo, G Logarzo, K Braun & O Di Iorio), pp. 416-515. Sociedad Entomológica Argentina, Buenos Aires, Argentina.
- Pope MM, Gaston LK & Baker TC (1984) Composition, quantification, and periodicity of sex pheromone volatiles from individual Heliothis zea females. Journal of Insect Physiology 30:
- Quero C & Baker TC (1999) Antagonistic effect of (Z)-11-hexadecen-1-ol on the pheromone-mediated flight of Helicoverpa zea (Boddie) (Lepidoptera: Noctuidae). Journal of Insect Behavior 12: 701-710.
- R Core Team (2015) R: A Language and Environment for Statistical Computing. R Foundation for Statistical Computing, Vienna, Austria.
- Reed W & Pawar CS (1982) Heliothis: a global problem. Proceedings of the International Workshop on Heliothis Management (ed. by W Reed & V Kumble), pp. 9-14. Icrisat, Pantanchera, India.
- Roelofs WL, Hill AS, Cardé RT & Baker TC (1974) Two sex pheromone components of the tobacco budworm moth, Heliothis virescens. Life Sciences 14: 1555-1562.
- Shaver TN, López JD Jr & Hartstack AW Jr (1982) Effects of pheromone components and their degradation products on the response of Heliothis spp. to traps. Journal of Chemical Ecology 8:755-762.

- Symonds MRE & Elgar MA (2008) The evolution of pheromone diversity. Trends in Ecology & Evolution 23: 220-228.
- Teal PEA, Tumlinson JH & Heath RR (1986) Chemical and behavioral analyses of volatile sex pheromone components released by calling Heliothis virescens (F.) females (Lepidoptera: Noctuidae). Journal of Chemical Ecology 12: 107-125.
- Vickers NJ & Baker TC (1997) Chemical communication in heliothine moths VII. Correlation between diminished responses to point source plumes and single filaments similarly tainted with a behavioral antagonist. Journal of Comparative Physiology A 180: 523-536.
- Vickers NJ, Christensen TA, Mustaparta H & Baker TC (1991) Chemical communication in heliothine moths III. Flight behavior of male Helicoverpa zea and Heliothis virescens in response to varying ratios of intra and interspecific sex pheromone components. Journal of Comparative Physiology A 169:
- Witzgall P, Kirsch P & Cork A (2010) Sex pheromones and their impact on pest management. Journal of Chemical Ecology 36: 80-100.
- Wyatt TD (2003) Pheromones and Animal Behaviour: Communication by Smell and Taste. Cambridge University Press, Cambridge, UK.