

Aalborg Universitet

Low Vision Services in Denmark: Mapping the Current Stat	Low Vision	Services in	Denmark:	Mapping th	he Current State
----------------------------------------------------------	------------	-------------	----------	------------	------------------

Øien, Turid Borgestrand

Creative Commons License Unspecified

Publication date: 2021

Document Version Publisher's PDF, also known as Version of record

Link to publication from Aalborg University

Citation for published version (APA):

Øien, T. B. (2021). Low Vision Services in Denmark: Mapping the Current State. Poster presented at 24th Rehabilitation World Congress 2021, Aarhus, Denmark.

General rights

Copyright and moral rights for the publications made accessible in the public portal are retained by the authors and/or other copyright owners and it is a condition of accessing publications that users recognise and abide by the legal requirements associated with these rights.

- Users may download and print one copy of any publication from the public portal for the purpose of private study or research.
- You may not further distribute the material or use it for any profit-making activity or commercial gain
 You may freely distribute the URL identifying the publication in the public portal -

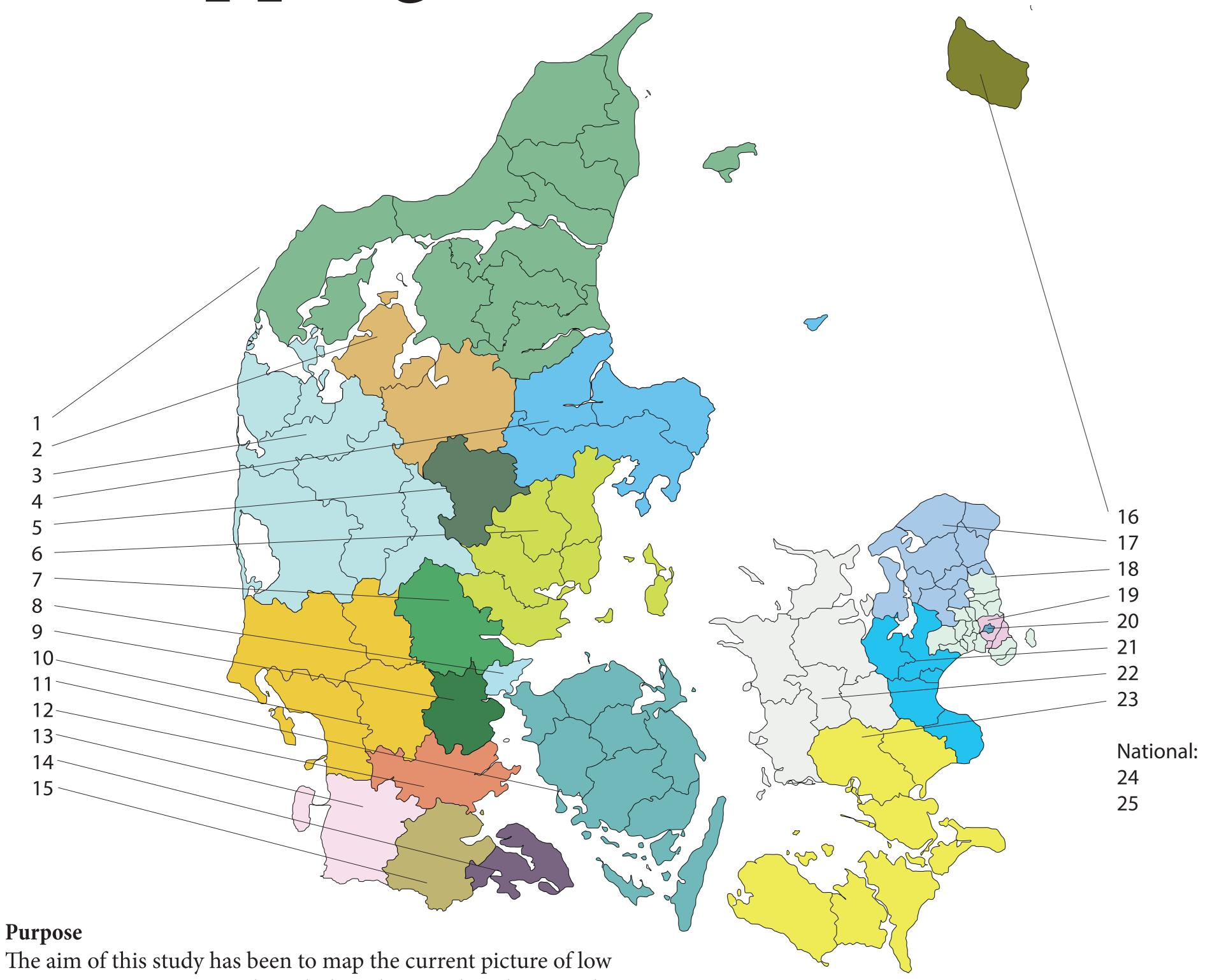
If you believe that this document breaches copyright please contact us at vbn@aub.aau.dk providing details, and we will remove access to the work immediately and investigate your claim.

Low vision services in Denmark

Catchment area

2-6 municipalities7 - 18 municipalities

Mapping the current state



Purpose

vision services in Denmark, including their work and approach to lighting in low vision rehabilitation.

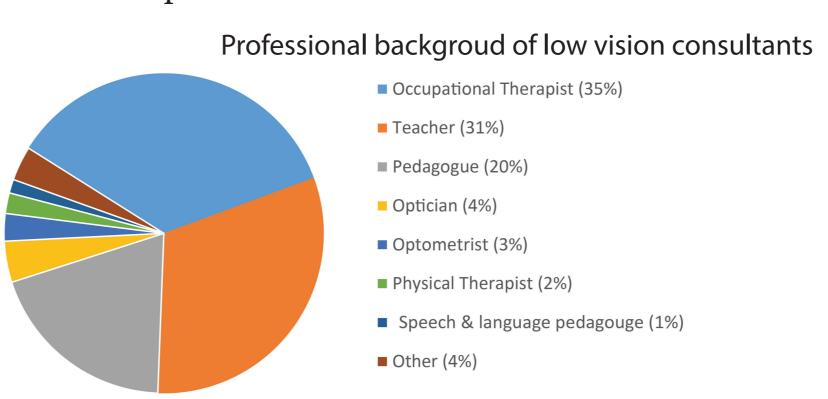
Method

30 semistructured phone interviews were conducted with representatives from the 23 regional and two national low vision centres, regarding:

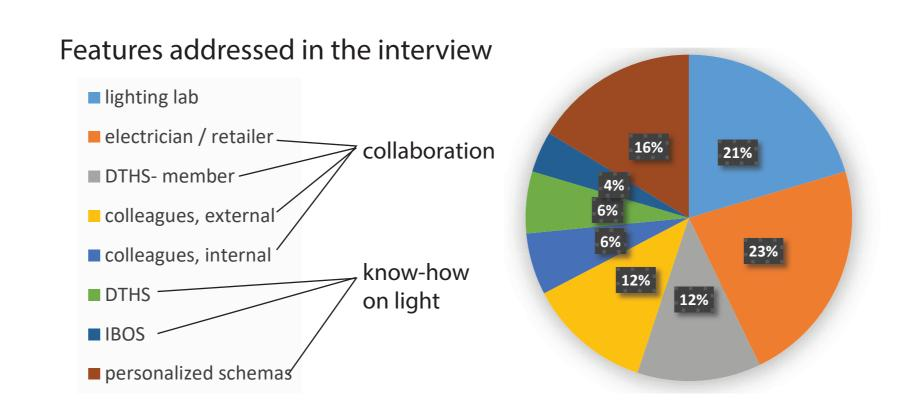
- the organisation, affiliation and appropriation structure
- the professional background of the low vision consultants (LVC)
- their practices concerning lighting assessments.

Findings

The size and catchment area of the 24 centers range from 1 to 22 LVC's, from 1 to 18 municipalities, and 2 of the centers were national. The professional background of the 144 LVC's: occupational therapists (51), teachers (45), social educators / pedagogues (28) and the remaining 20 LVC's represented 10 additional professions.



The mapping show huge diversity across the organisational structure and configuration of professionals, which eventually effects the actual low vision service offered to the citizens. Important aspects addressed in the interviews were the role of the allocation structure in the services, collegial cooperation and sharing of knowledge across the professional network, especially concerning practice knowledge on specific work functions such as the lighting assessments and their role in rehabilitation.



Furthermore, the practices of lighting assessments showed diversity of methods, proportions, facilities and aids, and not at least the degree of rehabilitative or recovery based approach in the assessment. Several interviewees are call for guidelines and standards of domestic lighting in general, and in particular for visually impaired citizens. The lighting standards they use today are based on normal vision and apply to the work environments and not home environments as such.

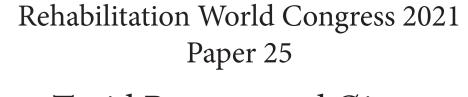
Main findings on lighting:

In the centres, individual consultants specializes in the lighting assessments. This knowledge is often tacit and not made explicit or systematized.

Lighting practices differ across the centres, as:

- a) Some of the large centres develops and accumulate knowledge in interdisciplinary collaboration
- b) Small centres are more mono-disciplinary (often only one LVC), have few lighting cases a year, and less resources for accumulation of knowledge

Consequently, there is a need for standards and guidelines - and for knowledge-sharing across the community of practice

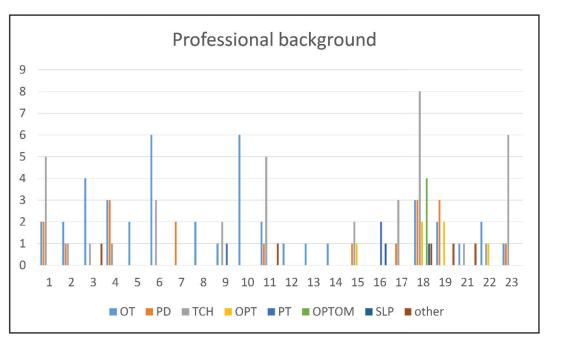


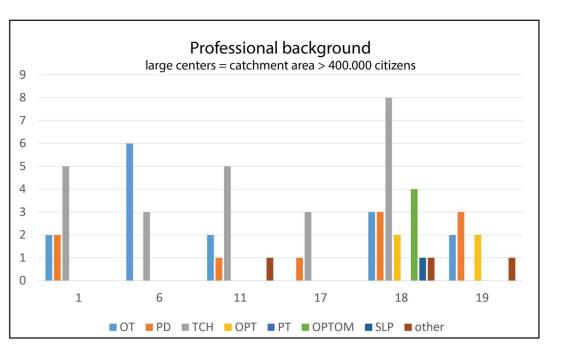
Turid Borgestrand Øien Ph.D, cand.arch tuo@build.aau.dk

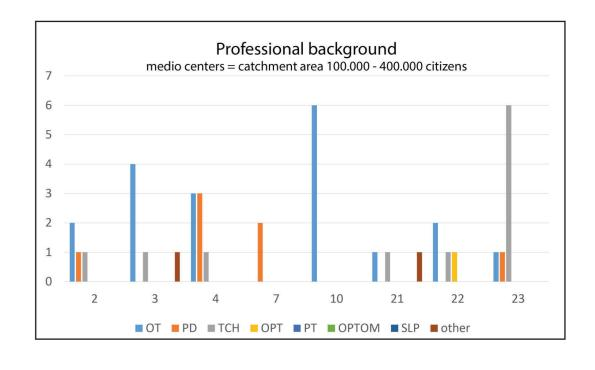
The Department of the Built Environment

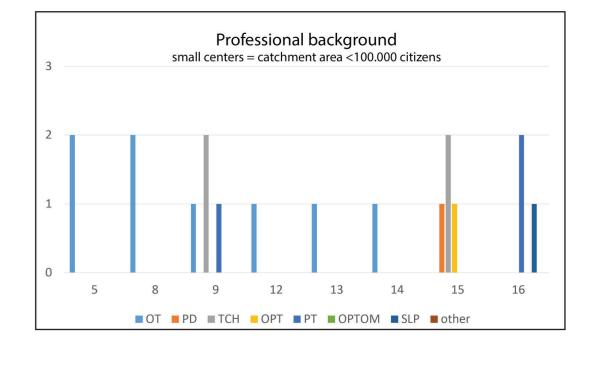


THE VELUX FOUNDATIONS









Acknowledgements

This work have been supported by the Velux foundations.