Projected sensitivity of the LUX-ZEPLIN experiment to the two-neutrino and neutrinoless double β decays of ¹³⁴Xe

D. S. Akerib,^{1,2} A. K. Al Musalhi,³ S. K. Alsum,⁴ C. S. Amarasinghe,⁵ A. Ames,^{1,2} T. J. Anderson,^{1,2} N. Angelides,⁶
 H. M. Araújo,⁷ J. E. Armstrong,⁸ M. Arthurs,⁵ X. Bai,⁹ J. Balajthy,¹⁰ S. Balashov,¹¹ J. Bang,¹² J. W. Bargemann,¹³ D. Bauer,⁷
 A. Baxter,¹⁴ P. Beltrame,⁶ E. P. Bernard,^{15,16} A. Bernstein,¹⁷ A. Bhatti,⁸ A. Biekert,^{15,16} T. P. Biesiadzinski,^{1,2} H. J. Birch,¹⁴
 G. M. Blockinger,¹⁸ E. Bodnia,¹³ B. Boxer,¹⁰ C. A. J. Brew,¹¹ P. Brás,¹⁹ S. Burdin,¹⁴ J. K. Busenitz,²⁰ M. Buuck,^{1,2}
 R. Cabrita,¹⁹ M. C. Carmona-Benitez,²¹ M. Cascella,⁶ C. Chan,¹² N. I. Chott,⁹ A. Cole,¹⁶ M. V. Converse,²² A. Cottle,³
 G. Cox,²¹ O. Creaner,¹⁶ J. E. Cutter,¹⁰ C. E. Dahl,^{23,24} L. de Viveiros,²¹ J. E. Y. Dobson,⁶ E. Druszkiewicz,²² S. R. Eriksen,²⁵
 A. Fan,^{1,2} S. Fayer,⁷ N. M. Fearon,³ S. Fioruci,¹⁶ H. Flaecher,²⁵ E. D. Fraser,¹⁴ T. Fruth,⁶ R. J. Gaitskell,¹² J. Genovesi,⁹
 C. Ghag,⁶ E. Gibson,³ S. Gokhale,²⁶ M. G. D. van der Grinten,¹¹ C. B. Gwilliam,¹⁴ C. R. Hall,⁸ S. J. Haselschwardt,¹⁶
 S. A. Hertel,²⁷ M. Horn,²⁸ D. Q. Huang,⁵ M. C. I. gnarra,^{1,2} O. Jahangir,⁶ R. S. James,⁶ W. Ji,^{1,2} J. Johnson,¹⁰
 A. C. Kaboth,^{29,11} A. C. Kamaha,¹⁸ K. Kamdin,^{16,15} K. Kazkaz,¹⁷ D. Khaitan,²² A. Khazov,¹¹ I. Khurana,⁶ D. Kodroff,²¹
 L. Korley,⁵ E. V. Korolkova,³⁰ H. Kraus,³ S. Kravitz,¹⁶ L. Kreczko,²⁵ B. Krikler,²⁵ V. A. Kudryavtsev,³⁰ E. A. Leason,³¹
 J. Lee,³² D. S. Leonard,³² K. T. Lesko,¹⁶ C. Levy,¹⁸ J. Liao,¹² J. Lin,^{15,16} A. Lindote,¹⁹ R. Linehan,^{1,12} W. H. Lippincott,^{33,24}
 X. Liu,³¹ M. I. Lopes,¹⁹ E. López Asamar,^{19,*} B. López Paredes,⁷ W. Lorenzon,⁵ S. Luitz,¹ P. A. Majewski,¹¹ A. Manalaysa,¹⁶
 L. Mannnio,⁴ N. Marangou,⁷ M. E. McCarthy,²² D. N. McKinsey,

⁴University of Wisconsin-Madison, Department of Physics, Madison, Wisconsin 53706-1390, USA

⁵University of Michigan, Randall Laboratory of Physics, Ann Arbor, Michigan 48109-1040, USA

⁶University College London (UCL), Department of Physics and Astronomy, London WC1E 6BT, United Kingdom

⁷Imperial College London, Physics Department, Blackett Laboratory, London SW7 2AZ, United Kingdom

⁸University of Maryland, Department of Physics, College Park, Maryland 20742-4111, USA

⁹South Dakota School of Mines and Technology, Rapid City, South Dakota 57701-3901, USA

¹⁰University of California, Davis, Department of Physics, Davis, California 95616-5270, USA

¹¹STFC Rutherford Appleton Laboratory (RAL), Didcot OX11 0QX, United Kingdom

¹²Brown University, Department of Physics, Providence, Rhode Island 02912-9037, USA

¹³University of California, Santa Barbara, Department of Physics, Santa Barbara, California 93106-9530, USA

¹⁴University of Liverpool, Department of Physics, Liverpool L69 7ZE, United Kingdom

¹⁵University of California, Berkeley, Department of Physics, Berkeley, California 94720-7300, USA

¹⁶Lawrence Berkeley National Laboratory (LBNL), Berkeley, California 94720-8099, USA

¹⁷Lawrence Livermore National Laboratory (LLNL), Livermore, California 94550-9698, USA

¹⁸University at Albany (SUNY), Department of Physics, Albany, New York 12222-1000, USA

¹⁹Laboratório de Instrumentação e Física Experimental de Partículas (LIP), University of Coimbra, P-3004 516 Coimbra, Portugal

²⁰University of Alabama, Department of Physics & Astronomy, Tuscaloosa, Alabama 34587-0324, USA

²¹Pennsylvania State University, Department of Physics, University Park, Pennsylvania 16802-6300, USA

²²University of Rochester, Department of Physics and Astronomy, Rochester, New York 14627-0171, USA

*elias.asamar@coimbra.lip.pt

[†]Present address: Department of Physics, University of Alberta, Edmonton, Alberta, T6G 2R3, Canada, and Arthur B. McDonald Canadian Astroparticle Physics Research Institute, Queen's University, Kingston, Ontario, K7L 3N6, Canada; sumanta60@gmail.com.

²³Northwestern University, Department of Physics & Astronomy, Evanston, Illinois 60208-3112, USA

²⁴ Fermi National Accelerator Laboratory (FNAL), Batavia, Illinois 60510-5011, USA

²⁵University of Bristol, H.H. Wills Physics Laboratory, Bristol BS8 1TL, United Kingdom

²⁶Brookhaven National Laboratory (BNL), Upton, New York 11973-5000, USA

²⁷University of Massachusetts, Department of Physics, Amherst, Massachusetts 01003-9337, USA

²⁸South Dakota Science and Technology Authority (SDSTA), Sanford Underground Research Facility, Lead, South Dakota 57754-1700, USA

²⁹Royal Holloway, University of London, Department of Physics, Egham TW20 0EX, United Kingdom

³⁰University of Sheffield, Department of Physics and Astronomy, Sheffield S3 7RH, United Kingdom

³¹SUPA, School of Physics and Astronomy, University of Edinburgh, Edinburgh EH9 3FD, United Kingdom

³²IBS Center for Underground Physics (CUP), Yuseong-gu, Daejeon, South Korea

³³University of California, Santa Barbara, California 93106-9530, USA

³⁴Black Hills State University, School of Natural Sciences, Spearfish, South Dakota 57799-0002, USA

³⁵Brandeis University, Department of Physics, Waltham, Massachusetts 02453, USA

³⁶Texas A&M University, Department of Physics and Astronomy, College Station, Texas 77843-4242, USA

(Received 19 May 2021; accepted 19 November 2021; published 10 December 2021)

The projected sensitivity of the LUX-ZEPLIN (LZ) experiment to two-neutrino and neutrinoless double β decay of ¹³⁴Xe is presented. LZ is a 10-tonne xenon time-projection chamber optimized for the detection of dark matter particles and is expected to start operating in 2021 at Sanford Underground Research Facility, USA. Its large mass of natural xenon provides an exceptional opportunity to search for the double β decay of ¹³⁴Xe, for which xenon detectors enriched in ¹³⁶Xe are less effective. For the two-neutrino decay mode, LZ is predicted to exclude values of the half-life up to 1.7×10^{24} years at 90% confidence level (CL) and has a three-sigma observation potential of 8.7×10^{23} years, approaching the predictions of nuclear models. For the neutrinoless decay mode LZ, is projected to exclude values of the half-life up to 7.3×10^{24} years at 90% CL.

DOI: 10.1103/PhysRevC.104.065501

I. INTRODUCTION

Two-neutrino double β (2 ν 2 β) decay is the process by which two neutrons of a given atomic nucleus are converted simultaneously to two protons through the emission of two electrons and two electron antineutrinos:

$$(Z, A) \to (Z+2, A) + 2e^- + 2\bar{\nu}_e.$$
 (1)

This rare process is allowed in the standard model of particle physics (SM) [1]. Its half-life $T_{1/2}^{2\nu}$ scales with Q^{-11} [2], where Q is the energy difference between the initial and final nuclear states, and therefore $2\nu 2\beta$ decays with smaller Q values occur at a lower rate. To date, $2\nu 2\beta$ decay has been directly observed in nine nuclides [3], with measured values of $T_{1/2}^{2\nu}$ up to $(2.165 \pm 0.016_{\text{stat}} \pm 0.059_{\text{sys}}) \times 10^{21}$ years for ¹³⁶Xe [4]. $2\nu 2\beta$ decay is expected to occur in 26 additional nuclides, with values of $T_{1/2}^{2\nu}$ that are typically much larger [5].

¹³⁴Xe is one nuclide for which $2\nu 2\beta$ decay is expected $(Q = 825.8 \pm 0.9 \text{ keV [6]})$ but not yet confirmed experimentally. The corresponding value of $T_{1/2}^{2\nu}$ has been calculated in two different nuclear physics models. The predictions for the interacting boson model approximation (IBM-2), which depend on the axial-vector coupling parameter g_A , are 3.7×10^{24} and 4.7×10^{24} years for the extreme assumptions $g_A = 1.269$ and $g_A = 1$, respectively [7]. The result from the quasiparticle random-phase approximation (QRPA) is 6.09×10^{24} years [8]. Currently the best experimental limit on $T_{1/2}^{2\nu}$ for 134 Xe is 8.7×10^{20} years at 90% confidence level (CL) [9], obtained by EXO-200 using a detector enriched in 136 Xe, with an isotopic abundance of 134 Xe of (19.098 \pm 0.0014)%.

Neutrinoless double β (0 $\nu 2\beta$) decay is an alternative decay mode in which no neutrinos are emitted,

$$(Z, A) \to (Z+2, A) + 2e^{-}.$$
 (2)

This process is not allowed in the SM and has never been observed experimentally, but if neutrinos are Majorana particles then it would exist in the same nuclides in which $2\nu 2\beta$ decay occurs [10,11]. Other extensions of the SM such as supersymmetry or leptoquark theories would also allow for this decay channel [12,13]. The half-life of the $0\nu 2\beta$ decay ($T_{1/2}^{0\nu}$) is expected to scale with Q^{-5} [2], regardless of the specific short-distance mechanisms. Experiments based on ¹³⁶Xe have set the strongest constraints on $0\nu 2\beta$ decay to date, excluding values of $T_{1/2}^{0\nu}$ as large as 1.07×10^{26} years at 90% CL [14]. For ¹³⁴Xe, the strongest constraint on $T_{1/2}^{0\nu}$ has been provided by EXO-200, excluding values up to 1.1×10^{23} years at 90% CL [9].

For light Majorana neutrino exchange, the predicted value of $T_{1/2}^{0\nu}$ depends on the absolute scale of the neutrino masses as [15,16]

$$\frac{1}{T_{1/2}^{0\nu}} = G_{0\nu} |M_{0\nu}|^2 \frac{\langle m_{\beta\beta} \rangle^2}{m_e^2},\tag{3}$$

where $G_{0\nu}$ is the phase-space integral of the leptonic contribution to the decay amplitude, $M_{0\nu}$ is the nuclear matrix element of the decay, and $\langle m_{\beta\beta} \rangle$ is the effective Majorana neutrino mass [17]. Equation (3), combined with the current limits on $0\nu 2\beta$ decay, allows for the exclusion of values of $\langle m_{\beta\beta} \rangle$ down to 0.165 eV at 90% CL [14]. For other $0\nu 2\beta$ decay mechanisms, such as heavy Majorana neutrino exchange or gluino exchange in supersymmetry models with *R*-parity violation (*R* SUSY), the value of $T_{1/2}^{0\nu}$ can still be expressed as

$$\frac{1}{T_{1/2}^{0\nu}} = G_{0\nu} \left| M_{0\nu}^{\mathcal{I}} \right|^2 f^{\mathcal{I}},\tag{4}$$

where $f^{\mathcal{I}}$ is a factor that contains all the dependence on the new physics parameters [18]. The superindex \mathcal{I} in $M_{0\nu}$ indicates that the value of this quantity depends on the $0\nu 2\beta$ decay mechanism (but not on the value of the new physics parameters). The ratio

$$R_{0\nu}(N_1, N_2) \equiv \sqrt{\frac{G_{0\nu}(N_1)T_{1/2}^{0\nu}(N_1)}{G_{0\nu}(N_2)T_{1/2}^{0\nu}(N_2)}},$$
(5)

where N_1 and N_2 denote two different nuclides, satisfies

$$R_{0\nu}(N_1, N_2) = \frac{\left| M_{0\nu}^{\mathcal{I}}(N_2) \right|}{\left| M_{0\nu}^{\mathcal{I}}(N_1) \right|},\tag{6}$$

and is therefore sensitive to the $0\nu 2\beta$ decay mechanism. Pairs of isotopes of the same element such as ¹³⁶Xe and ¹³⁴Xe are of particular interest because theoretical uncertainties in the prediction of $R_{0\nu}$ are expected to partially cancel out. The value of $R_{0\nu}(^{136}Xe, ^{134}Xe)$ has been calculated in the framework of renormalized QRPA, obtaining 2.00 for light Majorana neutrino exchange, 3.12 for heavy Majorana neutrino exchange, and 3.03 for gluino exchange in R SUSY [18].

The energy spectrum of the $2\nu 2\beta$ decay of ¹³⁶Xe extends up to $Q = 2457.83 \pm 0.37$ keV [19], and therefore this process constitutes a background in the search for $2\nu 2\beta$ and $0\nu 2\beta$ decays of ¹³⁴Xe. This background is particularly relevant in dedicated xenon detectors designed to search for $0\nu 2\beta$ decay in ¹³⁶Xe, such as nEXO [20], NEXT [21], KamLAND2-Zen [22], or PandaX-III [23], as they are enriched in this isotope. The LUX-ZEPLIN dark matter (DM) experiment uses natural xenon instead, for which the isotopic abundances of $^{134}\rm{Xe}$ and $^{136}\rm{Xe}$ are 10.44% and 8.87%, respectively. In this detector, the expected DM signal has properties similar to signals from $2\nu 2\beta$ and $0\nu 2\beta$ decays of ¹³⁴Xe, namely, rare single-scattering events in the keV to MeV range, that occur at a rate that scales with the size of the active volume. In addition to a relatively low ¹³⁶Xe content, LZ features a large active mass, very low background levels, accurate fiducialization and good rejection of multiple-scattering events, and hence is expected to be competitive in the search for $2\nu 2\beta$ and $0\nu 2\beta$ decays of ¹³⁴Xe.

This article presents the projected sensitivity of LZ to $2\nu 2\beta$ and $0\nu 2\beta$ decays of ¹³⁴Xe, based on a profile likelihood ratio (PLR) analysis that uses the energy spectrum of events in an optimized fiducial volume. In Sec. II, the LZ experiment is reviewed, focusing on the details that are relevant to this study. Background sources are discussed in Sec. III, and the modeling of signal and background is explained in Sec. IV. The event selection is described in Sec. V. Finally, the sensitivity to the $2\nu 2\beta$ and $0\nu 2\beta$ decays of ¹³⁴Xe is presented in Sec. VI. This section also discusses the potential to constrain

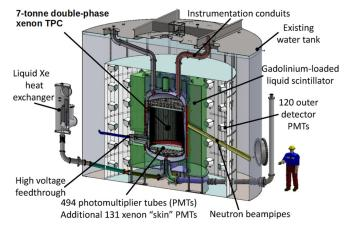


FIG. 1. Cutaway view of the LZ experiment.

the absolute scale of the neutrino masses using the result from the search for the $0\nu 2\beta$ decay of ¹³⁴Xe.

II. THE LUX-ZEPLIN EXPERIMENT

The LZ experiment is optimized for the direct detection of DM in the form of weakly interacting massive particles (WIMPs) [24]. It is expected to begin operations in 2021. It is located at a depth of 1478 m (4300 m water equivalent) in the Davis Campus at the Sanford Underground Research Facility (SURF) [25] in Lead, South Dakota, USA. A schematic of the experiment is shown in Fig. 1. The complete description of LZ is provided in Refs. [26,27], and only details relevant for this study are reviewed here.

The core of the experiment is a cylindrical time-projection chamber (TPC) filled with liquid xenon (LXe), with a small gap at the top filled with gaseous xenon. The TPC is instrumented to measure scintillation and electroluminescence light produced in its volume, with 253 and 241 photomultiplier tubes (PMTs) mounted at the top and the bottom, respectively. The rest of the inner TPC surface is covered by highly reflective polytetrafluoroethylene (PTFE). Four horizontal electrode grids (bottom, cathode, gate, and anode) and a series of titanium rings embedded in the PTFE walls provide a nearly uniform electric field inside the TPC directed along its axis. The TPC is contained in a cryostat made of ultrapure titanium [28].

The active volume of the detector is the region of LXe contained between the cathode and gate grids. Both the diameter and the height of the active LXe volume are 1.46 m, resulting in a mass of 7 tonnes, which corresponds to 741 kg of ¹³⁴Xe. When an incoming particle interacts in the active volume, the kinetic energy of the recoiling nucleus or electron is transferred to the medium, generating a detectable prompt scintillation light (S1) and ionization electrons. The ionization electrons are drifted towards the gaseous xenon phase at the top of the TPC by the applied electric field, where they are extracted from the LXe and then accelerated in the gaseous phase using a higher electric field applied between the gate and anode electrodes, emitting detectable electroluminescence light (S2). The signals measured by LZ consist of the prompt S1 plus the delayed S2 [29]. The delay between the S1 and S2 signals is used to reconstruct the depth of particle interactions, while the distribution of collected light over the photomultipliers in the top array is used to reconstruct the radial position.

The interval of energy to search for the $2\nu 2\beta$ and $0\nu 2\beta$ decays of ¹³⁴Xe extends up to nearly 1 MeV, while the design of the LZ detector is optimized to measure energy depositions below 100 keV. For this reason it is expected that the events in the region of interest of this analysis will be affected by PMT saturation. As in the search for the $0\nu 2\beta$ decay of ¹³⁶Xe, the energy measurement can avoid these effects by using only the S2 signal provided by the bottom PMT array, which is not expected to saturate, even at the highest energies relevant to this analysis [30].

The TPC is surrounded by two active vetoes, which are used to discriminate background events with multiple interaction vertices, and a water tank for passive shielding. The first active veto, called the xenon skin, consists of an instrumented layer of 2 tonnes of additional LXe filling the lateral and bottom spaces between the TPC and the inner cryostat vessel. The xenon skin is optically isolated from the TPC volume and is observed by 98 and 38 independent PMTs mounted at the top of the lateral space and at the bottom of the TPC, respectively. The objective of the xenon skin is to identify multiple-scattering events by measuring scintillation light in coincidence with events in the TPC. The second active veto, called the outer detector (OD), consists of a nearly hermetic layer of 17 tonnes of gadolinium-loaded liquid scintillator (GdLS) surrounding the cryostat, observed by 120 PMTs mounted in the water tank. The main objective of the OD is to identify multiple-scattering neutrons by measuring the ≈ 8 MeV cascade of ν rays from their capture on gadolinium in coincidence with events in the TPC. However, the OD can also detect high-energy depositions from other particles such as external photons. The entire setup is installed inside a nearly hermetic layer of 228 tonnes of ultrapure water. The objective of this passive shielding is to suppress the radiation from outside the experiment and from the OD PMTs. It is also used as an active muon veto.

LZ will conduct a comprehensive calibration program using a variety of radiation sources [27]. In particular, the energy resolution of the detector at the Q value of ¹³⁴Xe will be assessed using an external source of ⁵⁴Mn, which emits a 834.9 keV γ ray after decaying by electron capture to the 2⁺excited level of ⁵⁴Cr. Neutron calibrations will produce short-lived isotopes in the xenon target, such as ¹²⁷Xe, ^{131m}Xe, or ¹³³Xe, which provide characteristic decay lines that can be used to determine the energy resolution around the maximum of the $2\nu 2\beta$ decay spectrum of ¹³⁴Xe (≈ 200 keV). The use of external sources of ²²Na and ²²⁸Th can also be used for that purpose. Additional calibration lines will also be available from the metastable ^{85m}Kr or ^{131m}Xe isotopes that will be regularly injected into the xenon to study the position dependence of the detector response.

III. BACKGROUND SOURCES IN THE SEARCH FOR $2\nu 2\beta$ AND $0\nu 2\beta$

The background assessment is similar to that for other sensitivity studies of LZ, such as for weakly interacting massive particles (WIMPs) [24], the $0\nu 2\beta$ decay of ¹³⁶Xe [30], or new physics via low-energy electron recoils [31]. Six background contributions are found to contribute a significant number of events to the region of interest of the analysis considered here:

- (1) $2\nu 2\beta$ decay of ¹³⁶Xe in LXe: The isotopic abundance of ¹³⁶Xe in natural xenon is 8.9%, which implies 646 kg of this isotope in the active volume. The halflife of this decay is $(2.165 \pm 0.016_{\text{stat}} \pm 0.059_{\text{sys}}) \times 10^{21}$ years [4], and therefore approximately 3.56 million events are expected for a live time of 1000 days. The energy spectrum extends up to $Q = 2457.83 \pm 0.37$ keV [19].
- (2) Gamma rays from radioactivity in experiment components and cavern walls: This radiation is caused by deexcitation of daughter nuclei after alpha or β decays occurring in materials surrounding the LXe volume. Radioactive contaminants include nuclides of the ²³⁸U and ²³²Th chains, ⁴⁰K, and ⁶⁰Co. The activity of experiment components has been assessed by means of an intensive screening program [32], while that of cavern walls has been determined from an *in situ* measurement of the radiation fluxes [33]. Based on the background model described in Sec. IV, the sources providing the dominant contributions are the rings that shape the electric field, the cryostat vessels, and the cavern walls.
- (3) Decay chain of ²²²Rn dissolved in LXe: ²²²Rn enters LXe by emanation from detector materials and dust, which are estimated to contribute approximately 80%and 20% of the total, respectively [24]. The background is dominated by the β decay of ²¹⁴Pb (Q =1019 keV). The resulting ²¹⁴Bi nucleus is produced directly in the ground state with 9.2% probability, and in this case, a single electron recoil is observed. Otherwise, the β electron is accompanied by γ rays from the deexcitation of the ²¹⁴Bi nucleus, although a single electron recoil can still be observed if such photons escape from the active volume. The subsequent β decay of ²¹⁴Bi is excluded because it is typically detected in coincidence with the alpha decay of its daughter $(^{214}$ Po), which has a half-life of 162 μ s, leading to a 99.99% rejection of ²¹⁴Bi β decays occurring in the active region [30]. Finally, long-lived nuclides are assumed to be extracted from the bulk of the active region before they decay [34]. For this reason, the β decays of ²¹⁰Pb (that has a half-life of 22.6 years) and its progeny are excluded. The activity of ²²²Rn is assumed to be equal to the LZ design requirement of $2 \,\mu \text{Bq/kg}$ [26].
- (4) Decay chain of ²²⁰Rn in LXe: Similar to ²²²Rn, ²²⁰Rn enters LXe by emanation from detector materials and dust. The dominant process is the β decay of ²¹²Pb (Q = 570 keV), which proceeds directly to the ground state of ²¹²Bi with 13.3% probability. In this case the decay is observed as a single electron recoil, without any accompanying γ rays from the deexcitation of the ²¹²Bi nucleus. The β decay of ²¹²Bi can be rejected

with virtually 100% efficiency because it is detected in coincidence with the alpha decay of its daughter, 212 Po, which has a half-life of 0.299 μ s, and for this reason it is excluded from the background model. The activity of 220 Rn is assumed to be 5% that of 222 Rn, based on the ratio seen in LUX [35], and therefore equal to 0.1 μ Bq/kg.

- (5) Beta decay of ⁸⁵Kr dissolved in LXe: This decay proceeds directly to the ground state of ⁸⁵Rb with 99.56% probability, and thus the majority of events consist of a single electron recoil with no accompanying γ rays ("naked" β). The resulting energy spectrum is similar to that of the $2\nu 2\beta$ decay of ¹³⁴Xe, with Q = 698.4keV, and therefore it could have a severe impact on the sensitivity. This fact is further discussed in Secs. VI and VII. The concentration of natural krypton diluted in the xenon volume is assumed to be 0.3 ppt g/g nat Kr/Xe based on the design requirement [26]. This concentration will be achieved by chromatographic separation on charcoal before the start of physics datataking [36] and will be verified in situ using mass spectrometry. In addition, the amount of ⁸⁵Kr can also be determined once data-taking begins by measuring the rate of the subdominant decay branch of this isotope (0.44% branching fraction), which involves detecting a β decay in coincidence with the subsequent γ decay (1.015 μ s half-life). The isotopic abundance of ⁸⁵Kr in natural krypton is assumed to be 2×10^{-11} [37,38].
- (6) Electron recoils from solar neutrino interactions: The spectrum is assumed to be dominated by the pp and ⁷Be neutrinos of the pp chain, and the ¹³N neutrinos of the CNO cycle. Other contributions are expected to be subdominant with respect to the rest of backgrounds considered, and hence are not included.

Liquid xenon flowing through the purification system will not be shielded by the outer detector and the water tank, and therefore it will experience an increased activation rate from environmental thermal neutrons. Among the isotopes resulting from neutron activation, three decay via β emission and are therefore potential background sources for this analysis: ¹³³Xe (Q = 427 keV), ¹³⁵Xe (Q = 1151 keV), and ¹³⁷Xe (Q = 4162 keV). The half-life of these decays is 5.24 days, 9.14 hours, and 3.82 minutes, respectively. After completing the purification cycle, these radioactive isotopes may reach the cryostat and decay in the active volume of the TPC. The corresponding energy deposition would be detected as a single interaction if the β decay proceeds directly to the ground state of the daughter nuclide, or it is accompanied by conversion electrons only. The number of events resulting from these processes was estimated to be subdominant with respect to any of the sources listed above, and to contribute less than 1% to the total background of both the $2\nu 2\beta$ and $0\nu 2\beta$ decays. Consequently, this contribution is not included in the background model.

All the backgrounds discussed above consist of electron recoils. Neutron backgrounds, relevant to the WIMP sensitivity study of LZ [24], consist of nuclear recoils instead. While the total rate for electron recoil backgrounds is $O(10^{-4})$ through $O(10^{-3})$ counts kg⁻¹ day⁻¹ keV⁻¹, the total rate for neutron backgrounds lies below 10^{-8} counts kg⁻¹ day⁻¹ keV⁻¹ in the interval of energies of interest for the current analysis [24]. In addition, this background contribution can be further suppressed thanks to the discrimination between electron recoils and nuclear recoils in LXe. Based on these facts, the neutron background is not included.

IV. SIGNAL AND BACKGROUND MODELS

The $2\nu 2\beta$ and $0\nu 2\beta$ decay signals, and the background contributions 1 and 6 in Sec. III, consist of single-scattering events distributed uniformly in LXe. Their energy spectra are built using existing numerical data or analytical functions as described below. For the remaining background sources, the energy spectra are built from Monte Carlo (MC) simulations generated with BACCARAT [39], a software package based on GEANT4 [40,41] (version 9.5.p02) that provides a generic framework to simulate the response of noble gas detectors. Gaussian smearing is applied to all energy spectra in order to account for detector-resolution effects. The energy resolution function has been calculated using the noble element simulation technique (NEST) software [42,43], assuming the projected detector performance considered in previous sensitivity calculations [24,30,31]. The energy resolution at the maximum of the $2\nu 2\beta$ decay spectrum of ¹³⁴Xe (≈ 200 keV) is approximately 2.6%. At the Q value of these decays (825.8 keV) the resolution is 1.64%.

The energy spectrum of the $2\nu 2\beta$ decay of 134 Xe is built using numerical data provided by the nuclear theory group at Yale University [44,45]. For the $0\nu 2\beta$ decay of 134 Xe, the energy spectrum is modeled as a single line at Q = 825.8 keV. These spectra account for decays to the ground state of the daughter nucleus (134 Ba), and also for decays to the 2^+ state in which the accompanying γ ray (605 keV) is completely measured in the detector [46]. The effect of not fully detecting the accompanying γ ray in the latter case is not modeled due to the absence of a prediction of the relative branching fraction of 134 Xe decays to the 2^+ state of 134 Ba.

Although both $2\nu 2\beta$ and $0\nu 2\beta$ decays of ¹³⁴Xe are assumed to consist of single scatters distributed uniformly over LXe, there is a small probability of having signal events in which bremsstrahlung photons create additional scatters that can be spatially resolved. This probability has been calculated by using a dedicated MC simulation, obtaining (2.13 ± 0.06)% for the $0\nu 2\beta$ decay of ¹³⁴Xe. This fraction is expected to be smaller for the $2\nu 2\beta$ decay of ¹³⁴Xe, because the total kinetic energy of the emitted electrons is less than Q. Based on these results, the contribution of multiple-scattering signal events is neglected.

The energy spectrum of the $2\nu 2\beta$ decay of ¹³⁶Xe is also built using numerical data provided by the nuclear theory group at Yale University [44,45]. This spectrum is normalized to the event rate that corresponds to the expected activity of ¹³⁶Xe, assuming $T_{1/2}^{2\nu}$ equal to 2.165×10^{21} years [4].

For the solar neutrino background, the energy spectrum is built by using an analytical function [47] modified to include the effect of the electron binding energy in xenon atoms [48].

TABLE I. Systematic uncertainties assumed in the normalization of the background sources discussed in Sec. III, included in the PLR as Gaussian nuisance parameters.

Background	Uncertainty [%]
$2\nu 2\beta$ decay of ¹³⁶ Xe	3
Solar neutrinos	2
Beta decay of ⁸⁵ Kr	20
Decay chain of ²²² Rn	10
Decay chain of ²²⁰ Rn	10
Gamma decays outside LXe	20

The spectrum obtained from such function is already normalized to the correct event rate per unit mass.

All the energy spectra obtained from MC simulations are normalized to the event rate that corresponds to the respective expected activities, which were already discussed in Sec. III.

V. EVENT SELECTION

Signal events are selected by requiring single scatters within an energy window between 5 keV and 1 MeV in order to contain the full spectrum of both $2\nu 2\beta$ and $0\nu 2\beta$ decays of ¹³⁴Xe. Multiple scatters in LXe are rejected using standard criteria common to other analyses of LZ [24], which require the energy-weighted dispersion of interaction positions to be below 3 and 0.2 cm along the radial and vertical directions, respectively. These cut values are based on the spatial resolution observed by the LUX experiment [49,50]. Multiple scatters involving the active vetoes of the experiment are rejected by requiring that both the xenon skin and the OD measure an energy deposit below 100 keV within a time window of 100 μ s before and after the primary interaction.

For each decay channel $(2\nu 2\beta \text{ and } 0\nu 2\beta)$ a fiducial volume (FV) is defined as a cylinder with a given radius *r*, minimum height z_{\min} , and maximum height z_{\max} , contained inside the active region. *r*, z_{\min} , and z_{\max} are optimized for each of the two decay channels separately in order to maximize the sensitivity of the analysis. The optimization procedure and the resulting FVs are explained in Sec. VI. By convention, z_{\min} and z_{\max} are measured from the bottom of the sensitive LXe volume. For MC-simulated background samples, the FV cut is applied by only accepting events for which the true position is contained within *r*, z_{\min} , and z_{\max} . For event populations that consist of single scatters distributed uniformly over LXe, the energy spectra is scaled by the ratio of the FV to the total LXe volume.

VI. SENSITIVITY PROJECTIONS

The projected sensitivity of LZ to $2\nu 2\beta$ and $0\nu 2\beta$ decays of ¹³⁴Xe is calculated assuming an experimental live time of 1000 days. For each decay, the sensitivity is defined as the median of the lower limits on the half-life, set at 90% CL, that would be obtained by successive experiments if the background-only hypothesis were true. The calculations use the PLR method with the asymptotic two-sided test statistic [51], which provides a nearly optimal performance and allows the inclusion of systematic uncertainties. The sensitivity is found by performing a frequentist hypothesis test inversion, using the ROOSTATS package [52]. In addition, an analogous calculation is carried out to determine the maximum value of $T_{1/2}^{2\nu}$ that could be observed at the three-sigma level, also using the asymptotic two-sided test statistic.

The PLR developed for this work uses only information from the energy spectrum. The total background spectrum is built by adding the six contributions discussed in Sec. III and scaling the resulting spectrum by the live time. The systematic uncertainty in the normalization of these contributions is accounted for by Gaussian nuisance parameters, following closely the procedure developed in the WIMP sensitivity study of LZ [24] (see Table I). The uncertainty for the $2\nu 2\beta$ decay of ¹³⁶Xe is taken from the latest measurement of its $T_{1/2}^{2\nu}$ [4], while that for the solar neutrinos is taken from their flux measurements [53]. The remaining uncertainties are those estimated for the respective *in situ* background measurements that will be carried out in LZ, based on the performance of such studies in LUX [54,55].

The sensitivity defined above serves as the figure of merit to optimize the FV described in Sec. V. This optimization is carried out separately for each decay channel of ¹³⁴Xe by finding the maximum sensitivity over a range of values of r, z_{\min} , and z_{\max} , using a two-step scanning procedure (see Fig. 2). First, r is scanned while z_{\min} and z_{\max} are fixed to some initial values. Second, z_{\min} and z_{\max} are scanned simultaneously while r is fixed to the value providing the maximum sensitivity in the previous iteration. The values resulting from the FV optimization are r = 68.8 cm, $z_{min} = 5$ cm, and $z_{max} =$ 135 cm for $2\nu 2\beta$ decay, and r = 65 cm, $z_{\min} = 10$ cm, and $z_{\text{max}} = 130$ cm for $0\nu 2\beta$ decay. The resulting FV contains 5.44 and 4.59 tonnes of LXe, respectively. The robustness of each optimization result is checked by redoing the scan over z_{\min} and z_{\max} for the values of r adjacent to the optimal one, and confirming that the sensitivity does not improve.

The sensitivity is found to be 1.7×10^{24} years for $T_{1/2}^{2\nu}$ and 7.3×10^{24} years for $T_{1/2}^{0\nu}$ after 1000 live days. Therefore, it will be possible to reach the domain of the $T_{1/2}^{2\nu}$ predictions from the IBM-2 and QRPA models (see Fig. 3), while the lower limit for $T_{1/2}^{0\nu}$ will improve by almost two orders of magnitude with respect to the existing experimental constraints. In addition, it is found that the three-sigma observation potential of LZ to $T_{1/2}^{2\nu}$ is 8.7×10^{23} years, for the optimal values of r, z_{\min} , and z_{\max} obtained above. If the asymptotic one-sided test statistic is used instead, to allow a direct comparison with previous results [9], the exclusion limits change to 2.2×10^{24} and 9.4×10^{24} years for the $2\nu 2\beta$ and $0\nu 2\beta$ decays, respectively.

Figure 4 shows the energy spectra of signal and background, using the optimal values of r, z_{\min} , and z_{\max} , and assuming the sensitivity values of $T_{1/2}^{2\nu}$ and $T_{1/2}^{0\nu}$ for ¹³⁴Xe. For each analysis a sensitive region (SR) can be defined as the energy interval that maximizes the statistical significance S/\sqrt{B} , where S and B are the total number of signal and background events, respectively. The SR for the $2\nu 2\beta$ decay search is found to be the interval from 5 keV (low-

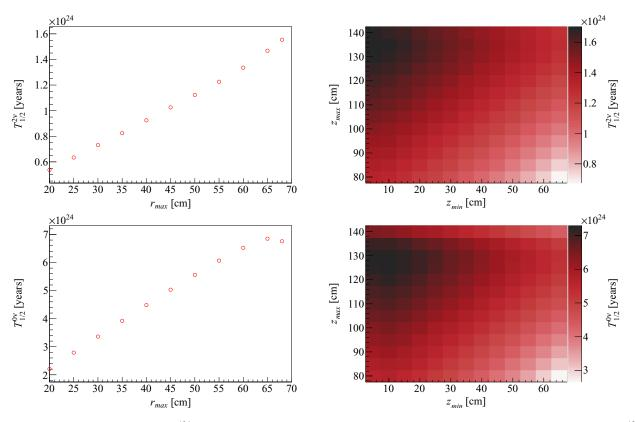


FIG. 2. (top left) Sensitivity to $T_{1/2}^{2\nu}$ of ¹³⁴Xe as a function of r, for $z_{\min} = 25$ cm and $z_{\max} = 125$ cm. (top right) Sensitivity to $T_{1/2}^{2\nu}$ of ¹³⁴Xe as a function of z_{\min} and z_{\max} , for r = 68.8 cm. (bottom left) Sensitivity to $T_{1/2}^{0\nu}$ of ¹³⁴Xe as a function of r, with $z_{\min} = 25$ cm and $z_{\max} = 125$ cm. (bottom right) Sensitivity to $T_{1/2}^{0\nu}$ of ¹³⁴Xe as a function of r, with $z_{\min} = 25$ cm and $z_{\max} = 125$ cm.

energy limit of the analysis) to 250 keV, while that for the $0\nu 2\beta$ decay search is a 40 keV window around Q = 825.8 keV. The total event counts in each SR are summarized in Table II.

As discussed in Sec. III, the search for the $2\nu 2\beta$ decay of ¹³⁴Xe could be severely affected by the background from ⁸⁵Kr decays, given that it is one of the most important contributions

in the SR and its energy spectrum is similar to that of the signal. The impact of this background is assessed by calculating the sensitivity to the $2\nu 2\beta$ decay as a function of the ⁸⁵Kr contamination in LXe. The results are shown in Fig. 5 and indicate that such sensitivity would increase to 3×10^{24} years at 90% CL if the actual ⁸⁵Kr activity is twenty times smaller than the value assumed here. In this case, the LZ observation

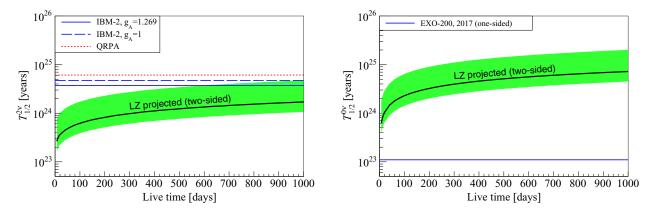


FIG. 3. (left) Sensitivity to the $2\nu 2\beta$ decay of ¹³⁴Xe as a function of the live time of the detector (black), along with the respective statistical uncertainty at 1 σ (green band). The horizontal lines show the predictions for IBM-2 [7], assuming $g_A = 1.269$ (continuous blue) and $g_A = 1$ (dashed blue), and QRPA [8] (dotted red). The current best limit, set by EXO-200 [9], is 8.7×10^{20} years at 90% CL, and therefore lies below the minimum of the vertical axis. (right) Sensitivity to the $0\nu 2\beta$ decay of ¹³⁴Xe as a function of the live time of the detector (black), along with the respective statistical uncertainty at 1 σ (green band). The horizontal line (blue) shows the current best limit, set by EXO-200 [9].

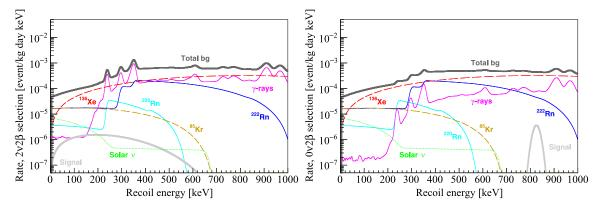


FIG. 4. Energy spectra of the $2\nu 2\beta$ (left) and $0\nu 2\beta$ (right) decays of ¹³⁴Xe, along with those of the background categories described in Sec. III. In each case the signal assumes the respective 90% CL half-life obtained in this study. The spectra were obtained using the event selection described in Sec. V along with the respective optimal FV found in Sec. VI. The curves show the signal (continuous light gray) and the total background (continuous dark gray), along with the partial contributions from the $2\nu 2\beta$ decay of ¹³⁶Xe (dashed red), solar neutrinos (dotted green), the β decay of ⁸⁵Kr (dashed orange), the decay chains of ²²²Rn (continuous blue) and ²²⁰Rn (continuous cyan), and γ rays from the contamination in the detector components and the cavern walls (magenta).

potential for $T_{1/2}^{2\nu}$ would increase to 1.7×10^{24} years at the three-sigma level.

The $0\nu 2\beta$ decay signal consists of a single line at Q = 825.8 keV, and therefore the sensitivity to this process could differ from the prediction above if the actual energy resolution of the experiment departs from the 1.64% value assumed here. The impact of this effect is assessed by calculating the dependence of the sensitivity with the energy resolution, see Fig. 5. It is found that the decrease in sensitivity will be small if the actual energy resolution is slightly worse than the assumed value. For example, the sensitivity would drop to 6.9×10^{24} years if the energy resolution were 1.8%.

The sensitivity obtained for the $0\nu 2\beta$ decay is used to determine the potential of LZ to constrain the absolute scale of the neutrino masses, based on Eq. (3). The value of $G_{0\nu}$ is set to 7.61×10^{-16} (years)⁻¹ [44,45], assuming that the axial-vector coupling constant g_A is equal to 1.269. The value of

 $M_{0\nu}$ depends on the nuclear model considered, being 4.05 and 4.12 for IBM-2 and QRPA, respectively [56,57]. By setting $T_{1/2}^{0\nu}$ equal to the median limit calculated above, the sensitivity to $\langle m_{\beta\beta} \rangle$ is found to be 1.04 and 1.02 eV for IBM-2 and QRPA, respectively. This result is about a factor five above the current best limit obtained by the KamLAND-Zen experiment [14] and the limit expected for LZ [30], both based on the $0\nu 2\beta$ decay of ¹³⁶Xe.

If the $0\nu 2\beta$ decay of 136 Xe were observed then the measurement of $T_{1/2}^{0\nu}$ of 134 Xe would allow us to obtain $R_{0\nu}(^{136}$ Xe, 134 Xe). Using Eq. (5), and given the existing constraints on $T_{1/2}^{0\nu}$ of 136 Xe, it is found that only values of $T_{1/2}^{0\nu}$ of 134 Xe above 2.3 × 10²⁶ years are compatible with the values of $R_{0\nu}(^{136}$ Xe, 134 Xe) quoted in Sec. I. This calculation assumes the values of $G_{0\nu}$ provided by the nuclear theory group at Yale University [44,45]. The sensitivity of LZ to the $0\nu 2\beta$ decay of 134 Xe is below this limit on $T_{1/2}^{0\nu}$, and therefore

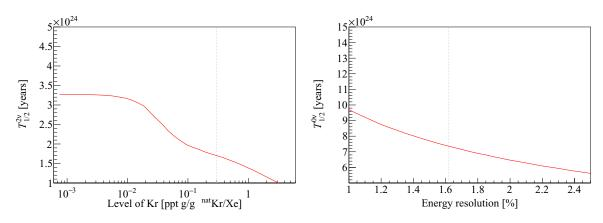


FIG. 5. Dependence of the sensitivity to the $2\nu 2\beta$ decay of ¹³⁴Xe with the level of ⁸⁵Kr contamination in LXe (left), and dependence of the sensitivity to the $0\nu 2\beta$ decay of ¹³⁴Xe with the energy resolution at Q = 825.8 keV (right). The gray dashed line indicates the values assumed in this work, namely 0.3 ppt g/g ^{nat}Kr/Xe and 1.62%, respectively.

TABLE II. Event counts for the background categories discussed in Sec. III for a live time of 1000 days, in the sensitive region of each analysis, using the event selections explained in Sec. V along with the optimized FV requirements found in Sec. VI. The sensitive regions, defined in Sec. VI, are the interval between 5 and 250 keV for the $2\nu 2\beta$ decay, and the window of 40 keV around Q = 825.8 keV for the $0\nu 2\beta$ decay. The event counts are rounded to the precision set by the statistical uncertainty.

Contribution	Counts $2\nu 2\beta$ selection	Counts $0\nu 2\beta$ selection
$2\nu 2\beta$ decay of ¹³⁶ Xe	80 100	119 000
Solar neutrinos	4800	0
Beta decay of 85 Kr	22 200	0
Decay chain of ²²² Rn	22 800	17 000
Decay chain of ²²⁰ Rn	6480	0
Gamma rays	38 200	29 700
Total background	175 000	166 000
Signal	1560	560

it would not be possible to determine $R_{0\nu}(^{136}\text{Xe}, ^{134}\text{Xe})$ with this experiment.

If an opportunity arises to enrich xenon in ¹³⁶Xe to search for $0\nu 2\beta$ with this isotope, the remaining part of xenon would be depleted in ¹³⁶Xe, and could be used to study the decay of ¹³⁴Xe with reduced background levels. This depletion would also favor the DM searches in LZ as ¹³⁶Xe is an important background for these analyses. The dependence of the ¹³⁴Xe decay sensitivity on the isotopic abundance of ¹³⁶Xe is shown in Fig. 6, assuming that the relative abundances among the other isotopes remain unchanged. In particular, if the isotopic abundance of ¹³⁶Xe could be lowered to 1%, the sensitivity to the $2\nu 2\beta$ and $0\nu 2\beta$ decays would improve to 2.1×10^{24} and 1.2×10^{25} years, respectively.

VII. CONCLUSIONS

The sensitivity of the LZ experiment to the $2\nu 2\beta$ and $0\nu 2\beta$ decays of ¹³⁴Xe has been presented, assuming a live time of 1000 days. This experiment, primarily designed to search for

DM particles, consists of a large detector of natural xenon with very low background levels, and therefore provides an exceptional opportunity to also search for these rare decays. The sensitivities have been calculated using the PLR formalism, considering only the information of the energy spectrum in an optimal FV.

LZ has the potential to exclude values of $T_{1/2}^{2\nu}$ up to 1.7×10^{24} years at 90% CL, and observe values of $T_{1/2}^{2\nu}$ up to 8.7×10^{23} years at the three-sigma level, therefore surpassing the current best limit [9] by more than three orders of magnitude and reaching the domain of the predictions provided by nuclear models. If the ⁸⁵Kr contamination in LXe is reduced by a factor of twenty with respect to the current LZ requirement of 0.3 ppt g/g ^{nat}Kr/Xe, it would be possible to observe values of $T_{1/2}^{2\nu}$ up to 1.7×10^{24} years at the three-sigma level. LZ has the potential to exclude values of $T_{1/2}^{0\nu}$ up to 7.3×10^{24} years of $T_{1/2}^{0\nu}$ up to 7.3×10^{24} years at the potential to exclude values of $T_{1/2}^{0\nu}$ up to 7.3×10^{24} years at the potential to exclude values of $T_{1/2}^{0\nu}$ up to 7.3×10^{24} years at the potential to exclude values of $T_{1/2}^{0\nu}$ up to 7.3×10^{24} years at the potential to exclude values of $T_{1/2}^{0\nu}$ up to 7.3×10^{24} years at the potential to exclude values of $T_{1/2}^{0\nu}$ up to 7.3×10^{24} years at the potential to exclude values of $T_{1/2}^{0\nu}$ up to 7.3×10^{24} years at the potential to exclude values of $T_{1/2}^{0\nu}$ up to 7.3×10^{24} years at the potential to exclude values of $T_{1/2}^{0\nu}$ up to 7.3×10^{24} years at the potential to exclude values of $T_{1/2}^{0\nu}$ up to 7.3×10^{24} years at the potential to exclude values of $T_{1/2}^{0\nu}$ up to 7.3×10^{24} years at the potential to exclude values of $T_{1/2}^{0\nu}$ up to 7.3×10^{24} years at the potential to exclude values of $T_{1/2}^{0\nu}$ up to 7.3×10^{24} years at the potential to exclude values of $T_{1/2}^{0\nu}$ up to 7.3×10^{24} years at the potential to exclude values of $T_{1/2}^{0\nu}$ up to 7.3×10^{24} years at the potential to exclude values of $T_{1/2}^{0\nu}$ years at the potential to exclude values of $T_{1/2}^{0\nu}$ years at the potential to exclude values of $T_{1/2}^{0\nu}$ years at the po

LZ has the potential to exclude values of $T_{1/2}^{0\nu}$ up to 7.3 × 10²⁴ years at 90% CL, improving the current best limit [9] by almost two orders of magnitude.

ACKNOWLEDGMENTS

The research supporting this work took place in whole or in part at the Sanford Underground Research Facility (SURF) in Lead, South Dakota. Funding for this work is supported by the U.S. Department of Energy, Office of Science, Office of High Energy Physics under Contract Numbers DE-AC02-05CH11231, DE-SC0020216, DE-SC0012704, DE-SC0010010, DE-AC02-07CH11359, DE-SC0012161, DE-SC0014223, DE-SC0010813, DE-SC0009999, DE-NA0003180, DE-SC0011702, DESC0010072, DE-SC0015708, DE-SC0006605, DE-SC0008475, DE-FG02-10ER46709, UW PRJ82AJ, DE-SC0013542, DE-AC02-76SF00515, DE-SC0018982, DE-SC0019066, DE-SC0015535, DE-SC0019193, DE-AC52-07NA27344, and DOE-SC0012447. This research was also supported by U.S. National Science Foundation (NSF); the U.K. Science & Technology Facilities Council under award numbers ST/M003655/1, ST/M003981/1, ST/M003744/1, ST/M003639/1, ST/M003604/1, ST/R003181/1, ST/M003469/1, ST/S000739/1, ST/S000666/1,

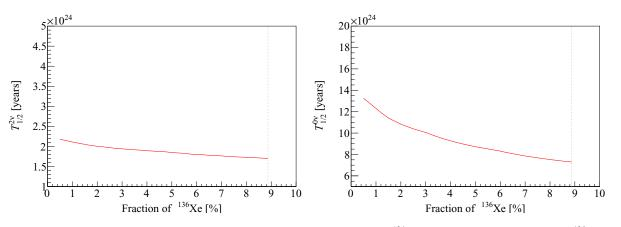


FIG. 6. Dependence of the sensitivity to the $2\nu 2\beta$ (left) and $0\nu 2\beta$ (right) decays of ¹³⁴Xe with the isotopic abundance of ¹³⁶Xe. The gray dashed line indicates the natural isotopic abundance of ¹³⁶Xe, namely, 8.87%.

ST/S000828/1, and ST/S000879/1 (JD); Portuguese Foundation for Science and Technology (FCT) under award numbers PTDC/FIS-PAR/28567/2017; the Institute for Basic Science, Korea (budget numbers IBS-R016-D1). We acknowledge additional support from the STFC Boulby Underground Laboratory in the U.K., the GridPP [58,59] and IRIS Consortium, in particular at Imperial College London and additional support by the University College London (UCL) Cosmoparticle Initiative. This research

- [1] M. Goeppert-Mayer, Phys. Rev. 48, 512 (1935).
- [2] R. Saakyan, Annu. Rev. Nucl. Part. Sci. 63, 503 (2013).
- [3] M. Tanabashi *et al.* (Particle Data Group), Phys. Rev. D 98, 030001 (2018).
- [4] J. B. Albert *et al.* (EXO-200 Collaboration), Phys. Rev. C 89, 015502 (2014).
- [5] W. C. Haxton and G. J. Stephenson Jr., Prog. Part. Nucl. Phys. 12, 409 (1984).
- [6] M. Wang, G. Audi, A. H. Wapstra, F. G. Kondev, M. MacCormick, X. Xu, and B. Pfeiffer, Chin. Phys. C 36, 1603 (2012).
- [7] N. Barros, J. Thurn, and K. Zuber, J. Phys. G 41, 115105 (2014).
- [8] A. Staudt, K. Muto, and H. V. Klapdor-Kleingrothaus, Europhys. Lett. 13, 31 (1990).
- [9] J. B. Albert *et al.* (EXO-200 Collaboration), Phys. Rev. D 96, 092001 (2017).
- [10] E. Majorana, Nuovo Cimento 14, 171 (1937).
- [11] G. Racah, Nuovo Cimento 14, 322 (1937).
- [12] A. Faessler and F. Šimkovic, J. Phys. G 24, 2139 (1998).
- [13] M. Hirsch, H. V. Klapdor-Kleingrothaus, and S. G. Kovalenko, Phys. Rev. D 54, R4207 (1996).
- [14] A. Gando *et al.* (KamLAND-Zen Collaboration), Phys. Rev. Lett. **117**, 082503 (2016).
- [15] M. Doi, T. Kotani, H. Nishiura, K. Okuda, and E. Takasugi, Phys. Lett. B 103, 219 (1981).
- [16] M. Doi, T. Kotani, and E. Takasugi, Prog. Theor. Phys. Suppl. 83, 1 (1985).
- [17] M. J. Dolinski, A. W. P. Poon, and W. Rodejohann, Annu. Rev. Nucl. Part. Sci. 69, 219 (2019).
- [18] F. Šimkovic, P. Domin, and A. Faessler, arXiv:hep-ph/0204278.
- [19] M. Redshaw, E. Wingfield, J. McDaniel, and E. G. Myers, Phys. Rev. Lett. 98, 053003 (2007).
- [20] J. B. Albert *et al.* (nEXO Collaboration), Phys. Rev. C 97, 065503 (2018).
- [21] V. Álvarez *et al.* (NEXT Collaboration), J. Instrum. 7, T06001 (2012).
- [22] R. Nakamura, H. Sambonsugi, K. Shiraishi, and Y. Wada, J. Phys.: Conf. Ser. **1468**, 012256 (2020).
- [23] X. Chen et al., Sci. China: Phys., Mech. Astron. 60, 061011 (2017).
- [24] D. S. Akerib *et al.* (LUX-ZEPLIN Collaboration), Phys. Rev. D 101, 052002 (2020).
- [25] K. Lesko, Phys. Procedia 61, 542 (2015).
- [26] B. J. Mount *et al.* (LUX-ZEPLIN Collaboration), arXiv:1703.09144.
- [27] D. S. Akerib *et al.* (LUX-ZEPLIN Collaboration), Nucl. Instrum. Methods Phys. Res., Sect. A **953**, 163047 (2019).

used resources of the National Energy Research Scientific Computing Center, a DOE Office of Science User Facility supported by the Office of Science of the U.S. Department of Energy under Contract No. DE-AC02-05CH11231. The University of Edinburgh is a charitable body, registered in Scotland, with the registration number SC005336. The assistance of SURF and its personnel in providing physical access and general logistical and technical support is acknowledged.

- [28] D. S. Akerib *et al.* (LUX-ZEPLIN Collaboration), Astropart. Phys. 96, 1 (2017).
- [29] V. Chepel and H. Araújo, J. Instrum. 8, R04001 (2013).
- [30] D. S. Akerib *et al.* (LUX-ZEPLIN Collaboration), Phys. Rev. C 102, 014602 (2020).
- [31] D. S. Akerib *et al.* (LUX-ZEPLIN Collaboration), arXiv:2102.11740.
- [32] D. S. Akerib *et al.* (LUX. Collaboration), Eur. Phys. J. C 80, 1044 (2020).
- [33] D. S. Akerib *et al.* (LUX-ZEPLIN Collaboration), Astropart. Phys. **116**, 102391 (2020).
- [34] J. B. Albert *et al.* (EXO-200 Collaboration), Phys. Rev. C 92, 045504 (2015).
- [35] D. S. Akerib *et al.* (LUX Collaboration), Phys. Rev. Lett. **116**, 161301 (2016).
- [36] D. S. Akerib *et al.* (LUX Collaboration), Astropart. Phys. 97, 80 (2018).
- [37] P. Collon, W. Kutschera, and Z.-T. Lu, Annu. Rev. Nucl. Part. Sci. 54, 39 (2004).
- [38] X. Du, R. Purtschert, K. Bailey, B. E. Lehmann, R. Lorenzo, Z.-T. Lu, P. Mueller, T. P. O'Connor, N. C. Sturchio, and L. Young, Geophys. Res. Lett. **30**, 2068 (2003).
- [39] D. S. Akerib *et al.* (LUX Collaboration), Astropart. Phys. **125**, 102480 (2021).
- [40] S. Agostinelli *et al.* (GEANT4 Collaboration), Nucl. Instrum. Methods Phys. Res., Sect. A 506, 250 (2003).
- [41] J. Allison *et al.* (GEANT4 Collaboration), Nucl. Instrum. Methods Phys. Res., Sect. A 835, 186 (2016).
- [42] M. Szydagis, N. Barry, K. Kazkaz, J. Mock, D. Stolp, M. Sweany, M. Tripathi, S. Uvarov, N. Walsh, and M. Woods, J. Instrum. 6, P10002 (2011).
- [43] M. Szydagis *et al.* (NEST Collaboration), Noble element simulation technique v2.0 online (2018), doi:10.5281/zenodo.1314669.
- [44] Nuclear Theory Group, Yale University, nucleartheory.yale.edu
- [45] J. Kotila and F. Iachello, Phys. Rev. C 85, 034316 (2012).
- [46] R. Bernabei, P. Belli, F. Cappella, R. Cerulli, F. Montecchia, A. Incicchitti, D. Prosperi, and C. J. Dai, Phys. Lett. B 527, 182 (2002).
- [47] J. N. Bahcall, Rev. Mod. Phys. 59, 505 (1987).
- [48] J.-W. Chen, Hs.-Ch. Chi, C.-P. Liu and Ch.-P. Wu, Phys. Lett. B 774, 656 (2017).
- [49] D. S. Akerib *et al.* (LUX Collaboration), J. Instrum. 13, P02001 (2018).
- [50] V. Solovov et al., IEEE Trans. Nucl. Sci. 59, 3286 (2012).
- [51] G. Cowan, K. Cranmer, E. Gross, and O. Vitells, Eur. Phys. J. C 71, 1554 (2011).

- [52] L. Moneta, K. Cranmer, G. Schott, and W. Verkerke, PoS 093, 057 (2010).
- [53] J. N. Bahcall and A. M. Serenelli, Astrophys. J. 626, 530 (2005).
- [54] D. S. Akerib *et al.* (LUX Collaboration), Astropart. Phys. 62, 33 (2015).
- [55] A. Bradley *et al.* (LUX Collaboration), Phys. Procedia 61, 658 (2015).
- [56] J. Barea, J. Kotila, and F. Iachello, Phys. Rev. C 91, 034304 (2015).
- [57] F. Šimkovic, V. Rodim, A. Faessler and P. Vogel, Phys. Rev. C 87, 045501 (2013).
- [58] P. J. W. Faulkner *et al.* (GridPP Collaboration), J. Phys. G: Nucl. Phys. **32**, N1 (2005).
- [59] D. Britton *et al.*, Philos. Trans. R. Soc. London A 367, 2447 (2009).