

Journal of Chemistry, Environmental Sciences and its Applications Journal homepage: https://jce.chitkara.edu.in/



Cyclopentadienyl System: Solving the Secular Determinant, π Energy, Delocalization Energy, Wave Functions, Electron Density and Charge Density

Vikram R. Jadhav¹, Y.R. Baste², Jamdhade Madhuri³ and Wadhawane Pooja⁴

^{1,3,4}K.K. Wagh Art's, Commerce and Science College, Pimpalgaon Baswant, Maharashtra-422209, India ²K. S. K. W. Arts, Science and Commerce College, Uttamnagar, Cidco, Nashik, Maharashtra-422010, India

¹mevikramjadhav@gmail.com (Corresponding Author) ²yogeshwarbaste@yahoo.co.in ³jamdhademadhuri6@gmail.com ⁴pujawadhawane98@gmail.com

ARTICLE INFORMATION

Received: October 04, 2019 Revised: December 18, 2019 Accepted: January 06, 2020 Published Online: March 10, 2020

Keywords: Charge density, Cyclopentadienyl system, Electron density, Hückel theory, Secular equation



DOI: 10.15415/jce.2020.62002

1. Introduction

The conjugated aromatic cyclic molecules such as benzene, cyclobutene, cyclopentadiene, naphthalene, etc. were investigated by Hückel in 1931(Puri, Sharma, Pathania & Kaur, 2009). This method further extended by C. Coulson, H. C. Longuet Higgins and R. Hoffmann (Puri, Sharma, Pathania & Kaur, 2009). In the fully conjugated system, there is present of alternate double bonds, the molecule considers as planer. In the nth number of carbon atoms in a molecule, shows sp² hybridization (planer), 2p, orbital involved in the hybridization, sigma bond is formed when an axial overlapping between the half-filled atomic orbitals and pi bond is formed by the lateral or side wise overlapping of a half-filled atomic orbitals. Here each 2p, orbital is perpendicular to the molecular plane. According to the linear combination of molecular orbital approximation (Puri, Sharma, Pathania & Kaur, 2009) (LCAO), the wave function of molecular orbital is written as

$$\Psi_i = \sum_{j=1}^n C_{ij} \Phi_j$$

ABSTRACT

In this study, characteristics of Hückel strategy, were abused to acquire some significant outcomes, through a theoretical technique with which it is conceivable to get secular equations, π energy, wave functions, electron density and charge density, as an account of cyclopentadienyl system i.e. $C_5H_5^+$ (cation), $C_5H_5^-$ (anion), and $C_5H_5^+$ (radical) and permitting the expression of delocalization energy of conjugated cyclopentadienyl ring framework. Here, it was presented the secular determinant of the Hückel technique and applied to cyclopentadienyl system framework so as to communicate their orbital energies of cyclopentadienyl system. It is settled by the Hückel strategy and applied by the assumptions for nearby comparability such as coulomb integrals, exchange integrals and overlap integrals. This simple way hypothetical strategy will allow to graduate and post graduate understudies to understanding the investigation of stable configuration, electron and charge density and also other parameters.

Where, $\Phi_j = 2p_z$ orbital of jth carbon atoms. n = number of molecular orbitals.

C_{i,j} = coefficients of i and j values

i = 1,2,3..... n

The Hückel molecular orbital theory of conjugate cyclic molecules is similar to the molecular orbital theory of homonuclear diatomic (Freeman, Tilley, Liable-Sands & Rheingold, 1996). In the Hückel molecular orbital theory (Freeman, 1980; Yates, 2012), the basic functions are 2p atomic orbitals, whereas in the H₂ the basic functions are of the 1s atomic orbitals. Hückel made the following assumptions as, Coulomb integral, exchange integral and overlap integral (Puri, Sharma, Pathania & Kaur, 2009). All overlap integrals are zero, coulomb integral (α), refers to the energy of an electron in the 2p, orbital on the ith carbon atom. The exchange or resonance integral represents the energy of interaction of two atomic orbitals. Additional information regarding the Hückel molecular orbital theory is given in an elsewhere (Puri, Sharma, Pathania & Kaur, 2009). To be aromatic, a molecule must be cyclic and planer and it must have cyclic electron cloud π , it must satisfy Hückel rule (4n+2) π electrons. However, the number of p orbitals participating in the pi system does not necessarily have to be equal to the number of pi electrons (Slee & Macdougall, 2019). Therefore, anions, cations, and radicals can also be aromatic and the Hückel rule can also be applied accordingly.

Cyclopentadienyl cation is formed from cyclopentadiene as shown in Figure 5, when the hydride anion is removed from sp³ hybridised carbon atom (Jadhav, 2018) in the ring framework, to achieved sp² carbon atom, so the cyclic cyclopentadienyl cation (Chalyavi *et al.*, 2013) is planar and a cyclic π electron cloud as shown in Figure 2. However, it does not obey Hückel rule (4π) electrons. Therefore, it is antiaromatic.

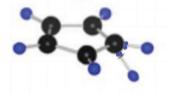


Figure 1: Cyclopentadiene.

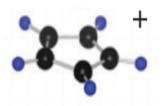


Figure 2: Cyclopentadienyl cation $[C_5H_5]^+$.

The abstraction of a hydrogen atom from the carbon of the sp³ hybrid ring produces the cyclopentadienyl radical as shown in Figure 5. The carbon hybridisation is transformed into sp². Like the cyclopentadienyl cation, the cyclopentadienyl radical does not conform to Hückel rule, since it has five π electrons. Therefore, it is not aromatic.

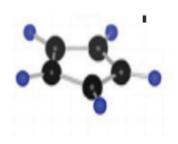


Figure 3: Cyclopentadienyl radical [C₅H₅]⁻.

The abstraction of a proton from the sp³ hybrid carbon (Jadhav, 2018) ring produces the cyclopentadienyl anion (Breton, 1997) as shown as Figure 5. The carbon hybridisation also changed in sp². The cyclic cyclopentadienyl anion is planer, has cyclic π electron cloud and complies with Hückel rule. Therefore, cyclopentadienyl anion is a relatively stable aromatic species³. Consequently, unlike the cyclopentadienyl and radical cation, it can be easily obtained through the basis treatment. The cyclopentadienyl cation and the radical are remarkably unstable and reactive species.

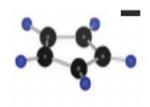


Figure 4. Cyclopentadienyl anion $[C_5H_5]^-$

In modern computation (Litofsky & Viswanathan, 2015; Slee & Macdougall, 1988) all the resonance integrals and overlap would be included but an indication of the molecule parameters can be obtained with the help of Hückel approximation. The difficulties arising from the severe assumptions of Hückel method have been overcome for more sophisticated theories that helpful to understanding the systems parameters (Jadhav *et al.*, 2020) as shapes or geometries, π energies (Atkins & Paula, 2006), delocalization energy electron (Atkins & Paula, 2006; Jadhav *et al.*, 2020) and charge density (Atkins & Paula, 2006) and consequently, to predict the stability of a cyclic molecular system (Puri, Sharma, Pathania & Kaur, 2009; Jadhav *et al.*, 2020).

2. Theoretical Method

2.1. Formation of Cyclopentadiene System

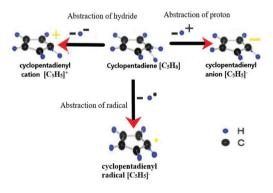


Figure 5. Cyclopentadienyl system i.e. formation of cation, anion and radical species.

2.2. Secular determinant for cyclopentadienyl system

 $C_5H_5^+$ (cation), $C_5H_5^-$ (anion), and $C_5H_5^-$ (radical). The number of carbon atoms is the same in three system, so the secular determinant is unchanged.

$$\begin{vmatrix} x & 1 & 0 & 0 & 1 \\ 1 & x & 1 & 0 & 0 \\ 0 & 1 & x & 1 & 0 \\ 0 & 0 & 1 & x & 1 \\ 1 & 0 & 0 & 1 & x \end{vmatrix} = 0$$

2.3. Secular Equation: (unchanged for the system)

Consider, the carbon atom (C₁), It is next to atoms C₅ and C₂, then the corresponding secular equation is:

 $XC_1 + C_2 + C_5 = 0$

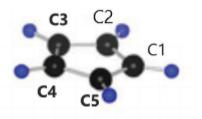


Figure 6. cyclopentadienyl system (Indicated the position of carbon atoms).

- Each secular equation includes 3 non-zero terms.
- All the five secular equations have the same molecular structure, and they can be obtained from each other by permuting the indices.
- It can be solved by using trigonometric functions.
- The trigonometric solutions can be represented by a simple geometric construction i.e. Circle method.

Similarly, for $\rm C_2, \ C_3, \ C_4$ and $\rm C_5$ the secular equation as follows,

$$C_1 + XC_2 + C_3 = 0, C_2 + XC_3 + C_4 = 0,$$

 $C_3 + XC_4 + C_5 = 0, C_1 + C_4 + XC_5 = 0$

2.4. X values: (Unchanged for the system)

The X values can be obtained by solving the secular determinant, $X_1 = -2.000$, $X_2 = -0.618$, $X_3 = -0.618$, $X_4 = 1.618$, $X_5 = 1.618$. Energy levels, $X = \frac{\alpha - E}{\beta}$

2.5. Total π energy

$$E_{\pi} = \sum n_i E_i = n_1 E_1 + n_2 E_2 + n_3 E_3 + n_4 E_4 + n_5 E_5$$

Where, $n_i = number$ of electrons in the ith energy state. $E_i = i^{th}$ energy equation or value.

2.6. Delocalization energy (DE)

D.E = (π electron energy of the system) – (π electron energy of an equivalent number of isolated double bonds).

An odd number of carbon atoms in a conjugated system then the comparison energy is taken to be that of an equivalent number of isolated double bonds plus alpha for the energy of the odd electron.

2.7. Wave functions

The general wave function equation as,

$$\Psi_{i} = a_{1} P_{1} + a_{2} P_{2} + a_{3} P_{3} + a_{4} P_{4} + a_{5} P_{4}$$

Solving the wave functions for the cyclopentadienyl system in terms of coefficients (a) by using the normalized and orthogonalized condition as

$$\int \psi_i \Psi_i \, d\mathbf{X} = 1$$
 ------ (i = j, normalized condition)

$$\int \psi_{i} \Psi_{j} \ dX = 0$$
 ----- (i \neq j, orthogonalized condition)

The wave function for the system as,

$$\begin{split} \Psi_{1} &= \frac{1}{\sqrt{5}} \left(P_{1} + P_{2} + P_{3} + P_{4} + P_{5} \right) \\ \Psi_{2} &= -0.51 P_{1} + 0.63 P_{2} - 0.51 P_{3} + 0.20 P_{4} + 0.20 P_{5} \\ \Psi_{3} &= -0.3717 P_{1} + 0.3717 P_{3} + 0.6015 P_{4} + 0.6015 P_{5} \\ \Psi_{4} &= -0.21 P_{1} - 0.63 P_{2} - 0.20 P_{3} + 0.51 P_{4} + 0.51 P_{5} \\ \Psi_{5} &= 0.6015 P_{1} - 0.6015 P_{3} + 0.3717 P_{4} + 0.3717 P_{5} \end{split}$$

2.8. Electron Density

The total electron density at an atom r is defined as the sum of electron densities contributed by different electrons in each HMO as,

Electron Density $(q_r) = \varepsilon n_i a_i^2$

Where, a_i is the coefficients of the atom r in the ith HMO and n_i is the number of electrons in that HMO. (values of n = 0, 1, or 2).

2.9. Charge Density

In the π system, a neutral carbon is associated with an electron density of 1.0 and so the net charge density is defined by the equation, Charge density = 1-q_r

3. Results and Discussion

In a conjugated cyclic system, the π electrons are delocalized over the entire cyclic system and even the single bonds part takes of the double bond character, even at only presence of delocalized electrons in a system. The molecular parameters as follows which is solved by using Hückel approximation theory,

3.1. Total π energy

• $[\mathbf{C}_{5}\mathbf{H}_{5}]^{\dagger}$ cation:

 $E_{\pi} = 2(\alpha + 2\beta) + 2(\alpha + 0.618\beta)$ = 4\alpha + 5.296\beta

• [C₅H₅] Radical:

 $E_{\pi} = 2(\alpha + 2\beta) + 3(\alpha + 0.618\beta)$ $= 5\alpha + 5.854\beta$

• $[\mathbf{C}_{5}\mathbf{H}_{5}]^{-}$ anion: $E_{\pi} = 2(\alpha + 2\beta) + 4(\alpha + 0.618\beta)$ $= 6\alpha + 6.472\beta$

According to the value of total π energy of a system in which anion species shows high energy indicates more stability.

3.2. Delocalization energy (DE)

• $[\mathbf{C}_{5}\mathbf{H}_{5}]^{+}$ cation: $E_{\text{DE}} = 4\alpha + 5.296 \ \beta - \{2(\alpha + \beta) + 2(\alpha + 0.618\beta)\}$ $= 2\beta$

• [C₅H₅] Radical:

 $E_{\rm DE} = 4\alpha + 5.854 \beta - \{2(\alpha + \beta) + 3(\alpha + 0.618\beta)\} = 2\beta$

• $[\mathbf{C}_{\mathbf{x}}\mathbf{H}_{\mathbf{x}}]^{-}$ anion:

 $E_{\rm DE} = 6\alpha + 6.472 \ \beta - \{2(\alpha + \beta) + 4(\alpha + 0.618\beta)\} = 2\beta$

The delocalization energy of a cyclopentadienyl system remains unchanged.

3.3. Electron and charge density

• [C₅H₅] + cation:

Electron Density (q_r), at C₁, q_r = n₁a₁² + n₂a₂² = 2 x ($\frac{1}{\sqrt{5}}$)² + 2 x ($\frac{1}{\sqrt{5}}$)² = 0.800 at C₂, q_r = n₁a₁² + n₂a₂² = 2 x (-0.51)² + 2 x (0.63)² = 1.314 at C₃ q_r = n₁a₁² + n₂a₂²

 $= 2 \times (-0.3717)^2 + 2 \times (0.3717)^2 = 0.552$ at C_4 , $q_1 = n_1 a_1^2 + n_2 a_2^2$ $= 2 \text{ x} (-0.21)^2 + 2 \text{ x} (-0.63)^2 = 0.8820$ at $C_5 q_r = n_1 a_1^2 + n_2 a_2^2$ $= 2 \times (0.6015)^2 + 2 \times (-0.6015)^2 = 1.447$ Charge density = 1 - qAt, $C_1 = 0.200$, $C_2 = -0.314$, $C_3 = 0.4474$, $C_4 = 0.118, C_5 = -0.4472$ • [C,H,] Radical: Electron Density (q_), at C₁, $q_{1} = n_{1}a_{1}^{2} + n_{2}a_{2}^{2}$ $= 2 \times \left(\frac{1}{\sqrt{5}}\right)^2 + 2 \times \left(\frac{1}{\sqrt{5}}\right)^2 + 1 \times \left(\frac{1}{\sqrt{5}}\right)^2$ = 1.000at C₂, $q_r = n_1 a_1^2 + n_2 a_2^2 + n_3 a_3^2$ $= 2 \text{ x} (-0.51)^2 + 2 \text{ x} (0.63)^2 + 1 \text{ x} (-0.51)^2$ -15741at C₂, $q_1 = n_1 a_1^2 + n_2 a_2^2 + n_3 a_3^2$ $=2 \text{ x} (-0.3717)^2 + 2 \text{ x} (0.3717)^2 + (0.6015)^2$ = 0.9144at C_4 , $q_2 = n_1 a_1^2 + n_2 a_2^2 + n_2 a_3^2$ $= 2 \text{ x} (-0.21)^2 + 2 \text{ x} (-0.63)^2 + 1 \text{ x} (-0.20)^2$ -0.922at $C_5 q_r = n_1 a_1^2 + n_2 a_2^2 + n_3 a_3^2$ $= 2 \text{ x} (0.6015)^2 + 2 \text{ x} (0.6015)^2 + (0.3717)^2$ = 1.585Charge density = $1 - q_{i}$ At, $C_1 = 0.00$, $C_2 = -0.5741$, $C_3 = 0.0856$,

$$C_4 = 0.078, C_5 = -0.5853$$

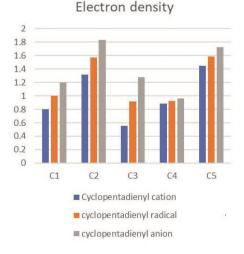


Figure 7: Graphical method of electron density for cyclopentadienyl system.

$[C_5H_5]^-$ (Anion): Electron Density (q.) at C_1 , $q_r = n_1 a_1^2 + n_2 a_2^2$ $= 2 \operatorname{x} \left(\frac{1}{\sqrt{5}}\right)^{2} + 2 \operatorname{x} \left(\frac{1}{\sqrt{5}}\right)^{2} + 2 \operatorname{x} \left(\frac{1}{\sqrt{5}}\right)^{2}$ = 1.200at C₂, $q_r = n_1 a_1^2 + n_2 a_2^2 + n_3 a_3^2$ $= 2(-0.51)^{2} + 2(0.63)^{2} + 2(-0.51)^{2}$ = 1.834at C₃, $q_r = n_1 a_1^2 + n_2 a_2^2 + n_2 a_2^2$ $= 2(-0.3717)^2 + 2(0.3717)^2 + 2(0.601)^2$ = 1.276at C_4 , $q_r = n_1 a_1^2 + n_2 a_2^2 + n_3 a_3^2$ $= 2(-0.21)^{2} + 2(-0.63)^{2} + 2(-0.20)^{2}$ = 0.962at $C_5 q_r = n_1 a_1^2 + n_2 a_2^2 + n_2 a_2^2$ $= 2(0.6015)^2 + 2(0.6015)^2 + 2(0.3717)^2$ = 1.723Charge density = $1 - q_{r}$ At, $C_1 = -0.200$, $C_2 = -0.8342$, $C_3 = -0.2762$, $C_4 = 0.038, C_5 = -0.7235$

Conclusion

This study has obtained theoretical results on the cyclopentadienyl system i.e. $C_5H_5^+$, $C_5H_5^-$ and $C_5H_5^-$, Which gives the same delocalization energy (2 β) in terms of a system, the pi energy of a system is different, its shows that cyclopentadienyl anion is more stable, the stability trend as, $C_5H_5^+$ (cation, antiaromatic) < $C_5H_5^-$ (radical, nonaromatic) < $C_5H_5^-$ (anion, aromatic). It also shows that the electron and charge density can yield electronic properties, the graphical method as shown in Figure 7, indicates that high electron density of cyclopentadienyl anion at each carbon atom, it is representation of the probability of finding electron more around the carbon atoms. Consequently, students easily get idea about the molecular parameters of the cyclopentadienyl system.

Acknowledgements

I would like to thankful to Prof (Dr) R. D. Darekar, Prof B. S. Shinde (HOD, Chemistry Dept), Prof Arun M. Bhagare and Dr Akshay Dhaygude, who always supported and encourage for this work.

References

- Atkins, P. & Paula, J. de (2006). Physical Chemistry. Eight Edition, Oxford University Press.
- Breton, G.W. (1997). Generation and Observation of the Cyclopentadienyl Anion: A Negatively Charged Aromatic Molecule. *Chem. Educator*, 2, 1–8. https://doi.org/10.1007/s00897970152a
- Chalyavi, N., *et al.* (2013). Electronic Spectroscopy of the 1,3-Cyclopentadiene Cation (C5H+6). *J. Phys. Chem. A*, 117(44), 11276-11281. https://doi.org/10.1021/jp408449e
- Freeman, F. (1980). Hückel molecular orbital theory (Yates, Keith). *J. Chem. Educ.*, 57(10), A296. https://doi.org/10.1021/ed057pA296.3
- Freeman, W.P., Tilley, T.D., Liable-Sands, L.M. & Rheingold, A.L. (1996). Synthesis and Study of Cyclic π-Systems Containing Silicon and Germanium. The Question of Aromaticity in Cyclopentadienyl Analogues. J. Am. Chem. Soc., 118(43), 10457–10468. https://doi.org/10.1021/ja962103g
- Jadhav, V.R. (2018). Straightforward Numerical Method to Understanding the Valence Shell Electron Pair Theory (VSEPR). International Journal of Research & Review, 5(9), 10–13.
- Jadhav, V.R., *et al.* (2020). Theoretical Approach to Understanding an Electron Density, Charge Density and Most Stable Configuration of H3 System. International Journal of Research and Review, 7(3), 477–480.
- Litofsky, J. & Viswanathan, R. (2015). Introduction to Computational Chemistry: Teaching Hückel Molecular Orbital Theory Using an Excel Workbook for Matrix Diagonalization. *J. Chem. Educ.*, 92(2), 291–295. https://doi.org/10.1021/ed500376q
- Puri, B.R., Sharma, L.R., Pathania, M.S. & Kaur, N. (2009). Chapter 2. Chemical bonding: molecular quantum mechanics. Principle of Fundamentals of physical chemistry, 131–195.
- Sayfutyarova, E.R. & Hammes-Schiffer, S. (2019). Constructing molecular π-orbital active spaces for multireference calculations of conjugated systems. Journal of chemical theory and computation, 15(3), 1679–1689. https://doi.org/10.1021/acs.jctc.8b01196
- Slee, T.S. and Macdougall, P.J. (1988). The correspondence between Hückel theory and ab initio atomic charges in allyl ions. *Canadian Journal of Chemistry*, 66(11), 2961–2962. https://doi.org/10.1139/v88-459
- Yates, K. (2012). Hückel molecular orbital theory. Elsevier.



Journal of Chemistry, Environmental Sciences and its Applications

Chitkara University, Saraswati Kendra, SCO 160-161, Sector 9-C, Chandigarh, 160009, India

Volume 6, Issue 2	March 2020	ISSN 2349-7769

Copyright: [© 2020 Vikram R. Jadhav et al.] This is an Open Access article published in Journal of Chemistry, Environmental Sciences and its Applications (J. Chem. En. Sci. A.) by Chitkara University Publications. It is published with a Creative Commons Attribution- CC-BY 4.0 International License. This license permits unrestricted use, distribution, and reproduction in any medium, provided the original author and source are credited.