Asymmetric tosylation of *racemic* 2-hydroxyalkanamides with chiral copper catalyst

Osamu Onomura,* Masaru Mitsuda, My Thi Thuy Nguyen and Yosuke Demizu

Graduate School of Biomedical Sciences, Nagasaki University, 1-14 Bunkyo-machi, Nagasaki 852-8521, Japan

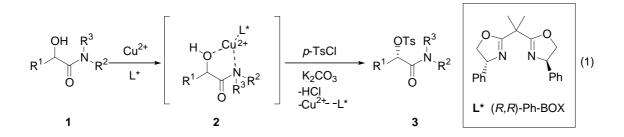
Dedicated to the memory of Professor Yoshihiro Matsumura

Abstract- Kinetic resolution of 2-hydroxyalkanamides was performed by tosylation in the presence of copper(II) triflate and (R,R)-Ph-BOX as a catalyst. This method was successfully applied to a variety of 2-hydroxyalkanamides in high enantioselectivity with up to 92% ee, and then tosylated product was easily transformed into optically active α -amino acid derivatives.

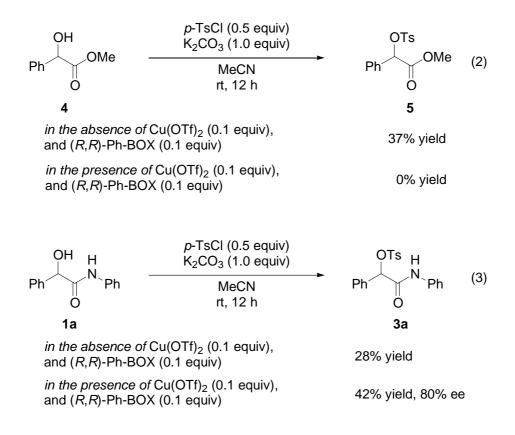
Optically active 2-hydroxyalkanoic acid derivatives are important precursors for biologically active compounds.¹ In particular, optically active 2-sulfonyloxyalkanoic acid derivatives are important precursors of α -amino acids.² A multitude of enzymatic kinetic resolution methods has been developed for preparation of optically pure 2-hydroxyalkanoic acid derivatives.³ To the best of our knowledge, for non-enzymatic methods has been reported only one by Reiser and co-workers in 2005.⁴ We recently reported an efficient method for kinetic resolution of 1,2-diols and *vic*-amino alcohols with copper(II) ion associated with chiral ligand (*R*,*R*)-Ph-BOX⁵ by benzoylation to obtain optically active alcohols with excellent enantioselectivity.⁶ In this communication, we apply our methodology to kinetic resolution of 2-hydroxyalkanamides **1** to afford optically active 2-tosyloxyalkanamides **3** with high yields and enantioselectivities, which is based on molecular recognition by Cu(II)–(*R*,*R*)-Ph-BOX complex to form the activated intermediates **2** followed by tosylation (Eq. 1).⁷

Key words: Asymmetric sulfonylation; 2-Hydroxyalkanamide; 2-Tosyloxyalkanamide, Copper complex

^{*} Corresponding author, Tel +81-95-819-2429, Fax +81-95-819-2476, E-mail onomura@nagasaki-u.ac.jp (O. Onomura)

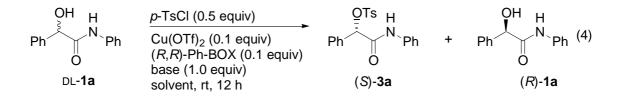


We began on investigation by trying the tosylation of methyl DL-mandelate (4) as a model compound to see whether it was recognized by chiral copper(II) complex. The result showed that in the absence of copper(II) triflate and (R,R)-Ph-BOX the reaction of 4 with TsCl afforded 5 in 37% yield (Eq. 2). However, in the presence of copper(II) triflate and (R,R)-Ph-BOX, any reaction did not proceed. In contrast, DL-mandelanilide (1a) was tosylated more efficiently in the presence of Cu(II)–(R,R)-Ph-BOX than in the absence of it (Eq. 3). These results suggests that 1a might be recognized with Cu(II)–(R,R)-Ph-BOX complex in the same way as kinetic resolution of 1,2-diols.



Next, we investigated the effect of solvents and bases so as to optimize reaction conditions for kinetic resolution of DL-1a by tosylation (Eq. 4).⁸ The results are

summarized in Table 1, which shows a dependence of the yield and % ee of the product **3a** on the used base and solvent. Use of MeCN as a solvent and K_2CO_3 as a base gave tosylated product (*S*)-**3a**⁹ in 42% yield and with a high enantioselectivity (80% ee) and selectivity s^{11} value of 17 (Entry 1). Other solvents except for CH₂Cl₂ (Entry 6) were less effective (Entries 2-5). Although, Na₂CO₃, NaHCO₃ and Li₂CO₃ gave comparable *s* value to K₂CO₃, the yield of (*S*)-**3a** was low (Entries 7-9). In the case of diisopropylethylamine (DIPEA), the yield of (*S*)-**3a** and ee was low compared to that of K₂CO₃ (Entry 10). The result of using 0.05 equiv of Cu(OTf)₂ and (*R*,*R*)-Ph-BOX was slightly inferior to that of using 0.1 equiv of chiral Cu(II) catalyst (Entry 11).



			Product (S)-3a		Recovered (R)-1a		Selectivity
Entry	Solvent	Base	Yield (%)	ee (%) ^b	Yield (%)	ee (%) ^b	S
1	MeCN	K ₂ CO ₃	42	80	52	64	17
2	Et ₂ O	K ₂ CO ₃	44	46	56	25	3
3	THF	K ₂ CO ₃	28	59	62	17	5
4	Toluene	K ₂ CO ₃	15	22	80	5	2
5	AcOEt	K ₂ CO ₃	45	49	53	34	4
6	CH_2CI_2	K ₂ CO ₃	46	78	54	55	14
7	MeCN	Li ₂ CO ₃	13	90	60	18	23
8	MeCN	Na ₂ CO ₃	33	79	48	61	16
9	MeCN	NaHCO ₃	15	86	80	8	14
10	MeCN	DIPEA	23	51	45	20	4
11 ^c	MeCN	K ₂ CO ₃	47	72	47	64	12

Table 1. Kinetic resolution of DL-mandelanilide (DL-1a)^a

^a DL-**1a** (0.5 mmol), Cu(OTf)₂ (0.05 mmol), (*R*,*R*)-Ph-BOX (0.05 mmol), *p*-TsCl (0.25 mmol), base (0.5 mmol) in a solvent (2.0 mL) at rt for 12 h.

^b Determined by HPLC.

^c DL-**1a** (0.5 mmol), Cu(OTf)₂ (0.025 mmol), (*R*,*R*)-Ph-BOX (0.025 mmol), *p*-TsCl (0.25 mmol), K₂CO₃ (0.5 mmol) in MeCN (2.0 mL) at rt for 12 h.

Utilizing the conditions optimized in Table 1, we screened the effect of amide substituents (Eq. 5). The results are shown in Table 2. The *s* value of compound **1b** substituted with chloro atom at the *para* position was slightly lower than that of **1c** with

methyl group (Entries 1 and 2). Whereas aliphatic amide 1d was ineffective (entry 3), N,N-dialkylated mandelamide 1e was asymmetrically tosylated to afford (*S*)-3e with moderate enantioselectivity (68% ee) (Entry 4). This result indicates that N-H group is not essential. Unsubstituted mandelamide (1f) gave high *s* value of 29 with somewhat low conversion (Entry 5).

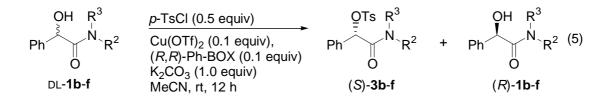


Table 2. Kinetic resolution of DL-mandelamide derivatives (DL-1b-f)^a

				Pr	oduct	(S)- 3b-f	Recovered (R)-1b-f		Selectivity
Entry		R ²	R^3	Yiel	d (%)	ee (%) ^b	Yield (%)	ee (%) ^b	s
1	1b	<i>p</i> -ClPh	н	3b	44	71	48	79	14
2	1c	<i>p</i> -MePh	Н	3c	29	80	65	69	18
3	1d	Cyclohexyl	Н	3d	30	30	52	18	2
4	1e	-(CH ₂)5	5-	3e	50	68	50	73	11
5	1f	Н	Н	3f	28	90	61	43	29

^a **1b-f** (0.5 mmol), Cu(OTf)₂ (0.05 mmol), (*R*,*R*)-Ph-BOX (0.05 mmol), *p*-TsCl (0.25 mmol), K₂CO₃ (0.5 mmol) in MeCN (2.0 mL) at rt for 12 h.

^b Determined by HPLC.

Table 3 summarizes kinetic resolution of various 2-hydroxyalkanamides **1an-az** by tosylation under the optimized reaction condition (Eq. 6).¹² Straight chained 2-hydroxyalkanamides **1an-at** were asymmetrically tosylated to afford corresponding optically active (*S*)-**3an-at** in moderate yield and high enantioselectivity (Entries 1-7). Compound **1au** substituted with *i*Pr group was kinetically resolved with high *s* value of 22 (Entry 8), while compound **1av** substituted with *t*Bu group fell short in terms of yield and enantioselectivity (Entry 9). Both cyclobutylated compound **1aw** and cyclopentylated **1ax** were asymmetrically tosylated to afford (*S*)-**3aw** and (*S*)-**3ax** with the highest *s* value of 61 (Entries 10 and 11), while cyclohexylated **1ay** gave lower *s* value of 18 (Entry 12). Tosylation of lactam **1az** did not almost proceed to afford **3az** (Entry 13). This result might support an intermediary formation of *N*,*O*-chelated intermediate **2** in Eq. 1.

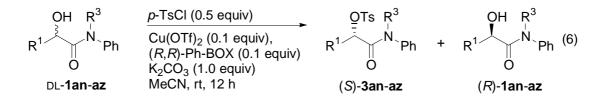


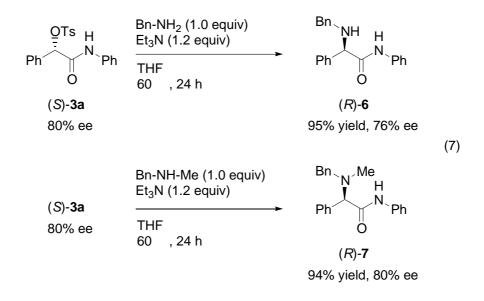
Table 3. Kinetic resolution of DL-1an-az^a

				Product (S)-3an-az		Recovered (R)-1an-az		Selectivity	
Entry	/	R ¹	R^3	Yie	ld (%)	ee (%) ^b	Yield (%)	ee (%) ^b	S
1	1an	Ме	Н	3an	26	90	70	24	24
2	1ao	Et	Н	3ao	44	83	44	61	20
3	1ap	<i>n</i> Pr	Н	Зар	42	85	48	56	22
4	1aq	<i>n</i> Bu	Н	3aq	30	72	59	84	16
5	1ar	allyl	Н	3ar	45	80	45	52	15
6	1as	PhCH ₂ CH ₂	Н	3as	38	87	56	57	26
7	1at	$C_6H_{11}CH_2$	Н	3at	30	80	60	62	17
8	1au	<i>i</i> Pr	Н	3au	40	83	57	69	22
9	1av	<i>t</i> Bu	Н	3av	30	78	66	36	11
10	1aw	Cyclobutyl	Н	3aw	30	92	50	82	61
11	1ax	Cyclopentyl	Н	3ax	42	92	42	82	61
12	1ay	Cyclohexyl	Н	3ay	30	80	64	67	18
13	1az	-CMe ₂ -CH	2-	3az	6	8	86	1	1

^a **1an-az** (0.5 mmol), Cu(OTf)₂ (0.05 mmol), (*R*,*R*)-Ph-BOX (0.05 mmol), *p*-TsCl (0.25 mmol), K₂CO₃ (0.5 mmol) in MeCN (2.0 mL) at rt for 12 h.

^b Determined by HPLC.

Tosyloxyl group is a good leaving group, thus (*S*)-**3a** undergoes S_N2 reaction with primary amine to form *N*-alkylated α -amino acid (*R*)-**6** with a slight degree of racemization in high yield,¹⁵ while *N*,*N*-dialkylated derivative (*R*)-**7** was obtained using secondary amine without any loss of optical purity (Eq. 7).



In conclusion, we have demonstrated a new non-enzymatic method for kinetic resolution of 2-hydroxyalkanamides¹⁶ and converted the chiral tosylated products to optically active α -amino acid derivatives. The mechanistic study of this tosylation and its further synthetic application are underway.

Acknowledgment

O.O. and Y.D. are very grateful for a Grant-in-Aid for Scientific Research (C) (19550109) from Japan Society for the Promotion of Science and a Grant-in-Aid for Young Scientists (B) (19790017) from the Ministry of Education, Science, Sports and Culture, Japan, respectively.

References and notes

- (a) Bigi, F.; Bocelli, G.; Maggi, R.; Sartori, G. J. J. Org. Chem. 1999, 64, 5004-5009.
 (b) Groger, H. Adv. Synth. Catal. 2001, 343, 547-558. (c) Tao, J.; McGee, K. In Asymmetric Catalysis on Industrial Scale: Challenges, Approaches and Solutions; Blaser, H. U.; Schmidt, E. Eds.; John Wiley and Sons Ltd: Weinheim 2004, p 323-334. (d) Momiyama, N.; Yamamoto, H. J. Am. Chem. Soc. 2005, 127, 1080-1081.
- (a) Szymanski, W.; Ostaszewski, R. *Tetrahedron: Asymmetry* 2006, *17*, 2667-2671.
 (b) Blaser, H-. U.; Burkhardt, S.; Kirner, H. J.; Mössner, T.; Studer, M. *Synthesis* 2003, *11*, 1679-1682. (c) Lin, W-. Q.; He, Z.; Jing, Y.; Cui, X.; Liu, H.; Mi, A-. Q. *Tetrahedron: Asymmetry* 2001, *12*, 1583-1587.
- 3. Recent literatures for kinetic resolution of 2-hydroxyalkanoic acid derivatives by

enzymatic methods: (a) Campbell, R. F.; Fitzpatrick, K.; Inghardt, T.; Karlsson, O.; Nilsson, K.; Reilly, J. E.; Yet, L. *Tetrahedron Lett.* **2003**, *44*, 5477-5481. (b) Ito, T.; Matsushita, Y.; Abe, Y.; Han, S.; Wada, S.; Hayase, S.; Kawatsura, M.; Takai, S.; Morimoto, M.; Hirose, Y. *Chem. Eur. J.* **2006**, *12*, 9228-9237.

- Kinetic resolution of ethyl DL-mandelate by benzoylation catalyzed with Cu(II)-aza(bisoxazoline) catalyst: Gissibl, A.; Finn, M. G.; Reiser, O. Org. Lett. 2005, 7, 2325-2328.
- A recent review of chiral bis(oxazoline) ligands: Desimoni, G.; Faita, G; Jørgensen, K. A. *Chem. Rev.* 2006, *106*, 3561-3651.
- Cu(II)-Ph-BOX catalyzed mono-benzoylation of 1,2-Diols: (a) Matsumura, Y.; Maki, T.; Murakami, S.; Onomura. O. J. Am. Chem. Soc. 2003, 125, 2052-2053. Cu(II) catalyzed mono-benzoylation of 1,2-Diols reported by other groups: (b) Mazet, C.; Köhler, V.; Pfaltz, A. Angew. Chem., Int. Ed. 2005, 44, 4888-4891. (c) Nakamura, D.; Kakiuchi, K.; Koga, K.; Shirai, R. Org. Lett. 2006, 8, 6139-6142. (d) Arai, T.; Mizukami, T.; Yanagisawa, A. Org. Lett. 2007, 9, 1145-1147. Cu(II)-Ph-BOX catalyzed carbamoylation of 1,2-Diols: (e) Matsumoto, K.; Mitsuda, M.; Ushijima, N.; Demizu, Y.; Onomura. O.; Matsumura, Y. Tetrahedron Lett. 2006, 47, 8453-8456. Cu(II)-Ph-BOX catalyzed mono-oxidation of 1,2-Diols: (f) Onomura, O.; Arimoto, H.; Matsumura, Y.; Demizu. Y. Tetrahedron Lett. 2007, 48, accepted. Cu(II)-Ph-BOX catalyzed benzoylation of vic-Aminoalcohols: (g) Mitsuda, M.; Tanaka, T.; Tanaka, T.; Demizu, Y.; Onomura, O.; Matsumura, Y. Tetrahedron Lett. 2006, 47, 8073-8077. Review: (h) Matsumura, Y.; Onomura, O.; Demizu, Y. Yuki Gosei Kagaku Kyokaishi 2007, 65, 216-225.
- Asymmetric monosulfonylation of *meso*-1,2-diols catalyzed with Cu(II)–Ph-BOX: Demizu, Y.; Matsumoto, K.; Onomura, O.; Matsumura, Y. *Tetrahedron Lett.* 2007, 48, 7605-7609.
- 8. A typical procedure for kinetic resolution: Under an aerobic atmosphere, a solution of Cu(OTf)₂ (18.1 mg, 0.05 mmol) and (*R*,*R*)-Ph-BOX (16.7 mg, 0.05 mmol) in MeCN (2 mL) was stirred for 10 min. Into the solution were added **1a** (113.5 mg, 0.5 mmol), potassium carbonate (69.1 mg, 0.5 mmol) and *p*-TsCl (47.7 mg, 0.25 mmol). After stirring for 12 h at rt, the solution was poured in water and extracted with AcOEt (20 mL x 3). The combined organic layer was dried over MgSO₄ and the solvent was removed under reduced pressure. The residue was purified by silica gel column chromatography (*n*-hexane : AcOEt = 3 : 1) to afford (*S*)-**3a** (42% yield, 80% ee) as a white solid. m.p. 140-141 . $[\alpha]^{26}{}_{\rm D}$ +8.9 (*c* 1.0, CHCl₃). ¹H NMR (300 MHz, CDCl₃) δ 8.06 (s, 1H), 7.71 (d, *J* = 8.1 Hz, 2H), 7.48 (d, *J* = 7.8 Hz, 2H),

7.35-7.22 (m, 9H), 7.17 (t, J = 7.5 Hz, 1H), 5.85 (s, 1H), 2.38 (s, 3H). HR-FAB[M+H]⁺ calcd for C₂₁H₂₀NO₄S 381.1113 found 382.1111. The optical purity of **3a** was determined by chiral HPLC: Daicel Chiralcel OD-H column (4.6 mm ϕ , 250 mm), *n*-hexane : isopropanol = 10 : 1, wavelength: 254 nm, flow rate: 1.0 ml/min, retention time: 17.3 min ((*R*)-**3a**), 18.7 min ((*S*)-**3a**).

- 9. The absolute stereoconfiguration of recovered (*R*)-1a was determined by comparing with specific rotation of authentic sample. Compound (*R*)-1a: $[\alpha]^{27}_{D}$ -25.1 (*c* 2.36, acetone). [lit.¹⁰ (*R*)-1a (71% ee); $[\alpha]^{25}_{D}$ -22.3 (*c* 2.36, acetone)].
- Weng, S-. S.; Shen, M-. W.; Kao, J-. Q.; Munot, Y. S.; Chen, C-. T. Proc. Natl. Acad. Sci. USA 2006, 103, 3522-3527.
- 11. Kagan, H. B.; Fiaud, J. C. Topics in Stereochemistry; Eliel, E. L., Ed.; Wiley & Sons: New York, 1988, Vol. 18, 249-330.
- 12. Absolute stereoconfigurations of recovered (R)-1an¹³ and (R)-1au¹⁴ were determined by comparing with specific rotation of authentic samples. Absolute stereoconfigurations of (S)-3ao-at,av-az shown in Eq. 6 and Table 3 were deduced on the basis of those of (S)-3a,an,au.
- 13. Maran. F. J. Am. Chem. Soc. 1993, 115, 6557-6563.
- 14. Girreser, U.; Noe, C. R. Synthesis 1995, 1223-1224.
- 15. Absolute stereoconfiguration of (*R*)-6 was determined by comparison with specific rotation of (*R*)-6 derived from D-phenylglycine. Compound (*R*)-6: [α]²⁹_D -15.9 (*c* 1.0 CHCl₃). [(*R*)-6 (92% ee) derived from D-phenylglycine; [α]²⁹_D -18.3 (*c* 1.0, CHCl₃)].
- 16. Somewhat scaled up kinetic resolution of **1ao** (2.0 mmol), which was carried out by using Cu(OTf)₂ (0.20 mmol), (*R*,*R*)-Ph-BOX (0.20 mmol), *p*-TsCl (1.0 mmol), and K₂CO₃ (2.0 mmol) in MeCN (5.0 mL) at rt for 8 h, afforded (*S*)-**3ao** (47% yield, 91% ee) and (*R*)-**1ao** (51% yield, 89% ee) with high *s* value of 65.

Graphical Abstract

To create your abstract, type over the instructions in the template box below.

Fonts or abstract dimensions should not be changed or alt

