A Comprehensive Assessment of the Influence of Oxygenated Volatile Organic Compounds on the Atmospheric Composition

I N A U G U R A L – D I S S E R T A T I O N ZUR Erlangung des Doktorgrades der Mathematisch–Naturwissenschaftlichen Fakultät der Universität zu Köln

vorgelegt von

Simon Henrik Rosanka

aus Solingen

JÜLICH, 2021

Berichterstatter: Prof. Dr. Dr. h.c. Andreas Wahner Prof. Dr. Susanne Crewell

Tag der mündlichen Prüfung: 26.01.2021

Failure is not an option!

A quote attributed to Eugene Francis "Gene" Kranz [1933 – present]

Abstract

Global atmospheric chemical models are an important tool to improve our understanding of the Earth's atmospheric processes and to address the influence of anthropogenic activities on the Earth's climate. In this context, one of the most important greenhouse gases is ozone (O₃), whose photochemical production in the troposphere is fueled by volatile organic compounds (VOCs). An important sub-group of VOCs are oxygenated VOCs (OVOCs), which are photolabile and water soluble. Thus, a realistic simulation of tropospheric O₃ in global atmospheric models also relies on the realistic representation of OVOCs. The overall objective of this thesis is to provide a comprehensive assessment of the influences of OVOCs on the atmospheric composition, by addressing three important aspects and their model representation. These aspects are: OVOCs' photochemistry in the gas-phase, their uptake and transformations in the aqueous phase, and their emissions.

With this aim, five studies are performed. Gas- and aqueous-phase mechanisms are built from chemical kinetic data, which are obtained from experiments, quantum chemical and theoretical kinetic calculations, or the literature. In order to investigate the importance of each mechanism on the atmospheric composition, they are implemented into the global ECHAM/MESSy Atmospheric Chemistry (EMAC) model. For analysing the impact of VOC emissions from biomass burning, a combination of the developed mechanisms is applied.

The first study shows that EMAC underestimates gas-phase OVOC and hydroxyl radical (OH) concentrations, when ignoring isomerization reactions of isoprene peroxy radicals under low-NO_x (NO_x=NO+NO₂) conditions. The second study demonstrates that in case of isocyanic acid (HNCO), its heterogeneous loss is far more important than its gas-phase chemical loss. In the third and fourth study, the development of the Jülich Aqueous-phase Mechanism of Organic Chemistry (JAMOC) allows to address the importance of in-cloud OVOC oxidation on tropospheric oxidants. This process leads to a significant reduction in gas-phase concentrations of OVOCs and HO_x ($HO_x=OH+HO_2$). Elevated in-cloud $HO_{2(aq)}$ concentrations introduce an enhanced destruction in $O_{3(aq)}$ resulting in reduced gas-phase O_3 concentrations. Thus, EMAC's bias towards too high tropospheric O_3 concentrations is diminished. Finally in the fifth study, the investigation of the 2015 Indonesian peatland fires reveals the significant impact of biomass burning VOC emissions on the regional tropospheric oxidation capacity. At the same time, enhanced phenol concentrations are predicted in the lower stratosphere leading to an enhanced destruction of O_3 by phenoxy radicals, potentially contributing to the variability of O_3 observed in satellite retrievals.

 \mathbf{vi}

The complete assessment demonstrates that a comprehensive and explicit representation of all OVOC fluxes and transformations in global models is one key to guide the activities solving humanity's current and upcoming challenges related to climate change and air pollution. Especially, the development of JAMOC shows great potential to investigate the influence of aqueous-phase OVOC oxidation on acids and secondary organic aerosols (SOA) in future studies.

Contents

Ał	Abstract v		
Lis	st of	Figures	xi
Lis	st of	Tables	xv
Lis	st of	Abbreviations	xix
1	Intr	oduction	1
	1.1	Oxygenated volatile organic compounds in the atmosphere	2
	1.2	A short review of tropospheric ozone	3
	1.3	Current modelling status and process representation	5
	1.4	Scientific approach and thesis structure	6
2	Mo	delling systems	9
	2.1	Base chemical mechanisms	10
		2.1.1 The gas-phase Mainz Organic Mechanism (MOM)	10
		2.1.2 The aqueous-phase mechanism	14
	2.2	The box-model CABBA	14
	2.3	The global model EMAC	15
		2.3.1 The MESSy interface	15
		2.3.2 ECHAM5: EMAC's dynamical core	17
		2.3.3 Representation of the gas-phase chemistry	18
		2.3.4 Representation of the aqueous-phase chemistry	18
		2.3.5 Representation of dry deposition	19
		2.3.6 Representation of biogenic emissions	19
		2.3.7 Representation of biomass burning events	20
		2.3.8 Comparison with satellite retrievals	20
3	Imp	ortance of isomerization reactions for OH radical regeneration	
	fron	n the photo-oxidation of isoprene investigated in the atmospheric	
	sim	ulation chamber SAPHIR	21
	Abs	tract	22
	1	Introduction	22
	2	Methods	26
		2.1 Quantum chemical and theoretical kinetic calculations	26
		2.2 Atmospheric simulation chamber SAPHIR and experimental	
		procedure	26
		2.3 Instrumentation	26

		2.4 Model calculations	28
		2.5 Global model	29
	3	Theoretical work on isoprene di-HPCARP-RO ₂ -I	80
		-	80
		e e e e e e e e e e e e e e e e e e e	80
			31
	4	-	32
	5	Modelled contributions to the measured OH radical regeneration ef-	
		0	34
	6		35
	7	±	86
		0	86
		_	88
	8		88
	Refe		39
4	Atm	ospheric chemical loss processes of isocyanic acid (HNCO): a com-	
	bine	d theoretical kinetic and global modelling study 4	5
	Abst	tract	16
	1	Introduction	16
	2	Methodologies	18
		2.1 Theoretical methodologies	18
		0	19
	3	Loss processes by chemical oxidants	19
			19
		$3.2 \text{HNCO} + \text{Cl} \dots \dots \dots \dots \dots \dots \dots \dots \dots $	50
		3.3 HNCO + NO ₃	52
			52
	4	U U	52
	5	1	53
	6	Conclusions	66
	Refe	exprences	57
_	. .		
5		lation of low-molecular-weight organic compounds in cloud drop-	
		development of the Jülich Aqueous-phase Mechanism of Organic	_
			3
			34
	1		34
	2		55
		0	66
			66
			57
			68
		· · · · ·	68
		8	<u>5</u> 9
		2.7 Organic radicals	59

		2.8	Photolysis	. 70
		2.9	Gas-phase oxidation of new species	
	3	Influe	nce of JAMOC on a single air parcel	
	4		l uncertainties	
	5		usions	
	Apr		A: Definition of $\Sigma OVOCs$	
6	Ovi	dation	of low-molecular-weight organic compounds in cloud drop-	
U			al impact on tropospheric oxidants	77
		-		
	1		$\begin{array}{cccccccccccccccccccccccccccccccccccc$	
	2		lling approach	
	2	2.1	The chemical mechanisms	
		2.1 2.2	Chemistry box model CAABA	
		2.2 2.3	Global model EMAC	
		2.5	Simulations performed	
	3		nodel results	
	3 4		l impact on atmospheric composition	
	т	4.1	Impact on tropospheric VOCs	
		4.2	Impact on tropospheric HO_x	
		4.3	Impact on tropospheric $O_3 \dots \dots$	
	5	-	l uncertainties	
	6		usions	
	•		A: Definition of Σ OVOCs	
	10010	or ences		. 50
7	The	e impa	ct of organic pollutants from Indonesian peatland fires on	
	the	tropos	pheric and lower stratospheric composition	101
	Abs	tract .		. 102
	1	Intro	luction	. 103
	2	Mode	lling approach	. 104
		2.1	EMAC	. 104
		2.2	Simulations performed	. 106
	3	Peatla	and fires in Indonesia compared to biomass burning in other	
		regior	18	. 106
	4	The r	epresentation of the Indonesian peatland fires in EMAC	. 107
		4.1	Comparison to IASI HCN retrievals	. 107
		4.2	Comparison to IASI CO retrievals	. 109
	5	The is	mpact of biomass burning on the troposphere	. 110
		5.1	Hydrocarbons	. 110
		5.2	Oxygenated organics	. 112
		5.3	Nitrogen-containing compounds	. 113
		5.4	Radicals	. 113
		5.5	Ozone	. 115

	6	The influence of Indonesian peatland fires on the UTLS	115
		6.1 Hydrocarbons	115
		6.2 Oxygenated organics	116
		6.3 Nitrogen-containing compounds	
		6.4 Radicals	116
		6.5 Ozone	
	7	The influence of in-cloud OVOC oxidation	
		7.1 On the lower troposphere	
		7.2 On the lower stratosphere	
	8	Model uncertainties	
	9	Conclusions	
		endix A: HCN retrievals from IASI observations	
		endix B: Definition of $\Sigma OVOCs$	
	Refe	rences	128
8	Sum	mary and Discussion	135
•	8.1	The importance of isoprene oxidation	
	8.2	Atmospheric loss processes of isocyanic acid	
	8.3	The Jülich Aqueous-phase Mechanism of Organic Chemistry	
	8.4	The influence of in-cloud OVOC oxidation on tropospheric oxidants .	
	8.5	VOC emissions from Indonesian peatland fires	
0	C		140
9	Con	clusions and Outlook	143
Co	de a	nd data availability	147
Ge	eneral	acknowledgements	149
Α	Supp	porting Information: Novelli et al. (2020)	151
В	Supp	porting Information: Rosanka et al. (2020)	275
С	Supp	porting Information: Rosanka et al. (2021a)	331
Bi	bliogr	raphy	529
	U		
Pe	rsona	al acknowledgements	545
Er	klärui	ng	547

List of Figures

Chapter 2

2.1	General mechanism development strategy used in this thesis	9
2.2	Overview of the 43 primarily emitted VOCs treated in MOM	11
2.3	The isoprene OH-addition pathway as represented in MIME	12

Chapter 3

1	Schematic of the equilibrium reactions between OH-isoprene adducts	
	and isoprene- RO_2 conformers, as well as their formation reactions.	24
2	Simplified reaction schematic following OH addition to isoprene on	
	the carbon C1	24
3	Potential energy surface for the aldehyde-H shift reaction showing	
	the multiple competing reactions.	31
4	Comparison of modelled and measured trace gases for an experiment	
	with NO < 0.2 ppbv	33
5	Comparison of modelled and measured trace gases for an experiment	
	with NO < 0.2 ppbv	33
6	Comparison of modelled and measured trace gases for an experiment	
	with variable NO concentrations, $1.5 > NO > 0.2$ ppbv	35
7	OH regeneration efficiency at different NO concentrations	36
8	Global model of the OH regeneration efficiency at the surface	37

Chapter 4

1	Potential energy surfaces for the initiation reactions of HNCO with	
	OH radicals, Cl atoms, NO_3 radicals, and ozone	51
2	Predicted rate coefficient for the reaction of HNCO + OH compared	
	to experimental data.	51
3	Total rate coefficient predictions for the reaction of HNCO with	
	NO_3 , Cl, and O_3	51
4	Mean seasonal surface concentration of HNCO	54
5	Mean vertical profiles of HCN and HNCO for January and Novem-	
	ber over South East Asia	55
6	Number of days exceeding 1 ppb of HNCO at the surface	56

Chapter 5

1	Oxidation of glyoxal by radicals in JAMOC.	66
2	Formation and oxidation of oxalic acid by radicals in JAMOC	67

3	Time evolution for total mixing ratios of the sum of all the OVOCs explicitly oxidised in the proposed mechanism, methanol, glyco- laldehyde, methylglyoxal, HO_2 , OH , NO_x , and O_3 in the boxmodel CAABA.	71
Chapter	6	
1	Graphical representation of inorganic aqueous-phase ozone chem- istry based on Staehelin et al. (1984)	79
2	Time evolution for gas-phase mixing ratios of the sum of all the OVOCs explicitly reacting in JAMOC, glyoxal, glycolaldehyde, me- thylglyoxal, HO_2 , OH , NO_x , and O_3 within the boxmodel CAABA.	83
3	Yearly zonal mean mixing ratio of the sum of all the OVOCs explic- itly reacting in JAMOC.	84
4	Seasonal-mean integrated methanol column comparison between IASI satellite observations and EMAC.	85
5	Mean integrated tropospheric glyoxal column for Scm and in com- parison to ScJAMOC.	86
6	Zonal-mean gross OH formation for Scm and in comparison to Sc- JAMOC.	87
7	Zonal-mean gross HO_2 formation for Scm and in comparison to ScJAMOC.	87
8	Mean zonal net O_x change for Scm and in comparison to ScJAMOC.	91
9	Mean surface O_3 mixing ratios for Scm and in comparison to ScJA-	
	MOC.	91
10	Mean zonal O_3 mixing ratios for Scm and in comparison to ScJAMOC.	91
11	Seasonal tropospheric O_3 column comparison between IASI-FORLI satellite observations and EMAC.	92

Chapter 7

1	Accumulated dry matter burned during the Indonesian peatland
	fires of 2015
2	Mean dry matter burned in 2015
3	The total trace gas (VOC and non-VOC), the VOC, and the aro-
	matic biomass emissions for each region in non-El Niño years, El
	Niño years, and in 2015 predicted by EMAC
4	HCN comparison between IASI, REF, and FIR 109
5	Global HCN column bias between EMAC simulations and IASI
	satellite data
6	CO comparison between IASI and FIR
7	Illustration of the impact of VOC emissions from the Indonesian
	peatland fires on the atmospheric composition
8	Number of days in which ambient concentrations of 1 ppb of HNCO
	are exceeded during the Indonesian peatland fires in 2015

9	Yearly mean tropospheric nitrophenol column without biomass burn-
	ing VOC emissions and changes due to VOC biomass burning 114
10	Yearly mean surface OH concentration without biomass burning
	VOC emissions and changes due to VOC biomass burning 114
11	Yearly mean surface NO_x concentration without biomass burning
	VOC emissions and changes due to VOC biomass burning 115
12	The mean longitudinal relative change in lower stratospheric OH,
	HO2, NO_x , and NO_3 between 2001 and 2016
13	Zonal mean contribution of the destruction of O_3 by phenoxy radi-
	cals to the total chemical O_3 loss. \ldots \ldots \ldots \ldots \ldots \ldots 118
14	Zonal mean relative change in the destruction of O_3 by phenoxy
	radicals due to VOC biomass burning emissions in April 2016 118
15	Mean zonal change in the sum of all OVOCs explicitly reacting
	in JAMOC over Indonesia and the Indian Ocean during the 2015
	Indonesian fire period
16	Probability density function of EMAC's methanol column bias in
	SEA during the 2015 Indonesian peatland fires
A1	Daily regional distributions of HCN total column derived from the
	IASI spectra recorded in the morning overpasses of Metop-A and B,
	for 6 successive days during the 2015 Indonesian fires
A2	Seasonal means of the HCN total columns retrieved from the IASI/
	Metop-A measurements over the 2011–2014 time period
A3	Monthly means of the HCN total columns retrieved from the IASI/
	Metop-A measurements over the 2011–2014 time period and over
	the year 2015

Appendix A

S1	Temperature-dependent rate coefficients for the aldehyde H-shift in di-HPCARP-RO ₂ -I
S2	Barrier heights, room-temperature rate coefficients and temperature- dependent rate coefficients for ring closure and H-migration reac-
	tions in enol-peroxy radicals
S3	Relative increase of the global ground-level concentration of OH
	radicals
S4	Reaction scheme detailing the reaction steps affecting the HPALD
	vs. di-HPCARP yields
S5	Comparison of modelled and measured trace gases for an experiment with NO < 0.2 ppbv

Appendix B

1	OH addition and hydrogen abstraction pathways of the HNCO + OH	
	reaction	. 279
2	Diagram of the HNCO + OH reaction.	. 279
3	Detailed potential energy surface of the HNCO + Cl reaction	. 281

4	Diagram of the HNCO + Cl reaction.	282
5	NO_3 addition and hydrogen abstraction pathways of the HNCO + NO_3	
	reaction.	291
6	Diagram of the HNCO + NO_3 reaction	291
7	Detailed potential energy surface of the HNCO + O_3 reaction	293
8	Diagram of the HNCO + O_3 reaction	294

List of Tables

Chapter 1

1.1	A selection of global biogenic VOC emissions for the year 2000	3
Chapt	er 2	
$2.1 \\ 2.2$	MESSy submodels used within all studies	16 18
Chapt	er 3	
1	The rate coefficients for the addition of O_2 to OH-isoprene adducts and for the re-dissociation of isoprene- RO_2 .	23
2	Summary of the relevant differences for assessing the 1,6-H shift impact between available chemical models.	25
3	Stereospecific rate coefficients at 300 K for the relevant reactions of di-HPCARP-RO ₂ -I.	27
4	Instrumentation for radical and trace gas quantification during the oxidation experiment.	29
Chapt	er 4	
1	Yearly global HNCO budget in 2011 for both biomass burning emission datasets.	54
Chapt	er 5	
1	Hydration constants, apparent, and intrinsic Henry's law constants for aldehydes	67

2	Estimated effective Henry's law constants for all gem-diols repre-	
	sented in JAMOC.	68
3	Initial box-model mixing ratios and emission rates for selected gas-	
	phase species	70

Chapter 6

1	Characteristics of the gas- and aqueous-phase mechanism used for	
	each simulation performed in this study using CAABA and EMAC.	83
2	Mean gas-phase tropospheric burden in 2015 for a selection of VOCs	
	for Scm and the changes induced by ScSta and ScJAMOC	84

3	Global tropospheric mean gas- and aqueous-phase source and sink fluxes of OH for Scm and the changes induced by ScSta and ScJA-	
	MOC	88
4	Global tropospheric mean gas- and aqueous-phase source and sink	
	fluxes of HO2 for Scm and the changes induced by ScSta and Sc-	
	JAMOC.	89
5	Detailed tropospheric O_x budget for Scm and the changes induced	
	by ScSta and ScJAMOC.	90

Chapter 7

1	List of EMAC simulations performed in this study
2	Characteristics of each biomass burning region focusing on the dom-
	inant fire type, the main biomass burning season, and the dry matter
	burned
3	Absolute and relative changes in the tropospheric burden for each
	region and each species discussed
4	Stratospheric burden in November 2015 and changes induced by
	VOC biomass burning emissions
5	The SEA tropospheric burden during the Indonesian fire period with
	and without VOC biomass burning emissions of OVOCs explicitly
	reacting in JAMOC
6	The lower stratospheric burden in November with and without VOC
	biomass burning emissions of all OVOCs explicitly reacting in JA-
	MOC

Chapter 8

8.1	Contribution	of each	study	in th	e context	of thi	is thesis	and their	
	respective cha	apter							. 135

Appendix A

S1	Relative energies of the reactants and transition states for the stereo- specific chemistry of di-HPCARP-RO ₂ -I
S2	Reactions removed or modified within the M0 model, compared to the original MCM
S3	Reactions modified within the M1 model, compared to the original MCM.
S4	Reactions modified within the M2 model, compared to the original MCM
S5	Reactions modified within the M3 model, compared to the original MCM.
S6	Reaction paths forming OH radicals included in the modelled OH
S7	regeneration efficiency

	Rate coefficients for the addition of O_2 to OH-isoprene adducts, and for re-dissociation of isoprene- RO_2 .	168
Appendix	Β	

1	Reactions added to MOM supplementing reactions presented in
	main text
2	Reactions added to EMAC's aqueous phase mechanism
3	Gibbs free energies and entropies for the HNCO + Cl reaction prod-
	ucts
4	Comparison of calculated heats of reaction of the products of the
	HNCO + Cl reaction compared to literature data
5	Theoretical predication of relative energies for reactants, intermedi-
	ates, transition states, and products of the HNCO + Cl reaction 290 $$
6	Gibbs free energies and entropies for the $HNCO + O_3$ reaction prod-
	ucts
7	Comparison of calculated heats of reaction of the products of the
	HNCO + O_3 reaction compared to literature data
8	Theoretical predication of relative energies for reactants, intermedi-
	ates, transition states, and products of the HNCO + O_3 reaction 302

Appendix C

1	Gas phase reactions
2	Photolysis reactions
3	Reversible (Henry's law) equilibria and irreversible ("heterogenous")
	uptake
4	Heterogeneous reactions
5	Acid-base and other equilibria
6	Aqueous phase reactions
7	Henry's law constants
8	Accommodation coefficients

List of Abbreviations

General Abbreviations

ANNI	Artificial Neural Network for IASI
ASMA	Asian Monsoon Anticyclone
CLEPS	CLoud Explicit Physico-chemical Scheme
ECHAM5	Global circulation model: 'EC' from ECMWF and 'HAM' from
	HAMburg, version 5
ECMWF	European Centre for Medium-Range Weather Forecasts
EF	Emission Factor
ESM	Earth System Model
GCM	Global Circulation Model
GFAS	Global Fire Assimilation System
GHG	GreenHouse Gas
HOVOC	Highly Oxidised Volatile Organic Compound
HPC	High-Performance Computing
IASI	Infrared Atmospheric Sounding Interferometer
ITCZ	InterTropical Convergence Zone
IUPAC	International Union of Pure and Applied Chemistry
JAMOC	Jülich Aqueous-phase Mechanism of Organic Chemistry
JPL	Jet Propulsion Laboratory
JSC	Jülich Supercomputing Centre
JURECA	Jülich Research on Exascale Cluster Architectures
JUWELS	Jülich Wizard for European Leadership Science
KP^4	KPP Post Processor
KPP	Kinetic Pre-Processor
LAI	Leaf Area Index
LWC	Liquid Water Content
MCM	Master Chemical Mechanism
MIM2	Mainz Isoprene Mechanism 2
MIME	Mainz Isoprene Mechanism Extended
MODIS	MODerate resolution Imaging Spectroradiometer
MOM	Mainz Isoprene Mechanism
MOZART	Model of OZone And Related Tracers
NMVOC	NonMethane Volatile Organic Compound
ODE	Ordinary Differential Equations
OVOC	Oxygenated Volatile Organic Compound
	-

PBL	Planetary Boundary Layer
PFT	Plant Functional Type
RF	Radiative Forcing
SAPHIR	Simulation of Atmospheric PHotochemistry In a large Reaction
	chamber
SAR	Structure–Activity Relationship
SEMIDEP	Simplified EMIssion and DEPosition
SOA	Secondary Organic Aerosol
STE	Stratospheric Tropospheric Exchange
TST	Transition State Theory
UTLS	Upper Troposphere/Lower Stratosphere
VOC	Volatile Organic Compound

MESSy Abbreviations

BMIL	Base Model Interface Layer
BML	Base Model Layer
CAABA	Chemistry As A Boxmodel Application
EMAC	ECHAM/MESSy Atmospheric Chemistry
MESSy	Modular Earth Submodel System
QCTM mode	Quasi Chemistry-Transport Model mode
SMCL	SubModel Core Layer
SMIL	SubModel Interface Layer

MESSy Submodels

AEROPT	Aerosol optical depth
AIRSEA	Air-sea exchange of trace gases
CH4	Methane oxidation feedback to the hydrological cycle
CLOUD	ECHAM5 cloud scheme as MESSy submodel
CLOUDOPT	Calculation of cloud optical properties
CONVECT	Convection parameterisations
DDEP	Dry deposition of trace gases and aerosols
GWAVE	Hines non-orographic gravity wave routines from ECHAM5
JVAL	Photolysis rates
LNOX	Lightning NO_x production
MECCA	Module Efficiently Calculating the Chemistry of the Atmosphere
MEGAN	Model of Emissions of Gases and Aerosols from Nature
MSBM	Multi-phase stratospheric box model
OFFEMIS	Prescribed emissions of trace gases and aerosols
ONEMIS	On-line calculated emissions of trace gases and aerosols
ORBIT	Calculation of orbital parameters of the Earth orbit
OROGW	Orographic gravity wave forcing
PTRAC	Prognostic tracers
QBO	Newtonian relaxation of quasi-biennial oscillation

RAD	ECHAM5 radiation code
S4D	Sampling in 4 dimensions
SCAV	SCAVenging submodel
SEDI	Sedimentation of aerosol particles
SORBIT	Sampling along sun-synchronous satellite orbits
SURFACE	ECHAM5 subroutines SURF, LAKE, LICETEMP and
	SICETEMP
TNUDGE	Newtonian relaxation of species as pseudo-emissions
TREXP	Tracer release experiments from point sources
TROPOP	Tropopause and other diagnostics
VERTEX	Represents land-atmosphere exchange (except for tracers) and
	vertical diffusion

Chemical Species

enemical speer	65
O_2^-	Superoxide Anion
Br	Bromine Atom
C_4H_8	<i>n</i> -Butene
C_5H_8	Isoprene
$C_6H_5NO_4$	Nitrocatechol
$C_6H_5O_2$	Phenyl Peroxy Radical
CH_3O_2	Methylperoxy Radical
CH_3OH	Methanol
CH_3OOH	Methyl Hydroperoxide
CH_4	Methane
Cl	Chlorine Atom
$\rm CO_2$	Carbon Dioxide
CO	Carbon Monoxide
Fe	Iron
H_2O_2	Hydrogen Peroxide
H_2O	Water
HAMC	3-Hydroxy-2-Methyl-Acrolein
HCHO	Formaldehyde
HCN	Hydrogen Cyanide
HNCO	Isocyanic Acid
HO_2	Hydroperoxyl Radical
HO_x	Hydrogen Oxide Radicals $(HO_x=OH+HO_2)$
HONO	Nitrous acid
HPALD	Hydroperoxy Aldehydes
HVMK	Hydroxy Vinyl Methyl Ketone
MACR	Methacrolein
MVK	Methyl Vinyl Ketone
N_2	Dinitrogen
NO_2	Nitrogen Dioxide

NO_3	Nitrate Radical
NO_x	Nitrogen Oxides $(NO_x = NO + NO_2)$
NO	Nitrogen Monoxide
$O(^{1}D)$	Singlet oxygen
$O(^{3}P)$	Atomic oxygen
O_2	Oxygen
O_3	Ozone
O _x	Odd Oxygen
OH	Hydroxyl Radical
PAN	Peroxyacyl Nitrates
RO_2NO_2	Peroxy Nitrates
RO_2	Peroxy Radicals
$RONO_2$	Alkyl Nitrate
RO	Alkoxy Radicals
SO_2	Sulfur Dioxide
S	Sulfur Atom
di-HPCARP-RO $_2$	Di-hydroperoxy carbonyl peroxy radicals

Chapter 1 Introduction

In the past decades, global atmospheric models have been established as a key tool to improve our understanding of the Earth's atmospheric processes and to address the influence of anthropogenic activities on the Earth's climate. Especially, the proper modelling of atmospheric chemistry is an important aspect to tackle humanity's current and upcoming challenges related to climate change and air pollution.

One well known tropospheric greenhouse gas (GHG) is ozone (O_3) . In the troposphere, O_3 is of special interest since close to the ground (i.e. the planetary boundary layer, PBL), it is a pollutant that directly impacts human health (e.g. respiratory problems, Fowler et al., 2008) and the ecosystem's productivity (Fowler et al., 2009). Additionally, O_3 absorbs radiation and, therefore, has a direct climate impact. It is the third largest GHG contributor to radiative forcing (RF) since pre-industrial times (Myhre et al., 2014). At the same time, O_3 is the main tropospheric source of hydroxyl radicals (OH) and thus has an indirect climate impact by controlling the lifetime of GHGs like methane (CH_4) . O₃ is not directly emitted and its tropospheric abundance depends on its main budget terms: the influx by stratospheric tropospheric exchange (STE), chemical losses, deposition, and its chemical production (Young et al., 2018). The latter strongly depends on O_3 precursor emissions, like carbon monoxide (CO), nitrogen oxides $(NO_x=NO+NO_2)$, and volatile organic compounds (VOCs) (Seinfeld and Pandis, 2016). Oxygenated VOCs (OVOCs) form an important sub-group of VOCs, which comprise ketones, aldehydes, and alcohols. Among other aspects, a realistic simulation of tropospheric O_3 in global atmospheric models thus relies on the realistic representation of OVOCs. Therefore, this thesis aims to provide a comprehensive assessment of the influence of OVOCs on the atmospheric composition and their representation in the global ECHAM/MESSy Atmospheric Chemistry model (EMAC, Jöckel et al., 2010).

In the following sections, insights to sources and sinks of OVOCs and O_3 in the atmosphere are provided. In order to understand their relation and the deficits and consequences of their representation in global models, their most relevant reactions and processes are described, before addressing the overall research objective of this thesis.

1.1 Oxygenated volatile organic compounds in the atmosphere

Opposite to O_3 , the direct effect of OVOCs on climate is minimal. Most of their lifetimes are rather short and typically range from hours to weeks (except for a few halogenated OVOCs) and their radiation absorption is relatively weak. Therefore, the contribution of OVOCs to RF is negligible. However, their degradation leads to the formation of secondary organic aerosols (SOA) and radicals that influence the oxidation capacity of the troposphere on a regional and global scale, resulting in an indirect effect on climate (Mellouki et al., 2015).

In the atmosphere, VOCs (including OVOCs) are directly emitted by biogenic, biomass burning, and anthropogenic activities, of which biogenic emissions contribute the most. Table 1.1 gives an overview of the total biogenic VOC emissions estimated for the year 2000 (Guenther et al., 2012). Here, isoprene (C_5H_8) emissions are the strongest VOC emissions, which accounts for almost half of the total biogenic emissions (535 Tg a^{-1}). Isoprene emissions are biologically important for plants since they protect plants from heat stress (Sharkey and Singsaas, 1995) and O_3 damages (Loreto et al., 2001; Loreto and Velikova, 2001). Table 1.1 also shows that biogenic OVOC emissions are substantially lower compared to isoprene emissions, with the highest emissions of methanol (about 100 Tg a^{-1}), followed by acetone, ethanol, and acetaldehyde. CH_4 , the simplest hydrocarbon, is the VOC that is emitted the most by anthropogenic activities. Prather et al. (2012) estimate that anthropogenic activities contributed about 352 Tg a^{-1} to the total CH₄ emissions of 554 Tg a^{-1} in 2010. Additionally, Huang et al. (2017) estimated that anthropogenic activities emitted about 169 Tg a^{-1} of non-methane VOCs (NMVOCs). Further, biomass burning events emit about 400 Tg NMVOCs per year (Akagi et al., 2011).

Even though OVOC emissions contribute significantly to tropospheric OVOC concentrations, by far most OVOCs are chemically produced from hydrocarbon oxidation (Mellouki et al., 2015). For example, CH₄ reacts initially with OH, which results in the formation of formaldehyde (HCHO) and methyl hydroperoxide (CH₃OOH) (Seinfeld and Pandis, 2016). These products further oxidise, forming carbon monoxide (CO), which ultimately leads to carbon dioxide (CO₂). A more complex example is the oxidation of *n*-butene (C₄H₈). Calvert et al. (2011) propose that its oxidation leads to the formation of about 60 OVOCs including alcohols, aldehydes, carboxylicand percarboxylic acids, and organic- and peroxyacyl nitrates (PAN). When isoprene oxidises under low NO_x conditions, isomerization reactions of peroxy radicals (RO₂) become important, leading to a high variety of OVOCs. Under high-NO_x conditions, RO₂ mainly reacts with NO, leading to the formation of the stable products methacrolein (MACR) and methyl vinyl ketone (MVK) (Wennberg et al., 2018).

In the atmosphere, OVOCs mainly undergo chemical and physical processes, resulting in their transformation or removal from the atmosphere. During daytime, the degradation of OVOCs in the gas-phase is mainly initiated by their reaction with OH. The degradation by photolysis plays a significant role for carbonyls (e.g.

Species	$Tg a^{-1}$	Species	$Tg a^{-1}$	Species	$Tg a^{-1}$
Hydrocarbons					
Isoprene	535.0	α -pinene	66.1	Ethene	26.9
Trans- β -ocimene	19.4	β -pinene	18.9	Propene	15.8
Limonene	11.4	Sabinene	9.0	Myrcene	8.7
Butene	8.0	β -caryophyllene	7.4		
OVOCs					
Methanol	99.6	Acetone	43.7	Ethanol	20.7
Acetaldehyde	20.7				
Total biogenic VOC emissions: 1007.4 Tg a^{-1}					

Table 1.1: A selection of global biogenic VOC emissions for the year 2000. Estimates based on Guenther et al. (2012).

aldehydes, ketones). In addition, reactions with O_3 may initiate the degradation of these OVOCs. At nighttime, OH concentrations are low and reactions with the nitrate radical (NO₃) become important, which are insignificant during daytime since NO₃ is rapidly photolysed. The tropospheric degradation of OVOCs leads to the formation of a large range of PAN, SOA, highly oxidised VOCs (HOVOCs), and O₃.

Many OVOCs are highly soluble and partition into the aqueous-phase (Sander, 2015). Aqueous-phase chemistry in cloud droplets differs significantly from gasphase chemistry, mainly due to photolysis enhanced by scattering effects within cloud droplets (Bott and Zdunkowski, 1987; Mayer and Madronich, 2004), faster reaction rates, and chemical reactions that do not occur in the gas-phase (Herrmann, 2003; Epstein and Nizkorodov, 2012). The in-cloud degradation of OVOCs is mainly initiated by OH during daytime and by NO₃ during nighttime (Herrmann et al., 2015). The in-cloud oligomerisation of OVOCs (e.g. from glyoxal and methylglyoxal) leads to the formation of SOA (Blando and Turpin, 2000; Ervens et al., 2011; Ervens, 2015). Ervens et al. (2011) suggest that in-cloud processes might even contribute in the same order to SOA formation as gas-phase processes. In the lower troposphere, OVOCs are additionally removed by dry deposition due to their high solubility.

1.2 A short review of tropospheric ozone

The abundance of tropospheric O_3 ranges from less than 10 ppb over remote tropical oceans to 100 ppb in the upper troposphere. Downwind of polluted urban regions, 100 ppb are frequently exceeded (Myhre et al., 2014). Based on satellite observations, the tropospheric O_3 burden is estimated to be 324 Tg (Young et al., 2018). Tropospheric O_3 levels increased in most parts of the world in the past decades (Cooper et al., 2014) and it is expected that they will further increase in the next decades (Young et al., 2013).

The tropospheric O_3 abundance depends on its main sources and sinks. About

500 Tg a⁻¹ of O₃ enter the atmosphere as stratospheric influx (Young et al., 2018). Based on a recent multi-model estimate by Young et al. (2018), the total tropospheric chemical production is estimated to be about 4950 Tg a⁻¹. In the troposphere, O₃ is produced as a result of chemical reactions involving NO_x and VOCs. In absence of VOCs, O₃ and NO_x establish a fast photo-chemical null cycle (Seinfeld and Pandis, 2016):

$$NO_2 + h\nu (\lambda \le 424 \text{ nm}) \rightarrow NO + O(^3P)$$
 (R1.1)

$$O_2 + O(^{3}P) + M \rightarrow O_3 + M$$
 (R1.2)

$$NO + O_3 \rightarrow NO_2 + O_2$$
 (R 1.3)

A net O_3 formation in the troposphere is only possible when NO-to-NO₂ conversion occurs by peroxy radicals (HO₂ and RO₂) without O₃ consumption as in Reaction R 1.3 (Crutzen, 1973). This is done by VOC oxidation that is mainly initiated by OH, following the scheme of Seinfeld and Pandis (2016):

$$RH + OH \rightarrow R + H_2O$$
 (R1.4)

$$R + O_2 + M \rightarrow RO_2 + M$$
 (R1.5)

$$RO_2 + NO \rightarrow RO + NO_2$$
 (R1.6)

$$\mathrm{RO} + \mathrm{O}_2 \rightarrow \mathrm{R'CHO} + \mathrm{HO}_2$$
 (R1.7)

$$HO_2 + NO \rightarrow OH + NO_2$$
 (R1.8)

The net production of O_3 is thus dependent on the available NO_x and VOC concentrations, on which it depends in a non-linear manner. In the free troposphere, the formation of O_3 is mainly initiated by the oxidation of CO and CH₄, whereas over urban and vegetated regions, the oxidation of VOCs drives the O_3 formation. At low NO_x concentration levels with sufficiently available VOCs, the production of O_3 is NO_x -limited. Increasing the NO_x concentration leads to an enhanced O_3 formation. Eventually, the O_3 production reaches a local maximum and a further increase of NO_x leads to a reduced production of O_3 because of the NO_x radical terminating reaction:

$$OH + NO_2 + M \rightarrow HNO_3 + M$$
 (R 1.9)

If NO_x concentrations are sufficiently high but VOC concentrations are low, the O_3 production becomes VOC-limited (Sillman, 1999).

At the same time, tropospheric O_3 is destroyed mainly by its own photolysis yielding singlet oxygen (O(¹D)):

$$O_3 + h\nu (\lambda \le 319 \text{ nm}) \rightarrow O(^1\text{D}) + O_2$$
 (R1.10)

However, effective O_3 destruction is only possible in the presence of water:

$$O(^{1}D) + H_{2}O \rightarrow OH + OH$$
 (R 1.11)

since $O(^{1}D)$ is efficiently converted to atomic oxygen $(O(^{3}P))$, and thus to O_{3} (Reaction R 1.2) by reacting with N_{2} and O_{2} :

$$O(^{1}D) + N_{2} \rightarrow O(^{3}P) + N_{2}$$
 (R 1.12)

$$O(^{1}D) + O_{2} \rightarrow O(^{3}P) + O_{2}$$
 (R 1.13)

Additionally, O_3 is destroyed by reactions with HO_2 , OH, and most VOCs with carbon double bonds. The total chemical O_3 loss is estimated to be about 4500 Tg a⁻¹ and additional 950 Tg a⁻¹ are lost by dry deposition (Young et al., 2018).

In general, O_3 is rather insoluble in water but it is still taken up by warm (liquid) cloud droplets, which act as a significant O_3 sink. Within cloud droplets, the dissolved ozone ($O_{3(aq)}$) is mainly destroyed via (Staehelin et al., 1984):

$$O_{3(aq)} + O_{2(aq)}^{-} \to O_{3(aq)}^{-} + O_{2(aq)}$$
 (R1.14)

$$O_{3(aq)}^{-} + H_{(aq)}^{+} \rightarrow OH_{(aq)} + O_{2(aq)}$$
(R1.15)

where the superoxide anion $(O_{2(aq)}^{-})$ is in equilibrium with its conjugated base hydroperoxyl radical $(HO_{2(aq)})$:

$$\mathrm{HO}_{2(\mathrm{aq})} \rightleftharpoons \mathrm{O}_{2(\mathrm{aq})}^{-} + \mathrm{H}_{(\mathrm{aq})}^{+} \tag{R1.16}$$

Here, $HO_{2(aq)}$ is either taken up into or produced by photo-oxidation within the cloud droplet (e.g. by in-cloud OVOC oxidation). The realistic representation of clouds as O_3 sinks in models is thus sensitive to a proper representation of $HO_{2(aq)}$ and OVOC oxidation in cloud droplets.

1.3 Current modelling status and process representation

In general, atmospheric models vary in their complexity ranging from simple boxmodels, representing a single air parcel, to complex global atmospheric chemistry models. A comprehensive assessment of the influence of OVOCs on the atmospheric composition needs to address three important aspects: the OVOCs' photochemistry in the gas-phase, their uptake and transformations in the aqueous phase, and their surface-atmosphere exchanges. The model representation of all three aspects must be accordingly evaluated.

In the core of global models, atmospheric gas-phase chemistry is represented by a set of reactions. The oxidation of isoprene, the most abundant VOC, is represented for example by the highly explicit Master Chemical Mechanism (MCM, Jenkin et al., 2015). However, due to its complexity, the MCM is not suitable for global model applications and reduced mechanisms, which vary in their complexity, are used instead. Example mechanisms for global models comprise the Model of OZone And Related Tracers (MOZART, Emmons et al., 2010), the Mainz Isoprene Mechanism 2 (MIM2, Taraborrelli et al., 2009), and the Mainz Organic Mechanism (MOM, Sander et al., 2019, further details in Sect. 2.1.1). Uncertainties originating from mechanism reduction may introduce significant inaccuracies into the representation of atmospheric chemistry in global models (Whitehouse et al., 2004a,b). Herrmann et al. (2015) showed that the partitioning and oxidation of OVOCs in cloud droplets significantly influence the OH budget. Thus, the detailed representation of aqueous-phase chemistry is important to properly predict the atmospheric concentrations of VOCs and oxidants. However, most global models only include the uptake of a few soluble compounds, their acid-base equilibria, and the oxidation of sulfur dioxide (SO₂) via O₃ and hydrogen peroxide (H₂O₂) (Ervens, 2015, Table 1). The explicit oxidation of OVOCs is currently not considered in any global model with one exception, though limited to species containing one carbon atom (Tost et al., 2006a). It is thus expected that the missing in-cloud OVOC oxidation leads to too low in-cloud HO_{2(aq)} concentrations, resulting in an underprediction of clouds as O₃ sinks (Reaction R 1.14).

In global models, biomass burning emissions are represented based on a combination of satellite observations and emission coefficients (Kaiser et al., 2012). The latter mainly differ for each emitted species and the primary biomass type burned (Akagi et al., 2011). Recently, multiple studies found substantial differences between multiple biomass burning emission inventories (Shi and Matsunaga, 2017; Pan et al., 2020; Liu et al., 2020). As biomass burning releases a significant amount of VOCs into the atmosphere, the representation of OVOCs in global models also depends on the representation of the biomass burning inventory used. Additionally, the chemical mechanisms of global models do not represent all OVOCs emitted by biomass burning and their importance can thus not be addressed. One example of such OVOCs is isocyanic acid (HNCO), which is strongly emitted by biomass burning and inadvertently released by NO_x mitigation measures in flue gas treatments. Its chemical lifetime in the gas phase is expected to be in the order of years, since the reaction with its main chemical reactant (OH) is estimated to be slow (Leslie et al., 2019). Therefore, heterogeneous losses are expected to be its major sinks, resulting in an estimated atmospheric lifetime of about a month (Young et al., 2012). HNCO is linked to protein carbamylation if ambient concentrations exceed 1 ppb, which causes adverse health effects for humans (Wang et al., 2007; Roberts et al., 2011; Leslie et al., 2019). Currently, HNCO is not represented in EMAC but with increasing biomass burning and more widespread usage of catalytic converters in car engines its representation is desirable.

1.4 Scientific approach and thesis structure

This thesis aims to provide a comprehensive assessment of the influence of OVOCs on the atmospheric composition. The focus is on the importance of the representation of OVOCs in EMAC and associated uncertainties, in order to improve EMACs capabilities in representing air pollution and climate change related processes. The assessment is achieved by investigating the formation and degradation of OVOCs in the gas-phase, their relevance for aqueous-phase chemistry, and the representation of VOC emissions from biomass burning. In this scope, five individual studies are conducted, which can be grouped according to their focus on the importance of:

• Gas-phase chemistry of OVOCs:

- 1. Novelli et al. (2020) (here Chapter 3) quantify the OH regeneration in isoprene oxidation and address the importance of the isomerization reactions of isoprene peroxy radicals by using a combination of chamber experiments, quantum chemical and theoretical kinetic calculations, boxmodel studies, and EMAC simulations.
- 2. Rosanka et al. (2020) (here Chapter 4) investigate the importance of atmospheric loss processes of HNCO by combining a theoretical kinetic study and EMAC simulations.

• Aqueous-phase chemistry of OVOCs:

- 3. Rosanka et al. (2021a) (here Chapter 5) develop the in-cloud oxidation scheme Jülich Aqueous-phase Mechanism of Organic Chemistry (JA-MOC), which is suitable for global model applications, and implement it into the Module Efficiently Calculating the Chemistry of the Atmosphere (MECCA).
- 4. Rosanka et al. (2021b) (here Chapter 6) apply JAMOC in EMAC and address the importance of in-cloud OVOC oxidation on tropospheric oxidants (OVOCs, HO_x, and O₃).

• Biomass burning emissions of VOCs:

5. Rosanka et al. (2021c) (here Chapter 7) illustrate the influence of biomass burning VOC emissions on the troposphere and lower stratosphere by analysing the impact from Indonesian peatland fires in 2015.

The thesis is organised as follows: in the subsequent Chapter 2 the atmospheric chemistry models used in the performed studies are reviewed. Here, the main focus is on the representation of gas- and aqueous-phase chemistry in these models as well as other important physical processes connected to VOCs. In the follow up chapters (Chapter 3-7), each individual study is presented as published in the respective journal in the order listed above. In Chapter 8, all studies are summarised and discussed in the context of this thesis. Final conclusions are drawn in Chapter 9, including an outlook for upcoming research projects.

Chapter 2

Modelling systems

In order to address the research objectives of this thesis, the chemical mechanism used in the global model ECHAM/MESSy Atmospheric Chemistry (EMAC, Jöckel et al., 2010) has been further developed. Figure 2.1 gives an overview on the general approach used during this development process. In a first step, the mechanism is derived and developed based on chemical kinetic data, which are obtained from the literature or quantum chemical and theoretical kinetic calculations. Afterwards, the resulting mechanism is implemented into a box-model (e.g. Chemistry As A Boxmodel Application (CAABA), Sander et al., 2019) and its simulation results are compared to measurements or reviewed using earlier studies. Once the mechanism properly represents the added chemistry, it is optimised with respect to its computational costs and implemented into EMAC. This allows to investigate the global implications of the new chemical mechanism. The gas- and aqueous-phase chemistry mechanisms, which are used across all studies, are introduced in Sect. 2.1. Afterwards, an introduction of the two modelling systems, mainly used in this thesis, is provided (Sect. 2.2 and 2.3), focusing on the physical aspects most relevant to this thesis.

In Novelli et al. (2020) (here Chapter 3) and Rosanka et al. (2020) (here Chapter 4), additional methodologies are used, which are not directly related to global modelling. These techniques mainly concern measurement techniques and theoretical chemistry modelling. For further details on these techniques, please refer to the main manuscripts (Chapter 3 and 4) and their supplemental material (Appendix A and B).

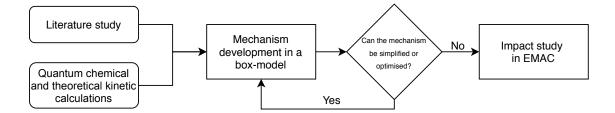


Figure 2.1: General mechanism development strategy used in this thesis.

2.1 Base chemical mechanisms

All developments in this thesis are based on the same original chemical mechanism, which is spilt in a gas- and an aqueous-phase mechanism. The base gas-phase mechanism is the Mainz Organic Mechanism (MOM, Sander et al., 2019), which includes the most complex VOC oxidation scheme currently available in EMAC. The base aqueous-phase mechanism is EMAC's standard aqueous-phase mechanism. In the following, both are shortly introduced.

2.1.1 The gas-phase Mainz Organic Mechanism (MOM)

In general, MOM contains the basic HO_x , NO_x , CH_4 , NMVOCs, halogen (Cl, Br), and sulfur (S) chemistry and represents a large variety of VOCs. Figure 2.2 shows this variety by providing an overview on the chemical structure and the classification of the 43 primarily emitted VOCs. In total, MOM represents more than 600 species and 1600 reactions (Sander et al., 2019). The following paragraphs focus on the treatment of isoprene, terpenes, aromatics, and peroxy radicals (RO₂).

Oxidation of isoprene

The oxidation scheme of isoprene (C_5H_8) is based on the Mainz Isoprene Mechanism Extended (MIME, Nölscher et al., 2014). It has been originally derived from the Master Chemical Mechanism (MCM, v3.1, Jenkin et al., 1997; Saunders et al., 2003)¹ as described by Taraborrelli et al. (2009) and subsequently extended by Taraborrelli et al. (2012). Figure 2.3 gives an overview of the OH addition pathway as represented in MIME. In MIME the OH addition to isoprene occurs mostly at position 1 and 4 and to much lesser extent (7 %) at position 2 and 3. In MIME, 93 % of the reaction flux results in four alkyl radicals. These undergo O₂-addition/elimination with 6 peroxy radicals, which in turn then react with HO₂, NO, NO₃, and RO₂. In MOM for each OH-addition position, the two alkyl radical isomers and associated three RO₂ are lumped together.

The representation of isoprene in MOM includes: (1) the 1,6-H-shift for Z-1,4- and Z-4,1-ISOPO2 isomers following Peeters et al. (2009) using the rate coefficients estimated by Taraborrelli et al. (2012) and the isoprene-derived hydroperoxy aldehydes (HPALDs) yield from Nölscher et al. (2014), (2) a simplified mechanism of the non-HPALD-yielding channel according to Peeters et al. (2014) and Jenkin et al. (2015), (3) the OH addition of the unsaturated isoprene hydroperoxides following Paulot et al. (2009) yielding epoxydiols and OH, and (4) the degradation of methacrolein (MACR) following Orlando et al. (1999) using the MACR peroxy radical 1,4 H-shift reaction rate as proposed by Crounse et al. (2012). In MOM, the isoprene related photolysis is implemented for: (1) carbonyl nitrates according to Barnes et al.

¹Rickard, A. and Pascoe, S.: The Master Chemical Mechanism (MCM), available at: http: //mcm.leeds.ac.uk/MCMv3.1/ (last access: 6 September 2020)

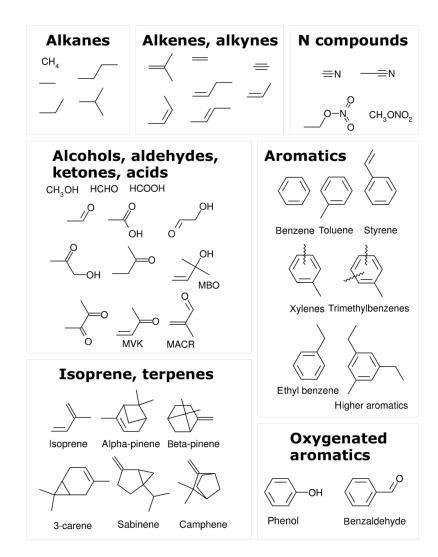


Figure 2.2: Overview of the 43 primarily emitted VOCs treated in MOM (obtained from Sander et al., 2019)

(1993) and Müller et al. (2014), (2) HPALDs following Peeters et al. (2014) and Jenkin et al. (2015), and (3) hydroxy vinyl methyl ketone (HVMK) and 3-hydroxy-2-methyl-acrolein (HAMC) following Nakanishi et al. (1977) and Messaadia et al. (2015).

Oxidation of terpenes

The oxidation of the two terpenes with the highest biogenical emission rates (α pinene and β -pinene, see Table 1.1) is based on the MCM implementation as proposed by Jenkin et al. (2000). In general, the oxidation of both terpenes is initialised by O₃ addition to the double bond. This forms an ozonide, which quickly decomposes by two possible channels. Each leads to the formation of a Criegee intermediate, which either decomposes yielding an organic radical and OH or stabilises by collision. This mechanism is modified to include developments from Vereecken et al. (2007),

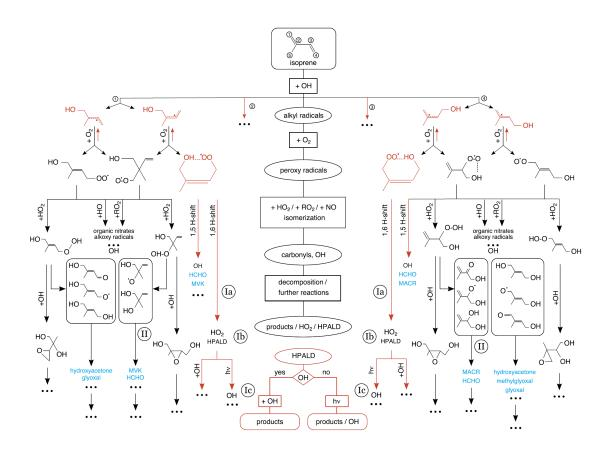


Figure 2.3: The isoprene OH-addition pathway as represented in MIME, which has been reduced to MOM. The species and reactions in red are the ones proposed originally by Peeters et al. (2009) (obtained from Nölscher et al., 2014).

Nguyen et al. (2009), Vereecken and Peeters (2012), and Capouet et al. (2008). The modifications obtained from these theoretical works are simplified, neglecting minor O_3 and OH initiated oxidation channels.

Oxidation of aromatics

The oxidation of aromatics (e.g. benzene, toluene, xylenes) is implemented following Cabrera-Perez et al. (2016), which is a reduction of the aromatics mechanism used in MCM (v3.2, Jenkin et al., 2003; Bloss et al., 2005)². Here, the mechanisms for benzene and toluene are directly taken from MCM, due to their high abundance in the atmosphere. The first oxidation step of all other aromatics, except for xylenes and trimethylbenzenes, follows the implementation of MCM. The second oxidation step of these aromatics is linked to the one of toluene. Xylenes and trimethylbenzenes are lumped with equal proportion. Products with a lifetime shorter than 1 s are not explicitly represented and replaced by their respective products. The re-

²Rickard, A., Young, J. and Pascoe, S.: The Master Chemical Mechanism (MCM), available at: http://mcm.leeds.ac.uk/MCMv3.2/ (last access: 6 September 2020)

action of NO₂ with phenyl peroxy radicals ($C_6H_5O_2$) yielding NO₃ is implemented following Jagiella and Zabel (2007). Additionally, the representation of nitrophenols is expanded to include their photolysis reactions according to Bejan et al. (2006) and Chen et al. (2011). The non-HONO formation channel from nitrophenol photolysis, which does not destroy the aromatic ring and reforms phenoxy radicals (Cheng et al., 2009; Vereecken et al., 2016) is neglected in MOM.

VOC oxidation by OH, NO_3 , and O_3

OH is the major daytime oxidant, which reacts with VOCs by either H-abstraction or OH addition. When available, measured rate coefficients are used, while most coefficients are taken from the International Union of Pure and Applied Chemistry (IUPAC) kinetic data evaluation (Atkinson et al., 2006)³. Rate coefficients are estimated if no measured values are available. For species containing up to five carbon atoms, the rate coefficients are estimated using a structure–activity relationship (SAR) based on Atkinson (1987) and Kwok and Atkinson (1995). The rate coefficients for closed-shell species (containing five- to eleven-carbon atoms) are taken from MCM. The OH addition is represented using the rate coefficients from Peeters et al. (2007). In order to take the effect of neighbouring groups into account, substituent factors are used, which are differentiated by the neighbouring functional group. In MOM, the NO₃ and O₃ initiated VOC oxidation follows the MCM implementation.

Peroxy radicals (RO_2)

Under polluted conditions, peroxy radicals (RO₂) formed from VOC oxidation predominantly react with NO. For this reaction, two reaction channels are considered, resulting either in the formation of the corresponding alkoxy radical (RO) and NO₂ or in alkyl nitrate (RONO₂). The yields for the formation of alkyl nitrates are mainly obtained from Arey et al. (2001). The formation and decomposition of peroxy nitrates (RO₂NO₂) are implemented following the MCM implementation using the kinetic data from the Jet Propulsion Laboratory (JPL)⁴. Reactions of RO₂ with NO₃ produce the corresponding RO and NO₂. For the reaction of RO₂ with HO₂, three possible channels are considered:

$$\mathrm{RO}_2 + \mathrm{HO}_2 \rightarrow \mathrm{RO} + \mathrm{OH} + \mathrm{O}_2$$
 (R 2.1)

 \rightarrow ROOH + O₂ (R 2.2)

$$\rightarrow$$
 ROH + O₃ (R 2.3)

³Wallington, T. J., Ammann, M., Cox, R. A., Crowley, J. N., Herrmann, H., Jenkin, M. E., Mc-Neill, V., Mellouki, A., Rossi, M. J., and Troe, J.: IUPAC Task group on atmospheric chemical kinetic data evaluation: Evaluated kinetic data, available at: http://iupac.pole-ether.fr (last access: 6 September 2020)

⁴Chemical Kinetics and Photochemical Data for Use in Atmospheric Studies, Evaluation No. 19, available at: http://jpldataeval.jpl.nasa.gov (last access: 6 September 2020)

Additionally, self- and cross-reactions of each RO_2 are taken into account using the permutation reaction formalism from MCM (Jenkin et al., 1997). Here, the methylperoxy radical (CH₃O₂) is assumed to be the main co-reactant of each RO_2 following Madronich and Calvert (1990). The resulting pseudo-first-order reaction rate coefficient is represented as:

$$k^{1st} = 2 \times \sqrt{k_{RO_2} \times k_{CH_3O_2}} \times [RO_2]$$
(2.1)

where, k_{RO_2} is the second-order rate coefficient of the self-reaction of the respective RO_2 , $k_{CH_3O_2}$ is the second-order rate coefficient of CH_3O_2 , and $[RO_2]$ represents the concentration sum of all organic peroxy radicals.

2.1.2 The aqueous-phase mechanism

Most global atmospheric chemistry models only include very limited representations of in-cloud chemistry (Ervens, 2015). Both models used within this study (see Sect. 2.2 and 2.3) allow to include an advanced aqueous-phase mechanism. It represents more than 150 reactions (Tost et al., 2007a; Jöckel et al., 2016) including phase transfer, acid dissociation equilibria, oxidation-reduction reactions, heterogeneous reactions on droplet surfaces, and photolysis reactions. This mechanism can be considered to be the current standard mechanism used in EMAC. Similar to other global model aqueous-phase mechanisms, it includes the oxidation of sulfur dioxide (SO_{2(aq)}) via O_{3(aq)} and hydrogen peroxide (H₂O_{2(aq)}). Opposite to other global model mechanisms, it considers the uptake of radicals like HO₂ into cloud droplets, which leads to an active destruction of O₃, following the Reactions R 1.14 and R 1.16. In addition, it includes a simplified degradation scheme of methane oxidation products.

2.2 The box-model CABBA

When implementing advancements in chemical mechanisms, box-models provide an easy infrastructure to develop these changes and to understand their fundamental atmospheric implications. In Rosanka et al. (2021a) (here Chapter 5) and Rosanka et al. (2021b) (here Chapter 6), the Chemistry As A Boxmodel Application (CAABA, Sander et al., 2019) is used for this purpose. CAABA represents a single air parcel (i.e. a box) in the atmosphere under predefined conditions (e.g. temperature, humidity). The gas- and aqueous-phase chemistry mechanisms are represented using the multi-purpose Module Efficiently Calculating the Chemistry of the Atmosphere (MECCA), using one aerosol size bin with a constant radius and liquid water content (LWC). MECCA is capable to integrate the defined multiphase chemical mechanism as one single system of Ordinary Differential Equations (ODEs) with appropriate phase-transfer reactions (Sander, 1999; Kerkweg et al., 2007), using the Kinetic Pre-Processor (KPP version 2.2.3, Sandu and Sander, 2006). In addition to chemical processes, CAABA considers physical processes like emissions, deposition, entrainment, and detrainment by using the submodel Simplified EMIssion and DEPosition (SEMIDEP). Due to the 0-dimensional nature of box-models, no differences exist between physical processes like emissions and entrainment, as they can be represented as fluxes into the box, whereas deposition and detrainment are represented as fluxes out of the box. Concentration changes due to emissions or entrainment fluxes and changes due to deposition or detrainment are calculated using the representations described by Kerkweg et al. (2006b) and Kerkweg et al. (2006a), respectively. Photolysis rate coefficients are calculated using the submodel JVAL (Jöckel et al., 2005; Sander et al., 2014), which applies the method of Landgraf and Crutzen (1998). Here, the rate coefficients for photolysis reactions are calculated for eight predefined wavelength bands using the spectral actinic flux, the quantum yield, and absorption cross section.

2.3 The global model EMAC

The global chemistry climate model EMAC is employed to investigate the global influence of the expanded chemistry mechanism, which are developed in this thesis. It consists of the Modular Earth Submodel System (MESSy, Jöckel et al., 2010) infrastructure applying the 5th generation European Centre Hamburg general circulation model (ECHAM5, Roeckner et al., 2006) as the base model. Within this section, the major aspects of EMAC are discussed, including an introduction to the MESSy infrastructure (Sect. 2.3.1) and the base model ECHAM5 (Sect. 2.3.2). Physical processes most relevant for this thesis and one key diagnostic method are presented in Sect. 2.3.3 to 2.3.8.

2.3.1 The MESSy interface

The Modular Earth Submodel System (MESSy)⁵ is a software providing the framework for the bottom up implementation of Earth System Model components. MESSy is coded in so-called submodels, i.e. each process or functionality is coded as a submodel. Each submodel consists of a 'core', which is independent of all other model components, and an interface managing the communication between this specific and all other model components (submodels). These submodels may represent infrastructure components (e.g. input/output), physical process descriptions (e.g. gas-phase chemistry), or diagnostics (e.g. sampling along satellite orbits). Technically, this is achieved by using four different layers: (1) the base model layer (BML), which in this study is ECHAM5, (2) the base model interface layer (BMIL), which acts as socket that connects all submodels, (3) the submodel interface layer (SMIL), which connects the processes described in each submodel with the BMIL, and (4) the submodel core layer (SMCL), in which the submodel's process is described (e.g.

⁵The highly structured Modular Earth Submodel System (MESSy), available at: https://www. messy-interface.org/ (last accessed: 9 September 2020)

Name	Function	Reference
AEROPT	Aerosol optical depth	Jöckel et al. (2006)
AIRSEA	Air-sea exchange of trace gases	Pozzer et al. (2006)
BIOBURN	Biomass burning emissions (see	Cabrera Perez (2017)
	Sect. 2.3.7)	
CH4	Oxidation of CH_4 by OH, O(¹ D), Cl.	*
	Feedback to the hydrological cycle.	
CLOUD	ECHAM5 cloud scheme as MESSy	Roeckner et al. (2006)
	submodel	
CLOUDOPT	Calculation of cloud optical properties	Dietmüller et al. (2016)
CONVECT	Convection parameterisations	Tost et al. $(2006b)$
CVTRANS	Convective tracer transport	Tost (2006)
DDEP	Dry deposition of trace gases and	Kerkweg et al. (2006a)
	aerosols (see Sect. $2.3.5$)	
GWAVE	Hines non-orographic gravity wave	*
	routines from ECHAM5	
JVAL	Photolysis rates	Jöckel et al. (2005)
LNOX	Lightning NO_x production	Tost et al. $(2007b)$
MECCA	Atmospheric chemistry (see	Sander et al. (2019)
	Sect. 2.3.3)	
MEGAN	Model of Emissions of Gases and	Guenther et al. (2006)
	Aerosols from Nature (see Sect. 2.3.6)	
MSBM	Multi-phase stratospheric box model	Jöckel et al. (2010)
OFFEMIS	Prescribed emissions of trace gases and	Kerkweg et al. (2006b)
	aerosols	
ONEMIS	On-line calculated emissions of trace	Kerkweg et al. $(2006b)$
ODDIT	gases and aerosols	
ORBIT	Calculation of orbital parameters of	Dietmüller et al. (2016)
opoqui	the Earth orbit	
OROGW	Parameterisation of subgrid scale orog-	*
	raphy (SSO) drag due to low level SSO	
	blocking and orographic gravity wave	
	forcing	I'' + 1 + 1 (2000)
PTRAC	Define additional prognostic tracers	Jöckel et al. (2008)
	via namelist	$I''_{1} = 1 = 1 = (0000)$
QBO	Newtonian relaxation of quasi-biennial	Jöckel et al. (2006)
	oscillation	Distmiller et al (2016)
RAD	Implementation of the ECHAM5 radi-	Dietmüller et al. (2016)
S4D	ation code	I_{a}^{a} and I_{a}^{a} (0.010)
S4D	Sampling in 4 dimensions (e.g. flight tracks)	Jöckel et al. (2010)

 Table 2.1: MESSy submodels used within all studies.

Name	Function	Reference
SCAV	Scavenging and wet deposition of trace gases and aerosol (see Sect. 2.3.4)	Tost et al. (2006a)
SEDI	Sedimentation of aerosol particles	Kerkweg et al. $(2006a)$
SORBIT	Sampling along sun-synchronous satel- lite orbits (see Sect. 2.3.8)	Jöckel et al. (2010)
SURFACE	The SURFACE submodel is the mod- ularised version of the ECHAM5 sub- routines SURF, LAKE, LICETEMP and SICETEMP	*
TNUDGE	Newtonian relaxation of species as pseudo-emissions	Kerkweg et al. (2006b)
TREXP	Tracer release experiments from point sources	Jöckel et al. (2010)
TROPOP	Tropopause and other diagnostics	Jöckel et al. (2006)
VERTEX	Represents land-atmosphere exchange (except for tracers) and vertical diffu- sion	*

Table 2.1: MESSy submodels used within all studies (... continued).

* Modular Earth Submodel System (MESSy) - MESSy Submodels, available at: https://www.messy-inter face.org/current/auto/messy_submodels.html (last accessed: 9 September 2020)

gas-phase chemistry). One important aspect of MESSy is its infrastructure, which builds the middleware between the base model and all regular submodels. The MESSy submodels building the infrastructure (e.g., TRACER, TIMER, IMPORT) are called generic submodels. By providing standardised interface routines, the submodel CHANNEL allows different submodels to access data generated by another submodel using pointers and avoiding usage of variables throughout the code (Jöckel et al., 2010). For example, the data object for the atmospheric concentration of O_3 can be accessed by the gas- and aqueous-phase chemistry and the dry deposition submodels. Table 2.1 provides an overview of all non-generic submodels used in this thesis including their main references.

2.3.2 ECHAM5: EMAC's dynamical core

ECHAM5 ('EC' from ECMWF and 'HAM' from HAMburg, version 5) is a global circulation model (GCM) providing the dynamical core for EMAC. It is based on the global weather forecast model developed at the European Centre for Medium-Range Weather Forecasts (ECMWF) and includes additional physical parameterisations developed at the Max-Plank Institute for Meteorology in Hamburg. A detailed description of the model is provided by Roeckner et al. (2003). The four prognostic variables temperature, vorticity, divergence, and the logarithm of the surface pressure are defined in spectral space by a truncated series of spherical harmonics. The

Resolution	# of longitudes	# of latitudes	Approximated box width	Vertical levels	Model top height [hPa]	Time step [s]
T42L90	128	64	$2.81^{\circ}/313 \mathrm{~km}$	90	0.01	720
T63L90	192	96	$1.87^{\circ}/209 { m km}$	90	0.01	600
T106L31	320	160	$1.12^{\circ}/125 \text{ km}$	31	10	360
T106L90	320	160	$1.12^{\circ}/125 { m \ km}$	90	0.01	300

Table 2.2: Summary of the different EMAC grid resolutions used in this thesis.

tracer transport is based on a semi-Lagrangian approach (Lin and Rood, 1996).

Within this thesis, EMAC is used at different horizontal resolutions corresponding to different spherical truncations (T42, T63, and T106) and vertical resolutions with hybrid pressure levels up to 10 hPa (31 levels) and 0.01 hPa (90 levels), respectively. Table 2.2 provides an overview of all resolutions used, including approximations for the different grid box sizes. All simulations performed in this thesis use the Quasi Chemistry-Transport Model mode (QCTM mode, Deckert et al., 2011). This means that chemistry and dynamics are decoupled, e.g. fixed tracer mixing rations are used as input for the radiation scheme instead of the prognostic chemical tracers. In this way, the meteorology is the same for all simulations enabling the investigation of the implications of different chemical mechanisms.

2.3.3 Representation of the gas-phase chemistry

In EMAC, MECCA is used to represent chemical processes in the troposphere and the stratosphere. Differently to CAABA, gas- and aqueous-phase chemistry are calculated by two different submodels in EMAC. In this thesis, gas-phase chemical processes are represented by MECCA, using the gas-phase mechanism MOM described in Sect. 2.1.1. Additionally, MECCA applies the KPP Post Processor (KP⁴) when coupled to EMAC, in order to improve computation efficiency for three dimensional models (Jöckel et al., 2010). MECCA employs a tagging system that allows to obtain reaction rates from multiple reactions and to combine them into a single tracer (Gromov et al., 2010). In this thesis, this tagging system is mainly used to calculate detailed gas-phase chemical budgets, focusing on odd oxygen (O_x) and HO_x.

2.3.4 Representation of the aqueous-phase chemistry

Aqueous-phase chemistry in clouds and wet deposition are represented by using the SCAVenging submodel (SCAV, Tost et al., 2006a). It simulates the removal of trace gases and aerosol particles by clouds and precipitation. The phase transfer of species is described by Schwartz (1986) (see Sander, 1999; Tost et al., 2006a). In this approach, the outgassing depends on Henry's law constants. In addition to the phase transfer, SCAV calculates acid dissociation equilibria, oxidation-reduction reactions,

heterogeneous reactions on droplet surfaces, and aqueous-phase photolysis reactions using the aqueous-phase mechanisms presented in Sect. 2.1.2. Wet deposition is calculated from the in-cloud and in-precipitation chemical concentrations for both, large-scale and convective clouds. SCAV also employs a rudimental tagging system, which allows to budget the in-cloud chemical production and losses of selected species. Similarly to MECCA, SCAV represents the aqueous-phase mechanism as an ODE system, which is solved by applying KPP (version 1). The ODE systems resulting from the combination of gas-phase and in-cloud aqueous-phase suffer from a higher stiffness due to fast acid-base equilibria and phase-transfer reactions and a load imbalance on High-Performance Computing (HPC) systems due to the sparsity of clouds. Thus, the increase in computational demand per added aqueous-phase reaction is expected to be higher compared to gas-phase reactions (i.e. reactions added to MOM in MECCA).

2.3.5 Representation of dry deposition

The removal of trace gases (e.g. O_3 and many VOCs) by dry deposition is an important atmospheric sink. For example, dry deposition of O_3 accounts for about 20 % of the total O_3 loss (Young et al., 2018). In EMAC, this process is represented by the submodel Dry DEPosition (DDEP, Kerkweg et al., 2006a). It calculates the dry deposition of trace gases to vegetation using the multiple resistance model by Wesely (1989). Compared to Wesely (1989), DDEP only considers a reduced number of surface types. Since the dry deposition velocities of O_3 and SO_2 are relatively well known, the dry deposition velocities of other trace gases are scaled to these two species, using their solubility and reactivity. The so called 'one big-leaf approach' is applied, in which the vegetation canopy is represented as a single system in each grid box, neglecting detailed plant structures and characteristics. Therefore, it is assumed that the leaf density is vertically uniformly distributed and that leaves are horizontally oriented (Sellers, 1985).

2.3.6 Representation of biogenic emissions

The strongest atmospheric sources of hydrocarbons are the emissions from biogenic activities (see Table 1.1). The MESSy submodel Model of Emissions of Gases and Aerosols from Nature (MEGAN, Guenther et al., 2006) is used in EMAC to represent these sources. In general, biogenic emissions are driven by the density of plants (leaf area index, LAI), the plant type (plant functional type, PFT), weather conditions (i.e. solar radiation, temperature, and moisture), and the atmospheric chemical composition. In EMAC, global biogenic VOC emissions are dependent on the grid resolution. In order to allow the comparability of model results across different resolutions, the global biogenic emissions of important VOCs (e.g. isoprene) are scaled to the same best estimate.

2.3.7 Representation of biomass burning events

The second strongest atmospheric source of VOCs is biomass burning (Akagi et al., 2011). In EMAC, biomass burning emission fluxes are determined by the submodel BIOBURN (Cabrera Perez, 2017). These fluxes are calculated by using biomass burning emission factors (EF) and dry matter combustion rates. For the latter, Global Fire Assimilation System (GFAS, Heil et al., 2010) data are used, which are based on satellite observations of fire radiative power obtained from the Moderate Resolution Imaging Spectroradiometer (MODIS, Kaufman et al., 1998) satellite instruments (Kaiser et al., 2012). In general, the biomass burning emission factors for VOCs are based on Akagi et al. (2011) and vary for the dominant fire type of each biomass burning event. The latter depends on the main vegetation in the area of each fire. In BIOBURN, these vegetation types are categorised into extratropical forest with organic soil, tropical forest, savanna, and peatland.

2.3.8 Comparison with satellite retrievals

Satellite retrievals provide the unique possibility to compare the global distribution of important atmospheric species. In Rosanka et al. (2021b) (here Chapter 6) and Rosanka et al. (2021c) (here Chapter 7), the modelling results are compared to satellite observations obtained from the Infrared Atmospheric Sounding Interferometer (IASI, Clerbaux et al., 2009) onboard the Metop-A (IASI-A) and Metop-B (IASI-B) satellites. This is achieved by using the submodel SORBIT (Jöckel et al., 2010), which samples the model's output along sun-synchronous satellite orbits at the time of the satellite overpass. In particular, the Fast Optimal Retrievals on Layers for IASI Ozone (FORLI- O_3 , version 20151001; see Hurtmans et al. (2012), for a description of the retrievals) is used for comparison of tropospheric O_3 columns in Rosanka et al. (2021b) (here Chapter 6). The evaluation of simulation results against global observational datasets of VOC abundance can be performed for only a few species. In particular, VOC total columns have been retrieved globally from IASI, using the neural network-based approach Artificial Neural Network for IASI (ANNI, Franco et al., 2018). In Rosanka et al. (2021b) (here Chapter 6) and Rosanka et al. (2021c) (here Chapter 7), the modelled columns of methanol (CH_3OH) are compared to these retrievals. In addition, ANNI hydrogen cyanide (HCN) columns are used for the model evaluation in Rosanka et al. (2021c) (here Chapter 7). Due to the limited information on the vertical distribution of most VOCs that are contained in the IASI spectra, only total columns are available for the model evaluation. Since the neural network-based retrievals do not rely on scene-dependent a priori information, no averaging kernels are produced. The retrieved total columns can directly be compared to the model data such that SORBIT is not used when analysing CH_3OH and HCN.

Chapter 3

Importance of isomerization reactions for OH radical regeneration from the photo-oxidation of isoprene investigated in the atmospheric simulation chamber SAPHIR

Novelli, A., Vereecken, L., Bohn, B., Dorn, H.-P., Gkatzelis, G. I., Hofzumahaus, A., Holland, F., Reimer, D., Rohrer, F., Rosanka, S., Taraborrelli, D., Tillmann, R., Wegener, R., Yu, Z., Kiendler-Scharr, A., Wahner, A., and Fuchs, H.: Importance of isomerization reactions for OH radical regeneration from the photo-oxidation of isoprene investigated in the atmospheric simulation chamber SAPHIR, Atmospheric Chemistry and Physics, 20, 3333–3355, https://doi.org/10.5194/acp-20-3333-2020, 2020

General information:

The manuscript has been submitted on 4 September 2019 and it has been published on 20 March 2020. The authors hold the copyright of this work (©Author(s) 2020), which is distributed under the Creative Commons Attribution 4.0 License¹. The supplemental material of this manuscript is presented in Appendix A.

Importance for this thesis and the author's contribution:

In this study, the importance of the isomerization reactions of isoprene peroxy radicals on the OH regeneration and gas-phase OVOC production is addressed. It therefore contributes to the assessment of the representation of gas-phase OVOC chemistry in global models. This is further discussed in Sect. 8.1.

I implemented the developed chemical mechanism into the global model EMAC and designed, performed, and analysed the global model simulations. I created all figures related to the global model results and wrote the global model description and parts of the model result section. Additionally, I contributed to the general discussion and proofread the manuscript. Further information and the contributions of all co-authors are available in the manuscript's 'Author contributions' section.

¹https://creativecommons.org/licenses/by/4.0/ (last access: 6 September 2020)

Atmos. Chem. Phys., 20, 3333–3355, 2020 https://doi.org/10.5194/acp-20-3333-2020 © Author(s) 2020. This work is distributed under the Creative Commons Attribution 4.0 License.



Importance of isomerization reactions for OH radical regeneration from the photo-oxidation of isoprene investigated in the atmospheric simulation chamber SAPHIR

Anna Novelli¹, Luc Vereecken¹, Birger Bohn¹, Hans-Peter Dorn¹, Georgios I. Gkatzelis^{1,a,b}, Andreas Hofzumahaus¹, Frank Holland¹, David Reimer¹, Franz Rohrer¹, Simon Rosanka¹, Domenico Taraborrelli¹, Ralf Tillmann¹, Robert Wegener¹, Zhujun Yu^{1,c}, Astrid Kiendler-Scharr¹, Andreas Wahner¹, and Hendrik Fuchs¹

¹Forschungszentrum Jülich, Institute for Energy and Climate Research: Troposphere (IEK-8), 52425 Jülich, Germany

^anow at: NOAA Earth Systems Research Laboratory, Boulder, Colorado 80305, USA

^bnow at: Cooperative Institute for Research in Environmental Sciences, Boulder, Colorado 80309, USA

^cnow at: Institute of Mass Spectrometry and Atmospheric Environment, Jinan University, Guangzhou 510632, China

Correspondence: Anna Novelli (a.novelli@fz-juelich.de)

Received: 4 September 2019 – Discussion started: 21 October 2019 Revised: 10 February 2020 – Accepted: 16 February 2020 – Published: 20 March 2020

Abstract. Theoretical, laboratory, and chamber studies have shown fast regeneration of the hydroxyl radical (OH) in the photochemistry of isoprene, largely due to unimolecular reactions which were previously thought not to be important under atmospheric conditions. Based on early field measurements, nearly complete regeneration was hypothesized for a wide range of tropospheric conditions, including areas such as the rainforest where slow regeneration of OH radicals is expected due to low concentrations of nitric oxide (NO). In this work the OH regeneration in isoprene oxidation is directly quantified for the first time through experiments covering a wide range of atmospherically relevant NO levels (between 0.15 and 2 ppbv - parts per billion by volume) in the atmospheric simulation chamber SAPHIR. These conditions cover remote areas partially influenced by anthropogenic NO emissions, giving a regeneration efficiency of OH close to 1, and areas like the Amazonian rainforest with very low NO, resulting in a surprisingly high regeneration efficiency of 0.5, i.e. a factor of 2 to 3 higher than explainable in the absence of unimolecular reactions. The measured radical concentrations were compared to model calculations, and the best agreement was observed when at least 50 % of the total loss of isoprene peroxy radicals conformers (weighted by their abundance) occurs via isomerization reactions for NO lower than 0.2 ppbv. For these levels of NO, up to 50%of the OH radicals are regenerated from the products of the 1,6 α-hydroxy-hydrogen shift (1,6-H shift) of Z-δ-RO2 radicals through the photolysis of an unsaturated hydroperoxy aldehyde (HPALD) and/or through the fast aldehydic hydrogen shift (rate constant $\sim 10 \text{ s}^{-1}$ at 300 K) in di-hydroperoxy carbonyl peroxy radicals (di-HPCARP-RO2), depending on their relative yield. The agreement between all measured and modelled trace gases (hydroxyl, hydroperoxy, and organic peroxy radicals, carbon monoxide, and the sum of methyl vinyl ketone, methacrolein, and hydroxyl hydroperoxides) is nearly independent of the adopted yield of HPALD and di-HPCARP-RO₂ as both degrade relatively fast (< 1 h), forming the OH radical and CO among other products. Taking into consideration this and earlier isoprene studies, considerable uncertainties remain on the distribution of oxygenated products, which affect radical levels and organic aerosol downwind of unpolluted isoprene-dominated regions.

1 Introduction

The hydroxyl radical (OH) is the main daytime oxidant controlling the removal and transformation of gaseous pollutants in the atmosphere (Levy, 1974). Its high efficiency in the oxidation of trace gases is based on the effective regeneration of OH by radical chain reactions, in which nitric oxide (NO) is oxidized to nitrogen dioxide (NO₂), linking the OH chem-

Published by Copernicus Publications on behalf of the European Geosciences Union.

istry to the formation of tropospheric pollutant ozone (O3). Because high levels of OH radicals were observed in field experiments in mainly forested environments with large concentrations of isoprene (Tan et al., 2001; Ren et al., 2008; Hofzumahaus et al., 2009; Kubistin et al., 2010; Whalley et al., 2011), a large number of investigations over the last decade focused on OH-initiated isoprene chemistry, including laboratory and chamber studies (Crounse et al., 2011; Berndt, 2012; Wolfe et al., 2012; Fuchs et al., 2013; Teng et al., 2017; Berndt et al., 2019), theoretical calculations (Peeters et al., 2009, 2014; Da Silva et al., 2010; Peeters and Müller, 2010; 2014; Wang et al., 2018; Møller et al., 2019), and global model impact (Lelieveld et al., 2008; Taraborrelli et al., 2012; Bates and Jacob, 2019; Møller et al., 2019; Müller et al., 2019). The observed OH levels could only be explained if an OH radical regeneration mechanism exists independently of NO and thus without the formation of O₃. It is now widely accepted that unimolecular isomerization reactions of peroxy radicals (RO2) formed during the oxidation of organic compounds can contribute to the regeneration of radicals, in particular if they become competitive against RO2 radical losses via NO (Praske et al., 2018).

In OH-initiated isoprene oxidation, the first reaction step comprises the formation of six isoprene-RO2 conformers from the addition of the OH radical to the terminal carbon atoms (C1 and C4, 0.91 total yield; Fig. 1), which are in equilibrium and can quickly inter-convert as first suggested in the Leuven isoprene mechanism (LIM) (Peeters et al., 2009) (Fig. 1). The concentration of the different conformers, which is affected by both their losses (unimolecular decomposition and reaction with NO and the hydroxyl and RO2 radicals) and their re-equilibration, can have a large impact on the OH radical concentration. There are three different sets of reaction rate coefficients currently in use in the literature for equilibrium reactions between the isoprene-RO₂ conformers (Table 1), differing in the individual rate coefficients by up to a factor of 35. One set is from theoretical calculations in the LIM1 study (Peeters et al., 2014). A second set is currently in use within the Master Chemical Mechanism version 3.3.1 (MCMv3.3.1; Jenkin et al., 2015), whereby the rate coefficients are as described in LIM1 but all increased by a factor of 5. This change was prompted by preliminary results from Caltech (Crounse et al., 2014) and the review by one of the LIM1 authors (Peeters, 2015). Finally, Wennberg et al. (2018), in their recent review paper on the mechanism of isoprene degradation (Caltech mechanism), applied their experimentally optimized parameters, as reported by Teng et al. (2017) (Table 2).

Four of the six isoprene-RO₂ conformers can undergo atmospherically relevant isomerization reactions (Fig. 2). The β -RO₂ radicals directly reform OH radicals, together with the oxygenated organic products methacrolein (MACR), methyl vinyl ketone (MVK), and formaldehyde (HCHO), after a 1,5 hydroxy-hydrogen shift (1,5-H shift) (Da Silva et al., 2010) with a slow reaction rate constant (1.1 × 10⁻³ and **Table 1.** The rate coefficients for the addition of O₂ to OH-isoprene adducts and for the re-dissociation of isoprene-RO₂ (Fig. 1). The rate coefficients for the oxygen additions (kf; cm³ s⁻¹) are typically temperature-independent or provided at 298.15 K. The rate coefficients for the re-dissociations (kr; s⁻¹) are provided at 298.15 K. The temperature-dependent rate coefficients are given in Table S8.

	LIM1 ^a	MCMv3.3.1 ^b	Caltech ^c
kf1	0.1×10^{-12}	$0.5 imes 10^{-12}$	0.4×10^{-12}
kf2	$0.6 imes 10^{-12}$	3.0×10^{-12}	0.8×10^{-12}
kf3	$0.6 imes 10^{-12}$	3.0×10^{-12}	0.8×10^{-12}
kf4	0.7×10^{-12}	3.5×10^{-12}	0.1×10^{-12}
kf5	$0.4 imes 10^{-12}$	$2.0 imes 10^{-12}$	0.2×10^{-12}
kf6	0.7×10^{-12}	3.5×10^{-12}	0.7×10^{-12}
kf7	$0.7 imes 10^{-12}$	3.5×10^{-12}	0.7×10^{-12}
kf8	0.1×10^{-12}	0.5×10^{-12}	0.5×10^{-12}
kr1	4.0	20	18
kr2	0.4	2.0	1.8
kr3	0.05	0.3	0.3
kr4	5.0	24	25
kr5	0.7	3.6	11
kr6	0.2	0.1	0.2
kr7	0.03	0.2	0.3
kr8	0.1	0.6	4.3

^a Peeters et al. (2014), ^b Jenkin et al. (2015), ^c Wennberg et al. (2018).

 0.7×10^{-3} s⁻¹ at 298 K for OH addition on C4 and C1, respectively) (Peeters et al., 2014), making this reaction competitive only in the presence of exceptionally low NO levels (< 10 pptv).

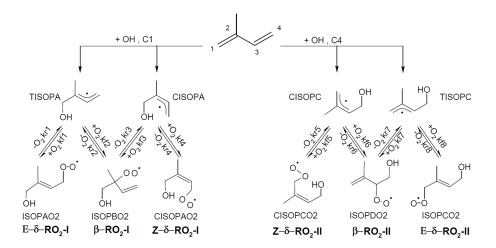
The most relevant isomerization reaction, the 1,6 α hydroxy-hydrogen shift (1,6-H shift), occurs for the Z-δ-RO₂ radicals with a fast reaction rate coefficient (measured at 3.6 and 0.4 s⁻¹ at 298 K for OH addition on C4 and C1, respectively, by Teng et al. (2017). These experimental values are used directly within the Caltech mechanism and are in good agreement with the calculated rates in LIM1 (Peeters et al., 2014) (within 40%). The MCMv3.3.1 is currently using rate coefficients slower by a factor of \sim 5 (Table 2). This change was suggested by one of the LIM1 authors (Peeters, 2015) to keep the phenomenological bulk isomerization rate in agreement with previous experimental results on the unsaturated hydroperoxy aldehyde (HAPLD; Fig. 2) formation (Crounse et al., 2011). Following the definition by Peeters et al. (2014), these phenomenological bulk isomerization rates (k(bulk 1,6-H)) are equal to the sum of the isomer-specific 1,6-H shift rate multiplied by its steady-state fraction weighted by their OH addition branching ratio.

One of the predicted (Peeters et al., 2009, 2014) and measured (Crounse et al., 2011; Berndt, 2012; Teng et al., 2017; Berndt et al., 2019) products following the 1,6-H shift is HPALD, which can photolyse, producing OH radicals (Peeters and Müller, 2010; Wolfe et al., 2012; Liu et al.,

Atmos. Chem. Phys., 20, 3333-3355, 2020

www.atmos-chem-phys.net/20/3333/2020/

3335



A. Novelli et al.: Importance of isomerization reactions for OH recycling in an isoprene environment

Figure 1. Schematic of the equilibrium reactions between OH-isoprene adducts and isoprene- RO_2 conformers, as well as their formation reactions. The names used for the different molecules are as in the MCMv3.3.1 (regular text) and in the LIM1 study (bold). The model-specific rate coefficients for each reaction are summarized in Table 1.

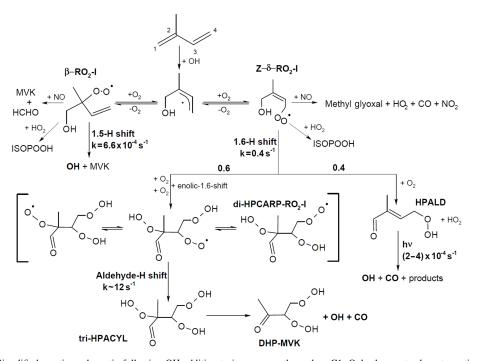


Figure 2. Simplified reaction schematic following OH addition to isoprene on the carbon C1. Only the most relevant reaction paths for OH radical formation are shown; the implemented mechanism includes all six isoprene- RO_2 isomers. The schematic illustrates the RO_2 unimolecular H shift reactions (1,5-, 1,6-, and aldehyde-H shifts), but all RO_2 species undergo competing reactions with NO, HO_2 , and RO_2 radicals (not shown), and the reaction steps shown can represent multiple fast, sequential elementary reactions. The rate coefficients and yields shown are obtained from the theoretical work from this study and from recent experimental and theoretical studies. The same yields for the product of the 1,6-H shift, rate coefficients of the aldehyde-H shift, and photolysis frequencies for HPALD are applied to the chemistry following the OH addition on C4. All rate coefficients are shown for 298 K and a 30° solar zenith angle.

www.atmos-chem-phys.net/20/3333/2020/

Atmos. Chem. Phys., 20, 3333-3355, 2020

Table 2. Summary of the relevant differences for assessing the 1,6-H shift impact between available chemical models. All model versions within this work are based on the MCMv3.3.1 (accounting for chamber properties) with only specific rates and yields included in the table adapted from different studies. They also include the follow-up chemistry of di-HPCARP-RO₂ as theoretically investigated within this study.

Mechanism	$R + O_2 \rightleftarrows RO_2$	k 1,6-H shift (298 K) ^a	$HPALD: di-HPCARP-RO_2 \ yield$	k(bulk 1,6-H) ^d s ⁻¹
LIM1	LIM1	0.5 (C1), 5.8 (C4)	0.5:0.5	0.008
MCMv3.3.1	$LIM1 \times 5$	0.1 (C1), 1.2 (C4) ^b	0.5:0.5	0.002
Caltech	From Teng et al. (2017)	0.4 (C1), 3.6 (C4)	0.4:0.6	0.002
This work				
M0		No isomerization		n/a
M1	Caltech	Caltech	Caltech	0.002
M2	MCMv3.3.1	Caltech	Caltech	0.006
M3	MCMv3.3.1	Caltech	0.75 : 0.25 ^c	0.006

a s⁻¹, ^b The same rate coefficient as in LIM1 reduced by a factor of 5. ^c Adapted from Berndt et al. (2019). ^d For the experimental concentration as observed in Fig. 4. n/a – not applicable

2017; Müller et al., 2019) (atmospheric lifetime of ~ 1 h). In addition, the formation of a di-hydroperoxy carbonyl peroxy radical (di-HPCARP-RO2, Fig. 2) was predicted by theoretical calculations (Peeters et al., 2014) and inferred in a recent experimental study (Teng et al., 2017). Its fate is a fast unimolecular decomposition ($\sim 1 \text{ s}^{-1}$) with the formation of an OH radical (Wang et al., 2018; Møller et al., 2019) and suggested subsequent elimination of CO, as well as the formation of a di-hydroperoxy carbonyl compound (Peeters et al., 2014; Møller et al., 2019). Large uncertainties remain on the yield of these two products. One earlier experimental study proposes a yield for HPALD of the order of 0.04 with a factor of 2 uncertainty (Berndt, 2012). A more recent experimental study (Teng et al., 2017) suggests a total yield of HPALD of 0.4, distinguishing between β - (0.25) and δ -HPALD (0.15) with large uncertainties in the assignment of the latter; the remainder, 0.6, is assigned to di-HPCARP-RO2 LIM0 (Peeters and Müller, 2010) and LIM1 (Peeters et al., 2014); both proposed a yield of ~ 0.5 for HPALD and di-HPCARP-RO2. In contrast, a recent experimental study by Berndt et al. (2019) sets a lower limit of 0.75, with a recent addition (Müller et al., 2019) to the theoretical work within the LIM1 also rationalizing a much higher yield of HPALD (0.74) than previously reported in LIM1. In addition to the above products, both experimental (Berndt et al., 2019) and theoretical (Müller et al., 2019) studies suggest the formation of an hydroperoxy-epoxy-carbonyl compound (~ 0.15).

Both currently available explicit isoprene oxidation mechanisms, i.e. the Master Chemical Mechanism (MCMv3.3.1) (Jenkin et al., 2015) and the Caltech mechanism (Wennberg et al., 2018), use a yield of 0.5 and 0.4, respectively, for HPALD, with the Caltech mechanism distinguishing between β - (0.15) and δ -HPALD (0.25). In both models, the only other product formed from the 1,6-H shift is di-HPCARP-RO₂.

To summarize, recent experimental and theoretical studies agree that the most relevant isomerization reaction of isoprene peroxy radicals is the 1,6-H shift of Z- δ -RO₂. The following kinetic aspects control the impact of the 1,6-H shift of Z- δ -RO₂ on the regeneration of OH radicals and the production of oxygenated products:

- the equilibrium between the isoprene-RO₂ conformers, which determines the fraction of Z-δ-RO₂ radicals that can undergo fast 1,6-H shift isomerization;
- the temperature-dependent rate coefficient for the 1,6-H shift itself;
- the relative yields of HPALD and di-HPCARP-RO₂ formed following the 1,6-H shift; and
- the follow-up chemistry of HPALD and di-HPCARP-RO₂.

Despite intensive research as detailed above, there are significant differences between current chemical mechanisms (Table 2); i.e. different sets of rate coefficients are used for the equilibrium reactions, rate coefficients for the 1,6-H shift differ by up to a factor of 5, and the measured yield of HPALD ranges from 0.4 to 0.75.

In this work, new chamber experiments have been performed to test our understanding of the photo-oxidation of isoprene. The experiments are used to test the ability of the explicit mechanisms in MCMv3.3.1 to predict OH radical regeneration from isoprene oxidation over a wide range of NO concentrations (0.15 to 2 ppbv). The chemistry of di-HPCARP-RO₂ has been investigated (Novelli et al., 2018a) with high levels of theory, in particular to confirm the role of these radicals in OH radical formation. Model sensitivity studies are applied to identify the isoprene-RO₂ conformer equilibrium constants, the 1,6-H shift rate constant, and the HPALD/di-HPCARP-RO₂ branching ratio that provide the best description of the observed radical and trace gas concentrations. The global impact of the optimized isoprene mechanism on the OH radical concentration is shown.

2 Methods

2.1 Quantum chemical and theoretical kinetic calculations

The reactants, transition states, and products in the studied mechanistic branches of the isoprene chemistry were characterized at the M06-2X and CCSD(T) levels of theory. The conformer space for each of these structures was characterized at the M06-2X/cc-pVDZ level of theory (Dunning, 1989; Zhao and Truhlar, 2008; Alecu et al., 2010; Bao et al., 2017), locating \sim 24 000 distinguishable structures from $\sim 60\,000$ systematically generated starting geometries. The most relevant conformers (~ 850 structures across all reactions examined) were then fully re-optimized at the M06-2X/aug-cc-pVTZ level of theory (Dunning, 1989). The number of conformers re-optimized at this higher level of theory differs per structure (see Table S1 in the Supplement), but enough were included to cover over ~ 80 % of the thermal population at 300 K. Intrinsic reaction coordinate (IRC) calculations were performed on the lowest transition state (TS) to verify the nature of the transition state and to provide the energies used for Eckart tunnelling corrections. Finally, single-point energy calculations at the CCSD(T)/augcc-pVTZ level of theory (Purvis and Bartlett, 1982) were performed on the energetically lowest-lying geometries of each structure to further refine the energy barrier estimates. The thermal rate coefficients were then obtained using multiconformer transition state theory (MC-TST) incorporating the energetic and rovibrational characteristics of all conformers (Vereecken and Peeters, 2003). Temperature-dependent rate coefficients are derived for the temperature range between 200 and 400 K, and both isomer-specific and bulk phenomenological rate coefficients are provided; the latter incorporate the effect of fast H scrambling in the hydroperoxideperoxy radical isomers. See the Supplement for a more detailed description of the methodologies involved.

2.2 Atmospheric simulation chamber SAPHIR and experimental procedure

The experiments were conducted in the atmospheric simulation chamber SAPHIR at Forschungszentrum Jülich, Germany. The SAPHIR chamber is designed for the investigation of oxidation processes under atmospheric conditions in a controlled environment. SAPHIR is made of a double-wall Teflon (FEP) film that is inert, has a high transmittance for solar radiation (Bohn and Zilken, 2005), and is equipped with a shutter system that is opened during photolysis experiments, allowing solar radiation to penetrate the chamber. The synthetic air provided to the chamber is mixed from ultra-pure nitrogen and oxygen (Linde, > 99.99990 %). Two fans in the chamber ensure complete mixing of trace gases within 2 min. The pressure in the chamber is slightly higher than ambient (\sim 30 Pa) to avoid external air penetrating the

chamber. Due to small leakages and air consumption by instruments, trace gases are diluted at a rate of $\sim 6 \% h^{-1}$ due to the replenishment flow. More details regarding the chamber can be found elsewhere (Rohrer et al., 2005; Poppe et al., 2007; Schlosser et al., 2007).

3337

The chamber was cleaned before the experiments by exchanging the chamber air 8 to 10 times with pure synthetic air. Evaporated Milli-Q[®] water was then introduced into the dark chamber by a carrier flow of synthetic air until a concentration of $\sim 5 \times 10^{17}$ cm⁻³ of water vapour was reached. In order to keep the concentration of NO as small as possible after the opening of the shutters, ozone produced by a silent discharge ozonizer (O3onia) was added in the chamber to reach ozone mixing ratios up to 100 ppbv. For experiments at higher concentrations of NO, NO was injected from a gas mixture (Linde, 500 ppm NO in N2) into the chamber by a mass flow controller. After opening the shutter system of the chamber, nitrous acid (HONO) was photochemically formed on the Teflon surface and released into the chamber (Rohrer et al., 2005), and its subsequent photolysis produced OH radicals and NO. Afterwards, isoprene was injected three times at intervals of about 2 h directly from the liquid (99 % purity, Sigma Aldrich). The aim was to reach $\sim 6 \text{ ppbv}$ of isoprene in the chamber after each injection (which corresponds to an OH reactivity between 12 and 15 s^{-1}). Experiments were designed such that chamber-specific sinks (dilution and wall loss of trace gases), and sources of trace gases that are formed in the sunlit chamber, except for nitrous acid, did not influence the results.

2.3 Instrumentation

Table 4 summarizes the instruments available during the experiment, giving time resolution, accuracy, and precision for each instrument. The concentrations of OH, HO₂, and RO₂ radicals were measured with the laser-induced fluorescence (LIF) instrument permanently in use at the SAPHIR chamber and described previously (Holland et al., 2003; Fuchs et al., 2011). Several studies have been recently published showing the presence of an interference in OH radical detection with the LIF for ambient measurements in some environments (Mao et al., 2012; Novelli et al., 2014; Rickly and Stevens, 2018). The interference depends on the chemical conditions of the sampled air and on the geometry of the different instruments. A laboratory study performed with this LIF instrument (Fuchs et al., 2016) showed only interferences for high ozone concentrations (300-900 ppbv) together with biogenic volatile organic compound (BVOC) concentrations up to 450 ppbv, which are far beyond any condition encountered in this study. Therefore, the OH radical concentration measured by the LIF instrument in this study is considered free from interferences. In addition, OH was measured by differential optical absorption spectroscopy (DOAS) (Dorn et al., 1995) for some of the experiments shown within this study. Numerous inter-comparisons between the LIF and the DOAS

www.atmos-chem-phys.net/20/3333/2020/

Atmos. Chem. Phys., 20, 3333-3355, 2020

Table 3. Stereospecific rate coefficients (s⁻¹) at 300 K for the relevant reactions of di-HPCARP-RO₂-I. The temperature dependence is given as a Kooij expression, $k(T) = A \cdot T^n \cdot \exp(-E_a/T)$, for the temperature range 200–400 K. The effective bulk rates of reactions are also given, accounting for hydroperoxide H-atom scrambling and aldehyde H migration across all channels. The bottom expression averages the stereospecific rate coefficients for use in simplified models.

Reaction	k (300 K)	$A(s^{-1})$	n	E_a (K)
(2R,3R)-2-Me-3,4-diOOH-butanal-2-peroxyl (A)				
1,4-aldehyde-H migration to D	1.15×10^0	1.21×10^{-83}	30.69	-4811
1,4-α-OOH-H migration	$1.18 imes 10^{-5}$	4.59×10^{-82}	28.94	-3276
1,5-α-OOH-H migration	4.88×10^{-3}	2.87×10^{-35}	15.11	3586
1,6-OOH-H migration to B	1.84×10^{4}	7.26×10^{-40}	15.39	-3650
1,7-OOH-H migration to C	6.29×10^4	2.75×10^{-25}	10.85	-1725
HO ₂ elimination	$\leq 1 \times 10^{-7}$			
(2R,3R)-2-Me-2,4-diOOH-butanal-3-peroxyl (B)				
1,5-aldehyde-H migration to D	3.34×10^{1}	1.12×10^{-67}	25.15	-4273
1,6-OOH-H migration to A	2.97×10^4	1.36×10^{-38}	14.73	-403
1,6-OOH-H migration to C	1.88×10^{4}	1.17×10^{-34}	13.27	-368
(2R,3R)-2-Me-2,3-diOOH-butanal-4-peroxyl (C)				
1,6-aldehyde-H migration to D	2.28×10^{0}	3.57×10^{-41}	16.93	78
1,7-OOH-H migration to A	2.35×10^{3}	3.06×10^{-33}	13.03	-248
1,6-OOH-H migration to B	1.27×10^{4}	1.35×10^{-22}	9.96	-90
(2R,3S)-2-Me-3,4-diOOH-butanal-2-peroxyl (A')				
1,4-aldehyde-H migration to D'	3.71×10^{0}	7.07×10^{-75}	27.88	391
1,4-α-OOH-H migration	8.44×10^{-5}	2.52×10^{-68}	24.59	-18.1
1,5-α-OOH-H migration	5.02×10^{-2}	8.69×10^{-27}	12.33	398
1,6-OOH-H migration to B'	6.34×10^4	7.94×10^{-17}	7.46	-168
1,7-OOH-H migration to C'	6.20×10^{4}	4.02×10^{-20}	9.43	-57
HO ₂ elimination	$\leq 1 \times 10^{-7}$			
(2R,3S)-2-Me-2,4-diOOH-butanal-3-peroxyl (B')				
1,5-aldehyde-H migration to D'	$3.05 imes 10^{-1}$	4.28×10^{-75}	28.30	-25.8
1,6-OOH-H migration to A'	2.07×10^{3}	7.58×10^{-19}	7.91	-127
1,6-OOH-H migration to C'	1.32×10^{3}	4.40×10^{-22}	9.34	-92
(2R,3S)-2-Me-2,3-diOOH-butanal-4-peroxyl (C')				
1,6-aldehyde-H migration to D'	4.86×10^1	6.99×10^{-37}	15.20	-13
1,7-OOH-H migration to A'	9.89×10^2	7.65×10^{-28}	11.39	-130
1,6-OOH-H migration to B'	1.52×10^3	6.68×10^{-28}	11.93	-55
(2R,3R)-2-Me-2,3,4-diOOH-1-oxo-1-butyl (D)				
CO elimination	$1.40 imes 10^8$	1.02×10^{13}	0.38	400
(2R,3S)-2-Me-2,3,4-diOOH-1-oxo-1-butyl (D')				
CO elimination	$2.40 imes 10^8$	3.63×10^{15}	-0.41	426
(2R,3R)-2-Me-diOOH-butanalperoxyl (A+B+C)				
Effective aldehyde H migration to D	5.03×10^0	$8.43 imes 10^{-71}$	26.62	-334
(2R,3S)-2-Me-diOOH-butanalperoxyl $(A' + B' + C')$				
Effective aldehyde H migration to D'	2.76×10^1	5.04×10^{-35}	14.43	
2-Me-diOOH-butanalperoxyl aldehyde H migration*	11.8	6.52×10^{-53}	20.52	-166

* Average of the data for (2R,3R) and (2R,3S) conformers.

Atmos. Chem. Phys., 20, 3333-3355, 2020

instrument in the SAPHIR chamber (Schlosser et al., 2007, 2009; Fuchs et al., 2012) showed very good agreement between these two instruments, giving high reliability to the OH radical measurements performed in the chamber. For the experiments within this study, a slope of 1.1 for the scatter plot of DOAS OH vs. LIF OH was obtained, with a correlation coefficient, R^2 , of 0.94.

Several studies have proven that RO2 radicals can cause an interference signal in the HO2 radicals measured by conversion to OH after reaction with an excess of NO (Fuchs et al., 2011; Hornbrook et al., 2011; Whalley et al., 2013; Lew et al., 2018). It was shown that a reasonable approach for avoiding the interference is to lower the concentration of NO reacting with the sampled air inside the instrument. During this study, the NO concentration used was low (\sim $2.5 \times 10^{13} \text{ cm}^{-3}$) to minimize the possibility of an interference as described in Fuchs et al. (2011). Still, as the RO₂ radicals which originate from the oxidation of isoprene by OH radicals are those able to quickly convert, despite the low NO used, interference from RO2 radicals was still observed. Tests performed on the LIF instrument used for this study showed that, for the conditions the instrument was used in during the experiments, an interference of $\sim 30 \%$ was observed for isoprene-RO2. As such, the HO2 radical measurement was defined as HO2 to indicate the presence of interference from RO2 radicals. As the measured RO2 concentration is obtained from the difference between measured RO_x (OH+HO2+RO2) and HO2 radicals, the obtained RO2 radicals are also underestimated due to the interference observed in the HO_2 measurement and will be marked as RO_2^* . The OH reactivity (k_{OH}) , the inverse lifetime of OH, was measured by a pump-and-probe technique coupled with a timeresolved detection of OH by LIF (Lou et al., 2010; Fuchs et al., 2017). Isoprene and the sum of MVK and MACR were measured by a proton-transfer-reaction time-of-flight mass spectrometer (PTR-TOF-MS; Lindinger et al., 1998; Jordan et al., 2009) and a gas chromatography system (GC; Wegener et al., 2007). As the PTR-TOF-MS and the GC were calibrated only for the species listed in Table 4, concentrations for other species were not available. Carbon monoxide (CO), carbon dioxide (CO2), methane (CH4), and water vapour were measured by an instrument applying cavity ringdown spectroscopy (CRDS; Picarro). NO and nitrogen dioxide (NO2) were measured by chemiluminescence (CL; Ridley et al., 1992) and O₃ by UV absorption (Ansyco). Photolysis frequencies were calculated from measurements of solar actinic radiation by a spectroradiometer (Bohn et al., 2005; Bohn and Zilken, 2005).

2.4 Model calculations

The measured radicals and trace gases were modelled with a zero-dimensional box model using chemical mechanistic information from the Master Chemical Mechanism downloaded via the following website: http://mcm.leeds.ac.uk/ MCM (last access: November 2019). The MCMv3.3.1 was released in 2015 with newly updated isoprene chemistry in line with LIM1 chemistry, updated and/or optimized to recent experimental results, as described in Jenkin et al. (2015). The most relevant changes for this study are the inclusion of the equilibrium reactions between the OH-isoprene adducts and isoprene-RO₂ (Fig. 1) and the inclusion of isomerization reactions for isoprene-RO₂ radicals (Table 2). Further, the OH addition to central carbon atoms (C2 and C3, Fig. 1) and following chemistry was implemented.

Several chamber-specific properties were implemented in the model. First, a dilution rate was applied to all the trace gases present in the model to account for dilution from the replenishing flow of the chamber. The background production of HONO and HCHO known to occur in the sunlit chamber (Rohrer et al., 2005; Karl et al., 2006) was parameterized by an empirical function that depends on temperature, relative humidity, and solar radiation. For the experiments shown in this study, the background OH reactivity in the chamber was at most 1 s^{-1} and was parameterized with a co-reactant Y added to the model, which converts OH to HO2 in the same way as CO does (Fuchs et al., 2012, 2014; Kaminski et al., 2017). The concentration of Y was adjusted to match the observed OH reactivity during the zero-air phase of the experiment and was kept constant throughout the experiment. As shown in a previous study (Novelli et al., 2018b), the unknown chemical nature of the background reactivity that dominates the loss of OH radicals for the zero-air phase of the experiment has a negligible impact once the main reactant, in this case isoprene, is added, with total OH reactivity as high as 20 s^{-1} .

Photolysis frequencies for O3, NO2, HONO, hydrogen peroxide (H₂O₂), formaldehyde (HCHO), acetone, glyoxal, MVK, and MACR were constrained to values calculated from the measured actinic flux. For HPALD and peroxy acid aldehyde (PACALD), photolysis frequencies of MACR scaled up by a factor of 100 and 2, respectively, were used (Fuchs et al., 2013). All the other photolysis frequencies present in the model were first calculated for clear-sky conditions according to the MCMv3.3.1 and then scaled by the ratio of measured to calculated $j(NO_2)$ to account for clouds and transmission of the chamber film. The model was constrained to measured chamber pressure (ambient pressure) and temperature, as well as water vapour, NO, NO2, and O3 concentrations. Model values were re-initiated at 1 min intervals. Isoprene injections were implemented in the model by applying an isoprene source only active at the time of the injection, adjusted in strength to reproduce the observed change in OH reactivity at the injection time. The modelled OH reactivity used for comparison against the measurement is the total modelled OH reactivity excluding the reactivity of isoprene hydroxy hydroperoxides (ISOPOOHs) (Fig. 2), as for these compounds the OH radicals are recycled at a timescale much shorter than the OH lifetime observed in the k_{OH} instrument, negating their measurable OH reactiv-

www.atmos-chem-phys.net/20/3333/2020/

	Technique	Time resolution	1σ precision	1σ accuracy
ОН	LIF	47 s	$0.3 \times 10^6 \mathrm{cm}^{-3}$	13%
OH	DOAS	200 s	$0.8 \times 10^6 \mathrm{cm}^{-3}$	6.5 %
HO ₂ [*] and RO2 [*]	LIF	47 s	$1.5 \times 10^7 \mathrm{cm}^{-3}$	16%
kOH	Laser photolysis + LIF	180 s	$0.3 {\rm s}^{-1}$	10 %
NO	Chemiluminescence	180 s	4 pptv	5%
NO ₂	Chemiluminescence	180 s	2 pptv	5%
O ₃	UV absorption	10 s	1 ppbv	5%
Isoprene, MVK+MACR	PTR-TOF-MS	30 s	> 15 pptv	< 14 %
Isoprene, MVK+MACR	GC	30 min	4 %-8 %	5%
CO	CRDS	60 s	1.5 ppbv	1%
Photolysis frequencies	Spectroradiometer	60 s	10 %	10 %

Table 4. Instrumentation for radical and trace gas quantification during the oxidation experiment.

ity. Measurements of MVK and MACR by PTRMS and GC are affected by interferences from ISOPOOHs (Rivera-Rios et al., 2014). For this reason the measured data are compared with the sum of MVK and MACR together with ISOPOOHs (all isomers); the same sensitivity for MVK, MACR, and ISOPOOHs is assumed. Due to RO₂ interference in the HO₂ measurement, modelled HO₂ concentrations increased by a small fraction of modelled RO₂ (30 % of RO₂ radicals from isoprene and 10 % of RO₂ radicals from MVK and MACR; Fuchs et al., 2013). Likewise, the measured RO^{*}₂ values are compared against the difference between modelled RO_x and HO^{*}₂, rather than the uncorrected RO₂ concentrations, to account for this interference.

The chemistry of di-HPCARP-RO₂-I and di-HPCARP-RO₂-II, originating from the addition of the OH radical on C1 and C4, respectively, is implemented in the model based on our explicit study of the di-HPCARP-RO₂-I reactions, and the chemistry for di-HPCARP-RO₂-II could thus need refining in future work (see also below).

This model (MCMv3.3.1, Table 2) served as the basis of all model calculations done in this work, with variations as defined below. Table 2 summarizes the additional model runs performed.

- M0 was constructed by removing all isomerization reactions (no isomerization, Table 2) from the MCMv3.3.1 model (see the Supplement and Table S2).
- M1 (Caltech, Table 2) was built by using the rate coefficients for the reversible addition of O₂ to OH-isoprene adducts, the rate coefficient for the 1,6-H shift of Z-δ-RO₂ radicals, and the relative yield of HPALD/di-HPCARP-RO₂, as applied in the Caltech mechanism (Table S3).
- M2 is the same as M1 but using the rate coefficients for the reversible addition reactions of O₂ to OH-isoprene adducts as applied in the MCMv3.3.1 (Tables 2 and S4).

 M3 is identical to M2 but using a relative yield of HPALD/di-HPCARP-RO₂ of 0.75 : 0.25 adapted from Berndt et al. (2019) (Tables 2 and S5).

Within this study only δ -HPALD (called HPALD) and its following chemistry are included in the different models. For M1 and M2 the sum of the δ - and β -HPALD yield is used as HPALD (Table S4). The identification of β -HPALD and its following chemistry is uncertain, but within the Caltech mechanism it will form the same products as formed from δ -HPALD, albeit with large uncertainties on the yields and rate coefficients (Wennberg et al., 2018) and without an experimentally accessible way to distinguish between the two within this study. Following the same reasoning, within the M3 model, we do not include the hydroperoxy-epoxycarbonyl compound; as its chemistry cannot be univocally probed, its yield is comparatively small (~ 15 %, see above), and it has little influence on the topics investigated in this work.

2.5 Global model

The ECHAM-MESSy Atmospheric Chemistry (EMAC) model is a numerical chemistry and climate simulation system that includes submodels describing tropospheric and middle atmosphere processes and their interaction with oceans, land, and human influences (Jöckel et al., 2010). It uses the second version of the Modular Earth Submodel System (MESSy2) to link multi-institutional computer codes. The core atmospheric model is the fifth-generation European Centre Hamburg general circulation model (ECHAM5) (Roeckner et al., 2006). For the present study we applied EMAC (ECHAM5 version 5.3.02, MESSy version 2.53.0) in the T106L31ECMWF resolution, i.e. with a spherical truncation of T106 (corresponding to a quadratic Gaussian grid of approximately 1.1 by 1.1° in latitude and longitude) with 31 vertical hybrid pressure levels up to 10 hPa. The applied model setup comprised the submodel MECCA (Module Efficiently Calculating the Chemistry of the Atmosphere) to calculate atmospheric chemistry using the Mainz Organic

www.atmos-chem-phys.net/20/3333/2020/

Mechanism (MOM) (Sander et al., 2011). The mechanism was adapted to the changes proposed in this study (Table S7). In addition, the submodel MEGAN (Model of Emissions of Gases and Aerosols from Nature) was used to simulate biogenic emissions of tracers, including isoprene (Guenther et al., 2006). Global isoprene emissions were scaled to 595 Tg yr⁻¹, which is the best estimate by Sindelarova et al. (2014). The model was run for 1.5 years (summer 2011–2012), during which the first half-year was used as spin-up and 2012 was used for analysis.

3 Theoretical work on isoprene di-HPCARP-RO₂-I

3.1 Kinetics of the di-HPCARP-RO₂ H-migration reactions

The di-HPCARP-RO2 chemistry was studied in more detail compared to earlier published work (Wang et al., 2018; Møller et al., 2019), with more reliable kinetic methodologies, to obtain the isomer-specific rate coefficients, the phenomenological (bulk) rate coefficients, and the subsequent chemistry. Table 3 lists the rate coefficients at 300 K and the Kooij expressions for the key reactions in the di-HPCARP-RO2-I reaction system for the temperature range 200-400 K. As expected from the higher energy barriers and entropic considerations, the migration of non-aldehyde H atoms is not competitive, nor is HO₂ elimination. The fastest reactions are, for all di-HPCARP-RO2-I intermediates, the hydroperoxide-H scrambling across all peroxyl sites. This result is anticipated, as fast scrambling has been known for several years (Miyoshi, 2011; Jorgensen et al., 2016; Knap and Jorgensen, 2017; Møller et al., 2019; Praske et al., 2019). Given that these reactions outrun the next fastest reaction by over an order of magnitude, it can be assumed that the different di-HPCARP-RO2-I isomers are in steady-state equilibrium and can be considered a unified pool of reactants in atmospheric models for the purpose of unimolecular reactivity. The 1,4-aldehyde-H-migration reaction is comparatively slow owing to its higher energy barrier (see Table S1, Fig. 3), and the formation of the tri-hydroperoxide acyl radical tri-HPACYL will thus occur mostly by 1,5- and 1,6-H migration in the di-HPCARP-RO2-I reactant pool. Table 3 lists the rate coefficients of the elementary processes, but for atmospheric modelling the more relevant numbers are the bulk k(T) expressions that account for the H scrambling and the combined flux across the 1,4-, 1,5-, and 1,6-H migrations listed at the bottom of the table. The stereospecific rate coefficients are not all that different and can be expressed within a factor of 2 to 3 as a single Kooij expression across the temperature range 200-400 K as follows (see also Fig. S1 in the Supplement):

$$k(T) = 6.5 \times 10^{-53} T^{20.5} \exp\left(\frac{1700 \,\mathrm{K}}{T}\right). \tag{1}$$

www.atmos-chem-phys.net/20/3333/2020/

The effective rate of acyl radical formation by aldehyde-H migration, i.e. accounting for the rapid re-equilibration across the di-HPCARP-RO₂-I isomers and the different H shift channels, is then of the order of 10 s^{-1} at 300 K. For the (2R, 3R) and (2S, 3S) stereoisomers, 63 % of the reaction flux at 300 K passes through the 1,5-aldehyde-H migration, with 35 % undergoing a 1,6-H migration. For the (2R, 3S) and (2S, 3R) isomers, 1,6-aldehyde-H migration constitutes over 99 % of the acyl radical formation. The estimated uncertainty on the rate coefficient is about a factor of 5, mostly due to the current use of non-conformer-specific tunnelling.

3341

3.2 Elimination of CO from tri-hydroperoxy acyl radicals

It has been assumed in most models in the literature (Peeters et al., 2009, 2014; Jenkin et al., 2015; Wennberg et al., 2018) that the tri-hydroperoxy acyl radical formed, tri-HPACYL, will eliminate CO, followed by OH elimination and the formation of a di-hydroperoxy carbonyl compound, DHP-MVK (Fig. 3). All these models seem to be based ultimately on an estimate by Peeters et al. (2014), who predicted that the reaction would proceed via a 1,4-H shift, forming tri-HPACYL intermediates with an internal energy of the order of 22–25 kcal mol⁻¹, rapidly losing CO with a barrier \leq 7 kcal mol⁻¹. This work, however, shows that these predicates do not represent the chemistry accurately, and the fate of tri-HPACYL must be examined in more detail.

The lower energy barriers of the effective aldehyde-Hmigration processes imply that the acyl radical tri-HPACYL is formed with a significantly lower energy content, 17-19 kcal mol⁻¹, than estimated by Peeters et al. (2014), reducing the likelihood of chemically activated decomposition. Note that the H-migration reactions are typically found to be in the high-pressure limit (Miyoshi, 2012; Peeters et al., 2014; Xing et al., 2018; Møller et al., 2019), and multistep chemical activation does not contribute significantly. Furthermore, we found that the CO elimination barrier in tri-HPACYL-I, $\sim 8 \text{ kcal mol}^{-1}$ (see Table S1), is higher than estimated by Peeters et al. (2014) ($\leq 7 \text{ kcal mol}^{-1}$), further hampering prompt decomposition. With only \sim 10 kcal mol-1 excess internal energy, as opposed to 15- 18 kcal mol^{-1} as proposed by Peeters et al. (2014), a significant fraction of the nascent acyl radical tri-HPACYL could be thermalized, and the resulting slower decomposition process could potentially allow for O2 addition on the acyl radical site. However, based on MC-TST calculations incorporating all conformers, we found that thermal decomposition of the tri-HPACYL-I acyl radicals is still sufficiently fast to dominate over O2 addition; i.e. even when assuming a Boltzmann energy distribution, the predicted rate coefficient of \sim 2 \times 10⁸ s⁻¹ at 300 K (see Table 3) is significantly higher than the effective O2 addition rate for acyl radicals, experimentally measured at $\leq \sim 3 \times 10^7 \, \text{s}^{-1}$ in atmospheric conditions (Sehested et al., 1998; Blitz et al., 2002; Park et al.,

Atmos. Chem. Phys., 20, 3333-3355, 2020

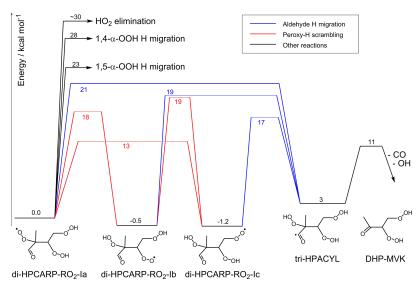


Figure 3. Potential energy surface for the aldehyde-H shift reaction showing the multiple competing reactions. A set of fast H-migration reactions ultimately leads to the formation of a tri-hydroperoxy acyl radical, tri-HPACYL. The main fate of this radical is shown by explicit theoretical calculations to be CO elimination, forming DHP-MVK; O_2 addition to a tri-hydroperoxy acylperoxy radical has only a minor contribution.

2004; Baulch et al., 2005; Atkinson et al., 2006; Carr et al., 2011). One could counter that the presence of -OOH groups might stabilize the acylperoxy radicals formed in the O2 addition (e.g. by H bonding), thus increasing the addition rate coefficient above those reported for the smaller acyl radicals in the literature. Sample calculations on a smaller proxy with substituted acetyl radicals (see Table S1) revealed no evidence that a hydroperoxide group interacts with the oxygen atom moiety in a way that reduces the entrance energy barrier (thus increasing the capture rate coefficient) or stabilizes the adduct (thus reducing re-dissociation). From these results, we conclude that CO elimination will be the dominant fate at 300 K for the tri-HPACYL-I acyl radicals formed in aldehyde-H migration, with O2 addition as a minor channel. Whether CO elimination occurs promptly or in a thermal reaction is then a moot issue.

Based on a preliminary version of our results (Novelli et al., 2018a), Peeters and coworkers (Müller et al., 2019) now suggest that tri-HPACYL-II acyl radicals (differing from the case I acyl radical by the position of the methyl group) would not eliminate CO due to a higher CO elimination energy barrier (Méreau et al., 2001) compared to the tri-HPACYL-I acyl radicals we explicitly characterized above. We have as yet been unable to dedicate the required significant computational resources for an explicit study of di-HPCARP-RO₂-II and tri-HPACYL-II, so this issue cannot be resolved at this time. We can, however, estimate the tri-HPACYL-II thermal CO elimination rate by assuming that case I and case

II reactions are entropically similar and increasing the barrier for tri-HPACYL-II by the difference between a tertiary (case I) and secondary (case II) product radical as calculated by Méreau et al. (2001). The obtained rate coefficients at 298 K ($\sim 6 \times 10^6 \text{ s}^{-1}$ for the (R, R) and (S, S) stereoisomers; $\sim 1 \times 10^7 \text{ s}^{-1}$ for the (R, S) and (S, R) stereoisomers) remain competitive against O2 addition. Though these channels appear no longer truly dominant thermally, CO elimination from tri-HPACYL-II can clearly not be discounted with any degree of confidence based on such estimates, especially as any chemical activation afforded by the preceding H migration would further shift the subtle competition towards higher CO yields. Quantifying this yield theoretically would be a very committed effort, as it requires explicit calculation of the full conformation space, with chemical activation depending on the energy-specific state density, conformerspecific tunnelling, and collisional energy transfer across the thousands of di-HPCARP-RO2-II and tri-HPACYL-II conformers; this is beyond the scope of the current paper. Therefore, to keep the model simple and for lack of better information, the same aldehyde-H shift is implemented for both HPCARP-RO2 isomers, both followed by the formation of CO, OH radicals, and DHP compounds.

3.3 Comparison to literature theoretical work

Two earlier studies examined the di-HPCARP- RO_2 chemistry theoretically. A first study by Wang et al. (2018) was based on a partial characterization of the conformational

Atmos. Chem. Phys., 20, 3333-3355, 2020

www.atmos-chem-phys.net/20/3333/2020/

space. While some of the provided rate coefficients are comparable to our values, these predictions carry a larger uncertainty due to the limited number of conformers examined, and differences of over an order of magnitude are found compared to our predictions, leading to qualitative changes in the predicted fate of the intermediates. The methodology of the second study, by Møller et al. (2019), is more comparable to that used in our work, with the main difference being the methodology used to screen the conformational space and select the conformers included in the rate calculations. As discussed in more detail in the Supplement, we find that this study only incorporates half or less of the population in the kinetic predictions, relying on the cancellation of error to a far greater extent than our more rigorous population description. Though for most reactions the differences in the predicted rate coefficient at 298 K are small, we find some values that differ by about an order of magnitude. We surmise that this is mostly due to the impact of the population truncation in the Møller et al. (2019) study compared to the full population used our work (e.g. 11 conformers versus ~ 1500 conformers included), making our predictions more robust in this respect. Improved conformer screening methodologies, balancing completeness and accuracy against computational cost, will help to converge the results of the two similar methodologies; this is discussed briefly in the Supplement.

4 Comparison of measured trace gases with model calculations

Figure 4 shows the evolution of trace gas concentrations for an experiment with three separate injections of isoprene and for which the NO concentration was below 0.15 ppbv for the entire duration of the experiment. For all three isoprene injections it is possible to observe large discrepancies between measured trace gases and model calculations when using the MCMv3.3.1 or the M1 model. Both models underestimate the measured OH radical concentration with a ratio of measured to model data of 0.7 ± 0.07 and overestimate the measured sum or MVK, MACR, and hydroxyl hydroperoxides (ISOPOOHs; Fig. 2) by almost a factor of 2. The similarity between the two models, despite M1 including a factor of 3 faster 1,6-H shift, is due to the different distribution of the isoprene-RO2 conformers. Specifically, a much smaller fraction of Z-δ-RO2 radicals for M1, \sim 0.004, is formed compared with 0.015 for the MCMv3.3.1 model, thus reducing the contribution of the 1,6-H shift. Although a larger fraction of Z-δ-RO₂ radicals are formed within the MCMv3.3.1 model, the slow 1,6-H shift used also results in an underestimation of the OH radical concentrations. For both models, for conditions under which the NO concentration is lower than 0.2 ppbv, i.e. under which isomerization reactions should become more relevant, $\sim 30\%$ of the total loss of isoprene-RO2 conformers (weighted by their abundance) occurs via isomerization reactions. Compared with a simulation without isomerization reactions (M0) there is an improvement in the reproduction of the measured trace gases, but still the importance of the isomerization reactions is underestimated. The best agreement between measured and modelled trace gases was achieved when the equilibrium reactions between the isoprene-RO₂ conformers providing a larger fraction of Z-8-RO2 radicals in combination with the faster 1,6-H shift were used (M2, Fig. 5). Ratios of measured to modelled data of 0.97 ± 0.10 and 0.98 ± 0.07 for the OH radicals and of the sum of the oxidation products MVK, MACR, and ISOPOOHs, respectively, are found. Also, the increase in the carbon monoxide (CO) concentration, of which nearly onequarter is explained by the CO elimination of di-HPCARP-RO2, is well captured by the model calculations (ratio of measured to modelled data of 0.98 ± 0.05). In comparison with MCMv3.3.1 and M1 model runs, $\sim 50\%$ of the total loss of isoprene-RO2 conformers proceeds via isomerization reactions. In addition, both the MCMv3.3.1 and M1 models predict a larger concentration of ISOPOOHs compared to the optimized model M2 due to the different distribution of isoprene-RO₂ conformers. This will cause a larger expected concentration of new particles formed during the oxidation of isoprene due to the subsequent degradation products of ISOPOOHs, which includes epoxides (St. Clair et al., 2016).

3343

The yields of the chemical compounds formed following the 1,6-H shift of Z-δ-RO₂ radicals carry a large uncertainty as summarized in the Introduction. Two HPALD yields are currently described in the literature: one in the range of 0.4 to 0.5, used within the Caltech mechanism and the MCMv3.3.1, and the other exceeding 0.75 based on the most recent literature. To quantify the impact of the uncertainty on the HPALD yield, a sensitivity model run was performed by changing the yield of HPALD from 0.4 to 0.75, with the yield of di-HPCARP-RO₂ set to 0.25 (M3, Table 2). As can be seen in Fig. 5, increasing the yield of HPALD by almost a factor of 2 does not have a large impact on model reproduction of the measured trace gases. The degradation of HPALD and di-HPCARP-RO2 is followed by the formation of OH radicals and CO. On the timescale of the experiments in the chamber, it is not possible to distinguish between the relatively slow formation of OH radicals from the photolysis of HPALD $(\sim 1 h)$ from their formation from the fast aldehyde-H shift of di-HPCARP-RO₂ (~ 0.1 s). This is not entirely true for the CO, for which the measurement indicates a faster formation rate, better agreeing with the model and including a larger yield towards di-HPCARP-RO2 (M2 model). A better agreement is, however, observed between measured and modelled HO₂^{*} radicals for the HPALD 0.75 model, although this remains within the uncertainty of the measurement, due to the formation of HO2 radicals together with HPALD following the 1.6-H shift.

For experiments transitioning from high (1.5 ppbv) to low (0.2 ppbv) NO (Fig. 6) all the models are able to reproduce (within 10%) the measured trace gases and the OH reactivity for the first injection of isoprene when the NO concentration



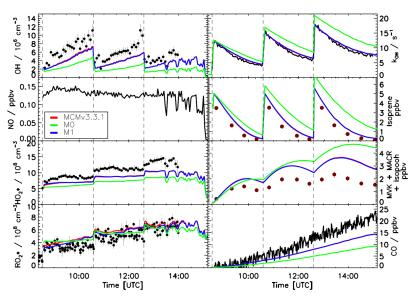


Figure 4. Comparison of modelled and measured trace gases for an experiment with NO < 0.2 ppbv. Measured time series of radicals and OH reactivity (LIF), isoprene and MVK+MACR+ISOPOOHs (GC), and CO (Picarro) are compared to model calculations. Vertical dashed lines indicate the times when isoprene was injected. No good agreement is observed when using the MCMv3.3.1 or a modified version (M1, Table 2) including isoprene-RO₂ conformer equilibrium reactions as included in the Caltech mechanism. Error bars represent 1 σ standard deviation.

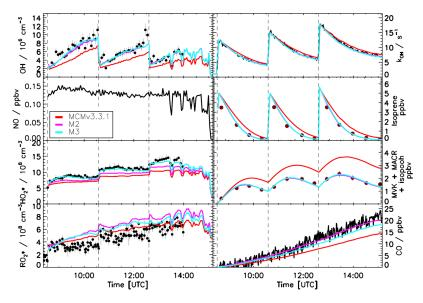


Figure 5. Comparison of modelled and measured trace gases for an experiment with NO < 0.2 ppby. Measured time series of radicals and OH reactivity (LIF), isoprene and MVK+MACR+ISOPOOHs (GC), and CO (Picarro) are compared to model calculations. Vertical dashed lines indicate the times when isoprene was injected. Good agreement is observed when using M2 or M3 (Table 2), which use a different yield for HPALD of 0.40 and 0.75, respectively. Within both models, ~ 50 % of isoprene-RO₂ radicals (weighted by their abundance) are lost via isomerization reactions. Error bars represent 1 σ standard deviation.

Atmos. Chem. Phys., 20, 3333-3355, 2020

is above 0.5 ppbv. At this NO level, the OH production is mainly controlled by the reaction between HO_2 radicals and NO; therefore, the impact of the isomerization reactions on the OH radical production is marginal. As soon as the concentration of NO decreases below this threshold, larger discrepancies between the model calculations and the measured trace gases can be observed.

One additional model run (Fig. S5) was performed by re-implementing the original LIM1 within the MCMv3.3.1 model (Table 2), which includes a factor 5 slower equilibrium reactions between the isoprene-RO₂ conformers and a factor of 5 faster 1,6-H shift. Despite the large reduction in the equilibrium reactions between the isoprene-RO₂ conformers the LIM1 model run can reproduce the measured data as well as M2 and M3 for all concentrations of NO investigated in this study, as a change of only 5% in the fraction of Z- δ -RO₂ radicals formed is observed.

When comparing the phenomenological bulk isomerization rate among the different models tested within this study calculated for the low NO experiment (Table 2) a similar value is observed for both the MCMv3.3.1 and M1 models. This is to be expected as both models are optimized to reproduce the phenomenological bulk isomerization rate as measured from the formation rate of HPALD (Crounse et al., 2011). In addition, in a study by Jenkin et al. (2019), the MCMv3.3.1 and M1 models are compared for different NO values and show no significant differences, as also observed within this study. On the other hand, the value obtained from this study is in good agreement with the LIM1 theoretical calculations and is needed to bring measurements and model results into agreement. Between these two groups of models, the bulk rate differs by a factor of 3 to 4.

5 Modelled contributions to the measured OH radical regeneration efficiency

The extensive range of NO concentrations in the experimental studies, reaching up to 2.0 ppby, allowed for the exploration of the ability of the models to reproduce the measured data and to quantify the efficiency of the regeneration of OH radicals across a wide range of atmospheric conditions (Fig. 7) by drastically changing the competition between the isomerization reactions of RO₂ and the RO₂ + NO reactions.

The efficiency of OH regeneration, noted RE henceforward, is defined as the number of OH radicals that are produced after one OH radical has reacted with isoprene. It is calculated as the ratio of the OH regeneration rate R and the OH loss rate L. The modelled R quantifies the OH production via radical chain reactions (HO₂+NO, HO₂+O₃ and isomerization of isoprene-RO₂) and the photolysis of HPALD as produced in the isomerization reactions. It also includes the OH regenerated from the direct products of HPALD photolysis and the aldehyde-H shift of di-HPCARP-RO₂ and following products as well as the OH regenerated from the aldehyde-H shift of the MACR-RO₂ (Table S6). *L* represents the OH loss by reaction with isoprene and its products. As such, the model values for the OH regeneration efficiency represent a lower limit. The measured RE is obtained from the difference between the total OH loss rate and the primary OH production rate (ozone and nitrous acid photolysis) divided by the total OH loss rate.

$$RE = \frac{R}{L} = \frac{k}{(k_{OH} \times [OH] - ([O_3] \times jO(^1D) \times y + [HONO] \times jHONO))}{k_{OH} \times [OH]}$$
(2)

Here, most values used ([OH], k_{OH} , [O₃], [H₂O], $jO(^{1}D)$, jHONO) are experimentally measured quantities. Only the HONO concentration was not measured but taken from the model; y is the fraction of $O(^{1}D)$ reacting with water vapour multiplied by the OH yield of the $O(^{1}D) + H_{2}O$ reaction.

Good agreement is found between measured and modelled OH regeneration efficiency at all values of NO within the uncertainty of the measurements when using either M2 or M3 (Fig. 7), suggesting that all relevant OH production pathways are included.

In environments influenced by anthropogenic emissions, with NO values higher than 0.2 ppbv, 75 % of OH radicals are regenerated by the reaction of HO₂ radicals with NO. In contrast, at the lowest NO values representative of rainforest conditions, only 10 % of OH radicals reacting with isoprene are reformed by the $HO_2 + NO$ reaction. This decrease in the OH RE from radical reactions with NO is partly compensated for by an increased contribution of regeneration from RO₂ isomerization reactions such that the total OH RE is still approximately 0.5 at the lowest NO concentration investigated. Though contributions of isomerization reactions to the OH RE diminish with increasing NO concentrations, their reaction rate coefficients are high enough to still constitute a competitive loss path for Z-δ-RO2 radicals even at 2 ppbv of NO, with 10 % of the OH radicals consumed still regenerated by RO2 isomerization reactions. The differences in the contribution of the isomerization reactions to the OH RE found for [NO] above 0.3 ppbv are mainly due to differences in ambient temperature impacting the isomerization rate coefficient. Although no experiments are available for levels of NO lower than 0.15 ppbv, a model simulation for the OH RE for up to 0.005 ppbv of NO indicates that the value of OH RE remains constant at around 0.5.

Among the isomerization reactions, the 1,5-H shift contributes less than 5% to OH radical regeneration, with the large majority of the OH radical regenerated by the products following the 1,6-H shift. This is not surprising as the 1,5-H shift rate coefficient is \sim 2 orders of magnitude slower than the 1,6-H shift. A more detailed analysis of the contribution of HPALD vs. Di-HPCARP-RO₂ and its products to OH regeneration is hindered by the uncertainty on their relative yield. Anyway, it is interesting to see that when a larger yield for di-HPCARP-RO₂ (0.6, M2) is applied, the largest frac-



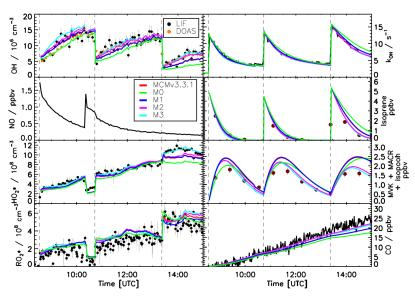


Figure 6. Comparison of modelled and measured trace gases for an experiment with variable NO concentrations, 1.5 > NO > 0.2 ppbv. Measured time series of radicals and OH reactivity (LIF), isoprene and MVK+MACR+ISOPOOHs (GC), and CO (Picarro) are compared to model calculations. Vertical dashed lines indicate the times when isoprene was injected. All models are able to reproduce the observed trace gases within their uncertainties for NO > 0.2 ppbv.

tion of the OH radical is regenerated via the aldehyde-H shift of di-HPCARP-RO₂ and its direct di-hydroperoxy carbonyl products (\sim 70%; Fig. 7a). When using a yield of HPALD of 0.75 (Fig. 7b) the photolysis of HPALD and the following direct products increase their contribution from 12% to 60%. Still, despite a much smaller yield (0.25) compared to HPALD, di-HPCARP-RO₂ and direct products contribute up to 30% to OH radical regeneration due to the fast aldehyde-H shift.

The magnitude of the OH RE observed in this study, however, remains much lower than anticipated from OH concentration measurements in field campaigns under similar conditions, requiring an OH RE of nearly 1 to reproduce the observations (Rohrer et al., 2014). The reason for the discrepancy is still not fully understood. On the one hand, the experiments in the chamber refer only to isoprene chemistry, while the field studies, although performed in areas with large emissions of isoprene, include several different organic compounds which could contribute to the OH concentration. On the other hand, it could be that part of the measured OH radical concentrations in field campaigns was due to an interference. However, an LIF instrument with the same design as that used in this study was deployed in several field campaigns in China with the addition of a chemical titration device to separate ambient OH radicals from interferences, showing at maximum an interference of 10 % during daytime (Tan et al., 2017, 2018, 2019).

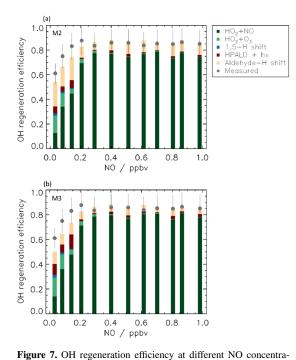
6 Global impact

Results from the simulation chamber experiments are used to investigate the impact on the global distribution of the OH regeneration efficiency due to either radical reactions with NO or isomerization reactions by implementing the detailed isoprene chemistry as derived in this study within the M2 model (Table S7). The global atmospheric chemistry model EMAC (Jöckel et al., 2010) was applied, including a modified version of the Mainz Organic Mechanism (MOM) (Sander et al., 2019) that represents an advanced isoprene oxidation mechanism with a complexity comparable to the MCM.

In regions with low NO concentrations, OH regeneration by $HO_2 + NO$ is suppressed but compensated for by the OH regenerated from RO2 radical isomerization reactions. These reactions globally have the largest impact in the tropics due to high isoprene concentrations and high temperatures (Peeters et al., 2014). The inclusion of OH regeneration routes gives an OH regeneration efficiency that is at least 60 % globally over all land masses covered with vegetation (Fig. 8). As a consequence, in areas where isoprene is the most important reactant for the OH radicals, the concentration at the surface is enhanced by more than a factor of 3 compared to model predictions neglecting RO2 isomerization reactions (Fig. S3). Several studies showing the global impact of isomerization reactions were performed (Bates and Jacob, 2019; Møller et al., 2019; Müller et al., 2019), all showing, similarly to the results within this study, an enhanced concentration of the

Atmos. Chem. Phys., 20, 3333-3355, 2020

www.atmos-chem-phys.net/20/3333/2020/



A. Novelli et al.: Importance of isomerization reactions for OH recycling in an isoprene environment

which is different from the other models. Thus, one additional global model test run within this work was performed with a yield of HPALD of 0.75 and of di-HPCARP-RO₂ of 0.25 (comparable to M3) to verify if the alternative branching ratio would result in significant differences. However, no change in the expected OH radical concentration was observed, in agreement with the model runs for the chamber experiments. However, for small oxygenated volatile organic compounds (OVOCs) like formaldehyde, formic acid, methanol, glyoxal, methyl glyoxal, hydroxyacetone, and peroxy acetyl nitrate, a change of up to 30% was found at the ground level in isoprene-dominated regions. In the same regions, the change in the CO concentration was less than 5%.

7 Remaining uncertainties

7.1 Yield of di-HPCARP-RO2 versus HPALD

The LIM1 mechanism by Peeters et al. (2014) proposed a low ratio of HPALD to di-HPCARP-RO2 formation, in agreement with the Teng et al. (2017) experiments. Since then, the experimental study of Berndt et al. (2019) found a much higher HPALD yield, with small contributions only of di-HPCARP-RO2. The HPALD to di-HPCARP-RO2 ratio is governed by the chemistry of the HOO-hydroxy-allyl radicals formed after the dominant 1,6-H shift in the Z-δ-1,4-ISOPOO radicals (Fig. S4). The Müller et al. (2019) rationalization of the high HPALD yield by Berndt et al. (2019) is based mostly on the stereoselectivity of the Z-δ-1,4-ISOPOO H migration and the subsequent O2 addition, in connection with which new theoretical work (Müller et al., 2019) showed a comparatively high barrier for internal rotation of the HOC·H-C=C moiety in the HOO-hydroxy-allyl radicals due to the partial double bond. The nascent stereospecificity (Z, E' versus Z, Z'; see Fig. S4 box A) then remains essentially unchanged throughout the subsequent chemistry of the HOO-hydroxy-allyl radicals; this is contrary to earlier assumptions in Peeters et al. (2014). HPALD can be formed rapidly from both stereoisomers by O2 addition on the HOC+H- radical carbon (Fig. S4 box D), followed by fast HO2 elimination. Di-HPCARP-RO2 is formed only from the Z, Z'-HOO-hydroxy-allyl radicals (Fig. S4 box E), as the fast enol H migration requires the geometric proximity of the -OH and -OO• groups.

Müller et al. (2019) suggest, based on the stereospecific chemistry, that the E'-enol-peroxy radicals formed from O₂ addition on C4 of the Z, E'-HOO-hydroxy-allyl radicals (Fig. S4 box B) will solely undergo re-dissociation, as well as the subsequent re-addition of O₂ on either of the radical sites of the Z, E'-HOO-hydroxy-allyl radical, until "indirect" (Müller et al., 2019) HPALD is formed. Thus, the high yield of HPALD is explained based on its formation from all Z, E'-HOO-hydroxy-allyl radicals and part of the Z, Z'-

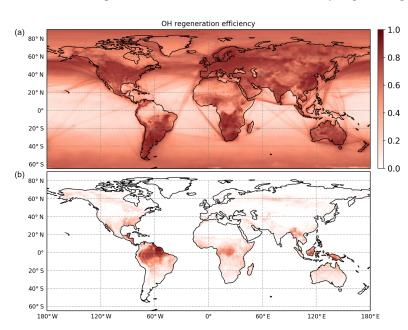
pared with the modelled one (M2, panel **a**; M3, panel **b**) for different NO values. The modelled OH RE is colour-coded by its main contributors (see Table S6 for more details). The RE is sustained at low levels of NO by the contribution from isomerization reactions, in particular by the aldehyde-H shift and its products. For [NO] higher than 0.3 ppbv, most of the OH recycling originates from the reaction of HO₂ with NO, but, although to a small extent, isomerization reactions still contribute up to 2 ppbv NO as the 1,6-H shift is still a competitive loss path for Z- δ -RO₂ radicals. The relatively large contribution to RE by the reaction between HO₂ radicals and O₃ at low NO is due to the large concentration of O₃ (90 ppbv) needed in the simulation chamber to maintain low values of NO, and it is not representative of ambient conditions. Error bars (1 σ) for the measured OH regeneration efficiency include the accuracy of the measurements.

tions. The experimental OH regeneration efficiency (RE) is com-

OH radical, in particular at the tropics where high concentrations of isoprene and high temperatures can be observed. A detailed comparison between the different models is not straightforward as they all contain different sets of reactions and are performed with different model parameters (e.g. NO_x and isoprene emissions). Three published studies are based on the isoprene Caltech mechanism (Table 2), which underestimates the measured OH radical concentration from this study due to a low yield of the formation of the Z- δ -RO₂ radical (Fig. 4). In addition, the model used in the study by Müller et al. (2019) includes large yields towards HPALD (0.75) as suggested from the study by Berndt et al. (2019),

www.atmos-chem-phys.net/20/3333/2020/

Atmos. Chem. Phys., 20, 3333-3355, 2020



A. Novelli et al.: Importance of isomerization reactions for OH recycling in an isoprene environment

Figure 8. Global model of the OH regeneration efficiency at the surface (M2). (a) The OH regeneration efficiency when considering only the reaction between HO₂ radicals with NO and with O₃. (b) Including the remaining contributions by isomerization reactions and the photolysis of HPALD. Isomerization reactions are very efficient in recycling the OH radicals and thus maintaining the oxidation capacity of the atmosphere in environments characterized by high isoprene and low NO.

HOO-hydroxy-allyl radicals, whereas di-HPCARP-RO₂ is only formed from part of the Z, Z' radicals.

While this mechanism can indeed lead to numerical agreement with the Berndt et al. yields, the argumentation is not based on actual quantitative theoretical work on each reaction step and may thus be unable to discriminate between alternative mechanisms or yields in this subtle, complex chemistry; in this paragraph, we briefly examine a few aspects of the mechanism that warrant further investigation. Different yields would be obtained if the stereospecific yields (determined based on minimum energy pathways) are affected by non-statistical dynamics induced by chemical activation or post-barrier energy release. Likewise, the site specificity of O₂ addition, based on radical spin densities as a first-order approximation rather than on characterizations of the addition TS, carries a large uncertainty. The rate of re-dissociation of the HOO-enol-peroxy adducts is suggested by Müller et al. (2019) to be very similar to the initial Z- and E-δ-OH-peroxy radicals from isoprene. However, H scrambling between the -OOH and -OO• groups (see Fig. S4 box C) is expected to be orders of magnitude faster (Miyoshi, 2011), leading to an equilibrated population in which the terminal peroxy radical has no access to a rapid re-dissociation channel, leading to lower overall phenomenological rate coefficients for re-dissociation. Without characterization of the impact of the terminal peroxy radical in the bulk rate coefficient it is difficult to assess whether sufficient re-dissociation and/or re-addition events can occur on the experimental timescale to ensure complete reconversion to HPALD. H scrambling also allows access to enol reaction pathways ignored by Müller et al. (2019). We examined ring closure and H-migration reactions for the HOCH=C(CH₃)CH₂CH₂OO· proxy molecule, predicting a ring closure rate coefficient of $\sim 1 \times 10^3 \text{ s}^{-1}$ (see Fig. S2) that dominates re-dissociation. The impact of the additional -OOH group in HOCH=C(CH₃)CH(OOH)CH₂OO• on the ring closure rate is hard to estimate without computational work, and these proxy results may thus not be applicable to the isoprene chemistry. At the very least, one expects significant differences between the case I and II rate coefficients. However, even a slower rate of ring closure would disrupt the reaction flow as laid out by Müller et al. (2019) and affect the predicted HPALD yield.

At this moment, there are contradictory experimental data on the HPALD vs. di-HPCARP-RO₂ yield (Berndt, 2012; Teng et al., 2017; Berndt et al., 2019). The authors acknowledge that the reasons behind the disagreement are not clear. The earlier mechanism by Peeters et al. (2014) was used to rationalize the low HPALD observations of Teng et al. (2017) but did not appropriately account for stereospecificity. The Müller et al. (2019) mechanism is compatible with the high HPALD yield by Berndt et al. (2019), but it is based par-

Atmos. Chem. Phys., 20, 3333-3355, 2020

tially on mechanistic argumentations that may not be compatible with new and existing quantitative theoretical work despite the excellent apparent numerical agreement with experiments. We must stress that none of the aforementioned considerations listed here on the Müller et al. (2019) reaction scheme have the strength by themselves to invalidate the proposed mechanism and are mostly indications that caveats apply when implementing this scheme in chemical models. In this complex chemistry, with subtle competition between many channels, we feel there is as yet not enough quantitative theoretical work to claim theory-based support for either experimental yield.

It is therefore not possible from this study to unequivocally determine the correct yield of HPALD versus di-HPCARP-RO₂, highlighting the need for further studies measuring their degradation products to pinpoint their yield of formation.

7.2 Fate of HPALD and di-hydroperoxy carbonyl compounds

HPALD is assumed to photolyse at a relatively fast rate $(\sim 2\times 10^{-4}\,{\rm s}^{-1}$ at a 30° solar zenith angle), producing CO and OH radicals among other trace gases (Wolfe et al., 2012; Liu et al., 2017). In addition to photolysis it will react with OH radicals, for which MCMv3.3.1 includes three site-specific reactions with a total rate of 5.2×10^{-11} cm³ s⁻¹ (Wolfe et al., 2012). This reaction can compete with photolysis when OH radical concentrations reach $4 \times 10^6 \, \text{cm}^{-3}$ $(\sim 2 \times 10^{-4} \, \text{s}^{-1})$, but the product distribution has not yet been measured. The fate of the di-hydroperoxy carbonyl compounds (DHPMEK and DHPMPAL in the MCMv3.3.1 and MVK3OOH4OOH and MACR2OOH3OOH in the Caltech mechanism), formed from the aldehyde shift of the di-HPCARP-RO2, is more uncertain and within the M2 model they are predicted in relatively large concentrations ($\sim 10^{10}$ cm⁻³). In the MCMv3.3.1 model, the two dihydroperoxy carbonyl compounds degrade either by reacting with OH radicals, regenerating the OH radical, or by photolysis. Only two of the possible five site-specific reactions (Jenkin et al., 2018) are included, with a total rate coefficient of the order of $\sim 3.3 \times 10^{-11} \text{ cm}^3 \text{ s}^{-1}$. Within the MCMv3.3.1 this is the main loss path for these species as photolysis is slower than $1.3 \times 10^{-5} \text{ s}^{-1}$ and does not compete with the pseudo-first-order rate coefficient for the ambient concentration of OH radicals. A recent theoretical study by Liu et al. (2018) suggests, based on a calculation for the proxy molecule 2-hydroperoxypropanal, a much faster rate for the photolysis (~ 1 to 5×10^{-4} s⁻¹ at a 30° solar zenith angle) with a yield of $\sim 20\%$ OH radicals. At an ambient concentration of OH radicals lower than 4×10^6 cm⁻³, photolysis would then become the dominant path. The Caltech mechanism, based on Liu et al. (2018), then has photolysis as the only degradation path for the di-hydroperoxy carbonyl compounds. As long as the yield of HPALD remains uncertain, it is difficult to assess the importance of these reactions. This underlines the need for additional studies on the degradation of di-hydroperoxy carbonyl compounds and HPALD as they can have, locally, a large impact on the type of oxygenated products obtained.

8 Summary and conclusion

Photo-oxidation experiments on isoprene, the globally dominant biogenic volatile organic compound emitted, were performed in the atmospheric simulation chamber SAPHIR for a range of NO mixing ratios to explore the importance of the isomerization reaction for OH radical regeneration. Measurements of OH reactivity, OH, HO₂^{*} and RO₂^{*} radical concentrations, and other important trace gases were compared to results from different model calculations all based on a stateof-the-art chemical mechanistic model (MCMv3.3.1) (Jenkin et al., 2015).

It was found that the MCMv3.3.1 for isoprene degradation initiated by OH radicals is not able to reproduce the measured trace gas concentrations in the experiments despite the inclusion of the isomerization reaction for isoprene-RO₂ following the LIM1 mechanism for NO mixing ratios < 0.2 ppbv. Large discrepancies are observed, in particular for OH radicals, with a ratio of modelled to measured OH of 0.7 ± 0.07 and of almost a factor of 2 for the sum of MVK, MACR, and ISOPOOHs (all isomers).

Summarizing the theoretical analysis, we find that the main fate of di-HPCARP-RO2-I is migration of the aldehyde H atom followed by rapid CO loss, leading to an unstable α -OOH alkyl radical that will eliminate an OH radical (Vereecken et al., 2004), forming DHP-MVK. The ratelimiting reaction is the aldehyde H migration, with an effective rate coefficient $k(300 \text{ K}) = \sim 10 \text{ s}^{-1}$. Alternative reaction channels are found to be uncompetitive. The mechanism leading to these results is significantly more complex than originally proposed (Peeters et al., 2014), with a rate coefficient significantly higher than the original 0.1 s⁻¹ estimate and possibly a contribution of thermalized reactions of the tri-HPACYL intermediate. However, the nett product formation remains identical to that incorporated in the mechanisms by Peeters et al. (2014) and Wennberg et al. (2018) and implemented in e.g. the Master Chemical Mechanism v3.3.1 (Jenkin et al., 2015). Extrapolating these results to the di-HPCARP-RO2-II radicals by accounting for the expected barrier difference due to the different position of the methyl group, we find there is competition between CO elimination versus O2 addition in the tri-HPACYL-II radicals formed, especially when assuming the absence of chemical activation.

The kinetic aspects controlling the impact of the 1,6-H shift of Z- δ -RO₂ on the regeneration of OH radicals and the production of oxygenated products were carefully checked based on what is available in the literature (Table 2). It was found that the best agreement between measured and mod-

3350

A. Novelli et al.: Importance of isomerization reactions for OH recycling in an isoprene environment

elled trace gases is observed when up to 50 % of the isoprene-RO2 conformers (weighted by their abundance) are isomerized. This is achieved when including within the MCMv3.3.1 a faster rate coefficient (3.6 and 0.4 s⁻¹ at 298 K for OH addition on C4 and C1, respectively; Fig. 1) for the 1,6-H shift of the Z-\delta-RO2 radical based on a recent experimental study (Teng et al., 2017). These changes result in a phenomenological bulk isomerization rate in agreement with what can be obtained from the LIM1 study by Peeters et al. (2014). Large uncertainties remain regarding the relative yield of HPALD and di-HPCARP-RO2 following the 1,6-H shift of Z-δ-RO2 radicals. Within this study, no meaningful differences between the results of different model calculations could be observed when the yield of HPALD was varied from 0.4 to 0.75. Both HPALD and di-HPCARP-RO2 produce OH radicals and CO in a relatively short timescale (less than 1 h). Therefore, as long as the 1,6-H shift is fast and there are sufficient Z-δ-RO2 radicals undergoing isomerization, the measurements from this study are not sensitive to the HPALD to di-HPCARP-RO2 ratio.

A detailed study of the path contribution to the OH radical regeneration highlights how, for NO mixing ratios < $0.2 \text{ ppbv}, \sim 50 \%$ of the OH radical is regenerated from the products following the 1,6-H shift: the photolysis of HPALD and aldehyde shift of the di-HPCARP-RO2. These processes help maintain the OH radical regeneration efficiency up to 0.5 in environments with low NO mixing ratios wherein regeneration via the reaction of HO2 with NO becomes less important. For environments in which the NO concentration is higher, regeneration via HO₂ plus NO dominates (> 75 %), and even models not including isomerization reactions are able to reproduce the measured trace gases. The observed OH radical regeneration efficiency in this chamber study at low NO mixing ratios study is, however, lower than what is observed and needed in the field to explain the measured OH radical concentrations in isoprene-dominated environments (Rohrer et al., 2014).

A semi-explicit global model which includes the chemistry highlighted in this study shows how isomerization helps maintain an OH regeneration efficiency up to 0.6 globally. In the Amazon at the ground level, the inclusion of isomerization reactions increases the OH radical concentrations up to a factor of 3, although this has no relevant impact on the global budget of methane or CO.

Code and data availability. The data from the experiments in the SAPHIR chamber used in this work are available on the EU-ROCHAMP data home page (https://data.eurochamp.org/, last access: 1 October 2019, EUROCHAMP, 2019).

Supplement. The supplement related to this article is available online at: https://doi.org/10.5194/acp-20-3333-2020-supplement.

Atmos. Chem. Phys., 20, 3333-3355, 2020

Author contributions. HF and AH designed the experiments. AN analysed the data, performed the box model simulations, and wrote the paper together with HF. LV did the theoretical calculations. SR and DT performed the global model simulations. All other co-authors participated in data collection and experiment operations, and all co-authors participated in paper discussion.

Competing interests. The authors declare that they have no conflict of interest.

Special issue statement. This article is part of the special issue "Simulation chambers as tools in atmospheric research (AMT/ACP/GMD inter-journal SI)". It is not associated with a conference.

Acknowledgements. This project has received funding from the European Research Council (ERC) under the European Union's Horizon 2020 research and innovation programme (SARLEP grant agreement no. 681529). The authors gratefully acknowledge the computing time granted through JARA-HPC on the supercomputer JURECA at Forschungszentrum Jülich Centre, 2018.

Financial support. This research has been supported by the European Research Council (SARLEP (grant no. 681529)), the European Commission, and the H2020 Research Infrastructures (EUROCHAMP-2020 (grant no. 730997)).

The article processing charges for this open-access publication were covered by a Research Centre of the Helmholtz Association.

Review statement. This paper was edited by Dwayne Heard and reviewed by three anonymous referees.

References

- Alecu, I. M., Zheng, J., Zhao, Y., and Truhlar, D. G.: Computational Thermochemistry: Scale Factor Databases and Scale Factors for Vibrational Frequencies Obtained from Electronic Model Chemistries, J. Chem. Theory Comput., 6, 2872–2887, https://doi.org/10.1021/ct100326h, 2010.
- Atkinson, R., Baulch, D. L., Cox, R. A., Crowley, J. N., Hampson, R. F., Hynes, R. G., Jenkin, M. E., Rossi, M. J., Troe, J., and IUPAC Subcommittee: Evaluated kinetic and photochemical data for atmospheric chemistry: Volume II gas phase reactions of organic species, Atmos. Chem. Phys., 6, 3625–4055, https://doi.org/10.5194/acp-6-3625-2006, 2006.
- Bao, J. L., Zheng, J., Alecu, I. M., Lynch, B. J., Zhao, Y., and Truhlar, D. G.: DDatabase of Frequency Scale Factors for Electronic Model Chemistries (Version 3 Beta 2), available at: http://comp.chem.umn.edu/freqscale/index.html (last access: June 2018), 2017.

- Bates, K. H. and Jacob, D. J.: A new model mechanism for atmospheric oxidation of isoprene: global effects on oxidants, nitrogen oxides, organic products, and secondary organic aerosol, Atmos. Chem. Phys., 19, 9613–9640, https://doi.org/10.5194/acp-19-9613-2019, 2019.
- Baulch, D. L., Bowman, C. T., Cobos, C. J., Cox, R. A., Just, T., Kerr, J. A., Pilling, M. J., Stocker, D., Troe, J., Tsang, W., Walker, R. W., and Warnatz, J.: Evaluated Kinetic Data for Combustion Modeling: Supplement II, J. Phys. Chem. Ref. Data, 34, p. 757, https://doi.org/10.1063/1.1748524, 2005.
- Berndt, T.: Formation of carbonyls and hydroperoxyenals (HPALDs) from the OH radical reaction of isoprene for low-NO_x conditions: influence of temperature and water vapour content, J. Atmos. Chem., 69, 253–272, https://doi.org/10.1007/s10874-012-9245-2, 2012.
- Berndt, T., Hyttinen, N., Herrmann, H., and Hansel, A.: First oxidation products from the reaction of hydroxyl radicals with isoprene for pristine environmental conditions, Comm. Chem., 2, p. 21, https://doi.org/10.1038/s42004-019-0120-9, 2019.
- Blitz, M. A., Heard, D. E., and Pilling, M. J.: OH formation from CH₃CO + O₂: a convenient experimental marker for the acetyl radical, Chem. Phys. Lett., 365, 374–379, https://doi.org/10.1016/S0009-2614(02)01484-7, 2002.
- Bohn, B. and Zilken, H.: Model-aided radiometric determination of photolysis frequencies in a sunlit atmosphere simulation chamber, Atmos. Chem. Phys., 5, 191–206, https://doi.org/10.5194/acp-5-191-2005, 2005.
- Bohn, B., Rohrer, F., Brauers, T., and Wahner, A.: Actinometric measurements of NO₂ photolysis frequencies in the atmosphere simulation chamber SAPHIR, Atmos. Chem. Phys., 5, 493–503, https://doi.org/10.5194/acp-5-493-2005, 2005.
- Carr, S. A., Glowacki, D. R., Liang, C.-H., Baeza-Romero, M. T., Blitz, M. A., Pilling, M. J., and Seakins, P. W.: Experimental and Modeling Studies of the Pressure and Temperature Dependences of the Kinetics and the OH Yields in the Acetyl + O₂ Reaction, J. Phys. Chem. A, 115, 1069–1085, https://doi.org/10.1021/jp1099199, 2011.
- Crounse, J. D., Teng, A., and Wennberg, P. O.: Experimental constrains on the distribution and fate of peroxy radicals formed in the reactions of isoprene + OH + O₂ presented at the Atmospheric Chemical Mechanisms: Simple Models – Real world Complexities, University of California, Davis, USA, 10–12 December 2014.
- Crounse, J. D., Paulot, F., Kjaergaard, H. G., and Wennberg, P. O.: Peroxy radical isomerization in the oxidation of isoprene, Phys. Chem. Chem. Phys., 13, 13607–13613, https://doi.org/10.1039/c1cp21330j, 2011.
- Da Silva, G., Graham, C., and Wang, Z.-F.: Unimolecular βhydroxyperoxy radical decomposition with OH recycling in the photochemical oxidation of isoprene, Environ. Sci. Technol., 44, 250–256, https://doi.org/10.1021/es900924d, 2010.
- Dorn, H.-P., Brandenburger, U., Brauers, T., and Hausmann, M.: A New In Situ Laser Long-Path Absorption Instrument for the Measurement of Tropospheric OH Radicals, J. Atmos. Sci., 52, 3373–3380, https://doi.org/10.1175/1520-0469(1995)052<3373:anisII>2.0.co;2, 1995.
- Dunning, T. H.: Gaussian basis sets for use in correlated molecular calculations. I. The atoms boron through neon and hydrogen, J.

Chem. Phys., 90, 1007–1023, https://doi.org/10.1063/1.456153, 1989.

- EUROCHAMP: EUROCHAMP Data Centre, https: //data.eurochamp.org/, last access: 1 October 2019.
- Fuchs, H., Bohn, B., Hofzumahaus, A., Holland, F., Lu, K. D., Nehr, S., Rohrer, F., and Wahner, A.: Detection of HO₂ by laser-induced fluorescence: calibration and interferences from RO₂ radicals, Atmos. Meas. Tech., 4, 1209–1225, https://doi.org/10.5194/amt-4-1209-2011, 2011.
- Fuchs, H., Dorn, H.-P., Bachner, M., Bohn, B., Brauers, T., Gomm, S., Hofzumahaus, A., Holland, F., Nehr, S., Rohrer, F., Tillmann, R., and Wahner, A.: Comparison of OH concentration measurements by DOAS and LIF during SAPHIR chamber experiments at high OH reactivity and low NO concentration, Atmos. Meas. Tech., 5, 1611–1626, https://doi.org/10.5194/amt-5-1611-2012, 2012.
- Fuchs, H., Hofzumahaus, A., Rohrer, F., Bohn, B., Brauers, T., Dorn, H. P., Haseler, R., Holland, F., Kaminski, M., Li, X., Lu, K., Nehr, S., Tillmann, R., Wegener, R., and Wahner, A.: Experimental evidence for efficient hydroxyl radical regeneration in isoprene oxidation, Nat. Geosci., 6, 1023–1026, https://doi.org/10.1038/Ngeo1964, 2013.
- Fuchs, H., Acir, I.-H., Bohn, B., Brauers, T., Dorn, H.-P., Häseler, R., Hofzumahaus, A., Holland, F., Kaminski, M., Li, X., Lu, K., Lutz, A., Nehr, S., Rohrer, F., Tillmann, R., Wegener, R., and Wahner, A.: OH regeneration from methacrolein oxidation investigated in the atmosphere simulation chamber SAPHIR, Atmos. Chem. Phys., 14, 7895–7908, https://doi.org/10.5194/acp-14-7895-2014, 2014.
- Fuchs, H., Tan, Z., Hofzumahaus, A., Broch, S., Dorn, H.-P., Holland, F., Künstler, C., Gomm, S., Rohrer, F., Schrade, S., Tillmann, R., and Wahner, A.: Investigation of potential interferences in the detection of atmospheric RO_x radicals by laserinduced fluorescence under dark conditions, Atmos. Meas. Tech., 9, 1431–1447, https://doi.org/10.5194/amt-9-1431-2016, 2016.
- Fuchs, H., Novelli, A., Rolletter, M., Hofzumahaus, A., Pfannerstill, E. Y., Kessel, S., Edtbauer, A., Williams, J., Michoud, V., Dusanter, S., Locoge, N., Zannoni, N., Gros, V., Truong, F., Sarda-Esteve, R., Cryer, D. R., Brumby, C. A., Whalley, L. K., Stone, D., Seakins, P. W., Heard, D. E., Schoemaecker, C., Blocquet, M., Coudert, S., Batut, S., Fittschen, C., Thames, A. B., Brune, W. H., Ernest, C., Harder, H., Muller, J. B. A., Elste, T., Kubistin, D., Andres, S., Bohn, B., Hohaus, T., Holland, F., Li, X., Rohrer, F., Kiendler-Scharr, A., Tillmann, R., Wegener, R., Yu, Z., Zou, Q., and Wahner, A.: Comparison of OH reactivity measurements in the atmospheric simulation chamber SAPHIR, Atmos. Meas. Tech., 10, 4023–4053, https://doi.org/10.5194/amt-10-4023-2017, 2017.
- Guenther, A., Karl, T., Harley, P., Wiedinmyer, C., Palmer, P. I., and Geron, C.: Estimates of global terrestrial isoprene emissions using MEGAN (Model of Emissions of Gases and Aerosols from Nature), Atmos. Chem. Phys., 6, 3181–3210, https://doi.org/10.5194/acp-6-3181-2006, 2006.
- Hofzumahaus, A., Rohrer, F., Lu, K., Bohn, B., Brauers, T., Chang, C.-C., Fuchs, H., Holland, F., Kita, K., Kondo, Y., Li, X., Lou, S., Shao, M., Zeng, L., Wahner, A., and Zhang, Y.: Amplified trace gas removal in the troposphere, Science, 324, 1702–1704, https://doi.org/10.1126/science.1164566, 2009.

www.atmos-chem-phys.net/20/3333/2020/

Atmos. Chem. Phys., 20, 3333-3355, 2020

Holland, F., Hofzumahaus, A., Schafer, R., Kraus, A., and Patz, H. W.: Measurements of OH and HO₂ radical concentrations and photolysis frequencies during BERLIOZ, J. Geophys. Res.-Atmos., 108, 8246, https://doi.org/10.1029/2001jd001393, 2003.

3352

- Hornbrook, R. S., Crawford, J. H., Edwards, G. D., Goyea, O., Mauldin III, R. L., Olson, J. S., and Cantrell, C. A.: Measurements of tropospheric HO₂ and RO₂ by oxygen dilution modulation and chemical ionization mass spectrometry, Atmos. Meas. Tech., 4, 735–756, https://doi.org/10.5194/amt-4-735-2011, 2011.
- Jenkin, M. E., Young, J. C., and Rickard, A. R.: The MCM v3.3.1 degradation scheme for isoprene, Atmos. Chem. Phys., 15, 11433–11459, https://doi.org/10.5194/acp-15-11433-2015, 2015.
- Jenkin, M. E., Valorso, R., Aumont, B., Rickard, A. R., and Wallington, T. J.: Estimation of rate coefficients and branching ratios for gas-phase reactions of OH with aliphatic organic compounds for use in automated mechanism construction, Atmos. Chem. Phys., 18, 9297–9328, https://doi.org/10.5194/acp-18-9297-2018, 2018.
- Jenkin, M. E., Khan, M. A. H., Shallcross, D. E., Bergström, R., Simpson, D., Murphy, K. L. C., and Rickard, A. R.: The CRI v2.2 reduced degradation scheme for isoprene, Atmos. Environ., 212, 172–182, https://doi.org/10.1016/j.atmosenv.2019.05.055, 2019.
- Jöckel, P., Kerkweg, A., Pozzer, A., Sander, R., Tost, H., Riede, H., Baumgaertner, A., Gromov, S., and Kern, B.: Development cycle 2 of the Modular Earth Submodel System (MESSy2), Geosci. Model Dev., 3, 717–752, https://doi.org/10.5194/gmd-3-717-2010, 2010.
- Jordan, A., Haidacher, S., Hanel, G., Hartungen, E., Mark, L., Seehauser, H., Schottkowsky, R., Sulzer, P., and Mark, T. D.: A high resolution and high sensitivity proton-transfer-reaction time-offlight mass spectrometer (PTR-TOF-MS), Int. J. Mass Spectrom., 286, 122–128, https://doi.org/10.1016/j.ijms.2009.07.005, 2009.
- Jorgensen, S., Knap, H. C., Otkjaer, R. V., Jensen, A. M., Kjeldsen, M. L. H., Wennberg, P. O., and Kjaergaard, H. G.: Rapid Hydrogen Shift Scrambling in Hydroperoxy-Substituted Organic Peroxy Radicals, J. Phys. Chem. A, 120, 266–275, https://doi.org/10.1021/acs.jpca.5b067613, 2016.
- Kaminski, M., Fuchs, H., Acir, I.-H., Bohn, B., Brauers, T., Dorn, H.-P., Häseler, R., Hofzumahaus, A., Li, X., Lutz, A., Nehr, S., Rohrer, F., Tillmann, R., Vereecken, L., Wegener, R., and Wahner, A.: Investigation of the β -pinene photooxidation by OH in the atmosphere simulation chamber SAPHIR, Atmos. Chem. Phys., 17, 6631–6650, https://doi.org/10.5194/acp-17-6631-2017, 2017.
- Karl, M., Dorn, H.-P., Holland, F., Koppmann, R., Poppe, D., Rupp, L., Schaub, A., and Wahner, A.: Product study of the reaction of OH radicals with isoprene in the atmosphere simulation chamber SAPHIR, J. Atmos. Chem., 55, 167–187, https://doi.org/10.1007/s10874-006-9034-x, 2006.
- Knap, H. C. and Jorgensen, S.: Rapid Hydrogen Shift Reactions in Acyl Peroxy Radicals, J. Phys. Chem. A, 121, 1470–1479, https://doi.org/10.1021/acs.jpca.6b12787, 2017.
- Kubistin, D., Harder, H., Martinez, M., Rudolf, M., Sander, R., Bozem, H., Eerdekens, G., Fischer, H., Gurk, C., Klüpfel, T., Königstedt, R., Parchatka, U., Schiller, C. L., Stickler, A., Taraborrelli, D., Williams, J., and Lelieveld, J.: Hydroxyl rad-

icals in the tropical troposphere over the Suriname rainforest: comparison of measurements with the box model MECCA, Atmos. Chem. Phys., 10, 9705–9728, https://doi.org/10.5194/acp-10-9705-2010, 2010.

- Lelieveld, J., Butler, T. M., Crowley, J. N., Dillon, T. J., Fischer, H., Ganzeveld, L., Harder, H., Lawrence, M. G., Martinez, M., Taraborrelli, D., and Williams, J.: Atmospheric oxidation capacity sustained by a tropical forest, Nature, 452, 737–740, https://doi.org/10.1038/nature06870, 2008.
- Levy, H.: Photochemistry of the Troposphere, in: Advances in Photochemistry, John Wiley & Sons, Inc., 369–524, 1974.
- Lew, M. M., Dusanter, S., and Stevens, P. S.: Measurement of interferences associated with the detection of the hydroperoxy radical in the atmosphere using laser-induced fluorescence, Atmos. Meas. Tech., 11, 95–109, https://doi.org/10.5194/amt-11-95-2018, 2018.
- Lindinger, W., Hansel, A., and Jordan, A.: On-line monitoring of volatile organic compounds at pptv levels by means of proton-transfer-reaction mass spectrometry (PTR-MS) – Medical applications, food control and environmental research, Int. J. Mass. Spectrom., 173, 191–241, https://doi.org/10.1016/S0168-1176(97)00281-4, 1998.
- Liu, Z., Nguyen, V. S., Harvey, J., Müller, J.-F., and Peeters, J.: Theoretically derived mechanisms of HPALD photolysis in isoprene oxidation, Phys. Chem. Chem. Phys., 19, 9096–9106, https://doi.org/10.1039/C7CP00288B, 2017.
- Liu, Z., Nguyen, V. S., Harvey, J., Muller, J.-F., and Peeters, J.: The photolysis of [small alpha]hydroperoxycarbonyls, Phys. Chem. Chem. Phys., 20, 6970– 6979, https://doi.org/10.1039/C7CP08421H, 2018.
- Lou, S., Holland, F., Rohrer, F., Lu, K., Bohn, B., Brauers, T., Chang, C. C., Fuchs, H., Häseler, R., Kita, K., Kondo, Y., Li, X., Shao, M., Zeng, L., Wahner, A., Zhang, Y., Wang, W., and Hofzumahaus, A.: Atmospheric OH reactivities in the Pearl River Delta – China in summer 2006: measurement and model results, Atmos. Chem. Phys., 10, 11243–11260, https://doi.org/10.5194/acp-10-11243-2010, 2010.
- Mao, J., Ren, X., Zhang, L., Van Duin, D. M., Cohen, R. C., Park, J.-H., Goldstein, A. H., Paulot, F., Beaver, M. R., Crounse, J. D., Wennberg, P. O., DiGangi, J. P., Henry, S. B., Keutsch, F. N., Park, C., Schade, G. W., Wolfe, G. M., Thornton, J. A., and Brune, W. H.: Insights into hydroxyl measurements and atmospheric oxidation in a California forest, Atmos. Chem. Phys., 12, 8009–8020, https://doi.org/10.5194/acp-12-8009-2012, 2012.
- Méreau, R., Rayez, M.-T., Rayez, J.-C., Caralp, F., and Lesclaux, R.: Theoretical study on the atmospheric fate of carbonyl radicals: kinetics of decomposition reactions, Phys. Chem. Chem. Phys., 3, 4712–4717, https://doi.org/10.1039/B105824J, 2001.
- Miyoshi, A.: Systematic computational study on the unimolecular reactions of alkylperoxy (RO₂), hydroperoxyalkyl (QOOH), and hydroperoxyalkylperoxy (O₂QOOH) radicals, J. Phys. Chem. A, 115, 3301–3325, https://doi.org/10.1021/jp112152n, 2011.
- Miyoshi, A.: Molecular size dependent falloff rate constants for the recombination reactions of alkyl radicals with O₂ and implications for simplified kinetics of alkylperoxy radicals, Int. J. Chem. Kinet., 44, 59–74, https://doi.org/10.1002/kin.20623, 2012.
- Møller, K. H., Bates, K. H., and Kjaergaard, H. G.: The importance of peroxy radical hydrogen-shift reactions in atmo-

Atmos. Chem. Phys., 20, 3333-3355, 2020

spheric isoprene oxidation, J. Phys. Chem. A, 123, 920–932, https://doi.org/10.1021/acs.jpca.8b10432, 2019.

- Müller, J.-F., Stavrakou, T., and Peeters, J.: Chemistry and deposition in the Model of Atmospheric composition at Global and Regional scales using Inversion Techniques for Trace gas Emissions (MAGRITTE v1.1) – Part 1: Chemical mechanism, Geosci. Model Dev., 12, 2307–2356, https://doi.org/10.5194/gmd-12-2307-2019, 2019.
- Novelli, A., Hens, K., Tatum Ernest, C., Kubistin, D., Regelin, E., Elste, T., Plass-Dülmer, C., Martinez, M., Lelieveld, J., and Harder, H.: Characterisation of an inlet pre-injector laserinduced fluorescence instrument for the measurement of atmospheric hydroxyl radicals, Atmos. Meas. Tech., 7, 3413–3430, https://doi.org/10.5194/amt-7-3413-2014, 2014.
- Novelli, A., Bohn, B., Dorn, H.-P., Hofzumahaus, A., Holland, F., Li, X., Kaminski, M., Yu, Z., Rosanka, S., Reimer, D., Gkatzelis, G. I., Taraborrelli, D., Vereecken, L., Rohrer, F., Tillmann, R., Wegener, R., Kiendler-Scharr, A., Wahner, A., and Fuchs, H.: The atmosphere of a tropical forest simulated in a chamber: experiments, theory and global significance of OH regeneration in isoprene oxidation, iCACGP-IGAC 2018 Conference, 25–29 September 2018, Takamatsu, Japan, 2018a.
- Novelli, A., Kaminski, M., Rolletter, M., Acir, I.-H., Bohn, B., Dorn, H.-P., Li, X., Lutz, A., Nehr, S., Rohrer, F., Tillmann, R., Wegener, R., Holland, F., Hofzumahaus, A., Kiendler-Scharr, A., Wahner, A., and Fuchs, H.: Evaluation of OH and HO₂ concentrations and their budgets during photooxidation of 2-methyl-3-butene-2-ol (MBO) in the atmospheric simulation chamber SAPHIR, Atmos. Chem. Phys., 18, 11409–11422, https://doi.org/10.5194/acp-18-11409-2018, 2018b.
- Park, J., Jongsma, C. G., Zhang, R., and North, S. W.: OH/OD Initiated Oxidation of Isoprene in the Presence of O₂ and NO, J. Phys. Chem. A, 108, 10688–10697, https://doi.org/10.1021/jp040421t, 2004.
- Peeters, J.: Interactive comment on "The MCM v3.3. degradation scheme for isoprene" by M. E. Jenkin et al., Atmos. Chem. Phys. Discuss., 15, C2486–C2486, 2015.
- Peeters, J. and Müller, J.-F.: HO_x radical regeneration in isoprene oxidation via peroxy radical isomerisations. II: experimental evidence and global impact, Phys. Chem. Chem. Phys., 12, 14227– 14235, https://doi.org/10.1039/c0cp00811g, 2010.
- Peeters, J., Nguyen, T. L., and Vereecken, L.: HO_x radical regeneration in the oxidation of isoprene, Phys. Chem. Chem. Phys., 11, 5935–5939, https://doi.org/10.1039/b908511d, 2009.
- Peeters, J., Müller, J.-F., Stavrakou, T., and Nguyen, V. S.: Hydroxyl radical recycling in isoprene oxidation driven by hydrogen bonding and hydrogen tunneling: the upgraded LIM1 mechanism, J. Phys. Chem. A, 118, 8625–8643 https://doi.org/10.1021/jp5033146, 2014.
- Poppe, D., Brauers, T., Dorn, H.-P., Karl, M., Mentel, T., Schlosser, E., Tillmann, R., Wegener, R., and Wahner, A.: OH-initiated degradation of several hydrocarbons in the atmosphere simulation chamber SAPHIR, J. Atmos. Chem., 57, 203–214, https://doi.org/10.1007/s10874-007-9065-y, 2007.
- Praske, E., Otkjær, R. V., Crounse, J. D., Hethcox, J. C., Stoltz, B. M., Kjaergaard, H. G., and Wennberg, P. O.: Atmospheric autoxidation is increasingly important in urban and suburban North America, P. Natl. Acad. Sci. USA, 115, 64–69, https://doi.org/10.1073/pnas.1715540115, 2018.

Praske, E., Otkjær, R. V., Crounse, J. D., Hethcox, J. C., Stoltz, B. M., Kjaergaard, H. G., and Wennberg, P. O.: Intramolecular Hydrogen Shift Chemistry of Hydroperoxy-Substituted Peroxy Radicals, J. Phys. Chem. A, 123, 590–600, https://doi.org/10.1021/acs.jpca.8b09745, 2019.

3353

- Purvis, G. D. and Bartlett, R. J.: A full coupled-cluster singles and doubles model: The inclusion of disconnected triples, J. Chem. Phys., 76, 1910, https://doi.org/10.1063/1.443164, 1982.
- Ren, X., Olson, J. R., Crawford, J. H., Brune, W. H., Mao, J., Long, R. B., Chen, Z., Chen, G., Avery, M. A., Sachse, G. W., Barrick, J. D., Diskin, G. S., Huey, L. G., Fried, A., Cohen, R. C., Heikes, B., Wennberg, P. O., Singh, H. B., Blake, D. R., and Shetter, R. E.: HO_x chemistry during INTEX-A 2004: Observation, model calculation, and comparison with previous studies, J. Geophys. Res.-Atmos., 113, D05310, https://doi.org/10.1029/2007jd009166, 2008.
- Rickly, P. and Stevens, P. S.: Measurements of a potential interference with laser-induced fluorescence measurements of ambient OH from the ozonolysis of biogenic alkenes, Atmos. Meas. Tech., 11, 1–16, https://doi.org/10.5194/amt-11-1-2018, 2018.
- Ridley, B. A., Grahek, F. E., and Walega, J. G.: A small, highsensitivity, medium-response ozone detector suitable for measurements from light aircraft, J. Atmos. Ocean. Tech., 9, 142– 148, https://doi.org/10.1175/1520-0426(1992)009, 1992.
- Rivera-Rios, J. C., Nguyen, T. B., Crounse, J. D., Jud, W., St. Clair, J. M., Mikoviny, T., Gilman, J. B., Lerner, B. M., Kaiser, J. B., de Gouw, J., Wisthaler, A., Hansel, A., Wennberg, P. O., Seinfeld, J. H., and Keutsch, F. N.: Conversion of hydroperoxides to carbonyls in field and laboratory instrumentation: observational bias in diagnosing pristine versus anthropogenically-controlled atmospheric chemistry, Geophys. Res. Lett., 41, 8645–8651, https://doi.org/10.1002/2014gl061919, 2014.
- Roeckner, E., Brokopf, R., Esch, M., Giorgetta, M., Hagemann, S., Kornblueh, L., Manzini, E., Schlese, U., and Schulzweida, U.: Sensitivity of Simulated Climate to Horizontal and Vertical Resolution in the ECHAM5 Atmosphere Model, J. Climate, 19, 3771–3791, https://doi.org/10.1175/jcli3824.1, 2006.
- Rohrer, F., Bohn, B., Brauers, T., Brüning, D., Johnen, F.-J., Wahner, A., and Kleffmann, J.: Characterisation of the photolytic HONO-source in the atmosphere simulation chamber SAPHIR, Atmos. Chem. Phys., 5, 2189–2201, https://doi.org/10.5194/acp-5-2189-2005, 2005.
- Rohrer, F., Lu, K., Hofzumahaus, A., Bohn, B., Brauers, T., Chang, C.-C., Fuchs, H., Häseler, R., Holland, F., Hu, M., Kita, K., Kondo, Y., Li, X., Lou, S., Oebel, A., Shao, M., Zeng, L., Zhu, T., Zhang, Y., and Wahner, A.: Maximum efficiency in the hydroxylradical-based self-cleansing of the troposphere, Nat. Geosci., 7, 559, https://doi.org/10.1038/ngeo2199, 2014.
- Sander, R., Baumgaertner, A., Gromov, S., Harder, H., Jöckel, P., Kerkweg, A., Kubistin, D., Regelin, E., Riede, H., Sandu, A., Taraborrelli, D., Tost, H., and Xie, Z.-Q.: The atmospheric chemistry box model CAABA/MECCA-3.0, Geosci. Model Dev., 4, 373–380, https://doi.org/10.5194/gmd-4-373-2011, 2011.
- Sander, R., Baumgaertner, A., Cabrera-Perez, D., Frank, F., Gromov, S., Grooß, J.-U., Harder, H., Huijnen, V., Jöckel, P., Karydis, V. A., Niemeyer, K. E., Pozzer, A., Riede, H., Schultz, M. G., Taraborrelli, D., and Tauer, S.: The community atmospheric chemistry box model CAABA/MECCA-4.0, Geosci.

Model Dev., 12, 1365–1385, https://doi.org/10.5194/gmd-12-1365-2019, 2019.

3354

- Schlosser, E., Bohn, B., Brauers, T., Dorn, H.-P., Fuchs, H., Häseler, R., Hofzumahaus, A., Holland, F., Rohrer, F., Rupp, L., Siese, M., Tillmann, R., and Wahner, A.: Intercomparison of two hydroxyl radical measurement techniques at the atmosphere simulation chamber SAPHIR, J. Atmos. Chem., 56, 187–205, https://doi.org/10.1007/s10874-006-9049-3, 2007.
- Schlosser, E., Brauers, T., Dorn, H.-P., Fuchs, H., Häseler, R., Hofzumahaus, A., Holland, F., Wahner, A., Kanaya, Y., Kajii, Y., Miyamoto, K., Nishida, S., Watanabe, K., Yoshino, A., Kubistin, D., Martinez, M., Rudolf, M., Harder, H., Berresheim, H., Elste, T., Plass-Dülmer, C., Stange, G., and Schurath, U.: Technical Note: Formal blind intercomparison of OH measurements: results from the international campaign HOxComp, Atmos. Chem. Phys., 9, 7923–7948, https://doi.org/10.5194/acp-9-7923-2009, 2009.
- Sehested, J., Christensen, L. K., Nielsen, O. J., and Wallington, T. J.: Absolute rate constants for $F + CH_3CHO$ and $CH_3CHO + O_2$, relative rate study of $CH_3CHO + NO$, and the product distribution of the $F + CH_3CHO$ reaction, Int. J. Chem. Kinet., 30, 913–921, https://doi.org/10.1002/(SICI)1097-4601(1998)30:12<913::AID-KIN6>3.0.CO;2-5, 1998.
- Sindelarova, K., Granier, C., Bouarar, I., Guenther, A., Tilmes, S., Stavrakou, T., Müller, J.-F., Kuhn, U., Stefani, P., and Knorr, W.: Global data set of biogenic VOC emissions calculated by the MEGAN model over the last 30 years, Atmos. Chem. Phys., 14, 9317–9341, https://doi.org/10.5194/acp-14-9317-2014, 2014.
- St. Clair, J. M., Rivera-Rios, J. C., Crounse, J. D., Knap, H. C., Bates, K. H., Teng, A. P., Jørgensen, S., Kjaergaard, H. G., Keutsch, F. N., and Wennberg, P. O.: Kinetics and Products of the Reaction of the First-Generation Isoprene Hydroxy Hydroperoxide (ISOPOOH) with OH, The J. Phys. Chem. A, 120, 1441– 1451, https://doi.org/10.1021/acs.jpca.5b06532, 2016.
- Tan, D., Faloona, I., Simpas, J. B., Brune, W., Shepson, P. B., Couch, T. L., Sumner, A. L., Carroll, M. A., Thornberry, T., Apel, E., Riemer, D., and Stockwell, W.: HO_x budgets in a deciduous forest: Results from the PROPHET summer 1998 campaign, J. Geophys. Res., 106, 24407–24427, https://doi.org/10.1029/2001jd900016, 2001.
- Tan, Z., Fuchs, H., Lu, K., Hofzumahaus, A., Bohn, B., Broch, S., Dong, H., Gomm, S., Häseler, R., He, L., Holland, F., Li, X., Liu, Y., Lu, S., Rohrer, F., Shao, M., Wang, B., Wang, M., Wu, Y., Zeng, L., Zhang, Y., Wahner, A., and Zhang, Y.: Radical chemistry at a rural site (Wangdu) in the North China Plain: observation and model calculations of OH, HO₂ and RO₂ radicals, Atmos. Chem. Phys., 17, 663–690, https://doi.org/10.5194/acp-17-663-2017, 2017.
- Tan, Z., Rohrer, F., Lu, K., Ma, X., Bohn, B., Broch, S., Dong, H., Fuchs, H., Gkatzelis, G. I., Hofzumahaus, A., Holland, F., Li, X., Liu, Y., Liu, Y., Novelli, A., Shao, M., Wang, H., Wu, Y., Zeng, L., Hu, M., Kiendler-Scharr, A., Wahner, A., and Zhang, Y.: Wintertime photochemistry in Beijing: observations of RO_x radical concentrations in the North China Plain during the BEST-ONE campaign, Atmos. Chem. Phys., 18, 12391– 12411, https://doi.org/10.5194/acp-18-12391-2018, 2018.
- Tan, Z., Lu, K., Hofzumahaus, A., Fuchs, H., Bohn, B., Holland, F., Liu, Y., Rohrer, F., Shao, M., Sun, K., Wu, Y., Zeng, L., Zhang, Y., Zou, Q., Kiendler-Scharr, A., Wahner, A., and

Zhang, Y.: Experimental budgets of OH, HO₂, and RO₂ radicals and implications for ozone formation in the Pearl River Delta in China 2014, Atmos. Chem. Phys., 19, 7129–7150, https://doi.org/10.5194/acp-19-7129-2019, 2019.

- Taraborrelli, D., Lawrence, M. G., Crowley, J. N., Dillon, T. J., Gromov, S., Groß, C. B. M., Vereecken, L., and Lelieveld, J.: Hydroxyl radical buffered by isoprene oxidation over tropical forests, Nat. Geosci., 5, 190–193, 2012.
- Teng, A. P., Crounse, J. D., and Wennberg, P. O.: Isoprene peroxy radical dynamics, J. Am. Chem. Soc., 139, 5367–5377, https://doi.org/10.1021/jacs.6b12838, 2017.
- Vereecken, L. and Peeters, J.: The 1,5-H-shift in 1-butoxy: A case study in the rigorous implementation of transition state theory for a multirotamer system, J. Chem. Phys., 119, 5159–5170, https://doi.org/10.1063/1.1597479, 2003.
- Vereecken, L., Nguyen, T. L., Hermans, I., and Peeters, J.: Computational study of the stability of α-hydroperoxyl- or αalkylperoxyl substituted alkyl radicals, Chem. Phys. Lett., 393, 432–436, https://doi.org/10.1016/j.cplett.2004.06.076, 2004.
- Wang, S., Riva, M., Yan, C., Ehn, M., and Wang, L.: Primary formation of highly oxidized multifunctional products in the OH-Initiated oxidation of Isoprene: a combined theoretical and experimental study, Environ. Sci. Technol., 52, 12255–12264, https://doi.org/10.1021/acs.est.8b02783, 2018.
- Wegener, R., Brauers, T., Koppmann, R., Rodríguez Bares, S., Rohrer, F., Tillmann, R., Wahner, A., Hansel, A., and Wisthaler, A.: Simulation chamber investigation of the reactions of ozone with short-chained alkenes, J. Geophys. Res.-Atmos., 112, D13301, https://doi.org/10.1029/2006JD007531, 2007.
- Wennberg, P. O., Bates, K. H., Crounse, J. D., Dodson, L. G., McVay, R. C., Mertens, L. A., Nguyen, T. B., Praske, E., Schwantes, R. H., Smarte, M. D., St Clair, J. M., Teng, A. P., Zhang, X., and Seinfeld, J. H.: Gas-phase reactions of isoprene and its major oxidation products, Chem. Rev., 118, 3337–3390, https://doi.org/10.1021/acs.chemrev.7b00439, 2018.
- Whalley, L. K., Edwards, P. M., Furneaux, K. L., Goddard, A., Ingham, T., Evans, M. J., Stone, D., Hopkins, J. R., Jones, C. E., Karunaharan, A., Lee, J. D., Lewis, A. C., Monks, P. S., Moller, S. J., and Heard, D. E.: Quantifying the magnitude of a missing hydroxyl radical source in a tropical rainforest, Atmos. Chem. Phys., 11, 7223–7233, https://doi.org/10.5194/acp-11-7223-2011, 2011.
- Whalley, L. K., Blitz, M. A., Desservettaz, M., Seakins, P. W., and Heard, D. E.: Reporting the sensitivity of laser-induced fluorescence instruments used for HO₂ detection to an interference from RO₂ radicals and introducing a novel approach that enables HO₂ and certain RO₂ types to be selectively measured, Atmos. Meas. Tech., 6, 3425–3440, https://doi.org/10.5194/amt-6-3425-2013, 2013.
- Wolfe, G. M., Crounse, J. D., Parrish, J. D., St. Clair, J. M., Beaver, M. R., Paulot, F., Yoon, T. P., Wennberg, P. O., and Keutsch, F. N.: Photolysis, OH reactivity and ozone reactivity of a proxy for isoprene-derived hydroperoxyenals (HPALDs), Phys. Chem. Chem. Phys., 14, 7276–7286, https://doi.org/10.1039/C2CP40388A, 2012.
- Xing, L., Lucas, J., Wang, Z., Wang, X., and Truhlar, D. G.: Hydrogen shift isomerizations in the kinetics of the second oxidation mechanism of alkane combustion, Reactions of the hydroper-

Atmos. Chem. Phys., 20, 3333-3355, 2020

3355

oxypentylperoxy OOQOOH radical, Combust. Flame, 197, 88– 101, https://doi.org/10.1016/j.combustflame.2018.07.013, 2018. Zhao, Y. and Truhlar, D. G.: The M06 suite of density functionals for main group thermochemistry, thermochemical kinetics, noncovalent interactions, excited states, and transition elements: two new functionals and systematic testing of four M06-class functionals and 12 other functionals, Theor. Chem. Acc., 120, 215– 241, https://doi.org/10.1007/s00214-007-0310-x, 2008.

Chapter 4

Atmospheric chemical loss processes of isocyanic acid (HNCO): a combined theoretical kinetic and global modelling study

Rosanka, S., Vu, G. H. T., Nguyen, H. M. T., Pham, T. V., Javed, U., Taraborrelli, D., and Vereecken, L.: Atmospheric chemical loss processes of isocyanic acid (HNCO): a combined theoretical kinetic and global modelling study, Atmospheric Chemistry and Physics, 20, 6671–6686, https://doi.org/10.5194/acp-20-6671-2020, 2020

General information:

The manuscript has been submitted on 11 December 2019 and it has been published on 8 June 2020. The authors hold the copyright of this work (©Author(s) 2020), which is distributed under the Creative Commons Attribution 4.0 License¹. The supplemental material of this manuscript is presented in Appendix B.

Importance for this thesis and the author's contribution:

In this study, the importance of atmospheric loss processes (gas-, aqueous-phase, and deposition) of HNCO is addressed. It contributes to the assessment of the representation of gas- and aqueous-phase OVOC chemistry. Additionally, the influence of varying biomass burning emission factors is addressed. Further details are discussed in Sect. 8.2.

I developed and implemented the gas- and aqueous-phase mechanism into the global model EMAC. Afterwards, I performed and analysed the global model simulations. I created the figures related to the global model analysis and wrote the global model description, the global model result section, and parts of the introduction. Additionally, I contributed to the general discussion and contributed to other parts of the manuscript. Further information and the contributions of all co-authors are available in the manuscript's 'Author contributions' section.

¹https://creativecommons.org/licenses/by/4.0/ (last access: 6 September 2020)

Atmos. Chem. Phys., 20, 6671–6686, 2020 https://doi.org/10.5194/acp-20-6671-2020 © Author(s) 2020. This work is distributed under the Creative Commons Attribution 4.0 License.



Atmospheric chemical loss processes of isocyanic acid (HNCO): a combined theoretical kinetic and global modelling study

Simon Rosanka¹, Giang H. T. Vu², Hue M. T. Nguyen², Tien V. Pham³, Umar Javed¹, Domenico Taraborrelli¹, and Luc Vereecken¹

¹Institute for energy and climate research, Forschungszentrum Jülich GmbH, Jülich, Germany

²Faculty of Chemistry and Center for Computational Science, Hanoi National University of Education, Hanoi, Vietnam
³School of Chemical Engineering, Hanoi University of Science and Technology, Hanoi, Vietnam

Correspondence: Hue M. T. Nguyen (hue.nguyen@hnue.edu.vn) and Domenico Taraborrelli (d.taraborrelli@fz-juelich.de)

Received: 11 December 2019 – Discussion started: 3 February 2020 Revised: 4 May 2020 – Accepted: 6 May 2020 – Published: 8 June 2020

Abstract. Isocyanic acid (HNCO) is a chemical constituent suspected to be harmful to humans if ambient concentrations exceed ~ 1 ppby. HNCO is mainly emitted by combustion processes but is also inadvertently released by NOx mitigation measures in flue gas treatments. With increasing biomass burning and more widespread usage of catalytic converters in car engines, good prediction of HNCO atmospheric levels with global models is desirable. Little is known directly about the chemical loss processes of HNCO, which limits the implementation in global Earth system models. This study aims to close this knowledge gap by combining a theoretical kinetic study on the major oxidants reacting with HNCO with a global modelling study. The potential energy surfaces of the reactions of HNCO with OH and NO3 radicals, Cl atoms, and ozone were studied using high-level CCSD(T)/CBS(DTQ)//M06-2X/aug-cc-pVTZ quantum chemical methodologies, followed by transition state theory (TST) theoretical kinetic predictions of the rate coefficients at temperatures of 200-3000 K. It was found that the reactions are all slow in atmospheric conditions, with $k(300 \text{ K}) \le 7 \times 10^{-16} \text{ cm}^3 \text{ molecule}^{-1} \text{ s}^{-1}$, and that product formation occurs predominantly by H abstraction; the predictions are in good agreement with earlier experimental work, where available. The reverse reactions of NCO radicals with H₂O, HNO₃, and HCl, of importance mostly in combustion, were also examined briefly.

The findings are implemented into the atmospheric model EMAC (ECHAM/MESSy Atmospheric Chemistry) to estimate the importance of each chemical loss process on a global scale. The EMAC predictions confirm that the gasphase chemical loss of HNCO is a negligible process, contributing less than 1% and leaving heterogeneous losses as the major sinks. The removal of HNCO by clouds and precipitation contributes about 10% of the total loss, while globally dry deposition is the main sink, accounting for ~ 90 %. The global simulation also shows that due to its long chemical lifetime in the free troposphere, HNCO can be efficiently transported into the UTLS by deep convection events. Dailyaverage mixing ratios of ground-level HNCO are found to regularly exceed 1 ppbv in regions dominated by biomass burning events, but rarely exceed levels above 10 ppt in other areas of the troposphere, though locally instantaneous toxic levels are expected.

1 Introduction

The existence of isocyanic acid (HNCO) in the atmosphere has been established only recently (Roberts et al., 2011; Wentzell et al., 2013) despite its molecular structure and chemical synthesis being first discovered in the 19th century (Liebig and Wöhler, 1830). HNCO can form H-bonded clusters (Zabardasti et al., 2009, 2010; Zabardasti and Solimannejad, 2007) and in pure form appreciably polymerizes to other species (Belson and Strachan, 1982) but becomes relatively stable in the gaseous phase (ppm level) under ambient temperature conditions (Roberts et al., 2010). It is thus near-exclusively present as a monomer in the gaseous phase under ambient temperature conditions (Fischer et al., 2002; Roberts et al., 2010). The background ambient mixing ratios

Published by Copernicus Publications on behalf of the European Geosciences Union.

of HNCO as determined by Young et al. (2012) using a global chemistry transport model vary in the range of a few parts per trillion by volume (pptv) over the ocean and remote Southern Hemisphere to tens of pptv over land. In urban regions, HNCO mixing ratio increases from tens of pptv to hundreds of pptv (Roberts et al., 2014; Wentzell et al., 2013). Peak levels can reach up to a few parts per billion by volume under the conditions impacted by direct emissions (Chandra and Sinha, 2016).

HNCO has been linked to adverse health effects such as cataracts, cardiovascular disease, and rheumatoid arthritis via a process called protein carbamylation (see Leslie et al., 2019; Roberts et al., 2011; Suarez-Bertoa and Astorga, 2016; SUVA, 2016; Wang et al., 2007, and references therein). To our knowledge, no past studies have been performed to provide a direct link between inhalation exposure and related adverse health effects. However, human exposure to HNCO concentrations of 1 ppbv is estimated to be potentially sufficient to start the process of protein carbamylation (Roberts et al., 2011). Unfortunately, an air quality standard for HNCO does not exist in most of the countries, whereas an occupational exposure limit has been established by law in only a few countries, including the Swedish Work Environment Authority (SWEA, 2011) and the Swiss National Accident Insurance Fund (SUVA, 2016). For example, the Swedish Work Environment Authority sets the level limit value (LLV) for HNCO at about 0.018 mg m⁻³, i.e. 10 ppbv (SWEA, 2011). The potential negative impact on health makes it important to assess the atmospheric sources and sinks of HNCO to determine its fate and lifetime.

HNCO emission into the atmosphere is driven primarily by combustion processes based on both natural and anthropogenic activities (see Leslie et al., 2019, and references therein), where the pyrolysis of nitrogen-containing biomass materials during the events of wildfires and agricultural fires leads to the emission of HNCO into the atmosphere. The presence of HNCO in cigarette smoke has been established via the pyrolysis of urea used as a cigarette additive (Baker and Bishop, 2004), oxidation of nicotine (Borduas et al., 2016a), and oxidation of formamide (Barnes et al., 2010; Borduas et al., 2015; Bunkan et al., 2015). Even the combustion of almost all sorts of common household materials, including fibre glass, rubber, wood, PVC-based carpet, and cables (Blomqvist et al., 2003), and polyurethane-based foam (Blomqvist et al., 2003; Jankowski et al., 2014), leads to HNCO emissions along with other isocyanates (Leslie et al., 2019). HNCO emissions from traffic are originating mainly from usage of recent catalytic converters in the exhaust systems of gasoline-based (Brady et al., 2014) and diesel-based (Heeb et al., 2011) vehicles. These converters are implemented to control the emission of primary pollutants such as hydrocarbons, carbon monoxide, particulate matter, and nitrogen oxides. However, these implementations have promoted (Suarez-Bertoa and Astorga, 2016) the formation and emissions of HNCO via surface-bound chain reactions at different stages of the flue gas exhaust and additionally due to emission of unreacted HNCO in the most commonly used urea-based SCR (selective catalytic reduction) system (Heeb et al., 2011). The usages of catalytic converters in modern vehicles potentially give rise to the emission of HNCO especially in urban regions with a growing density of vehicles. A few studies also reported a direct formation of HNCO in the diesel engines during fuel combustion without any aftertreatments (Heeb et al., 2011; Jathar et al., 2017). A tabular overview of past studies for HNCO emissions related to gasoline or diesel exhausts can be found in Wren et al. (2018) and Leslie et al. (2019). HNCO emissions via fossil fuel usage are not limited to on-road activity. Off-road fossil fuel activities (e.g. tar sands) also contribute to significant HNCO emissions on regional scales (Liggio et al., 2017). Finally, secondary HNCO formation in the atmosphere is also known through the oxidation of amines and amides (e.g. Borduas et al., 2016a; Parandaman et al., 2017).

The number of studies examining HNCO gas-phase chemistry is limited and mostly focused on its role in the chemistry in NO_x mitigation strategies in combustion systems. The scarce data suggest that HNCO destruction in the atmosphere by typical pathways such as reactions with oxidizing agents or by photolysis is ineffective. We give a short overview here to supplement a recent review (Leslie et al., 2019). The reaction of HNCO with the hydroxyl radical (OH), the most important daytime oxidizing agent, has only been studied experimentally at temperatures between 620 and 2500 K (Baulch et al., 2005; Mertens et al., 1992; Tsang, 1992; Tully et al., 1989; Wooldridge et al., 1996), where the extrapolated rate expressions lead to an estimated rate coefficient of 5- 12×10^{-16} cm³ molecule⁻¹ s⁻¹ at 298 K, i.e. a HNCO lifetime towards OH of over 25 years when assuming a typical OH concentration of 1×10^6 molecule cm⁻³. Early theoretical work by Sengupta and Nguyen (1997) at temperatures \geq 500 K showed that the mechanism proceeds predominantly by H abstraction, forming NCO+H₂O, with an energy barrier of $\sim 6 \,\mathrm{kcal \, mol^{-1}}$. Wooldridge et al. (1996) determined an upper limit of ≤ 0.1 for the fraction of CO₂ + NH₂ formation. To our knowledge, no experimental or theoretical data are available on HNCO reactions with other dominant atmospheric oxidants, including the nitrate radicals (NO₃), chlorine atoms (Cl), or ozone (O₃). Some data are available for H- and O-atom co-reactants of importance in combustion, as well as estimates for HCO and CN (Baulch et al., 2005; Tsang, 1992), but these are not reviewed here. There is no direct measurement for the dry deposition of HNCO. In a global chemical-transport-model-based study, the deposition velocity was considered to be similar to formic acid, yielding a HNCO lifetime of 1-3d (over the ocean) to 1-2 weeks (over vegetation) (Young et al., 2012). The UV absorption for HNCO is only reported at wavelengths < 262 nm, and photolysis is mostly reported for energies at wavelengths below 240 nm by excitation to the first singlet excited states, forming H+NCO or NH+CO (Keller-

Atmos. Chem. Phys., 20, 6671-6686, 2020

https://doi.org/10.5194/acp-20-6671-2020

Rudek et al., 2013; Okabe, 1970; Spiglanin et al., 1987; Spiglanin and Chandler, 1987; Uno et al., 1990; Vatsa and Volpp, 2001). In the troposphere photolysis occurs only at the UV absorption wavelength band > 290 nm due to filtering of shorter-wavelength radiation (Hofzumahaus et al., 2002). DrozGeorget et al. (1997) have reported the photolysis of HNCO forming $NH(a^1\Delta) + CO(X^1\Sigma^+)$ at 332.4 nm, but the HNCO absorption cross section at this wavelength would lead to a lifetime of months (Roberts et al., 2011). Therefore, HNCO loss due to photo-dissociation appears to be negligible in the lower atmosphere. HNCO has absorption bands in the infrared (Sharpe et al., 2004), but at these wavelengths the photon energy is generally too limited for photo-dissociation (Hofzumahaus et al., 2002). The main atmospheric loss processes are considered to be the transfer to the liquid phase, followed by hydrolysis, and deposition. This process depends on the varying atmospheric liquid water contents, relevant temperatures, and pH of cloud droplets. Therefore, the gas-to-liquid partitioning, in the varying atmospheric properties, i.e. water content, temperature, and pH of cloud droplets, becomes important to determine the atmospheric fate of HNCO (Leslie et al., 2019). The gas-to-liquid partitioning has been described by the Henry's law coefficient $K_{\rm H}$ (ranging from 20 to $26 \pm 2 \,\mathrm{Matm}^{-1}$) and related parameters by a handful of studies (Borduas et al., 2016b; Roberts et al., 2011; Roberts and Liu, 2019). Based on a recent study (Barth et al., 2013), the lifetime of HNCO due to heterogeneous processes is known to be of the order of a few hours (in-cloud reactions) to weeks (aerosol deposition).

The emissions and sources of HNCO have been focused on by many past studies, but there remain large uncertainties in our understanding of HNCO removal processes, especially in gas-phase chemistry. This missing information on HNCO removal processes limits global models to predict HNCO with confidence. To alleviate the dearth of direct data and therefore improve the representation of HNCO in global models, we first provide a theoretical analysis of the chemical reactions of HNCO with the dominant atmospheric oxidants: OH and NO₃ radicals, Cl atoms, and O₃ molecules, including the prediction of each rate coefficient at atmospheric conditions. In a second step, these results are included in a global numerical chemistry and climate model to assess the impact of chemical loss of HNCO in competition against hydrolysis within cloud droplets and against deposition to the Earth's surface. Additionally, the model is used to provide an estimate of the relative importance of primary and secondary HNCO sources.

2 Methodologies

2.1 Theoretical methodologies

The potential energy surfaces of the initiation reactions of all four reaction systems were characterized at the M06-2X/aug-

https://doi.org/10.5194/acp-20-6671-2020

cc-pVTZ level of theory (Dunning, 1989; Zhao and Truhlar, 2008), optimizing the geometries and rovibrational characteristics of all minima and transition states. The relative energy of the critical points was further refined at the CCSD(T) level of theory in a set of single-point energy calculations using a systematic series of basis sets, aug-cc-pVxZ (x = D, T, Q) (Dunning, 1989; Purvis and Bartlett, 1982). These energies were extrapolated to the complete basis set (CBS) limit using the aug-Schwartz6(DTQ) scheme as proposed by Martin (1996). The rate coefficients were then obtained by transition state theory (Truhlar et al., 1996) in a rigid rotor, harmonic oscillator approximation, applying a scaling factor of 0.971 to the vibrational wavenumbers (Alecu et al., 2010; Bao et al., 2017). The spin-orbit splitting of the OH radicals of 27.95 cm⁻¹ was taken into account (Huber and Herzberg, 1979). Tunnelling was incorporated using an asymmetric Eckart correction (Johnston and Heicklen, 1962).

To further complete our knowledge on some of the reactions beyond their initiation steps, the full potential energy surfaces of the HNCO + Cl and HNCO + O₃ reactants were characterized at the M06-2X/aug-cc-pVTZ or B3LYP/augcc-pVTZ level of theory (Becke, 1993; Dunning, 1989; Lee et al., 1988), combined with CCSD(T)/aug-cc-pVTZ singlepoint energy calculations. To our knowledge, these are the first characterizations of these surfaces. At atmospheric temperatures, most of the reaction channels are negligible, and a detailed kinetic analysis is not performed at this time.

The expected uncertainty of the rate predictions at room temperature is of a factor of 4, based on an estimated uncertainty on the barrier height of at least $0.5 \text{ kcal mol}^{-1}$, and on the tunnelling correction of a factor of 1.5. Though the level of theory used is robust, there are some aspects that are not treated with the highest possible precision. For example, post-CCSD(T)/CBS calculations could refine the predicted energies but are not expected to change our values by more than a few tenths of a kilocalorie per mole (kcal mol^{-1}). The calculation of the state densities could be improved for internal rotation (especially at temperatures outside the atmospheric range), for the notoriously complex rovibronic structure of the NO₃ radical (Stanton, 2007, 2009; Stanton and Okumura, 2009), or by treating the transition states (micro)variationally to better characterize the energy-specific kinetic bottleneck. Another aspect is the effect of redissociation of chemically activated adducts, which decreases the effective rate of HNCO loss. Finally, tunnelling corrections for the H-abstraction reactions could benefit from higherdimensional (curvature and corner-cutting) corrections. The tunnelling corrections are currently predicted to be smaller than a factor of 15 at room temperature due to the low and broad energy barriers, except for a factor of ~ 40 for the HNCO + NO₃ H abstraction with a somewhat higher barrier. Incorporating any of the aforementioned improvements in the theoretical predictions, however, has a high to very high computational burden with strongly diminished return, as none are expected to change the rate coefficient by a fac-

Atmos. Chem. Phys., 20, 6671-6686, 2020

tor large enough to affect the conclusions of our calculations; i.e. that the reactions are negligibly slow by many orders of magnitude compared to other HNCO loss processes (see further text). This is also illustrated in Fig. 2. We refer to Vereecken and Francisco (2012), Vereecken et al. (2015), and Papajak and Truhlar (2012) for further information on theoretical methodologies in atmospheric chemistry.

2.2 Global modelling

The ECHAM/MESSy Atmospheric Chemistry (EMAC) model is a numerical chemistry and climate simulation system that includes submodels describing tropospheric and middle-atmosphere processes and their interaction with oceans, land, and human influences (Jöckel et al., 2010). It uses the second version of the Modular Earth Submodel System (MESSy2) to link multi-institutional computer codes. The core atmospheric model is the fifth-generation European Centre Hamburg general circulation model (ECHAM5) (Roeckner et al., 2006). A hierarchal diagram of EMAC is given in Jöckel et al. (2005). Additionally, Jöckel et al. (2010) provide an update on all modelling components used. For the present study, we applied EMAC (ECHAM5 version 5.3.02, MESSy version 2.54.0) in the T63L90MA resolution, i.e. with a spherical truncation of T63 (corresponding to a quadratic Gaussian grid of approximately 1.875° by 1.875° in latitude and longitude) with 90 vertical hybrid pressure levels up to 0.01 hPa. By using this horizontal resolution, assessing the global impact is still feasible while at the same time being of a computationally reasonable cost. The 90 vertical layers used (focusing on the lower and middle atmosphere) represent tropospheric and stratospheric transport processes reasonable well (Jöckel et al., 2010) such that the tropospheric impact and the impact on the UTLS (upper troposphere/lower stratosphere) can be addressed. The applied model setup comprised the submodel MECCA (Module Efficiently Calculating the Chemistry of the Atmosphere) to calculate atmospheric chemistry using parts of the Mainz Organic Mechanism (MOM) (Sander et al., 2011). Within MOM, aromatics and terpenes were excluded to reduce the computational demand of all simulations performed; this chemistry has no relevant impact on HNCO. The mechanism was extended to include the proposed changes of this study: formamide as an additional chemical source of HNCO (Bunkan et al., 2016) and chemical mechanisms for nitromethane (Calvert, 2008; Taylor et al., 1980), methylamine, dimethylamine, and trimethylamine (Nielsen et al., 2012). The reaction rates used for the latter three are average values of the measured values reported in Nielsen et al. (2012). The product yields reported in the same source are simplified to suit a global model application. The submodel SCAV (SCAVenging submodel) was used to simulate the physical and chemical removal of trace gases and aerosol particles by clouds and precipitation (Tost et al., 2006). The aqueous-phase mechanism was extended

to include the HNCO and formamide mechanism proposed by Borduas et al. (2016b), Barnes et al. (2010), and Behar (1974). These lead to the formation to ammonia in the aqueous phase, which was before limited to the acid-base equilibrium in cloud droplets. The representation of cyanide was improved based on Buechler et al. (1976). Tables S1 and S2 in the Supplement summarize all additional changes to the chemical mechanism in gas and aqueous phases, respectively. The submodel DDEP (Dry DEPosition) is used to simulate the dry deposition of HNCO using the default scheme, where non-stomatal uptake is effectively disabled by using a large and constant resistance (Kerkweg et al., 2006a). The effective Henry's law coefficient (H^*) is used, as proposed by Borduas et al. (2016b), modified to a pH of 7. Differently from Young et al. (2012), the same H^* over the ocean is used. This approximation is reasonable since the levels of HNCO in the marine boundary layer are expected to be minor. In a global context, the major sources of HNCO and formamide are biomass burning emissions. From literature, two emission factors are available, which differ substantially: 0.53 g kg^{-1} (Koss et al., 2018) versus 0.2 g kg^{-1} (Kumar et al., 2018). Thus two simulations are performed to quantify the uncertainty due to those emission factors. The MESSy submodel BIOBURN is used to calculate biomass burning fluxes based on the selected emission factor and Global Fire Assimilation System (GFAS) data. GFAS data are calculated based on fire radiative power observations from the Moderate Resolution Imaging Spectroradiometer (MODIS) satellite instruments, which are used to calculate the dry-matter combustion rates (Kaiser et al., 2012). The biomass burning emission fluxes are then obtained by combining these dry-matter combustion rates with the defined biomass burning emission factors per unit of dry matter burned. The MESSy submodel OFFEMIS (OFFline EMISsions) then calculates the resulting concentration changes for each tracer due to the biomass burning emissions (Kerkweg et al., 2006b). Anthropogenic HNCO emissions from diesel cars are scaled to ammonia EDGAR (Crippa et al., 2016) road emissions by 15 % (Heeb et al., 2011). Other known sources of HNCO (e.g. cigarette smoke) were not taken into account due to the resolution of the spatial grid used. The model was run for 2 years (2010-2011) in which the first year was used as spin-up and 2011 for analysis. In 2010, the biomass burning emissions were particularly high (Kaiser et al., 2012), providing higher background HNCO concentrations during spin-up and improving the representation of HNCO, which allows for a more representative comparison in 2011.

3 Loss processes by chemical oxidants

3.1 HNCO + OH

The reaction of HNCO with OH can proceed by four distinct pathways: H abstraction or OH addition on the

Atmos. Chem. Phys., 20, 6671-6686, 2020

carbon, nitrogen, or oxygen atom of HNCO; a potential energy surface is shown in Fig. 1. Formation of the HN=C'OOH and HN(OH)C'=O adducts through OH addition on the oxygen or nitrogen atom is highly endothermic by 20 kcal mol^{-1} or more, and it is not competitive at any temperature. The two remaining pathways are exothermic, with HN°C(=O)OH being the most stable nascent product, 19.8 kcal mol⁻¹ below the reactants, followed by $H_2O +$ N=C=0, at 7.5 kcal mol⁻¹ exoergicity. Despite the higher energy of the products, we predict this last reaction to have a lower barrier, 6.0 kcal mol⁻¹, compared to the addition process, $8.7 \text{ kcal mol}^{-1}$, in agreement with the theoretical predictions of Sengupta and Nguyen (1997). Furthermore, the H-abstraction process allows for faster tunnelling, making this process the fastest reaction channel, while addition contributes less than 0.5 % of product formation at temperatures below 400 K. From these data, we derive the following rate coefficient expressions (see also Fig. 2):

$$k_{\rm OH}(298\,{\rm K}) = 7.03 \times 10^{-16}\,{\rm cm}^3\,{\rm molecule}^{-1}\,{\rm s}^{-1},$$

$$k_{\rm OH}(200 - 450\,{\rm K}) = 3.27 \times 10^{-34}T^{7.01}$$

$$\exp(685\,{\rm K}/T)\,{\rm cm}^3\,{\rm molecule}^{-1}\,{\rm s}^{-1},$$

$$k_{\rm OH}(300 - 3000\,{\rm K}) = 1.79 \times 10^{-23}T^{3.48}$$

$$\exp(-733\,{\rm K}/T)\,{\rm cm}^3\,{\rm molecule}^{-1}\,{\rm s}^{-1}.$$

Our predictions are in very good agreement between 624 and 875 K, when compared with experimental data from Tully et al. (1989), which served as the basis for the recommendation of Tsang (1992); our predictions reproduce the rate coefficients within a factor of 1.7, comparable to the experimental uncertainty of a factor of 1.5 (see Fig. 2). Likewise, our predictions agree within a factor of 1.7 with the experimental determination by Wooldridge et al. (1996) over the entire 620-1860 K temperature range. Our predictions overshoot the upper limit estimated by Mertens et al. (1992) by a factor of up to 4 at the upper end of the temperature range (2120 to 2500 K). At these elevated temperatures, it is expected that our theoretical kinetic calculations are less accurate since anharmonicity, internal rotation, and possibly pressure effects are not fully accounted for. At this time, we choose not to invest the computational cost to improve the predictions at these temperatures. The predicted rate at room temperature is within a factor of 2 of the extrapolation of the recommended expression derived by Tsang (1992), $k(298 \text{ K}) \approx$ $1.24 \times 10^{-15} \text{ cm}^3 \text{ molecule}^{-1} \text{ s}^{-1}$ and very close to the extrapolation of the expression by Wooldridge et al. (1996), which is 7.2×10^{-16} cm³ molecule⁻¹ s⁻¹. The good agreement of our rate coefficient with the experimental data extrapolated to room temperature is mainly due to the curvature predicted in the temperature dependence (see Fig. 2), as our calculations have a slightly steeper temperature dependence than the experiments in the high-temperature range. Though negligible at low temperature, we find that OH addition on the C atom of HNCO accounts for 7 % to 8 % of the reaction

https://doi.org/10.5194/acp-20-6671-2020

rate between 2000 and 3000 K, with other non-H-abstraction channels remaining negligible (< 0.1%). The addition channel is the likely origin of $CO_2 + NH_2$ products (Sengupta and Nguyen, 1997), for which Wooldridge et al. (1996) experimentally determined an upper limit of ≤ 0.1 over the temperature range 1250–1860 K, corroborating our predictions to its low contribution.

Typical concentrations of the OH radical during daytime are measured at ~ 10^6 molecule cm⁻³ (Stone et al., 2012), leading to a pseudo-first order rate coefficient for HNCO loss by OH radicals of $k(298 \text{ K}) = 7 \times 10^{-10} \text{ s}^{-1}$, i.e. suggesting an atmospheric chemical lifetime of decades to several centuries, depending on local temperature and OH concentration, negligible compared to other loss processes like scavenging. Even in extremely dry conditions, where aqueous uptake is slow, heterogeneous loss processes will dominate, or alternatively atmospheric mixing processes will transport HNCO to more humid environments where it will hydrolyze.

3.2 HNCO+Cl

From the potential energy surface (PES) shown in Fig. 1, we see that the reaction between HNCO and the Cl atom can occur by abstraction of the H atom from HNCO or by addition of the Cl atom on the C, N, or O atoms. Contrary to the OH reaction, all entrance reactions are endothermic, with formation of the HN[•]C(Cl)=O alkoxy radical nearly energy neutral (see Fig. 1). Formation of this latter product, proceeding by the addition of a Cl atom to the carbon atom of HNCO, also has the lowest energy barrier, which is $7.3 \text{ kcal mol}^{-1}$ above the reactants. The hydrogen abstraction, forming HCl and •NCO, requires passing a higher barrier of 11.2 kcal mol⁻¹, whereas additions on the N and O atoms have very high barriers exceeding 34 kcal mol⁻¹. The product energy difference between addition and H abstraction is much smaller compared to the HNCO + OH reaction. Despite this reduced reaction energy, the addition barrier remains 4 kcal mol^{-1} below the H-abstraction barrier, making the HNCO + Cl reaction the only reaction studied here where H abstraction is not dominant. For the HNCO + Cl reaction, we then obtain the following rate coefficients (see also Fig. 3):

$$k_{\text{Cl}}(298 \text{ K}) = 3.19 \times 10^{-17} \text{ cm}^3 \text{ molecule}^{-1} \text{ s}^{-1},$$

 $k_{\text{Cl}}(200 - 450 \text{ K}) = 1.11 \times 10^{-17} T^{1.97}$
 $\exp(-3031 \text{ K}/T) \text{ cm}^3 \text{ molecule}^{-1} \text{ s}^{-1}.$

We find that the overall rate coefficient of the HNCO + Cl reaction is almost 1 order of magnitude below that for the OH radical. The HN[•]C(Cl)=O radical formed, however, has a weak C–Cl bond requiring only 5.4 kcal mol⁻¹ to redissociate. The rate coefficient of $8 \times 10^8 \text{ s}^{-1}$ for dissociation at room temperature $(k(T) = 8.3 \times 10^{12} \exp(-2760/T) \text{ s}^{-1})$ is over an order of magnitude faster than O₂ addition under atmospheric conditions, assuming the latter is equally fast as for H₂C[•]CH=O vinoxy radicals, i.e. $k(298 \text{ K}, 0.2 \text{ atm } O_2) \leq$

Atmos. Chem. Phys., 20, 6671-6686, 2020

50

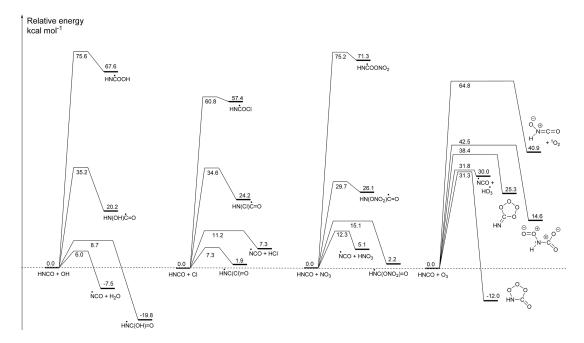


Figure 1. Potential energy surfaces for the initiation reactions of HNCO with OH radicals, Cl atoms, NO_3 radicals, and ozone, showing CCSD(T)/CBS(DTQ) energies (kcal mol⁻¹) based on M06-2X/aug-cc-pVTZ geometries. The pre-reactive complexes are omitted as they do not influence the kinetics; similarly, the subsequent reactions of the products are not shown. The Supplement has additional energetic and rovibrational data, more complete potential energy surfaces for some of the reactions, and three-dimensional representations of the molecular structures with bond lengths and angles.

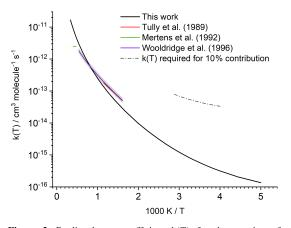


Figure 2. Predicted rate coefficient k(T) for the reaction of HNCO + OH compared against experimental data. The shaded area indicates the experimental uncertainty reported by Wooldridge et al. (1996). The dashed line estimates the 298 K rate coefficient that would be needed to remove 10% of the atmospheric HNCO by reaction with OH (see text).

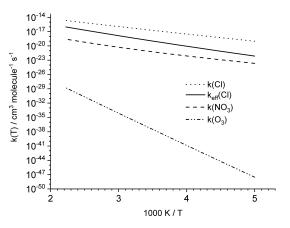


Figure 3. Total rate coefficient predictions for the reaction of HNCO with NO₃, Cl, and O₃. The addition of Cl atoms on HNCO leads to the formation of a very short-lived adduct, which rapidly redissociates to the reactants; the effective rate coefficient for HNCO loss by Cl atoms, k_{eff} (Cl), is thus equal to the H-abstraction rate forming HCl + NCO (see text).

Atmos. Chem. Phys., 20, 6671–6686, 2020

https://doi.org/10.5194/acp-20-6671-2020

51

 10^7 s^{-1} (IUPAC Subcommittee on Atmospheric Chemical Kinetic Data Evaluation, 2017). This makes redissociation to the reactants the most likely fate of the HN•C(Cl)=O adduct. Addition is thus an ineffective channel for HNCO removal, and the effective reaction with Cl atoms is dominated by the H-abstraction reaction, forming HCl + •NCO, with the following rate coefficient (see also Fig. 3):

$$k_{\text{Cl,eff}}(298 \text{ K}) = 2.23 \times 10^{-19} \text{ cm}^3 \text{ molecule}^{-1} \text{ s}^{-1},$$

 $k_{\text{Cl,eff}}(200 - 450 \text{ K}) = 1.01 \times 10^{-24} T^{4.40}$
 $\exp(-3799 \text{ K}/T) \text{ cm}^3 \text{ molecule}^{-1} \text{ s}^{-1}.$

Globally, Cl atoms have a lower concentration, about 5×10^3 atom cm⁻³, compared to OH radicals (Finlayson-Pitts and Pitts, 1999). Under such conditions, lifetimes estimated for HNCO towards Cl atoms are about 3×10^7 years, which is much longer than towards the OH radial. Therefore, HNCO loss by Cl radicals is negligible.

The supporting information provides information on the extended potential energy surface of the HNCO+Cl reaction, with information on nine intermediates, 19 transition states, and 16 products.

3.3 HNCO + NO₃

The reaction of NO3 with HNCO shows the same four radical mechanisms found for OH and Cl, i.e. H abstraction and addition on the three heavy atoms. As for Cl atoms, none of the reactions are exothermic, and the energy difference between the two most stable products is reduced to 3 kcal mol^{-1} , indicating that NO₃ addition is even less favourable than Cl addition. Formation of HNO₃ + •NCO is more favourable than HCl + NCO formation by about 2 kcal mol⁻¹. The barrier for H abstraction, however, is larger compared to abstraction by both OH and Cl and exceeds 12 kcal mol^{-1} . The most favourable addition process, forming HN[•]C(=O)NO₃, has a barrier of 15.1 kcal mol⁻¹, but it contributes less than 0.01 % to the reaction rate at room temperature. The overall reaction thus proceeds nearly exclusively by H abstraction forming HNO₃ + 'NCO for which we derived the following rate coefficients (see also Fig. 3):

 $k_{\text{NO}_3}(298 \text{ K}) = 1.11 \times 10^{-21} \text{ cm}^3 \text{ molecule}^{-1} \text{ s}^{-1},$ $k_{\text{NO}_3}(200 - 450 \text{ K}) = 8.87 \times 10^{-42} T^{9.06}$ $\exp(-1585 \text{ K}/T) \text{ cm}^3 \text{ molecule}^{-1} \text{ s}^{-1}.$

While this rate coefficient is almost 5 orders of magnitude below that of the OH radical, the nitrate radical is known to be present in higher concentrations during night-time, reaching concentrations as high as 10^9 molecule cm⁻³ (Finlayson-Pitts and Pitts, 1999). The effective rate of the NO₃ reaction at night-time is similar to the reaction with OH at daytime. The NO₃ radical is thus likewise considered to be ineffective for atmospheric removal of HNCO, compared to heterogeneous loss processes.

https://doi.org/10.5194/acp-20-6671-2020

3.4 HNCO + O_3

The chemistry of ozone with organic compounds is drastically different from radicals, where O₃ typically reacts by cycloaddition on double bonds in unsaturated compounds. For HNCO, cycloaddition pathways have been characterized for both double bonds (HN=C=O). Only cycloaddition on the N=C bond leads to an exothermic reaction, with the oxo-ozonide product being 12 kcal mol⁻¹ more stable than the reactants (see Fig. 1). In addition to the traditional cycloaddition channels, three further channels were found, corresponding to H abstraction, forming HO₃ + NCO; oxygen transfer to the N atom, forming ON(H)CO + ¹O₂; and addition on the C and N atoms, forming HN(OO)C(O)O. The HO₃ product radical is known to be only weakly bonded by 2.94 kcal mol⁻¹, falling apart to OH + O₂ (Bartlett et al., 2019; Le Picard et al., 2010; Varandas, 2014).

The cyclo-addition channels on the hetero-atom double bonds have high-energy barriers, exceeding 30 kcal mol^{-1} , significantly larger than typical barriers for C=C bonds with aliphatic substitutions. Surprisingly, this allows H abstraction to become competitive to cycloaddition, with a comparable barrier of 32 kcal mol^{-1} . For the overall reaction, we obtain the following rate coefficients (see also Fig. 3):

$$k_{O_3}(298 \text{ K}) = 2.95 \times 10^{-37} \text{ cm}^3 \text{ molecule}^{-1} \text{ s}^{-1},$$

$$k_{O_3}(200 - 450 \text{ K}) = 3.72 \times 10^{-23} T^{2.96}$$

$$\exp(-14700 \text{ K}/T) \text{ cm}^3 \text{ molecule}^{-1} \text{ s}^{-1}.$$

At room temperature, H abstraction contributes 80% to the total reaction and cycloaddition on the N=C bond the remaining 20%. All other channels are negligible. The rate coefficient is exceedingly low, $\sim 10^{-37}$ cm³ molecule⁻¹ s⁻¹, such that even in areas with very high ozone concentrations of 100 ppbv the loss by ozonolysis is expected to be negligible.

The Supplement provides information on the extended potential energy surface of the HNCO + O_3 reaction, with information on 10 intermediates, 30 transition states, and 15 products. The lowest-energy unimolecular product channel leads to formation of CO_2 + HNOO by breaking of the cyclic primary ozonide (see Fig. 1) following the traditional Criegee mechanism (Criegee, 1975).

4 H-abstraction reactions by NCO radicals

The radical reactions characterized above proceed by H abstraction, forming the NCO radical with an H₂O, HNO₃, or HCl co-product. Likewise, the ozonolysis reaction proceeds for a large part by H abstraction, forming NCO with a HO₃ co-product that readily dissociates to $OH + O_2$. Though NCO radical formation through these reactions is found to be negligibly slow in atmospheric conditions, this radical remains of interest in other environments. Examples include combustion chemistry, where it can be formed di-

Atmos. Chem. Phys., 20, 6671-6686, 2020

rectly from nitrogen-containing fuels and where it is a critical radical intermediate in, for example, the RAPRENOx (RAPid REmoval of nitrogen oxides) NO_x mitigation strategy which employs HNCO introduced in the combustion mixture through (HOCN)3 (cyanuric acid) injection (Fenimore, 1971; Gardiner, 2000). The NCO radical has also been observed in space (Marcelino et al., 2018). There is extensive experimental and theoretical information on the reactions of NCO radicals, e.g. tabulated in Tsang (1992), Baulch et al. (2005), and other works. To our knowledge, the rate coefficients of the reactions of NCO radicals with H2O, HNO3, and HCl have not been determined before, but Tsang (1992) has estimated a rate coefficient $k(NCO + H_2O) =$ $3.9 \times 10^{-19} T^{2.1} \exp(-3046 \text{ K}/T) \text{ cm}^3 \text{ molecule}^{-1} \text{ s}^{-1} \text{ based}$ on the equilibrium constant and rate coefficient of the HNCO+OH reaction. Since the H-N bond in HNCO is quite strong, with a bond energy of $\sim 110 \,\text{kcal mol}^{-1}$ (Ruscic, 2014; Ruscic and Bross, 2019), it is expected that NCO can readily abstract a hydrogen atom from most hydrogenbearing species to produce HNCO, and that H abstraction is the main reaction channel. Hence, despite that our potential energy surfaces do not include an exhaustive search of all possible reaction channels in the NCO radical chemistry, we expect that the single-channel H-abstraction rate predictions for NCO from H₂O, HNO₃, and HCl are sufficiently dominant that these rates are fair estimates of the total rate coefficients including all possible channels for each of these reactions.

The energy barriers for the NCO radical reactions with H_2O , HNO_3 , and HCl, being 14, 7, and 4 kcal mol^{-1} , respectively (see Fig. 1), follow the bond strength trend in these reactants, with $D_0(H-OH) = 118 \text{ kcal mol}^{-1}$, $D_0(H-NO_3) = 104 \text{ kcal mol}^{-1}$, and $D_0(H-Cl) = 103 \text{ kcal mol}^{-1}$ (Luo, 2007; Ruscic et al., 2002). Figure 1 also shows that the NCO + H_2O reaction is endothermic by 8 kcal mol^{-1} , while the HNO₃ and HCl paths are exothermic by -5 and -7 kcal mol^{-1} , respectively. The predicted rate coefficients are then the following:

$$\begin{split} k_{\rm NCO+H_2O}(300\,{\rm K}) &= 1.36\times10^{-21}\,{\rm cm}^3\,{\rm molecule}^{-1}\,{\rm s}^{-1},\\ k_{\rm NCO+HNO_3}(300\,{\rm K}) &= 3.37\times10^{-17}\,{\rm cm}^3\,{\rm molecule}^{-1}\,{\rm s}^{-1},\\ k_{\rm NCO+HC1}(300\,{\rm K}) &= 1.39\times10^{-14}\,{\rm cm}^3\,{\rm molecule}^{-1}\,{\rm s}^{-1},\\ k_{\rm NCO+H_2O}(300-3000\,{\rm K}) &= 4.59\times10^{-24}T^{3.63}\\ &\qquad \exp(-4530\,{\rm K}/T)\,{\rm cm}^3\,{\rm molecule}^{-1}\,{\rm s}^{-1}, \end{split}$$

 $k_{\text{NCO+HNO}_3}(300 - 3000 \,\text{K}) = 7.18 \times 10^{-26} T^{4.21}$

 $\exp(-1273 \,\text{K}/T) \,\text{cm}^3 \,\text{molecule}^{-1} \,\text{s}^{-1},$

 $k_{\text{NCO+HCI}}(300 - 3000 \text{ K}) = 3.73 \times 10^{-20} T^{2.63}$ exp(-662 K/T) cm³ molecule⁻¹ s⁻¹.

The indirect estimate of Tsang (1992) compares well to our prediction for $NCO + H_2O$, reproducing our values within a factor of 15 at 1000 K and a factor of 3 at 2000 K, i.e. within

Atmos. Chem. Phys., 20, 6671-6686, 2020

the stated uncertainties. An analysis of the impact of the NCO reactions in combustion or non-terrestrial environments is well outside the scope of this paper, and reactions with other co-reactants not discussed in this paper are likely to be of higher importance, e.g. H abstraction from organic compounds or recombination with other radicals. In atmospheric conditions, the fate of the NCO radical is likely recombination with an O2 molecule, with a rate coefficient of $k(298 \text{ K}) = 1.3 \times 10^{-12} \text{ cm}^3 \text{ molecule}^{-1} \text{ s}^{-1}$ (Manion et al., 2020; Schacke et al., 1974), leaving H₂O, HNO₃, and HCl as negligible co-reactants. Hence, the NCO radical will not affect the atmospheric fate of any of these compounds to any extent. Subsequent chemistry of the 'OONCO radical is assumed to be conversion to an 'ONCO alkoxy radical through reactions with NO, HO2, or RO2, followed by dissociation to NO + CO.

5 Global impact

Global atmospheric simulations allow us to gain insights into the significance of the chemical loss processes of HNCO and its distribution. Table 1 shows the corresponding HNCO budget for both performed simulations. The full kinetic model including our theoretically predicted gas-phase chemical reactions of HNCO is detailed in Tables S1 and S2 of the Supplement. Figure 4 shows the mean seasonal surface mixing ratio of HNCO using the biomass burning emission factors by Koss et al. (2018). It can be observed that high levels persist in each season. In general, high HNCO levels occur in regions associated with frequent biomass burning activities. Regions with no biomass burning activities have low HNCO concentrations, mainly caused by free tropospheric entrainment from regions with higher concentrations. The global vertical profile of HNCO is well illustrated by that for January as given in Fig. 5, showing that the free troposphere contains about 81 % of the total HNCO mass. The gas-phase production via formamide differs greatly depending on the biomass burning emissions used. In the case of Kumar et al. (2018), significantly more formamide is emitted, leading to a higher production of HNCO in the gas phase. The hydrolysis of HNCO produces $\sim 120 \, \text{Tg yr}^{-1}$ of ammonia and thus contributing little to the global ammonia budget. Our estimate is a factor of 5-6 lower than the upper limit estimated by Leslie et al. (2019).

The model predictions for local OH radical concentrations range from 1.15×10^0 to 1.56×10^7 molecule cm⁻³, with a weighted atmospheric global average of 1.14×10^6 molecule cm⁻³; in the air parcel where the highest OH concentration is found this leads to a HNCO lifetime towards OH of more than 500 years when accounting for the temperature-dependent rate coefficient (~ 276 K). In the planetary boundary layer, the highest OH concentration predicted is 7.6×10^6 molecule cm⁻³ at a temperature of 297.8 K, leading to a HNCO lifetime to OH of

https://doi.org/10.5194/acp-20-6671-2020

6679

Table 1. Yearly global HNCO budget in 2011 for both biomass burning emission datasets by Kumar et al. (2018) and Koss et al. (2018). Additionally, the HNCO budget from Young et al. (2012) is given for comparison.

	Simulations in this stud	Comparable literature	
	Koss et al. (2018)	Kumar et al. (2018)	Young et al. (2012)
Emissions (Gg yr ⁻¹)			
Biomass burning (HNCO)	2160	815	661
Anthropogenic (HNCO)	177	177	828
Gas-phase production (Ggy	vr ⁻¹)		
$NH_2CHO + OH$	482 ^a	2370 ^b	_
Gas-phase loss (Gg yr ⁻¹)			
HNCO + OH	4.0	5.4	~ 6.0
$HNCO + O_3$	1.9×10^{-16}	2.4×10^{-16}	-
$HNCO + NO_3$	1.1×10^{-4}	1.4×10^{-4}	-
HNCO + Cl	$1.0 imes 10^{-7}$	1.4×10^{-7}	-
Heterogeneous losses (Gg y	r^{-1})		
Dry deposition	250	2890	~ 1420
Over land	1170	1090	-
Over ocean	1340	1810	-
Scavenging	275	377	-
Wet deposition	0.13	0.16	~ 67
Yearly-mean burden (Gg)	201	272	~ 150
Atmospheric lifetime (d)	26	30	37

 a of which 51 Gg yr $^{-1}$ is NH2CHO biomass burning emissions (Koss et al., 2018) b of which 2340 Gg yr $^{-1}$ is NH2CHO biomass burning emissions (Kumar et al., 2018)

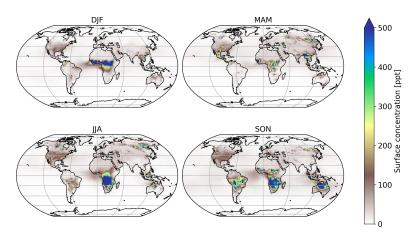


Figure 4. Mean seasonal surface concentration of HNCO using Koss et al. (2018) biomass burning emission factors.

 ~ 6 years in that air parcel. The calculated average OH concentration of 1.2×10^6 molecule cm⁻³ in the boundary layer leads to lifetimes towards OH of about 40 years near the surface. For O3, Cl, and NO3 - with maximum oxidant concentrations of 1.0×10^{13} , 7.8×10^5 , $1.5 \times$ 10^9 molecule cm⁻³ and atmospheric average concentrations of 1.0×10^{12} , 2.0×10^3 , and 1.1×10^7 molecule cm⁻³, respectively - even longer temperature-dependent lifetimes are found, exceeding 5000 years even in the air parcels with the most favourable co-reactant concentration and temperature.

https://doi.org/10.5194/acp-20-6671-2020

Species HCN **HNCO** 35 Month lanuarv 30 November Stratosphere Troposphere 10 5 0 + 0 50 100 150 200 Concentration [ppt]

Figure 5. Mean vertical profiles of HCN (black) and HNCO (red) for January (solid lines) and November (dashed-dotted lines) over South East Asia. Biomass burning emission factors are based on Koss et al. (2018).

The relative contributions of the different co-reactants varies locally and temporally, and shorter lifetimes might occur locally when co-reactant concentration and temperature are at their most favourable, but it is clear that gas-phase chemical losses of HNCO are small. Only the reaction of HNCO with OH leads to some destruction of HNCO, while the other chemical sinks (O₃, NO₃, and Cl) are negligible. When compared to the major loss processes, however, all these loss processes are negligible on a global scale (see Table 1). Young et al. (2012) have a somewhat higher chemical loss via OH compared to our result, which is due to the higher rate constant used. Figure 2 shows the rate coefficient that would be required to allow for the gas-phase loss of HNCO by reaction with OH radicals to contribute 10 % of the total atmospheric sink, which is well outside the expected uncertainty of the theoretical kinetic rate predictions. It can therefore be robustly concluded that the gas-phase chemical sinks predicted and assessed in this study (OH, Cl, NO3, O3) are insignificant

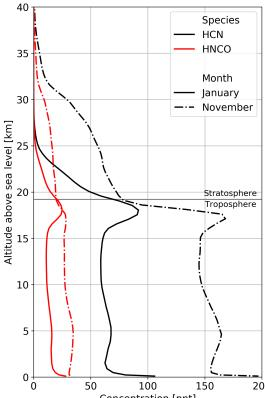
Atmos. Chem. Phys., 20, 6671-6686, 2020

when compared to heterogeneous loss processes, confirming earlier assumptions. This is independent of the high uncertainty in the available biomass burning emission factors or missing road emission datasets.

As seen in Table 1 the major sinks are dry deposition and scavenging (heterogeneous losses), where the former contributes between 2520 and $2890 \,\mathrm{Gg \, yr^{-1}}$ and the latter from 274 to 377 Gg yr^{-1} , when using the emission factors by Koss et al. (2018) and Kumar et al. (2018), respectively. The results in this study are in a similar range as the modelling study by Young et al. (2012). These authors had lower total HNCO emissions and did not include formamide as a secondary source of HNCO. The lower total HNCO emissions could be explained by a different year simulated in that study and different biomass burning emission model approaches used. Young et al. (2012) also scaled their HNCO emissions to the HCN emissions by a factor of 0.3, whereas in this study actual measured emission factors are used. In our study, formamide contributes between 17% and 70% of the total HNCO emissions when using the biomass burning emission factors by Koss et al. (2018) and Kumar et al. (2018) respectively. Young et al. (2012) find a higher HNCO lifetime due to generally lower total heterogeneous loss terms (dry and wet deposition). The total dry deposition varies slightly depending on the biomass burning emission factor used (see Table 1). In both scenarios, most HNCO is deposited over the ocean. For biomass burning emission factors from Koss et al. (2018), this contribution 53 %, is significantly lower when compared to the simulation using emission factors from Kumar et al. (2018), where about 62 % of the total HNCO deposition is deposited over the ocean. The larger fraction of computed HNCO deposition over the ocean is a consequence of the much larger secondary HNCO production from formamide far from its source regions (continents). Young et al. (2012) found that the importance of both heterogeneous loss processes depends on the cloud pH. In the SCAV submodel, as used in this work, cloud droplet pH is calculated online and includes an explicit hydrolysis scheme for HNCO, whereas Young et al. (2012) used a simplified approach. The relative importance of dry deposition is higher in the simulation in which Young et al. (2012) calculated pH online, when compared to the findings in this study.

The atmospheric lifetime of HNCO is dominated by its heterogeneous loss processes, leading to an atmospheric lifetime of multiple weeks when accounting for all HNCO losses (chemical and heterogeneous), as opposed to a gas-phase lifetime in the free troposphere of about 50 years when calculated solely based on the chemical losses towards the four chemical oxidants described in this study. This long gasphase lifetime and the fact that mainly surface sources are relevant indicate that atmospheric HNCO distribution is significantly affected by transport processes. Our simulations even show that HNCO is transported from the surface into the UTLS and that about 10% of the total atmospheric HNCO mass is located in the stratosphere (see Fig. 5), with mod-

https://doi.org/10.5194/acp-20-6671-2020



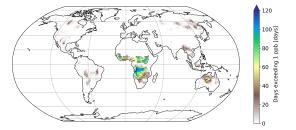


Figure 6. Number of days exceeding 1 ppb of HNCO at the surface. Biomass burning emission factors are based on Koss et al. (2018).

elled concentrations of HNCO in the lower stratosphere of typically tens of parts per trillion by volume but reaching up to hundreds of parts per trillion by volume in tropical regions. In the chemical model, photolysis in the stratosphere was not taken into account. Thus, OH is the only significant stratospheric sink included, resulting in a stratospheric lifetime of more than 330 years. During the monsoon period, the total stratospheric HNCO mass increases from 15 Gg before to 20 Gg at the end of the monsoon season. Pumphrey et al. (2018) demonstrated that in 2015 and 2016, elevated levels of stratospheric hydrogen cyanide (HCN) can be linked to biomass burning emissions from Indonesian fires. Figure 5 shows the vertical profiles of HCN and HNCO over South East Asia well before (January) and after (November) the Indian monsoon. It becomes evident that, similar to HNCO in our simulations, tropospheric and stratospheric concentrations of HCN increase during the Indian monsoon period. In the performed simulations, the ratio between stratospheric HCN and HNCO is very similar throughout the year, indicating that HCN and HNCO are similarly affected by transport processes within this period. The combination of strong biomass burning events and strong vertical transport during the monsoon period leads to high HNCO concentrations in the UTLS, indicating that pollutants from biomass burning events could potentially influence stratospheric chemistry.

Figure 6 shows the number of days exceeding a daily mean HNCO concentration of 1 ppbv. Mainly regions impacted by biomass burning events have frequent concentrations above this threshold. When using 10 ppbv as a limit for toxic concentrations of HNCO, as proposed by the Swedish Work Environment Authority (SWEA, 2011), only a few days can be observed in which this limit is exceeded. The maximum number of days exceeding 10 ppbv is 10 d over Africa, compared to 120 d above 1 ppbv. It is important to take into account that this analysis is limited by the computational output available in this study, which has only daily averages. Therefore, it is expected that areas which frequently exceed daily averages of 1 ppbv are potentially areas in which peak HNCO can be observed above 10 ppbv throughout the day.

No correlation exists between the number of days exceeding 1 or 10 ppbv and road traffic emissions. This becomes evident since typical areas of high road traffic activities (i.e. USA and Europe) do not exceed daily averages of 1 ppbv (see Fig. 6). Road traffic activities occur on a smaller spatial scale than biomass burning events. The EMAC model used is not capable of representing, for example, inner-city road traffic activities, due to the spatial resolution of the model used (1.875° by 1.875° in latitude and longitude). Therefore, we are not capable of drawing any conclusion if 10 ppbv is exceeded regionally in densely populated areas, impacted by high traffic emissions.

6 Conclusions

The isocyanic acid molecule, HNCO, is found to be chemically unreactive towards the dominant atmospheric gasphase oxidants, i.e. OH and NO3 radicals, Cl atoms, and O3 molecules. The reactions all remove HNCO predominantly by H abstraction and have low rates of reactions with $k(298 \text{ K}) \le 7 \times 10^{-16} \text{ cm}^3 \text{ molecule}^{-1} \text{ s}^{-1}$, leading to chemical gas-phase lifetimes of decades to centuries. Yearly loss of HNCO towards these reactants is only $\sim 5 \,\mathrm{Gg\,yr}^{-1}$ out of $\sim 3000 \,\text{Gg}\,\text{yr}^{-1}$ total losses. Removal of HNCO by clouds and precipitation ("scavenging"), with hydrolysis to ammonia, is also implemented in the global model and was found to contribute significantly more, $\sim 300 \,\mathrm{Gg}\,\mathrm{yr}^{-1}$, than the gas-phase loss processes. Still, these combined processes are overwhelmed by the loss of HNCO by dry deposition, which is removing $\sim 2700\,{\rm Gg\,yr^{-1}}.$ These conclusions are robust against modifications of the emission scenarios, where two distinct sets of emission factors were used, incorporating HNCO formation from biomass burning, as well as anthropogenic sources such as formamide oxidation and road traffic. The inefficiency of gas-phase chemical loss processes confirms earlier assumptions; inclusion of the gas-phase chemical loss processes in kinetic models appears superfluous except in specific experimental conditions with very high co-reactant concentrations. The long gas-phase chemical lifetime (multiple decades to centuries) allows HNCO to be transported efficiently into the upper troposphere lower stratosphere (UTLS) demonstrating that surface emissions may impact the upper troposphere. Further research is necessary to identify the importance of strong biomass burning events coupled to strong vertical transport processes (i.e. monsoon systems) on the chemical composition of the UTLS.

On a global scale, the daily-average concentrations of HNCO rarely exceed 10 ppbv, which is the threshold assumed here for toxicity; the exceedances are mainly located in regions with strong biomass burning emissions. Average daily concentrations of the order of 1 ppbv are encountered more frequently, with about one-third of the year exceeding this limit. This suggests that local concentrations might peak to much higher values, e.g. in urban environments where road traffic emissions are highest, or in the downwind plume of

https://doi.org/10.5194/acp-20-6671-2020

biomass burning events, and could impact regional air quality. Such regional effects were not studied in the current work, as the resolution of the global model used here is not sufficiently fine grained.

Though not important for the atmosphere, we briefly examined the reactions of the NCO radical formed in the chemical reactions studied. The rate coefficients of the Habstraction reactions with H₂O, HNO₃, and HCl suggest that these reactions might contribute in high-temperature environments, such as combustion processes.

Data availability. The simulation results are archived at the Jülich Supercomputing Centre (JSC) and are available on request from Domenico Taraborrelli (d.taraborrelli@fz-juelich.de).

Supplement. The supplement related to this article contains extended information on the chemical model and the quantum chemical characterizations (geometric, energetic, and entropic data). The supplement related to this article is available online at: https://doi.org/10.5194/acp-20-6671-2020-supplement.

Author contributions. The quantum chemical calculations were performed by HMTN, GHTV, and TVP, while LV performed the theoretical kinetic calculations. UJ, SR, and DT collected the literature data on HNCO sources and sinks and implemented these in the kinetic model; the model runs were performed by SR and DT. All authors contributed significantly to the writing of the article.

Competing interests. The authors declare that they have no conflict of interest.

Acknowledgements. Hue M. T. Nguyen, Giang H. T. Vu, and Tien V. Pham thank the National Foundation for Science and Technology Development (Nafosted), Vietnam, for sponsoring this work under project number 104.06-2015.85. Simon Rosanka and Domenico Taraborrelli gratefully acknowledge the Earth System Modelling Project (ESM) for funding this work by providing computing time on the ESM partition of the supercomputer JUWELS at the Jülich Supercomputing Centre (Forschungszentrum Jülich, 2019).

Financial support. This research has been supported by the National Foundation for Science and Technology Development (Nafosted), Vietnam (grant no. 104.06-2015.85).

The article processing charges for this open-access publication were covered by a Research Centre of the Helmholtz Association. *Review statement.* This paper was edited by James Roberts and reviewed by two anonymous referees.

References

- Alecu, I. M., Zheng, J., Zhao, Y., and Truhlar, D. G.: Computational Thermochemistry: Scale Factor Databases and Scale Factors for Vibrational Frequencies Obtained from Electronic Model Chemistries, J. Chem. Theory Comput., 6, 2872–2887, https://doi.org/10.1021/ct100326h, 2010.
- Baker, R. R. and Bishop, L. J.: The pyrolysis of tobacco ingredients, J. Anal. Appl. Pyrolysis, 71, 223–311, https://doi.org/10.1016/S0165-2370(03)00090-1, 2004.
- Bao, J. L., Zheng, J., Alecu, I. M., Lynch, B. J., Zhao, Y., and Truhlar, D. G.: Database of Frequency Scale Factors for Electronic Model Chemistries (Version 3 Beta 2), available at: http://comp. chem.umn.edu/freqscale/index.html (last access: 29 May 2020), 2017.
- Barnes, I., Solignac, G., Mellouki, A., and Becker, K. H.: Aspects of the Atmospheric Chemistry of Amides, Chemphyschem, 11, 3844–3857, https://doi.org/10.1002/cphc.201000374, 2010.
- Barth, M. C., Cochran, A. K., Fiddler, M. N., Roberts, J. M., and Billign, S.: Numerical modeling of cloud chemistry effects on isocyanic acid (HNCO), J. Geophys. Res.-Atmos., 118, 8688– 8701, https://doi.org/10.1002/jgrd.50661, 2013.
- Bartlett, M. A., Kazez, A. H., Schaefer, H. F., and Allen, W. D.: Riddles of the structure and vibrational dynamics of HO₃ resolved near the ab initio limit, J. Chem. Phys., 151, 094304, https://doi.org/10.1063/1.5110291, 2019.
- Baulch, D. L., Bowman, C. T., Cobos, C. J., Cox, R. A., Just, Th., Kerr, J. A., Pilling, M. J., Stocker, D., Troe, J., Tsang, W., Walker, R. W., and Warnatz, J.: Evaluated Kinetic Data for Combustion Modeling: Supplement II, J. Phys. Chem. Ref. Data, 34, 757, https://doi.org/10.1063/1.1748524, 2005.
- Becke, A. D.: A New Mixing of Hartree-Fock and Local Density-Functional Theories, J. Chem. Phys., 98, 1372–1377, https://doi.org/10.1063/1.464304, 1993.
- Behar, D.: Pulse-Radiolysis Study of Aqueous Hydrogen-Cyanide and Cyanide Solutions, J. Phys. Chem., 78, 2660–2663, https://doi.org/10.1021/j100619a005, 1974.
- Belson, D. J. and Strachan, A. N.: Preparation and Properties of Isocyanic Acid, Chem. Soc. Rev., 11, 41–56, https://doi.org/10.1039/cs9821100041, 1982.
- Blomqvist, P., Hertzberg, T., Dalene, M., and Skarping, G.: Isocyanates, aminoisocyanates and amines from fires – a screening of common materials found in buildings, Fire Mater., 27, 275– 294, https://doi.org/10.1002/fam.836, 2003.
- Borduas, N., da Silva, G., Murphy, J. G., and Abbatt, J. P. D.: Experimental and Theoretical Understanding of the Gas Phase Oxidation of Atmospheric Amides with OH Radicals: Kinetics, Products, and Mechanisms, J. Phys. Chem. A, 119, 4298–4308, https://doi.org/10.1021/jp503759f, 2015.
- Borduas, N., Murphy, J. G., Wang, C., da Silva, G., and Abbatt, J. P. D.: Gas Phase Oxidation of Nicotine by OH Radicals: Kinetics, Mechanisms, and Formation of HNCO, Environ. Sci. Technol. Lett., 3, 327–331, https://doi.org/10.1021/acs.estlett.6b00231, 2016a.

Atmos. Chem. Phys., 20, 6671-6686, 2020

https://doi.org/10.5194/acp-20-6671-2020

- Borduas, N., Place, B., Wentworth, G. R., Abbatt, J. P. D., and Murphy, J. G.: Solubility and reactivity of HNCO in water: insights into HNCO's fate in the atmosphere, Atmos. Chem. Phys., 16, 703–714, https://doi.org/10.5194/acp-16-703-2016, 2016b.
- Brady, J. M., Crisp, T. A., Collier, S., Kuwayama, T., Forestieri, S. D., Perraud, V., Zhang, Q., Kleeman, M. J., Cappa, C. D., and Bertram, T. H.: Real-Time Emission Factor Measurements of Isocyanic Acid from Light Duty Gasoline Vehicles, Environ. Sci. Technol., 48, 11405–11412, https://doi.org/10.1021/es504354p, 2014.
- Büchler, H., Bühler, R. E., and Cooper, R.: Pulse radiolysis of aqueous cyanide solutions. Kinetics of the transient hydroxyl radical and hydrogen atom adducts and subsequent rearrangements, J. Phys. Chem., 80, 1549–1553, https://doi.org/10.1021/j100555a006, 1976.
- Bunkan, A. J. C., Hetzler, J., Mikoviny, T., Wisthaler, A., Nielsen, C. J., and Olzmann, M.: The reactions of Nmethylformamide and N,N-dimethylformamide with OH and their photo-oxidation under atmospheric conditions: experimental and theoretical studies, Phys. Chem. Chem. Phys., 17, 7046– 7059, https://doi.org/10.1039/c4cp05805d, 2015.
- Bunkan, A. J. C., Mikoviny, T., Nielsen, C. J., Wisthaler, A., and Zhu, L.: Experimental and Theoretical Study of the OH-Initiated Photo-oxidation of Formamide, J. Phys. Chem. A, 120, 1222– 1230, https://doi.org/10.1021/acs.jpca.6b00032, 2016.
- Calvert, J. G.: Mechanisms of atmospheric oxidation of the alkanes, Oxford University Press, Oxford, New York, 2008.
- Chandra, B. P. and Sinha, V.: Contribution of post-harvest agricultural paddy residue fires in the NW Indo-Gangetic Plain to ambient carcinogenic benzenoids, toxic isocyanic acid and carbon monoxide, Environ. Int., 88, 187–197, https://doi.org/10.1016/j.envint.2015.12.025, 2016.
- Criegee, R.: Mechanism of Ozonolysis, Angew. Chem. Int. Ed. Engl., 14, 745–752, https://doi.org/10.1002/anie.197507451, 1975.
- Crippa, M., Janssens-Maenhout, G., Dentener, F., Guizzardi, D., Sindelarova, K., Muntean, M., Van Dingenen, R., and Granier, C.: Forty years of improvements in European air quality: regional policy-industry interactions with global impacts, Atmos. Chem. Phys., 16, 3825–3841, https://doi.org/10.5194/acp-16-3825-2016, 2016.
- DrozGeorget, T., Zyrianov, M., Reisler, H., and Chandler, D. W.: Correlated distributions in the photodissociation of HNCO to NH(X-3 Sigma(-),a(1)Delta)+CO(X-1 Sigma(+)) near the barrier on S-1, Chem. Phys. Lett., 276, 316–324, https://doi.org/10.1016/S0009-2614(97)00804-X, 1997.
- Dunning, T. H.: Gaussian basis sets for use in correlated molecular calculations. I. The atoms boron through neon and hydrogen, J. Chem. Phys., 90, 1007–1023, https://doi.org/10.1063/1.456153, 1989.
- Fenimore, C. P.: Formation of nitric oxide in premixed hydrocarbon flames, Proc. Combust. Inst., 13, 373–380, 1971.
- Finlayson-Pitts, B. J. and Pitts, J. N.: Chemistry of the Upper and Lower Atmosphere: Theory, Experiments, and Applications, Academic Press, San Diego, 1999.
- Fischer, G., Geith, J., Klapotke, T. M., and Krumm, B.: Synthesis, properties and dimerization study of isocyanic acid, Z. Naturforschung Sect. B-J. Chem. Sci., 57, 19–24, 2002.

Forschungszentrum Jülich: JUWELS: Modular Tier-0/1 Supercomputer at Jülich Supercomputing Centre, J. Large-Scale Res. Facil., 5, A135, https://doi.org/10.17815/jlsrf-5-171, 2019.

6683

- Gardiner, W. C. (Ed.): Gas-phase combustion chemistry, Springer, New York, 2000.
- Heeb, N. V., Zimmerli, Y., Czerwinski, J., Schmid, P., Zennegg, M., Haag, R., Seiler, C., Wichser, A., Ulrich, A., Honegger, P., Zeyer, K., Emmenegger, L., Mosimann, T., Kasper, M., and Mayer, A.: Reactive nitrogen compounds (RNCs) in exhaust of advanced PM-NOx abatement technologies for future diesel applications, Atmos. Environ., 45, 3203–3209, https://doi.org/10.1016/j.atmosenv.2011.02.013, 2011.
- Hofzumahaus, A., Kraus, A., Kylling, A., and Zerefos, C. S.: Solar actinic radiation (280–420 nm) in the cloud-free troposphere between ground and 12 km altitude: Measurements and model results, J. Geophys. Res.-Atmos., 107, D18, https://doi.org/10.1029/2001jd900142, 2002.
- Huber, K.-P. and Herzberg, G.: Molecular Spectra and Molecular Structure IV. Constants of diatomic molecules, Van Nostrand Reinhold, New York, 1979.
- IUPAC Subcommittee on Atmospheric Chemical Kinetic Data Evaluation: Evaluated Kinetic Data, English, IUPAC, available at: http://iupac.pole-ether.fr/index.html (last access: 29 May 2020), 2017.
- Jankowski, M. J., Olsen, R., Nielsen, C. J., Thomassen, Y., and Molander, P.: The applicability of proton transfer reactionmass spectrometry (PTR-MS) for determination of isocyanic acid (ICA) in work room atmospheres, Environ. Sci.-Process. Impacts, 16, 2423–2431, https://doi.org/10.1039/c4em00363b, 2014.
- Jathar, S. H., Heppding, C., Link, M. F., Farmer, D. K., Akherati, A., Kleeman, M. J., de Gouw, J. A., Veres, P. R., and Roberts, J. M.: Investigating diesel engines as an atmospheric source of isocyanic acid in urban areas, Atmos. Chem. Phys., 17, 8959– 8970, https://doi.org/10.5194/acp-17-8959-2017, 2017.
- Jöckel, P., Sander, R., Kerkweg, A., Tost, H., and Lelieveld, J.: Technical Note: The Modular Earth Submodel System (MESSy) – a new approach towards Earth System Modeling, Atmos. Chem. Phys., 5, 433–444, https://doi.org/10.5194/acp-5-433-2005, 2005.
- Jöckel, P., Kerkweg, A., Pozzer, A., Sander, R., Tost, H., Riede, H., Baumgaertner, A., Gromov, S., and Kern, B.: Development cycle 2 of the Modular Earth Submodel System (MESSy2), Geosci. Model Dev., 3, 717–752, https://doi.org/10.5194/gmd-3-717-2010, 2010.
- Johnston, H. S. and Heicklen, J.: Tunneling corrections for unsymmetrical Eckart potential energy barriers, J. Phys. Chem., 66, 532–533, https://doi.org/10.1021/j100809a040, 1962.
- Kaiser, J. W., Heil, A., Andreae, M. O., Benedetti, A., Chubarova, N., Jones, L., Morcrette, J.-J., Razinger, M., Schultz, M. G., Suttie, M., and van der Werf, G. R.: Biomass burning emissions estimated with a global fire assimilation system based on observed fire radiative power, Biogeosciences, 9, 527–554, https://doi.org/10.5194/bg-9-527-2012, 2012.
- Keller-Rudek, H., Moortgat, G. K., Sander, R., and Sörensen, R.: The MPI-Mainz UV/VIS Spectral Atlas of Gaseous Molecules of Atmospheric Interest, Earth Syst. Sci. Data, 5, 365–373, https://doi.org/10.5194/essd-5-365-2013, 2013.

https://doi.org/10.5194/acp-20-6671-2020

- Kerkweg, A., Buchholz, J., Ganzeveld, L., Pozzer, A., Tost, H., and Jöckel, P.: Technical Note: An implementation of the dry removal processes DRY DEPosition and SEDImentation in the Modular Earth Submodel System (MESSy), Atmos. Chem. Phys., 6, 4617–632, https://doi.org/10.5194/acp-6-4617-2006, 2006a.
- Kerkweg, A., Sander, R., Tost, H., and Jöckel, P.: Technical note: Implementation of prescribed (OFFLEM), calculated (ONLEM), and pseudo-emissions (TNUDGE) of chemical species in the Modular Earth Submodel System (MESSy), Atmos. Chem. Phys., 6, 3603–3609, https://doi.org/10.5194/acp-6-3603-2006, 2006b.
- Koss, A. R., Sekimoto, K., Gilman, J. B., Selimovic, V., Coggon, M. M., Zarzana, K. J., Yuan, B., Lerner, B. M., Brown, S. S., Jimenez, J. L., Krechmer, J., Roberts, J. M., Warneke, C., Yokelson, R. J., and de Gouw, J.: Non-methane organic gas emissions from biomass burning: identification, quantification, and emission factors from PTR-ToF during the FIREX 2016 laboratory experiment, Atmos. Chem. Phys., 18, 3299–3319, https://doi.org/10.5194/acp-18-3299-2018, 2018.
- Kumar, V., Chandra, B. P., and Sinha, V.: Large unexplained suite of chemically reactive compounds present in ambient air due to biomass fires, Sci. Rep.-UK, 8, 626, https://doi.org/10.1038/s41598-017-19139-3, 2018.
- Lee, C., Yang, W., and Parr, R. G.: Development of the Colle-Salvetti correlation-energy formula into a functional of the electron density, Phys. Rev. B, 37, 785–789, https://doi.org/10.1103/PhysRevB.37.785, 1988.
- Le Picard, S. D., Tizniti, M., Canosa, A., Sims, I. R., and Smith, I. W. M.: The Thermodynamics of the Elusive HO₃ Radical, Science, 328, 1258–1262, https://doi.org/10.1126/science.1184459, 2010.
- Leslie, M. D., Ridoli, M., Murphy, J. G., and Borduas-Dedekind, N.: Isocyanic acid (HNCO) and its fate in the atmosphere: a review, Environ. Sci.-Process. Impacts, 21, 793–808, https://doi.org/10.1039/c9em00003h, 2019.
- Liebig, J. and Wöhler, F.: Untersuchungen über die Cyansäure, Ann. Phys., 96, 369–400, https://doi.org/10.1002/andp.18300961102, 1830.
- Liggio, J., Stroud, C. A., Wentzell, J. J. B., Zhang, J. H., Sommers, J., Darlington, A., Liu, P. S. K., Moussa, S. G., Leithead, A., Hayden, K., Mittermeier, R. L., Staebler, R., Wolde, M., and Li, S. M.: Quantifying the Primary Emissions and Photochemical Formation of Isocyanic Acid Downwind of Oil Sands Operations, Environ. Sci. Technol., 51, 14462–14471, https://doi.org/10.1021/acs.est.7b04346, 2017.
- Luo, Y.-R.: Comprehensive Handbook of Chemical Bond Energies, 1st edn., CRC Press, Boca Raton, 2007.
- Manion, J. A., Huie, R. E., Levin, R. D., Burgess Jr., D. R., Orkin, V. L., Tsang, W., McGivern, W. S., Hudgens, J. W., Knyazev, V. D., Atkinson, D. B., Chai, E., Tereza, A. M., Lin, C.-Y., Allison, T. C., Mallard, W. G., Westley, F., Herron, J. T., Hampson, R. F., and Frizzell, D. H.: NIST Chemical Kinetics Database – Standard Reference Database 17, Version 7.0 (Web Version), Release 1.6.8, Data Version 2017.07, available at: http://kinetics.nist.gov/ kinetics/, last access: 29 May 2020.
- Marcelino, N., Agundez, M., Cernicharo, J., Roueff, E., and Tafalla, M.: Discovery of the elusive radical NCO and confirmation of H₂NCO⁺ in space, Astron. Astrophys., 612, L10, https://doi.org/10.1051/0004-6361/201833074, 2018.

- Martin, J. M. L.: Ab initio total atomization energies of small molecules – towards the basis set limit, Chem. Phys. Lett., 259, 669–678, https://doi.org/10.1016/0009-2614(96)00898-6, 1996.
- Mertens, J. D., Chang, A. Y., Hanson, R. K., and Bowman, C. T.: A Shock-Tube Study of Reactions of Atomic Oxygen with Isocyanic Acid, Int. J. Chem. Kinet., 24, 279–295, https://doi.org/10.1002/kin.550240306, 1992.
- Nielsen, C. J., Herrmann, H., and Weller, C.: Atmospheric chemistry and environmental impact of the use of amines in carbon capture and storage (CCS), Chem. Soc. Rev., 41, 6684–6704, https://doi.org/10.1039/c2cs35059a, 2012.
- Okabe, H.: Photodissociation of HNCO in Vacuum Ultraviolet Production of NCO $A^2\Sigma$ and NH($A^3\pi$, πc^1), J. Chem. Phys., 53, 3507–3515, https://doi.org/10.1063/1.1674525, 1970.
- Papajak, E. and Truhlar, D. G.: What are the most efficient basis set strategies for correlated wave function calculations of reaction energies and barrier heights?, J. Chem. Phys., 137, 064110, https://doi.org/10.1063/1.4738980, 2012.
- Parandaman, A., Tangtartharakul, C. B., Kumar, M., Francisco, J. S., and Sinha, A.: A Computational Study Investigating the Energetics and Kinetics of the HNCO + (CH₃)₂NH Reaction Catalyzed by a Single Water Molecule, J. Phys. Chem. A, 121, 8465–8473, https://doi.org/10.1021/acs.jpca.7b08657, 2017.
- Pumphrey, H. C., Glatthor, N., Bernath, P. F., Boone, C. D., Hannigan, J. W., Ortega, I., Livesey, N. J., and Read, W. G.: MLS measurements of stratospheric hydrogen cyanide during the 2015–2016 El Niño event, Atmos. Chem. Phys., 18, 691–703, https://doi.org/10.5194/acp-18-691-2018, 2018.
- Purvis, G. D. and Bartlett, R. J.: A full coupled-cluster singles and doubles model: The inclusion of disconnected triples, J. Chem. Phys., 76, 1910, https://doi.org/10.1063/1.443164, 1982.
- Roberts, J. M. and Liu, Y.: Solubility and solution-phase chemistry of isocyanic acid, methyl isocyanate, and cyanogen halides, Atmos. Chem. Phys., 19, 4419–4437, https://doi.org/10.5194/acp-19-4419-2019, 2019.
- Roberts, J. M., Veres, P., Warneke, C., Neuman, J. A., Washenfelder, R. A., Brown, S. S., Baasandorj, M., Burkholder, J. B., Burling, I. R., Johnson, T. J., Yokelson, R. J., and de Gouw, J.: Measurement of HONO, HNCO, and other inorganic acids by negative-ion proton-transfer chemical-ionization mass spectrometry (NI-PT-CIMS): application to biomass burning emissions, Atmos. Meas. Tech., 3, 981–990, https://doi.org/10.5194/amt-3-981-2010, 2010.
- Roberts, J. M., Veres, P. R., Cochran, A. K., Warneke, C., Burling, I. R., Yokelson, R. J., Lerner, B., Gilman, J. B., Kuster, W. C., Fall, R., and de Gouw, J.: Isocyanic acid in the atmosphere and its possible link to smoke-related health effects, P. Natl. Acad. Sci. USA, 108, 8966–8971, https://doi.org/10.1073/pnas.1103352108, 2011.
- Roberts, J. M., Veres, P. R., VandenBoer, T. C., Warneke, C., Graus, M., Williams, E. J., Lefer, B., Brock, C. A., Bahreini, R., Ozturk, F., Middlebrook, A. M., Wagner, N. L., Dube, W. P., and de Gouw, J. A.: New insights into atmospheric sources and sinks of isocyanic acid, HNCO, from recent urban and regional observations, J. Geophys. Res.-Atmos., 119, 1060–1072, https://doi.org/10.1002/2013JD019931, 2014.
- Roeckner, E., Brokopf, R., Esch, M., Giorgetta, M., Hagemann, S., Kornblueh, L., Manzini, E., Schlese, U., and Schulzweida, U.: Sensitivity of simulated climate to horizontal and vertical reso-

Atmos. Chem. Phys., 20, 6671-6686, 2020

https://doi.org/10.5194/acp-20-6671-2020

lution in the ECHAM5 atmosphere model, J. Climate, 19, 3771–3791, https://doi.org/10.1175/JCLI3824.1, 2006.

- Ruscic, B.: Uncertainty quantification in thermochemistry, benchmarking electronic structure computations, and Active Thermochemical Tables, Int. J. Quantum Chem., 114, 1097–1101, https://doi.org/10.1002/qua.24605, 2014.
- Ruscic, B. and Bross, D. H.: Active Thermochemical Tables (ATcT) values based on ver. 1.122g of the Thermochemical Network (2019), available at: http://atct.anl.gov/ (last access: 29 May 2020), Argonne Natl. Lab. Act. Thermochem, 2019.
- Ruscic, B., Wagner, A. F., Harding, L. B., Asher, R. L., Feller, D., Dixon, D. A., Peterson, K. A., Song, Y., Qian, X. M., Ng, C. Y., Liu, J. B., and Chen, W. W.: On the enthalpy of formation of hydroxyl radical and gas-phase bond dissociation energies of water and hydroxyl, J. Phys. Chem. A, 106, 2727–2747, https://doi.org/10.1021/jp013909s, 2002.
- Sander, R., Baumgaertner, A., Gromov, S., Harder, H., Jöckel, P., Kerkweg, A., Kubistin, D., Regelin, E., Riede, H., Sandu, A., Taraborrelli, D., Tost, H., and Xie, Z.-Q.: The atmospheric chemistry box model CAABA/MECCA-3.0, Geosci. Model Dev., 4, 373–380, https://doi.org/10.5194/gmd-4-373-2011, 2011.
- Schacke, H., Schmatjko, K. J., and Wolfrum, J.: Reaktionen von CN-Radikalen im H-C-N-O-System, Arch. Proces. Spalania, 5, 363, 1974.
- Sengupta, D. and Nguyen, M. T.: Mechanism of NH₂ + CO₂ formation in OH + HNCO reaction: Rate constant evaluation via ab initio calculations and statistical theory, J. Chem. Phys., 106, 9703–9707, https://doi.org/10.1063/1.474090, 1997.
- Sharpe, S. W., Johnson, T. J., Sams, R. L., Chu, P. M., Rhoderick, G. C., and Johnson, P. A.: Gas-phase databases for quantitative infrared spectroscopy, Appl. Spectrosc., 58, 1452–1461, https://doi.org/10.1366/0003702042641281, 2004.
- Spiglanin, T. A. and Chandler, D. W.: Rotational State Distributions of $NH(a^1\Delta)$ from HNCO Photodissociation, J. Chem. Phys., 87, 1577–1581, https://doi.org/10.1063/1.453216, 1987.
- Spiglanin, T. A., Perry, R. A., and Chandler, D. W.: Internal State Distributions of CO from HNCO Photodissociation, J. Chem. Phys., 87, 1568–1576, https://doi.org/10.1063/1.453215, 1987.
- Stanton, J. F.: On the vibronic level structure in the NO3 radical. I. The ground electronic state, J. Chem. Phys., 126, 134309, https://doi.org/10.1063/1.2715547, 2007.
- Stanton, J. F.: On the vibronic level structure in the NO₃ radical: II. Adiabatic calculation of the infrared spectrum, Mol. Phys., 107, 1059–1075, https://doi.org/10.1080/00268970902740530, 2009.
- Stanton, J. F. and Okumura, M.: On the vibronic level structure in the NO₃ radical?: Part III. Observation of intensity borrowing via ground state mixing, Phys. Chem. Chem. Phys., 11, 4742, https://doi.org/10.1039/b902252j, 2009.
- Stone, D., Whalley, L. K., and Heard, D. E.: Tropospheric OH and HO₂ radicals: field measurements and model comparisons, Chem. Soc. Rev., 41, 6348–6404, https://doi.org/10.1039/c2cs35140d, 2012.
- Suarez-Bertoa, R. and Astorga, C.: Isocyanic acid and ammonia in vehicle emissions, Transp. Res. Part-Transp. Environ., 49, 259– 270, https://doi.org/10.1016/j.trd.2016.08.039, 2016.
- SUVA: Grenzwerte am Arbeitsplatz 2016, available at: https:// www.suva.ch/1903.d (last access: 29 May 2020), 2016.

- SWEA: Occupational exposure limit values. Provision (AFS) 2011:18, Swedish Work Environment Authority, Stockholm, Sweden, ISBN 978-91-7930-559-8, 2011.
- Taylor, W. D., Allston, T. D., Moscato, M. J., Fazekas, G. B., Kozlowski, R., and Takacs, G. A.: Atmospheric Photo-Dissociation Lifetimes for Nitromethane, Methyl Nitrite, and Methyl Nitrate, Int. J. Chem. Kinet., 12, 231–240, https://doi.org/10.1002/kin.550120404, 1980.
- Tost, H., Jöckel, P., Kerkweg, A., Sander, R., and Lelieveld, J.: Technical note: A new comprehensive SCAVenging submodel for global atmospheric chemistry modelling, Atmos. Chem. Phys., 6, 565–574, https://doi.org/10.5194/acp-6-565-2006, 2006.
- Truhlar, D. G., Garrett, B. C., and Klippenstein, S. J.: Current Status of Transition-State Theory, J. Phys. Chem., 100, 12771–12800, https://doi.org/10.1021/jp953748q, 1996.
- Tsang, W.: Chemical Kinetic Data Base for Propellant Combustion. II. Reactions Involving CN, NCO, and HNCO, J. Phys. Chem. Ref. Data, 21, 753, https://doi.org/10.1063/1.555914, 1992.
- Tully, F. P., Perry, R. A., Thorne, L. R., and Allendorf, M. D.: Free-radical oxidation of isocyanic acid, Symp. Int. Combust., 22, 1101–1106, https://doi.org/10.1016/S0082-0784(89)80120-1, 1989.
- Uno, K., Hikida, T., Hiraya, A., and Shobatake, K.: Formation of NH($C^{1}\Pi$), NH($A^{3}\Pi$) and NCO($A^{2}\Sigma$) in the VUV Photolysis of HNCO, Chem. Phys. Lett., 166, 475–479, https://doi.org/10.1016/0009-2614(90)87136-F, 1990.
- Varandas, A. J. C.: Odd-Hydrogen: An Account on Electronic Structure, Kinetics, and Role of Water in Mediating Reactions with Atmospheric Ozone. Just a Catalyst or Far Beyond?, Int. J. Quantum Chem., 114, 1327–1349, https://doi.org/10.1002/qua.24580, 2014.
- Vatsa, R. K. and Volpp, H. R.: Absorption cross-sections for some atmospherically important molecules at the H atom Lymanalpha wavelength (121.567 nm), Chem. Phys. Lett., 340, 289– 295, https://doi.org/10.1016/S0009-2614(01)00373-6, 2001.
- Vereecken, L. and Francisco, J. S.: Theoretical studies of atmospheric reaction mechanisms in the troposphere, Chem. Soc. Rev., 41, 6259–6293, https://doi.org/10.1039/c2cs35070j, 2012.
- Vereecken, L., Glowacki, D. R., and Pilling, M. J.: Theoretical Chemical Kinetics in Tropospheric Chemistry: Methodologies and Applications, Chem. Rev., 115, 4063–4114, https://doi.org/10.1021/cr500488p, 2015.
- Wang, Z., Nicholls, S. J., Rodriguez, E. R., Kummu, O., Horkko, S., Barnard, J., Reynolds, W. F., Topol, E. J., DiDonato, J. A., and Hazen, S. L.: Protein carbamylation links inflammation, smoking, uremia and atherogenesis, Nat. Med., 13, 1176–1184, https://doi.org/10.1038/nm1637, 2007.
- Wentzell, J. J. B., Liggio, J., Li, S.-M., Vlasenko, A., Staebler, R., Lu, G., Poitras, M.-J., Chan, T., and Brook, J. R.: Measurements of Gas phase Acids in Diesel Exhaust: A Relevant Source of HNCO?, Environ. Sci. Technol., 47, 7663–7671, https://doi.org/10.1021/es401127j, 2013.
- Wooldridge, M. S., Hanson, R. K., and Bowman, C. T.: A shock tube study of $CO + OH \rightarrow CO_2 + H$ and $HNCO+OH \rightarrow products$ via simultaneous laser adsorption measurements of OH and CO_2 , Int. J. Chem. Kinet., 28, 361–372, https://doi.org/10.1002/(SICI)1097-4601(1996)28:5<361::AID-KIN5>3.0.CO;2-T, 1996.

https://doi.org/10.5194/acp-20-6671-2020

Atmos. Chem. Phys., 20, 6671-6686, 2020

- Wren, S. N., Liggio, J., Han, Y., Hayden, K., Lu, G., Mihele, C. M., Mittermeier, R. L., Stroud, C., Wentzell, J. J. B., and Brook, J. R.: Elucidating real-world vehicle emission factors from mobile measurements over a large metropolitan region: a focus on isocyanic acid, hydrogen cyanide, and black carbon, Atmos. Chem. Phys., 18, 16979–17001, https://doi.org/10.5194/acp-18-16979-2018, 2018.
- Young, P. J., Emmons, L. K., Roberts, J. M., Lamarque, J.-F., Wiedinmyer, C., Veres, P., and VandenBoer, T. C.: Isocyanic acid in a global chemistry transport model: Tropospheric distribution, budget, and identification of regions with potential health impacts, J. Geophys. Res.-Atmos., 117, D10308, https://doi.org/10.1029/2011JD017393, 2012.
- Zabardasti, A. and Solimannejad, M.: Theoretical study and AIM analysis of hydrogen bonded clusters of water and isocyanic acid, J. Mol. Struct.-Theochem, 819, 52–59, https://doi.org/10.1016/j.theochem.2007.05.032, 2007.
- Zabardasti, A., Amani, S., Solimannejad, M., and Salehnassaj, M.: Theoretical study and atoms in molecule analysis of hydrogen bonded clusters of ammonia and isocyanic acid, Struct. Chem., 20, 1087–1092, https://doi.org/10.1007/s11224-009-9513-1, 2009.
- Zabardasti, A., Kakanejadifard, A., Kikhaei, M., and Solimannejad, M.: Theoretical studies and topological analysis of the electron density of clusters of O₃ with HNCO and HCNO, J. Mol. Struct.-Theochem., 961, 1–5, https://doi.org/10.1016/j.theochem.2010.08.015, 2010.
- Zhao, Y. and Truhlar, D. G.: The M06 suite of density functionals for main group thermochemistry, thermochemical kinetics, noncovalent interactions, excited states, and transition elements: two new functionals and systematic testing of four M06-class functionals and 12 other functionals, Theor. Chem. Acc., 120, 215– 241, https://doi.org/10.1007/s00214-007-0310-x, 2008.

Chapter 5

Oxidation of low-molecular-weight organic compounds in cloud droplets: development of the Jülich Aqueousphase Mechanism of Organic Chemistry (JAMOC) in CAABA/MECCA (version 4.5.0)

Rosanka, S., Sander, R., Wahner, A., and Taraborrelli, D.: Oxidation of low-molecular-weight organic compounds in cloud droplets: development of the Jülich Aqueous-phase Mechanism of Organic Chemistry (JAMOC) in CAABA/MECCA (version 4.5.0), Geoscientific Model Development, 14, 4103–4115, https://doi.org/10.5194/gmd-14-4103-2021, 2021a.

General information:

The manuscript has been submitted on 6 October 2020 and it has been published on 1 July 2021. The authors hold the copyright of this work (©Author(s) 2021), which is distributed under the Creative Commons Attribution 4.0 License¹. Parts of the supplemental material of this manuscript are presented in Appendix C.

Importance for this thesis and the author's contribution:

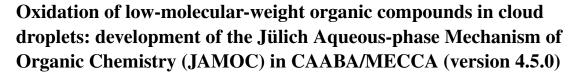
In this study, an explicit in-cloud OVOC oxidation mechanism is developed, which is suitable for global model simulations. It therefore contributes to the assessment of the representation of aqueous-phase OVOC chemistry in global models. This is further discussed in Sect. 8.3.

The idea for this study was developed together with Domenico Taraborrelli. I developed the chemical mechanism JAMOC and implemented the mechanism into MECCA. I discussed the results with all co-authors. I created all figures and wrote the manuscript. Further information and the contributions of all co-authors are available in the manuscript's 'Author contributions' section.

¹https://creativecommons.org/licenses/by/4.0/ (last access: 6 September 2020)

Geosci. Model Dev., 14, 4103–4115, 2021 https://doi.org/10.5194/gmd-14-4103-2021 © Author(s) 2021. This work is distributed under the Creative Commons Attribution 4.0 License.





Simon Rosanka¹, Rolf Sander², Andreas Wahner¹, and Domenico Taraborrelli¹

¹Institute of Energy and Climate Research: Troposphere (IEK-8), Forschungszentrum Jülich GmbH, Jülich, Germany ²Atmospheric Chemistry Department, Max Planck Institute for Chemistry, Mainz, Germany

Correspondence: Simon Rosanka (s.rosanka@fz-juelich.de)

Received: 6 October 2020 – Discussion started: 29 October 2020 Revised: 2 April 2021 – Accepted: 8 April 2021 – Published: 1 July 2021

Abstract. The Jülich Aqueous-phase Mechanism of Organic Chemistry (JAMOC) is developed and implemented in the Module Efficiently Calculating the Chemistry of the Atmosphere (MECCA; version 4.5.0). JAMOC is an explicit incloud oxidation scheme for oxygenated volatile organic compounds (OVOCs), suitable for global model applications. It is based on a subset of the comprehensive Cloud Explicit Physico-chemical Scheme (CLEPS; version 1.0). The phase transfer of species containing up to 10 carbon atoms is included, and a selection of species containing up to 4 carbon atoms reacts in the aqueous phase. In addition, the following main advances are implemented: (1) simulating hydration and dehydration explicitly; (2) taking oligomerisation of formaldehyde, glyoxal, and methylglyoxal into account; (3) adding further photolysis reactions; and (4) considering gas-phase oxidation of new outgassed species. The implementation of JAMOC in MECCA makes a detailed in-cloud OVOC oxidation model readily available for box as well as for regional and global simulations that are affordable with modern supercomputing facilities. The new mechanism is tested inside the box model Chemistry As A Boxmodel Application (CAABA), yielding reduced gas-phase concentrations of most oxidants and OVOCs except for the nitrogen oxides.

1 Introduction

Aqueous-phase chemistry in cloud droplets differs significantly from gas-phase chemistry, mainly due to enhanced photolysis based on scattering effects within cloud droplets (Bott and Zdunkowski, 1987; Mayer and Madronich, 2004), faster reaction rates, and ion reactions that do not occur in the gas phase (Herrmann, 2003; Epstein and Nizkorodov, 2012). Moreover, conversion of nitrogen monoxide (NO) to nitrogen dioxide (NO₂) by peroxy radicals (RO₂) essentially does not take place in aqueous droplets because NO is insoluble. In the aqueous phase, oxygenated volatile organic compounds (OVOCs) are mainly oxidised during the daytime by the hydroxyl radical (OH) and by the nitrate radical (NO₃) during the nighttime (Herrmann et al., 2015). Even though ozone (O₃) is not very soluble, it can be taken up into cloud droplets where it is destroyed by

$$O_3 + O_2^- \to O_3^- + O_2,$$
 (R1)

for which the superoxide anion (O_2^-) is in equilibrium with its conjugate acid, the hydroperoxyl radical (HO₂). This indicates that the in-cloud O₃ destruction is sensitive to in-cloud OVOC oxidation. Lelieveld and Crutzen (1990) have already proposed that clouds can influence HO_x (HO_x = OH + HO₂) and NO_x (NO_x = NO + NO_x), resulting in regional changes of up to 40% in particular locations, being subject to cloud processing. At the tropics and mid-latitudes, Liang and Jacob (1997) suggest that clouds may reduce O₃ by 3% in summer. By changing the gas-phase oxidant budgets, clouds can indirectly influence the formation of secondary organic

Published by Copernicus Publications on behalf of the European Geosciences Union.

aerosols (SOAs). Within cloud droplets, OVOC oxidation additionally can lead to the formation and destruction of SOA precursors, and clouds can act as SOA sources (Blando and Turpin, 2000). Further modelling studies suggest that clouds may contribute to the SOA formation on a par with gas-phase sources (Ervens et al., 2011; Lin et al., 2012; Ervens, 2015). By scattering, SOAs are known to influence the aerosol optical depth (AOD), leading to a reduction in NO₂ photolysis (Tie et al., 2005). In addition, SOAs may act as cloud condensation nuclei (CCN) (Andreae and Rosenfeld, 2008), affecting cloud properties. An increased formation of SOAs would thus influence tropospheric HO_x and O₃ chemistry.

When performing global modelling studies, it is thus desirable to include the in-cloud oxidation of OVOCs. However, compared to gas-phase chemistry, knowledge of aqueousphase chemistry still suffers from large uncertainties and most global models only include very limited representations. Most global models include only the uptake of a few soluble compounds, their acid-base equilibria, and the oxidation of sulfur dioxide (SO₂) by ozone (O₃) and hydrogen peroxide (H₂O₂) (Ervens, 2015, their Table 1). The explicit oxidation of OVOCs is currently not considered in any global model, with one exception - though limited to species containing one carbon atom (Tost et al., 2006). Mouchel-Vallon et al. (2017) recently presented the Cloud Explicit Physicochemical Scheme (CLEPS; version 1.0), a complex new oxidation scheme coupled to the gas-phase Master Chemical Mechanism (MCM; version 3.3.1; Jenkin et al., 2015). However, their comprehensive mechanism is targeted for boxmodel applications and is not suitable for global model applications due to its complexity.

In this study, the in-cloud OVOC oxidation scheme Jülich Aqueous-phase Mechanism of Organic Chemistry (JAMOC) is presented and implemented into the chemistry mechanism Module Efficiently Calculating the Chemistry of the Atmosphere (MECCA). Here, JAMOC's representation of organic chemistry is based on CLEPS and is thus an addition to MECCA's existing aqueous-phase chemical mechanism. Therefore, JAMOC needs to be selected by the user upon compilation of MECCA's chemical mechanism. A visualisation of this procedure can be found in MECCA's user manual available in the archived model code (caaba_mecca_manual.pdf). The modular structure of MECCA allows it to be connected to different base models, e.g. to the Chemistry As A Boxmodel Application (CAABA) by Sander et al. (2019) or to the global ECHAM/MESSy Atmospheric Chemistry Model (EMAC) by Jöckel et al. (2010). In this combination, the proposed mechanism closes the gap between box models and global model applications. In addition to the new aqueous-phase OVOC chemistry, MECCA also contains the gas-phase Mainz Organic Mechanism (MOM; Sander et al., 2019) with an extensive oxidation scheme for isoprene (Taraborrelli et al., 2009, 2012; Nölscher et al., 2014), monoterpenes (Hens et al., 2014), and aromatics (Cabrera-Perez et al., 2016). VOCs are oxidised by OH, O_3 , and NO_3 , whereas RO_2 reacts with HO_2 , NO_x , and NO_3 and undergoes self- and cross-reactions (Sander et al., 2019).

The mechanism of JAMOC is described in Sect. 2, followed by a short description of its implications in the box model CAABA (Sect. 3). Global implications are analysed in our companion paper (Rosanka et al., 2021a), and the mechanism's importance for global models simulating extreme pollution events is addressed by Rosanka et al. (2020). Modelling uncertainties are discussed in Sect. 4 before drawing final conclusions in Sect. 5.

2 The Jülich Aqueous-phase Mechanism of Organic Chemistry (JAMOC)

The detailed mechanism CLEPS includes 850 aqueous-phase reactions, focusing on the oxidation of species containing up to four carbon atoms (Mouchel-Vallon et al., 2017). Since our target is to simulate OVOC chemistry inside the global model EMAC (Rosanka et al., 2021a), using such a large mechanism is not feasible. Therefore, we have developed the reduced mechanism JAMOC. Only a selection of species containing up to four carbon atoms is considered in the aqueous phase. The gas-phase oxidation of the most abundant hydrocarbons (e.g. methane, isoprene) leads to many highly soluble organic species with one or two carbon atoms (e.g. formaldehyde, methanol, glyoxal). In order to properly represent these degradation products, JAMOC includes the aqueous-phase oxidation of all species containing one and two carbon atoms treated in CLEPS. Even though isoprene (C5H8), the biogenic VOC emitted the most (Guenther et al., 2012), is not soluble, the representation of its oxidation products containing more than two carbon atoms (i.e. methylglyoxal, methacrolein, methyl vinyl ketone) is desirable for global model applications. Therefore, the oxidation of species containing three carbon atoms in JAMOC focuses on the representation of the aqueous-phase oxidation of methylglyoxal and its aqueous-phase oxidation products (e.g. pyruvic acid). Additionally, its aqueous-phase sources from acetone, hydroxy acetone, isopropanol, hydroperoxide, and isopropyl hydroperoxide are included. The aqueousphase oxidation of species containing four carbon atoms in JAMOC is limited to methacrolein (MACR) and methyl vinyl ketone (MVK). The phase transfer of species containing up to 10 carbon atoms is included so that their wet deposition can be represented in global model applications (i.e. by using EMAC; see Rosanka et al., 2021a). In order to reduce the stiffness of the ordinary differential equation (ODE) system and the required computational demand, the representation of organic radicals (see Sect. 2.7) is simplified. It is assumed that the following reactions occur instantly and are not explicitly represented in the ODE system if they are the only fate of the respective radical: (1) the O_2 addition to alkyl radicals; (2) the HO₂ elimination of α hydroxyperoxyl; and (3) the carbon bond scission or 1,2-

Geosci. Model Dev., 14, 4103-4115, 2021

https://doi.org/10.5194/gmd-14-4103-2021

4105

S. Rosanka et al.: Development of JAMOC in CAABA/MECCA (version 4.5.0)

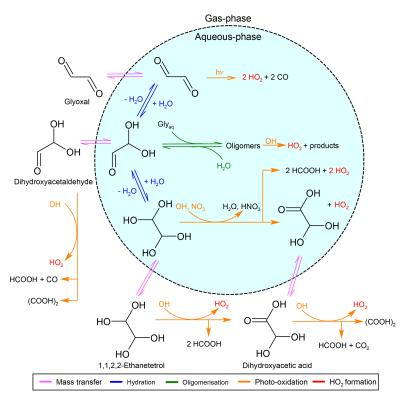


Figure 1. Oxidation of glyoxal (CHOCHO) by radicals in JAMOC. The oligomerisation of the glyoxal monohydrate occurs with glyoxal as well as with its hydrates (see Sect. 2.6). Here, Gly_{aq} denotes all three forms of glyoxal (glyoxal, its monohydrate, and its dihydrate), which is consistent with the kinetic data published by Ervens and Volkamer (2010). (COOH)₂ denotes oxalic acid whose representation in JAMOC is illustrated in Fig. 2. The following aspects are not explicitly represented: (1) the oxidation of the glyoxal dihydrate by the sulfate radical anion (SO⁻₄), (2) the aqueous-phase sources of glyoxal and the glyoxal monohydrate from the oxidation of glycolaldehyde and the glycolaldehyde monohydrate, and (3) the aqueous-phase oxidation of dihydroxyacetic acid.

hydrogen shift of alkoxyl radicals. In addition to the chemistry from CLEPS, JAMOC includes (1) explicit hydration and dehydration; (2) oligomerisation of formaldehyde, glyoxal, and methylglyoxal as an in-cloud SOA source; (3) further aqueous-phase photolysis reactions; and (4) the gasphase photo-oxidation of new outgassed species. The complete aqueous-phase mechanism represents the phase transfer of 368 species, 68 equilibria (acid–base and hydration– dehydration), 402 reactions, and 27 aqueous-phase photolysis reactions. In the gas phase, 1 photolysis and 18 OH oxidation reactions are added to MOM. A list detailing the complete mechanism is available in the archived model code.

This section provides a general overview of the developed mechanism. For completeness, short summaries of CLEPS are provided if no significant difference exists between both mechanisms. Figures 1 and 2 give a graphical representation of all parts of the developed mechanism, using glyoxal and oxalic acid as examples.

2.1 Inorganic chemistry

The inorganic chemistry for the proposed mechanism is very similar to the inorganic chemistry of the standard aqueousphase mechanism used in EMAC (Tost et al., 2007; Jöckel et al., 2016). In this standard mechanism, the major aqueousphase O₃ sink, the reaction with O₂⁻, is represented as

$$O_3 + O_2^- \to OH + OH^-. \tag{R2}$$

In JAMOC, this aqueous-phase O_3 chemistry is updated to the mechanism proposed by Staehelin et al. (1984) with corrections from Staehelin and Hoigné (1985), in which the O_3 destruction by O_2^- is represented as given in Reaction (R1).

2.2 Uptake of gaseous species into cloud droplets

The mass transfer of species between the gas and the aqueous phase is described following Schwartz (1986) (see Sander, 1999; Tost et al., 2006). The explicit bidirectional phase

https://doi.org/10.5194/gmd-14-4103-2021

Geosci. Model Dev., 14, 4103-4115, 2021

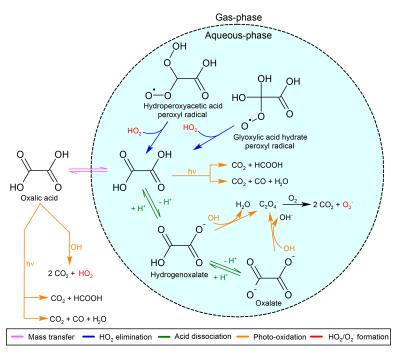


Figure 2. Formation and oxidation of oxalic acid ((COOH)₂) by radicals in JAMOC. The oxidation by the sulfate radical anion (SO_4^-) is not shown.

transfer of 45 carbon-containing species, which explicitly react in the aqueous phase, is considered (indicated in pink in Figs. 1 and 2). In this model framework, Henry's law constants are mainly taken from Sander (2015), Burkholder et al. (2015), and sources therein. In order to account for the hydration of aldehydes (for more details see Sect. 2.3), a distinction is made between the effective Henry's law constant (H^*) and the intrinsic Henry's law constant (H). The latter is calculated by

$$H = H^* / (1 + K_{\rm hyd}), \tag{1}$$

where K_{hyd} is the ratio between the forward and reverse kinetic rate constant of the hydration equilibrium (see Reaction R3). Table 1 gives an overview of the hydration constants and the effective Henry's law constants, including the resulting intrinsic Henry's law constants, for all aldehydes. The temperature dependencies of the intrinsic Henry's law constants are assumed to be the same as for the effective constants. The accommodation constant (α) is known for a few species; if unknown, the standard EMAC estimate of 0.1 is used. In addition to the phase transfer of all species that explicitly react in the aqueous phase, the phase transfer of all soluble MOM species containing up to 10 carbon atoms is represented in order to allow their removal by wet deposition in global models (i.e. by using EMAC; see Rosanka et al.,

Geosci. Model Dev., 14, 4103-4115, 2021

Table 1. Hydration constants (K_{hyd}) and effective (H^*) and intrinsic (H) Henry's law constants for aldehydes (see Sect. 2.2 for details). If not stated otherwise, hydration constants are obtained from Doussin and Monod (2013) and sources therein. If not stated otherwise, effective Henry's law constants are taken from Burkholder et al. (2015).

Species	K _{hyd}	H^* [M atm ⁻¹]	$H [Matm^{-1}]$
Formaldehyde	1278.0	3.23×10^3	2.53
Acetaldehyde	1.2	1.29×10^{1}	5.91
Glycolaldehyde	15.7	4.00×10^4	2.40×10^3
Glyoxal	350.0 ^a	4.19×10^5	1.19×10^{3}
Glyoxylic acid	1100.0	1.09×10^4	9.90
Methylglyoxal	2000.0	$3.50 \times 10^{3,b}$	1.75

^a Ervens and Volkamer (2010). ^b Betterton and Hoffmann (1988).

2021a). A list summarising all Henry's law and accommodation constants is available in the archived model code.

2.3 Hydration of carbonyls

Gem-diols are formed when aldehydes (carbonyl compounds) hydrate:

$$R_2C=O + H_2O \rightleftharpoons R_2C(OH)(OH)$$
(R3)

https://doi.org/10.5194/gmd-14-4103-2021

Table 2. Estimated effective (H^*) Henry's law constants for all gem-diols represented in JAMOC. Estimates with the bond method (Meylan and Howard, 1991) are obtained from United States Environmental Protection Agency (US EPA) (2012).

Species	H^* [M atm ⁻¹]
Methanediol	1.02×10^4
1,1-Ethanediol	7.63×10^{3}
Dihydroxyacetaldehyde	2.58×10^3
1,1,2,2-Ethanetetrol	5.71×10^{6}
2,2-Dihydroxyacetic acid	3.21×10^{5}
1,1,2-Ethanetriol	2.09×10^{5}
Hydroperoxyacetaldehyde hydrate	2.09×10^{5}
1,1-Dihydroxyacetone	3.53×10^3

In the new mechanism, 12 carbonyl species undergo hydration (indicated with blue arrows in Fig. 1). The monohydrate of glyoxal (dihydroxyacetaldehyde) undergoes additional hydration to form its dihydrate (1,1,2,2-ethanetetrol). Pseudo-first-order rate constants for the hydration and dehydration are mainly obtained from the literature (e.g. Doussin and Monod, 2013). In the case of formyldioxidanyl and hydroperoxyacetaldehyde, the pseudo-first-order rate constants are assumed to be the same as for formaldehyde and glycolaldehyde, respectively.

The typical lifetime of a warm cloud droplet can be several minutes, but their typical evaporation timescale is less than 100 s (Jarecka et al., 2013). Following the dehydration constants presented by Doussin and Monod (2013), the dehydration of some gem-diols can be slower than the typical cloud droplet evaporation timescale. Additionally, their rapid transfer across the phases is expected to affect the gas-phase concentration of gem-diols, for which no other significant source is known. This process could be an important removal of gem-diols from the aqueous phase, without yielding the original aldehyde. Therefore, their outgassing is considered for use with the models representing evaporating clouds like the EMAC model (following Sect. 2.2). However, their Henry's law constants are unknown. Thus, estimates are obtained at 25 °C using the bond method (Meylan and Howard, 1991) from the United States Environmental Protection Agency Estimation Programs Interface (EPI) Suite (United States Environmental Protection Agency (US EPA), 2012). An overview of all estimated effective Henry's law constants is given in Table 2.

In CLEPS, acyl peroxy radicals (RC(O)(OO)) are assumed to be in a hydration–dehydration equilibrium similarly to their parent aldehydes (Mouchel-Vallon et al., 2017). However, experimental results by Villalta et al. (1996) show that in the case of peroxyacetyl radicals $(CH_3C(O)(OO))$, no equilibrium exists. Instead, hydrolysis takes place, likely yielding acetic acid (CH_3CO_2H) and HO_2 . It is thus assumed that all acyl peroxy radicals undergo hydrolysis fol-

https://doi.org/10.5194/gmd-14-4103-2021

lowing Reaction (R4), with a reaction rate constant of $7.0 \times 10^5 \text{ M}^{-1} \text{ s}^{-1}$, as proposed by Villalta et al. (1996).

$$R \xrightarrow{O}_{OO} + H_2O \longrightarrow R \xrightarrow{O}_{OH} + HO_2$$
(R4)

2.4 Acid dissociation

The dissociation of acids is taken into account following

$$R_2CO(OH) \rightleftharpoons R_2CO(O^-) + H^+, \tag{R5}$$

which is indicated in green in Fig. 2. The acidity constants (K_a) for most of the one-carbon-, two-carbon-, and threecarbon-containing acids taken into account in JAMOC are known from the literature (Rumble, 2020). If unknown, the acidity constants are used as proposed by Mouchel-Vallon et al. (2017). The dissociation and association rate constants are selected such that the equilibrium between dissociation and association is reached quickly, while still avoiding numerical stiffness problems in the numerical integrator.

2.5 Oxidation by OH, NO₃, and other oxidants

In JAMOC, OH and NO₃ are the main oxidants taken into account. Reactions of OVOCs with oxidants are treated as proposed by Mouchel-Vallon et al. (2017). Organic compounds may react in three different ways with OH radicals (Herrmann et al., 2015), each indicated in orange in Figs. 1 and 2. They form an alkyl radical following H abstraction:

$$RH + OH \rightarrow R + H_2O. \tag{R6}$$

If the organic compound contains a double bond, OH addition is favoured.

$$\overset{\mathsf{R}}{\underset{\mathsf{R}}{\longrightarrow}} \overset{\mathsf{OH}}{\underset{\mathsf{R}}{\longrightarrow}} \overset{\mathsf{OH}}{\underset{\mathsf{R}}{\to}} \overset{\mathsf{OH}}{{\to}} \overset{\mathsf{OH}}{{\to}}$$

With anions like carboxylates, electron transfer takes place.

$$R \xrightarrow{O}_{O} + \bullet_{OH} \longrightarrow R \xrightarrow{O}_{O} + OH \xrightarrow{(R8)}$$

When available, rate constants are obtained from the literature. If unavailable, the rate constant for the H abstraction is estimated based on the structure–activity relationship (SAR) by Doussin and Monod (2013), which for carboxylate compounds is extended to account for the electron transfer as described by Mouchel-Vallon et al. (2017). In all cases, branching ratios are obtained from the SAR with simplifications by Mouchel-Vallon et al. (2017).

During the nighttime, OH radical concentrations are low and, due to missing photolysis, NO₃ radicals are considered the main nighttime oxidant. Similar to CLEPS, JAMOC only

Geosci. Model Dev., 14, 4103-4115, 2021

considers the H abstraction leading to alkyl radicals for NO₃ reactions (Herrmann et al., 2015):

$$RH + NO_3 \rightarrow R + NO_3^- + H^+.$$
(R9)

For most species containing one or two carbon atoms, rate constants are obtained from the literature. In contrast to OH, no SAR is available for the H abstraction by NO₃. Therefore, rate constants are obtained from the similar criteria described by Mouchel-Vallon et al. (2017). Due to missing branching ratios from the literature, branching ratios are assumed to be the same as for the H abstraction by OH.

In addition to reactions of organic compounds with OH and NO₃, reactions with other oxidants are implemented when available from the literature. The oxidants considered here are O_2^- , O_3 , H_2O_2 , CO_3^- , and sulfur-containing oxidants (SO₄⁻ and SO₅⁻). For all oxidation reactions, reaction rates and branching ratios are either taken from the literature or as proposed by Mouchel-Vallon et al. (2017).

2.6 Oligomerisation

The formation of oligomers within the atmospheric aqueous phase is known to be a source of SOAs. Even though Tan et al. (2009) suggest that the formation of oligomers becomes increasingly important for aerosol water, where precursor concentrations are found to be higher, Lin et al. (2012) have demonstrated that SOA formation from cloud processing is globally important. Therefore, JAMOC includes self- and cross-reactions leading to oligomers for formaldehyde, glyoxal, and methylglyoxal. The oligomerisation of formaldehyde is implemented following Hahnenstein et al. (1995), in which the methanediol formed from hydrolysis (see Sect. 2.3) reacts with itself and the dimer formed from this self-reaction. Ervens and Volkamer (2010) studied the oligomerisation of glyoxal. Here, glyoxal and its hydrates react with the monohydrate to form three oligomers (indicated in green in Fig. 1). The oligomerisation of methylglyoxal is assumed to follow the same mechanisms as for glyoxal. However, only the monohydrate of methylglyoxal is taken into account in this mechanism, leading to only two oligomers. Each oligomer is assumed to react with OH, leading to HO₂, with reaction rate constants that are double for the corresponding (hydrated) monomer due to an increased number of abstractable H atoms.

2.7 Organic radicals

Organic radicals are generally treated following Mouchel-Vallon et al. (2017). Alkyl radicals can either form oligomers via self- and cross-reactions (e.g. Lim et al., 2013; Ervens et al., 2015) or undergo O_2 addition:

$$\mathbf{R} + \mathbf{O}_2 \to \mathbf{R}(\mathbf{OO}). \tag{R10}$$

As proposed by Mouchel-Vallon et al. (2017), it is assumed that O_2 addition is the fastest pathway, due to high

Geosci. Model Dev., 14, 4103-4115, 2021

 O_2 concentrations following fast O_2 saturation in cloud droplets (Ervens, 2015). Thus, oligomers formed from the self- and cross-reactions of alkyl radicals are not considered in JAMOC.

Peroxyl radicals generally undergo self- or cross-reactions forming short-lived tetroxides that quickly decompose (von Sonntag and Schuchmann, 1997). Due to limited computation resources, only self-reactions are taken into account. Mouchel-Vallon et al. (2017) propose three similarity criteria for the decomposition of tetroxides depending on the peroxyl radical: (1) for β -peroxycarboxylic acids (RC(OO)C(=O)(OH)) experimental results from Schuchmann et al. (1985) are generalised, (2) β -hydroxyperoxyl radicals (> C(OH)C(OO) <) are represented according to Piesiak et al. (1984), and (3) β -oxoperoxyl radicals (-COC(OO) <) are treated based on Zegota et al. (1986) and Poulain et al. (2010). If some products are unknown, branching ratios of the known products are rescaled to 100 %in order to preserve mass. The peroxyl radicals undergo HO2 elimination (von Sonntag, 1987) if the hydroxyl moiety is in the alpha position (α -hydroxyperoxyl).

$$\begin{array}{ccc} OH \\ R & \longrightarrow & R & \longrightarrow & HO_2 \\ R & & R & & & (R11) \end{array}$$

The generalised corresponding rate constants are used as proposed by Mouchel-Vallon et al. (2017, Table 3), which are based on the work of von Sonntag (1987). In CLEPS, peroxyl radicals additionally undergo O_2^- elimination when reacting with OH⁻ (Zegota et al., 1986; Mouchel-Vallon et al., 2017).

In order to decrease the number of reactions and due to the fast HO_2 elimination, this O_2^- elimination is not considered explicitly in JAMOC.

Acyl peroxy radicals (RC(O)(OO)) are treated like peroxyl radicals, as described in Monod et al. (2007), but only form alkoxyl radicals. Peroxyl radicals that have not explicitly been discussed so far are treated following Monod et al. (2007) (Mouchel-Vallon et al., 2017).

Mouchel-Vallon et al. (2017) suggest that alkoxyl radicals (RO) undergo either a carbon bond scission (Hilborn and Pincock, 1991) if the neighbouring carbon atom is oxygenated (Reaction R13) or a 1,2-hydrogen shift (DeCosta and Pincock, 1989) if the neighbouring carbon atom is not oxygenated (Reaction R14).

$$\overset{\mathsf{R}}{\overset{\mathsf{R}}{\longrightarrow}}_{0} \overset{\mathsf{R}}{\overset{\mathsf{R}}{\longrightarrow}} \overset{\mathsf{R}}{\overset{\mathsf{R}}{\to}} \overset{\mathsf{R}}{\overset{\mathsf{R}}{\to}}$$

https://doi.org/10.5194/gmd-14-4103-2021

$$R \xrightarrow{H} O^{\bullet} \longrightarrow R \xrightarrow{\bullet} OH$$

R R (R14)

2.8 Photolysis

In general, the photolysis of some organic compounds (e.g. organic peroxides, pyruvic acid) competes with other oxidation pathways (see Sect. 2.5) and can be a source of OH. In Rosanka et al. (2021a), a global tropospheric in-cloud OH budget is presented. When using JAMOC, EMAC predicts that about 40 % of all in-cloud OH is produced from the photolysis of a selection of organic compounds. However, Fenton chemistry is not considered by Rosanka et al. (2021a), and the relative contribution is therefore expected to be overestimated. The photolysis of glyoxal and oxalic acid is indicated in orange in Figs. 1 and 2. The number of photolytic reactions known from the literature, of which some are implemented in CLEPS (Mouchel-Vallon et al., 2017), is limited. In JAMOC, the photolysis of additional compounds is taken into account. This includes the photolysis of oxalic acid ((COOH)₂), which is implemented following Yamamoto and Back (1985) using the ultraviolet absorption spectrum presented in Back (1984). If available, additional photolysis reactions are implemented following Sander et al. (2014). In order to account for scattering effects within cloud droplets (Ruggaber et al., 1997), an enhancement factor of 2.33, the same as that used in EMAC's standard aqueous-phase mechanism for the photolysis of H2O2 (Tost et al., 2007; Jöckel et al., 2016), is applied to each gas-phase photolysis rate.

2.9 Gas-phase oxidation of new species

Oxalic acid was not represented in the gas-phase mechanism (i.e. in MOM). The gas-phase oxidation of oxalic acid by OH and its photolysis are implemented in order to realistically represent oxalic acid in the gas phase. Similarly to the implementation in the aqueous phase, the photolysis of oxalic acid is implemented following Yamamoto and Back (1985) and Back (1984). All gem-diols (see Sect. 2.3) formed from hydration are transferred to the gas phase and oxidised by OH (indicated in orange in Figs. 1 and 2). All OH oxidation reaction rates are estimated following the description of Sander et al. (2019).

3 Influence of JAMOC on a single air parcel

The implications of the developed mechanism are tested by comparing it to the minimum in-cloud oxidation scheme available in CAABA/MECCA and EMAC. The minimum mechanism only includes the uptake of a few soluble compounds, their acid–base equilibria, and the oxidation of SO_2 by O_3 and H_2O_2 (Jöckel et al., 2006). This minimal mechanism is thus representative of most global models (Ervens,

Table 3. Initial box-model (CAABA) mixing ratios and emission rates for selected gas-phase species. Initial mixing ratios are a modified version of the scenario used by Taraborrelli et al. (2012).

Gas-phase species	Initial mixing ratio [nmol mol ⁻¹]	Emission [molec. cm ⁻² s ⁻¹]
O ₃	30	_
NO	0.01	3.3×10^{-9}
NO ₂	0.1	
HNO ₃	5.0×10^{-3}	-
H_2O_2	7	-
co	100	-
CO ₂	3.5×10^{5}	-
CH ₄	1.8×10^{3}	-
Formaldehyde	5	-
Methanol	0.5	-
Methyl peroxide	4	-
Formic acid	0.35	-
Acetic acid	2	-
Peroxy acetic acid	1.5	-
Hydroxy acetone	4	-
Methylglyoxal	0.5	-
Isoprene	0.1	-
Peroxyacetyl nitrate	0.1	-
Ethane	2	-

2015). For both mechanisms, an air parcel is simulated in CAABA, taking the same conditions into account: the air parcel is simulated during summer at a mid-latitude with a constant temperature of 278 K and relative humidity of 100 %. Table 3 provides a selection of initial mixing ratios and emission fluxes of gas-phase species treated in MOM. The initial conditions are a modified version of the scenario used by Taraborrelli et al. (2009). Within the air parcel, a stable cloud droplet population is simulated with a radius of 20 µm and a liquid water content of $0.3 \,\mathrm{g m^{-3}}$. Both simulations are intended as a sensitivity study of JAMOC. Therefore, CAABA is initialised at 00:00 UTC and simulates the air parcel for 5 d in total. A realistic cloud event with a cloud droplet lifetime of 1 h using CAABA is presented in Rosanka et al. (2021a). In addition, Rosanka et al. (2021a) study the implications of JAMOC on a global scale using EMAC.

Figure 3 gives an overview of the temporal development of the total mixing ratios (gas + aqueous phase) for a selection of species during the simulated daily cycles of 5 d. Comparing the new and the minimum mechanisms, it becomes clear that the newly developed mechanism has a significant impact on most trace gases. With the explicit oxidation of many OVOCs in the aqueous phase, the mixing ratio of the sum of all OVOCs explicitly reacting in JAMOC (\sum OVOCs; see Eq. A1 in Appendix A) is significantly reduced. This reduction is a combined effect from (1) the incloud oxidation of these OVOCs and (2) their dampened gasphase production. In the gas-phase, most OVOCs are formed by secondary production (e.g. oxidation of primarily emitted VOCs). The decrease in the main VOC oxidant (i.e. OH) leads to reduced oxidation of primarily emitted VOCs re-

https://doi.org/10.5194/gmd-14-4103-2021

Geosci. Model Dev., 14, 4103-4115, 2021

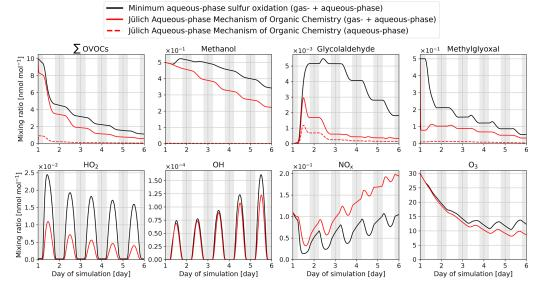


Figure 3. Time evolution for total mixing ratios (gas + aqueous phase) of the sum of all the OVOCs explicitly oxidised in the proposed mechanism (\sum OVOCs; see Eq. A1 in Appendix A), methanol, glycolaldehyde, methylglyoxal, HO₂, OH, NO_x, and O₃ within the box model CAABA. Mixing ratios are provided for two cases, one using the minimum aqueous-phase mechanism in global models (sulfur oxidation only, black line) and the other using JAMOC (red line). In addition, aqueous-phase mixing ratios of \sum OVOCs, methanol, glycolaldehyde, and methylglyoxal are given for the simulation using JAMOC. The aqueous-phase mixing ratios include the gem-diols formed for the species listed in Table 1. Nighttime is indicated by grey background shading. Note that lines may overlap.

sulting in a reduced gas-phase OVOC formation. The calculated diurnal cycles of OH, HO₂, NO_x, and O₃ are similar for both mechanisms and differ mainly in the absolute mixing ratios calculated. When JAMOC is used, HO₂ partitions into the cloud droplets, whereas NO stays in the gas phase due to its low solubility (Jacob, 1986; Lelieveld and Crutzen, 1990). This results in substantial changes in the NO_x-HO_x relation, resulting in reduced OH formation from its secondmost-important atmospheric gas-phase source:

$$NO + HO_2 \rightarrow NO_2 + OH.$$
 (R15)

Overall, this results in reduced HO_x and elevated NO_x mixing ratios. In addition, lower HO_2 mixing ratios lead to a reduced removal of NO_x by the formation of nitric acid (HNO₃) and peroxynitric acid (HNO₄). Within the cloud droplet, O_2^- is in equilibrium with its conjugated base HO_2 . Higher in-cloud HO₂ concentrations, caused by mass transfer and in-cloud OVOC oxidation, consequently lead to an increased destruction of O_3 via Reaction (R1). This results in an enhanced uptake of O_3 into the cloud droplet and an increased importance of cloud droplets as O_3 sinks.

The impact of the newly proposed mechanism is consistent with earlier box-model studies. The reduction in OVOCs is similar to the findings given in Mouchel-Vallon et al. (2017) when using CLEPS. In contrast, the reduction in methylglyoxal differs since, in CLEPS, gas-phase methylglyoxal mix-

Geosci. Model Dev., 14, 4103-4115, 2021

ing ratios first increase and later decrease during the modelled cloud event of Mouchel-Vallon et al. (2017). This difference is most likely linked to the usage of the intrinsic Henry's law constant and the explicit representation of the methylglyoxal hydration–dehydration in JAMOC. In contrast to Mouchel-Vallon et al. (2017), CAABA predicts a reduction in OH levels. However, this reduction in OH is in line with other modelling studies predicting a similar reduction in gas-phase OH during cloud events (Tilgner et al., 2013). It is important to keep in mind that in Mouchel-Vallon et al. (2017), a different cloud event is simulated, including different initial conditions and a different emission scenario. In their study, the cloud forms after a certain time period, whereas in CAABA the cloud is present the whole time.

4 Model uncertainties

The uncertainties associated with the present kinetic model are mainly attributed to (1) assumptions and simplifications in the aqueous-phase mechanism and (2) missing sinks of key oxidants. Each possible uncertainty is discussed in this section.

In general, aqueous-phase kinetics data suffer from many large uncertainties compared to the data available for the gas phase. In the development of the implemented in-cloud

https://doi.org/10.5194/gmd-14-4103-2021

5 Conclusions

oxidation scheme JAMOC, some assumptions are made that introduce modelling uncertainties. If rate constants are unknown, estimates are taken from Mouchel-Vallon et al. (2017). These are based on a structure-activity relationship (SAR) for the H abstraction by OH for dissolved carbonyls and carboxylic acids considered in this study (Doussin and Monod, 2013). However, it is expected that the uncertainty in the estimated rate constants is low since Doussin and Monod (2013) report that when evaluated using experimental data, their estimates were within ± 20 % for 58 % of the calculated rate constants. Also the up-scaling of branching ratios to conserve mass further influences the predictions of VOC oxidation. The mechanism should be updated with rate constants and branching ratios as soon as experimental results become available. The increased concentration and burden of certain organic acids heavily depend on the chemistry and solubility of some gem-diols. For example, the gas-phase oxidation of the methylglyoxal monohydrate leads to the formation of pyruvic acid. The gas-phase production of pyruvic acid therefore depends on the mass transfer of this specific monohydrate. In the current implementation, the Henry's law constants for all gem-diols are estimated. For the methylglyoxal monohydrate, the estimated values range from 3.5×10^3 to $2.4 \times 10^4 \,\mathrm{M}\,\mathrm{atm}^{-1}$.

Phase transfer of soluble VOCs into cloud droplets is considered in JAMOC even when their oxidation is not explicitly represented (see Sect. 2.2). This allows their removal from the atmosphere by rain-out when JAMOC is connected to a global model (e.g. using EMAC; see Rosanka et al., 2021a). Arakaki et al. (2013) point out that by not taking the oxidation of all dissolved organic carbon (DOC) into account, aqueous-phase OH concentrations might be overestimated. Based on observational estimates, they suggest a general scavenging rate constant of $k_{C,OH} = (3.8 \pm 1.9) \times$ $10^8 \,\mathrm{M^{-1} \, s^{-1}}$ for all DOC. If each DOC species reacts with OH, the gas-phase concentration would be reduced, further influencing gas-phase VOC concentrations and the overall oxidation capacity. Implementing the DOC oxidation, suggested by Arakaki et al. (2013), for every scavenged DOC species would increase the aqueous-phase mechanism by more than 280 reactions, which is almost a doubling of the proposed organic mechanism. Within the scope of this study, it is thus computationally not feasible to include this additional OH sink. Currently, the model runtime increases from 4.3 s for EMACs minimum in-cloud oxidation scheme to 6.5 s for the newly proposed mechanism JAMOC.

Reducing the model uncertainties introduced by estimates of Henry's law constants of gem-diols and missing in-cloud DOC oxidation is outside the scope of this study due to the uncertainties' complexity. Model representation of the latter is expected to influence the oxidation rate of VOCs in the cloud droplets and aerosols. In this study, the new in-cloud oxidation scheme of soluble VOCs JAMOC is developed and implemented into MECCA. This mechanism is suitable for global model applications and based on the box-model mechanism CLEPS proposed by Mouchel-Vallon et al. (2017). The mechanism considers the phase transfer of OVOCs containing up to 10 carbon atoms. For a selection of OVOCs containing up to 4 carbon atoms, their acid–base and/or hydration–dehydration equilibria and their reactions with OH, NO₃, and other oxidants (if available) are explicitly represented. Additionally, the gas-phase photo-oxidation of gem-diols and oxalic acid is implemented into the gas-phase mechanism MOM. Finally, JAMOC is tested within the CAABA box model.

The proposed mechanism leads to a significant reduction in OVOCs and an overall reduction in important oxidants. These findings are in line with other box-model studies and demonstrate the importance of in-cloud chemistry in atmospheric chemistry. By not taking the in-cloud oxidation of OVOCs into account, global models will tend to overestimate the levels of OVOCs and atmospheric oxidants. A complete analysis on the importance of JAMOC at a global scale is presented in Rosanka et al. (2021a). In future studies, the modular implementation of JAMOC, with the necessary adjustments, will allow its application to aerosol water.

https://doi.org/10.5194/gmd-14-4103-2021

Appendix A: Definition of $\sum OVOCs$

4112

In Fig. 3, the mixing ratios of the sum of all the OVOCs explicitly reacting in JAMOC (\sum OVOCs) are shown. In these cases, \sum OVOCs is defined as follows:

 $\sum OVOCs = methanol + formaldehyde$

- + methyl hydroperoxide
- + hydroxymethylhydroperoxide + ethanol
- + ethylene glycol + acetaldehyde
- + glycolaldehyde + glyoxal
- $+ 1 \text{-} hydroperoxyacetone + methylglyoxal } \\$
- + isopropanol + isopropyl hydroperoxide
- + methacrolein + methyl vinyl ketone.

(A1)

Geosci. Model Dev., 14, 4103–4115, 2021

https://doi.org/10.5194/gmd-14-4103-2021

4113

Code and data availability. The current version of the CAABA/MECCA model code is available as a community model in the code repository at https://gitlab.com/RolfSander/caaba-mecca (last access: 25 May 2021, Sander, 2021a), published under the GNU General Public License (http://www.gnu.org/copyleft/gpl. html, last access: 23 April 2021).

The exact version of the CAABA/MECCA model (version 4.5.0) developed in this paper and used in each simulation presented in this paper is archived at Zenodo (http://doi.org/10.5281/zenodo. 4707938; Sander, 2021b). All future versions of CAABA/MECCA will be made available at https://doi.org/10.5281/zenodo.4707937.

The archived model code includes a list of all chemical reactions including rate constants and references (caaba/manual/meccanism.pdf), a list of all Henry's law and accommodation constants (caaba/tools/chemprop/chemprop.pdf), and a user manual (caaba/manual/caaba_manual_manual.pdf). For further information and updates, the CAABA/MECCA web page at http://www.mecca.messy-interface.org (last access: 23 April 2021) can be consulted.

The model output of all simulations presented in this paper is archived at Jülich DATA (https://doi.org/10.26165/JUELICH-DATA/SD9F6B; Rosanka et al., 2021b).

Author contributions. SR and DT developed the chemical mechanism. The chemical mechanism was reviewed by RS. SR, DT, and RS implemented the mechanism into MECCA. The results were discussed by all co-authors. The manuscript was prepared by SR with the help of all co-authors.

Competing interests. The authors declare that they have no competing interests.

Acknowledgements. The work described in this paper has received funding from the Initiative and Networking Fund of the Helmholtz Association through the project Advanced Earth System Modelling Capacity (ESM). The content of this paper is the sole responsibility of the authors, and it does not represent the opinion of the Helmholtz Association, and the Helmholtz Association is not responsible for any use that might be made of the information contained. The authors gratefully acknowledge the Earth System Modelling (ESM) project for funding this work by providing computing time on the ESM partition of the supercomputer JUWELS at the Jülich Supercomputing Centre (JSC).

Financial support. This research has been supported by the Initiative and Networking Fund of the Helmholtz Association through the project Advanced Earth System Modelling Capacity (ESM) (grant no. DB001549).

The article processing charges for this open-access publication were covered by the Forschungszentrum Jülich.

Review statement. This paper was edited by Christoph Knote and reviewed by two anonymous referees.

https://doi.org/10.5194/gmd-14-4103-2021

References

- Andreae, M. and Rosenfeld, D.: Aerosol-cloud-precipitation interactions. Part 1. The nature and sources of cloud-active aerosols, Earth-Sci. Rev., 89, 13–41, https://doi.org/10.1016/j.earscirev.2008.03.001, 2008.
- Arakaki, T., Anastasio, C., Kuroki, Y., Nakajima, H., Okada, K., Kotani, Y., Handa, D., Azechi, S., Kimura, T., Tsuhako, A., and Miyagi, Y.: A General Scavenging Rate Constant for Reaction of Hydroxyl Radical with Organic Carbon in Atmospheric Waters, Environ. Sci. Technol., 47, 8196–8203, https://doi.org/10.1021/es401927b, 2013.
- Back, R. A.: The ultraviolet absorption spectrum of oxalic acid vapor, Canadian J. Chem., 62, 1414–1428, https://doi.org/10.1139/v84-241, 1984.
- Betterton, E. A. and Hoffmann, M. R.: Henry's law constants of some environmentally important aldehydes, Environ. Sci. Technol., 22, 1415–1418, https://doi.org/10.1021/ES00177A004, 1988.
- Blando, J. D. and Turpin, B. J.: Secondary organic aerosol formation in cloud and fog droplets: a literature evaluation of plausibility, Atmos. Environ., 34, 1623–1632, https://doi.org/10.1016/S1352-2310(99)00392-1, 2000.
- Bott, A. and Zdunkowski, W.: Electromagnetic energy within dielectric spheres, J. Opt. Soc. Am. A, 4, 1361–1365, https://doi.org/10.1364/JOSAA.4.001361, 1987.
- Burkholder, J. B., Sander, S. P., Abbatt, J., Barker, J. R., Huie, R. E., Kolb, C. E., Kurylo, M. J., Orkin, V. L., Wilmouth, D. M., and Wine, P. H.: Chemical Kinetics and Photochemical Data for Use in Atmospheric Studies, Evaluation No. 18, JPL Publication 15-10, Jet Propulsion Laboratory, Pasadena, available at: https:// jpldataeval.jpl.nasa.gov/pdf/JPL_Publication_15-10.pdf (last access: 26 May 2021), 2015.
- Cabrera-Perez, D., Taraborrelli, D., Sander, R., and Pozzer, A.: Global atmospheric budget of simple monocyclic aromatic compounds, Atmos. Chem. Phys., 16, 6931–6947, https://doi.org/10.5194/acp-16-6931-2016, 2016.
- DeCosta, D. P. and Pincock, J. A.: Control of product distribution by Marcus type electron-transfer rates for the radical pair generated in benzylic ester photochemistry, J. Am. Chem. Soc., 111, 8948– 8950, https://doi.org/10.1021/ja00206a045, 1989.
- Doussin, J.-F. and Monod, A.: Structure–activity relationship for the estimation of OH-oxidation rate constants of carbonyl compounds in the aqueous phase, Atmos. Chem. Phys., 13, 11625– 11641, https://doi.org/10.5194/acp-13-11625-2013, 2013.
- Epstein, S. A. and Nizkorodov, S. A.: A comparison of the chemical sinks of atmospheric organics in the gas and aqueous phase, Atmos. Chem. Phys., 12, 8205–8222, https://doi.org/10.5194/acp-12-8205-2012, 2012.
- Ervens, B.: Modeling the Processing of Aerosol and Trace Gases in Clouds and Fogs, Chem. Rev., 115, 4157–4198, https://doi.org/10.1021/cr5005887, 2015.
- Ervens, B. and Volkamer, R.: Glyoxal processing by aerosol multiphase chemistry: towards a kinetic modeling framework of secondary organic aerosol formation in aqueous particles, Atmos. Chem. Phys., 10, 8219–8244, https://doi.org/10.5194/acp-10-8219-2010, 2010.
- Ervens, B., Turpin, B. J., and Weber, R. J.: Secondary organic aerosol formation in cloud droplets and aqueous particles (aq-SOA): a review of laboratory, field and model studies, Atmos.

Geosci. Model Dev., 14, 4103-4115, 2021

Chem. Phys., 11, 11069–11102, https://doi.org/10.5194/acp-11-11069-2011, 2011.

- Ervens, B., Renard, P., Tlili, S., Ravier, S., Clément, J.-L., and Monod, A.: Aqueous-phase oligomerization of methyl vinyl ketone through photooxidation – Part 2: Development of the chemical mechanism and atmospheric implications, Atmos. Chem. Phys., 15, 9109–9127, https://doi.org/10.5194/acp-15-9109-2015, 2015.
- Guenther, A. B., Jiang, X., Heald, C. L., Sakulyanontvittaya, T., Duhl, T., Emmons, L. K., and Wang, X.: The Model of Emissions of Gases and Aerosols from Nature version 2.1 (MEGAN2.1): an extended and updated framework for modeling biogenic emissions, Geosci. Model Dev., 5, 1471–1492, https://doi.org/10.5194/gmd-5-1471-2012, 2012.
- Hahnenstein, I., Albert, M., Hasse, H., Kreiter, C. G., and Maurer, G.: NMR Spectroscopic and Densimetric Study of Reaction Kinetics of Formaldehyde Polymer Formation in Water, Deuterium Oxide, and Methanol, Ind. Eng. Chem. Res., 34, 440–450, https://doi.org/10.1021/ie00041a003, 1995.
- Hens, K., Novelli, A., Martinez, M., Auld, J., Axinte, R., Bohn, B., Fischer, H., Keronen, P., Kubistin, D., Nölscher, A. C., Oswald, R., Paasonen, P., Petäjä, T., Regelin, E., Sander, R., Sinha, V., Sipilä, M., Taraborrelli, D., Tatum Ernest, C., Williams, J., Lelieveld, J., and Harder, H.: Observation and modelling of HO_x radicals in a boreal forest, Atmos. Chem. Phys., 14, 8723–8747, https://doi.org/10.5194/acp-14-8723-2014, 2014.
- Herrmann, H.: Kinetics of Aqueous Phase Reactions Relevant for Atmospheric Chemistry, Chem. Rev., 103, 4691–4716, https://doi.org/10.1021/cr020658q, 2003.
- Herrmann, H., Schaefer, T., Tilgner, A., Styler, S. A., Weller, C., Teich, M., and Otto, T.: Tropospheric Aqueous-Phase Chemistry: Kinetics, Mechanisms, and Its Coupling to a Changing Gas Phase, Chem. Rev., 115, 4259–4334, https://doi.org/10.1021/cr500447k, 2015.
- Hilborn, J. W. and Pincock, J. A.: Rates of decarboxylation of acyloxy radicals formed in the photocleavage of substituted 1naphthylmethyl alkanoates, J. Am. Chem. Soc., 113, 2683–2686, https://doi.org/10.1021/ja00007a049, 1991.
- Jacob, D. J.: Chemistry of OH in remote clouds and its role in the production of formic acid and peroxymonosulfate, J. Geophys. Res.-Atmos., 91, 9807–9826, https://doi.org/10.1029/JD091iD09p09807, 1986.
- Jarecka, D., Grabowski, W. W., Morrison, H., and Pawlowska, H.: Homogeneity of the Subgrid-Scale Turbulent Mixing in Large-Eddy Simulation of Shallow Convection, J. Atmos. Sci., 70, 2751–2767, https://doi.org/10.1175/JAS-D-13-042.1, 2013.
- Jenkin, M. E., Young, J. C., and Rickard, A. R.: The MCM v3.3.1 degradation scheme for isoprene, Atmos. Chem. Phys., 15, 11433–11459, https://doi.org/10.5194/acp-15-11433-2015, 2015.
- Jöckel, P., Tost, H., Pozzer, A., Brühl, C., Buchholz, J., Ganzeveld, L., Hoor, P., Kerkweg, A., Lawrence, M. G., Sander, R., Steil, B., Stiller, G., Tanarhte, M., Taraborrelli, D., van Aardenne, J., and Lelieveld, J.: The atmospheric chemistry general circulation model ECHAM5/MESSy1: consistent simulation of ozone from the surface to the mesosphere, Atmos. Chem. Phys., 6, 5067– 5104, https://doi.org/10.5194/acp-6-5067-2006, 2006.
- Jöckel, P., Kerkweg, A., Pozzer, A., Sander, R., Tost, H., Riede, H., Baumgaertner, A., Gromov, S., and Kern, B.: Development

cycle 2 of the Modular Earth Submodel System (MESSy2), Geosci. Model Dev., 3, 717–752, https://doi.org/10.5194/gmd-3-717-2010, 2010.

- Jöckel, P., Tost, H., Pozzer, A., Kunze, M., Kirner, O., Brenninkmeijer, C. A. M., Brinkop, S., Cai, D. S., Dyroff, C., Eckstein, J., Frank, F., Garny, H., Gottschaldt, K.-D., Graf, P., Grewe, V., Kerkweg, A., Kern, B., Matthes, S., Mertens, M., Meul, S., Neumaier, M., Nützel, M., Oberländer-Hayn, S., Ruhnke, R., Runde, T., Sander, R., Scharffe, D., and Zahn, A.: Earth System Chemistry integrated Modelling (ESCiMo) with the Modular Earth Submodel System (MESSy) version 2.51, Geosci. Model Dev., 9, 1153–1200, https://doi.org/10.5194/gmd-9-1153-2016, 2016.
- Jülich Supercomputing Centre: JUWELS: Modular Tier-0/1 Supercomputer at the Jülich Supercomputing Centre, J. Large-Scale Res. Fac., 5, A171, https://doi.org/10.17815/jlsrf-5-171, 2019.
- Lelieveld, J. and Crutzen, P. J.: Influences of cloud photochemical processes on tropospheric ozone, Nature, 343, 227–233, https://doi.org/10.1038/343227a0, 1990.
- Liang, J. and Jacob, D. J.: Effect of aqueous phase cloud chemistry on tropospheric ozone, J. Geophys. Res.-Atmos., 102, 5993– 6001, https://doi.org/10.1029/96JD02957, 1997.
- Lim, Y. B., Tan, Y., and Turpin, B. J.: Chemical insights, explicit chemistry, and yields of secondary organic aerosol from OH radical oxidation of methylglyoxal and glyoxal in the aqueous phase, Atmos. Chem. Phys., 13, 8651–8667, https://doi.org/10.5194/acp-13-8651-2013, 2013.
- Lin, G., Penner, J. E., Sillman, S., Taraborrelli, D., and Lelieveld, J.: Global modeling of SOA formation from dicarbonyls, epoxides, organic nitrates and peroxides, Atmos. Chem. Phys., 12, 4743– 4774, https://doi.org/10.5194/acp-12-4743-2012, 2012.
- Mayer, B. and Madronich, S.: Actinic flux and photolysis in water droplets: Mie calculations and geometrical optics limit, Atmos. Chem. Phys., 4, 2241–2250, https://doi.org/10.5194/acp-4-2241-2004, 2004.
- Meylan, W. M. and Howard, P. H.: Bond contribution method for estimating henry's law constants, Environ. Toxicol. Chem., 10, 1283–1293, https://doi.org/10.1002/etc.5620101007, 1991.
- Monod, A., Chevallier, E., Jolibois, R. D., Doussin, J., Picquet-Varrault, B., and Carlier, P.: Photooxidation of methylhydroperoxide and ethylhydroperoxide in the aqueous phase under simulated cloud droplet conditions, Atmos. Environ., 41, 2412–2426, https://doi.org/10.1016/j.atmosenv.2006.10.006, 2007.
- Mouchel-Vallon, C., Deguillaume, L., Monod, A., Perroux, H., Rose, C., Ghigo, G., Long, Y., Leriche, M., Aumont, B., Patryl, L., Armand, P., and Chaumerliac, N.: CLEPS 1.0: A new protocol for cloud aqueous phase oxidation of VOC mechanisms, Geosci. Model Dev., 10, 1339–1362, https://doi.org/10.5194/gmd-10-1339-2017, 2017.
- Nölscher, A., Butler, T., Auld, J., Veres, P., Muñoz, A., Taraborrelli, D., Vereecken, L., Lelieveld, J., and Williams, J.: Using total OH reactivity to assess isoprene photooxidation via measurement and model, Atmos. Environ., 89, 453–463, https://doi.org/10.1016/j.atmosenv.2014.02.024, 2014.
- Piesiak, A., Schuchmann, M. N., Zegota, H., and von Sonntag, C.: β-Hydroxyethylperoxyl radicals: a study of the γ-radiolysis andpulse radiolysis of ethylene in oxygenated aqueous solutions, Z. Naturforsch., 39, 1262–1267, 1984.
- Poulain, L., Katrib, Y., Isikli, E., Liu, Y., Wortham, H., Mirabel, P., Calvé, S. L., and Monod, A.: In-cloud multiphase behaviour of

Geosci. Model Dev., 14, 4103-4115, 2021

https://doi.org/10.5194/gmd-14-4103-2021

acetone in the troposphere: Gas uptake, Henry's law equilibrium and aqueous phase photooxidation, Chemosphere, 81, 312–320, https://doi.org/10.1016/j.chemosphere.2010.07.032, 2010.

- Rosanka, S., Franco, B., Clarisse, L., Coheur, P.-F., Wahner, A., and Taraborrelli, D.: Organic pollutants from tropical peatland fires: regional influences and its impact on lower stratospheric ozone, Atmos. Chem. Phys. Discuss. [preprint], https://doi.org/10.5194/acp-2020-1130, in review, 2020.
- Rosanka, S., Sander, R., Franco, B., Wespes, C., Wahner, A., and Taraborrelli, D.: Oxidation of low-molecular-weight organic compounds in cloud droplets: global impact on tropospheric oxidants, Atmos. Chem. Phys., 21, 9909–9930, https://doi.org/10.5194/acp-21-9909-2021, 2021a.
- Rosanka, S., Sander, R., Wahner, A., and Taraborrelli, D.: Model output from CAABA/MECCA obtained during the development of JAMOC [Data set], Jülich DATA, https://doi.org/10.26165/JUELICH-DATA/SD9F6B, 2021b.
- Ruggaber, A., Dlugi, R., Bott, A., Forkel, R., Herrmann, H., and Jacobi, H.-W.: Modelling of radiation quantities and photolysis frequencies in the aqueous phase in the troposphere, Atmos. Environ., 31, 3137–3150, https://doi.org/10.1016/S1352-2310(97)00058-7,1997.
- Rumble, J. R. (Ed.): CRC Handbook of Chemistry and Physics, 101st edn., CRC Press, Boca Raton, FL, 2020.
- Sander, R.: Modeling Atmospheric Chemistry: Interactions between Gas-Phase Species and Liquid Cloud/Aerosol Particles, Surv. Geophys., 20, 1–31, https://doi.org/10.1023/A:1006501706704, 1999.
- Sander, R.: Compilation of Henry's law constants (version 4.0) for water as solvent, Atmos. Chem. Phys., 15, 4399–4981, https://doi.org/10.5194/acp-15-4399-2015, 2015.
- Sander, R.: Chemistry As A Boxmodel Application / Module Efficiently Calculating the Chemistry of the Atmosphere, available at: https://gitlab.com/RolfSander/caaba-mecca, last access: 25 May 2021a.
- Sander, R.: The community atmospheric chemistry box model CAABA/MECCA [Data set], version 4.5.0, Zenodo, https://doi.org/10.5281/zenodo.4707938, 2021b.
- Sander, R., Jöckel, P., Kirner, O., Kunert, A. T., Landgraf, J., and Pozzer, A.: The photolysis module JVAL-14, compatible with the MESSy standard, and the JVal PreProcessor (JVPP), Geosci. Model Dev., 7, 2653–2662, https://doi.org/10.5194/gmd-7-2653-2014, 2014.
- Sander, R., Baumgaertner, A., Cabrera-Perez, D., Frank, F., Gromov, S., Grooß, J.-U., Harder, H., Huijnen, V., Jöckel, P., Karydis, V. A., Niemeyer, K. E., Pozzer, A., Riede, H., Schultz, M. G., Taraborrelli, D., and Tauer, S.: The community atmospheric chemistry box model CAABA/MECCA-4.0, Geosci. Model Dev., 12, 1365–1385, https://doi.org/10.5194/gmd-12-1365-2019, 2019.
- Schuchmann, M. N., Zegota, H., and von Sonntag, C.: Acetateperoxyl radicals, O₂CH₂CO₂⁻: a study on the γ-radiolysis andpulse radiolysis of acetate in oxygenated aqueous solutions, Z. Naturforsch. Pt. B, 40, 215–221, 1985.
- Schwartz, S. E.: Mass-Transport Considerations Pertinent to Aqueous Phase Reactions of Gases in Liquid-Water Clouds, in: Chemistry of Multiphase Atmospheric Systems, edited by: Jaeschke, W., Springer Berlin Heidelberg, Berlin, Heidelberg, 415–471, 1986.

- Staehelin, J. and Hoigné, J.: Decomposition of ozone in water in the presence of organic solutes acting as promoters and inhibitors of radical chain reactions, Environ. Sci. Technol., 19, 1206–1213, https://doi.org/10.1021/es00142a012, 1985.
- Staehelin, J., Buehler, R. E., and Hoigné, J.: Ozone decomposition in water studied by pulse radiolysis. 2. Hydroxyl and hydrogen tetroxide (HO4) as chain intermediates, J. Phys. Chem., 88, 5999–6004, https://doi.org/10.1021/j150668a051, 1984.
- Tan, Y., Perri, M. J., Seitzinger, S. P., and Turpin, B. J.: Effects of Precursor Concentration and Acidic Sulfate in Aqueous Glyoxal–OH Radical Oxidation and Implications for Secondary Organic Aerosol, Environ. Sci. Technol., 43, 8105–8112, https://doi.org/10.1021/es901742f, 2009.
- Taraborrelli, D., Lawrence, M. G., Butler, T. M., Sander, R., and Lelieveld, J.: Mainz Isoprene Mechanism 2 (MIM2): an isoprene oxidation mechanism for regional and global atmospheric modelling, Atmos. Chem. Phys., 9, 2751–2777, https://doi.org/10.5194/acp-9-2751-2009, 2009.
- Taraborrelli, D., Lawrence, M. G., Crowley, J. N., Dillon, T. J., Gromov, S., Groß, C. B. M., Vereecken, L., and Lelieveld, J.: Hydroxyl radical buffered by isoprene oxidation over tropical forests, Nat. Geosci., 5, 190–193, https://doi.org/10.1038/ngeo1405, 2012.
- Tie, X., Madronich, S., Walters, S., Edwards, D. P., Ginoux, P., Mahowald, N., Zhang, R., Lou, C., and Brasseur, G.: Assessment of the global impact of aerosols on tropospheric oxidants, J. Geophys. Res.-Atmos., 110, D03204, https://doi.org/10.1029/2004JD005359, 2005.
- Tilgner, A., Bräuer, P., Wolke, R., and Herrmann, H.: Modelling multiphase chemistry in deliquescent aerosols and clouds using CAPRAM3.0i, J. Atmos. Chem., 70, 221–256, https://doi.org/10.1007/s10874-013-9267-4, 2013.
- Tost, H., Jöckel, P., Kerkweg, A., Sander, R., and Lelieveld, J.: Technical note: A new comprehensive SCAVenging submodel for global atmospheric chemistry modelling, Atmos. Chem. Phys., 6, 565–574, https://doi.org/10.5194/acp-6-565-2006, 2006.
- Tost, H., Jöckel, P., Kerkweg, A., Pozzer, A., Sander, R., and Lelieveld, J.: Global cloud and precipitation chemistry and wet deposition: tropospheric model simulations with ECHAM5/MESSy1, Atmos. Chem. Phys., 7, 2733–2757, https://doi.org/10.5194/acp-7-2733-2007, 2007.
- United States Environmental Protection Agency (US EPA): Estimation Programs Interface Suite[™] for Microsoft® Windows, Washington, DC, USA, 2012.
- Villalta, P. W., Lovejoy, E. R., and Hanson, D. R.: Reaction probability of peroxyacetyl radical on aqueous surfaces, Geophys. Res. Lett., 23, 1765–1768, https://doi.org/10.1029/96GL01286, 1996.
- von Sonntag, C.: The chemical basis of radiation biology, Taylor & Francis London, 1987.
- von Sonntag, C. and Schuchmann, H.-P.: Peroxyl Radicals in Aqueous Solutions, in: The Chemistry of Free Radicals: Peroxyl Radicals, Wiley, New York, 1997.
- Yamamoto, S. and Back, R. A.: The gas-phase photochemistry of oxalic acid, J. Phys. Chem., 89, 622–625, https://doi.org/10.1021/j100250a014, 1985.
- Zegota, H., Schuchmann, M. N., Schulz, D., and von Sonntag, C.: Acetonylperoxyl radicals, CH₃COCH₂O₂: A study on the γradiolysis and pulse radiolysis of acetone in oxygenated aqueoussolutions, Z. Naturforsch., 41, 1015–1022, 1986.

https://doi.org/10.5194/gmd-14-4103-2021

Geosci. Model Dev., 14, 4103-4115, 2021

Chapter 6

Oxidation of low-molecular-weight organic compounds in cloud droplets: global impact on tropospheric oxidants

Rosanka, S., Sander, R., Franco, B., Wespes, C., Wahner, A., and Taraborrelli, D.: Oxidation of low-molecular-weight organic compounds in cloud droplets: global impact on tropospheric oxidants, Atmospheric Chemistry and Physics, 21, 9909–9930, https://doi.org/10.5194/acp-21-9909-2021, 2021b

General information:

The manuscript has been submitted on 6 October 2020 and it has been published on 1 July 2021. The authors hold the copyright of this work (©Author(s) 2021), which is distributed under the Creative Commons Attribution 4.0 License¹.

Importance for this thesis and the author's contribution:

In this study, the importance of explicit in-cloud OVOC oxidation is addressed on a global scale. It contributes to the assessment of the representation of aqueous-phase OVOC chemistry and VOC emissions in global models. This is further discussed in Sect. 8.4.

The idea for this study was developed together with Domenico Taraborrelli. I implemented JAMOC into EMAC, performed the simulations, and analysed the data. I discussed the results with all co-authors. I created all figures and wrote the manuscript. Further information and the contributions of all co-authors are available in the manuscript's 'Author contributions' section.

¹https://creativecommons.org/licenses/by/4.0/ (last access: 6 September 2020)

Atmos. Chem. Phys., 21, 9909–9930, 2021 https://doi.org/10.5194/acp-21-9909-2021 © Author(s) 2021. This work is distributed under the Creative Commons Attribution 4.0 License.





Oxidation of low-molecular-weight organic compounds in cloud droplets: global impact on tropospheric oxidants

Simon Rosanka¹, Rolf Sander², Bruno Franco³, Catherine Wespes³, Andreas Wahner¹, and Domenico Taraborrelli¹

¹Institute of Energy and Climate Research: Troposphere (IEK-8), Forschungszentrum Jülich GmbH, Jülich, Germany

²Atmospheric Chemistry Department, Max Planck Institute for Chemistry, Mainz, Germany

³Spectroscopy, Quantum Chemistry and Atmospheric Remote Sensing (SQUARES),

Université libre de Bruxelles (ULB), Brussels, 1050, Belgium

Correspondence: Simon Rosanka (s.rosanka@fz-juelich.de)

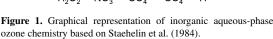
Received: 6 October 2020 – Discussion started: 4 November 2020 Revised: 2 March 2021 – Accepted: 7 April 2021 – Published: 1 July 2021

Abstract. In liquid cloud droplets, superoxide anion $(O_{2(aq)}^{-})$ is known to quickly consume ozone $(O_{3(aq)})$, which is relatively insoluble. The significance of this reaction as a tropospheric O_3 sink is sensitive to the abundance of $O_{2(aq)}^$ and therefore to the production of its main precursor, the hydroperoxyl radical (HO_{2(aq)}). The aqueous-phase oxidation of oxygenated volatile organic compounds (OVOCs) is the major source of $\mathrm{HO}_{2(aq)}$ in cloud droplets. Hence, the lack of explicit aqueous-phase chemical kinetics in global atmospheric models leads to a general underestimation of clouds as O₃ sinks. In this study, the importance of in-cloud OVOC oxidation for tropospheric composition is assessed by using the Chemistry As A Boxmodel Application (CAABA) and the global ECHAM/MESSy Atmospheric Chemistry (EMAC) model, which are both capable of explicitly representing the relevant chemical transformations. For this analysis, three different in-cloud oxidation mechanisms are employed: (1) one including the basic oxidation of $SO_{2(aq)}$ by $O_{3(aq)}$ and $H_2O_{2(aq)}$, which thus represents the capabilities of most global models; (2) the more advanced standard EMAC mechanism, which includes inorganic chemistry and simplified degradation of methane oxidation products; and (3) the detailed in-cloud OVOC oxidation scheme Jülich Aqueousphase Mechanism of Organic Chemistry (JAMOC). By using EMAC, the global impact of each mechanism is assessed focusing mainly on tropospheric volatile organic compounds (VOCs), HO_x ($HO_x = OH + HO_2$), and O_3 . This is achieved by performing a detailed HO_x and O_3 budget analysis in the gas and aqueous phase. The resulting changes are evaluated against O3 and methanol (CH3OH) satellite observations from the Infrared Atmospheric Sounding Interferometer (IASI) for 2015. In general, the explicit in-cloud oxidation leads to an overall reduction in predicted OVOC levels and reduces EMAC's overestimation of some OVOCs in the tropics. The in-cloud OVOC oxidation shifts the HO₂ production from the gas to the aqueous phase. As a result, the O₃ budget is perturbed with scavenging being enhanced and the gasphase chemical losses being reduced. With the simplified incloud chemistry, about 13 Tg yr^{-1} of O₃ is scavenged, which increases to 336 Tg yr^{-1} when JAMOC is used. The highest O₃ reduction of 12 % is predicted in the upper troposphere– lower stratosphere (UTLS). These changes in the free troposphere significantly reduce the modelled tropospheric ozone columns, which are known to be generally overestimated by EMAC and other global atmospheric models.

1 Introduction

Aqueous-phase chemistry in cloud droplets differs significantly from gas-phase chemistry, mainly due to photolysis enhanced by scattering effects within cloud droplets (Bott and Zdunkowski, 1987; Mayer and Madronich, 2004), faster reaction rates, and chemical reactions that do not occur in the gas phase (Herrmann, 2003; Epstein and Nizkorodov, 2012). Moreover, the conversion of nitrogen monoxide (NO) to nitrogen dioxide (NO₂) by peroxy radicals (RO₂) essentially does not take place in liquid droplets because NO is very insoluble (Lelieveld and Crutzen, 1990). Compared to gas-phase chemistry, models of aqueous-phase chemistry

Published by Copernicus Publications on behalf of the European Geosciences Union.



still suffer from large uncertainties, and most global models only include rudimentary implementations (Ervens, 2015). In general, warm (liquid) clouds can act as a sink for ozone (O₃) and its precursors in the troposphere. Figure 1 gives an overview of the inorganic aqueous-phase chemistry for O_{3(aq)} according to the mechanism by Staehelin et al. (1984). When O₃ is taken up into cloud droplets, it is mainly destroyed via

$$O_{3(aq)} + O_{2(aq)}^{-} \to O_{3(aq)}^{-} + O_{2(aq)}$$
 (R1)

The superoxide anion $(O_{2(aq)}^{-})$ is in equilibrium with its conjugate acid, the hydroperoxyl radical $(HO_{2(aq)})$:

$$\mathrm{HO}_{2(\mathrm{aq})} \rightleftharpoons \mathrm{O}_{2(\mathrm{aq})}^{-} + \mathrm{H}_{(\mathrm{aq})}^{+} \,. \tag{R2}$$

Here, $HO_{2(aq)}$ is either scavenged from the gas phase or produced by photo-oxidation inside the cloud droplet. The realistic representation of clouds as O₃ sinks is thus sensitive to a proper representation of $HO_{2(aq)}$ in cloud droplets.

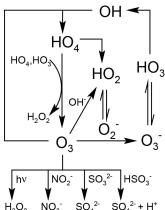
The importance of aqueous-phase chemistry for tropospheric O3 has already been the topic of many earlier studies. Lelieveld and Crutzen (1990) proposed that clouds strongly influence O₃, HO_x (HO_x = HO₂ + OH), and NO_x (NO_x = $NO + NO_2$). They concluded that under high- NO_x conditions, the net O₃ production is decreased by as much as 40 % at particular regions affected by clouds. However, Liang and Jacob (1997) suggested that Lelieveld and Crutzen (1990) grossly overestimated the impact of clouds on O₃ because they made the assumption that the methyl peroxy radical (CH₃O₂) could have the same solubility as HO₂. They predicted that clouds reduce tropospheric O₃ by less than 3 % in the tropics and at mid-latitudes during summer. A major aqueous-phase source of HO2(aq) is the oxidation of watersoluble oxygenated volatile organic compounds (OVOCs). However, by not considering additional in-cloud HO_{2(aq)}

Atmos. Chem. Phys., 21, 9909-9930, 2021

sources, Liang and Jacob (1997) underestimated $O_{2(aq)}^{-}$ concentrations dampening the in-cloud destruction of $O_{3(aq)}$. Due to these changes in the gas-phase oxidation budgets, clouds indirectly impact the formation of secondary organic aerosols (SOAs). Further, the in-cloud oxidation of OVOC leads to the formation and destruction of SOA precursors. Therefore, clouds can act as SOA sources (Blando and Turpin, 2000), and modelling studies suggest that clouds may contribute on the same order of magnitude to the SOA formation as gas-phase sources (Ervens et al., 2011; Ervens, 2015; Lin et al., 2012).

It is thus desirable to properly represent aqueous-phase chemistry in global models. Unfortunately, the detailed representation of aqueous-phase chemistry comes at a high computational cost. Thus, compared to gas-phase chemistry, aqueous-phase chemistry is poorly represented in most regional and global models. Further, it is often limited to basic sulfur dioxide (SO2(aq)) oxidation as the only incloud O3(aq) destruction pathway in the aqueous phase (Ervens, 2015). The reduced Chemical Aqueous Phase Radical Mechanism (CAPRAM-RED) is based on CAPRAM 3.0i (Tilgner and Herrmann, 2010) and represents about 200 reactions (Deguillaume et al., 2009). So far, it has been applied in 2-D applications using the regional chemistry transport model COSMO-MUSCAT (Deguillaume et al., 2009; Schrödner et al., 2014). On a global scale, Myriokefalitakis et al. (2011) studied the formation of oxalate using an explicit aqueous-phase mechanism using about 50 reactions in an offline 3-D model. When investigating present online global modelling capabilities, the global ECHAM/MESSy Atmospheric Chemistry (EMAC) model constitutes an exception. The technical advances implemented by Tost et al. (2006) allow an explicit representation of aqueous-phase processes. EMAC's standard aqueous-phase mechanism represents more than 150 reactions and even includes a simplified degradation scheme of methane oxidation products (Tost et al., 2007). However, an extensive and explicit incloud OVOC oxidation scheme suitable for EMAC and other global models in general has not been available. By neglecting in-cloud OVOC oxidation, aqueous-phase HO2(aq) concentrations are very likely underestimated. Thus, it is expected that global atmospheric models underestimate clouds as O3 sinks. In order to make a detailed in-cloud OVOC oxidation scheme readily available for box as well as for regional and global simulations that is affordable with modern supercomputing facilities, we have developed the Jülich Aqueous-phase Mechanism of Organic Chemistry (JAMOC) and implemented it into the atmospheric chemistry mechanism Module Efficiently Calculating the Chemistry of the Atmosphere (MECCA) in our companion paper by Rosanka et al. (2021). In JAMOC, the phase transfer of species containing up to 10 carbon atoms is taken into account, and a selection of species containing up to 4 carbon atoms is considered to react in the aqueous phase, resulting in more than 1000 reactions. Isoprene (C5H8), the most abundantly emit-

https://doi.org/10.5194/acp-21-9909-2021



ted volatile organic compound (VOC), is not explicitly dissolved but many of its oxidation products explicitly react inside cloud droplets. Here, OVOC reactions with hydroxyl radicals (OH_(aq)) are implemented as the main daytime oxidation pathway, whereas nitrate radicals (NO_{3(aq)}) represent the main nighttime oxidant.

In this study, JAMOC is implemented into the global model EMAC (Sect. 2) and its importance for tropospheric VOCs, HO_x , and O_3 is addressed. The performance of JAMOC is compared to the performance of an aqueous-phase mechanism including only minimal aqueous-phase chemistry and to that of the standard mechanism of EMAC (each presented in Sect. 2.1). In order to understand the mechanism behind the impact of in-cloud OVOC oxidation on a single air parcel, a box-model study is performed in Sect. 3. Afterwards, the impact on a global scale is analysed (Sect. 4). The analysis focuses on a selection of VOCs, HO_x , and O_3 . The multiphase chemistry of JAMOC is expected to impact tropospheric organic acids, which will be the topic of a further study. When considering the global O3 budget, odd oxygen (O_x) is analysed to account for rapid cycling between species of the O_x family. In the scope of this study, O_x is defined as

$$O_x \equiv O + O_3 + NO_2 + 2 \times NO_3 + 3 \times N_2O_5 + HNO_3$$

+ HNO_4 + ClO + HOCl + ClNO_2 + 2 × ClNO_3
+ BrO + HOBr + BrNO_2 + 2 × BrNO_3 + PANs
+ PNs + ANs + NPs, (1)

where PANs are peroxyacyl nitrates, PNs are alkyl peroxy nitrates, ANs are alkyl nitrates, and NPs are nitrophenols. In Sect. 4, all EMAC simulations performed are evaluated against satellite observations of O_3 and methanol (CH₃OH) obtained from the Infrared Atmospheric Sounding Interferometer (IASI). Model uncertainties are discussed in Sect. 5, followed by a general conclusion (Sect. 6).

2 Modelling approach

The aqueous- and gas-phase mechanisms are presented in Sect. 2.1. They are used within two different modelling frameworks: a box model and a global atmospheric model. The box model, used to investigate the local impact on an air parcel, is presented in Sect. 2.2, and the global chemical atmospheric model is presented in Sect. 2.3. Section 2.4 provides an overview of all simulations performed in this study.

2.1 The chemical mechanisms

The study is based on the comparison of three different aqueous-phase mechanisms (Sect. 2.1.1). While they are characterised by different levels of complexity, especially in terms of the species and reactions taken into account, they are all coupled to the same gas-phase mechanism (Sect. 2.1.2).

https://doi.org/10.5194/acp-21-9909-2021

2.1.1 Aqueous phase

The first aqueous-phase mechanism includes the uptake of a few soluble compounds, their acid-base equilibria, and the oxidation of $SO_{2(aq)}$ by $O_{3(aq)}$ and $H_2O_{2(aq)}$. This mechanism was applied by Jöckel et al. (2006) and is considered to represent the capabilities of most global models (Ervens, 2015). The second aqueous-phase mechanism includes an advanced scheme, representing more than 150 reactions (Tost et al., 2007; Jöckel et al., 2016). It includes in-cloud HO_{x(aq)} chemistry and the destruction of $O_{3(aq)}$ by $O_{2(aq)}^{-}$, but it misses a detailed in-cloud OVOC oxidation scheme. This mechanism can be considered the current standard mechanism used in EMAC. The last aqueousphase mechanism is the complex OVOC oxidation scheme JAMOC developed in our companion paper by Rosanka et al. (2021). This mechanism is based on the box-model mechanism Cloud Explicit Physico-chemical Scheme (CLEPS 1.0; Mouchel-Vallon et al., 2017). In order to make it applicable for global models, Rosanka et al. (2021) reduced the number of aqueous-phase species to a selection containing up to 4 carbon atoms. JAMOC represents the photo-oxidation of all species containing 1 and 2 carbon atoms represented in CLEPS but limits the photo-oxidation of species with 3 or 4 carbon atoms to the major products from C₅H₈ oxidation (i.e. methylglyoxal, methacrolein, and methyl vinyl ketone) and the in-cloud sources of methylglyoxal. Still, the phase transfer of soluble species containing up to 10 carbon atoms is represented in JAMOC. In addition to CLEPS, Rosanka et al. (2021) extended JAMOC by (1) simulating hydration and dehydration explicitly; (2) taking the oligomerisation of formaldehyde, glyoxal, and methylglyoxal into account; (3) adding further aqueous-phase photolysis reactions; and (4) considering the gas-phase photo-oxidation of new outgassed species. Overall, JAMOC represents the phase transfer of 350 species, 43 equilibria (acid-base and hydration), and more than 280 photo-oxidation reactions. A complete description of JAMOC, including a list of all reactions, is available in Rosanka et al. (2021). Even though Fenton's chemistry is an in-cloud source of OH(aq), this chemistry is not considered in this study (switched off in JAMOC) due to missing global iron (Fe) distributions and emissions in EMAC. The associated uncertainties for excluding this OH(aq) sources are discussed in Sect. 5.

2.1.2 Gas phase

The Mainz Organic Mechanism (MOM; Sander et al., 2019) is used to model gas-phase chemistry, containing an extensive oxidation scheme for isoprene (Taraborrelli et al., 2009, 2012; Nölscher et al., 2014), monoterpenes (Hens et al., 2014), and aromatics (Cabrera-Perez et al., 2016). In addition, comprehensive reaction schemes are considered for the modelling of the chemistry of NO_x , HO_x , CH_4 , and anthropogenic linear hydrocarbons. VOCs are oxidised by

Atmos. Chem. Phys., 21, 9909-9930, 2021

OH, O₃, and NO₃, whereas RO₂ reacts with HO₂, NO_x, and NO₃ and undergoes self- and cross-reactions (Sander et al., 2019). When the complex in-cloud OVOC oxidation scheme JAMOC is coupled to MOM, MOM is modified following the gas-phase additions as described in Rosanka et al. (2021).

2.2 Chemistry box model CAABA

Each of the three mechanisms is implemented in the Chemistry As A Boxmodel Application (CAABA; Sander et al., 2019) in order to investigate their implications for a single air parcel under predefined atmospheric conditions. The MECCA submodel in CAABA is capable of numerically integrating the multiphase chemical mechanism as one single system of ordinary differential equations (ODEs) with appropriate phase-transfer reactions (Sander, 1999; Kerkweg et al., 2007). The Kinetic PreProcessor (KPP version 2.2.3; Sandu and Sander, 2006) is used in MECCA to integrate these ODE systems. Further, photolysis, emissions and dry deposition of chemical species, and the exchange with other air masses outside the box (entrainment) are represented in a simplified manner.

In this study, an air parcel during summer is simulated at a mid-latitude with a constant temperature of 278 K and a relative humidity of 100 %. The same initial conditions are used as proposed in Rosanka et al. (2021, see their Table 3), but the NO emissions are neglected in this study. In order to represent a realistic atmospheric cloud event and investigate the impact of the newly developed aqueous-phase mechanism, three atmospheric conditions are modelled during the simulated day. First, CAABA is initialised at 00:00 UTC, and no cloud droplets are present until 12:00 UTC. At 12:00 UTC a cloud is formed with droplet radii of 20 μ m and a liquid water content of 0.3 g m⁻³. After 1 h, the cloud evaporates and all species outgas. The rest of the day is simulated using the same conditions as before the cloud event.

2.3 Global model EMAC

The ECHAM/MESSy Atmospheric Chemistry (EMAC) model is a numerical chemistry and climate simulation system that includes submodels describing tropospheric and middle atmospheric processes and their interaction with oceans, land, and human influences (Jöckel et al., 2010). It uses the second version of the Modular Earth Submodel System (MESSy2) to link multi-institutional computer codes. The core atmospheric model is the fifth-generation European Centre Hamburg general circulation model (ECHAM5; Roeckner et al., 2003). For the present study, EMAC (ECHAM5 version 5.3.02, MESSy version 2.54.0) is used at T63L90MA resolution, i.e. with a spherical truncation of T63 (corresponding to a quadratic Gaussian grid of approximately 1.875° by 1.875° in latitude and longitude) with 90 vertical hybrid pressure levels up to 0.01 hPa.

In contrast to CAABA, gas- and aqueous-phase chemistry are calculated separately. In order to model the gasphase mechanism MOM in the troposphere and stratosphere, the submodel MECCA is used. The SCAVenging submodel (SCAV; Tost et al., 2006) is used to simulate the removal of trace gases and aerosol particles by clouds and precipitation. SCAV calculates the transfer of species into and out of rain and cloud droplets using the Henry's law equilibrium, acid dissociation equilibria, oxidation-reduction reactions, heterogeneous reactions on droplet surfaces, and aqueousphase photolysis reactions (Tost et al., 2006). In this study, SCAV is used to calculate the three aqueous-phase mechanisms presented in Sect. 2.1.1. Like MECCA, SCAV treats the aqueous-phase mechanism as an ODE system and uses KPP (version 1) to solve it. This operator splitting is necessary because the ODE systems resulting from the combination of gas-phase and in-cloud aqueous-phase mechanisms would suffer from (1) a higher stiffness due to fast acid-base equilibria and phase-transfer reactions and (2) load imbalances on high-performance computing (HPC) systems due to the sparsity of clouds. In both MECCA and to some degree SCAV, tagging systems are used to calculate detailed gasand aqueous-phase O_x and HO_x budgets. These systems allow the estimation of the full implications of the aqueousphase mechanism for atmospheric chemistry. The tagging system of MECCA is more sophisticated and allows for obtaining reaction rates from multiple reactions and combining them into a single tracer (Gromov et al., 2010). For the tropospheric O_x budget, the gas-phase chemical production and loss and the scavenging and wet deposition are taken into account by using MECCA and SCAV, respectively. Additionally, the dry deposition of O_x and many MOM species is calculated by the submodel Dry DEPosition (DDEP; Kerkweg et al., 2006) using its default scheme.

The MESSy submodel Model of Emissions of Gases and Aerosols from Nature (MEGAN) is used to model biogenic VOC emissions (Guenther et al., 2006). Global isoprene emissions are scaled to the best estimate of Sindelarova et al. (2014), which is 595 Tg yr^{-1} . Biomass burning emission fluxes are calculated using the MESSy submodel BIOBURN, which calculates these fluxes based on biomass burning emission factors and dry matter combustion rates. For the latter, Global Fire Assimilation System (GFAS) data are used, which are based on satellite observations of fire radiative power from the Moderate Resolution Imaging Spectroradiometer (MODIS) satellite instruments (Kaiser et al., 2012). The biomass burning emission factors for VOCs are based on Akagi et al. (2011).

The submodel SORBIT (Jöckel et al., 2010) is used to sample the model state along sun-synchronous satellite orbits, at the time of the satellite overpass, and to compare the model outputs to satellite observations obtained from the Infrared Atmospheric Sounding Interferometer (IASI, Clerbaux et al., 2009) on board the Metop-A (IASI-A) and Metop-B (IASI-B) satellites. In particular, Fast Opti-

https://doi.org/10.5194/acp-21-9909-2021

9913

mal Retrievals on Layers for IASI Ozone (FORLI-O3, version 20151001; see Hurtmans et al., 2012, for a description of the retrievals) is used for the comparison of tropospheric O₃ columns. In general, when analysing tropospheric burdens and budgets, the standard EMAC tropopause definition is used. Here, the tropopause is defined in the extratropics using potential vorticity, whereas temperature lapse rates are used in the tropics (Jöckel et al., 2006). However, when comparing modelled tropospheric O₃ columns to IASI-FORLI measurements, the troposphere is defined as ranging from the ground to 300 hPa in order to limit the influences of the stratospheric O₃ but to include the altitude of maximum sensitivity of IASI in the troposphere (Wespes et al., 2017). Moreover, this allows the avoiding of larger errors that affect the O3 retrievals in the upper troposphere-lower stratosphere (UTLS) (Wespes et al., 2016) and that result in a positive column bias (Boynard et al., 2016). The evaluation of simulation results against global observational datasets of VOC abundance can be performed for only a few species. Daily global distributions of methanol total columns are available from IASI-A and IASI-B observations, using a neuralnetwork-based retrieval approach (Franco et al., 2018). Due to the limited vertical information on methanol that is contained in the IASI spectra, only total columns have been retrieved. Since the neural-network-based retrievals do not rely on scene-dependent a priori information, no averaging kernels are produced and the retrieved total columns are meant to be compared at face value with model data (see Franco et al., 2018, and references therein). For this purpose, the IASI methanol measurements have been daily averaged on the EMAC T63 spatial grid. The comparisons with IASI O₃ and methanol data are associated with some observational uncertainties. IASI retrievals are obtained in the thermal infrared range, resulting in an especially high sensitivity to clouds. Appropriate filters are applied in order to account for cloud-contaminated IASI scene observations. These filters are based on defined cloud cover thresholds, using information from the EUMETCast operational processing system (August et al., 2012). The fractional cloud cover threshold depends on the species observed. For O3 and methanol, all observations with a fractional cloud cover above 13 % (Wespes et al., 2017) and 25 % (Franco et al., 2018) have been excluded, respectively. The IASI methanol retrievals are less sensitive to the presence of residual clouds since no radiative transfer model is used, resulting in a higher threshold for methanol. Of course, it cannot be completely ruled out that individual IASI measurements are locally affected by residual clouds that passed the filtering. However, due to the huge dataset used for the seasonal averages, it is considered that such an effect is diluted and is globally negligible.

2.4 Simulations performed

In both modelling frameworks, multiple simulations are performed. In CAABA, the impact of each aqueous-phase

mechanism on a single air parcel is investigated. For comparison, the same day is simulated in CAABA using the same initial conditions but excluding the specific cloud event at 12:00 UTC. The global impact is investigated by performing a reference and two sensitivity simulations with EMAC. Global simulations without any in-cloud aqueousphase chemistry lead to unrealistic concentrations of O₃ and other chemical species (Tost et al., 2007). Therefore, the reference simulation includes the minimal scavenging mechanism (in the following called Scm). The two sensitivity simulations use the standard EMAC (in the following called ScSta) and the detailed OVOC oxidation aqueousphase mechanism (in the following called ScJAMOC). For consistency, the same simulation names are used for the CAABA simulations. In EMAC, the years 2014 and 2015 are simulated, where 2014 is discarded as spin-up. A summary of the gas- and aqueous-phase mechanisms used in each CAABA and EMAC simulation performed in this study is given in Table 1. All simulations were performed at the Jülich Supercomputing Centre with the JURECA and JUWELS clusters (Jülich Supercomputing Centre, 2018, 2019).

3 Box-model results

Figure 2 shows the time evolution of selected gas-phase species for the different aqueous-phase mechanisms Scm, ScSta, and ScJAMOC for the cloud scenario of CAABA (see Sect. 2.2). For comparison, the results of the no-cloud scenario are also shown. Both Scm and ScSta have only little impact on most of the OVOCs explicitly treated in JAMOC. For some OVOCs, the phase transfer considered in Scm and ScSta leads to reduced gas-phase concentrations during the cloud event. After the cloud evaporates, gas-phase concentrations are slightly higher compared to the no-cloud scenario, since the OVOCs transferred into the cloud droplet generally do not oxidise. Within ScSta, a subset of these OVOCs (containing one carbon atom) are oxidised, leading to a slight reduction compared to Scm. In contrast, ScJAMOC efficiently removes OVOCs, leading to reduced OVOC concentrations overall. Glyoxal, one of the OVOC examples presented in Fig. 2, is completely removed from the gas phase and quickly hydrated within the cloud droplet. The irreversible oxidation of its hydrated forms and oligomers leads to a reduction in incloud glyoxal concentrations. In the gas-phase, glyoxal itself is produced by the oxidation of hydrocarbons. Due to low aqueous-phase HO_x concentrations during the cloud event, the oxidation of these hydrocarbons is reduced. After the cloud evaporates, the higher hydrocarbon concentrations lead to some glyoxal being produced.

Each mechanism leads to changes in most gas-phase radical concentrations. As soon as the cloud droplets form, gasphase HO_x is reduced due to the uptake of radicals and radical precursors within the first few minutes. This becomes evident when inspecting the results of Scm: in this mecha-

Table 1. Characteristics of the gas- and aqueous-phase mechanism used for each simulation performed in this study using CAABA and EMAC.

	Gas-phase	Aqueous-phase mechanism				
Simulation	mechanism	Phase transfer	Equilibria ^a	Oxidation	Photolysis	Original reference
Scm	MOM ^b	14	12	3	-	Jöckel et al. (2006) ^c
ScSta	MOM ^b	34	17	58	3	Tost et al. (2007)
ScJAMOC	MOM ^{b, d}	350	43	266	23	Rosanka et al. (2021)

^a Acid-base and hydration equilibria. ^b Mainz Organic Mechanism (MOM; Sander et al., 2019). ^c Representative of most global models (see Table 1 in Ervens, 2015). ^d Modified to represent the gas-phase photo-oxidation of gem-diols and oxalic acid (see Sect. 2.1.2 and Rosanka et al., 2021).

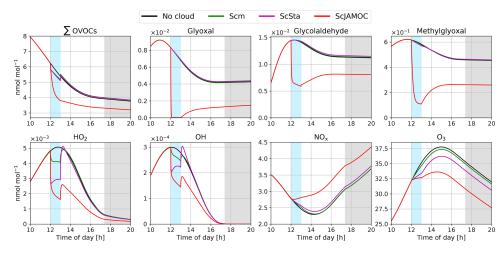


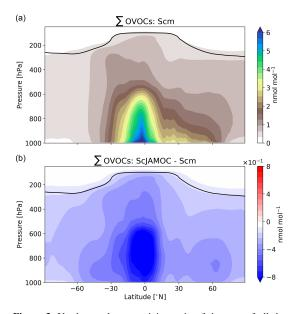
Figure 2. Time evolution for gas-phase mixing ratios of the sum of all the OVOCs explicitly reacting in JAMOC (\sum OVOCs; see Eq. A1 in Appendix A), glyoxal, glyoxal, glyoxal, et al. Ho₂, OH, NO_x, and O₃ within the box model CAABA. The time when the cloud is present (between 12:00 and 13:00 UTC) is indicated by blue background shading. Nighttime is indicated by grey background shading. Mixing ratios are provided for no-cloud event (black line), Scm (green line), ScSta (purple line), and ScJAMOC (red line). The characteristics of each simulation are provided in Table 1. Note that lines may overlap.

nism, the uptake of HO_x is not taken into account. Here, the gas-phase HO₂ concentration is still reduced due to the uptake of a few HO2 sources (e.g. formaldehyde). In the case of the other mechanisms, the uptake of HO_x is explicitly considered and leads to an additional reduction in gas-phase concentrations when the cloud forms. In the case of ScJAMOC and, to some extent, of ScSta, the additional partitioning of OVOCs into the cloud droplet leads to a further decrease in gas-phase HO_x concentrations. The reduction in OH is in line with other modelling studies for cloud events (Tilgner et al., 2013). When the cloud evaporates, radicals and radical sources are transferred to the gas phase. For ScJAMOC, the efficient in-cloud oxidation of radical sources induces significantly lower HO_x concentrations after the cloud evaporates. The photolysis of OVOCs and their oxidation within cloud droplets cause an increase in HO_{x(aq)} of about 50 %. In Sc-JAMOC, CAABA predicts average in-cloud concentrations of 1.3×10^{-13} and 2.5×10^{-8} M for OH_(aq) and HO_{2(aq)}, respectively. These predictions are of similar magnitude compared to the results of CLEPS (see Fig. 4 in Mouchel-Vallon et al., 2017) and observations and predictions by Tilgner et al. (2013) and Arakaki et al. (2013).

When the cloud forms, gas-phase O_3 is reduced in comparison to the no-cloud scenario because of its reactive uptake into the cloud droplet. Within Scm, $O_{3(aq)}$ only reacts with $SO_{2(aq)}$, leading to only a little reduction in gas-phase O_3 . This reduction is more pronounced for ScSta and ScJAMOC due to additional aqueous-phase sinks and the uptake of HO₂ into the cloud droplet. For ScJAMOC, the reduction in O₃ is larger due to the additional aqueous-phase HO_{2(aq)} sources from OVOC oxidation. In the gas phase, the significantly reduced HO₂ concentrations cause NO_x to increase (HO₂ being the major sink of NO_x). However, it mostly dampens the production of O₃ after the cloud event.

Atmos. Chem. Phys., 21, 9909-9930, 2021

https://doi.org/10.5194/acp-21-9909-2021



S. Rosanka et al.: Impact of in-cloud OVOC chemistry on tropospheric oxidants

Figure 3. Yearly zonal mean mixing ratio of the sum of all the OVOCs explicitly reacting in JAMOC (\sum OVOCs; see Eq. A1 in Appendix A) for Scm (a) and in comparison to ScJAMOC (b). The characteristics of each simulation are provided in Table 1. The yearly mean tropopause is depicted by a black line.

4 Global impact on atmospheric composition

This section evaluates the importance of in-cloud OVOC oxidation on a global scale by focusing on VOCs (Sect. 4.1), and HO_x (Sect. 4.2). The importance for tropospheric O₃ is discussed in Sect. 4.3.

4.1 Impact on tropospheric VOCs

The extensive aqueous-phase OVOC oxidation scheme JAMOC considers many VOC sinks. These significantly influence the concentrations of tropospheric VOCs. In general, VOCs can be split into primarily emitted VOCs and OVOCs mostly formed from secondary production (e.g. oxidation of primarily emitted VOCs). The main global source of primarily emitted VOCs is biogenic processes. The largest biogenic emissions take place in the equatorial region (e.g. Amazon Basin, Central Africa) with additional emissions in the Northern Hemisphere (NH) and Southern Hemisphere (SH) extratropics. Isoprene, the most abundant biogenic VOC, is only slightly influenced by ScJAMOC. The yearly mean tropospheric burden increases from 204 (Scm) to 213 Gg (Sc-JAMOC). This increase is caused by changes in OH concentrations, the main isoprene oxidant (see Sect. 4.2). Primarily emitted VOCs are quickly oxidised in the lower troposphere, leading to low concentrations in the free troposphere. The top panel of Fig. 3 shows the zonal mean mixing ra-

https://doi.org/10.5194/acp-21-9909-2021

 Table 2. Mean gas-phase tropospheric burden in 2015 for a selection of VOCs for Scm and the changes induced by ScSta and ScJAMOC. The characteristics of each simulation are provided in Table 1. Burden values are given in gigagrams (Gg).

9915

	Scm	Δ ScSta	ΔScJAMOC
C ₁ VOCs			
Formaldehyde	1212.3	-46.6	-204.2
Methanol	3279.3	-341.0	-998.8
Methyl hydroperoxide	1914.5	-32.9	-849.9
Hydroxymethyl hydroperoxide	67.8	+0.2	-16.0
C ₂ VOCs			
Ethanol	110.9	+0.4	-16.6
Ethylene glycol	3.1	+0.1	-1.4
Acetaldehyde	147.1	+1.7	+12.1
Glycolaldehyde	278.8	-0.9	-101.2
Glyoxal	44.6	0.0	-12.7
Ethyl hydroperoxide	62.9	-0.9	-28.3
C ₃ VOCs			
Methylglyoxal	181.8	-0.6	-35.3
Isopropyl hydroperoxide	13.0	-0.2	-4.6

tio of the sum of all OVOCs that are explicitly treated in JAMOC (\sum OVOCs; see Eq. A1 in Appendix A) for Scm. High OVOC concentrations are predicted in the lower troposphere and at lower latitudes, consistent with strong terrestrial biogenic emissions at the Earth surface. By the general upward transport in the equatorial region, OVOCs are transported into the free troposphere. Due to deep convection events in the same region, OVOCs are even transported into the dry tropical upper troposphere. The lower panel of Fig. 3 shows the changes in the sum of OVOCs explicitly treated in JAMOC (SOVOCs; see Eq. A1 in Appendix A) obtained by comparing Scm and ScJAMOC. Overall, the tropospheric OVOC burden is reduced with the largest change in the tropical free troposphere. The frequent occurrence of clouds in this region and the high OVOC concentrations lead to an efficient removal of gas-phase OVOCs. The ubiquity of clouds in the NH extratropics allows for additional removal of OVOCs from the gas phase. These results are in line with the box-model results presented above (see Fig. 2). The efficient removal of OVOCs in warm clouds significantly affects the OVOC levels in the dry tropical upper troposphere. Here, these OVOCs act as an important HO_x source, potentially influencing the production of O₃ (Jaeglé et al., 2001).

Table 2 provides an overview of the annual tropospheric burden for a selection of VOCs explicitly treated in JAMOC. As shown in Fig. 3, the global burden of most VOCs is reduced due to the uptake and oxidation processes implemented in ScJAMOC. Because of the low number of VOCs containing one carbon atom treated in ScSta, changes between Scm and ScSta are only minor. The burden of some VOCs even increases in ScSta, which is caused by reduced

Atmos. Chem. Phys., 21, 9909-9930, 2021

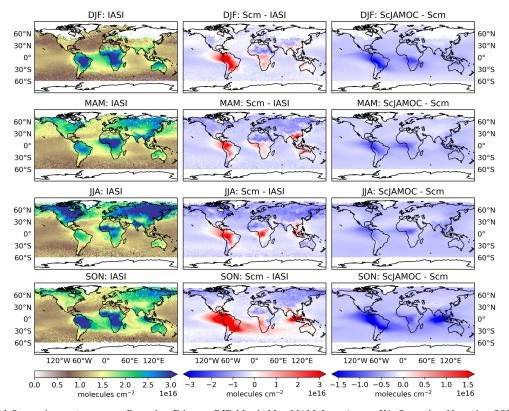


Figure 4. Seasonal-mean (seasons are December–February, DJF; March–May, MAM; June–August, JJA; September–November, SON) integrated methanol column obtained from IASI satellite observations (left), of the Scm simulation in comparison to IASI observations (centre), and of ScJAMOC in comparison to Scm (right). The characteristics of each simulation are provided in Table 1.

 HO_x concentrations (see Sect. 4.2). The impact in ScJAMOC differs for each VOC, with some VOCs in terms of absolute changes being efficiently removed, whereas others are only slightly impacted. The varying efficiency of the VOCs removal by clouds is explained by differences in their Henry's law constants, accommodation coefficients, and aqueousphase reactivities. The burden of methanol, the OVOC containing one carbon atom for which the highest absolute change is predicted, is reduced by about 1000 Gg. For methyl hydroperoxide the total change is lower but the relative reduction is higher, which is due to slightly higher solubility and overall higher reaction rate constants for the oxidation by OH_(aq) and NO_{3(aq)}. Formaldehyde is reduced by about 16 %. Even though ethanol has a Henry's law constant similar to that of methanol, the relative reduction is still significantly smaller, due to slower aqueous-phase oxidation. Ethylene glycol has slow aqueous-phase oxidation but very high solubility, which results in a substantial reduction in its tropospheric burden. The opposite holds for ethyl hydroperoxide, which is 4 times less soluble but undergoes fast aqueousphase oxidation. This leads to a relative change that is similar to the one of ethylene glycol. Acetaldehyde is the only OVOC for which an enhanced burden is predicted. This is partially due to newly implemented in-cloud sources but in particular to the aqueous-phase oxidation of methylglyoxal yielding pyruvic acid, which is a known source of acetaldehyde (Berges and Warneck, 1992).

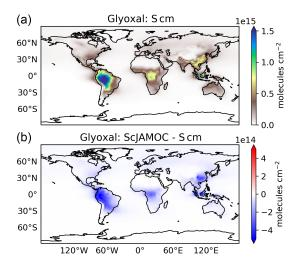
Figure 4 shows the seasonal-mean methanol column for the IASI observations. In addition, the differences of Scm vs. IASI and ScJAMOC vs. Scm are shown. The highest methanol columns occur close to its major biogenic sources (e.g. Amazon Basin, boreal forests). When using Scm, EMAC underestimates methanol at mid-latitudes and overestimates it close to methanol's main tropical biogenic sources (see centre column, Fig. 4). Both these model inconsistencies are caused by an incorrect spatial distribution of biogenic emissions. The submodel MEGAN, used to simulate biogenic methanol emissions (see Sect. 2.3), estimates yearly biogenic methanol emissions of 104 Tg yr^{-1} , which is close to the 103 Tg yr^{-1} estimated by Millet et al.

Atmos. Chem. Phys., 21, 9909-9930, 2021

https://doi.org/10.5194/acp-21-9909-2021

(2008, their Table 2). However, the spatial distribution of biogenic emissions from MEGAN is different to their predictions. Compared to Millet et al. (2008), MEGAN significantly overestimates biogenic emissions in the Amazon Basin but underestimates emissions at middle and high latitudes. EMAC simulates the Amazon Basin as too dry in the dry season (September-November, SON) and consequently too hot (Hagemann and Stacke, 2015). The biogenic emissions in MEGAN are temperature-dependent, and generally higher temperatures induce higher emissions. Thus, the positive bias in surface temperatures in EMAC leads to an overestimation in the Amazon Basin. Additionally, uncertainties for all coefficients used in MEGAN, related to the emissions of methanol and primarily emitted VOCs (e.g. isoprene) further influence the incorrect emission distribution. EMAC also underestimates methanol over the oceans. In the current simulation setup, the ocean is represented to only act as a methanol sink but should be considered a source as well over certain oceans (e.g. over the Pacific; see Millet et al., 2008). However, EMAC models the ocean as a net sink with an uptake of about 2.1 Tg yr^{-1} , which is smaller than the predicted net sink from Millet et al. (2008) of 16 Tg yr^{-1} . It is thus expected that there is an additional deficiency in the representation of the gas-phase chemistry of methanol in MOM. Still, when using ScJAMOC, the model bias for methanol is partially resolved (see right column of Fig. 4). In areas where the sources are expected to be modelled correctly (i.e. Central Africa, East Asia), the additional in-cloud OVOC oxidation leads to a reduction in methanol partially resolving the model bias in these regions. However, ScJAMOC is not able to completely resolve the model bias over the Amazon Basin. The positive model bias away from its major sources (i.e. over oceans) is reduced and partially resolved. Especially during the NH autumn (SON), the strong model bias over the East Pacific and the South Atlantic Ocean is reduced. At the same time, a high overestimation for Scm is observed southeast of India over the Indian Ocean. The strong El Niño event in 2015/16 led to droughts, draining the already-dry Indonesian peatland. This drying, in combination with widespread deforestation, led to strong Indonesian fires, emitting large amounts of VOCs (Parker et al., 2016). This positive model bias is strongly reduced when in-cloud methanol oxidation is taken into account (ScJAMOC). A detailed analysis of the Indonesian peatland fires in 2015 and the importance of detailed in-cloud OVOC oxidation during such a pollution event is presented by Rosanka et al. (2020b).

To the best of our knowledge, glyoxal satellite retrievals from the Ozone Monitoring Instrument (OMI; Levelt et al., 2006) are only available up to 2014, while the TROPOspheric Monitoring Instrument (TROPOMI) started its operations in late 2017. Levelt et al. (2018) report that this is due to detector degradation and the challenging nature of glyoxal retrievals. A detailed analysis for the year 2007 is performed by Alvarado et al. (2014). Figure 5 gives the yearly mean integrated glyoxal column for Scm and the changes introduced



9917

Figure 5. Mean integrated tropospheric glyoxal column for Scm (a) and in comparison to ScJAMOC (b). The characteristics of each simulation are provided in Table 1.

by ScJAMOC. In the gas phase, glyoxal is an oxidation product of hydrocarbons. Therefore, high glyoxal concentrations are predicted by EMAC close to strong biogenic hydrocarbon sources (e.g. Amazon Basin). As found with the CAABA box model, atmospheric glyoxal levels are significantly reduced by the chemical loss in cloud droplets with ScJAMOC (see Table 2). When comparing these results to satellite retrievals from Alvarado et al. (2014, their Fig. 9), it can be concluded that the spatial distribution is reasonably well captured by Scm. However, glyoxal levels are generally overestimated in regions where biogenic emissions dominate. The additional sink introduced into ScJAMOC leads to a significant reduction in the model bias, especially in the Amazon Basin and over Central Africa. However, the model bias is not yet fully resolved in the Amazon Basin. Here, the too-high biogenic hydrocarbon emissions from MEGAN are the cause of an overestimated production of glyoxal. It is important to keep in mind that the comparability with these satellite retrievals is limited due to a different year simulated. It is still expected that the yearly mean spatial distributions of biogenic emissions are comparable for both years and mainly vary in their magnitudes. To conclude, when using JAMOC (ScJAMOC) the representation of methanol and glyoxal gas-phase concentrations is significantly improved within EMAC.

4.2 Impact on tropospheric HO_x

VOCs play an important role in the production and loss of OH and HO₂. Thus, the additional uptake of VOCs will influence the tropospheric OH budget. In the troposphere, OH is primarily produced by the reaction of $O(^{1}D)$ with H₂O. Here, the main source of $O(^{1}D)$ is the photolysis of O₃. Figure 6

https://doi.org/10.5194/acp-21-9909-2021

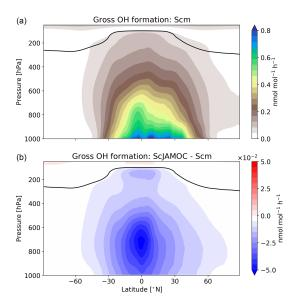


Figure 6. Zonal-mean gross OH formation for Scm (a) and in comparison to ScJAMOC (b). The characteristics of each simulation are provided in Table 1. The yearly mean tropopause is depicted by a black line.

gives the zonal mean of the total OH production of Scm and the changes predicted by ScJAMOC. OH is mainly produced in the lower troposphere by both its primary and its secondary sources, whereas in the upper troposphere secondary sources dominate. Table 3 gives an overview of the tropospheric gas-phase OH sources and sinks. With ScJAMOC, the gross OH formation decreases by about 7.3 % from 280.2 to $259.8 \,\mathrm{Tmol}\,\mathrm{yr}^{-1}$. This finding is consistent with the boxmodel results (Fig. 2). The uptake and oxidation of VOCs in the aqueous phase reduce the contribution of VOCs to the OH production. However, the major reduction in the OH production is caused by overall reduced tropospheric O3 concentrations. Specifically, the two largest O3 sinks, namely the OH production induced by O₃ photolysis and the reaction of O₃ with HO₂, are reduced by 8.5 %. O₃ has a long atmospheric lifetime, leading to low spatial variability in the reduction in tropospheric O3. However, the reduction in VOC concentrations has high spatial variability (see Fig. 3), largely determining the spatial distribution of the reduction in the total OH formation by ScJAMOC (Fig. 6b). The removal of VOCs containing one carbon atom presents the largest contribution to the reduction. The reduction in HO_x leads to an additional reduction in the destruction of OH from HO_{r} cross-reactions ($HO_2 + OH$ and OH + OH). The OH budget presented in this study compares well with earlier EMAC studies by Lelieveld et al. (2016), which used the standard in-cloud EMAC mechanism (ScSta). The relative contributions of each OH source and sink in ScSta are comparable

Gross HO₂ formation: Scm (a) 200 Pressure [hPa] 400 600 800 0.2 1000 Gross HO₂ formation: ScJAMOC - Scm (b) 5.0 200 Pressure [hPa 400 0.0 -100 600 800 1000 -60 60 -30 0 Latitude [°N] 30

Figure 7. Zonal-mean gross HO_2 formation for Scm (a) and in comparison to ScJAMOC (b). The characteristics of each simulation are provided in Table 1. The yearly mean tropopause is depicted by a black line.

with their reported budgets. However, the authors report a lower tropospheric gross OH formation of $251.2 \text{ Tmol yr}^{-1}$ while using the same tropopause definition. This difference is mainly related to the different years simulated (leading to different emissions) and a lower model resolution used (T42L31, approximately 2.8 by 2.8° in latitude and longitude with 31 vertical layers). Specifically, the lower number of tropospheric levels is expected to influence tropospheric budgets.

Figure 7 shows the zonal HO₂ production for Scm and the changes predicted in ScJAMOC. Due to the fast interconversion within the HO_x family, the spatial distribution and magnitude of the HO₂ production are similar to the production of OH. Table 4 gives the gas-phase HO₂ budget for each simulation. The HO₂ production changes from about 315 to 290 Tmol yr⁻¹ for Scm and ScJAMOC, respectively. Lower VOC concentrations lead to a reduction in the HO₂ production. Here, the influence of VOCs containing one carbon atom is the highest (see Table 2). Thus, VOCs become less important as an HO₂ sink. The highest reduction is caused by the reduced availability of HO₂, significantly reducing radical–radical reactions as an HO₂ sink.

Tables 3 and 4 also provide the in-cloud budgets for $OH_{(aq)}$ and $HO_{2(aq)}$. The representation of the aqueous-phase chemistry of $OH_{(aq)}$ in clouds strongly affects the $HO_{2(aq)}$ production. The aqueous-phase budget of $OH_{(aq)}$ differs significantly between ScSta and ScJAMOC, which explicitly treat in-cloud $HO_{x(aq)}$ kinetics. ScJAMOC has the highest total

Atmos. Chem. Phys., 21, 9909-9930, 2021

https://doi.org/10.5194/acp-21-9909-2021

Table 3. Global tropospheric mean gas- and aqueous-phase source and sink fluxes of OH for Scm and the changes induced by ScSta and ScJAMOC. The characteristics of each simulation are provided in Table 1. All values are given in $Tmol yr^{-1}$. The aqueous-phase budget is only based on cloud droplets. Rain droplets are not taken into account. For comparison, the tropospheric OH budget presented by Lelieveld et al. (2016) is shown in the last column. Please note that Lelieveld et al. (2016) simulated a different year and used EMAC at a lower model resolution.

	Scm	∆ScSta	ΔScJAMOC	Lelieveld et al. (2016)
Gas-phase sources				
$O(^{1}D) + H_{2}O$	96.67	-1.39	-7.11	84.0
$NO + HO_2$	84.53	-0.25	-2.10	76.6
$O_3 + HO_2$	32.36	-0.95	-3.93	34.4
$H_2O_2 + hv$	26.70	-0.85	-1.39	24.8
OVOCs	30.40	-0.30	-5.82	31.4
Other	9.54	+0.01	-0.02	-
Total	280.20	-3.73	-20.37	251.2
Gas-phase sinks				
$OH + HO_{y_g}^{a}$	49.88	+0.06	-1.90	46.2
$OH + NO_y^{b}$	4.73	+0.01	+0.11	4.1
$OH + CH_4$	32.85	-0.02	-0.35	29.8
$OH + C_1^c$	150.90	-2.73	-16.20	134.8
$OH + C_n VOCs$	39.75	-0.15	-2.70	34.7
Other	2.09	0.00	0.00	1.6
Total	280.20	-3.73	-20.37	251.2
Aqueous-phase sources				
$O_3 + O_2^-$	-	+1.94	+6.30	_
$H_2O_2 + hv$	-	+0.95	+1.08	=
$C_1 \text{ VOCs} + hv$	-	-	+4.71	-
$C_n \text{ VOCs} + hv$	-	-	+0.32	=
Other	-	+0.02	+0.02	-
Total	-	+2.91	+12.43	-
Aqueous-phase sinks				
$OH + HO_{y_{aq}}d$	-	+0.42	+2.20	-
C ₁ VOCs	-	+2.40	+8.98	-
C_n VOCs	-	_	+0.91	-
Other	-	+0.09	+0.34	-
Total	-	+2.91	+12.43	-

 $\label{eq:a_boy} {}^{a} \ HO_{yg} \equiv H_2, O_3, H_2O_2, radical-radical reactions. \\ {}^{b} \ NO_y \equiv NO, NO_2, HNO_2, HNO_3, HNO_4, NH_3, N-reaction products. \\ {}^{c} \ C_1 \equiv CO, VOCs \ with \ one \ C \ atom. \\ {}^{d} \ HO_{yaq} \equiv O_7^-, H_2O_2, radical-radical reactions. \\ \end{array}$

 $OH_{(aq)}$ production with more than 12 Tmol yr⁻¹, which is about 4 times higher than in ScSta. The higher increase, compared to the box model (Sect. 3), is attributed to the specific box-model scenario (Sect. 2.2 and Rosanka et al., 2021, their Table 3). In both ScSta and ScJAMOC, most $OH_{(aq)}$ is formed by the destruction of $O_{3(aq)}$. In ScJAMOC, the photolysis of OVOCs leads to the second-highest formation of $OH_{(aq)}$. Here, OVOCs containing one carbon atom contribute the most, of which most $OH_{(aq)}$ is formed from methyl hydroperoxide. Due to higher radical concentrations, the reactions of $OH_{(aq)}$ with $O_{3(aq)}$ and radical-radical reactions in ScJAMOC contribute about 4 times as much to the loss of $HO_{x(aq)}$ compared to in ScSta. The oxidation of OVOCs is

in equilibrium with $O_{2(aq)}^{-}$ (Reaction R2). To the best of our knowledge, no in-cloud HO_{x(aq)} budget has been presented so far in the literature on a global scale. The novel in-cloud aqueous-phase budgets can thus not be compared to earlier studies.

the major OH_(aq) sink, with OVOCs containing one carbon

atom contributing the most. This oxidation leads to the most

significant production of $HO_{2(aq)}$, followed by OVOC photolysis. Due to increased aqueous-phase $OH_{(aq)}$ and $H_2O_{2(aq)}$

concentrations, the oxidation of $H_2O_{2(aq)}$ increases by a fac-

tor of 4 in ScJAMOC. The destruction of $O_{3(aq)}$ leads to a reduction in $O_{2(aq)}^-$. This equilibrium is therefore the dominant $HO_{2(aq)}$ sink for both ScSta and ScJAMOC, since $HO_{2(aq)}$ is

https://doi.org/10.5194/acp-21-9909-2021

Table 4. Global tropospheric mean gas- and aqueous-phase source and sink fluxes of HO₂ for Scm and the changes induced by ScSta and ScJAMOC. The characteristics of each simulation are provided in Table 1. All values are given in Tmol yr⁻¹. The aqueous-phase budget is only based on cloud droplets. Rain droplets are not taken into account.

	Scm	∆ScSta	∆ScJAMOC
Gas-phase sources			
$OH + O_3$	12.51	-0.18	-0.71
$H_2O_2 + OH$	13.86	-0.44	-0.56
HNO ₄ ^a	26.38	-0.52	-1.59
C ₁ VOCs	214.71	-3.58	-17.76
C_n VOCs	22.33	+0.01	-0.64
Photolysis	24.64	-0.47	-3.88
Other	1.26	-0.01	-0.01
Total	315.69	-5.19	-25.15
Gas-phase sinks			
$HO_2 + O_3$	32.36	-0.95	-3.93
$HO_2 + OH$	12.86	-0.21	-0.69
$HO_2 + HO_2$	77.34	-2.33	-8.37
$HO_2 + NO$	84.53	-0.25	-2.10
$HO_2 + NO_2$ and NO_3	27.31	-0.44	-1.58
$C_1 \text{ VOCs} + HO_2$	47.63	-1.34	-6.74
$C_n \text{ VOCs} + \text{HO}_2$	26.85	-0.22	-2.08
Other	6.81	+0.55	+0.34
Total	315.69	-5.19	-25.15
Aqueous-phase sources			
Mass transfer	-	+0.60	+0.51
$H_2O_2 + OH$	-	+0.38	+1.61
C ₁ VOCs	-	+2.39	+10.80
C ₂ VOCs	-	-	+0.92
Other	-	+0.01	+0.09
Total	-	+3.38	+13.93
Aqueous-phase sinks			
$HO_2 \rightleftharpoons O_2^- + H^+$	_	+2.68	+8.69
$HO_2 + HO_{y_{aq}}^{b}$	-	+0.69	+5.22
Other	-	+0.01	+0.02
Total	-	+3.38	+13.93

 a HNO_4 \rightarrow NO_2 + HO_2. b HO $_{yaq}$ \equiv O_2^-, radical–radical reactions.

4.3 Impact on tropospheric O₃

The efficient oxidation of OVOCs by cloud droplets leads to elevated aqueous-phase $HO_{2(aq)}$ concentrations accelerating the in-cloud $O_{3(aq)}$ destruction. This has a significant impact on tropospheric O_3 levels predicted by EMAC. Table 5 gives the O_x budget for the three simulations. The chemical production increases for ScSta compared to Scm. Slightly elevated NO_x concentrations lead to an increased contribution of methylperoxy radicals and RO_2 reactions with NO, compensating for the reduced production from

Atmos. Chem. Phys., 21, 9909-9930, 2021

HO₂. For ScJAMOC, the chemical production decreases by about $150 \,\mathrm{Tg}\,\mathrm{yr}^{-1}$ (2.6%), mainly caused by an overall reduction in HO₂ (see Sect. 4.2) and in RO₂ radicals due to the uptake and explicit oxidation of VOCs. The chemical loss on the other hand is reduced by about 90 (1.7%) and about 420 Tg yr⁻¹ (8.0 %) for ScSta and ScJAMOC, respectively. This reduction is mainly attributed to an overall reduction in tropospheric levels of O_3 and HO_x . The loss by dry deposition reduces by about 50 Tg yr^{-1} (5.6%) for Sc-JAMOC, due to generally reduced surface O₃ concentrations. The largest change in the O_x budget is related to scavenging processes. O_x scavenging increases from about 150 (Scm) to about 260 (73.3 %) and 480 Tg yr $^{-1}$ (220.0 %) for ScSta and ScJAMOC, respectively. Here, the biggest increase occurs for O₃ scavenging, due to the accelerated O_{3(aq)} destruction by enhanced $HO_{2(aq)}$ (Reaction R1), which in turn enhances the O_3 uptake. These changes in the O_x budget terms lead to a reduced O₃ burden. Compared to the literature, the O₃ burden from ScJAMOC is closer to the observational estimate from satellite retrievals for the same time period of 287-311 Tg in the 60° S-60° N latitudinal band and closer to the global tropospheric burden of 324 Tg derived from the IASI-FORLI observations (Gaudel et al., 2018, their Table 5). However, it is important to take into account that different tropopause definitions are used in the extratropics. In Gaudel et al. (2018), the tropopause definition for IASI-FORLI is the WMO tropopause altitude definition, based on the temperature lapse rate (WMO, 1957). In this study, potential vorticity is used as the tropopause definition in the extratropics (see Sect. 2.3). All three O_x budgets (Table 5) compare well with a recent multi-model comparison of Young et al. (2018, see their Fig. 3). The chemical loss and chemical production get closer to the multi-model mean of 4442 and 4937 Tg yrrespectively. The tropospheric O₃ burden in ScJAMOC is now lower than the multi-model mean of 337 Tg but closer to the observational estimate from Ziemke et al. (2011). The increased stratospheric-tropospheric exchange (STE) is still lower than the multi-model mean $(535 \,\mathrm{Tg} \,\mathrm{yr}^{-1})$ and the observational estimate of 489 Tg yr^{-1} by Olsen et al. (2013). The tropospheric O_3 lifetime is reduced by 1 d, due to higher relative changes in the O_x loss than in the tropospheric O_3 burden.

Figure 8 gives the zonal net O_x production for Scm and the changes in ScJAMOC. In general, O_x is produced where NO_x concentrations are high (close to the surface and in the upper troposphere). In the free troposphere, above the planetary boundary layer (PBL), the increased destruction of O_3 over the ocean leads to an overall net O_x loss in the zonal mean. The changes in the chemical production and in the loss of O_x and the increase in scavenging lead to changes in the net O_x production in ScJAMOC. At the surface, the net O_x production increases. Here, the efficient uptake of O_3 sink precursors overcompensates for the reduction in the chemical production and leads to a reduced chemical loss. This increase mainly occurs over continental regions. In the free tro-

https://doi.org/10.5194/acp-21-9909-2021

Table 5. Detailed tropospheric O_x budget for Scm and the changes induced by ScSta and ScJAMOC. The characteristics of each simulation are provided in Table 1. The gross terms as well as the relative contributions of the major contributors are given. For comparison, the range of O_x budgets in other models and the multi-model mean values from the Tropospheric Ozone Assessment Report (TOAR) are also shown. Please note that the models in the multi-model comparison and from TOAR differ in their resolution, tropopause definition, O_x definition, and chemical mechanism used.

	Scm	Δ ScSta	Δ ScJAMOC	Other models ^a	TOAR ^b
Sources [Tg yr ⁻¹]					
Chemical production	5895.6	+7.1	-155.8	4751-5249	4937 ± 656
$HO_2 + NO$	4050.3	-12.8	-101.3	3185-3436	_
$CH_3O_2 + NO$	1084.8	+13.1	-22.9	1092-1288	-
$RO_2 + NO$	731.1	+6.7	-30.8	345-525	-
Other	29.4	+0.1	+0.1	-	-
STE ^c	355.2	+5.6	+15.3	325-391	535 ± 161
Sinks [Tg yr ⁻¹]					
Chemical loss	5254.7	-91.2	-423.2	4193-4841	4442 ± 570
$O(^{1}D) + H_{2}O$	2317.3	-35.0	-167.3	1997-2224	_
$HO_2 + O_3$	1550.1	-42.4	-187.6	1061-1356	_
$OH + O_3$	599.0	-1.4	-0.6	518-654	-
HOBr + hv	341.6	-0.8	-54.6	174-285	-
$PhO + O_3^{d}$	215.4	+1.5	-31.8	-	_
Other	231.3	-4.1	-81.5	-	_
Dry deposition	846.5	-9.1	-47.3	799–908	996 ± 203
03	801.6	-9.4	-47.1	-	-
Other	44.9	+0.3	-0.2	-	-
Scavenging	149.7	+112.9	+329.7	-	-
O ₃	13.2	+104.4	+323.1	-	-
N ₂ O ₅	25.0	-2.3	-2.7	-	-
HNO ₃	111.5	-0.3	-1.0	-	-
Other	-	+11.2	+10.3	-	-
O ₃ burden [Tg]	348.2	-5.0	-25.0	339-351	337 ± 23
O ₃ lifetime [d]	20.3	-0.3	-1.0	22-24.2	22.5 ^e

^a Based on Sherwen et al. (2016), Hu et al. (2017), and Griffiths et al. (2020). ^b Values obtained from Young et al. (2018) and Gaudel et al. (2018). ^c Stratospheric–tropospheric exchange. ^d O₃ loss due to reaction with phenoxy radicals from oxidation of aromatics (Taraborrelli et al., 2021). ^e Calculated based on mean burden and the mean total production.

posphere above the PBL, the net O_x change is reduced, leading to increased O_x destruction. This is directly caused by the efficient uptake of HO₂, VOCs, and O₃ precursors in this cloud-dominated region in ScJAMOC. In the tropical UTLS, VOCs are an important HO₂ source. The efficient removal of VOCs in the lower troposphere reduces the total VOC mass transported into this region (see Fig. 3). The chemical production of O_x is therefore reduced in the tropical UTLS, due to limited availability of HO₂.

Figures 9 and 10 give the yearly mean surface mixing ratio and the zonal mean O_3 mixing ratios for Scm and the changes in ScJAMOC. In general, O_3 concentrations are higher in the NH with the highest values found over continental areas. Overall, surface O_3 slightly decreases for ScJAMOC with the maximum mean reduction of about 4 nmol mol⁻¹. The decrease in surface O_3 is very low where the net O_x production increases. The highest reduction in O_3 is predicted in the UTLS, where tropospheric O_3 concentrations are the highest. Here, O_3 is reduced by more than 12 % for ScJAMOC. Even though the total lower tropospheric change is similar in both hemispheres, the relative reduction is higher in the SH (NH, about 4 %; SH, about 10 %).

Figure 11 shows the seasonal, tropospheric integrated O_3 columns from IASI-FORLI O_3 retrievals. In addition, the differences in Scm with respect to IASI-FORLI and in Sc-JAMOC with respect to Scm are shown. As explained previously, the comparison is performed here by using the tropospheric O_3 column integrated between the Earth surface and 300 hPa (see Sect. 2.3). To meaningfully compare the model profile to the IASI observation, the non-uniform sensitivity of the IASI-FORLI retrievals to the O_3 vertical distribution was accounted for by applying the averaging kernels. They provide the model vertical distribution of O_3 as would be seen by IASI. For this purpose, the model profiles sampled at the place and time of the IASI overpasses (see Sect. 2.3) were first vertically interpolated to the IASI

Atmos. Chem. Phys., 21, 9909-9930, 2021

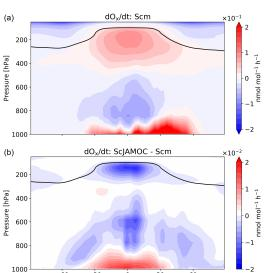


Figure 8. Mean zonal net O_x change for Scm (a) and in comparison to ScJAMOC (b). The characteristics of each simulation are provided in Table 1. The yearly mean tropopause is depicted by a black line. Deposition in the lowest model layer is not taken into account.

0 Latitude [°N] 60

30

-60

-30

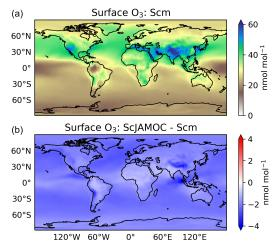


Figure 9. Mean surface O_3 mixing ratios for Scm (a) and in comparison to ScJAMOC (b). The characteristics of each simulation are provided in Table 1.

pressure levels. Then the smoothing of the model profiles to the lower vertical resolution of IASI was performed following Rodgers (2000). In order to take the specific scene of each IASI observation into account, the averaging kernels of the different observations contained in the model grid

Atmos. Chem. Phys., 21, 9909-9930, 2021

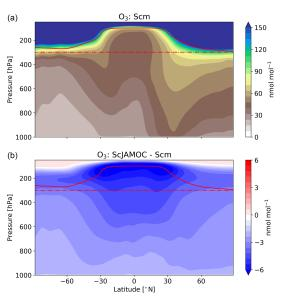


Figure 10. Mean zonal O₃ mixing ratios for Scm (**a**) and in comparison to ScJAMOC (**b**). The characteristics of each simulation are provided in Table 1. The yearly mean tropopause is depicted by a solid red line. In addition, the 300 hPa tropopause layer used for the O₃ IASI-FORLI comparison (see Fig. 11) is depicted by a dashdotted red line.

cell have all been considered to smooth the gridded model profile, similarly to previous model-FORLI-O3 comparison studies (Wespes et al., 2012; Supplement in Wespes et al., 2016). The smoothed model profiles are finally averaged to derive the smoothed gridded model profile. In Scm, EMAC generally overestimates tropospheric O₃ in the tropics and at mid-latitudes regionally by more than 10 DU. This general overestimation is lower but consistent with an earlier EMAC study by Jöckel et al. (2016). They report an overestimation of up to 15 DU (see their Fig. 29), based on a comparison of a nudged simulation with OMI O3 retrievals using EMAC's standard aqueous-phase mechanism (here ScSta). These differences can be attributed to a much simplified gas-phase chemical mechanism, a lower spatial resolution (inducing artificial dilution of NO_x point sources; Fiore et al., 2003), and different emission datasets. At higher latitudes, especially during the NH winter (December-February, DJF) and spring (March-May, MAM), EMAC slightly underestimates tropospheric O₃. In ScJAMOC, the overall modelled O₃ bias compared to IASI-FORLI is reduced by 1-2 DU, improving the representation of O₃ in EMAC. Here, due to the long lifetime of O_3 , the reduction in tropospheric O_3 is not limited to the typical cloud-dominated and precipitation regions. This demonstrates the importance of a proper representation of in-cloud O3(aq) and OVOC oxidation chemistry in global models. By not taking these processes into account, as is the

S. Rosanka et al.: Impact of in-cloud OVOC chemistry on tropospheric oxidants

https://doi.org/10.5194/acp-21-9909-2021

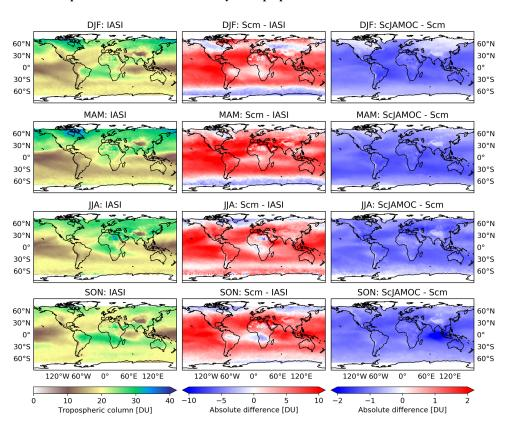


Figure 11. Seasonal (December–February, DJF; March–May, MAM; June–August, JJA; September–November, SON) tropospheric O₃ column comparison between IASI-FORLI satellite observations and EMAC: IASI-FORLI satellite observations (left), Scm simulation in comparison to IASI-FORLI observations (centre), and ScJAMOC in comparison to Scm (right). The characteristics of each simulation are provided in Table 1. For this comparison, the tropopause is defined at 300 hPa.

case in most global models (Ervens, 2015), tropospheric O3 is overestimated. It is expected that the bias reduction is even more pronounced for the complete troposphere (when using the standard EMAC definition, see Sect. 2.3), since the highest relative reduction in O3 is predicted in the UTLS above 300 hPa (Fig. 10). Similarly to methanol, Scm strongly overestimates the tropospheric O3 column west of Indonesia over the Indian Ocean in the NH autumn. This overestimation is also linked to the strong Indonesian peatland fires (Parker et al., 2016). Due to the ongoing Asian monsoon, the emitted VOCs are quickly transported to higher altitudes, where they act as O3 precursors. The efficient upward transport of the biomass burning tracers isocyanic acid (HNCO) and hydrogen cyanide (HCN) during the summer monsoon phase has already been investigated in earlier EMAC simulations by Rosanka et al. (2020a). In the same region, surface O3 is also substantially reduced in ScJAMOC (Fig. 9). These results indicate that soluble OVOCs are efficiently removed by clouds. As a consequence, the reactive uptake of O₃ is enhanced and O_3 production dampens. This leads to a reduction in the modelled bias for this region and period when using JAMOC.

9923

5 Model uncertainties

In our companion paper (Rosanka et al., 2021), uncertainties related to the kinetic data used in JAMOC are discussed. The global model simulations performed in this study suffer from additional uncertainties mainly attributed to (1) the representation of VOC emissions and (2) missing sources of key oxidants. Each uncertainty will be briefly discussed in this section.

As demonstrated for methanol (see Sect. 4.1), a satisfactory reproduction of tropospheric VOC concentrations strongly depends on the realistic representation of VOC emissions. As pointed out earlier, the highest uncertainty is introduced by the biogenic emission submodel MEGAN. For instance, isoprene emissions are very sensitive to temperature and light. These uncertainties are not well quanti-

https://doi.org/10.5194/acp-21-9909-2021

Atmos. Chem. Phys., 21, 9909-9930, 2021

fied. Drought stress also affects isoprene emissions, and it is estimated to reduce the emissions by 17 %-50 % globally (Jiang et al., 2018; Sindelarova et al., 2014). Additionally, biomass burning emissions in Indonesia are potentially underestimated. Parker et al. (2016) pointed out that in the monsoon period of 2015, a high fraction of the Indonesian fire emissions originates from peatland, which is known to produce significantly high VOC emissions (Akagi et al., 2011). In the GFAS retrievals used for biomass burning, the dominant fire type in Indonesia is assigned to tropical forest fires with the exceptions of a few grid points. The strength of VOC emissions for the Indonesian fire period in 2015 is therefore underestimated. It is thus expected that when using JAMOC and a realistic combination of peatland and tropical forest fire types, the overestimation of tropospheric O₃ in this region and time period will be further reduced (see Sect. 4.3 and Fig. 11).

Fenton chemistry is a major source of in-cloud OH_(aq) (Deguillaume et al., 2004). Even though these reactions are available in JAMOC, Fenton chemistry is not taken into account in this study, due to missing global iron (Fe) distributions and emissions in EMAC. However, Scanza et al. (2018) present an approach to implementing these into a global model. Realising this approach in EMAC would make Fenton chemistry feasible in the future. From the literature, no global modelling study is known that couples this OH_(aq) source to a detailed in-cloud OVOC oxidation scheme, making it difficult to estimate its impact on a global scale. In the highly idealised box-modelling study of Mouchel-Vallon et al. (2017), most $OH_{(aq)}$ (63%) is produced from Fenton chemistry (see their supplemental material SM5). This indicates the importance of Fenton chemistry in areas with high iron concentrations. The major source of atmospheric iron is mineral dust. Fossil fuel and biomass burning also emit some iron. Thus, iron concentrations are high close to deserts with the highest concentrations in the Sahara, Lut Desert, Thar Desert, and Arabian Desert (Wang et al., 2015, their Fig. 6). Not considering this OH_(aq) source catalysed by iron might lead to an underestimation of OVOC oxidation rates in the aqueous phase. In particular Central Africa, a region with high biogenic VOC emissions, might be influenced by Fe being transported from the Sahara. In addition, mineral dust will be transported over the tropical Atlantic to the Amazon Basin. Here, the missing OH(aq) source could be responsible for the underestimation of in-cloud OVOC oxidation and thus the destruction of $O_{3(aq)}$.

To conclude, the impact of the in-cloud OVOC chemistry on the tropospheric composition estimated in this study is influenced by some model and observational uncertainties. However, the findings of the simulations performed in this study are still consistent with earlier studies and improve the representation of a selection of OVOCs and the EMAC bias towards high O_3 concentrations. Due to their complexity, reducing the model uncertainties introduced by biogenic and biomass burning emissions and missing aqueous-phase Fenton chemistry is outside the scope of this study. Model representation of the latter is expected to substantially increase the oxidation rate of OVOCs in the cloud droplets and aerosols. Additional global modelling studies need to be performed to address these issues.

6 Conclusions

In this study, the influence of in-cloud oxidation of soluble OVOCs on the tropospheric gas-phase composition was studied. This was achieved by implementing the extensive aqueous-phase OVOC oxidation scheme JAMOC, initially presented by Rosanka et al. (2021), into the global model EMAC. The mechanism considers a selection of VOCs containing up to 4 carbon atoms; their acid–base and/or hydration–dehydration equilibria; and their reactions with $OH_{(aq)}$, $NO_{3(aq)}$, and other oxidants (if available). Additionally, the phase transfer of species containing up to 10 carbon atoms is taken into account. In addition to the EMAC simulations, a representative cloud droplet was simulated in the box model CAABA in order to understand all processes involved.

When in-cloud OVOC oxidation is taken into account, VOCs are efficiently removed from the gas phase, leading to generally reduced tropospheric VOC burdens. The reduction in modelled methanol and glyoxal concentrations is in line with satellite retrievals. The overall reduction in VOC concentrations leads to lower formation rates of HO_x in the gas phase. Higher in-cloud $HO_{2(aq)}$ concentrations, formed from OVOC oxidation, lead to accelerated destruction of $O_{3(aq)}$ in clouds. In addition, the chemical production and loss of O₃ in the gas phase are reduced due to lower VOC and HO_x concentrations. This results in a reduced O3 burden and decreases EMAC's bias towards too-high O3 concentrations. In ScJAMOC, many secondary organic aerosol (SOA) precursors are explicitly treated, impacting the formation of SOAs (Blando and Turpin, 2000; Ervens et al., 2011; Ervens, 2015). The potentially enhanced SOA formation will further influence tropospheric HO_x chemistry and NO₂ photolysis, resulting in a higher reduction in tropospheric O3 and EMAC's O3 bias. However, studying the influence of in-cloud OVOC oxidation on SOA formation is outside the scope of this study.

The findings in this study demonstrate the importance of in-cloud chemistry on tropospheric O₃. Most atmospheric global models do not take detailed aqueous-phase chemistry into account (Ervens, 2015). With the minimal oxidation of $SO_{2(aq)}$ by $O_{3(aq)}$, which is representative of most global models, only about 13 Tg yr⁻¹ of O₃ is scavenged by clouds. With explicit in-cloud OVOC oxidation considered, O₃ scavenging increases to about 336 Tg yr⁻¹. This estimate neglects the O₃ sink in deliquescent aerosols, which might turn out to be significant as well. The predicted O₃ loss by clouds is significantly higher than the global estimates by Liang and Jacob (1997), and regional changes might be on the same order

https://doi.org/10.5194/acp-21-9909-2021

9925

of magnitude as predicted by Lelieveld and Crutzen (1990). To conclude, global models, which neglect explicit in-cloud OVOC oxidation, significantly underestimate clouds as O_3 sinks and show a general tendency to overestimate tropospheric O_3 .

Appendix A: Definition of $\sum OVOCs$

In Figs. 2 and 3, the mixing ratios of the sum of all the OVOCs explicitly reacting in JAMOC (\sum OVOCs) are shown. In these cases, \sum OVOCs is defined as follows:

 $\sum OVOCs = methanol + formaldehyde$

- + methyl hydroperoxide
- $+ \ hydroxymethyl hydroperoxide + ethanol$
- + ethylene glycol + acetaldehyde
- + glycolaldehyde + glyoxal
- + 1-hydroperoxyacetone + methylglyoxal
- $+ \, is opropanol + is opropyl \ hydroperoxide$
- + methacrolein + methyl vinyl ketone. (A1)

https://doi.org/10.5194/acp-21-9909-2021

Data availability. The simulation results are archived at the Jülich Supercomputing Centre (JSC) and are available on request. The IASI O₃ data processed with FORLI-O₃ v0151001 can be downloaded from the AERIS portal at http://iasi.aeris-data.fr/O3/ (last access: 2 August 2020) (IASI, 2020). The IASI methanol columns are archived at ULB and available on request.

Author contributions. SR and DT designed the study. SR performed the simulations and analysed the data with contributions from DT. BF and CW acted as IASI data providers and analysts. SR and DT discussed the results with contributions from RS, BF, and AW. The manuscript was prepared by SR with the help of all co-authors.

Competing interests. The authors declare that they have no competing interests.

Special issue statement. This article is part of the special issue "The Modular Earth Submodel System (MESSy) (ACP/GMD interjournal SI)". It is not associated with a conference.

Acknowledgements. The work described in this paper has received funding from the Initiative and Networking Fund of the Helmholtz Association through the project Advanced Earth System Modelling Capacity (ESM). The content of this paper is the sole responsibility of the authors, and it does not represent the opinion of the Helmholtz Association, and the Helmholtz Association is not responsible for any use that might be made of the information contained. The authors gratefully acknowledge the ESM project for funding this work by providing computing time on the ESM partition of the supercomputer JUWELS at the Jülich Supercomputing Centre (JSC). The authors gratefully acknowledge the computing time granted through JARA on the supercomputer JURECA at Forschungszentrum Jülich. IASI is a joint mission of EUMETSAT and the Centre National d'Etudes Spatiales (CNES, France). The authors acknowledge the AERIS data infrastructure for providing access to the IASI data in this study and ULB-LATMOS, in particular Daniel Hurtmans, for the development of the retrieval algorithms. The research in Belgium is funded by the Belgian Federal Science Policy Office (BELSPO) and the European Space Agency (ESA-BELSPO Prodex arrangement IASI.FLOW and Satellite Application Facility on Atmospheric Composition Monitoring (ACSAF)).

Financial support. This research has been supported by the Initiative and Networking Fund of the Helmholtz Association through the project Advanced Earth System Modelling Capacity (ESM) (grant no. DB001549).

The article processing charges for this open-access publication were covered by the Forschungszentrum Jülich.

Review statement. This paper was edited by John Orlando and reviewed by Hartmut Herrmann and one anonymous referee.

References

- Akagi, S. K., Yokelson, R. J., Wiedinmyer, C., Alvarado, M. J., Reid, J. S., Karl, T., Crounse, J. D., and Wennberg, P. O.: Emission factors for open and domestic biomass burning for use in atmospheric models, Atmos. Chem. Phys., 11, 4039–4072, https://doi.org/10.5194/acp-11-4039-2011, 2011.
- Alvarado, L. M. A., Richter, A., Vrekoussis, M., Wittrock, F., Hilboll, A., Schreier, S. F., and Burrows, J. P.: An improved glyoxal retrieval from OMI measurements, Atmos. Meas. Tech., 7, 4133–4150, https://doi.org/10.5194/amt-7-4133-2014, 2014.
- Arakaki, T., Anastasio, C., Kuroki, Y., Nakajima, H., Okada, K., Kotani, Y., Handa, D., Azechi, S., Kimura, T., Tsuhako, A., and Miyagi, Y.: A General Scavenging Rate Constant for Reaction of Hydroxyl Radical with Organic Carbon in Atmospheric Waters, Environ. Sci. Technol., 47, 8196–8203, https://doi.org/10.1021/es401927b, 2013.
- August, T., Klaes, D., Schlüssel, P., Hultberg, T., Crapeau, M., Arriaga, A., O'Carroll, A., Coppens, D., Munro, R., and Calbet, X.: IASI on Metop-A: Operational Level 2 retrievals after five years in orbit, three Leaders in Spectroscopy, J. Quant. Spectrosc. Ra., 113, 1340–1371, https://doi.org/10.1016/j.jqsrt.2012.02.028, 2012.
- Berges, M. G. M. and Warneck, P.: Product Quantum Yields for the 350 nm Photodecomposition of Pyruvic Acid in Air, Berichte der Bunsengesellschaft f
 ür physikalische Chemie, 96, 413–416, https://doi.org/10.1002/bbpc.19920960334, 1992.
- Blando, J. D. and Turpin, B. J.: Secondary organic aerosol formation in cloud and fog droplets: a literature evaluation of plausibility, Atmos. Environ., 34, 1623–1632, https://doi.org/10.1016/S1352-2310(99)00392-1, 2000.
- Bott, A. and Zdunkowski, W.: Electromagnetic energy within dielectric spheres, J. Opt. Soc. Am. A, 4, 1361–1365, https://doi.org/10.1364/JOSAA.4.001361, 1987.
- Boynard, A., Hurtmans, D., Koukouli, M. E., Goutail, F., Bureau, J., Safieddine, S., Lerot, C., Hadji-Lazaro, J., Wespes, C., Pommereau, J.-P., Pazmino, A., Zyrichidou, I., Balis, D., Barbe, A., Mikhailenko, S. N., Loyola, D., Valks, P., Van Roozendael, M., Coheur, P.-F., and Clerbaux, C.: Seven years of IASI ozone retrievals from FORLI: validation with independent total column and vertical profile measurements, Atmos. Meas. Tech., 9, 4327– 4353, https://doi.org/10.5194/amt-9-4327-2016, 2016.
- Cabrera-Perez, D., Taraborrelli, D., Sander, R., and Pozzer, A.: Global atmospheric budget of simple monocyclic aromatic compounds, Atmos. Chem. Phys., 16, 6931–6947, https://doi.org/10.5194/acp-16-6931-2016, 2016.
- Clerbaux, C., Boynard, A., Clarisse, L., George, M., Hadji-Lazaro, J., Herbin, H., Hurtmans, D., Pommier, M., Razavi, A., Turquety, S., Wespes, C., and Coheur, P.-F.: Monitoring of atmospheric composition using the thermal infrared IASI/MetOp sounder, Atmos. Chem. Phys., 9, 6041–6054, https://doi.org/10.5194/acp-9-6041-2009, 2009.
- Deguillaume, L., Leriche, M., Monod, A., and Chaumerliac, N.: The role of transition metal ions on HO_x radicals in clouds: a numerical evaluation of its impact on multiphase chemistry, Atmos.

Atmos. Chem. Phys., 21, 9909-9930, 2021

Chem. Phys., 4, 95–110, https://doi.org/10.5194/acp-4-95-2004, 2004.

- Deguillaume, L., Tilgner, A., Schrödner, R., Wolke, R., Chaumerliac, N., and Herrmann, H.: Towards an operational aqueous phase chemistry mechanism for regional chemistrytransport models: CAPRAM-RED and its application to the COSMO-MUSCAT model, J. Atmos. Chem., 64, 1–35, https://doi.org/10.1007/s10874-010-9168-8, 2009.
- Epstein, S. A. and Nizkorodov, S. A.: A comparison of the chemical sinks of atmospheric organics in the gas and aqueous phase, Atmos. Chem. Phys., 12, 8205–8222, https://doi.org/10.5194/acp-12-8205-2012, 2012.
- Ervens, B.: Modeling the Processing of Aerosol and Trace Gases in Clouds and Fogs, Chem. Rev., 115, 4157–4198, https://doi.org/10.1021/cr5005887, 2015.
- Ervens, B., Turpin, B. J., and Weber, R. J.: Secondary organic aerosol formation in cloud droplets and aqueous particles (aq-SOA): a review of laboratory, field and model studies, Atmos. Chem. Phys., 11, 11069–11102, https://doi.org/10.5194/acp-11-11069-2011, 2011.
- Fiore, A. M., Jacob, D. J., Mathur, R., and Martin, R. V.: Application of empirical orthogonal functions to evaluate ozone simulations with regional and global models, J. Geophys. Res.-Atmos., 108, 4431, https://doi.org/10.1029/2002JD003151, 2003.
- Franco, B., Clarisse, L., Stavrakou, T., Müller, J.-F., Van Damme, M., Whitburn, S., Hadji-Lazaro, J., Hurtmans, D., Taraborrelli, D., Clerbaux, C., and Coheur, P.-F.: A General Framework for Global Retrievals of Trace Gases From IASI: Application to Methanol, Formic Acid, and PAN, J. Geophys. Res.-Atmos., 123, 13963–13984, https://doi.org/10.1029/2018JD029633, 2018.
- Gaudel, A., Cooper, O. R., Ancellet, G., Barret, B., Boynard, A., Burrows, J. P., Clerbaux, C., Coheur, P. F., Cuesta, J., Cuevas, E., Doniki, S., Dufour, G., Ebojie, F., Foret, G., Garcia, O., Granados Muños, M. J., Hannigan, J. W., Hase, F., Huang, G., Hassler, B., Hurtmans, D., Jaffe, D., Jones, N., Kalabokas, P., Kerridge, B., Kulawik, S. S., Latter, B., Leblanc, T., Le Flochmoën, E., Lin, W., Liu, J., Liu, X., Mahieu, E., McClure-Begley, A., Neu, J. L., Osman, M., Palm, M., Petetin, H., Petropavlovskikh, I., Querel, R., Rahpoe, N., Rozanov, A., Schultz, M. G., Schwab, J., Siddans, R., Smale, D., Steinbacher, M., Tanimoto, H., Tarasick, D. W., Thouret, V., Thompson, A. M., Trickl, T., Weatherhead, E., Wespes, C., Worden, H. M., Vigouroux, C., Xu, X., Zeng, G., and Ziemke, J.: Tropospheric Ozone Assessment Report: Present-day distribution and trends of tropospheric ozone relevant to climate and global atmospheric chemistry model evaluation, LK 01, Elementa, 6, 39, https://doi.org/10.1525/elementa.291, 2018.
- Griffiths, P. T., Keeble, J., Shin, Y. M., Abraham, N. L., Archibald, A. T., and Pyle, J. A.: On the Changing Role of the Stratosphere on the Tropospheric Ozone Budget: 1979–2010, Geophys. Res. Lett., 47, e2019GL086901, https://doi.org/10.1029/2019GL086901, 2020.
- Gromov, S., Jöckel, P., Sander, R., and Brenninkmeijer, C. A. M.: A kinetic chemistry tagging technique and its application to modelling the stable isotopic composition of atmospheric trace gases, Geosci. Model Dev., 3, 337–364, https://doi.org/10.5194/gmd-3-337-2010, 2010.
- Guenther, A., Karl, T., Harley, P., Wiedinmyer, C., Palmer, P. I., and Geron, C.: Estimates of global terrestrial isoprene

emissions using MEGAN (Model of Emissions of Gases and Aerosols from Nature), Atmos. Chem. Phys., 6, 3181–3210, https://doi.org/10.5194/acp-6-3181-2006, 2006.

- Hagemann, S. and Stacke, T.: Impact of the soil hydrology scheme on simulated soil moisture memory, Clim. Dynam., 44, 1731– 1750, https://doi.org/10.1007/s00382-014-2221-6, 2015.
- Hens, K., Novelli, A., Martinez, M., Auld, J., Axinte, R., Bohn, B., Fischer, H., Keronen, P., Kubistin, D., Nölscher, A. C., Oswald, R., Paasonen, P., Petäjä, T., Regelin, E., Sander, R., Sinha, V., Sipilä, M., Taraborrelli, D., Tatum Ernest, C., Williams, J., Lelieveld, J., and Harder, H.: Observation and modelling of HO_x radicals in a boreal forest, Atmos. Chem. Phys., 14, 8723–8747, https://doi.org/10.5194/acp-14-8723-2014, 2014.
- Herrmann, H.: Kinetics of Aqueous Phase Reactions Relevant for Atmospheric Chemistry, Chem. Rev., 103, 4691–4716, https://doi.org/10.1021/cr020658q, 2003.
- Hu, L., Jacob, D. J., Liu, X., Zhang, Y., Zhang, L., Kim, P. S., Sulprizio, M. P., and Yantosca, R. M.: Global budget of tropospheric ozone: Evaluating recent model advances with satellite (OMI), aircraft (IAGOS), and ozonesonde observations, Atmos. Environ., 167, 323–334, https://doi.org/10.1016/j.atmosenv.2017.08.036, 2017.
- Hurtmans, D., Coheur, P.-F., Wespes, C., Clarisse, L., Scharf, O., Clerbaux, C., Hadji-Lazaro, J., George, M., and Turquety, S.: FORLI radiative transfer and retrieval code for IASI, three Leaders in Spectroscopy, J. Quant. Spectrosc. Ra., 113, 1391–1408, https://doi.org/10.1016/j.jqsrt.2012.02.036, 2012.
- IASI: O₃ total column from IASI (Level 2), available at: http://iasi. aeris-data.fr/O₃/, last access: 2 August 2020.
- Jaeglé, L., Jacob, D. J., Brune, W. H., and Wennberg, P. O.: Chemistry of HO_X radicals in the upper troposphere, Atmos. Environ., 35, 469–489, https://doi.org/10.1016/S1352-2310(00)00376-9, 2001.
- Jiang, X., Guenther, A., Potosnak, M., Geron, C., Seco, R., Karl, T., Kim, S., Gu, L., and Pallardy, S.: Isoprene emission response to drought and the impact on global atmospheric chemistry, Atmos. Environ., 183, 69–83, https://doi.org/10.1016/j.atmosenv.2018.01.026, 2018.
- Jöckel, P., Tost, H., Pozzer, A., Brühl, C., Buchholz, J., Ganzeveld, L., Hoor, P., Kerkweg, A., Lawrence, M. G., Sander, R., Steil, B., Stiller, G., Tanarhte, M., Taraborrelli, D., van Aardenne, J., and Lelieveld, J.: The atmospheric chemistry general circulation model ECHAM5/MESSy1: consistent simulation of ozone from the surface to the mesosphere, Atmos. Chem. Phys., 6, 5067– 5104, https://doi.org/10.5194/acp-6-5067-2006, 2006.
- Jöckel, P., Kerkweg, A., Pozzer, A., Sander, R., Tost, H., Riede, H., Baumgaertner, A., Gromov, S., and Kern, B.: Development cycle 2 of the Modular Earth Submodel System (MESSy2), Geosci. Model Dev., 3, 717–752, https://doi.org/10.5194/gmd-3-717-2010, 2010.
- Jöckel, P., Tost, H., Pozzer, A., Kunze, M., Kirner, O., Brenninkmeijer, C. A. M., Brinkop, S., Cai, D. S., Dyroff, C., Eckstein, J., Frank, F., Garny, H., Gottschaldt, K.-D., Graf, P., Grewe, V., Kerkweg, A., Kern, B., Matthes, S., Mertens, M., Meul, S., Neumaier, M., Nützel, M., Oberländer-Hayn, S., Ruhnke, R., Runde, T., Sander, R., Scharffe, D., and Zahn, A.: Earth System Chemistry integrated Modelling (ESCiMo) with the Modular Earth Submodel System (MESSy) version 2.51, Geosci. Model Dev., 9, 1153–1200, https://doi.org/10.5194/gmd-9-1153-2016, 2016.

Atmos. Chem. Phys., 21, 9909-9930, 2021

https://doi.org/10.5194/acp-21-9909-2021

- Jülich Supercomputing Centre: JURECA: Modular supercomputer at Jülich Supercomputing Centre, J. Large-scale Res. Facil., 4, A132, https://doi.org/10.17815/jlsrf-4-121-1, 2018.
- Jülich Supercomputing Centre: JUWELS: Modular Tier-0/1 Supercomputer at the Jülich Supercomputing Centre, J. Large-scale Res. Facil., 5, A135, https://doi.org/10.17815/jlsrf-5-171, 2019.
- Kaiser, J. W., Heil, A., Andreae, M. O., Benedetti, A., Chubarova, N., Jones, L., Morcrette, J.-J., Razinger, M., Schultz, M. G., Suttie, M., and van der Werf, G. R.: Biomass burning emissions estimated with a global fire assimilation system based on observed fire radiative power, Biogeosciences, 9, 527–554, https://doi.org/10.5194/bg-9-527-2012, 2012.
- Kerkweg, A., Buchholz, J., Ganzeveld, L., Pozzer, A., Tost, H., and Jöckel, P.: Technical Note: An implementation of the dry removal processes DRY DEPosition and SEDImentation in the Modular Earth Submodel System (MESSy), Atmos. Chem. Phys., 6, 4617–4632, https://doi.org/10.5194/acp-6-4617-2006, 2006.
- Kerkweg, A., Sander, R., Tost, H., Jöckel, P., and Lelieveld, J.: Technical Note: Simulation of detailed aerosol chemistry on the global scale using MECCA-AERO, Atmos. Chem. Phys., 7, 2973–2985, https://doi.org/10.5194/acp-7-2973-2007, 2007.
- Lelieveld, J. and Crutzen, P. J.: Influences of cloud photochemical processes on tropospheric ozone, Nature, 343, 227–233, https://doi.org/10.1038/343227a0, 1990.
- Lelieveld, J., Gromov, S., Pozzer, A., and Taraborrelli, D.: Global tropospheric hydroxyl distribution, budget and reactivity, Atmos. Chem. Phys., 16, 12477–12493, https://doi.org/10.5194/acp-16-12477-2016, 2016.
- Levelt, P. F., van den Oord, G. H. J., Dobber, M. R., Malkki, A., Huib Visser, Johan de Vries, Stammes, P., Lundell, J. O. V., and Saari, H.: The ozone monitoring instrument, IEEE T. Geosci. Remote, 44, 1093–1101, https://doi.org/10.1109/TGRS.2006.872333, 2006.
- Levelt, P. F., Joiner, J., Tamminen, J., Veefkind, J. P., Bhartia, P. K., Stein Zweers, D. C., Duncan, B. N., Streets, D. G., Eskes, H., van der A, R., McLinden, C., Fioletov, V., Carn, S., de Laat, J., DeLand, M., Marchenko, S., McPeters, R., Ziemke, J., Fu, D., Liu, X., Pickering, K., Apituley, A., González Abad, G., Arola, A., Boersma, F., Chan Miller, C., Chance, K., de Graaf, M., Hakkarainen, J., Hassinen, S., Ialongo, I., Kleipool, Q., Krotkov, N., Li, C., Lamsal, L., Newman, P., Nowlan, C., Suleiman, R., Tilstra, L. G., Torres, O., Wang, H., and Wargan, K.: The Ozone Monitoring Instrument: overview of 14 years in space, Atmos. Chem. Phys., 18, 5699–5745, https://doi.org/10.5194/acp-18-5699-2018, 2018.
- Liang, J. and Jacob, D. J.: Effect of aqueous phase cloud chemistry on tropospheric ozone, J. Geophys. Res.-Atmos., 102, 5993– 6001, https://doi.org/10.1029/96JD02957, 1997.
- Lin, G., Penner, J. E., Sillman, S., Taraborrelli, D., and Lelieveld, J.: Global modeling of SOA formation from dicarbonyls, epoxides, organic nitrates and peroxides, Atmos. Chem. Phys., 12, 4743– 4774, https://doi.org/10.5194/acp-12-4743-2012, 2012.
- Mayer, B. and Madronich, S.: Actinic flux and photolysis in water droplets: Mie calculations and geometrical optics limit, Atmos. Chem. Phys., 4, 2241–2250, https://doi.org/10.5194/acp-4-2241-2004, 2004.
- Millet, D. B., Jacob, D. J., Custer, T. G., de Gouw, J. A., Goldstein, A. H., Karl, T., Singh, H. B., Sive, B. C., Talbot, R. W., Warneke, C., and Williams, J.: New constraints on terrestrial and oceanic

sources of atmospheric methanol, Atmos. Chem. Phys., 8, 6887–6905, https://doi.org/10.5194/acp-8-6887-2008, 2008.

- Mouchel-Vallon, C., Deguillaume, L., Monod, A., Perroux, H., Rose, C., Ghigo, G., Long, Y., Leriche, M., Aumont, B., Patryl, L., Armand, P., and Chaumerliac, N.: CLEPS 1.0: A new protocol for cloud aqueous phase oxidation of VOC mechanisms, Geosci. Model Dev., 10, 1339–1362, https://doi.org/10.5194/gmd-10-1339-2017, 2017.
- Myriokefalitakis, S., Tsigaridis, K., Mihalopoulos, N., Sciare, J., Nenes, A., Kawamura, K., Segers, A., and Kanakidou, M.: In-cloud oxalate formation in the global troposphere: a 3-D modeling study, Atmos. Chem. Phys., 11, 5761–5782, https://doi.org/10.5194/acp-11-5761-2011, 2011.
- Nölscher, A., Butler, T., Auld, J., Veres, P., Muñoz, A., Taraborrelli, D., Vereecken, L., Lelieveld, J., and Williams, J.: Using total OH reactivity to assess isoprene photooxidation via measurement and model, Atmos. Environ., 89, 453–463, https://doi.org/10.1016/j.atmosenv.2014.02.024, 2014.
- Olsen, M. A., Douglass, A. R., and Kaplan, T. B.: Variability of extratropical ozone stratosphere–troposphere exchange using microwave limb sounder observations, J. Geophys. Res.-Atmos., 118, 1090–1099, https://doi.org/10.1029/2012JD018465, 2013.
- Parker, R. J., Boesch, H., Wooster, M. J., Moore, D. P., Webb, A. J., Gaveau, D., and Murdiyarso, D.: Atmospheric CH₄ and CO₂ enhancements and biomass burning emission ratios derived from satellite observations of the 2015 Indonesian fire plumes, Atmos. Chem. Phys., 16, 10111–10131, https://doi.org/10.5194/acp-16-10111-2016, 2016.
- Rodgers, C. D.: Inverse Methods for Atmospheric Sounding, World Scientific, Singapore, https://doi.org/10.1142/3171, 2000.
- Roeckner, E., Bäuml, G., Bonaventura, L., Brokopf, R., Esch, M., Giorgetta, M., Hagemann, S., Kirchner, I., Kornblueh, L., Manzini, E., Rhodin, A., Schlese, U., Schulzweida, U., and Tompkins, A.: The atmospheric general circulation model ECHAM 5. Part I: Model description, Tech. Rep. 349, Max-Planck-Institute for Meteorology, Hamburg, 2003.
- Rosanka, S., Vu, G. H. T., Nguyen, H. M. T., Pham, T. V., Javed, U., Taraborrelli, D., and Vereecken, L.: Atmospheric chemical loss processes of isocyanic acid (HNCO): a combined theoretical kinetic and global modelling study, Atmos. Chem. Phys., 20, 6671–6686, https://doi.org/10.5194/acp-20-6671-2020, 2020a.
- Rosanka, S., Franco, B., Clarisse, L., Coheur, P.-F., Wahner, A., and Taraborrelli, D.: Organic pollutants from tropical peatland fires: regional influences and its impact on lower stratospheric ozone, Atmos. Chem. Phys. Discuss. [preprint], https://doi.org/10.5194/acp-2020-1130, in review, 2020b.
- Rosanka, S., Sander, R., Wahner, A., and Taraborrelli, D.: Oxidation of low-molecular-weight organic compounds in cloud droplets: development of the Jülich Aqueous-phase Mechanism of Organic Chemistry (JAMOC) in CAABA/MECCA (version 4.5.0), Geosci. Model Dev., 14, 4103–4115, https://doi.org/10.5194/gmd-14-4103-2021, 2021.
- Sander, R.: Modeling Atmospheric Chemistry: Interactions between Gas-Phase Species and Liquid Cloud/Aerosol Particles, Surv. Geophys., 20, 1–31, https://doi.org/10.1023/A:1006501706704, 1999.
- Sander, R., Baumgaertner, A., Cabrera-Perez, D., Frank, F., Gromov, S., Grooß, J.-U., Harder, H., Huijnen, V., Jöckel, P., Karydis, V. A., Niemeyer, K. E., Pozzer, A., Riede, H., Schultz,

https://doi.org/10.5194/acp-21-9909-2021

Atmos. Chem. Phys., 21, 9909–9930, 2021

- M. G., Taraborrelli, D., and Tauer, S.: The community atmospheric chemistry box model CAABA/MECCA-4.0, Geosci. Model Dev., 12, 1365–1385, https://doi.org/10.5194/gmd-12-1365-2019, 2019.
- Sandu, A. and Sander, R.: Technical note: Simulating chemical systems in Fortran90 and Matlab with the Kinetic PreProcessor KPP-2.1, Atmos. Chem. Phys., 6, 187–195, https://doi.org/10.5194/acp-6-187-2006, 2006.
- Scanza, R. A., Hamilton, D. S., Perez Garcia-Pando, C., Buck, C., Baker, A., and Mahowald, N. M.: Atmospheric processing of iron in mineral and combustion aerosols: development of an intermediate-complexity mechanism suitable for Earth system models, Atmos. Chem. Phys., 18, 14175–14196, https://doi.org/10.5194/acp-18-14175-2018, 2018.
- Schrödner, R., Tilgner, A., Wolke, R., and Herrmann, H.: Modeling the multiphase processing of an urban and a rural air mass with COSMO–MUSCAT, source apportionment and modelling of urban air pollution, Urban Climate, 10, 720–731, https://doi.org/10.1016/j.uclim.2014.02.001, 2014.
- Sherwen, T., Schmidt, J. A., Evans, M. J., Carpenter, L. J., Großmann, K., Eastham, S. D., Jacob, D. J., Dix, B., Koenig, T. K., Sinreich, R., Ortega, I., Volkamer, R., Saiz-Lopez, A., Prados-Roman, C., Mahajan, A. S., and Ordóñez, C.: Global impacts of tropospheric halogens (Cl, Br, I) on oxidants and composition in GEOS-Chem, Atmos. Chem. Phys., 16, 12239–12271, https://doi.org/10.5194/acp-16-12239-2016, 2016.
- Sindelarova, K., Granier, C., Bouarar, I., Guenther, A., Tilmes, S., Stavrakou, T., Müller, J.-F., Kuhn, U., Stefani, P., and Knorr, W.: Global data set of biogenic VOC emissions calculated by the MEGAN model over the last 30 years, Atmos. Chem. Phys., 14, 9317–9341, https://doi.org/10.5194/acp-14-9317-2014, 2014.
- Staehelin, J., Buehler, R. E., and Hoigné, J.: Ozone decomposition in water studied by pulse radiolysis. 2. Hydroxyl and hydrogen tetroxide (HO₄) as chain intermediates, J. Phys. Chem.-US, 88, 5999–6004, https://doi.org/10.1021/j150668a051, 1984.
- Taraborrelli, D., Lawrence, M. G., Butler, T. M., Sander, R., and Lelieveld, J.: Mainz Isoprene Mechanism 2 (MIM2): an isoprene oxidation mechanism for regional and global atmospheric modelling, Atmos. Chem. Phys., 9, 2751–2777, https://doi.org/10.5194/acp-9-2751-2009, 2009.
- Taraborrelli, D., Lawrence, M. G., Crowley, J. N., Dillon, T. J., Gromov, S., Groß, C. B. M., Vereecken, L., and Lelieveld, J.: Hydroxyl radical buffered by isoprene oxidation over tropical forests, Nat. Geosci., 5, 190–193, https://doi.org/10.1038/ngeo1405, 2012.
- Taraborrelli, D., Cabrera-Perez, D., Bacer, S., Gromov, S., Lelieveld, J., Sander, R., and Pozzer, A.: Influence of aromatics on tropospheric gas-phase composition, Atmos. Chem. Phys., 21, 2615–2636, https://doi.org/10.5194/acp-21-2615-2021, 2021.
- Tilgner, A. and Herrmann, H.: Radical-driven carbonyl-to-acid conversion and acid degradation in tropospheric aqueous systems studied by CAPRAM, atmospheric Chemical Mechanisms: Selected Papers from the 2008 Conference, Atmos. Environ., 44, 5415–5422, https://doi.org/10.1016/j.atmosenv.2010.07.050, 2010.

- Tilgner, A., Bräuer, P., Wolke, R., and Herrmann, H.: Modelling multiphase chemistry in deliquescent aerosols and clouds using CAPRAM3.0i, J. Atmos. Chem., 70, 221–256, https://doi.org/10.1007/s10874-013-9267-4, 2013.
- Tost, H., Jöckel, P., Kerkweg, A., Sander, R., and Lelieveld, J.: Technical note: A new comprehensive SCAVenging submodel for global atmospheric chemistry modelling, Atmos. Chem. Phys., 6, 565–574, https://doi.org/10.5194/acp-6-565-2006, 2006.
- Tost, H., Jöckel, P., Kerkweg, A., Pozzer, A., Sander, R., and Lelieveld, J.: Global cloud and precipitation chemistry and wet deposition: tropospheric model simulations with ECHAM5/MESSy1, Atmos. Chem. Phys., 7, 2733–2757, https://doi.org/10.5194/acp-7-2733-2007, 2007.
- Wang, R., Balkanski, Y., Boucher, O., Bopp, L., Chappell, A., Ciais, P., Hauglustaine, D., Peñuelas, J., and Tao, S.: Sources, transport and deposition of iron in the global atmosphere, Atmos. Chem. Phys., 15, 6247–6270, https://doi.org/10.5194/acp-15-6247-2015, 2015.
- Wespes, C., Emmons, L., Edwards, D. P., Hannigan, J., Hurtmans, D., Saunois, M., Coheur, P.-F., Clerbaux, C., Coffey, M. T., Batchelor, R. L., Lindenmaier, R., Strong, K., Weinheimer, A. J., Nowak, J. B., Ryerson, T. B., Crounse, J. D., and Wennberg, P. O.: Analysis of ozone and nitric acid in spring and summer Arctic pollution using aircraft, ground-based, satellite observations and MOZART-4 model: source attribution and partitioning, Atmos. Chem. Phys., 12, 237–259, https://doi.org/10.5194/acp-12-237-2012, 2012.
- Wespes, C., Hurtmans, D., Emmons, L. K., Safieddine, S., Clerbaux, C., Edwards, D. P., and Coheur, P.-F.: Ozone variability in the troposphere and the stratosphere from the first 6 years of IASI observations (2008–2013), Atmos. Chem. Phys., 16, 5721–5743, https://doi.org/10.5194/acp-16-5721-2016, 2016.
- Wespes, C., Hurtmans, D., Clerbaux, C., and Coheur, P.-F.: O₃ variability in the troposphere as observed by IASI over 2008–2016: Contribution of atmospheric chemistry and dynamics, J. Geophys. Res.-Atmos., 122, 2429–2451, https://doi.org/10.1002/2016JD025875, 2017.
- WMO: Meteorology-A three-dimensional science: Second sessionof the commission for aerology, WMO Bull., Geneva, 134– 138, 1957.
- Young, P. J., Naik, V., Fiore, A. M., Gaudel, A., Guo, J., Lin, M., Neu, J., Parrish, D., Rieder, H., Schnell, J. L., Tilmes, S., Wild, O., Zhang, L., Ziemke, J., Brandt, J., Delcloo, A., Doherty, R. M., Geels, C., Hegglin, M. I., Hu, L., Im, U., Kumar, R., Luhar, A., Murray, L., Plummer, D., Rodriguez, J., Saiz-Lopez, A., Schultz, M. G., Woodhouse, M. T., and Zeng, G.: Tropospheric Ozone Assessment Report: Assessment of global-scale model performance for global and regional ozone distributions, variability, and trends, Elementa, 6, 10, https://doi.org/10.1525/elementa.265, 2018.
- Ziemke, J. R., Chandra, S., Labow, G. J., Bhartia, P. K., Froidevaux, L., and Witte, J. C.: A global climatology of tropospheric and stratospheric ozone derived from Aura OMI and MLS measurements, Atmos. Chem. Phys., 11, 9237–9251, https://doi.org/10.5194/acp-11-9237-2011, 2011.

Atmos. Chem. Phys., 21, 9909-9930, 2021

https://doi.org/10.5194/acp-21-9909-2021

Chapter 7

The impact of organic pollutants from Indonesian peatland fires on the tropospheric and lower stratospheric composition

Rosanka, S., Franco, B., Clarisse, L., Coheur, P.-F., Pozzer, A., Wahner, A., and Taraborrelli, D.: The impact of organic pollutants from Indonesian peatland fires on the tropospheric and lower stratospheric composition, Atmospheric Chemistry and Physics, 21, 11257–11288, https://doi.org/10.5194/acp-21-11257-2021, 2021c

General information:

The manuscript has been submitted on 28 October 2020 and it has been published on 27 July 2021. The authors hold the copyright of this work (©Author(s) 2021), which is distributed under the Creative Commons Attribution 4.0 License¹.

Importance for this thesis and the author's contribution:

In this study, the importance of VOC biomass burning emissions on the atmospheric composition and the importance of in-cloud OVOC oxidation during such events are addressed. It contributes to the assessment of the representation of aqueous-phase OVOC chemistry and VOC emissions in global models. This is further discussed in Sect. 8.5.

The idea for this study was developed together with Domenico Taraborrelli. I performed all EMAC simulations, analysed the results, and discussed the results with all co-authors. I created all figures in the manuscript, except for the figures in the appendix, and I wrote the manuscript. Further information and the contributions of all co-authors are available in the manuscript's 'Author contributions' section.

¹https://creativecommons.org/licenses/by/4.0/ (last access: 6 September 2020)

Atmos. Chem. Phys., 21, 11257–11288, 2021 https://doi.org/10.5194/acp-21-11257-2021 © Author(s) 2021. This work is distributed under the Creative Commons Attribution 4.0 License.



The impact of organic pollutants from Indonesian peatland fires on the tropospheric and lower stratospheric composition

Simon Rosanka¹, Bruno Franco², Lieven Clarisse², Pierre-François Coheur², Andrea Pozzer³, Andreas Wahner¹, and Domenico Taraborrelli¹

¹Institute of Energy and Climate Research: Troposphere (IEK-8), Forschungszentrum Jülich GmbH, Jülich, Germany ²Spectroscopy, Quantum Chemistry and Atmospheric Remote Sensing (SQUARES), Université libre de Bruxelles (ULB), Brussels, Belgium

³Atmospheric Chemistry Department, Max-Planck-Institute for Chemistry, Mainz, Germany

Correspondence: Simon Rosanka (s.rosanka@fz-juelich.de)

Received: 28 October 2020 – Discussion started: 17 November 2020 Revised: 21 May 2021 – Accepted: 25 May 2021 – Published: 27 July 2021

Abstract. The particularly strong dry season in Indonesia in 2015, caused by an exceptionally strong El Niño, led to severe peatland fires resulting in high volatile organic compound (VOC) biomass burning emissions. At the same time, the developing Asian monsoon anticyclone (ASMA) and the general upward transport in the Intertropical Convergence Zone (ITCZ) efficiently transported the resulting primary and secondary pollutants to the upper troposphere and lower stratosphere (UTLS). In this study, we assess the importance of these VOC emissions for the composition of the lower troposphere and the UTLS and investigate the effect of in-cloud oxygenated VOC (OVOC) oxidation during such a strong pollution event. This is achieved by performing multiple chemistry simulations using the global atmospheric model ECHAM/MESSy (EMAC). By comparing modelled columns of the biomass burning marker hydrogen cyanide (HCN) and carbon monoxide (CO) to spaceborne measurements from the Infrared Atmospheric Sounding Interferometer (IASI), we find that EMAC properly captures the exceptional strength of the Indonesian fires.

In the lower troposphere, the increase in VOC levels is higher in Indonesia compared to other biomass burning regions. This has a direct impact on the oxidation capacity, resulting in the largest regional reduction in the hydroxyl radical (OH) and nitrogen oxides (NO_x) . While an increase in ozone (O_3) is predicted close to the peatland fires, simulated O_3 decreases in eastern Indonesia due to particularly high phenol concentrations. In the ASMA and the ITCZ, the upward transport leads to elevated VOC concentrations in the lower stratosphere, which results in the reduction of OH and NO_x and the increase in the hydroperoxyl radical (HO₂). In addition, the degradation of VOC emissions from the Indonesian fires becomes a major source of lower stratospheric nitrate radicals (NO3), which increase by up to 20 %. Enhanced phenol levels in the upper troposphere result in a 20% increase in the contribution of phenoxy radicals to the chemical destruction of O3, which is predicted to be as large as 40 % of the total chemical O3 loss in the UTLS. In the months following the fires, this loss propagates into the lower stratosphere and potentially contributes to the variability of lower stratospheric O₃ observed by satellite retrievals. The Indonesian peatland fires regularly occur during El Niño years, and the largest perturbations of radical concentrations in the lower stratosphere are predicted for particularly strong El Niño years. By activating the detailed in-cloud OVOC oxidation scheme Jülich Aqueous-phase Mechanism of Organic Chemistry (JAMOC), we find that the predicted changes are dampened. Global models that neglect in-cloud OVOC oxidation tend to overestimate the impact of such extreme pollution events on the atmospheric composition.

Published by Copernicus Publications on behalf of the European Geosciences Union.

1 Introduction

Particularly strong Indonesian wildfires during the El Niño in 2015 led to severe air pollution and reduced visibility (Kim et al., 2015; Lee et al., 2017), resulting in increased morbidity and mortality (Marlier et al., 2013; Reddington et al., 2014; Crippa et al., 2016) in South East Asia (SEA). In general, El Niño is a large-scale climate anomaly, which is characterised by significantly warmer eastern equatorial Pacific Ocean sea surface temperatures (Trenberth, 1997), resulting in a dry season in SEA (Weng et al., 2007). The very strong El Niño phase in 2015-2016, which is the third strongest on record (after 1997-1998 and 1982-1983, NOAA, 2020), led to a particularly strong dry season in Indonesia (Jiménez-Muñoz et al., 2016), which started in mid-July and lasted until November (Field et al., 2016). In the past, much of the originally forested and moist peatland in Kalimantan and Sumatra has been drained and cleared during agricultural land management. In order to clear these forests, landscape fires are commonly used. Even small local fires in these regions during non-El Niño years may induce particularly strong biomass burning emissions. Gaveau et al. (2014) estimated that a local 1-week Indonesian biomass burning event in 2013 contributed to about 5 %-10 % of Indonesian's total greenhouse gas emissions in that year. The additional drying during El Niño years favours fires that burn deep down into the peat and can last for multiple weeks. Due to their long lifetimes, these fires spread and ignite new areas, which are not necessarily prone to biomass burning. Compared to non-El Niño years, this results in strong biomass burning emissions from Indonesia (van der Werf et al., 2017). The underground conditions inherently determine smouldering fires, which are characterised by low combustion temperatures. In combination with the high carbon content of peat, smouldering fires emit much larger amounts of non-CO2 emissions from peatlands than from other fuels (Christian et al., 2003; Rein et al., 2009; Yu et al., 2010). A major fraction of these non-CO₂ emissions is volatile organic compounds (VOCs), which comprise a large variety of species and can influence atmospheric chemistry on a regional and global scale. In the atmosphere, VOCs mainly react with the hydroxyl radical (OH), ozone (O₃), and the nitrate radical (NO₃) or photodissociate. Their atmospheric lifetimes range from minutes to years. Figure 1 shows the dry matter burned (DMB) during the 2015 Indonesian fires along the distribution of the peatlands (indicated in blue). It becomes evident that most of the areas influenced by biomass burning (e.g. Sumatra, Kalimantan) are covered with peatland, indicating that the 2015 Indonesian fires are characterised by high VOC emissions.

During the Indonesian biomass burning season, usually the Asian monsoon is ongoing such that a large anticyclone spanning from tropical to temperate regions (from about 10 to 40° N) evolves. This semi-stationary large-scale meteorological pattern typically extends from the Middle East to Asia in the upper troposphere and lower stratosphere (UTLS) (Basha

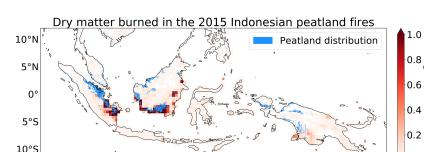
et al., 2020). As a convective system, the Asian monsoon anticyclone (ASMA) acts as a pollution pump facilitating a fast transport of surface emissions to the UTLS (Park et al., 2008; Randel et al., 2010; Lelieveld et al., 2018). Vogel et al. (2015) analysed the impact of different regions in Asia on the chemical composition of the 2012 ASMA by using a chemical Lagrangian model. They found that air masses from SEA contribute significantly to the composition of the anticyclone in the UTLS. In addition, the vertically convective transport in the Intertropical Convergence Zone (ITCZ) and in the southeastern flank of the anticyclone carries air masses from SEA into the UTLS. Thus, even short-lived VOCs from Indonesian fires are transported into the UTLS and potentially affect the lower stratospheric composition.

The Asian monsoon is characterised by the frequent occurrence of clouds and precipitation, and it has been demonstrated that the ASMA has a higher water vapour content than other meteorological systems (Fu et al., 2006). At the same time, the Madden-Julian Oscillation (MJO) leads to enhanced water vapour concentrations and precipitation over the Indian Ocean and Indonesia (Zhang, 2013). Many oxygenated VOCs (OVOCs) have a high solubility and quickly partition and react in cloud droplets influencing radical concentrations and the atmospheric composition in general (Herrmann et al., 2015). Rosanka et al. (2021a) showed that the in-cloud OVOC oxidation has a significant impact on the predicted concentrations of VOCs, key oxidants, and O3. In the past, global atmospheric chemistry models were not capable of representing this process explicitly or in its full complexity (Ervens, 2015). However, the recently developed Jülich Aqueous-phase Mechanism of Organic Chemistry (JAMOC, Rosanka et al., 2021a, b) comprises an advanced in-cloud OVOC oxidation scheme suitable to be used in the ECHAM/MESSy Atmospheric Chemistry (EMAC, Jöckel et al., 2010) model. This allows us to assess the importance of this in-cloud oxidation process during the VOCdominated Indonesian peatland fires.

In this study, we therefore investigate the importance of biomass burning VOC emissions from the strong 2015 Indonesian peatland fires on (1) the lower tropospheric composition, (2) the UTLS, and (3) the importance of in-cloud OVOC oxidation in such an extreme pollution event. This is addressed by performing multiple global chemistry simulations using the ECHAM/MESSy Atmospheric Chemistry (EMAC, Sect. 2) model. In addition to the 2015 fires, strong peatland fires frequently occur in Indonesia. Especially during El Niño years (in 2002-2003, 2004-2005, 2006-2007, 2009-2010, and 2014-2016), high emissions have been observed (van der Werf et al., 2017). Therefore, the long-term impact of these periodically occurring events is additionally addressed. Globally, biomass burning is not limited to Indonesia, and many regions are frequently affected. In each region, biomass burning varies in strength, frequency, the characteristics of the biomass burned, and the chemical background conditions. In a first step, we therefore compare the

https://doi.org/10.5194/acp-21-11257-2021

11259



S. Rosanka et al.: The impact of organic pollutants from Indonesian peatland fires

110°E

Figure 1. Accumulated dry matter burned (DMB) during the Indonesian peatland fires of 2015. The distribution of Indonesian peatland is indicated in blue. The data for the peatland distribution are obtained from Xu et al. (2017, 2018).

130°E

120°E

Indonesian peatland fires to other biomass burning regions, focusing on their specific emission footprint (Sect. 3). The ability of EMAC to represent biomass burning events is evaluated using hydrogen cyanide (HCN) and carbon monoxide (CO) satellite retrievals (Sect. 4). Afterwards the impact of the 2015 Indonesian peatland fires on the troposphere and the UTLS is analysed, focusing on hydrocarbons, oxygenated organics, nitrogen-containing compounds, key radicals, and O_3 in Sects. 5 and 6, respectively. In Sect. 7, the importance of in-cloud OVOC oxidation during this pollution event is addressed. Modelling uncertainties related to this study are discussed in Sect. 8 before drawing final conclusions (Sect. 9).

100°E

2 Modelling approach

This section provides an overview on the global model used in this study. The main focus is placed on the representation of atmospheric gas- and aqueous-phase chemistry, biogenic and biomass burning emissions, and the strategy to compare EMAC's simulated results with satellite retrievals (Sect. 2.1). Section 2.2 provides an overview of each simulation performed in this study.

2.1 EMAC

The ECHAM/MESSy Atmospheric Chemistry (EMAC) model is a numerical chemistry and climate simulation system that includes submodels describing tropospheric and middle-atmosphere processes and their interaction with oceans, land, and human influences (Jöckel et al., 2010). It uses the second version of the Modular Earth Submodel System (MESSy2) to link multi-institutional computer codes. The core atmospheric model is the fifth-generation European Centre Hamburg general circulation model (ECHAM5, Roeckner et al., 2006). Jöckel et al. (2010) provided an update on all modelling components used. For the present study, we applied EMAC (ECHAM5 version 5.3.02, MESSy version 2.54.0) in the T106L90MA and T42L90MA resolution, i.e. with a spherical truncation of T106 and T42 (cor-

https://doi.org/10.5194/acp-21-11257-2021

responding to a quadratic Gaussian grid of approximately 1.1° by 1.1° and 2.8° by 2.8°, respectively). By using this horizontal resolution, addressing the short-term implications for 2015–2016 as well as the long-term impact (2001–2016) on a global scale is still feasible while at the same time the computational costs are affordable. For both resolutions, 90 (L90) vertical hybrid pressure levels up to 0.01 hPa are used focusing on the lower and middle atmosphere (MA), representing tropospheric and stratospheric transport processes reasonably well (Jöckel et al., 2010). Thus, the impact on the troposphere and the UTLS can be addressed. A detailed discussion on the comparability of both resolutions is performed in Sect. 8.

150°E

140°É

0.0

2.1.1 Atmospheric chemistry

For this study, the gas- and aqueous-phase chemical kinetics is integrated by two separate submodels. For the atmospheric gas-phase chemistry, the applied model setup comprised the submodel Module Efficiently Calculating the Chemistry of the Atmosphere (MECCA, Sander et al., 2019) using the gas-phase Mainz Organic Mechanism (MOM). MOM contains an extensive oxidation scheme for isoprene (Taraborrelli et al., 2009, 2012; Nölscher et al., 2014), monoterpenes (Hens et al., 2014), and aromatics (Cabrera-Perez et al., 2016) and is therefore capable of representing all the biomass burning VOCs considered in EMAC. In addition, comprehensive reactions schemes are considered for the modelling of the chemistry of NO_x (NO + NO₂), HO_x (OH + HO₂), CH4, and anthropogenic aliphatic and aromatic hydrocarbons. VOCs are oxidised by OH, O3, and NO3, whereas peroxy radicals (RO₂) react with HO₂, NO_x, and NO₃ and undergo self- and cross-reactions (Sander et al., 2019). Isocyanic acid (HNCO) is a chemical constituent that is primarily emitted by biomass burning and potentially harmful to humans (Wang et al., 2007; Roberts et al., 2011; Leslie et al., 2019). In order to properly represent this toxic constituent within EMAC, MOM has been extended to represent the atmospheric chemistry of HNCO. For this, the mech-

anism proposed by Rosanka et al. (2020a) is implemented into MOM. Their mechanism includes formamide as an additional chemical source of HNCO and chemical mechanisms for nitromethane, methylamine, dimethylamine, and trimethylamine.

The atmospheric aqueous-phase chemistry is modelled using the SCAVenging submodel (SCAV, Tost et al., 2006). It simulates the removal of trace gases and aerosol particles by clouds and precipitation. SCAV calculates the transfer of species into and out of rain and cloud droplets using the Henry's law equilibrium, acid dissociation equilibria, oxidation-reduction reactions, heterogeneous reactions on droplet surfaces, and aqueous-phase photolysis reactions (Tost et al., 2006). As mentioned earlier and as demonstrated by Rosanka et al. (2021a), in-cloud OVOC oxidation significantly influences the atmospheric composition. However, the ordinary differential equations (ODE) systems resulting from the combination of gas-phase and in-cloud aqueous-phase suffer from (1) a higher stiffness due to fast acid-base equilibria and phase-transfer reactions and (2) load imbalance on high-performance computing (HPC) systems due to the sparsity of clouds. This leads to a significant increase in computational costs when using larger chemical mechanisms like the Jülich Aqueous-phase Mechanism of Organic Chemistry (JAMOC), i.e. larger ODE systems (Rosanka et al., 2021b). Using JAMOC in each simulation performed in this study is thus not feasible. As a trade-off, JAMOC is used in a simulation subset in order to address and estimate its implications on the other simulations. Thus, two different aqueousphase mechanisms are used within this study: (1) the standard aqueous-phase mechanism of EMAC (in the following called ScSta), which includes a detailed oxidation scheme and represents more than 150 reactions (Jöckel et al., 2016), and (2) JAMOC (Rosanka et al., 2021b), which includes a complex in-cloud OVOC oxidation scheme. In JAMOC, the phase transfer of species containing up to 10 carbon atoms and the oxidation of species containing up to 4 carbon atoms are represented. Similar to MOM, both aqueous-phase mechanisms are modified to include the changes proposed by Rosanka et al. (2020a) to properly represent HNCO.

2.1.2 Biogenic and biomass burning VOC emissions

In the atmosphere, biogenic and biomass burning emissions are two major sources of VOCs. The largest biogenic emissions take place in the equatorial region (e.g. Amazon basin, central Africa) with additional emissions in the Northern Hemisphere (NH) and Southern Hemisphere (SH) extratropics. The MESSy submodel uses the Model of Emissions of Gases and Aerosols from Nature (MEGAN, Guenther et al., 2006) to calculate biogenic VOC emissions. The global emissions of isoprene, the most abundant biogenic VOC, are scaled to 595 Tg a⁻¹, the best estimate of Sindelarova et al. (2014).

Biomass burning emission fluxes are calculated using the MESSy submodel BIOBURN, which determines these fluxes based on biomass burning emission factors and dry matter combustion rates. For the latter, data from the Global Fire Assimilation System (GFAS) that are based on satellite observations of the fire radiative power obtained from the Moderate Resolution Imaging Spectroradiometer (MODIS) satellite instruments are used (Kaiser et al., 2012). In BIOBURN, the emission strength depends on the dominant fuel type in the respective area. From the GFAS dataset used in EMAC, in 2015, the dominant fuel type over Indonesia is tropical forest fire. However, as discussed earlier, peatland fires contribute substantially to the Indonesian fires. The GFAS dataset of EMAC is changed such that the dominant fuel type over Indonesia is a combination of peat and tropical forest fires with equal contributions (following van der Werf et al., 2017). In general, biomass burning emission factors for VOCs are based on Akagi et al. (2011). Biomass burning emissions for HNCO, formamide, nitromethane, methylamine, dimethylamine, and trimethylamine are implemented following Rosanka et al. (2020a) using emission factors from Koss et al. (2018) for HNCO and formamide.

2.1.3 Observational comparison

The evaluation of model simulation results against global observational datasets of VOC abundance can be performed for only a few species, mainly because of the limited availability in spaceborne measurements of such compounds. Among them, several VOCs are retrieved globally from the observations made by the nadir-viewing hyperspectral Infrared Atmospheric Sounding Interferometer (IASI, Clerbaux et al., 2009). Embarked on the Metop platforms on sun-synchronous polar orbits, IASI crosses the Equator at 09:30 and 21:30 local solar time and achieves a global coverage twice daily with a fairly dense spatial sampling. Here, we make use of the HCN abundance retrieved from the IASI/Metop-A and B observations to assess the ability of EMAC to represent such an important biomass burning event. In addition, IASI methanol (CH₃OH) data are used to assess the impact of in-cloud OVOC oxidation in the model simulations (Sect. 7).

The retrieval method used to obtain the HCN measurements from the IASI observations follows closely the version 3 of the Artificial Neural Network for IASI (ANNI), which already allowed the retrieval of a suite of VOCs, including CH₃OH (Franco et al., 2018). ANNI is a general retrieval framework that consists in quantifying, for each IASI observation, the spectral signature of the target gas with a sensitive hyperspectral metric and in converting this metric into gas total column via an artificial feedforward neural network (NN). Details on the ANNI retrieval approach, the HCN retrieval specificities, and the HCN product itself are provided in Appendix A. We refer to Franco et al. (2018) for a description of the IASI methanol retrievals. The satel-

Atmos. Chem. Phys., 21, 11257–11288, 2021

https://doi.org/10.5194/acp-21-11257-2021

11261

lite datasets exploited in this study consist of daily global distributions of HCN and CH₃OH total columns derived from the daytime observations (approximately 09:30 local time) of the IASI/Metop-A and B overpasses. These offer a better measurement sensitivity than the evening overpasses (Franco et al., 2018). Scenes affected by clouds or poor retrieval performance are removed from the final dataset by specific filters. Examples of daily regional distributions of HCN columns in the 2015 Indonesian fires as well as the seasonal global distributions of HCN as retrieved from IASI are presented in Appendix A. Those highlight the ability of IASI to capture the enhancements of HCN during biomass burning events as well as its downwind transport over long distances.

Significant enhancements of carbon monoxide (CO) have already been captured by IASI in the 2015 Indonesian fires (e.g. Whitburn et al., 2016b; Nechita-Banda et al., 2018). Therefore, we also evaluate the ability of EMAC to reproduce the CO columns observed from space during this event. The vertical profile and column abundance of CO are obtained in near real time from the IASI/Metop-A and B spectra with the Fast Optimal Retrievals on Layers for IASI (FORLI) algorithm (Hurtmans et al., 2012). Several quality flags ensure that IASI observations affected by clouds, unstable retrieval, and measurement sensitivity that is too weak are excluded from the final CO dataset. The FORLI algorithm, characterisation of the retrieved CO product, and validation against independent measurements are reported in Hurtmans et al. (2012) and George et al. (2015). Following the formalism of Rodgers (2000), the IASI averaging kernels are applied to the CO model profiles to account for the inhomogeneous vertical sensitivity of the IASI measurements and to compute modelled CO columns as would be seen by the satellite instrument (see e.g. Sect. 5.1 in Schultz et al., 2018).

2.2 Simulations performed

Within this study, seven simulations are performed, which can be summarised in three simulation sets. Each simulation differs either in the biomass burning emissions, the aqueousphase mechanism used, or the modelled time period. Table 1 provides an overview of all simulations and their characteristics. For each simulation set, in one simulation all VOC emissions from biomass burning are switched off (named REF and REFLONG). A second simulation includes biomass burning VOC emissions as described in Sect. 2.1.2 (named FIR and FIRLONG). Performing high-resolution simulations with the highest complexity in the chemical mechanisms in EMAC comes with high computational costs. The strong Indonesian peatland fires of 2015 and the following year are selected as a specific case study (named REF and FIR). For both simulations, the year 2014 is simulated as spin-up, which is not considered for the analysis. For this case study, high-resolution simulations are performed at T106L90MA. In order to isolate the impact of the Indonesian peatland

https://doi.org/10.5194/acp-21-11257-2021

fires in 2015, an additional simulation (named FIR_{NOINDO}) is performed, for which all biomass burning VOC emissions from Indonesia are switched off. In order to address the impact of in-cloud OVOC oxidation on such a VOC-dominated pollution event, two simulations including JAMOC are performed (named REFJAMOC and FIRJAMOC). However, to reduce the computational demand (see Sect. 2.1.1), these simulations focus only on the second half of 2015 at a resolution of T106L90MA. The long-term effect of reoccurring Indonesian peatland fires are addressed by performing two long simulations for the time period of 2001-2016 (named REFLONG and FIRLONG). Here, the year 2000 is simulated for spin-up, which is not used for the analysis. Performing these simulations at T106L90MA and using JAMOC is computationally not feasible. Therefore, the EMAC's standard aqueous-phase mechanism is used and the resolution is reduced to T42L90MA. All simulations are performed using the quasi chemistry-transport model mode (QCTM mode, Deckert et al., 2011), meaning that chemistry and dynamics are decoupled; e.g. fixed tracer mixing rations are used as input for the radiation scheme instead of the prognostic chemical tracers. In this way, the meteorology is the same for all simulations, and all changes in the atmospheric chemical composition predicted by EMAC are due to either the additional VOC emissions from biomass burning (when comparing REF with FIR or REFLONG with FIRLONG) or the in-cloud OVOC oxidation (when comparing REF, FIR, REF_{JAMOC}, and FIR_{JAMOC}).

3 Peatland fires in Indonesia compared to biomass burning in other regions

Globally, biomass burning frequently occurs in seven regions for which Fig. 2 and Table 2 provide an overview. In each region, biomass burning varies in strength, frequency, the characteristics of the biomass burned, and the chemical background conditions. Only about 2.84 % of the Earth's land mass is covered by peatland (Xu et al., 2018), making equatorial Asia the region where the most of peatland is burned. Since non-peatland biomass burning fuels have lower VOC (and higher NO_x) emission factors (Akagi et al., 2011), Indonesia is characterised by a unique emission footprint. Figure 3 shows the total trace gas (VOC and non-VOC), the VOC, and the aromatic biomass burning emissions for each region in non-El Niño years, El Niño years, and in 2015 predicted by EMAC (based on FIRLONG). In non-El Niño years, the highest total biomass burning emissions of about 1.38 and 1.76 Pg a^{-1} originate from central Africa (CAF) and southern Africa (SAF), respectively, whereas the lowest biomass burning emissions of about 0.13 Pg a⁻¹ occur in Alaska (ALA). SEA contributes only $0.55 \text{ Pg}a^{-1}$ to the total biomass burning emissions, which is about one-third of the SAF biomass burning emissions. However, in El Niño years this almost doubles (1.05 Pg a^{-1}) , and in the exception-

Table 1. List of EMAC simulations performed in this study. Here, ScSta indicates EMAC's standard aqueous-phase mechanism (Jöckel et al., 2016) and JAMOC indicates the complex in-cloud OVOC oxidation scheme by Rosanka et al. (2021b, a) (for further details see Sect. 2.1.1).

Name	Analysed period	VOC BIOBURN emissions	Aqueous-phase mechanism	Resolution
REF	2015-2016	no	ScSta	T106L90MA
FIR	2015-2016	yes	ScSta	T106L90MA
FIR _{NOINDO}	SOND ^a in 2015	yes ^b	ScSta	T106L90MA
REFLONG	2001-2016	no	ScSta	T42L90MA
FIRLONG	2001-2016	yes	ScSta	T42L90MA
REFJAMOC	SOND ^a in 2015	no	JAMOC	T106L90MA
FIRJAMOC	SOND ^a in 2015	yes	JAMOC	T106L90MA

^a Focus on Indonesia in September, October, November, and December. ^b No VOC biomass burning emissions from Indonesian peatland fires.

ally strong year 2015 the biomass burning emissions from SEA of about 1.62 Pg a^{-1} are almost the same as the total biomass burning emissions from SAF. In CAF and SAF, mainly tropical forest and savanna are burned, resulting in low VOC emissions. In 2015, the VOC and aromatic emissions of both regions ranged between 11.32 to $14.34\,\mathrm{Tg}\,a^{-1}$ and 0.89 to $1.20 \,\mathrm{Tg}\,\mathrm{a}^{-1}$, respectively, which compared to SEA is significantly lower (VOCs: 23.61 Tg a^{-1} ; aromatics: 2.52 Tg a⁻¹). The two northern regions ALA and northern Asia (NAS), which are characterised by extratropical forest with organic soil, add significantly to the global VOC emissions from biomass burning, even though their contribution to the total biomass burning emissions is low. The contribution of NAS to the total biomass burning is less than half of the contribution by SAF (0.69 Pg a^{-1} compared to 1.76 Pg a^{-1}), but its contribution to the aromatic biomass burning emissions is almost the same $(1.11 \text{ Tg a}^{-1} \text{ compared})$ to 1.20 Tg a^{-1}). The contribution of ALA strongly depends on the El Niño. In non-El Niño years, the total biomass burning emissions are very low (0.13 Pg a^{-1}) but increase in El Niño years (0.29 Pg a^{-1}) . In the exceptionally strong year 2015, the contribution of ALA to the aromatic biomass burning emissions is 0.82 Tg a^{-1} , which is of similar strength as from CAF (0.89 Tg a^{-1}) even though its total contribution is only one-third when compared to CAF. The two regions dominated by savanna, central South America (CSA) and northern Australia (NAU) emit 7.72 and 3.30 Tg a^{-1} of VOCs from biomass burning, respectively.

4 The representation of the Indonesian peatland fires in EMAC

In order to analyse the ability of EMAC to represent the Indonesian peatland fires, we compare predicted EMAC total columns of HCN and CO to observations obtained from IASI retrievals.

4.1 Comparison to IASI HCN retrievals

HCN mainly originates from combustion processes and is therefore largely emitted by biomass burning (Shim et al., 2007). Other emission sources including industrial activities, automobile exhaust, and domestic biofuel are assumed to be very weak (Lobert et al., 1990; Li et al., 2009). Reactions involving acetonitrile (CH₃CN) are the only gas-phase source of HCN, but those are estimated to be a minor contribution to the atmospheric HCN burden (Li et al., 2009). The slow oxidation of HCN by OH and O(¹D) is considered to be the most important atmospheric gas-phase sink, leading to long chemical lifetimes (Cicerone and Zellner, 1983). However, due to a strong ocean uptake, the overall atmospheric lifetime is reduced to a few months (Li et al., 2000, 2009). The almost exclusive biomass burning source, combined with a long atmospheric residence time that allows for long-range transport, makes HCN a widely used primary tracer of biomass burning emissions and fire plumes (Li et al., 2009). Moreover, substantial emissions of HCN are expected from strong peatland fires (e.g. Akagi et al., 2011; Andreae, 2019). Therefore, HCN satellite data from IASI are used here to evaluate the performance of EMAC in representing the 2015 Indonesian peatland fires.

At the beginning of the Indonesian fires, the emitted HCN is transported westward, leading to high HCN column values over the Indian Ocean (see Fig. A3). While the fires are ongoing throughout October, the strong westward transport of HCN results in the complete covering of the Indian Ocean. Some HCN is also transported eastward over Australia and the Pacific Ocean. In November, the air masses from Indonesia mix with emissions from Africa and the eastward-transported air masses reach South America. Figure 4 shows the comparison of modelled HCN total columns to IASI satellite retrievals for the 3-month mean with strong peatland emissions in Indonesia. In general, EMAC strongly underestimates HCN when its main source from biomass burning is not taken into account (simulation REF). Once the HCN biomass burning emissions are taken into account,

Atmos. Chem. Phys., 21, 11257–11288, 2021

https://doi.org/10.5194/acp-21-11257-2021

11263

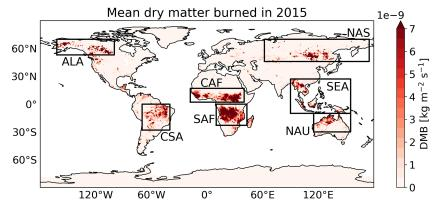


Figure 2. Mean dry matter burned (DMB) in 2015. The naming of each region is as follows: Alaska (ALA), central Africa (CAF), central South America (CSA), northern Asia (NAS), northern Australia (NAU), southern Africa (SAF), and South East Asia (SEA). Further details about each region are presented in Table 2.

Table 2. Characteristics of the different biomass burning regions focusing on the dominant fuel type, the main biomass burning season, and the dry matter burned (DMB). The global DMB by GFAS (Kaiser et al., 2012) for the year 2015 is 4985 Tg a^{-1} . The naming of each region is as follows: Alaska (ALA), central Africa (CAF), central South America (CSA), northern Asia (NAS), northern Australia (NAU), southern Africa (SAF), and South East Asia (SEA). Each region is graphically illustrated in Fig. 2.

Region	Dominant fuel type	Main biomass burning season	2015 DMB [Tg a ⁻¹]
ALA	Extratropical forest with organic soil	JJA	295
CAF	Tropical forest and savanna	DJF	778
CSA	Savanna	SON	439
NAS	Extratropical forest with organic soil	MMA and JJA	363
NAU	Savanna	SON	260
SAF	Tropical forest and savanna	JJA	1036
SEA	Tropical forest ^a	SON	1237 ^b

^a In this study a combination of tropical forest (50%) and peatland (50%) is assumed in Indonesia (Sect. 2.1.2). ^b Of which 949 Tg a⁻¹ is from Indonesian peatland fires.

the overall underprediction in EMAC is mostly resolved, but EMAC partially overpredicts HCN in SEA. Figure 5 gives the frequency of the global HCN EMAC total column bias in relation to the IASI retrievals during the Indonesian peatland fires, once including biomass burning emissions in the simulations and once not. This comparison clearly shows that HCN is strongly underestimated when its main source is not represented in EMAC. With HCN from biomass burning, the mean column bias reduces from -5.32×10^{15} to -1.06×10^{15} molecules cm⁻², and its variance reduces from 1.75×10^{31} to 2.57×10^{30} molecules² cm⁻⁴, significantly improving the representation of HCN in EMAC.

In general, EMAC's representation of HCN is associated with some uncertainties. Another important source of HCN is terrestrial vegetation, which may contribute to atmospheric concentrations by up to 18 % (Shim et al., 2007). In EMAC, the submodule MEGAN calculates that biogenic emissions contribute about 15 % to the total HCN emissions. Considering the particularly high atmospheric concentrations in 2015, this slightly lower contribution suggests that this source strength may be well represented in EMAC. Overall, it is expected that the HCN atmospheric lifetime is realistically modelled, since globally HCN columns are well reproduced. Moreover, the ocean uptake accounts for $1.2 \text{ Tg}(\text{N}) \text{ a}^{-1}$, which is well in the range of 1.1 to $2.6 \text{ Tg}(\text{N}) a^{-1}$ proposed by Li et al. (2000) and very close to the Singh et al. (2003) estimate of $1.0 \text{ Tg}(\text{N}) \text{ a}^{-1}$. The representation of biomass burning within EMAC depends on satellite observations (Sect. 2.1.2), which retrieve the fire radiative power and are thus sensitive to clouds. This introduces some uncertainties in regions that are characterised by the frequent occurrence of clouds, like equatorial Asia. Focusing on Indonesia, Liu et al. (2020) compared five different global fire inventories and found that GFAS, the inventory used in this study, represents the strength of these fires best. Still, GFAS tends to slightly underestimate the strength, when

0.0

-1.0 NOH -1.5 ▼

Non-El Niño years El Niño years 2015 Total emissions [Pg a⁻¹] ΔΙΔ NÁS NÁU CAF CSA SAF SEA SEA ALA CAF CŚA NAS NÁU SAF Other emissions [Tg a⁻¹] τ λ ω Aromatic 0 NAS NÁU SÁF Othe ALA CAF ĊŚA SEA

Figure 3. The total trace gas (VOC and non-VOC), the VOC, and the aromatic biomass emissions for each region in non-El Niño years, El Niño years, and in 2015 predicted by EMAC (based on REFLONG and FIRLONG). Further details about each region are presented in Table 2 and Fig. 2.

compared to regional observations in Singapore, Malaysia, and Indonesia. This suggests that the magnitude of the Indonesian fires is well represented in EMAC. However, from the literature a high uncertainty in the emission factors for HCN is reported. Here, we use the emission factors optimised for atmospheric models by Akagi et al. (2011), which suggest 5.0 g kg⁻¹ for HCN from peatland fires. From recent field measurements in Indonesia and Malaysia, Stockwell et al. (2016) and Smith et al. (2018) report values ranging from 0.34 to 8.21 gkg⁻¹, whereas lab measurements for Indonesian peatland by Stockwell et al. (2015) suggest values between 3.30 and $3.83 \, g \, kg^{-1}$. Overall, this results in a mean emission factor of $4.40 \, g \, kg^{-1}$ across all studies (Andreae, 2019), suggesting that the HCN emission factor used in EMAC is slightly too high, influencing EMAC's overprediction of HCN columns. Lastly, EMAC's overprediction west of Indonesia suggests that some of the overprediction is caused by the deviation of horizontal transport (further discussed in Sect. 8).

4.2 Comparison to IASI CO retrievals

At the surface, CO is primarily emitted by natural and anthropogenic combustion processes like biomass and fos-

Atmos. Chem. Phys., 21, 11257-11288, 2021

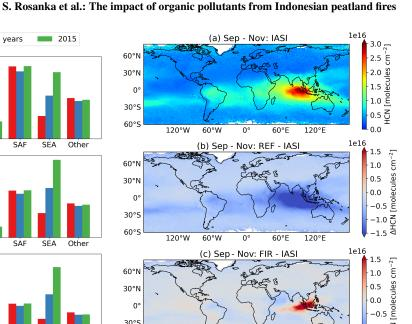


Figure 4. HCN comparison between IASI, REF, and FIR, (a) Mean global observed IASI HCN columns for September to November. (b) Mean global HCN column comparison between REF and IASI for September to November. (c) Mean global HCN column comparison between FIR and IASI for September to November.

60°E

120°E

0

30°S

60°S

120°W

60°W

sil fuel burning and to a lesser extent by biogenic and oceanic sources. The degradation of methane (CH₄) and non-methane hydrocarbons (NMHC) in the atmosphere accounts for almost half of the global CO sources (Zheng et al., 2019). In the atmosphere, CO mainly reacts with OH, and the EMAC estimates by Lelieveld et al. (2016) and more recently by Rosanka et al. (2021a) show that CO largely determines the atmospheric oxidation capacity. To a lesser extent, CO is deposited (Stein et al., 2014).

Figure 6a shows the total CO columns observed by IASI for the 3-month mean with strong peatland emissions in Indonesia. Similar to HCN, high CO columns up to about $6.0\times10^{18}\,\rm molecules\,cm^{-2}$ are observed over Indonesia. Additionally, high CO columns are also observed in Africa and South America. Compared to HCN, CO is characterised by a shorter lifetime. Therefore, less CO from Indonesia is transported towards Africa at the end of the peatland fire period. Figure 6b shows the comparison of modelled total CO columns for FIR to the IASI retrievals for the same period. Overall EMAC captures the spatial CO pattern with overprediction of 1.0×10^{18} molecules cm⁻² in South America. Rosanka et al. (2021a) showed that EMAC predicts total methanol columns too high in this region, which is related to EMAC's tendency to simulate the Amazon basin too dry in

https://doi.org/10.5194/acp-21-11257-2021



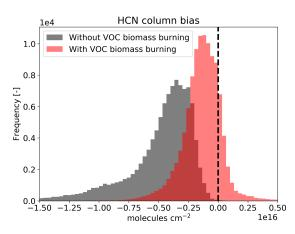


Figure 5. Global HCN column bias between EMAC simulations and IASI satellite data. The column bias is calculated based on monthly mean data during the Indonesian peatland fires in 2015.

the dry season (September–November) and consequently too hot (Hagemann and Stacke, 2015). This results in an overestimation of biogenic VOC emissions in South America. Since VOC degradation is the main atmospheric CO source, their overprediction explains EMAC's high bias for CO total columns in this region and its outflows.

As seen in Fig. 6b and c, EMAC constantly underestimate total CO columns over Indonesia during the main peatland fire period. However, overall the model bias stays within a factor of 2 (dashed lines in Fig. 6c). This underprediction can be explained by the emission factors used by EMAC. Stock-well et al. (2016) and Smith et al. (2018) report CO emission factors ranging from 216 to 314 gkg^{-1} obtained from observation in Indonesia and Malaysia during the Indonesian peatland fires of 2015. In addition, in the recent assessment of Andreae (2019) a mean emission factor of 260 gkg^{-1} for peatland is reported across multiple studies, which is higher than the emission factor used by EMAC (182 gkg^{-1} , Akagi et al., 2011).

From this analysis we conclude that even though EMAC does not reproduce HCN and CO columns perfectly, the Indonesian fires are reasonably well represented, especially when considering the exceptional strength of the 2015 Indonesian fires (for further discussion see Appendix A and Fig. A3). This also holds true considering all global biomass burning emission events.

5 The impact of biomass burning on the troposphere

In the following subsections, the impact of the 2015 Indonesian peatland fires on the lower tropospheric composition is analysed. In addition, substantial differences compared to the other six biomass-burning-dominated regions

https://doi.org/10.5194/acp-21-11257-2021

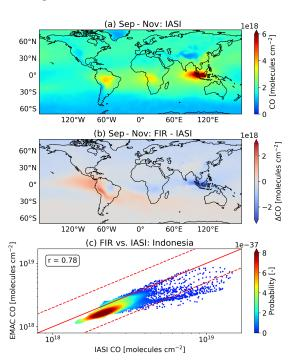


Figure 6. CO comparison between IASI and FIR. (a) Mean global observed IASI CO columns for September to November. (b) Mean global CO column comparison between FIR and IASI for September to November. (c) Scatter plot for direct comparison between FIR and IASI over Indonesia for September to November.

are discussed. All results are based on the simulations REF and FIR. Figure 7 depicts how the Indonesian peatland fires affect the atmospheric gas-phase composition. Table 3 provides an overview on the global and regional changes (between simulation REF and FIR) in the tropospheric burden of each species discussed in the following subsections. The regional changes reported in Table 3 are calculated for the respective main biomass burning season defined in Table 2.

5.1 Hydrocarbons

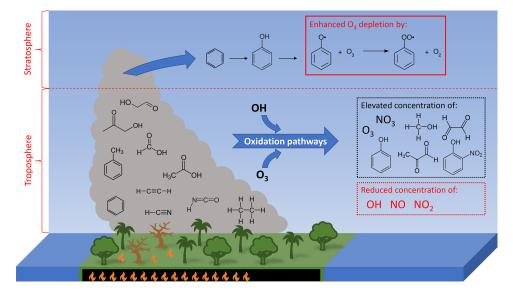
Many VOCs are characterised by short lifetimes resulting in highly-location-dependent changes within the troposphere. Globally, biomass burning emissions of VOCs significantly increase the atmospheric concentration of many hydrocarbons. In general, hydrocarbons can be separated into the aliphatic hydrocarbons and aromatic hydrocarbons. For both, direct emissions are the only atmospheric source.

Aliphatic hydrocarbons are further grouped into alkanes (only single covalent bonds), alkenes (containing at least one C–C double bond), and alkynes (containing at least one C–C triple bond). Ethane (C_2H_6) is globally the most abundant alkane and is impacted the most by biomass burning.

Species	Unit*	Global	al	A	ALA	CAF	FI	CSA	SA	NAS	S	NAU	ц.	SAF		SEA	-
		Abs.	Rel.	Abs.	Rel.	Abs.	Rel.	Abs.	Rel.	Abs.	Rel.	Abs.	Rel.	Abs.	Rel.	Abs.	Rel.
Aliphatic hydrocarbons	rbons																
Ethane	Gg	422.9	32.6	20.4	140.1	18.4	43.6	23.9	144.9	31.8	47.3	16.7	128.3	26.5	123.8	47.6	48.2
Pronane	5	19.4	5 9	r (200.8	1	128	17	510	د 1	187	07	70 8	24	84 3	8 6	18 1
n-Butane	چ م	3727.4	2.4	470.4	242.7	256.1	6.0	336.3	16.9	671.3	8.6	86.3	33.2	324.9	34.9	779.6	9.4
Fthvlene	G -	13.5	125	2.0	103.5	29	50.0	36	9.2	22	463	8 0	26.4	45	815	در م	85.3
Propene	Š	5 2802	11.3	590.7	116.2	10215	834	5 598	۲ ر 4 i	560.7	543	2010	345	1420.7	100.9	2304 0	9 28
cohiitene		1071	000	167	7700 4	217 217	103.8	41 0	370.8	2 0 C	8 200	4 1	280 2	0 27	161.0	8 25	0 07
Acetylene	Gg	45.7	20.5	1.4	119.8	4.4	56.0	6.0	305.0	2.5	20.8	2.8	258.8	6.6	184.5	13.2	64.2
Aromatic hydrocarbons	urbons																
Benzene	Gg	38.8	27.3	4.4	1312.7	2.7	46.4	4.3	368.2	5.9	84.2	1.9	498.1	4.6	228.7	20.0	207.7
Styrene	۲. ۲. ۲. ۲.	56.2	20.2	47.8	11375 3	0.8	02.0 770.4	1007.7	151.0	31 7	C 102	1 C	190.2	13.7	5873	10.0	35.6
Ethylbenzene	Mg	2431.9	65.9	774.2	27408.4	421.5	958.0	351.8	470.8	820.3	592.5	2.1 139.2	1377.7	731.0	3203.8	237.3	75.4
OVOCs																	
Formaldehyde	G_{g}	25.4	2.2	3.6	35.1	5.4	11.7	5.3	2.2	3.4	12.6	1.6	3.9	8.4	17.7	17.9	15.9
Glycolaldehyde	G G	21 3	8.0	17	65.6	2.7 7	77.8	0 9 1 1	л с - `	3 L	36.2	1.5	2 0	5 0.	347	17.0	67 1
Methanol	Ģ	223.3	7.9	11.7	31.6	17.0	16.8	31.5	6.6	18.8	16.2	14.4	17.5	27.4	28.5	112.3	60.7
Glyoxal	Mg	3872.3	9.3	388.7	126.2	633.0	24.5	591.5	3.9	397.3	38.6	240.1	12.7	1048.3	36.7	3186.1	62.2
Methylglyoxal	Mg	2481.7	1.3	208.1	17.4	438.9	4.1	206.5	0.2	212.4	6.9	144.4	1.3	743.4	5.8	2195.8	10.2
2,3-Butanedione	Mg	487.1	205.5	0.4	180.5	125.7	812.6	319.7	8060.4	1.0	21.0	6.4	960.4	94.2	2588.8	304.2	807.0
Phenol	Mg	1167.8	105.7	171.8	4282.2	179.1	316.4	275.7	1305.1	155.7	323.5	63.9	1353.8	277.1	1339.7	1400.3	1226.3
Benzaldehyde CO	Gαg	282.1 8341.1	14.6 2.4	102.9 153.3	4472.0 3.9	76.1 253.4	196.9 2.4	48.6 446.4	92.4 2.8	83.2 307.5	221.3 2.6	19.4 503.2	284.9 6.2	108.2 273.4	574.7 3.4	125.2 1908.0	49.9 6.5
Acids																	
Formic acid	Gg	32.9	4.9	1.5	24.0	7.0	25.2	5.8	4.7	2.1	12.9	3.2	13.0	11.4	49.9	11.3	20.7
Acetic acid	Gg	119.3	23.3	8.7	441.7	29.0	124.3	34.1	15.3	9.8	128.5	10.4	45.3	48.7	238.9	37.7	117.4
Oxidants																	
3	Gg	1115.3	0.3	92.0	1.9	61.6	0.7	-28.3	-0.3	104.7	0.7	2.0	0.0	60.4	0.8	83.2	0.4
H	kmol	-240.3	-1.7	-6.4	-4.9	-8.5	-2.4	-15.9	-4.7	-10.8	-3.4	-21.6	-6.8	-10.3	-3.5	-58.2	-4.5
HO ₂	kmol	3537.2	0.4	354.6	3.7	410.0	1.7	367.6	0.8	409.6	1.8	157.7	0.7	533.4	2.8	945.4	1.3
őČ	Mmol	-82.3	-2.8	-38.4	-52.7	-5.9	-6.5	-5.7	-6.6	-26.0	-26.6	-6.8	-10.6	-6.4	- 7.5	-22.0	-7.7
	INITIAL	1/0:0	- 4.4							-							,

Atmos. Chem. Phys., 21, 11257-11288, 2021

https://doi.org/10.5194/acp-21-11257-2021



S. Rosanka et al.: The impact of organic pollutants from Indonesian peatland fires

11267

Figure 7. Illustration of the impact of VOC emissions from the Indonesian peatland fires on the atmospheric composition.

Its global burden is increased by 32.6 %, whereas the burden of less abundant alkanes like propane (C₃H₈) and *n*-butane (C_4H_{10}) only increases by $6.3\,\%$ and $2.4\,\%,$ respectively. Overall, the global change in the burden of alkenes is lower than that of alkanes. Here, ethylene (C₂H₄) has the highest absolute change of $13.5\,\text{Gg}$ $(12.5\,\%)$ followed by propene (C_3H_6) with 3.3 Gg (11.3%). Even tough its abundance is the lowest, the highest global relative change of 20.2 % is predicted for isobutene (C₄H₈). In addition, EMAC predicts an increase of 20.5 % due to biomass burning emissions for the alkyne acetylene (C₂H₂). In general, the highest absolute change is predicted for SEA, except for propane since its burden increase is 0.3 Gg higher in NAS than in SEA. In both cases, the relative change is very similar. For many aliphatic hydrocarbons, the lowest absolute changes are predicted in ALA. However, due to the generally low background concentrations in this area, the relative changes are the highest, making biomass burning in this region the major source of these hydrocarbons.

The two most abundant aromatic hydrocarbons, benzene (C_6H_6) and toluene ($C_6H_5CH_3$), are strongly emitted by biomass burning events. In the FIR simulation, the tropospheric burden of benzene increases by 27.3 %. Toluene has a slightly lower increase of only 15.3 %. A higher relative impact is predicted for less abundant aromatics like ethylbenzene (C_8H_{10}) and styrene (C_8H_8). Here, the global burden changes by 65.9 % and 29.8 %, respectively. As it is for the aliphatic hydrocarbons, the highest absolute changes for benzene and toluene are predicted in SEA during the Indonesian peatland fires. Opposite to this, EMAC predicts the lowest change in SEA for ethylbenzene and styrene, which is re-

lated to the fact that EMAC uses significant lower emissions for both aromatic hydrocarbons for peatland when compared to the recent values reported by Andreae (2019).

5.2 Oxygenated organics

The degradation of aliphatic and aromatic hydrocarbons leads to the formation of oxygenated organic compounds. Additionally, they are emitted by biomass burning such as the Indonesian peatland fires. Globally, biomass burning has only a little impact on formaldehyde (HCHO), the simplest aldehyde (R-CHO). However, regional changes are predicted to be higher and range from 2.2 % to 35.1 %. The global and regional changes are higher for more complex aldehydes. The global burden of acetaldehyde (CH₃CHO) and glycolaldehyde (HOCH2CHO) increases by 11.4 % and 8.0%, respectively. In all cases, the highest absolute and relative change is predicted in SEA. The two α -dicarbonyls glyoxal (OCHCHO) and methylglyoxal (CH₃C(O)CHO) are primarily produced from VOC oxidation. Their global burden increases by 9.3 % and 1.3 %, respectively. Again, the highest absolute changes are predicted in SEA. However, the highest relative change occurs in ALA due to generally low background VOC concentrations. Globally, methanol (CH₃OH) increases by 7.9% when biomass burning VOC emissions are taken into account. Here, the Indonesian peatland fires contribute by far the most. A significantly higher impact is predicted for 2,3-butanedione ((CH₃CO)₂). Its global burden is tripled due to biomass burning, and the absolute changes predicted regionally are the highest in NAS and SEA.

https://doi.org/10.5194/acp-21-11257-2021

In the atmosphere, organic acids are mainly produced from the photo-oxidation of biogenic and anthropogenic VOCs but may also be emitted from biomass burning. Formic acid (HCOOH) is slightly impacted by biomass burning VOC emissions and globally increases by 4.9% with the highest changes in SEA and Africa (CAF and SAF). The acid impacted the most by biomass burning is acetic acid (CH₃COOH), which globally gains 23.3% with the highest changes in SEA, CAF, CSA, and SAF. Interestingly, the high increase predicted in CSA only leads to a low relative rise. This is due to generally high background concentrations in this region from high biogenic VOC emissions.

The largest change in oxygenated aromatics is predicted for phenol (C₆H₅OH), whose tropospheric burden is more than doubled and increases to 2.3 Gg. Even though phenol is directly emitted by biomass burning, the overall high aromatic emissions lead to an enhanced chemical production of phenol from benzene oxidation. The highest absolute change is observed in SEA. However, due to low aromatic background concentrations, the relative increase is higher in ALA, CSA, and NAU. The increase in benzaldehyde (C₆H₅CHO) is significantly lower (globally by 14.6 %) with similar absolute changes in ALA, CAF, NAS, SAF, and SEA.

The oxidation of VOCs leads to the formation of CO (see Sect. 4.2). Overall, the VOC emissions from biomass burning only result in a global CO increase of 2.4%, with regional changes between 2.4% and 6.5%.

5.3 Nitrogen-containing compounds

Besides looking at HCN, we also analysed the impact of the Indonesian peatland fires on two nitrogen-bearing compounds that are toxic for humans (isocyanic acid) and for vegetation (nitrophenols). Isocyanic acid (HNCO) is known to be a toxic constituent of biomass burning emissions. It is linked to protein carbamylation, which causes adverse health effects such as rheumatoid arthritis, cardiovascular diseases, and cataracts (Wang et al., 2007; Roberts et al., 2011; Leslie et al., 2019). It is expected that the protein carbamylation potentially starts if humans are exposed to ambient concentrations above 1 ppb (Roberts et al., 2011). Rosanka et al. (2020a) already reported that HNCO concentrations are high in regions characterised by strong biomass burning events. Globally, similar high concentrations are predicted in this study. However, we predict higher concentrations in Indonesia than Rosanka et al. (2020a), who reported that ambient HNCO conditions of 1 ppb are exceeded for less than 30 d in Indonesia in 2011. The year 2011 is known to have low biomass burning emissions in this region (van der Werf et al., 2017). Figure 8 shows the number of days in which this threshold is exceeded during the 2015 Indonesian peatland fires between August and October. Here, 1 ppb of HNCO is regularly exceeded, and some regions are affected during the complete fire period. This causes potentially severe health

effects for the population of Indonesia, which is the world's fourth highest (United Nations, 2019).

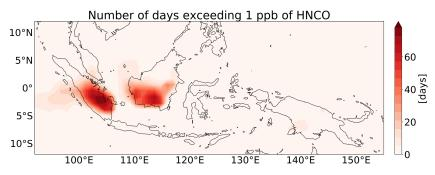
In the atmosphere, nitrophenols are mainly formed from the oxidation of the aromatic compounds benzene, toluene, phenols, and cresols (Nojima et al., 1975; Atkinson et al., 1980; Grosjean, 1984), of which the first three are emitted by biomass burning (see Sect. 5.1 and 5.2). Without biomass burning emissions of aromatics, the modelled nitrophenol concentrations are only high in regions with high anthropogenic activities (Fig. 9a). When biomass burning emissions of benzene, toluene, and phenols are included, nitrophenol concentrations significantly increase in areas affected by biomass burning. The strongest changes occur in SEA, CAF, and SAF (Fig. 9b). Many biomass burning regions frequently exceed nitrophenol thresholds that are determined for regions where anthropogenic aromatic emissions dominate. On a global scale, biomass burning becomes the main source of nitrophenols. Nitrophenols are known to have a high phytotoxic activity that is prolonged given their photochemical stability (Grosjean, 1991). Rippen et al. (1987) and Natangelo et al. (1999) suggested that nitrophenols could have contributed to the forest decline in northern and central Europe in the 1980s but also in other parts of the world. Therefore, the overall increase in nitrophenols in biomass burning areas is a potential danger for plants in these regions where plants are already under stressed conditions due to the biomass burning itself. At the same time, nitrophenols are known to absorb solar radiation (Hems and Abbatt, 2018) and therefore enhance hazy conditions in those areas (Lee et al., 2017), contributing to increased morbidity and mortality (Crippa et al., 2016).

5.4 Radicals

In general, organic molecules react with OH by either H abstraction or addition to double bonds, making OH the most important daytime VOC oxidant. Figure 10a gives the mean tropospheric surface OH concentration in 2015, and Fig. 10b presents the changes due to biomass burning VOC emissions. OH concentrations are significantly reduced in most regions with frequent biomass burning events. This reduction is caused by the direct reaction of OH with VOCs and the enhanced formation of CO from VOC degradation. The reduction in OH is not uniformly distributed and depends on the local chemical regime. In Indonesia, the high VOC emissions lead to the highest absolute and relative OH reduction. The enhanced oxidation of VOCs by OH leads to an overall increase in HO2. In ALA and NAS, the most northern areas of interest, the absolute change in OH is low (see Table 3). Within the biomass burning plume, the enhanced HO₂ concentrations react with NO, producing OH and compensating for the OH reduction by VOC degradation, resulting in a regional surface OH increase. Still, outside the biomass burning plume, an overall decrease in OH is predicted in ALA and NAS. Here, VOCs from biomass burning become the highest

Atmos. Chem. Phys., 21, 11257–11288, 2021

https://doi.org/10.5194/acp-21-11257-2021



11269

Figure 8. Number of days in which ambient concentrations of 1 ppb of HNCO are exceeded during the Indonesian peatland fires in 2015 between August and October.

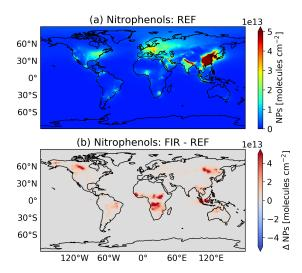


Figure 9. (a) Yearly mean tropospheric nitrophenol (NPs) column without biomass burning VOC emissions. (b) Changes in the yearly mean tropospheric nitrophenol (NPs) due to VOC biomass burning.

OH sink, resulting in strong relative changes in OH reactivity. In general, OH reactivity is the highest in the Amazon basin (100 s^{-1}) and the lowest in Antarctica (0.5 s^{-1}) . The additional VOC emissions in Indonesia result in a significant increase of about 50% in the OH reactivity, which is similar to the increases predicted in ALA and NAS.

Figure 11a and b show the mean surface NO_x concentrations and the changes induced by the VOC biomass burning emissions, respectively. The additional VOC emissions significantly reduce the regional concentrations in tropospheric NO_x . In SEA, the absolute changes are large but small relatively (about 8 %), whereas the highest absolute and relative NO_x changes are predicted in ALA. These reductions are caused by enhanced reactions of RO_2 with NO_x , resulting in an increased formation of NO_x reservoir species (i.e. alkyl

https://doi.org/10.5194/acp-21-11257-2021

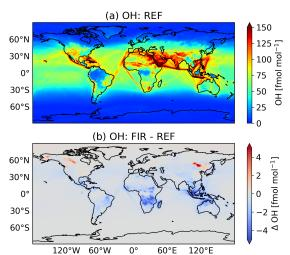


Figure 10. (a) Yearly mean surface OH concentration without biomass burning VOC emissions. (b) Changes in the yearly mean surface OH concentration due to VOC biomass burning.

and acyl peroxy nitrates) and nitrogen-containing aromatics (e.g. nitrophenols).

 NO_3 is the most important nighttime oxidant, which is globally increased by about 5% when the biomass burning emissions of VOCs are included (see Table 3). On the one hand, the formation of NO_3 is enhanced by aromatic RO_2 reacting with NO_2 , but on the other hand the loss of NO_3 by reactions with RO_2 and aldehydes is increased. In the two northern regions (ALA and NAS), the elevated O_3 and regionally increased NO_2 concentrations induce an enhanced formation from inorganic reactions, resulting in an additional rise of NO_3 . The absolute increase in NO_3 is high in SEA, especially in Indonesia. Here, the particularly large increase in phenols results in enhanced concentrations of phenyl peroxy radicals ($C_6H_5O_2$), which form NO_3 when reacting with

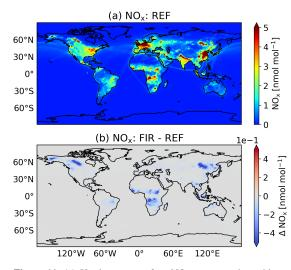
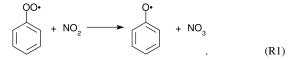


Figure 11. (a) Yearly mean surface NO_x concentration without biomass burning VOC emissions. (b) Changes in the yearly mean surface NO_x concentration due to VOC biomass burning.

NO2 following Jagiella and Zabel (2007):



Taraborrelli et al. (2021) recently studied the importance of aromatics on the atmospheric composition on a global scale. They also demonstrated the importance of this reaction but, in opposition to our findings, predicted a reduction of NO₃ in Indonesia. Taraborrelli et al. (2021) used a different resolution and analysed 2010, a year with little biomass burning emissions in Indonesia (van der Werf et al., 2017), reducing the importance of this production channel.

5.5 Ozone

The perturbed NO_x -HO_x relation consequently leads to changes in tropospheric O₃. Overall, EMAC predicts an enhanced formation of O₃ when the biomass burning emissions are included (see Table 3). The increase in HO₂ leads to an enhanced chemical O₃ production by reacting with NO. Due to high NO_x emissions from biomass burning, the O₃ production is to a large extent VOC-limited. In the two northern regions, the background VOC concentrations are low, resulting in the highest relative changes of more than 10 %. Based on the long-term simulations (REF_{LONG} and FIR_{LONG}) we find that the largest changes are predicted in the NH high latitudes in 2003, a year with intense biomass burning in boreal Asia (van der Werf et al., 2017). However, compared to the averaged tropospheric background O₃ concentrations, these

Atmos. Chem. Phys., 21, 11257-11288, 2021

changes are negligible on a global scale. As described in Sect. 4, most VOC emissions from Indonesia are transported towards the Indian Ocean. Therefore, O_3 is predicted to increase in Sumatra and west of it. Interestingly, away from biomass burning emissions in Kalimantan and in east Indonesia, O_3 concentrations are slightly reduced, even though the chemical O_3 production still increases in this area. The particularly strong emissions of aromatics lead to enhanced concentrations of phenoxy radicals (C₆H₅O), which directly destroy O_3 (Tao and Li, 1999) in lower NO_x regions:

This O_3 sink increases by 780 %, resulting in a net loss of O_3 in these areas. Globally, this O_3 destruction channel increases from 144.9 to 200.1 Tg a⁻¹ in the troposphere. Also, Taraborrelli et al. (2021) reported a similar strength of this destruction channel of about 200 Tg a⁻¹. Therefore, biomass burning emissions regionally control the importance of this destruction channel.

6 The influence of Indonesian peatland fires on the UTLS

As illustrated in Fig. 7, some of the biomass burning VOC emissions from Indonesia are quickly transported by the ASMA and the general tropical updraught into the UTLS (see Sect. 1 and Vogel et al., 2015). In the following, we define the lower stratosphere between 147-32 hPa (about 13-24 km) above 30° in latitudinal direction and between 100-32 hPa (about 17-24 km) below 30° latitude. In Table 4, the lower stratospheric burden in November for each discussed species is presented, including the changes induced by biomass burning and the contribution from the Indonesian peatland fires.

6.1 Hydrocarbons

Even though their atmospheric lifetime is generally short, the upward transport in the tropics leads to an increase in hydrocarbons in the lower stratosphere due to biomass burning. Similar to the changes in the troposphere, the aliphatic hydrocarbon with the highest absolute change is ethane. The lower stratospheric burden in November increases by about 41 % to 43.56 Gg. The lower stratospheric burden of other aliphatic hydrocarbons like propane and *n*-butane changes by around 30 %. The lower stratospheric burden of benzene is tripled, whereas toluene is doubled, which is consistent with the difference between their chemical lifetimes. The contribution of the Indonesian peatland fires for most hydrocarbons ranges between 69 % and 87 %, except ethane. We expect that additional non-Indonesian fires from SEA contribute the rest,

https://doi.org/10.5194/acp-21-11257-2021

11271

S. Rosanka et al.: The impact of organic pollutants from Indonesian peatland fires

Table 4. Stratospheric burden in November 2015 and changes induced by VOC biomass burning emissions. In addition, the relative difference (Rel.) and the Indonesian contribution (Indo. contr.) are shown. The latter is calculated based on the difference of FIR and FIR_{NOINDO}.

Species	Unit	REF	Δ FIR	Rel. [%]	Indo. contr. [%]
Ethane	Gg	30.8	43.6	41.6	24.1
Propane	Mg	666.3	855.9	28.5	69.1
<i>n</i> -Butane	Mg	116.2	152.2	31.0	80.0
Benzene	Mg	242.1	724.2	199.2	87.2
Methanol	Gg	17.1	22.9	34.0	76.0
Glyoxal	Mg	9.8	14.7	48.9	69.4
Phenol	kg	629.8	1685.6	167.7	85.8
Acetic acid	Mg	289.4	473.6	63.7	72.6
HCN	Gg	16.7	53.5	220.4	62.6
Nitrophenols	Mg	14.7	23.6	60.2	69.5
OH	Mmol	3.8	-0.1	-3.2	70.2
NO	Gmol	1.9	-0.1	-6.1	67.7
NO_2	Gmol	3.6	-0.2	-4.2	66.2
NO ₃	Mmol	10.3	1.0	9.5	74.7
HO ₂	Mmol	24.1	0.6	2.4	63.9

since the Indonesian peatland fires contribute about 76 % to the total biomass burning emissions from SEA in 2015. In the case of ethane, the contribution from the Indonesian peatland fires is only about 24 %. Compared to other hydrocarbons, ethane has an atmospheric lifetime of about 2 months (Hodnebrog et al., 2018). Thus, we expect that its long lifetime allows ethane emitted from other biomass burning regions to be transported into the lower stratosphere. At the same time, the recent biomass burning inventory by Andreae (2019) indicates that EMAC underestimates ethane emissions from the Indonesian peatland fires by a factor of 3.

6.2 Oxygenated organics

In addition to the upward transport of the directly emitted OVOCs, the elevated hydrocarbon concentrations also form OVOCs in the lower stratosphere. In the lower stratosphere, methanol is one of the most abundant OVOCs, and its burden increases by 34%. EMAC predicts a higher relative increase for less abundant OVOCs like glyoxal (about 49%) and acetic acid (about 64%). The high increase in benzene, due to the strong aromatic emissions from the Indonesian peatland fires (see Sect. 3), results in the particularly large production of phenol. Here, the lower stratospheric burden increases by about 167%. The contribution from the Indonesian peatland fires to the lower stratospheric burden of all OVOCs is in a similar range as for the hydrocarbons, namely from about 72% to 86%.

6.3 Nitrogen-containing compounds

The Indonesian peatland fires resulted in substantial HCN emissions, as seen in Fig. 4 and as discussed in Sect. 4.1, which results in a strong increase in HCN in the lower stratosphere. Here, EMAC predicts an increase of more than 36 Gg

https://doi.org/10.5194/acp-21-11257-2021

(about 220 %). Sheese et al. (2017) report that the highest increase on record in lower stratospheric HCN was observed by the Atmospheric Chemistry Experiment Fourier transform spectrometer (ACE-FTS) instrument on the SCISAT satellite following the 2015 Indonesian peatland fires. Therefore, based on the long-term simulations (simulation REF_{LONG} and FIR_{LONG}), EMAC reproduces their findings. The elevated lower stratospheric benzene and toluene concentrations lead to an increase in lower stratospheric nitrophenol concentrations of about 60 %.

6.4 Radicals

The oxidation of VOCs transported into the lower stratosphere influences the lower stratospheric oxidation capacity. Overall, the lower stratospheric OH burden is reduced by about 3%, whereas the burden of HO₂ increases by 2.4% (see Table 4). The enhanced formation of NO_x reservoir species results in a 6 % and 4.2 % reduction of NO and NO₂, respectively. At the same time, the enhanced reactions of NO2 with aromatic RO2 results in an increase in NO3 of more than 9 %. Figure 12 provides the mean longitudinal relative change in lower stratospheric OH, HO₂, NO_x, and NO₃ between 2001 and 2016 based on the long-term simulations (simulation REFLONG and FIRLONG). After each Indonesian peatland fire period, the lower stratospheric oxidants are influenced. With decreasing lower stratospheric VOC concentrations over time, the influence on the oxidants vanishes in the second half of the following year. Particularly strong influences are observed during El Niño periods, caused by enhanced VOC emissions from peatland fires. For example, intense fires in 2006 and 2015 led to a significant change in lower stratospheric oxidants in early 2007 and 2016, respectively. In 2010, almost no fires occurred in Indonesia (van der Werf et al., 2017), resulting in only a little change in oxidant

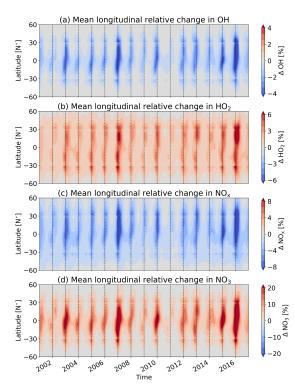


Figure 12. The mean longitudinal relative change in lower stratospheric (a) OH, (b) HO₂, (c) NO_x, and (d) NO₃ between 2001 and 2016. Results are based on both long-term simulations (simulation REF_{LONG} and FIR_{LONG}). The lower stratosphere is defined between 147–32 hPa (about 13–24 km) above 30° in latitudinal direction and between 100–32 hPa (about 17–24 km) below 30° latitude.

concentrations in 2011. Even in non-El Niño years, EMAC predicts changes in lower stratospheric radicals due to VOC biomass burning emissions. We expect that these originate from other biomass burning events in SEA (see Sect. 6.1). In each year, the highest influence is predicted for NO₃. Following the intense fires of 2002, 2006, 2009, 2014, and 2015 the zonal mean NO₃ concentration changes by more than 20% in the tropical and subtropical lower stratosphere at the end of the same year and at the beginning of the next year. Thus, our findings indicate that VOC emissions from the Indonesian peatland fires quickly transported into the lower stratosphere become a major source of lower stratospheric NO₃.

6.5 Ozone

11272

The elevated phenol and consequently phenoxy radicals in the UTLS influence the importance of the O_3 loss due to reaction with phenoxy radicals (Reaction R2). In the upper tropical troposphere this loss process contributes significantly to the total chemical O_3 loss. Figure 13a shows the zonal mean in the relative contribution of this O3 loss pathway to the total chemical O3 loss without VOC biomass burning emissions in November 2015. Especially in the upper northern tropical troposphere, this loss process contributes up to 40%to the total chemical O3 loss. Following the benzene emissions from biomass burning, elevated phenoxy radicals in the UTLS double the contribution of this O₃ loss processes in the upper southern tropical troposphere (i.e. an increase of more than 20 %) and increase the contribution in the upper northern tropical troposphere by about 10 % in November 2015 (see Fig. 13b). A similar impact can be observed following other intense Indonesian biomass burning seasons. Figure 13c shows the zonal mean change in the relative contribution of this O3 loss pathway in the UTLS between 2001 and 2016. Here, we define the UTLS from 250 to 50 hPa above the tropopause calculated by EMAC. Especially after the intense Indonesian peatland fires during strong El Niño periods, a change in the upper southern tropical UTLS of more than 10% is predicted at the end of each year. In all years, the increase in the upper northern tropical UTLS is lower. Figure 14 shows the zonal mean relative change in the phenoxy radical O3 loss pathway due to VOC biomass burning in April 2016. Following the increase in benzene in the lower stratosphere (Sect. 6.1), EMAC predicts an increase in this O₃ loss process by more than 400 %, which propagates into the upper tropical lower stratosphere. These findings suggest that the frequent re-occurrence of strong Indonesian peatland fires could contribute to the variability in lower stratospheric O3 which is observed by remote sensing measurements (Kyrölä et al., 2013; Nair et al., 2015; Vigouroux et al., 2015; Chipperfield et al., 2018).

117

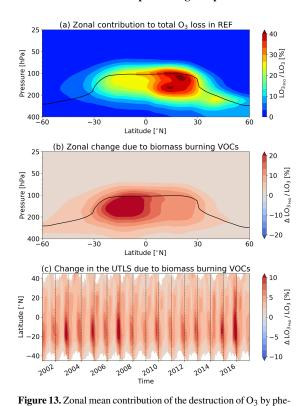
In the UTLS, aviation is the only direct anthropogenic activity and contributes about 3.5 % to the total anthropogenic climate change (Lee et al., 2021). Here, aviation NO_x emissions lead to a formation of O₃ and a depletion of methane (CH₄). Recently, Rosanka et al. (2020b) showed that the enhancement in O₃ is limited by the background concentrations of NO_x and HO_x. If enough HO_x is available, a lower background NO_x concentration results in a higher O_3 gain. In general, low background HO_x concentrations limit the O_3 gain in winter. In our study, we find (not shown) that in the North Atlantic flight sector (between 400–100 hPa), the NO_x burden is reduced due to VOC emissions from SEA fires by about 6 %, with regional changes of more than 20 % in 2015. At the same time, HO_x increases regionally by 10%. Even though NO_x emissions from the frequently occurring Indonesian peatland fires are expected to result in an increase in UTLS NO_x, substantial VOC emissions from the same fires potentially compensate for the impact of the NO_x increase and favour the formation of O3 from aviation activities. In the simulation setup used, EMAC neglects VOC emissions reported from aviation activity (e.g. Wilkerson et al., 2010). Our findings indicate that the direct emissions of benzene, toluene, and phenol in the UTLS potentially enhance the loss

25

50

월 100

[hPa]



noxy radicals (Reaction R2) to the total chemical O3 loss. (a) Rel-

ative contribution if no VOC biomass burning emissions are taken

into account (REF) in November 2015. (b) Changes in the rela-

tive contribution due to VOC biomass burning emissions (FIR) in

November 2015. (c) Changes in the relative contribution due to

VOC biomass burning emissions in the UTLS. Here, we define

the UTLS from 250 to 50 hPa above the tropopause calculated by

EMAC. The tropopause pressure level in panels (a) and (b) is indi-

of O₃ by phenoxy radicals and consequently affect the im-

S. Rosanka et al.: The impact of organic pollutants from Indonesian peatland fires


11273

400

200

[%]

LO_{3 mc}



Relative change in O₃ loss by phenoxy radicals

Figure 14. Zonal mean relative change in the destruction of O_3 by phenoxy radicals (Reaction R2) due to VOC biomass burning emissions (FIR vs. REF) in April 2016. The tropopause pressure level is indicated in black.

in-cloud OVOC oxidation are calculated following

$$\Delta JAMOC = (FIR_{JAMOC} - FIR) - (REF_{JAMOC} - REF). (1)$$

7.1 On the lower troposphere

Figure 15 shows the changes in the zonal mean concentration over Indonesia and the Indian Ocean of all OVOCs explicitly reacting in JAMOC ($\sum OVOCs$; see Eq. B1 in Appendix B) for the simulations without JAMOC (Fig. 15a) and the predicted changes due to JAMOC (Fig. 15b; calculated using Eq. 1), focusing on the Indonesian fire period (SON). Due to the high solubility of many OVOCs and their in-cloud oxidation, their concentration is strongly reduced at altitudes that are characterised by frequent cloud events. Table 5 provides the SEA burden changes for a selection of species that are represented in JAMOC. Overall, the additional in-cloud sink results in a more limited increase in their predicted burden (e.g. only about 87.9 Gg instead of 112.3 Gg for methanol). However, their predicted burden in the reference simulation (REFJAMOC) is also significantly lower, which results in a relative change which is of a similar order as if no in-cloud OVOC oxidation were taken into account.

Figure 16 shows the probability density function (PDF) for EMAC's methanol column bias when compared to IASI satellite retrievals (Franco et al., 2018) in SEA during the Indonesian peatland fires. Without VOC emissions from biomass burning, methanol is slightly underestimated by simulation REF. This underestimation is more pronounced when the in-cloud oxidation of OVOCs is taken into account (simulation REF_{JAMOC}). In both cases, EMAC tends to strongly underestimate methanol in some regions. When VOC biomass burning emissions are taken into account (simulation FIR), these underpredictions are resolved. However, now EMAC tends to strongly overestimate methanol mainly close to biomass burning sources (not shown). These overpredictions are reduced once in-cloud OVOC oxidation is implemented (simulation FIR_{JAMOC}). A high fraction of SEA is

7 The influence of in-cloud OVOC oxidation

pact of aviation on O₃ in that region.

cated in black.

Recently, Rosanka et al. (2021a) showed that the in-cloud oxidation of OVOCs significantly influences tropospheric VOCs and oxidants. By using JAMOC (Rosanka et al., 2021b, a), we investigate the importance of in-cloud OVOC oxidation during the Indonesian peatland fires on the troposphere and lower stratosphere (simulations REF_{JAMOC} and FIR_{JAMOC}). In order to isolate the influence of the Indonesian peatland fires from the background changes induced by JAMOC, the changes from the Indonesian fires due to the

https://doi.org/10.5194/acp-21-11257-2021

Table 5. The SEA tropospheric burden during the Indonesian fire period with and without VOC biomass burning emissions of OVOCs explicitly reacting in JAMOC. The tropospheric burden is given in gigagrams (Gg).

Species	REF	ΔFIR	Rel. [%]	REFJAMOC	ΔFIR_{JAMOC}	Rel. [%]
Methanol	185.2	112.3	60.7	133.8	87.9	65.7
Methyl hydroperoxide	140.8	10.7	7.6	71.7	4.0	5.6
Hydroxymethylhydroperoxide	5.0	1.0	20.2	3.4	0.6	17.0
Ethanol	9.1	1.0	10.5	7.1	0.8	11.5
Ethylene glycol	0.2	0.2	73.6	0.1	0.1	70.1
Glycolaldehyde	25.6	17.2	67.1	13.2	10.6	80.8
1-Hydroperoxyacetone	4.7	0.7	14.5	2.4	0.3	13.2
Methylglyoxal	21.5	2.2	10.2	15.5	1.7	10.9
Isopropyl hydroperoxide	0.8	0.1	18.1	0.4	0.1	17.3

covered by oceans. Millet et al. (2008) suggested that some regions of the Pacific and Indian Ocean are a net source of methanol. As discussed by Rosanka et al. (2021a), EMAC represents the ocean as a net methanol sink. Therefore, when comparing the predictions of methanol from EMAC to satellite observations, a certain underestimation is expected. Thus, simulation FIR_{JAMOC} compares the best with IASI retrievals, since it has overall the lowest relative biases.

Changes in hydrocarbons are minimal due to their low solubility, whereas strong changes are predicted for the relatively insoluble O₃. Due to in-cloud OVOC oxidation, the initially predicted increase in O₃ in western Indonesia and over the Indian Ocean (Sect. 5.4) is dampened by more than 60% once JAMOC is implemented. This limited increase is caused by the importance of clouds as an O₃ sink. This process is globally analysed by Rosanka et al. (2021a) and is based on the enhanced HO₂ formation in cloud droplets by OVOC oxidation. Within clouds, HO₂ is in acid equilibrium with the superoxide anion (O₂⁻), which actively destroys O₃.

7.2 On the lower stratosphere

As seen in Fig. 15b, the in-cloud OVOC oxidation leads to the reduction of their concentrations in the UTLS. Table 6 presents the lower stratospheric burden changes in November due to JAMOC. Overall, the in-cloud oxidation of the OVOCs leads to a more limited increase in their concentration in the lower stratospheric burden induced by the biomass burning emissions. For example, the increase in the methanol burden is limited to 2.6 Gg (instead of 5.8 Gg). In the case of ethylene glycol (HOCH2CH2OH), the lower stratospheric burden decreases even by about 85 % when JAMOC is used, with and without VOC biomass burning emissions taken into account. Similarly to the changes in the lower stratosphere, the relative change for the simulation using JAMOC is of a similar order as for the simulation without VOC biomass burning emissions but tends to be slightly lower for some OVOCs. This is especially the case for isopropyl hydroperoxide ((CH₃)₂CHOOH), which is lower by about 23 %. The increase in the lower stratospheric phenol concentrations is

Atmos. Chem. Phys., 21, 11257-11288, 2021

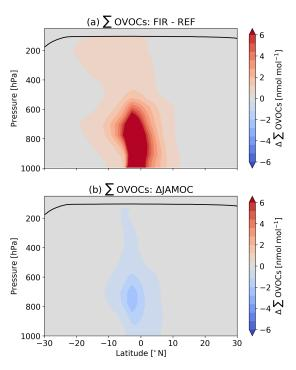


Figure 15. Mean zonal change in the sum of all OVOCs explicitly reacting in JAMOC (\sum OVOCs; see Eq. B1 in Appendix B) over Indonesia and the Indian Ocean during the 2015 Indonesian fire period (SON). (a) Changes due to VOC biomass burning emissions (difference between simulation FIR and REF) and (b) changes due to JAMOC (Δ JAMOC).

only slightly impacted and decrease by about 13 % (from 167 % originally; see Table 4) and thus has only little impact on the destruction of O_3 by phenoxy radicals. This is consistent with the main source of phenol being the oxidation of benzene, which has a lifetime of the order of 1–2 weeks.

https://doi.org/10.5194/acp-21-11257-2021

11275

S. Rosanka et al.: The impact of organic pollutants from Indonesian peatland fires

Table 6. The lower stratospheric burden in November with and without VOC biomass burning emissions of OVOCs explicitly reacting in JAMOC. The stratospheric burden is given in megagrams (Mg).

Species	REF	ΔFIR	Rel. [%]	REFJAMOC	ΔFIR_{JAMOC}	Rel. [%]
Methanol	17 097.9	5821.0	34.1	10 102.3	2634.3	26.1
Methyl hydroperoxide	637.9	55.5	8.7	562.1	28.3	5.0
Hydroxy methyl hydroperoxide	60.6	12.1	20.0	49.2	6.2	12.6
Ethanol	45.4	15.5	34.2	24.2	5.5	22.6
Ethylene glycol	0.6	0.2	38.5	0.1	0.03	31.0
Glycolaldehyde	84.2	16.4	19.5	54.3	11.7	21.6
1-Hydroperoxyacetone	10.8	3.9	35.6	6.0	1.8	29.6
Methylglyoxal	6.6	0.3	5.1	3.5	0.2	5.6
Isopropyl hydroperoxide	2.6	1.9	72.5	2.1	1.0	49.1

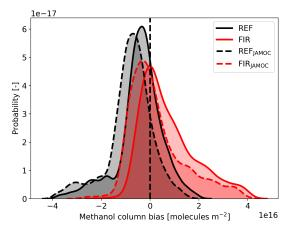


Figure 16. Probability density function of EMAC's methanol column bias compared to the IASI satellite measurements for simulation REF, FIR, REF_{JAMOC}, and FIR_{JAMOC} in SEA during the 2015 Indonesian peatland fires.

To conclude, in-cloud OVOC oxidation is important to properly represent the resulting impacts from strong pollution events especially during the monsoon season. Overall, the predicted impact on VOCs, radicals, and O3 is dampened by the in-cloud oxidation and models neglecting this process probably tend to overestimate the impact of such an event. It is widely recognised that clouds may act as a source of secondary organic aerosols (SOAs) due to in-cloud oxidation processes (Blando and Turpin, 2000; Ervens et al., 2011; Ervens, 2015). Ervens et al. (2011) suggested that cloud processes might contribute to SOA formation on the same order as gas-phase processes. Within this study, SOA formation from cloud processes is not explicitly represented. However, it is expected that the enhanced VOC concentrations from biomass burning will lead to an increased SOA formation from aqueous-phase processes due to the enhanced formation of oligomers (e.g. from glyoxal and methylglyoxal) within clouds.

8 Model uncertainties

The most important aspects that influence our results are the representation of the transport processes, using different model resolutions, and the chemical kinetics. Each aspect is associated with some uncertainties, which are all shortly discussed in this section.

The magnitude of the changes in the lower stratospheric composition depends closely on the representation of the vertical transport that conveys the emitted VOCs into the UTLS. In order to evaluate the vertical transport processes of global models, 222 Radon (222 Rn, radioactive decay halflife of 3.8 d) is typically used (Mahowald et al., 1997; Zhang et al., 2008; Jöckel et al., 2010). Jöckel et al. (2010) and more recently Brinkop and Jöckel (2019) analysed the ability of EMAC to capture the 222Rn surface concentrations and vertical profiles. Their findings indicate that the vertical transport is well represented in EMAC (using the T42L90MA resolution) and that they are comparable to the earlier analysis with ECHAM5 (the base model of EMAC) by Zhang et al. (2008). Figure 4 shows that the horizontal transport is also an important aspect that influences the distribution of the emitted VOCs from Indonesian peatland fires. Evaluating the horizontal transport using observations (like ²²²Rn) is currently not possible. Recently however, Orbe et al. (2018) compared transport timescales of various global models, including EMAC. They found that the horizontal transport from NH mid-latitudes to the tropics differs by 30 %. Based on this comparison, it can be assumed that the horizontal transport is reasonably well represented in EMAC.

In this study, we transfer our process understanding from the fine-resolution (T106L90MA) to the coarse-resolution (T42L90MA) simulations. It is therefore important to understand how well transport processes agree between both resolutions. Currently, no direct analysis has been performed that focuses on the impact of different resolutions on transport processes in EMAC. However, Aghedo et al. (2010) analysed the influence of different horizontal and vertical resolutions in ECHAM5. Since EMAC uses the same horizontal and vertical transport scheme as ECHAM5, we assume that

https://doi.org/10.5194/acp-21-11257-2021

their findings also apply to EMAC. They find that the vertical transport mainly depends on the number of levels used. By increasing the number of layers from 19 to 31 levels, the mass transported into the stratosphere reduces globally by about 36 %, whereas increasing the resolution from T42 to T106 only decreases the vertically transported mass globally by about 10 %. Here, the influence is the lowest (about 7 %) at high latitudes and the highest in the tropics (about 17%). Aghedo et al. (2010) suggested that the higher impact in the tropics is probably related to tropical convection processes. Increasing the resolution changes the meridional transport in most regions by less than 2 % and is thus negligible. For our purposes, differences in the inter-hemispheric transport are also negligible. The mean transport time from the NH to SH decreases from 11.9 to 11.8 months and for the SH to NH transport from 11.4 to 11.5 months when increasing the horizontal resolution from T42 to T106. By using the same vertical resolution (90 levels), the highest uncertainty introduced by using different resolutions is eliminated. It is therefore expected that the important transport processes are comparable and properly represented in both resolutions.

We find that the reaction of phenoxy radicals with O3 (Reaction R2) has a significant influence at the surface, in the troposphere, and in the lower stratosphere. As discussed by Taraborrelli et al. (2021), the chemical kinetics used in MOM to represent this O3 loss is associated with some uncertainties. Currently, only the measured reaction rate constant for C₆H₅O is available, and this is used for all phenoxy radicals. Yet, no experimental evidence has been found for the formation of phenyl peroxy radical ($C_6H_5O_2$), which might influence the cycling nature of this O₃ loss by Reactions (R1) and (R2). However, this product is still to be expected. Even with different products, a significant depletion of O3 is anticipated by Reaction (R2). At the same time, the reaction rate from Tao and Li (1999) is reported to be at the lower end, whereas a higher reaction rate would increase the depleted O3. Additionally, Taraborrelli et al. (2021) report that MOM neglects the non-HONO formation channel from nitrophenol photolysis, which does not destroy the aromatic ring and reforms phenoxy radicals (Cheng et al., 2009; Vereecken et al., 2016). It is therefore expected that, due to increasing nitrophenol concentrations in the lower troposphere (Sect. 5.3) as well as in the UTLS, the importance of Reaction (R2) as an O₃ sink is potentially underestimated.

9 Conclusions

In this study, the influence of VOC emissions from reoccurring Indonesian peatland fires is analysed with the main focus on 2015, a particularly strong year. This is achieved by performing multiple global simulations using EMAC. By comparing EMAC's prediction of HCN and CO columns to IASI satellite retrievals, we show that EMAC properly represents

Atmos. Chem. Phys., 21, 11257-11288, 2021

the emissions from the Indonesian peatland fires and global biomass burning events.

Our results indicate that VOC emissions from biomass burning are important to reproduce hydrocarbons and secondary OVOCs in the atmosphere. Compared to other biomass burning regions, a particularly strong increase is modelled in the SEA region, due to the unique emission footprint from the Indonesian peatland fires. The enhanced formation of nitrophenols and strong HNCO emissions create toxic conditions in most parts of Indonesia, directly influencing its population. Regionally, significant changes in radical concentrations (HO_x and NO_x) are predicted. In general, O₃ increases in the lower troposphere with the highest changes in the NH high latitudes due to strong fires in boreal Asia. However, on a global scale, tropospheric changes in O₃ are negligible. High aromatic emissions from peatland fires lead to a depletion of O₃ in eastern Indonesia.

The ongoing ASMA and the general tropical upward transport during the Indonesian fires lift the emitted VOCs and their oxidation products quickly to the lower stratosphere. Here, especially large increases are predicted for levels of the aromatic compounds benzene and toluene. The oxidation of VOCs results in the reduction of OH and NO_x and the increase in HO2. Additionally, the Indonesian fires becomes a major source of lower stratospheric NO₃. Indonesian fires enhance the O3 destruction by phenoxy radicals by up to 20 % in the southern tropical UTLS. This chemical loss propagates into the lower stratosphere and potentially influences the variability of O3 retrieved from satellite observations. Overall, the highest changes in lower stratospheric radicals during the period between 2001 to 2016 are predicted for particularly strong El Niño years, due to strong Indonesian peatland fires.

The overall impact of Indonesian fires on the composition of the troposphere and lower stratosphere is reduced when in-cloud OVOC oxidation is taken into account. In particular, the predicted O_3 increase in the troposphere is dampened due to enhanced destruction of O_3 within clouds. This suggests that models neglecting the in-cloud oxidation of OVOCs probably tend to overestimate the impact of such an event like the Indonesian peatland fires.

https://doi.org/10.5194/acp-21-11257-2021

11277

Appendix A: HCN retrievals from IASI observations

The spaceborne data of HCN columns used in this study are obtained from the IASI radiance spectra by applying the version 3 of the Artificial Neural Network for IASI (ANNI) retrieval framework. Initially developed for the retrieval of NH₃ and dust from the IASI observations (Whitburn et al., 2016a; Clarisse et al., 2019), ANNI v3 incorporates updates and modifications to allow the retrieval of a suite of VOCs. Until now, it has been used to retrieve methanol, formic acid, and PAN (Franco et al., 2018) and then acetone (Franco et al., 2019) and acetic acid (Franco et al., 2020). Here, we perform the HCN retrieval by applying the full ANNI v3 procedure. As this approach has already been described in detail (see Franco et al., 2018, and references therein), we limit ourselves here to a summary of the main retrieval steps and to the elements specific to the retrieval of HCN. Examples of HCN columns from IASI single overpasses in the 2015 Indonesian fire plumes and averaged distributions are also presented.

As mentioned in Sect. 2.1.3, the ANNI retrieval method proceeds in two major steps. First, in each individual IASI radiance spectrum, the target species is detected and the strength of its absorption is quantified by a metric called the hyperspectral range index (HRI). Then, the HRI is converted into a gas total column by means of an artificial feedforward neural network (NN), which also provides an uncertainty on the retrieved column.

The HRI is a dimensionless metric of the magnitude of the spectral signature of a target species in a given IASI spectrum, relative to the spectral variability of a "background" atmosphere in the absence of the target gas, i.e. a variability resulting from all other parameters that contribute to the spectral radiance, such as other atmospheric gases (see Walker et al., 2011). The HRI is calculated over the main spectral range, in which the target species absorbs. The HCN absorption band (v_2 branch) included in the IASI spectrum is situated close to a strong Q branch of CO₂ near 720 cm⁻¹. Therefore, the whole $700-800 \text{ cm}^{-1}$ spectral range covering many HCN features is used to calculate the HRI. The CO₂ line mixing in that range is accounted for as described by Duflot et al. (2013). A first HRI of HCN was already set up for the IASI observations by Duflot et al. (2015), but here we set up a new more sensitive one following the iterative procedure presented by Franco et al. (2018).

In contrast to Duflot et al. (2015), who used pre-calculated coefficients to link the HRI to the HCN total column, the ANNI v3 procedure implements an artificial feedforward NN for this purpose. Such a NN is set up to mimic in a comprehensive way the complex connections that exist between the HRI, the state of the atmosphere and Earth's surface, and the gas abundance. Setting up a NN requires a training phase in which the NN learns from the presentation of an extensive dataset including all the necessary input and output variables. In ANNI v3, the NN inputs are the HRI, a spectral baseline temperature, the H_2O columns, the temperature pro-

file, the surface pressure and emissivity, and the IASI viewing angle, whereas the output is the HCN column. Here, we built this training set from over 250 000 synthetic IASI spectra simulated by a line-by-line radiative transfer model. The advantage of such a synthetic training set is that it is free of the noise and/or scarcity of real measurements and that the spectra can be generated in large amounts in order to make the training set - and hence the NN - representative of all possible conditions. For example, the NN set up for HCN is trained to retrieve gas column from 1×10^{14} to 15×10^{16} molecules cm⁻². Actually, two separate synthetic datasets are assembled per target species, one being representative of conditions close to emission sources and the other of mixing/transport conditions (see Whitburn et al., 2016a; Franco et al., 2018, for the rationale). Each training set leads to the setup of a specific NN that is used to globally retrieve the target species in emission or transport regimes, successively. The training performances are similar to those of the other VOCs retrieved with ANNI v3 and are reached with a NN made of two computational layers, with each layer deploying eight nodes.

In addition to the total column, the NN returns an associated error that is calculated via a perturbation method of the input variables (see Whitburn et al., 2016a). A pre-filter prevents the retrieval on cloudy scenes (cloud coverage > 10%) or for observations with missing ancillary data. Consistent with the other ANNI VOCs products, a post-filter discards the individual retrievals affected by uncertainties that are too large or by poor measurement sensitivity to HCN, specifically when

$$\left| \text{column}_{(\text{HCN})} / \text{HRI}_{(\text{HCN})} \right| > 8 \times 10^{15} \,\text{molecules} \,\text{cm}^{-2}$$
 (A1)

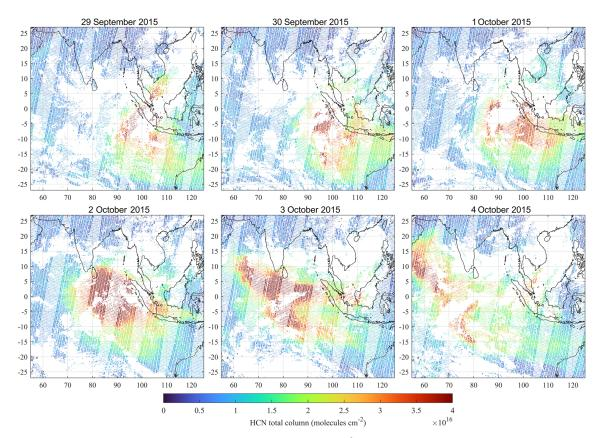
or spectral baseline temperatures < 268 K. This post-filter is not (directly) driven by the gas abundance but rather by the thermal contrast (Franco et al., 2020). Finally, the constant climatological background of target gas abundance that is not accounted for by the HRI has been estimated as 1.85×10^{15} molecules cm⁻² for HCN (see Franco et al., 2018); this offset is thus added to the individual retrieved columns. Once set up, the NN is fed for each individual IASI observation with the appropriate input data. Here, we chose to use the ERA-5 reanalysis dataset (Hersbach et al., 2020) for the meteorological input data in the network. In the framework of the evaluation of EMAC in the 2015 Indonesian fires (see Sect. 4), only the HCN product obtained with the NN in transport/mixing regime has been exploited. Indeed, the Cloud-Aerosol Lidar with Orthogonal Polarization (CALIOP) aboard CALIPSO indicates the fire plume located in the free troposphere during this massive biomass burning event.

Figure A1 presents the daily distributions of HCN total columns from IASI/Metop-A and B observations in South East Asia, for 6 successive days taken during the 2015 Indonesian fires. Whereas background ar-

https://doi.org/10.5194/acp-21-11257-2021

eas are characterised by HCN total columns generally lower than 0.5×10^{16} molecules cm⁻², on the first day (29 September 2015), strong HCN enhancements $(> 4 \times 10^{16} \text{ molecules cm}^{-2})$ are detected by IASI in the vicinity of Sumatra, indicating a massive fire plume. After 6d (4 October 2015), we can observe that the plume has grown progressively and that the bulk of HCN has been transported to the west across the Indian Ocean. The retrieved column uncertainties in the area generally fall in the range of $2-5 \times 10^{15}$ molecules cm⁻². Note that these uncertainties are reduced significantly by averaging numerous IASI measurements to build monthly or seasonal mean distributions of HCN columns. The typical seasonal distributions of IASI/Metop-A HCN columns are presented in Fig. A2 for the 2011-2014 time period, i.e. for years without massive fire events, such as the 2010 Russian fires or the 2015 Indonesian fires. These distributions highlight the dominant contribution of biomass burning to the atmospheric HCN burden, with HCN enhancements detected in Africa throughout the year; in South East Asia in March-April-May; in India, eastern China, and the Northern Hemisphere mid- and high latitudes during the boreal summer; and within the tropics in September-October-November. Important outflows from these source regions are also noticeable, especially over the oceans. Figure A3 presents the monthly mean HCN columns during the 2015 Indonesian fires (from September-December) along with the corresponding distributions over the 2011-2014 time period. It illustrates the exceptional intensity of the 2015 fires compared to the previous years, with important HCN enhancements detected throughout the entire intertropical band.

Atmos. Chem. Phys., 21, 11257-11288, 2021



11279

Figure A1. Daily regional distributions of HCN total column (in molecules cm^{-2}) derived from the IASI spectra recorded in the morning overpasses of Metop-A and B, for 6 successive days during the 2015 Indonesian fires. These distributions take into account the actual footprint on the Earth's surface of each individual IASI measurement, i.e. a small circle at nadir and an elongated ellipse at the limit of the across-track swath of the satellite. Note the complementarity of the IASI/Metop-A and B flight tracks that avoid gaps between the successive overpasses in the tropics. The white areas correspond to data filtered out because of unsatisfactory retrieval quality or the presence of clouds.

https://doi.org/10.5194/acp-21-11257-2021

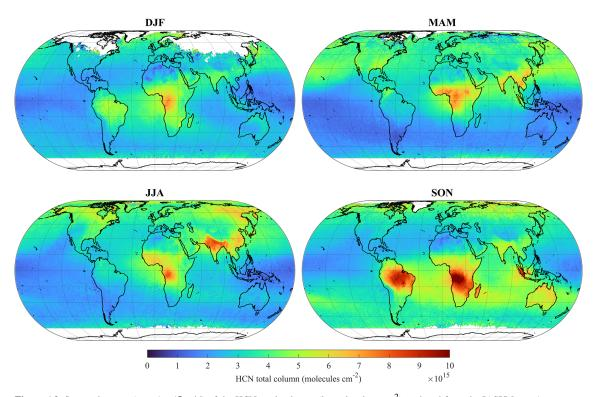


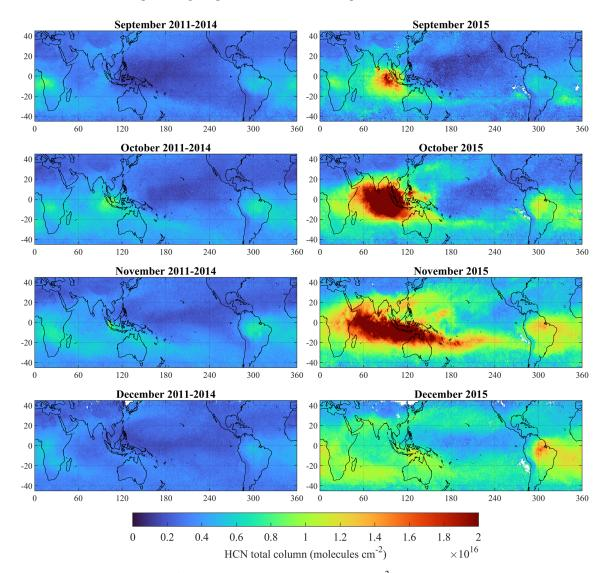
Figure A2. Seasonal means (on a $1 \times 1^{\circ}$ grid) of the HCN total columns (in molecules cm⁻²) retrieved from the IASI/Metop-A measurements over the 2011–2014 time period. The HCN columns over the continents have been retrieved with the NN in emission regime, whereas the NN in transport/mixing regime has been used over the oceans.

Atmos. Chem. Phys., 21, 11257–11288, 2021

11280

https://doi.org/10.5194/acp-21-11257-2021

11281



S. Rosanka et al.: The impact of organic pollutants from Indonesian peatland fires

Figure A3. Monthly means (on a $1 \times 1^{\circ}$ grid) of the HCN total columns (in molecules cm⁻²) retrieved from the IASI/Metop-A measurements over the 2011–2014 time period (left plots) and over the year 2015 (right plots).

https://doi.org/10.5194/acp-21-11257-2021

Atmos. Chem. Phys., 21, 11257-11288, 2021

Appendix B: Definition of $\sum OVOCs$

In Fig. 15, the mixing ratios of the sum of all the OVOCs explicitly reacting in JAMOC (\sum OVOCs) are shown. In this case, \sum OVOCs is defined as

 $\sum OVOCs = methanol + formaldehyde$

- + methyl hydroperoxide
- + hydroxymethylhydroperoxide
- + ethanol + ethylene glycol
- + acetaldehyde + glycolaldehyde
- + glyoxal + 1-hydroperoxyacetone
- + methylglyoxal + isopropanol
- + isopropyl hydroperoxide
- + methacrolein + methyl vinyl ketone. (B1)

https://doi.org/10.5194/acp-21-11257-2021

11282

Data availability. The simulation results are archived at the Jülich Supercomputing Centre (JSC) and are available upon request. The IASI VOC columns retrieved with the ANNI framework are available upon request. The IASI CO data processed with FORLI-CO v0151001 can be downloaded from the AERIS portal at http://iasi. aeris-data.fr/CO/ (last access: 6 July 2021). The peatland distribution data used in Fig. 1 are available from Xu et al. (2017).

Author contributions. The study was designed by SR and DT. AP implemented the algorithms for VOC emissions from biomass burning and terrestrial vegetation. SR adjusted the biomass burning emission factors. AP and DT implemented HCN deposition to the ocean. SR performed the simulations and analysed the data with contributions from DT. BF, LC, and PFC developed the IASI VOC products and contributed to the analyses. SR and DT discussed the results with contributions from BF and AW. The manuscript was prepared by SR with the help of all co-authors.

Competing interests. The authors declare that they have no conflict of interest.

Disclaimer. Publisher's note: Copernicus Publications remains neutral with regard to jurisdictional claims in published maps and institutional affiliations.

Special issue statement. This article is part of the special issue "The Modular Earth Submodel System (MESSy) (ACP/GMD interjournal SI)". It is not associated with a conference.

Acknowledgements. The work described in this paper has received funding from the Initiative and Networking Fund of the Helmholtz Association through the project Advanced Earth System Modelling Capacity (ESM). The content of this paper is the sole responsibility of the author(s), and it does not represent the opinion of the Helmholtz Association, and the Helmholtz Association is not responsible for any use that might be made of the information contained. The authors gratefully acknowledge the Earth System Modelling project (ESM) for funding this work by providing computing time on the ESM partition of the supercomputer JUWELS at the Jülich Supercomputing Centre (JSC). IASI is a joint mission of EUMETSAT and the Centre National d'Etudes Spatiales (CNES, France). The authors acknowledge the AERIS data infrastructure for providing access to the IASI data, Daniel Hurtmans for the development of the CO retrievals, and EUMETSAT AC SAF for CO data production. The research at ULB has been supported by the project OCTAVE (Oxygenated Compounds in the Tropical Atmosphere: Variability and Exchanges, http://octave.aeronomie.be/, last access: 6 July 2021) of the Belgian Research Action through Interdisciplinary Networks (BRAIN-be; 2017-2021; research project BR/175/A2/OCTAVE) and by the IASI.Flow Prodex arrangement (ESA-BELSPO). Lieven Clarisse is a research associate supported by the F.R.S.-FNRS.

Financial support. This research has been supported by the Initiative and Networking Fund of the Helmholtz Association through the project Advanced Earth System Modelling Capacity (ESM) (grant no. DB001549).

The article processing charges for this open-access publication were covered by the Forschungszentrum Jülich.

Review statement. This paper was edited by Bryan N. Duncan and reviewed by two anonymous referees.

References

- Aghedo, A. M., Rast, S., and Schultz, M. G.: Sensitivity of tracer transport to model resolution, prescribed meteorology and tracer lifetime in the general circulation model ECHAM5, Atmos. Chem. Phys., 10, 3385–3396, https://doi.org/10.5194/acp-10-3385-2010, 2010.
- Akagi, S. K., Yokelson, R. J., Wiedinmyer, C., Alvarado, M. J., Reid, J. S., Karl, T., Crounse, J. D., and Wennberg, P. O.: Emission factors for open and domestic biomass burning for use in atmospheric models, Atmos. Chem. Phys., 11, 4039–4072, https://doi.org/10.5194/acp-11-4039-2011, 2011.
- Andreae, M. O.: Emission of trace gases and aerosols from biomass burning – an updated assessment, Atmos. Chem. Phys., 19, 8523–8546, https://doi.org/10.5194/acp-19-8523-2019, 2019.
- Atkinson, R., Carter, W. P. L., Darnall, K. R., Winer, A. M., and Pitts Jr., J. N.: A smog chamber and modeling study of the gas phase NO_x -air photooxidation of toluene and the cresols, Int. J. Chem. Kinet., 12, 779–836, https://doi.org/10.1002/kin.550121102, 1980.
- Basha, G., Ratnam, M. V., and Kishore, P.: Asian summer monsoon anticyclone: trends and variability, Atmos. Chem. Phys., 20, 6789–6801, https://doi.org/10.5194/acp-20-6789-2020, 2020.
- Blando, J. D. and Turpin, B. J.: Secondary organic aerosol formation in cloud and fog droplets: a literature evaluation of plausibility, Atmos. Environ., 34, 1623–1632, https://doi.org/10.1016/S1352-2310(99)00392-1, 2000.
- Brinkop, S. and Jöckel, P.: ATTILA 4.0: Lagrangian advective and convective transport of passive tracers within the ECHAM5/MESSy (2.53.0) chemistry–climate model, Geosci. Model Dev., 12, 1991–2008, https://doi.org/10.5194/gmd-12-1991-2019, 2019.
- Cabrera-Perez, D., Taraborrelli, D., Sander, R., and Pozzer, A.: Global atmospheric budget of simple monocyclic aromatic compounds, Atmos. Chem. Phys., 16, 6931–6947, https://doi.org/10.5194/acp-16-6931-2016, 2016.
- Cheng, S.-B., Zhou, C.-H., Yin, H.-M., Sun, J.-L., and Han, K.-L.: OH produced from o-nitrophenol photolysis: A combined experimental and theoretical investigation, J. Chem. Phys., 130, 234311, https://doi.org/10.1063/1.3152635, 2009.
- Chipperfield, M. P., Dhomse, S., Hossaini, R., Feng, W., Santee, M. L., Weber, M., Burrows, J. P., Wild, J. D., Loyola, D., and Coldewey-Egbers, M.: On the Cause of Recent Variations in Lower Stratospheric Ozone, Geophys. Res. Lett., 45, 5718–5726, https://doi.org/10.1029/2018GL078071, 2018.

https://doi.org/10.5194/acp-21-11257-2021

Atmos. Chem. Phys., 21, 11257-11288, 2021

11283

- Christian, T. J., Kleiss, B., Yokelson, R. J., Holzinger, R., Crutzen, P. J., Hao, W. M., Saharjo, B. H., and Ward, D. E.: Comprehensive laboratory measurements of biomass-burning emissions: 1. Emissions from Indonesian, African, and other fuels, J. Geophys. Res.-Atmos., 108, 4719, https://doi.org/10.1029/2003JD003704, 2003.
- Cicerone, R. J. and Zellner, R.: The atmospheric chemistry of hydrogen cyanide (HCN), J. Geophys. Res.-Ocean., 88, 10689– 10696, https://doi.org/10.1029/JC088iC15p10689, 1983.
- Clarisse, L., Clerbaux, C., Franco, B., Hadji-Lazaro, J., Whitburn, S., Kopp, A. K., Hurtmans, D., and Coheur, P.-F.: A Decadal Data Set of Global Atmospheric Dust Retrieved From IASI Satellite Measurements, J. Geophys. Res.-Atmos., 124, 1618–1647, https://doi.org/10.1029/2018jd029701, 2019.
- Clerbaux, C., Boynard, A., Clarisse, L., George, M., Hadji-Lazaro, J., Herbin, H., Hurtmans, D., Pommier, M., Razavi, A., Turquety, S., Wespes, C., and Coheur, P.-F.: Monitoring of atmospheric composition using the thermal infrared IASI/MetOp sounder, Atmos. Chem. Phys., 9, 6041–6054, https://doi.org/10.5194/acp-9-6041-2009, 2009.
- Crippa, P., Castruccio, S., Archer-Nicholls, S., Lebron, G. B., Kuwata, M., Thota, A., Sumin, S., Butt, E., Wiedinmyer, C., and Spracklen, D. V.: Population exposure to hazardous air quality due to the 2015 fires in Equatorial Asia, Sci. Rep., 6, 37074, https://doi.org/10.1038/srep37074, 2016.
- Deckert, R., Jöckel, P., Grewe, V., Gottschaldt, K.-D., and Hoor, P.: A quasi chemistry-transport model mode for EMAC, Geosci. Model Dev., 4, 195–206, https://doi.org/10.5194/gmd-4-195-2011, 2011.
- Duflot, V., Hurtmans, D., Clarisse, L., R'honi, Y., Vigouroux, C., Mazière, M. D., Mahieu, E., Servais, C., Clerbaux, C., and Coheur, P.-F.: Measurements of hydrogen cyanide (HCN) and acetylene (C₂H₂) from the Infrared Atmospheric Sounding Interferometer (IASI), Atmos. Meas. Tech., 6, 917–925, https://doi.org/10.5194/amt-6-917-2013, 2013.
- Duflot, V., Wespes, C., Clarisse, L., Hurtmans, D., Ngadi, Y., Jones, N., Paton-Walsh, C., Hadji-Lazaro, J., Vigouroux, C., Mazière, M. D., Metzger, J.-M., Mahieu, E., Servais, C., Hase, F., Schneider, M., Clerbaux, C., and Coheur, P.-F.: Acetylene (C₂H₂) and hydrogen cyanide (HCN) from IASI satellite observations: global distributions, validation, and comparison with model, Atmos. Chem. Phys., 15, 10509–10527, https://doi.org/10.5194/acp-15-10509-2015, 2015.
- Ervens, B.: Modeling the Processing of Aerosol and Trace Gases in Clouds and Fogs, Chem. Rev., 115, 4157–4198, https://doi.org/10.1021/cr5005887, 2015.
- Ervens, B., Turpin, B. J., and Weber, R. J.: Secondary organic aerosol formation in cloud droplets and aqueous particles (aq-SOA): a review of laboratory, field and model studies, Atmos. Chem. Phys., 11, 11069–11102, https://doi.org/10.5194/acp-11-11069-2011, 2011.
- Field, R. D., van der Werf, G. R., Fanin, T., Fetzer, E. J., Fuller, R., Jethva, H., Levy, R., Livesey, N. J., Luo, M., Torres, O., and Worden, H. M.: Indonesian fire activity and smoke pollution in 2015 show persistent nonlinear sensitivity to El Niñoinduced drought, P. Natl. Acad. Sci. USA, 113, 9204–9209, https://doi.org/10.1073/pnas.1524888113, 2016.
- Franco, B., Clarisse, L., Stavrakou, T., Müller, J.-F., Van Damme, M., Whitburn, S., Hadji-Lazaro, J., Hurtmans, D., Taraborrelli,

D., Clerbaux, C., and Coheur, P.-F.: A General Framework for Global Retrievals of Trace Gases From IASI: Application to Methanol, Formic Acid, and PAN, J. Geophys. Res.-Atmos., 123, 13963–13984, https://doi.org/10.1029/2018JD029633, 2018.

- Franco, B., Clarisse, L., Stavrakou, T., Müller, J.-F., Pozzer, A., Hadji-Lazaro, J., Hurtmans, D., Clerbaux, C., and Coheur, P.-F.: Acetone Atmospheric Distribution Retrieved From Space, Geophys. Res. Lett., 46, 2884–2893, https://doi.org/10.1029/2019g1082052, 2019.
- Franco, B., Clarisse, L., Stavrakou, T., Müller, J.-F., Taraborrelli, D., Hadji-Lazaro, J., Hannigan, J. W., Hase, F., Hurtmans, D., Jones, N., Lutsch, E., Mahieu, E., Ortega, I., Schneider, M., Strong, K., Vigouroux, C., Clerbaux, C., and Coheur, P.-F.: Spaceborne Measurements of Formic and Acetic Acids: A Global View of the Regional Sources, Geophys. Res. Lett., 47, e2019GL086239, https://doi.org/10.1029/2019gl086239, 2020.
- Fu, R., Hu, Y., Wright, J. S., Jiang, J. H., Dickinson, R. E., Chen, M., Filipiak, M., Read, W. G., Waters, J. W., and Wu, D. L.: Short circuit of water vapor and polluted air to the global stratosphere by convective transport over the Tibetan Plateau, P. Natl. Acad. Sci. USA, 103, 5664–5669, https://doi.org/10.1073/pnas.0601584103, 2006.
- Gaveau, D. L. A., Salim, M. A., Hergoualc'h, K., Locatelli, B., Sloan, S., Wooster, M., Marlier, M. E., Molidena, E., Yaen, H., DeFries, R., Verchot, L., Murdiyarso, D., Nasi, R., Holmgren, P., and Sheil, D.: Major atmospheric emissions from peat fires in Southeast Asia during non-drought years: evidence from the 2013 Sumatran fires, Sci. Rep., 4, 6112, https://doi.org/10.1038/srep06112, 2014.
- George, M., Clerbaux, C., Bouarar, I., Coheur, P.-F., Deeter, M. N., Edwards, D. P., Francis, G., Gille, J. C., Hadji-Lazaro, J., Hurtmans, D., Inness, A., Mao, D., and Worden, H. M.: An examination of the long-term CO records from MOPITT and IASI: comparison of retrieval methodology, Atmos. Meas. Tech., 8, 4313– 4328, https://doi.org/10.5194/amt-8-4313-2015, 2015.
- Grosjean, D.: Atmospheric reactions of ortho cresol: Gas phase and aerosol products, Atmos. Environ., 18, 1641–1652, https://doi.org/10.1016/0004-6981(84)90386-X, 1984.
- Grosjean, D.: Atmospheric fate of toxic aromatic compounds, Sci. Total Environ., 100, 367–414, https://doi.org/10.1016/0048-9697(91)90386-S, 1991.
- Guenther, A., Karl, T., Harley, P., Wiedinmyer, C., Palmer, P. I., and Geron, C.: Estimates of global terrestrial isoprene emissions using MEGAN (Model of Emissions of Gases and Aerosols from Nature), Atmos. Chem. Phys., 6, 3181–3210, https://doi.org/10.5194/acp-6-3181-2006, 2006.
- Hagemann, S. and Stacke, T.: Impact of the soil hydrology scheme on simulated soil moisture memory, Clim. Dynam., 44, 1731– 1750, https://doi.org/10.1007/s00382-014-2221-6, 2015.
- Hems, R. F. and Abbatt, J. P. D.: Aqueous Phase Photo-oxidation of Brown Carbon Nitrophenols: Reaction Kinetics, Mechanism, and Evolution of Light Absorption, ACS Earth Space Chem., 2, 225–234, https://doi.org/10.1021/acsearthspacechem.7b00123, 2018.
- Hens, K., Novelli, A., Martinez, M., Auld, J., Axinte, R., Bohn, B., Fischer, H., Keronen, P., Kubistin, D., Nölscher, A. C., Oswald, R., Paasonen, P., Petäjä, T., Regelin, E., Sander, R., Sinha, V., Sipilä, M., Taraborrelli, D., Tatum Ernest, C., Williams, J., Lelieveld, J., and Harder, H.: Observation and modelling of HO_x

Atmos. Chem. Phys., 21, 11257–11288, 2021

https://doi.org/10.5194/acp-21-11257-2021

radicals in a boreal forest, Atmos. Chem. Phys., 14, 8723–8747, https://doi.org/10.5194/ACP-14-8723-2014, 2014.

- Herrmann, H., Schaefer, T., Tilgner, A., Styler, S. A., Weller, C., Teich, M., and Otto, T.: Tropospheric Aqueous-Phase Chemistry: Kinetics, Mechanisms, and Its Coupling to a Changing Gas Phase, Chem. Rev., 115, 4259–4334, https://doi.org/10.1021/cr500447k, pMID: 25950643, 2015.
- Hersbach, H., Bell, B., Berrisford, P., Hirahara, S., Horányi, A., Muñoz-Sabater, J., Nicolas, J., Peubey, C., Radu, R., Schepers, D., Simmons, A., Soci, C., Abdalla, S., Abellan, X., Balsamo, G., Bechtold, P., Biavati, G., Bidlot, J., Bonavita, M., Chiara, G., Dahlgren, P., Dee, D., Diamantakis, M., Dragani, R., Flemming, J., Forbes, R., Fuentes, M., Geer, A., Haimberger, L., Healy, S., Hogan, R. J., Hólm, E., Janisková, M., Keeley, S., Laloyaux, P., Lopez, P., Lupu, C., Radnoti, G., Rosnay, P., Rozum, I., Vamborg, F., Villaume, S., and Thépaut, J.-N.: The ERA5 global reanalysis, Q. J. Roy. Meteorol. Soc., 146, 1999–2049, https://doi.org/10.1002/qj.3803, 2020.
- Hodnebrog, Ø., Dalsøren, S. B., and Myhre, G.: Lifetimes, direct and indirect radiative forcing, and global warming potentials of ethane (C₂H₆), propane (C₃H₈), and butane (C₄H₁₀), Atmos. Sc. Lett., 19, e804, https://doi.org/10.1002/asl.804, 2018.
- Hurtmans, D., Coheur, P.-F., Wespes, C., Clarisse, L., Scharf, O., Clerbaux, C., Hadji-Lazaro, J., George, M., and Turquety, S.: FORLI radiative transfer and retrieval code for IASI, J. Quant. Spectrosc. Ra., 113, 1391–1408, https://doi.org/10.1016/j.jqsrt.2012.02.036, 2012.
- Jagiella, S. and Zabel, F.: Reaction of phenylperoxy radicals with NO₂ at 298 K, Phys. Chem. Chem. Phys., 9, 5036–5051, https://doi.org/10.1039/B705193J, 2007.
- Jiménez-Muñoz, J. C., Mattar, C., Barichivich, J., Santamaría-Artigas, A., Takahashi, K., Malhi, Y., Sobrino, J. A., and Schrier, G. v. d.: Record-breaking warming and extreme drought in the Amazon rainforest during the course of El Niño 2015–2016, Sci. Rep., 6, 33130, https://doi.org/10.1038/srep33130, 2016.
- Jöckel, P., Kerkweg, A., Pozzer, A., Sander, R., Tost, H., Riede, H., Baumgaertner, A., Gromov, S., and Kern, B.: Development cycle 2 of the Modular Earth Submodel System (MESSy2), Geosci. Model Dev., 3, 717–752, https://doi.org/10.5194/gmd-3-717-2010, 2010.
- Jöckel, P., Tost, H., Pozzer, A., Kunze, M., Kirner, O., Brenninkmeijer, C. A. M., Brinkop, S., Cai, D. S., Dyroff, C., Eckstein, J., Frank, F., Garny, H., Gottschaldt, K.-D., Graf, P., Grewe, V., Kerkweg, A., Kern, B., Matthes, S., Mertens, M., Meul, S., Neumaier, M., Nützel, M., Oberländer-Hayn, S., Ruhnke, R., Runde, T., Sander, R., Scharffe, D., and Zahn, A.: Earth System Chemistry integrated Modelling (ESCiMo) with the Modular Earth Submodel System (MESSy) version 2.51, Geosci. Model Dev., 9, 1153–1200, https://doi.org/10.5194/gmd-9-1153-2016, 2016.
- Kaiser, J. W., Heil, A., Andreae, M. O., Benedetti, A., Chubarova, N., Jones, L., Morcrette, J.-J., Razinger, M., Schultz, M. G., Suttie, M., and van der Werf, G. R.: Biomass burning emissions estimated with a global fire assimilation system based on observed fire radiative power, Biogeosciences, 9, 527–554, https://doi.org/10.5194/bg-9-527-2012, 2012.
- Kim, P. S., Jacob, D. J., Mickley, L. J., Koplitz, S. N., Marlier, M. E., DeFries, R. S., Myers, S. S., Chew, B. N., and Mao, Y. H.: Sensitivity of population smoke exposure to fire

locations in Equatorial Asia, Atmos. Environ., 102, 11-17, https://doi.org/10.1016/j.atmosenv.2014.09.045, 2015.

- Koss, A. R., Sekimoto, K., Gilman, J. B., Selimovic, V., Coggon, M. M., Zarzana, K. J., Yuan, B., Lerner, B. M., Brown, S. S., Jimenez, J. L., Krechmer, J., Roberts, J. M., Warneke, C., Yokelson, R. J., and de Gouw, J.: Non-methane organic gas emissions from biomass burning: identification, quantification, and emission factors from PTR-ToF during the FIREX 2016 laboratory experiment, Atmos. Chem. Phys., 18, 3299–3319, https://doi.org/10.5194/acp-18-3299-2018, 2018.
- Kyrölä, E., Laine, M., Sofieva, V., Tamminen, J., Päivärinta, S.-M., Tukiainen, S., Zawodny, J., and Thomason, L.: Combined SAGE II–GOMOS ozone profile data set for 1984–2011 and trend analysis of the vertical distribution of ozone, Atmos. Chem. Phys., 13, 10645–10658, https://doi.org/10.5194/acp-13-10645-2013, 2013.
- Lee, D., Fahey, D., Skowron, A., Allen, M., Burkhardt, U., Chen, Q., Doherty, S., Freeman, S., Forster, P., Fuglestvedt, J., Gettelman, A., De León, R., Lim, L., Lund, M., Millar, R., Owen, B., Penner, J., Pitari, G., Prather, M., Sausen, R., and Wilcox, L.: The contribution of global aviation to anthropogenic climate forcing for 2000 to 2018, Atmos. Environ., 244, 117834, https://doi.org/10.1016/j.atmosenv.2020.117834, 2021.
- Lee, H.-H., Bar-Or, R. Z., and Wang, C.: Biomass burning aerosols and the low-visibility events in Southeast Asia, Atmos. Chem. Phys., 17, 965–980, https://doi.org/10.5194/acp-17-965-2017, 2017.
- Lelieveld, J., Gromov, S., Pozzer, A., and Taraborrelli, D.: Global tropospheric hydroxyl distribution, budget and reactivity, Atmos. Chem. Phys., 16, 12477–12493, https://doi.org/10.5194/acp-16-12477-2016, 2016.
- Lelieveld, J., Bourtsoukidis, E., Brühl, C., Fischer, H., Fuchs, H., Harder, H., Hofzumahaus, A., Holland, F., Marno, D., Neumaier, M., Pozzer, A., Schlager, H., Williams, J., Zahn, A., and Ziereis, H.: The South Asian monsoon–pollution pump and purifier, Science, 361, 270–273, https://doi.org/10.1126/science.aar2501, 2018.
- Leslie, M. D., Ridoli, M., Murphy, J. G., and Borduas-Dedekind, N.: Isocyanic acid (HNCO) and its fate in the atmosphere: a review, Environ. Sci., 21, 793–808, https://doi.org/10.1039/C9EM00003H, 2019.
- Li, Q., Jacob, D. J., Bey, I., Yantosca, R. M., Zhao, Y., Kondo, Y., and Notholt, J.: Atmospheric hydrogen cyanide (HCN): Biomass burning source, ocean sink?, Geophys. Res. Lett., 27, 357–360, https://doi.org/10.1029/1999GL010935, 2000.
- Li, Q., Palmer, P. I., Pumphrey, H. C., Bernath, P., and Mahieu, E.: What drives the observed variability of HCN in the troposphere and lower stratosphere?, Atmos. Chem. Phys., 9, 8531– 8543, https://doi.org/10.5194/acp-9-8531-2009, 2009.
- Liu, T., Mickley, L. J., Marlier, M. E., DeFries, R. S., Khan, M. F., Latif, M. T., and Karambelas, A.: Diagnosing spatial biases and uncertainties in global fire emissions inventories: Indonesia as regional case study, Remote Sens. Environ., 237, 111557, https://doi.org/10.1016/j.rse.2019.111557, 2020.
- Lobert, J. M., Scharffe, D. H., Hao, W. M., and Crutzen, P. J.: Importance of biomass burning in the atmospheric budgets of nitrogen-containing gases, Nature, 346, 552–554, https://doi.org/10.1038/346552a0, 1990.

https://doi.org/10.5194/acp-21-11257-2021

Atmos. Chem. Phys., 21, 11257-11288, 2021

11285

- Mahowald, N. M., Rasch, P. J., Eaton, B. E., Whittlestone, S., and Prinn, R. G.: Transport of 222radon to the remote troposphere using the Model of Atmospheric Transport and Chemistry and assimilated winds from ECMWF and the National Center for Environmental Prediction/NCAR, J. Geophys. Res.-Atmos., 102, 28139–28151, https://doi.org/10.1029/97JD02084, 1997.
- Marlier, M. E., DeFries, R. S., Voulgarakis, A., Kinney, P. L., Randerson, J. T., Shindell, D. T., Chen, Y., and Faluvegi, G.: El Niño and health risks from landscape fire emissions in southeast Asia, Nat. Clim. Change, 3, 131–136, https://doi.org/10.1038/nclimate1658, 2013.
- Millet, D. B., Jacob, D. J., Custer, T. G., de Gouw, J. A., Goldstein, A. H., Karl, T., Singh, H. B., Sive, B. C., Talbot, R. W., Warneke, C., and Williams, J.: New constraints on terrestrial and oceanic sources of atmospheric methanol, Atmos. Chem. Phys., 8, 6887– 6905, https://doi.org/10.5194/acp-8-6887-2008, 2008.
- Nair, P. J., Froidevaux, L., Kuttippurath, J., Zawodny, J. M., Russell III, J. M., Steinbrecht, W., Claude, H., Leblanc, T., van Gijsel, J. A. E., Johnson, B., Swart, D. P. J., Thomas, A., Querel, R., Wang, R., and Anderson, J.: Subtropical and midlatitude ozone trends in the stratosphere: Implications for recovery, J. Geophys. Res.-Atmos., 120, 7247–7257, https://doi.org/10.1002/2014JD022371, 2015.
- Natangelo, M., Mangiapan, S., Bagnati, R., Benfenati, E., and Fanelli, R.: Increased concentrations of nitrophenols in leaves from a damaged forestal site, Chemosphere, 38, 1495–1503, https://doi.org/10.1016/S0045-6535(98)00370-1, 1999.
- Nechita-Banda, N., Krol, M., van der Werf, G. R., Kaiser, J. W., Pandey, S., Huijnen, V., Clerbaux, C., Coheur, P., Deeter, M. N., and Röckmann, T.: Monitoring emissions from the 2015 Indonesian fires using CO satellite data, Philos. T. R. Soc. B, 373, 20170307, https://doi.org/10.1098/rstb.2017.0307, 2018.
- NOAA: Multivariate ENSO Index Version 2 (MEI.v2), available at: https://psl.noaa.gov/enso/mei/, last access: 19 September 2020.
- Nojima, K., Fukaya, K., Fukui, S., and Kanno, S.: Studies on photochemistry of aromatic hydrocarbons II: The formation of nitrophenols and nitrobenzene by the photochemical reaction of benzene in the presence of nitrogen monoxide, Chemosphere, 4, 77–82, 1975.
- Nölscher, A., Butler, T., Auld, J., Veres, P., Muñoz, A., Taraborrelli, D., Vereecken, L., Lelieveld, J., and Williams, J.: Using total OH reactivity to assess isoprene photooxidation via measurement and model, Atmos. Environ., 89, 453–463, https://doi.org/10.1016/j.atmosenv.2014.02.024, 2014.
- Orbe, C., Yang, H., Waugh, D. W., Zeng, G., Morgenstern, O., Kinnison, D. E., Lamarque, J.-F., Tilmes, S., Plummer, D. A., Scinocca, J. F., Josse, B., Marecal, V., Jöckel, P., Oman, L. D., Strahan, S. E., Deushi, M., Tanaka, T. Y., Yoshida, K., Akiyoshi, H., Yamashita, Y., Stenke, A., Revell, L., Sukhodolov, T., Rozanov, E., Pitari, G., Visioni, D., Stone, K. A., Schofield, R., and Banerjee, A.: Large-scale tropospheric transport in the Chemistry–Climate Model Initiative (CCMI) simulations, Atmos. Chem. Phys., 18, 7217–7235, https://doi.org/10.5194/acp-18-7217-2018, 2018.
- Park, M., Randel, W. J., Emmons, L. K., Bernath, P. F., Walker, K. A., and Boone, C. D.: Chemical isolation in the Asian monsoon anticyclone observed in Atmospheric Chemistry Experiment (ACE-FTS) data, Atmos. Chem. Phys., 8, 757–764, https://doi.org/10.5194/acp-8-757-2008, 2008.

- Randel, W. J., Park, M., Emmons, L., Kinnison, D., Bernath, P., Walker, K. A., Boone, C., and Pumphrey, H.: Asian Monsoon Transport of Pollution to the Stratosphere, Science, 328, 611– 613, https://doi.org/10.1126/science.1182274, 2010.
- Reddington, C. L., Yoshioka, M., Balasubramanian, R., Ridley, D., Toh, Y. Y., Arnold, S. R., and Spracklen, D. V.: Contribution of vegetation and peat fires to particulate air pollution in Southeast Asia, Environ. Res. Lett., 9, 094006, https://doi.org/10.1088/1748-9326/9/9/094006, 2014.
- Rein, G., Cohen, S., and Simeoni, A.: Carbon emissions from smouldering peat in shallow and strong fronts, P. Combust. Inst., 32, 2489–2496, https://doi.org/10.1016/j.proci.2008.07.008, 2009.
- Rippen, G., Zietz, E., Frank, R., Knacker, T., and Klöpffer, W.: Do airborne nitrophenols contribute to forest decline?, Environ. Technol. Lett., 8, 475–482, https://doi.org/10.1080/09593338709384508, 1987.
- Roberts, J. M., Veres, P. R., Cochran, A. K., Warneke, C., Burling, I. R., Yokelson, R. J., Lerner, B., Gilman, J. B., Kuster, W. C., Fall, R., and de Gouw, J.: Isocyanic acid in the atmosphere and its possible link to smoke-related health effects, P. Natl. Acad. Sci. USA, 108, 8966–8971, https://doi.org/10.1073/pnas.1103352108, 2011.
- Rodgers, C. D.: Inverse Methods for Atmospheric Sounding, World Sci., 2, 256, https://doi.org/10.1142/3171, 2000.
- Roeckner, E., Brokopf, R., Esch, M., Giorgetta, M., Hagemann, S., Kornblueh, L., Manzini, E., Schlese, U., and Schulzweida, U.: Sensitivity of Simulated Climate to Horizontal and Vertical Resolution in the ECHAM5 Atmosphere Model, J. Clim., 19, 3771– 3791, https://doi.org/10.1175/JCLI3824.1, 2006.
- Rosanka, S., Vu, G. H. T., Nguyen, H. M. T., Pham, T. V., Javed, U., Taraborrelli, D., and Vereecken, L.: Atmospheric chemical loss processes of isocyanic acid (HNCO): a combined theoretical kinetic and global modelling study, Atmos. Chem. Phys., 20, 6671–6686, https://doi.org/10.5194/acp-20-6671-2020, 2020a.
- Rosanka, S., Frömming, C., and Grewe, V.: The impact of weather patterns and related transport processes on aviation's contribution to ozone and methane concentrations from NO_x emissions, Atmos. Chem. Phys., 20, 12347–12361, https://doi.org/10.5194/acp-20-12347-2020, 2020b.
- Rosanka, S., Sander, R., Franco, B., Wespes, C., Wahner, A., and Taraborrelli, D.: Oxidation of low-molecular-weight organic compounds in cloud droplets: global impact on tropospheric oxidants, Atmos. Chem. Phys., 21, 9909–9930, https://doi.org/10.5194/acp-21-9909-2021, 2021a.
- Rosanka, S., Sander, R., Wahner, A., and Taraborrelli, D.: Oxidation of low-molecular-weight organic compounds in cloud droplets: development of the Jülich Aqueous-phase Mechanism of Organic Chemistry (JAMOC) in CAABA/MECCA (version 4.5.0), Geosci. Model Dev., 14, 4103–4115, https://doi.org/10.5194/gmd-14-4103-2021, 2021b.
- Sander, R., Baumgaertner, A., Cabrera-Perez, D., Frank, F., Gromov, S., Grooß, J.-U., Harder, H., Huijnen, V., Jöckel, P., Karydis, V. A., Niemeyer, K. E., Pozzer, A., Riede, H., Schultz, M. G., Taraborrelli, D., and Tauer, S.: The community atmospheric chemistry box model CAABA/MECCA-4.0, Geosci. Model Dev., 12, 1365–1385, https://doi.org/10.5194/gmd-12-1365-2019, 2019.

Atmos. Chem. Phys., 21, 11257–11288, 2021

https://doi.org/10.5194/acp-21-11257-2021

- Schultz, M. G., Stadtler, S., Schröder, S., Taraborrelli, D., Franco, B., Krefting, J., Henrot, A., Ferrachat, S., Lohmann, U., Neubauer, D., Siegenthaler-Le Drian, C., Wahl, S., Kokkola, H., Kühn, T., Rast, S., Schmidt, H., Stier, P., Kinnison, D., Tyndall, G. S., Orlando, J. J., and Wespes, C.: The chemistry–climate model ECHAM6.3-HAM2.3-MOZ1.0, Geosci. Model Dev., 11, 1695–1723, https://doi.org/10.5194/gmd-11-1695-2018, 2018.
- Sheese, P. E., Walker, K. A., and Boone, C. D.: A global enhancement of hydrogen cyanide in the lower stratosphere throughout 2016, Geophys. Res. Lett., 44, 5791–5797, https://doi.org/10.1002/2017GL073519, 2017.
- Shim, C., Wang, Y., Singh, H. B., Blake, D. R., and Guenther, A. B.: Source characteristics of oxygenated volatile organic compounds and hydrogen cyanide, J. Geophys. Res.-Atmos., 112, D10305, https://doi.org/10.1029/2006JD007543, 2007.
- Sindelarova, K., Granier, C., Bouarar, I., Guenther, A., Tilmes, S., Stavrakou, T., Müller, J.-F., Kuhn, U., Stefani, P., and Knorr, W.: Global data set of biogenic VOC emissions calculated by the MEGAN model over the last 30 years, Atmos. Chem. Phys., 14, 9317–9341, https://doi.org/10.5194/acp-14-9317-2014, 2014.
- Singh, H. B., Salas, L., Herlth, D., Kolyer, R., Czech, E., Viezee, W., Li, Q., Jacob, D. J., Blake, D., Sachse, G., Harward, C. N., Fuelberg, H., Kiley, C. M., Zhao, Y., and Kondo, Y.: In situ measurements of HCN and CH₃CN over the Pacific Ocean: Sources, sinks, and budgets, J. Geophys. Res.-Atmos., 108, 8795, https://doi.org/10.1029/2002JD003006, 2003.
- Smith, T. E. L., Evers, S., Yule, C. M., and Gan, J. Y.: In Situ Tropical Peatland Fire Emission Factors and Their Variability, as Determined by Field Measurements in Peninsula Malaysia, Global Biogeochem. Cy., 32, 18–31, https://doi.org/10.1002/2017GB005709, 2018.
- Stein, O., Schultz, M. G., Bouarar, I., Clark, H., Huijnen, V., Gaudel, A., George, M., and Clerbaux, C.: On the wintertime low bias of Northern Hemisphere carbon monoxide found in global model simulations, Atmos. Chem. Phys., 14, 9295–9316, https://doi.org/10.5194/acp-14-9295-2014, 2014.
- Stockwell, C. E., Veres, P. R., Williams, J., and Yokelson, R. J.: Characterization of biomass burning emissions from cooking fires, peat, crop residue, and other fuels with high-resolution proton-transfer-reaction time-of-flight mass spectrometry, Atmos. Chem. Phys., 15, 845–865, https://doi.org/10.5194/acp-15-845-2015, 2015.
- Stockwell, C. E., Jayarathne, T., Cochrane, M. A., Ryan, K. C., Putra, E. I., Saharjo, B. H., Nurhayati, A. D., Albar, I., Blake, D. R., Simpson, I. J., Stone, E. A., and Yokelson, R. J.: Field measurements of trace gases and aerosols emitted by peat fires in Central Kalimantan, Indonesia, during the 2015 El Niño, Atmos. Chem. Phys., 16, 11711–11732, https://doi.org/10.5194/acp-16-11711-2016, 2016.
- Tao, Z. and Li, Z.: A kinetics study on reactions of C_6H_5O with C_6H_5O and O_3 at 298 k, Int. J. Chem. Kinet., 31, 65–72, https://doi.org/10.1002/(SICI)1097-4601(1999)31:1<65::AID-KIN8>3.0.CO;2-J, 1999.
- Taraborrelli, D., Lawrence, M. G., Butler, T. M., Sander, R., and Lelieveld, J.: Mainz Isoprene Mechanism 2 (MIM2): an isoprene oxidation mechanism for regional and global atmospheric modelling, Atmos. Chem. Phys., 9, 2751–2777, https://doi.org/10.5194/acp-9-2751-2009, 2009.

- Taraborrelli, D., Lawrence, M. G., Crowley, J. N., Dillon, T. J., Gromov, S., Groß, C. B. M., Vereecken, L., and Lelieveld, J.: Hydroxyl radical buffered by isoprene oxidation over tropical forests, Nat. Geosci., 5, 190–193, https://doi.org/10.1038/ngeo1405, 2012.
- Taraborrelli, D., Cabrera-Perez, D., Bacer, S., Gromov, S., Lelieveld, J., Sander, R., and Pozzer, A.: Influence of aromatics on tropospheric gas-phase composition, Atmos. Chem. Phys., 21, 2615–2636, https://doi.org/10.5194/acp-21-2615-2021, 2021.
- Tost, H., Jöckel, P., Kerkweg, A., Sander, R., and Lelieveld, J.: Technical note: A new comprehensive SCAVenging submodel for global atmospheric chemistry modelling, Atmos. Chem. Phys., 6, 565–574, https://doi.org/10.5194/acp-6-565-2006, 2006.
- Trenberth, K. E.: The Definition of El Niño, Bull.e Am.n Meteorol. Soc., 78, 2771–2778, https://doi.org/10.1175/1520-0477(1997)078<2771:TDOENO>2.0.CO;2, 1997.
- United Nations: Department of Economic and Social Affairs, Population Division: World Population Prospects 2019: Data Booklet, available at: https://population.un.org/wpp/Publications/Files/WPP2019_DataBooklet.pdf (last access: 6 July 2021), 2019.
- van der Werf, G. R., Randerson, J. T., Giglio, L., van Leeuwen, T. T., Chen, Y., Rogers, B. M., Mu, M., van Marle, M. J. E., Morton, D. C., Collatz, G. J., Yokelson, R. J., and Kasibhatla, P. S.: Global fire emissions estimates during 1997–2016, Earth Syst. Sci. Data, 9, 697–720, https://doi.org/10.5194/essd-9-697-2017, 2017.
- Vereecken, L., Chakravarty, H. K., Bohn, B., and Lelieveld, J.: Theoretical Study on the Formation of H- and O-Atoms, HONO, OH, NO, and NO₂ from the Lowest Lying Singlet and Triplet States in Ortho-Nitrophenol Photolysis, Int. J. Chem. Kinet., 48, 785– 795, https://doi.org/10.1002/kin.21033, 2016.
- Vigouroux, C., Blumenstock, T., Coffey, M., Errera, Q., García, O., Jones, N. B., Hannigan, J. W., Hase, F., Liley, B., Mahieu, E., Mellqvist, J., Notholt, J., Palm, M., Persson, G., Schneider, M., Servais, C., Smale, D., Thölix, L., and De Mazière, M.: Trends of ozone total columns and vertical distribution from FTIR observations at eight NDACC stations around the globe, Atmos. Chem. Phys., 15, 2915–2933, https://doi.org/10.5194/acp-15-2915-2015, 2015.
- Vogel, B., Günther, G., Müller, R., Grooß, J.-U., and Riese, M.: Impact of different Asian source regions on the composition of the Asian monsoon anticyclone and of the extratropical lowermost stratosphere, Atmos. Chem. Phys., 15, 13699–13716, https://doi.org/10.5194/acp-15-13699-2015, 2015.
- Walker, J. C., Dudhia, A., and Carboni, E.: An effective method for the detection of trace species demonstrated using the MetOp Infrared Atmospheric Sounding Interferometer, Atmos. Meas. Tech., 4, 1567–1580, https://doi.org/10.5194/amt-4-1567-2011, 2011.
- Wang, Z., Nicholls, S. J., Rodriguez, E. R., Kummu, O., Hörkkö, S., Barnard, J., Reynolds, W. F., Topol, E. J., DiDonato, J. A., and Hazen, S. L.: Protein carbamylation links inflammation, smoking, uremia and atherogenesis, Nat. Med., 13, 1176–1184, https://doi.org/10.1038/nm1637, 2007.
- Weng, H., Ashok, K., Behera, S. K., Rao, S. A., and Yamagata, T.: Impacts of recent El Niño Modoki on dry/wet conditions in the Pacific rim during boreal summer, Clim. Dynam., 29, 113–129, https://doi.org/10.1007/s00382-007-0234-0, 2007.
- Whitburn, S., Van Damme, M., Clarisse, L., Bauduin, S., Heald, C. L., Hadji-Lazaro, J., Hurtmans, D., Zondlo, M. A., Clerbaux,

https://doi.org/10.5194/acp-21-11257-2021

Atmos. Chem. Phys., 21, 11257-11288, 2021

11287

C., and Coheur, P.-F.: A flexible and robust neural network IASI-NH3 retrieval algorithm, J. Geophys. Res.-Atmos., 121, 6581– 6599, https://doi.org/10.1002/2016jd024828, 2016a.

- Whitburn, S., Van Damme, M., Clarisse, L., Turquety, S., Clerbaux, C., and Coheur, P.-F.: Doubling of annual ammonia emissions from the peat fires in Indonesia during the 2015 El Niño, Geophys. Res. Lett., 43, 11007–11014, https://doi.org/10.1002/2016gl070620, 2016b.
- Wilkerson, J. T., Jacobson, M. Z., Malwitz, A., Balasubramanian, S., Wayson, R., Fleming, G., Naiman, A. D., and Lele, S. K.: Analysis of emission data from global commercial aviation: 2004 and 2006, Atmos. Chem. Phys., 10, 6391–6408, https://doi.org/10.5194/acp-10-6391-2010, 2010.
- Xu, J., Morris, P. J., Liu, J., and Holden, J.: PEATMAP: Refining estimates of global peatland distribution based on a meta-analysis, Research Data Leeds Repository [Dataset], https://doi.org/10.5518/252, 2017.
- Xu, J., Morris, P. J., Liu, J., and Holden, J.: PEATMAP: Refining estimates of global peatland distribution based on a meta-analysis, CATENA, 160, 134–140, https://doi.org/10.1016/j.catena.2017.09.010, 2018.

- Yu, Z., Loisel, J., Brosseau, D. P., Beilman, D. W., and Hunt, S. J.: Global peatland dynamics since the Last Glacial Maximum, Geophys. Res. Lett., 37, L13402, https://doi.org/10.1029/2010GL043584, 2010.
- Zhang, C.: Madden–Julian Oscillation: Bridging Weather and Climate, Bull. Am. Meteorol. Soc., 94, 1849–1870, https://doi.org/10.1175/BAMS-D-12-00026.1, 2013.
- Zhang, K., Wan, H., Zhang, M., and Wang, B.: Evaluation of the atmospheric transport in a GCM using radon measurements: sensitivity to cumulus convection parameterization, Atmos. Chem. Phys., 8, 2811–2832, https://doi.org/10.5194/acp-8-2811-2008, 2008.
- Zheng, B., Chevallier, F., Yin, Y., Ciais, P., Fortems-Cheiney, A., Deeter, M. N., Parker, R. J., Wang, Y., Worden, H. M., and Zhao, Y.: Global atmospheric carbon monoxide budget 2000– 2017 inferred from multi-species atmospheric inversions, Earth Syst. Sci. Data, 11, 1411–1436, https://doi.org/10.5194/essd-11-1411-2019, 2019.

Chapter 8

Summary and Discussion

This thesis aims to provide a comprehensive assessment on the influence of OVOCs on the atmospheric composition by focusing on their importance and associated uncertainties in their representation in global models. The five studies that form the core of this thesis are connected with each other by addressing different aspects concerning OVOCs. Those are the formation and degradation of OVOCs in the gasphase, the impact and representation of in-cloud OVOC oxidation, and the impact of VOC emissions on OVOC concentrations. Table 8.1 provides an overview on each study's contribution to these three foci. In the following, each study is shortly summarised and discussed in the scope of this thesis.

Table 8.1: Contribution of each study in the context of this thesis and their respective chapter.

Study	Chapter	Gas-phase	Aqueous-phase	VOC emissions
Novelli et al. (2020)	3	\checkmark		
Rosanka et al. (2020)	4	\checkmark	\checkmark	\checkmark
Rosanka et al. $(2021a)$	5	\checkmark	\checkmark	
Rosanka et al. $(2021b)$	6	\checkmark	\checkmark	\checkmark
Rosanka et al. (2021c)	7	\checkmark	\checkmark	\checkmark

8.1 The importance of isoprene oxidation

Novelli et al. (2020) (here Chapter 3) study the importance of isomerization reactions of isoprene peroxy radicals. In a first step, the OH regeneration in isoprene oxidation is directly quantified by using data obtained from experiments in the Simulation of Atmospheric PHotochemistry In a large Reaction Chamber (SAPHIR) focusing on relevant NO levels in the atmosphere. These range from 0.15 ppb to 2 ppb, which is representative for areas with low NO concentrations like the Amazonian rain forest and remote areas partially influenced by anthropogenic NO emissions. It is found that the regeneration efficiency of OH is almost 1 in areas partially influenced by anthropogenic NO emissions and reduces to about 0.5 in areas with low NO concentrations. This high OH regeneration efficiency in the low NO regime exceeds the explainable regeneration efficiency in the absence of unimolecular reactions by a factor of 2 to 3.

In a second step, these findings are compared to quantum chemical and theoretical kinetic calculations and box-model simulations using the MCM (v3.3.1). Results show that at low NO concentrations (below 0.2 ppb), at least 50 % of the total loss of isoprene peroxy radical conformers occur via isomerization reactions. At these levels, the 1,6- α -hydroxy-hydrogen shift of isoprene Z- δ -RO₂ radicals yields unsaturated hydroperoxy aldehydes (HPALDs) and di-hydroperoxy carbonyl peroxy radicals (di-HPCARP-RO₂). HPALDs photolize quickly and di-HPCARP-RO₂ undergo a fast aldehydic hydrogen shift. Together they regenerate up to 50 % of the OH radicals.

In order to study the global implication of the proposed changes, these are implemented into EMAC's gas-phase chemical mechanism MOM (Sect. 2.1.1) in a third step. Globally, it is found that the OH regeneration by HO₂ reacting with NO is suppressed. However, this reduction is compensated by the OH regeneration from RO_2 radical isomerization reactions. The latter have the largest impact in regions characterised by high isoprene concentrations and high temperatures (e.g. Amazon basin and tropics in general). It is predicted that the isomerization globally maintains an OH regeneration efficiency of at least 0.6 over vegetated land masses. In the Amazon basin, which is the area with the highest isoprene emissions, the OH radical concentrations are increased by a factor of up to 3. At the same time, the concentrations of important OVOCs like methanol, glyoxal, methylglyoxal, formaldehyde, formic acid, hydroxyacetone, and peroxy acetyl nitrate increase by up to 30 % close to the surface.

In the context of this thesis, this study shows the importance of isoprene degradation on OVOC formation. This demonstrates that even for isoprene (a well studied VOC), considerable uncertainties still remain on the distribution of oxygenated products. By neglecting the isomerization of isoprene peroxy radicals, global models will tend to underestimate OVOC concentrations and the OH regeneration efficiency in isoprene dominated regions. The study of Novelli et al. (2020) (here Chapter 3) additionally illustrates that gas-phase chemical mechanisms used in global models suffer, among other things, from the uncertainties of the original mechanism from which they are derived.

8.2 Atmospheric loss processes of isocyanic acid

Isocyanic acid (HNCO) is an atmospheric chemical constituent that is linked to protein carbamylation, which causes adverse health effects for humans such as rheumatoid arthritis, cardiovascular diseases, and cataracts (Wang et al., 2007; Roberts et al., 2011; Leslie et al., 2019) if ambient concentrations exceed 1 ppb. It is mainly emitted by combustion processes like biomass burning, but is also inadvertently released by NO_x mitigation measures in flue gas treatments. With increasing biomass burning and more widespread usage of catalytic converters in car engines, a good prediction of HNCO atmospheric levels with global models is desirable. Rosanka et al. (2020) (here Chapter 4) therefore analyse the importance of atmospheric HNCO loss processes on a global scale. This is achieved by first studying the potential energy surfaces of HNCO reacting with OH and NO₃ radicals, Cl atoms, and O₃ using high-level quantum chemical methodologies. Afterwards, theoretical kinetic predictions of the rate coefficients at temperatures ranging from 200 to 3000 K are performed using Transition State Theory (TST). Finally, these findings are implemented into EMAC (Sect. 2.3) including the gas-phase mechanism for formamide as an additional chemical source of HNCO, following Bunkan et al. (2016). The gas-phase chemical mechanism for nitromethane is implemented based on Taylor et al. (1980) and Calvert et al. (2008), while the mechanisms of methylamine, dimethylamine, and trimethylamine are implemented corresponding to Nielsen et al. (2012). Additionally, EMAC's standard aqueous-phase mechanism is extended to include HNCO and formamide following Behar (1974), Barnes et al. (2010), and Borduas et al. (2016).

From the theoretical kinetics analysis, it can be concluded that the atmospheric reactions of HNCO are slow and the product formation occurs predominantly by H-abstraction. This is in good agreement with earlier experimental work by Tully et al. (1989), Mertens et al. (1992), and Wooldridge et al. (1996). EMAC's predictions confirm that the gas-phase chemical loss of HNCO is a negligible process, contributing less than 1 % to the total loss, leaving heterogeneous losses as the major sinks. The removal of HNCO by clouds and precipitation contributes about 10 % to the total loss, while globally, dry deposition is the main sink, accounting for 90 %. Daily-averaged mixing ratios of ground-level HNCO are found to regularly exceed 1 ppb in regions dominated by biomass burning events. Additionally, the global simulations show that due to its long chemical lifetime in the free troposphere, HNCO can be efficiently transported into the UTLS by deep convection events.

In the context of this thesis, this study highlights that representing aqueous-phase loss processes for some OVOCs in global models can be more important than gasphase loss processes. For HNCO, the only gas-phase chemical loss reaction that needs to be considered in global models is the reaction with OH. These findings regarding the insignificance of gas-phase loss processes are robust against varying biomass burning emission factors by Koss et al. (2018) and Kumar et al. (2018). However, the two different biomass burning emission factors lead to varying contributions of direct HNCO emissions and the formation from formamide oxidation. When using the emission factors by Kumar et al. (2018), the secondary production from formamide oxidation becomes the primary source of HNCO, resulting in tropospheric burdens of 272 Gg, which is about 26 % higher than for the simulation applying the emission factors by Koss et al. (2018). This demonstrates that the strongest modelling uncertainty related to HNCO is introduced by the representation of HNCO sources and not by the representation of its chemical loss processes.

8.3 The Jülich Aqueous-phase Mechanism of Organic Chemistry

Rosanka et al. (2020) (here Chapter 4) clearly demonstrated the importance of OVOC in-cloud oxidation, which is currently not represented in most global models (Ervens, 2015). In order to include this process, Rosanka et al. (2021a) (here Chapter 5) develop the oxidation scheme Jülich Aqueous-phase Mechanism of Organic Chemistry (JAMOC), which is suitable for global model applications, and implement it into MECCA (Sect. 2.3.3).

JAMOC is based on the recently developed comprehensive CLoud Explicit Physicochemical Scheme (CLEPS, version 1.0, Mouchel-Vallon et al., 2017), which is targeted for box-model applications. Its high complexity is not feasible for global model applications. Therefore, JAMOC includes the phase transfer of species containing up to ten carbon atoms, and a selection of species containing up to four carbon atoms react in the aqueous-phase. Compared to CLEPS, JAMOC explicitly (1) simulates hydration and dehydration of aldehydes, (2) includes the oligometrisation of formaldehyde based on Hahnenstein et al. (1995), and of glyoxal and methylglyoxal following Ervens and Volkamer (2010), (3) includes further photolysis reactions, and (4) considers the gas-phase oxidation of new outgassed species. During daytime, the main in-cloud OVOC oxidant is OH, which reacts by either H-abstraction, OH-addition if the organic compound contains a double bond, or electron transfer if an anion is present (Herrmann et al., 2015). For reactions with the main in-cloud OVOC nighttime oxidant NO₃, only H-abstraction is taken into account. Organic radicals are treated as proposed by Mouchel-Vallon et al. (2017) with the difference that in JAMOC, α -hydroxyperoxyl radicals do not undergo O_2^- elimination. The inorganic aqueous-phase chemistry is mainly based on EMAC's standard aqueousphase mechanism (Sect. 2.1.2). Here, the inorganic O_3 chemistry is updated to the mechanism of Staehelin et al. (1984) with modifications from Staehelin and Hoigné (1985).

Rosanka et al. (2021a) (here Chapter 5) compare JAMOC to a minimum aqueousphase oxidation scheme using CAABA (Sect. 2.2). This minimum scheme is limited to the uptake of a few soluble compounds, their acid-base equilibria, and the oxidation of SO₂ via O₃ and H₂O₂ (Jöckel et al., 2006). In the comparison, JAMOC predicts significantly lower gas-phase OVOC concentrations. This is caused by their in-cloud oxidation and a dampened gas-phase production. The predicted diurnal cycles of HO_x, NO_x, and O₃ are similar for both mechanisms and differ mainly in the absolute concentrations. With the improved representation of in-cloud OVOC reactions within JAMOC, HO_x, and O₃ concentrations are reduced, whereas NO_x concentrations slightly increase. The enhanced in-cloud OVOC oxidation leads to increased aqueous-phase HO_{2(aq)} and consequently enhanced $O_{2(aq)}^{-}$ concentrations, resulting in an increased in-cloud destruction of O_{3(aq)}. Overall, the predicted impact of JAMOC is in line with earlier box-model studies (Tilgner et al., 2013; Mouchel-Vallon et al., 2017). Within this thesis, JAMOC provides a computationally affordable method to include in-cloud OVOC oxidation in box and global model applications. The performed analysis shows the importance of aqueous-phase chemistry on the atmospheric composition and suggests that global models, which ignore this process, will tend to overestimate OVOCs and oxidants (e.g. OH, HO_2 , and O_3). JAMOC is therefore the first step towards estimating the global importance of in-cloud OVOC oxidation on atmospheric oxidants (see Rosanka et al., 2021b) and to assess its influence during extreme pollution events (see Rosanka et al., 2021c). At the same time, JAMOC is designed such that its application is not limited to cloud droplets and its kinetics can also be applied to aerosols.

8.4 The influence of in-cloud OVOC oxidation on tropospheric oxidants

In Rosanka et al. (2021b) (here Chapter 6), the developed in-cloud OVOC oxidation scheme JAMOC (Rosanka et al., 2021a) (here Chapter 5) is implemented into the global model EMAC, allowing to address its implication on tropospheric oxidants. Therefore, three simulations are performed, varying in the aqueous-phase mechanism used. These include the minimum in-cloud oxidation scheme representative for most global models (Ervens, 2015), EMAC's standard aqueous-phase mechanism (Sect. 2.1.2), and JAMOC.

When in-cloud OVOC oxidation is taken into account, lower OVOC concentrations are generally predicted with the highest reduction in the tropical free troposphere. The comparison of methanol and glyoxal total columns to satellite observations confirms that the additional in-cloud sink leads to an improved representation in EMAC. Following the reduced OVOC concentration, the free tropospheric HO_x formation decreases. The enhanced in-cloud oxidation of OVOCs leads to elevated $HO_{2(aq)}$ concentrations and to an enlarged $O_{3(aq)}$ destruction (via Reaction R 1.14) in clouds. The highest O_3 change of 12 % is predicted in the UTLS. Here, lower HO_x concentrations additionally lead to a reduced chemical production of O_3 . Globally, the tropospheric O_3 column is reduced by 1-2 DU. The comparison of modelled tropospheric O_3 columns to IASI satellite retrievals reveals that the newly implemented mechanism JAMOC leads to a reduction of EMAC's bias towards too high tropospheric O_3 columns.

Setting these results in the framework of this thesis, the study demonstrates the importance of in-cloud OVOC oxidation for the tropospheric oxidation capacity. In particular, OVOC, HO_x , and O_3 concentrations are influenced. Changes in O_3 , methanol, and glyoxal lead to their improved representation in EMAC. Since most global models have no explicit representation of in-cloud chemistry and certainly miss the representation of the complex in-cloud OVOC oxidation, these models tend to overpredict tropospheric oxidants and to underestimate the importance of clouds as O_3 sink. Additionally, in-cloud chemical processes are known to lead to the formation of secondary organic aerosol (SOA) (Blando and Turpin, 2000; Ervens

et al., 2011; Ervens, 2015). By explicitly treating these SOA sources in JAMOC (e.g. from the oligomerisation of formaldehyde, glyoxal, and methylglyoxal), their influence on tropospheric HO_x , NO_2 photolysis, and ultimately O_3 can be addressed. Finally, the infrastructure of EMAC allows to apply JAMOC's kinetics to aerosols. However, this is outside the scope of this thesis. Even though it is not the main intention of this study, insides on the representation of VOC sources in EMAC are obtained. The comparison of modelled methanol and glyoxal columns with satellite retrievals shows that biogenic VOC sources are overestimated in the tropics, leading to higher modelled than observed OVOC concentrations. Biogenic emissions are temperature-dependent and ECHAM5 tends to simulate the Amazon basin too dry and consequently too hot (Hagemann and Stacke, 2015). Therefore, these uncertainties in VOC emissions can ultimately be related to EMAC's dynamical core. Jiang et al. (2018) demonstrated that by representing drought stress for isoprene emissions, its global emission is reduced by 17 %. Especially in regions where EMAC currently overpredicts methanol columns (e.g. central South America), drought stresses would reduce isoprene emissions. This implies that the representation of methanol and glyoxal would be improved if the drought stress for isoprene emissions was included in EMAC.

8.5 VOC emissions from Indonesian peatland fires

Rosanka et al. (2021c) (here Chapter 7) address the importance of biomass burning attributed VOC emissions to the atmospheric composition. In particular, the exceptionally strong Indonesian peatland fire period in 2015 is analysed. It was characterised by the third strongest El Niño on record, leading to a particular dry season in Indonesia. In combination with the high carbon content of peat, these fires contribute with about 30 % to the total VOC biomass burning emissions in 2015, making it the ideal test case to investigate the wild fires' impact on the atmospheric composition.

When biomass burning VOC emissions are included, OH concentrations in Indonesia are significantly reduced. This is mainly caused by OH reacting with those emitted VOCs and an enhanced reaction with CO. The latter is enhanced by VOC degradation. The intensified formation of NO_x reservoir species leads to an overall NO_x reduction. Additionally, regional toxic conditions of HNCO and nitrophenols are regularly exceeded. Elevated VOC concentrations lead to a higher chemical O_3 formation but high aromatic emissions and the consequent increase in phenoxy radicals lead to a depletion of O_3 in eastern Indonesia. The upward transport within the Asian Monsoon Anticyclone (ASMA) and the Intertropical Convergence Zone (ITCZ) in general, leads to a quick transport of the emitted VOCs and their oxidation products into the UTLS. Due to the reoccurring nature of Indonesian pealtand fires, elevated phenol concentrations lead to an enhanced destruction of O_3 , potentially contributing to the variability of O_3 observed in satellite retrievals.

Regarding the context of this thesis, the study shows that biomass burning VOC

emissions lead to significant regional changes of oxidants in the lower troposphere. In combination with deep convection events, these local surface emissions have a global importance for lower stratospheric O_3 . With the increasing occurrence of biomass burning events, the representation of biomass burning VOC emissions and their chemistry within global models is of importance. The comparison of modelled hydrogen cyanide (HCN) columns with IASI satellite retrievals indicates that the Indonesian peatland fires and biomass burning in general are reasonably well represented within EMAC. Here, the correct representation of the dominant fire type is of special importance. Simulating the 2015 event using JAMOC in EMAC leads to a lower increase in OVOCs and O_3 in comparison to simulations without in-cloud OVOC oxidation. This demonstrates that global models ignoring this in-cloud process will overpredict the atmospheric influence of such an event.

Chapter 9

Conclusions and Outlook

A comprehensive assessment of the influence of OVOCs on the atmospheric composition and their representation in global models has been performed, focusing on OVOCs in the gas-phase, their relevance to aqueous-phase chemistry, and the importance of VOC emissions. This has been achieved by performing five individual studies, in which measurements in SAPHIR, quantum chemical and theoretical kinetic calculations, and literature findings have been implemented in box-models and the global atmospheric chemistry model EMAC.

With respect to gas-phase processes, it has been shown that isomerization reactions of isoprene peroxy radicals are an important loss under conditions characterised by low-NO_x concentrations and lead to higher OH concentrations than previously predicted for isoprene-rich regions. Consequently, the formation of OVOCs like methanol, glyoxal, and methylglyoxal is enhanced by about 30 % in these regions. It has been further demonstrated that the gas-phase oxidation of isocyanic acid is on a global scale negligible since it removes less than 1 % from the atmosphere and that heterogeneous losses (e.g. cloud scavenging) are the dominant sink. Once above warm clouds, isocyanic acid can be easily transported to the stratosphere similarly as HCN.

In order to address the importance of aqueous-phase OVOC oxidation on tropospheric oxidants like HO_x and O_3 , the Jülich Aqueous-phase Mechanism of Organic Chemistry (JAMOC) has been developed. JAMOC includes a complex OVOC oxidation scheme, which is suitable for global model applications and includes the uptake and oxidation of species containing up to ten and four carbon atoms, respectively. The uptake and in-cloud oxidation of OVOCs lowers the overall OVOC burden, resulting in a reduced OH and HO_2 formation, which is in line with earlier box-model studies. Within cloud droplets, most $HO_{2(aq)}$ is formed by the oxidation of OVOCs containing one carbon atom. Elevated $HO_{2(aq)}$ concentrations lead to an increased destruction of $O_{3(aq)}$, resulting in an enhanced O_3 scavenging. The comparison of model results to satellite retrievals revealed that EMAC's tendency to overpredict methanol, glyoxal, and O_3 has been reduced. A similar conclusion has been drawn while studying the extreme pollution from the Indonesian peatland fires in 2015. This demonstrates that global models that do not include explicit in-cloud OVOC oxidation are expected to underestimate clouds as O_3 sink.

The major atmospheric OVOC source is VOC degradation, whereas VOCs are

mainly directly emitted. In this thesis, it has been shown that biomass burning VOC emissions significantly influence regional, and to some degree global concentrations of VOCs, acids, and oxidants. Further, an increase of toxic conditions for humans and plants from these emissions has been demonstrated. The upward transport in the ASMA and the prevailing tropical convective systems leads to a quick transport of the emitted VOCs and their oxidation products into the UTLS. Here, phenoxy radicals react with O_3 , potentially contributing to the variability of O_3 observed in satellite retrievals. It has been shown that the uncertainties introduced by the biomass burning emission factors are higher for some OVOCs than uncertainties in gas-phase losses. Further, uncertainties are introduced by the incorrect attribution of the dominant fire type in some regions. Based on the comparison of simulation results with satellite retrievals, it is expected that the representation of biogenic VOC emissions needs further improvement.

Ultimately, this thesis significantly improves the understanding of the three aspects that define the representation of OVOCs in global models. For the first time, a complex in-cloud OVOC oxidation scheme has been applied in a global model, demonstrating that the representation of this process is of substantial importance for future applications. The further development and application of JAMOC offers a unique opportunity to study the influence of OVOC oxidation on the tropospheric composition beyond the investigations of this thesis. JAMOC has been implemented in a modular way that allows for future additional enhancements and expansions, which are desirable for further research.

The in-cloud HO_x budget by Rosanka et al. (2021b) (here Chapter 6) showed that the importance of clouds as OVOC and O₃ sinks strongly depends on the representation of in-cloud OH concentrations. Even though available in JAMOC, the influence of transition metal ions (Fenton's chemistry) is currently not used in EMAC, due to missing global iron (Fe) distributions and emissions. As pointed out by Deguillaume et al. (2004), transition metal ion chemistry has a significant impact on in-cloud H_xO_y ($H_xO_y = H_2O_2$, HO_2/O_2^- , and OH). For example, H_2O_2 oxidises Fe²⁺ leading to the formation of OH and Fe³⁺, which reduces to Fe²⁺ by reaction with H_2O_2 , forming HO₂:

$$\operatorname{Fe}^{2+} + \operatorname{H}_2\operatorname{O}_2 \rightarrow \operatorname{Fe}^{3+} + \operatorname{OH} + \operatorname{OH}^-$$
 (R 9.1)

$$\operatorname{Fe}^{3+} + \operatorname{H}_2\operatorname{O}_2 \rightarrow \operatorname{Fe}^{2+} + \operatorname{HO}_2 + \operatorname{H}^+$$
 (R 9.2)

$$2 \operatorname{H}_2\operatorname{O}_2 \rightarrow \operatorname{OH} + \operatorname{HO}_2 + \operatorname{H}^+ + \operatorname{OH}^-$$
 (R 9.3)

resulting in a major in-cloud HO_x source. In CLEPS, Fenton's chemistry contributes with about 63 % to the in-cloud OH concentration (Mouchel-Vallon et al., 2017), suggesting that HO_x is currently underestimated when using JAMOC in EMAC. Scanza et al. (2018) recently presented an approach to represent Fe concentrations in global models. Implementing this approach into EMAC would therefore make it feasible to study the importance of transition metal iron chemistry on in-cloud OVOC oxidation. The major source of atmospheric iron is mineral dust, leading to high iron concentrations close to deserts (e.g. Sahara, Lut, Thar, and Arabian desert, Wang et al., 2015, their Fig. 6). Thus, Fenton's chemistry will lead to elevated HO_x concentrations in regions in proximity to these deserts. Further, mineral dust will be transported over the tropical Atlantic to the Amazon basin also enhancing HO_x concentrations in this region. Here, Rosanka et al. (2021b) (here Chapter 6) predict the highest changes in OVOCs due to in-cloud oxidation. Overall, elevated HO_x concentrations will lead to a higher destruction of O₃, increasing the importance of clouds as O₃ sink. This also leads to an elevated production of OH via Reaction R 1.14 and R 1.15. The OH formation from Fenton's chemistry will lead to a reduced importance of OVOC photolysis as OH source, which in Rosanka et al. (2021b) (here Chapter 6) is the second most important. Further, the photolysis of H₂O₂ as OH source will become negligible.

One example for a future expansion of JAMOC is to include the oxidation of nitrophenols. Rosanka et al. (2021c) (here Chapter 7) clearly showed that the formation of nitrophenols from biomass burning VOC emissions is high. As they can explicitly be detected in rain droplets (Leuenberger et al., 1985; Schummer et al., 2009), they contribute to the in-cloud photo-oxidation (as proposed by Hems and Abbatt, 2018). However, currently JAMOC only includes the phase transfer of some nitrophenols. For future applications of JAMOC, this additional nitrophenol sink should be included. The main fragmentation products of nitrocatechol ($C_6H_5NO_4$) oxidation are glyoxylic acid, glycolic acid, oxalic acid, and HNCO. Hence, the consideration of nitrophenols in the oxidation mechanism will improve the representation of HNCO as discussed in Rosanka et al. (2020) (here Chapter 4).

The association of aqueous-phase oxidation with acid formation is not yet explored using JAMOC, but will be part of future research. Organic acids are mainly produced by the photo-oxidation of biogenic and anthropogenic VOCs. In JAMOC, many additional organic acid sources are introduced. During a cloud event, the efficient uptake and hydration of carbonyls lead to the formation of gem-diols, which quickly equilibrate with the gas-phase. The gas-phase oxidation of these gem-diols by OH leads to the formation of acids (i.e. pyruvic and oxalic acid). When the cloud evaporates, all aqueous-phase gem-diols outgas, leading to an additional enhancement of the gas-phase organic acid production. Moreover, oxalic acid has been newly introduced in EMAC by JAMOC. It is expected that during cloud events, oxalic acid is formed within cloud droplets and transferred into the gas-phase. The gas-phase oxidation of the glyoxalic acid gem-diol potentially leads to a continuous increase in oxalic acid during and after the cloud event. Thus, the enhanced in-cloud formation of organic acid and gem-diols is expected to alter atmospheric acid concentrations.

It is well known that organic acids can lower and buffer the pH of cloud droplets. In fact, their pKa, which describes the negative of the logarithm of the acid equilibrium constant K_a , is below the natural pH of about 5.6 determined by the current atmospheric levels of CO₂ (Pye et al., 2020). Thus, enhanced organic acid concentrations lower the cloud pH in areas characterised by high VOC emissions. When studying the impact of in-cloud OVOC oxidation on organic acids using JAMOC, this effect should be addressed, quantified, and validated by using observational datasets. However, the comparison of modelled cloud pH to observations is diffi-

cult. As pointed out by Pye et al. (2020), local cloud pH observations are scarce and global observations are non-existing. Accordingly, local observations are also limited in the Amazon Basin, the region in which the highest change in cloud pH is expected due to globally highest VOC emissions.

Additionally, the organic acids mentioned above are considered to influence the formation of cloud condensation nuclei and, therefore, affect cloud formation (Yu, 2000). This impact can be investigated within the MESSy modelling system by using JAMOC for aerosol kinetics in combination with a prognostic cloud droplet nucleation scheme (Pringle et al., 2010; Chang et al., 2017). A substantial impact is expected during haze events, which are characterised by high VOC emissions like the Indonesian peatland fires (see Rosanka et al., 2021c).

The coupling of JAMOC to an aerosol module will also allow to address the impact of aqueous-phase OVOC oxidation on SOA precursors. In addition to the potential SOA formation of formaldehde-, glyoxal-, and methylglyoxal-oligomers, the formation of heterooligomers will lead to a further enhancement of SOA precursors. Paulot et al. (2009) showed that the photo-oxidation of isoprene under low- NO_x conditions leads to the formation of epoxydiols. When these epoxydiols are taken up into aerosols, they undergo ring-opening reactions leading to the direct formation of SOA (Minerath and Elrod, 2009; Eddingsaas et al., 2010). The representation of these processes are thus desirable to be included in JAMOC in order to study the importance for SOA formation.

The assessment that has been performed in this thesis shows the impact of OVOCs on the atmospheric composition and the importance of explicitly representing OVOC processing in global models. In particular, the missing representation of detailed aqueous-phase OVOC chemistry is expected to be a significant factor why many global models overpredict oxidants and the GHG O_3 . In a nutshell, the development of JAMOC provides many opportunities to improve our understanding of the impact of aqueous-phase chemistry on oxidant concentrations and SOA.

Code and data availability

Within each of the five studies that form the core of this thesis, primary data have been created and analysed. These data consist of datasets created by global model simulations, quantum chemical calculations, data obtained from spaceborne measurements, and data, which have been obtained during experimental measurements. A detailed description of the code and the data availability for each study is listed in the respective 'Data availability', 'Code availability', or 'Code and data availability' sections.

The global ECHAM/MESSy Atmospheric Chemistry model (EMAC) was utilised to perform all global model simulations. EMAC includes MESSy, which is continuously developed and applied by a consortium of institutions. The usage of MESSy and access to the source code are licensed to all affiliated institutions, which are members of the MESSy Consortium. More information on the model can be found on the MESSy Consortium website (http://www.messy-interface.org, last access: 28 October 2020). The CAABA/MECCA model code is available as a community model published under the GNU General Public License (http://www.gnu.org/ copyleft/gpl.html, last access: 28 October 2020). The model code is publicly available in the code repository at https://gitlab.com/RolfSander/caaba-mecca (last access: 28 October 2020). The exact version of the CAABA/MECCA model (version 4.5.0) developed in Rosanka et al. (2021a) (here Chapter 5) is archived at Zenodo (https://doi.org/10.5281/zenodo.4707938; Sander, 2021). Please consult the CAABA/MECCA web page at http://www.mecca.messy-interface. org (last access: 28 October 2020) for further information and updates.

In general, all global model simulations have been performed at the Jülich Supercomputing Centre (JSC) using the two high-performance computing facilities Jülich Research on Exascale Cluster Architectures (JURECA, Jülich Supercomputing Centre, 2018) and the Jülich Wizard for European Leadership Science (JUWELS, Jülich Supercomputing Centre, 2019). These simulation results are all archived at the JSC and are available on request. The model output of all CAABA/MECCA simulations presented in Rosanka et al. (2021a) (here Chapter 5) is archived at Jülich DATA (https://doi.org/10.26165/JUELICH-DATA/SD9F6B; Rosanka et al., 2021d). The quantum chemical calculations have been performed using the JuKinet cluster located at the JSC, which is owned by the Institute of Energy and Climate Research, Troposphere (IEK-8) of the Forschungszentrum Jülich GmbH. The resulting data are included in the supplemental material of the respective studies (Appendix A and B). The IASI O₃ data processed with FORLI-O3 v0151001 can be downloaded from the Aeris portal at (http://iasi.aeris-data.fr/03/, last access: 28 October 2020). The IASI VOC columns retrieved with the ANNI framework are available upon request. The experimental data have been obtained from experiments performed in SAPHIR. These data are available on the EUROCHAMP data home page (https://data.eurochamp.org/, last access: 28 October 2020).

General acknowledgements

The work described in this thesis has received funding from the Initiative and Networking Fund of the Helmholtz Association through the project "Advanced Earth System Modelling Capacity (ESM)". The content of this work is the sole responsibility of the author and it does not represent the opinion of the Helmholtz Association, and the Helmholtz Association is not responsible for any use that might be made of the information contained.

The author gratefully acknowledges the computing time granted through JARA-HPC on the supercomputer Jülich Research on Exascale Cluster Architectures (JU-RECA, Jülich Supercomputing Centre, 2018) at Forschungszentrum Jülich.

The author gratefully acknowledges the Earth System Modelling Project (ESM) for funding this work by providing computing time on the ESM partition of the supercomputer Jülich Wizard for European Leadership Science (JUWELS, Jülich Supercomputing Centre, 2019) at the Jülich Supercomputing Centre (JSC).

Appendix A

Supporting Information: Novelli et al. (2020)

In the following, the supplemental material of Novelli et al. (2020) (here Chapter 3) is presented.

Supplement of Atmos. Chem. Phys., 20, 3333–3355, 2020 https://doi.org/10.5194/acp-20-3333-2020-supplement © Author(s) 2020. This work is distributed under the Creative Commons Attribution 4.0 License.



Supplement of

Importance of isomerization reactions for OH radical regeneration from the photo-oxidation of isoprene investigated in the atmospheric simulation chamber SAPHIR

Anna Novelli et al.

Correspondence to: Anna Novelli (a.novelli@fz-juelich.de)

- acp-20-3333-2020-supplement-title-page.pdf
- acp-2019-794_SI.pdf
- acp-2019-794_Theoretical_data.txt

The copyright of individual parts of the supplement might differ from the CC BY 4.0 License.

Importance of isomerization reactions for the OH radical regeneration from the photo-oxidation of isoprene investigated in the atmospheric simulation chamber SAPHIR

Anna Novelli¹, Luc Vereecken¹, Birger Bohn¹, Hans-Peter Dorn¹, Georgios I. Gkatzelis^{1,2,3}, Andreas Hofzumahaus¹, Frank Holland¹, David Reimer¹, Franz Rohrer¹, Simon Rosanka¹, Domenico Taraborrelli¹, Ralf Tillmann¹, Robert Wegener¹, Zhujun Yu^{1,2}, Astrid Kiendler-Scharr¹, Andreas Wahner¹ and Hendrik Fuchs¹

¹Forschungszentrum Jülich, Institute for Energy and Climate Research: Troposphere (IEK-8), 52425 Jülich, Germany

²now at: NOAA Earth Systems Research Laboratory, Boulder, Colorado 80305, United States

³now at: Cooperative Institute for Research in Environmental Sciences, Boulder, Colorado 80309, United States ⁴now at: Institute of Mass Spectrometry and Atmospheric Environment, Jinan University, Guangzhou 510632, China

Correspondence to: Anna Novelli (a.novelli@fz-juelich.de)

Supporting information

Table of content

A.	Theoretical work	.2
	1. Isoprene di-HPCARP-RO ₂ -I	.2
	1.1 Methodology	.2
	1.2 Reaction mechanism for di-HPCARP peroxy radicals	.4
	1.3 Comparison to literature theoretical data	.6
	2. Outlook for multi-conformer methodologies	.8
	3. Chemistry of enol-peroxy radicals	.9
B.	Kinetics models	.11
	1. M0	11
	2. M1	11
	3. M2	12
	4. M3	13
C.	Modelled OH regeneration efficiency (RE)	13
D.	Global model	14
E.	Additional tables and figures	16

A Theoretical work

A.1 Isoprene di-HPCARP-RO₂-I

A 1.1 Methodology

The reactants, transition states and products in the studied mechanistic branches of the isoprene chemistry were characterized at the M06-2X and CCSD(T) levels of theory. A brute force search of the conformer space for each of these structures was performed at the M06-2X/cc-pVDZ level of theory,(Dunning, 1989; Zhao and Truhlar, 2008; Alecu et al., 2010; Bao et al., 2017) starting from a systematic series of starting geometries generated by orienting the internal rotors along a set of dihedral angles reasonable for the type of rotor, and optimizing the geometry. While there is no guarantee that this approach yields all stable conformers, it should provide a near-complete description of the rotameric space. For the case at hand, ~24000 distinguishable structures were located from ~60000 starting geometries. The most relevant conformers (~850 structures across all reactions examined) were then fully re-optimized at the M06-2X/aug-cc-pVTZ level of theory.(Dunning, 1989) The number of conformers re-optimized at this higher level of theory differs per structure (see Table S1), but enough were included to cover over ~80% of the thermal population at 300K. Intrinsic reaction coordinate (IRC) calculations were performed on the lowest transition states (TS) to verify the nature to the transition state; the end points of these trajectories were further optimized and the energies used for determining an Eckart energy barrier shape. Finally, single energy point calculations at the CCSD(T)/aug-cc-pVTZ level of theory (Purvis and Bartlett, 1982) were performed on the energetically lowest-lying geometries of each structure, to further refine the energy barrier estimates.

The rate coefficients are calculated using multi-conformer canonical transition state theory (MC-CTST), where each structure is described as the ensemble of each of its conformers in a rigid rotor, harmonic oscillator approximation (Vereecken and Peeters, 2003).

$$k(T) = \frac{kT}{h} \frac{\kappa \cdot Q^{\neq}(T)}{Q_{reactant}(T)} exp\left(\frac{-E_b}{kT}\right)$$
(eq. S1)

The barrier height E_b is the ZPE-corrected energy difference between the lowest conformers of transition state and reactant. The partition functions for each critical point is obtained from a Boltzmann-weighted sum of the partition functions $Q_i(T)$ of the n_{conf} conformers constituting that critical point, with $E_i = 0$ for the lowest-energy conformer:

$$Q(T) = \sum_{i=1}^{n_{conf}} Q_i(T) \cdot exp\left(\frac{-E_i}{kT}\right)$$
(eq. S2)

This relies on a (near-)Boltzmann equilibrium population across all conformers, e.g. by internal rotation being significantly faster than chemical transformation reactions, a condition easily fulfilled for the reaction examined, given the much higher energy barriers for chemical reaction. To improve the prediction of k(T) and its temperature dependence, the partition functions $Q(T)^{all}$ are estimated for the M06-2X/aug-cc-pVTZ level of theory by combining the high level M06-2X/aug-cc-pVTZ result, available for the dominant conformers, with the low-level M06-2X/cc-pVDZ rovibrational characteristics, available for all conformers, as follows:

$$Q(T)_{high}^{all} = Q(T)_{high}^{selected} \times \frac{Q(T)_{low}^{all}}{Q(T)_{low}^{selected}}$$
(eq. S3)

i.e. the full partition function at the M06-2X/aug-cc-pVTZ level of theory is estimated by scaling the partition function for the dominant conformers to the total population, using the M06-2X/cc-pVDZ information of the minor conformers scaled to higher-level M06-2X/aug-cc-pVTZ. This procedure mitigates most of the impact of omitting the higher-energy conformers at the more costly levels of theory, and provides an approach that can be systematically improved to the limit of full characterization at the higher level of theory. Alternative additive schemes for merging of the high- and low levels of theory, e.g. the following:

$$Q(T)^{all} = Q(T)^{selected}_{hiah} + Q(T)^{all}_{low} - Q(T)^{selected}_{low}$$
(eq. S4)

were not retained, as such additive schemes do not scale the low-level conformer partition functions to the high-level properties, and thus converge somewhat slower to the limit where all conformers are treated at the high level of theory. Tunneling, κ , is accounted for by asymmetric Eckart tunneling, where the conformer-specific reactant and product energies, and imaginary wavenumber, of the lowest-lying TS conformer are used in the calculation. As the modeling study shows that the chemistry is not overly sensitive to the exact rate coefficient, we saved some computational cost at this time by not implementing conformer-specific tunneling κ_i in Q[‡](T) (e.g. Ocana et al., 2019(Ocaña et al., 2019)) but applying the same tunneling correction κ to all conformers. Conformer-specific tunneling will be implemented later when merging the current data into a structure-activity relationship (SAR).

As shown below, the rates of fast H-scrambling exceed the rates of product formation by 3 to 4 orders of magnitude, instating a fast equilibrium between **di-HPCARP-RO₂-Ia**, **-Ib**, and **-Ic**. In the absence of other loss processes that approach the rate of H-scrambling (as would be the case in e.g. high concentrations of NO, HO₂ or RO₂ radicals), one can then calculate a bulk rate coefficient for aldehyde H-migration, forming the tri-hydroperoxy-acyl radical. Within the MC-TST paradigm, this involves calculating the partition functions in eq. S1 across all **di-HPCARP-RO₂-I** and all aldehyde-H-shift TS conformers, as follows:

$$Q_{reactant}(T) = \sum_{j=a,b,c} \sum_{i=1}^{n_{confj}} Q_{di-HPCARP-RO2-Ij,i}(T) \cdot exp\left(\frac{-E_{di-HPCARP-RO2-Ij,i}}{kT}\right) \quad (eq. S5)$$
$$Q^{\neq}(T) = \sum_{j=1,4;1,5;1,6} \sum_{i=1}^{n_{confj}} Q_{j-aldehyde-H-shift,i}^{\neq}(T) \cdot exp\left(\frac{-E_{TSj,i}}{kT}\right) \quad (eq. S6)$$

where $E_{diHPCARP_lj,i}$ is the energy of the *i*-th conformer of **di-HPCARP-RO₂-lj** (*j*=a,b,c) relative to the lowest **di-HPCARP-RO₂-I** conformer, and $E_{TSj,i}$ the energy of the *i*-th conformer of the 1,4-, 1,5-, and 1,6-aldehyde-H-shift relative to the lowest aldehyde-H-shift TS conformer, while $Q_{di-HPCARP-RO2-l,j,i}(T)$ and $Q_{j-aldehyde-H-shift,i}^{*}$ are the conformer-specific partition functions; n_{confj} signifies the number of conformers for structure *j*. The overall barrier E_b in eq. S1 is then the (ZPE-corrected) energy difference between the lowest **diHPCARP-RO₂-I** conformer and the lowest aldehyde-H-shift TS conformer (in this case, the lowest-energy **diHPCARP-RO₂-Ic** and 1,6-aldehyde-H-shift conformers). The rate coefficients calculated thus are included in Table 3. Note that H-scrambling does not alter the stereo-specificity, i.e. eq. S5 and S6 must be calculated for each stereo-specific pool of reactants/TS. In the current case, the difference in reaction rate between the two isomeric pools is not overly large, and a generalized expression can be obtained by averaging the two stereo-specific rate coefficients (see Table S1).

A 1.2 Reaction mechanism for di-HPCARP peroxy radicals

Table S1 shows a summary of the quantum chemical analysis of the **di-HPCARP-RO₂-I** system. These molecules have 2 chiral carbon atoms, where (2R,3R) and (2S,3S) enantiomers have identical rovibrational data, with a second distinct set of data for the (2R,3S) and (2S,3R) enantiomers. For some reactions the energetic differences are slight, but barrier height differences of several kcal mol⁻¹ exist for H-migration reactions spanning across both chiral atoms, owing to the impact on ring strain and substituent interaction in the cyclic TS.

Formation of acyl radicals by migration of the aldehyde H-atom is an accessible channel for all **di-HPCARP-RO₂-I** isomers; the barrier height depends strongly on the TS cycle size, and changes from over 20 kcal mol⁻¹ for a 1,4-aldehyde-H-migration, to as low as 16.3 kcal mol⁻¹ for a 1,6-aldehyde-H-migration. The energetically most favorable H-migrations, however, are those involving migration of H-atoms of the hydroperoxide groups to the peroxy radical site, which allows rapid scrambling of the H-atoms, thus allowing access to reaction channels inaccessible from **di-HPCARP-RO₂-Ia** formed initially from **Z-\delta-RO₂-I** (see main paper). The reactions of the **di-HPCARP-RO₂-II** isomers can be expected to be similar, i.e. fast hydroperoxide H-scrambling with energy barriers several kcal mol⁻¹ below the aldehyde-H-migration pathways. Our results are analogous to those of Møller et al. (2019) (see also below).

HO₂ elimination is found to have too high barriers to compete (see Table S1 and 2), and is not studied in great detail. HO₂ elimination with a –CH₃ H-atom is omitted as this is expected to be even less favorable than those with aldehyde- or α -OOH H-atoms owing to the stronger C–H bond. 1,4- and 1,5-migration of the H-atoms from an -OOH-substituted carbon in **di-HPCARP-RO₂-I** is found to be less favorable than shifting the aldehyde-H-atom; while the energy barrier for the α -OOH 1,5-H-shift is only slightly higher than for the 1,4-aldehyde-H-migration, the additional entropic disadvantage of losing an additional degree of internal rotation in the TS lowers the rate coefficient significantly (see Table S1). While HO₂ elimination and α -OOH H-migrations were only examined for **di-HPCARP-RO₂-Ia**, the H-scrambled forms -**Ib** and -**Ic** are not expected to present more favorable channels for these reaction classes, as no pathways exist with more weakly bonded H-atoms, nor allowing for a TS with a lower ring strain. Likewise, it is improbable that **di-HPCARP-RO₂-II** isomers, which differ only by the position of the -CH₃ group, show channels that are competitive against the aldehyde- and hydroperoxide-H-migrations discussed above.

Reaction	E _{rel}	# Conformers ^a	Pop. fraction ^b 0.91
(2R,3R)-2-Me-3,4-diOOH-butanal-2-peroxyl (A)	0.0	64 / 1470	
1,4-aldehyde-H-migration	21.4	24 / 251	0.88
1,4-α-OOH-H-migration	28.6	6 / 125	0.98
1,5-α-OOH-H-migration	22.6	22 / 212	0.96
1,6-OOH-H-migration to B	19.3	6 / 100	0.88
1,7-OOH-H-migration to C	12.3	14/35	0.99
Aldehyde-HO ₂ -elimination	29.4 ^c	d	
α -OOH-HO ₂ -elimination	31.9 ^c	d	
(2R,3R)-2-Me-2,4-diOOH-butanal-3-peroxyl (B)	0.6	47 / 1290	0.83
1,5-aldehyde-H-migration	18.5	18 / 146	0.95
1,6-OOH-H-migration to C	18.9	33 / 95	0.99
(2R,3R)-2-Me-2,3-diOOH-butanal-4-peroxyl (C)	-1.2	39 / 1234	0.96
1,6-aldehyde-H-migration	17.6	27 / 157	0.97
(2R,3R)-2-Me-2,3,4-diOOH-1-oxo-1-butyl (D)	3.4	82 / 2719	0.79
CO elimination	11.1	104 / 2335	0.83
(2R,3S)-2-Me-3,4-diOOH-butanal-2-peroxyl (A')	0.0	26 / 1362	0.87
1,4-aldehyde-H-migration	20.6	25 / 253	0.96
1,4-α-OOH-H-migration	27.2	4 / 128	0.99
1,5-α-OOH-H-migration	23.0	27 / 215	0.98
1,6-OOH-H-migration to B'	16.4	9 / 74	0.99
1,7-OOH-H-migration to C'	14.2	14 / 60	0.99
Aldehyde-HO ₂ -elimination	29.3°	d	
α -OOH-HO ₂ -elimination	31.3 ^c	d	
(2R,3S)-2-Me-2,4-diOOH-butanal-3-peroxyl (B ')	-1.5	40 / 1280	0.91
1,5-aldehyde-H-migration	19.4	24 / 157	0.93
1,6-OOH-H-migration to C'	18.9	17/99	0.96
(2R,3S)-2-Me-2,3-diOOH-butanal-4-peroxyl (C')	-1.3	46 / 1172	0.94
1,6-aldehyde-H-migration	16.3	25 / 146	0.98
(2R,3S)-2-Me-2,3,4-diOOH-1-oxo-1-butyl (D ')	3.1	65 / 2904	0.83
CO elimination	10.8	68 / 2495	0.78
2,2,2-triMe-acetyl	0.00		
CO elimination	9.66		
O_2 addition	0.47		
2,2,2-triMe-acetylperoxy	-32.80		
2,2-diMe-2-OOH-acetyl	0.00		
CO elimination	7.83		
O_2 addition	0.63		
2,2-diMe-2-OOH-acetylperoxy	-31.31		

Table S1: Relative energies (kcal mol⁻¹) of the reactants and transition states for the stereo-specific chemistry of di-HPCARP-RO₂-I (2-Me-3,4-diOOH-butanal-2-peroxyl), at the CCSD(T)/aug-cc-pVTZ//M06-2X/aug-cc-pVTZ level of theory. Also indicated are the number of distinguishable conformers characterized at the different levels of theory, and the fraction of the population covered by the data at the highest level of theory.

^a Number of distinguishable conformers found, with the last number indicating all conformers characterized at the M06-2X/cc-pVDZ level of theory, and the number before the dividus the number of conformers re-optimized at the M06-2X/aug-cc-pVTZ level of theory. ^b Fraction of the population at 300K that is based on M06-2X/aug-cc-pVTZ rovibrational data. The remainder of the population is described by scaling the partition function at the M06-2X/cc-pVDZ level towards the aug-cc-pVTZ data (see methodology section). ^c Energy barrier at the M06-2X/aug-cc-pVTZ level of theory. ^d The conformational space is not examined in as much detail as the other structures; statistics are omitted.

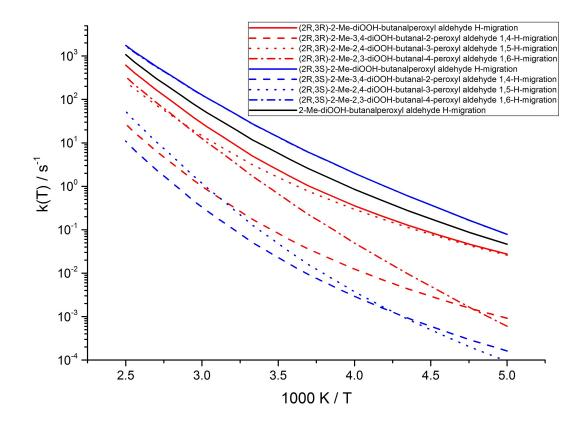


Figure S1: Temperature-dependent rate coefficients for the aldehyde H-shift in di-HPCARP-RO₂-I.

A 1.3 Comparison to literature theoretical data

There are two recent theoretical kinetic studies available examining the di-HPCARP-RO₂-I chemical system. A detailed comparison of the methodological differences is technical, and outside the scope of the current paper. To assess the uncertainties of the predictions, however, it is useful to give a short comparison of the results. We limit ourselves here to a discussion of the (R,R)-conformers, though the comparison can be generalized.

The first study by Wang et al. (2018) identified 9 conformers for di-HPCARP-RO₂-Ia, and 9 conformers for the transition state for 1,4-aldehyde-H-migration, from an examination of a subset of the conformational space with a selection of conformers based on semi-empirical methods. Despite the limited set of conformers, the rate coefficient at 298K, 0.86 s^{-1} , is only a factor 1.3 below our predicted rate of 1.15 s⁻¹ based on all conformers. It is unclear whether this accuracy is due to fortuitous cancellation of error, or from judicious selection of the two (out of 8) degrees of freedom for internal rotation considered; note that the authors state that all 9 di-HPCARP-RO₂-Ia conformers, as our set of 9 energetically lowest conformers includes structures where the aldehyde H-atom and the radical oxygen

are not pointing towards each other. We optimized some of the provided conformers at the M06-2X/ccpVDZ level of theory, finding them to be up to 8.7 kcal mol⁻¹ above our most stable conformer, indicating that at least some of the 9 conformers have a negligible contribution to the thermal population. For the 1,5- α -OOH-H-migration, this study finds a rate coefficient 9.2×10⁻¹ s⁻¹, over an order of magnitude higher than our value of 5×10⁻³ s⁻¹, mostly due to their reported barrier height being several kcal mol⁻¹ below our value; these results are again likely distorted due to the strongly reduced conformer space missing lowenergy conformers. Wang et al. (2018) do not examine any of the other aldehyde H-migration pathways to allow further comparison. The barrier for CO elimination after aldehyde H-migration, 8.5 kcal mol⁻¹, somewhat higher than our value which, combined with the limited set of conformers considered, results in a slower dissociation rate of 6.6×10^6 s⁻¹ compared to our value of 2×10^8 s⁻¹. For such low values of CO elimination barrier heights, O₂ addition forming acylperoxy radicals would become competitive.

The methodology used by Møller et al. (2019) is more directly comparable to our methodology, and includes an extensive search of the conformer space, while the ROCCSD(T)-F12a/cc-pVDZ-F12//@B97X-D/aug-cc-pVTZ level of theory used for the rovibrational and energetic parameters in the multi-conformer kinetics is of a comparable class of methods as the methodology used in our work. In most cases, we find strongly comparable barrier heights, with differences of a few tenths of a kcal mol⁻¹ only, as expected from the levels of theory applied. Despite these resemblances, the predicted rate coefficients still differ by over an order of magnitude at room temperature. We surmise that these differences are caused by the low-level methodology used to discover and screen the conformers as outlined in Møller et al. (2016), which returns only a subset of the conformers. For example, Møller et al. (2019) report finding over 600 conformers for R,R-di-HPCARP-RO₂-Ia, whereas we have characterized almost 1500 conformers for this compound, over twice as many. Their semi-empirical screening might hope to find predominantly the most important, lowest-energy conformers, where the ~800 missed conformers would then be almost exclusively unstable, high-energy conformers with negligible contribution to the population. However, Møller et al. (2019) found 11 conformers below a 2 kcal mol⁻¹ cutoff, whereas we found 27 conformers below 2 kcal mol⁻¹ (M06-2X/aug-cc-pVTZ level of theory), indicating that low-energy conformers are missed in about equal proportion as for the total conformer pool. The 11 lowest conformers in our subset of 27 contribute less than 50 % of the thermal population at 300K, thus not describing the population all that well; it is unclear if the 11 conformers of Møller et al. (2019) actually correspond to our lowest 11. Furthermore, while the use of an energetic cut-off (typically 2 kcal mol⁻¹ for work based on Møller et al. (2016)) is likely a reasonable choice for aliphatic compounds, it is less appropriate for work with oxygenated compounds. In particular, H-bonded conformers are energetically more favorable, but tend to be more rigid, while higher-energy conformers with less or no hydrogen bonds are more loose, i.e. more entropically favorable. Thus, as can be seen in the population analysis (shown in the supporting information), conformers with energies above 2 kcal mol⁻¹ are still contributing strongly to the population. In our analysis, enough conformers are included in our high-level calculations to ascertain the bulk of the population, ≥80%, is covered, and all remaining conformers are still included in the kinetic analysis using the data at the lower level of theory. Another drawback of using an energetic cut-off in the population analysis is that, with hundreds to thousands of conformers, the high number of conformers can overcome a Boltzmann weight disadvantage of one or two orders of magnitude and still provide a non-negligible contribution to the population compared to the dozen lowest-energy conformers. The impact of this can't be assessed properly without a more complete population analysis; for the case at hand, we find that at 300K over 30% of the R,R-di-HPCARP-RO₂-Ia population is contributed by conformers over the 2 kcal mol⁻¹ energy cut-off (over 50% when referenced to the 11 lowest conformers). Having most of the conformer population represented in the kinetic analysis is especially important when the temperature-dependence is examined, e.g. the contribution of the 11 lowest conformers decreases to less than 35% of the population at 400K (though obviously Møller et al. (2019) would have used a higher energy cut-off value at this temperature). As described by Møller et al. (2019), using semi-empirical methods for screening of conformers is significantly more problematic for transition states than for reactants, spreading the conformer energy range (typically 10 to 20 kcal mol⁻¹ for the multi-oxygenated compounds studied here) to over more than 1000 kcal mol⁻¹. It seems unlikely that the recovered fraction of the conformers, or fraction of the population, is always sufficiently similar for minima and TS to provide reliable cancellation of error, incurring a larger uncertainty on the rate coefficient predictions and their temperature dependence. In the following section, we shortly discuss technical aspects for further improvements in MC-TST methodologies building on the benefits of both our and Møller et al. approach.

A.2 Outlook for multi-conformer methodologies

Based on the comparison between our theoretical results and that of other authors, we find that using semi-empirical methods for screening the conformers relies more on cancellation of error than has been assumed so far, at least for more complex molecules such as studied here. To our knowledge, this is the first exploratory comparison for a complex reaction system between the Møller et al. (2016) methodology based on semi-empirical screening with a kinetic analysis of a subset of the conformers on the one hand, and the all-conformer MC-TST (Vereecken and Peeters, 2003) based on DFT screening as typically performed by our research group. Hence, it is too early to properly assess the relative performance of the two MC-TST approaches. An ineffective screening method can lead to larger a priori uncertainties of the kinetic predictions, probably exceeding an order of magnitude when using semi-empirical methods, though the statistical nature of the sampling prevents systematic under- or over-prediction across many reactions. It is important to stress that the search of the conformer space remains a heuristic process in practice, and all practical screening methods are likely to miss some conformer in complex cases, as well as return structures that are non-existing at higher levels of theory. Furthermore, due to the large number of structures involved, it becomes more likely that e.g. erroneous structures are not removed from the populations, or that other flaws are missed by the scientist, despite extensive use of software in generating, handling, and testing all structures. Our more rigorous screening is thus also likely both a subset and superset of the true conformer pool. The larger number of conformers found, and the inclusion of all conformers in the kinetic analysis, dampens the impact to a larger extend than in the methodology of Møller et al. (2016), but this increased robustness comes at a considerable additional computational cost. Note that applying higher levels of theory afterwards on the subset of conformers obtained can't rectify shortcomings in the conformer screening.

For the reactions classes studied here, i.e. H-migration in RO_2 intermediates leading to polyfunctionalized species and HOMs, there is significant interest in the chemistry of larger terpenoids. The increased computational cost of characterizing these molecules could become overwhelming, so developing efficient and accurate screening methods are critical. Despite the challenges encountered when using semi-empirical methods, the computationally more affordable methodology implemented by Møller et al. (2016) has then many uses; in particular, it remains a cost-effective method for identifying which reactions might be important or can be neglected (e.g. the α -OOH H-shift reactions or HO₂ eliminations given in Table S1), providing an order-of-magnitude estimate of the rate coefficient, and of its temperature dependence over small temperature ranges. Future work should try to identify screening methods that are computationally less costly than used in our work, yet are more reliable than semiempirical methods in returning most conformers, or returning all low-energy conformers. A detailed numerical comparison between this work and the data in Møller et al. (2019) is outside the scope of this paper, but would be an excellent starting point in the search for reliable yet affordable screening methods. This method development would need to include quantum chemical methods such as semi-empirical, molecular mechanics, DFT, and wavefunction-based methodologies, include sampling methods such as explicit iteration over all variables, nearest-neighbor search, random walks, or Monte-Carlo sampling, and include ensemble methods, asymptotic convergence, and other quality metrics to assess the completeness of the sampling. Superimposed on this sampling problem, the traditional improvements on the prediction of energetic and rovibrational characteristics of the molecules and on the theoretical kinetic analysis, remain an important factor facing its own challenges when dealing with exceedingly large sets of conformers.

A.3 Chemistry of enol-peroxy radicals

Earlier studies have shown that unsaturated peroxy radicals can have fast ring closure reactions (Vereecken and Peeters, 2004), and this reaction class has been invoked in atmospheric models such as the OH-initiated β -pinene oxidation to explain experimentally observed nopinone and acetone yields (Kaminski et al., 2017). Similarly, H-migrations accelerated by double bonds have been proposed (Peeters et al., 2014). In contrast, the enol peroxy radicals, formed in the isoprene mechanism from Z,E'-HOO-hydroxy-allyl radicals by O₂ addition (see figure S2), are thought by Müller et al. (2019) to have no viable reaction channels competing with redissociation to an alkyl radical + O₂, implying that H-migration and ring closure reactions are negligibly slow. In this section, we perform some exploratory calculations on template enol-peroxy radicals to examine at the impact of unsaturated bonds and of –OH substitution on these two reaction classes.

Figure S2 shows the barrier heights and rate coefficients obtained for 6-membered ring closure reactions in enols. In our earlier work we only examined isoprene-derived unsaturated peroxy radicals where the -OH substituent was not attached to the double-bonded carbons, finding ring closure rates of the order of 0.3 s^{-1} at 303 K (Vereecken and Peeters, 2004). In this work, we find that the formation of α -OH cyclic peroxides significantly lowers the barriers compared to aliphatic peroxide radicals with only a spectator – OH substituent, thus increasing the reaction rates significantly (to $\sim 10 \text{ s}^{-1}$). We also observe strong stereospecificity in the calculated rates, with the Z-enols reaction being slower than E-enols. The underlying reason is the H-bond in the Z-enol reactant, which needs to break when performing the ring closure, and thus leading to a higher effective reaction barrier. Still, the rate coefficient difference between Z- and Eenols is not as large as would be expected from the difference in barrier height, as the dominant H-bonded Z-enol conformer is also much more rigid then the E-enols, leading to a lower state density for the Z-enol reactant and hence a more favorable entropic factor in the rate coefficient calculations. Figure S2 also shows the impact of a methyl group on the double bond, where we find that formation of a tertiary product radical further lowers the ring closure barrier height by 2 kcal mol⁻¹, again enhancing the reaction rate. This result is expected, confirming a traditional Evans-Polanyi correlation. Combined, we find that ring closure is accelerated by several orders of magnitude compared to the ring closure rates found in our earlier work, with ring closure rate coefficients as high as 10^3 s⁻¹.

Similar enhancement was found for H-migration reactions (see figure S2), where formation of an hydroxy-allyl-resonance stabilized radical product leads to H-migration reactions several orders of magnitude faster ($k \sim 6 \times 10^{-2} \text{ s}^{-1}$) than traditional, aliphatic methyl-H-abstractions which have rather slow reaction rates ($k \sim 10^{-4} \text{ s}^{-1}$) as predicted by theory and observed by experiment (Nozière and Vereecker; Sharma et al., 2010; Miyoshi, 2011; Otkjær et al., 2018). In this particular case, the H-migration rate coefficients are too low to compete against the ring closure reaction. However, the enhancement of the H-migration rates could be important for formation of oxygenates and highly oxygenated molecules (HOMs) from other compounds, where experimental evidence on HOM formation shows very high oxygen to carbon ratios, which can only be explained if all carbons in the reactant molecule are activated for oxidation. Allyl-resonance stabilization of the product radical, possibly aided by stabilizing substituents on the second radical site, could thus prove an important mechanism to enable oxygenation of otherwise mostly unreactive methyl groups in terpenoids and other atmospherically relevant compounds.

At this time, it is unclear whether the current results are directly applicable to the isoprene-derived intermediates discussed elsewhere in this work. The enol-peroxy radicals of interest there have additional oxygenated substituents, which may either enhance or reduce the reaction rate, or affect alternative loss processes such as loss of O_2 . Future work will examine reactions of a wider range of enol-peroxy radicals to investigate these effects.

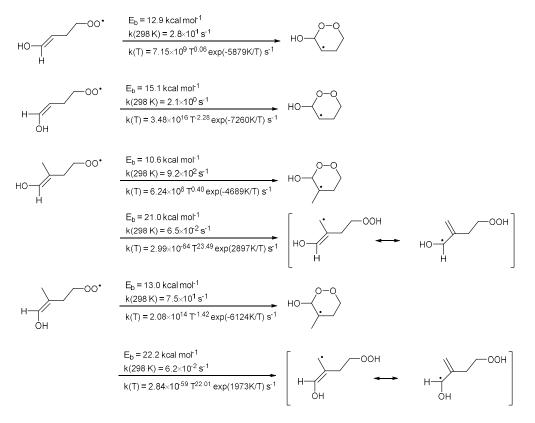


Figure S2: Barrier heights, room-temperature rate coefficients and temperature-dependent rate coefficients for ring closure and H-migration reactions in enol-peroxy radicals.

B. Kinetic models

B.1 M0 model

The M0 model is the same as the MCMv3.3.1 model but with H-shift isomerization reactions removed. To keep the number of changes as limited as possible, the removal of the isomerization reaction was implemented by removing the OH-isoprene adducts CISOPA, CISOPC, TISOPA, TISOPC that were introduced in the 2015 update to the MCM chemistry (Jenkin et al., 2015), and their equilibrium reactions. The reactions with formation of either CISOPCO2 or CISOPAO2 were likewise removed, as was the 1,5-H shift reaction as a loss path for ISOPBO2, ISOPDO2 and C524O2. To account for the resulting removal of two of the RO_2 isomers formed after reaction of isoprene with OH radicals, the yields for the remaining RO_2 radicals were scaled, accommodating the attack of the OH radicals on the isoprene carbons C2 and C3 introduced in MCMv3.3.1 (Jenkin et al., 2015). Table S2 lists all reactions affected.

Table S2 Reactions removed (in red), or modified (black) within the M0 model, compared to th MCMv3.3.1. The names of the compounds are as in the MCMv3.3.1.

Model	Reaction	Partial rate coefficient (cm ³ s ⁻¹)
M0	OH + C5H8> CISOPA	[removed]
	OH + C5H8> CISOPC	[removed]
	OH + C5H8> TISOPA	[removed]
	OH + C5H8> TISOPC	[removed]
	ISOPAO2> TISOPA	[removed]
	ISOPBO2> CISOPA	[removed]
	ISOPBO2> TISOPA	[removed]
	ISOPCO2> TISOPC	[removed]
	ISOPDO2> CISOPC	[removed]
	ISOPDO2> TISOPC	[removed]
	OH + C5H8> ISOPAO2	$2.7 \times 10^{-11} \times \exp(390/T) \times 0.14$
	OH + C5H8> ISOPBO2	$2.7 \times 10^{-11} \times \exp(390/T) \times 0.41$
	OH + C5H8> ISOPCO2	$2.7 \times 10^{-11} \times \exp(390/T) \times 0.09$
	OH + C5H8> ISOPDO2	$2.7 \times 10^{-11} \times \exp(390/T) \times 0.28$
	ISOPBO2> MVK + HCHO + OH	[removed]
	ISOPDO2> MACR + HCHO + OH	[removed]
	C524O2> HMACR + HCHO + OH	[removed]

B.2 M1 model

The M1 model is based on the MCMv3.3.1 model but contains:

- 1- The equilibrium reactions between OH-isoprene adducts and isoprene-RO₂ conformers as implemented in the Caltech mechanism (Wennberg et al., 2018).
- 2- A faster 1,6-H shift for the Z-δ-RO₂ combined with a higher yield of formation for di-HPCARP-RO₂ (0.6), as suggested by experimental and theoretical results (Peeters et al., 2014; Teng et al., 2017) and as described in the Caltech mechanism (Wennberg et al., 2018).
- 3- The rate coefficients for the aldehyde-H shift of di-HPCARP-RO₂ and product distribution as calculated from theory within this study.

Table S3 lists all reactions affected.

Model	Reaction	Partial rate coefficients (cm ³ s ⁻¹ or s ⁻¹)
M1	TISOPA>ISOPAO2	0.4×10^{-12}
	TISOPA> ISOPBO2	0.8×10^{-12}
	CISOPA>ISOPBO2	0.8×10^{-12}
	CISOPA>CISOPAO2	0.1×10^{-12}
	CISOPC>CISOPCO2	0.2×10^{-12}
	CISOPC>ISOPDO2	0.7×10^{-12}
	TISOPC>ISOPDO2	0.7×10^{-12}
	TISOPC>ISOPCO2	0.5×10^{-12}
	ISOPAO2>TISOPA	1.8×10 ¹⁴ ×exp(-8930/T)
	ISOPBO2>TISOPA	2.2×10 ¹⁵ ×exp(-10355/T)
	ISOPBO2>CISOPA	2.2×10 ¹⁵ ×exp(-10865/T)
	CISOPAO2>CISOPA	1.8×10 ¹⁴ ×exp(-8830/T)
	CISOPCO2>CISOPC	$1.7 \times 10^{14} \times \exp(-9054/T)$
	ISOPDO2>CISOPC	$2.5 \times 10^{15} \times \exp(-10890/T)$
	ISOPDO2>TISOPC	2.5×10 ¹⁵ ×exp(-11112/T)
	ISOPCO2>TISOPC	$2.1 \times 10^{14} \times \exp(-9400/T)$
	CISOPAO2>C5HPALD1+HO2	$5.0 \times 10^{15} \times \exp(-12200/T) \times \exp(1 \times 10^{8}/T^{3}) \times 0.4$
	CISOPAO2>C536O2	$5.0 \times 10^{15} \times \exp(-12200/T) \times \exp(1 \times 10^{8}/T^{3}) \times 0.6$
	CISOPCO2>C5HPALD2+HO2	$2.2 \times 10^9 \times \exp(-7160/T) \times \exp(1 \times 10^8/T^3) \times 0.4$
	CISOPCO2>C537O2	$2.2 \times 10^9 \times exp(-7160/T) \times exp(1 \times 10^8/T^3) \times 0.6$
	C536O2>DHPMEK+CO+OH	$6.5 \times 10^{-53} \times T^{20.52} \times \exp(1669/T)$
	C537O2>DHPMPAL+CO+OH	$6.5 \times 10^{-53} \times T^{20.52} \times exp(1669/T)$

Table S3 Reactions modified within the M1 model, compared to th MCMv3.3.1. The names of the compounds are as in the MCMv3.3.1.

B.3 M2 model

The M2 model is based on the MCMv3.3.1 model but contains:

- 1- A faster 1,6-H shift for the Z-δ-RO₂ combined with a higher yield of formation for di-HPCARP-RO₂ (0.6), as suggested by experimental and theoretical results (Peeters et al., 2014; Teng et al., 2017) and as described in the Caltech mechanism (Wennberg et al., 2018).
- 2- The rate coefficients for the aldehyde-H shift of di-HPCARP-RO₂ and product distribution as calculated from theory within this study.

Table S4 lists all reactions affected.

Table S4 Reactions modified within the M2 model, compared to th MCMv3.3.1. The names of the compounds are as in the MCMv3.3.1.

Model	Reaction	Partial rate coefficients (s ⁻¹)
M2	CISOPAO2>C5HPALD1+HO2	5.0×10 ¹⁵ ×exp(-12200/T)×exp(1×10 ⁸ /T ³)×0.4
	CISOPAO2>C536O2	$5.0 \times 10^{15} \times exp(-12200/T) \times exp(1 \times 10^{8}/T^{3}) \times 0.6$
	CISOPCO2>C5HPALD2+HO2	$2.2 \times 10^{9} \times \exp(-7160/T) \times \exp(1 \times 10^{8}/T^{3}) \times 0.4$
	CISOPCO2>C537O2	2.2×10 ⁹ ×exp(-7160/T)×exp(1×10 ⁸ /T ³)×0.6
	C536O2>DHPMEK+CO+OH	$6.5 \times 10^{-53} \times T^{20.52} \times \exp(1669/T)$
	C537O2>DHPMPAL+CO+OH	$6.5 \times 10^{-53} \times T^{20.52} \times \exp(1669/T)$

B.4 M3 model

The M3 model is based on the MCMv3.3.1 model but contains:

- A faster 1,6-H shift for the Z-δ-RO₂ as suggested by experimental and theoretical results (Peeters et al., 2014; Teng et al., 2017) and as described in the Caltech mechanism (Wennberg et al., 2018).
- 2- A larger yield for HPALD as described in the study by Berndt et al. (2019)
- 3- The rate coefficients for the aldehyde-H shift of di-HPCARP-RO₂ and product distribution as calculated from theory within this study.

Table S5 lists all reactions affected.

Table S5 Reactions modified within the M3 model, compared to th MCMv3.3.1. The names of the compounds are as in the MCMv3.3.1.

Model	Reaction	Partial rate coefficients (s ⁻¹)
M3	CISOPAO2>C5HPALD1+HO2	5.0×10 ¹⁵ ×exp(-12200/T)×exp(1×10 ⁸ /T ³)×0.75
	CISOPAO2>C536O2	$5.0 \times 10^{15} \times \exp(-12200/T) \times \exp(1 \times 10^{8}/T^{3}) \times 0.25$
	CISOPCO2>C5HPALD2+HO2	$2.2 \times 10^9 \times \exp(-7160/T) \times \exp(1 \times 10^8/T^3) \times 0.75$
	CISOPCO2>C537O2	$2.2 \times 10^9 \times exp(-7160/T) \times exp(1 \times 10^8/T^3) \times 0.25$
	C536O2>DHPMEK+CO+OH	$6.5 \times 10^{-53} \times T^{20.52} \times \exp(1669/T)$
	C537O2>DHPMPAL+CO+OH	$6.5 \times 10^{-53} \times T^{20.52} \times exp(1669/T)$

C. Modelled OH regeneration efficiency (RE)

The aldehyde-H shift includes the isomerization reaction of the di-HPCARP-RO₂ (C536O2 and C537O2) formed after the isomerization of the Z- δ -RO₂, combined with the OH radical which is directly recycled from the products of the aldehyde-H shift (dihydroperoxy carbonyl compounds, DHPMEK and DHPMPAL). In addition, the isomerization of the RO₂ which originates from OH reaction with MACR (MACRO2) is included (Table S6).

Table S6. Reaction paths forming OH radicals included in the modelled OH regeneration efficiency, with their label as used in figure 7. The names of the compounds are as in the MCMv3.3.1.

Reaction label	Reaction paths included
HONO + hv	HONO + hv
$O_3 + hv$	O ₃ +hv
$HO_2 + O_3$	$HO_2 + O_3$
$HO_2 + NO$	$HO_2 + NO$
1,5-H shift	ISOPBO2 and ISOPDO2
HPALD + hv	C5HPALD1+ C5HPALD2+ C5PACALD1+ C5PACALD2 + hv
Aldehyde-H shift	C536O2, C537O2, DHPMEK, DHPMPAL, MACRO2

D. Global model

The ECHAM/MESSy Atmospheric Chemistry (EMAC) (Jöckel et al., 2010) model was used to investigate the global impact of changes in the isomerization of the isoprene chemistry. In this study, two simulations were performed using the Mainz Organic Mechanism (MOM) (Sander et al., 2019). The first simulation served as a reference and the second one included changes as discussed in this study. In the reference simulation, no 1,6-H shift and aldehyde-H shift isomerization in the isoprene chemistry were included (comparable to the no-H shift model). The second simulation is comparable to the M2 model and includes isomerization reactions (1,5-, 1,6- and aldehyde –H shift) using a 0.4 yield for HPALD and 0.6 yield for di-HPCARP-RO₂ from the 1,6-H shift. In addition, traditional RO₂ chemistry was included for HPALD and di-HPCARP as used in the MCMv3.3.1. For both simulations, the reaction rates adapted from LIM1 (Peeters et al., 2014) for the equilibrium reactions between OH-isoprene adducts and isoprene-RO₂ conformers were used. Finally, a third simulation was run where the yield of HPALD was set to 0.75, comparable to model M3. The relevant reactions are listed in table S7, while the impact on the OH concentrations is illustrated in figure S3.

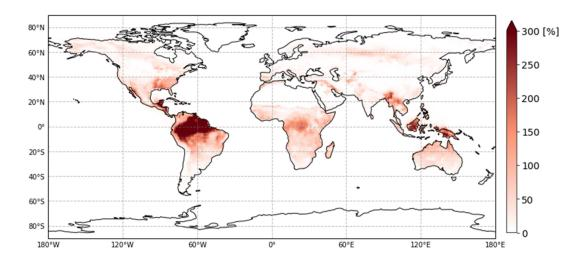


Figure S3. Relative increase of the global ground-level concentration of OH radicals. The implementation of a fast rate coefficient for the 1,6-H shift together with the inclusion of the aldehyde-H shift results in an increase of more than a factor of 3 for the OH radical concentrations in regions with large concentrations of isoprene and low NO, when compared to a model without isomerization reactions.

Reaction	(Partial) Rate coefficients (cm ³ s ⁻¹ or s ⁻¹)
LISOPACO2>C536O2	5.47 x 10 ¹⁵ x EXP(-12200/T) x EXP(1.D8/T ³) x 0.6
LISOPACO2>ZCODC23DBCOOH+HO2	5.47 x 10 ¹⁵ x EXP(-12200/T) x EXP(1.D8/T ³))x 0.4
LDISOPACO2>C537O2	$5.47 \times 10^{15} \times \text{EXP}(-12200/\text{T}) \times \text{EXP}(1.\text{D8/T}^3) \times 0.6$
LDISOPACO2>ZCODC23DBCOOH+HO2	$5.47 \times 10^{15} \times \text{EXP}(-12200/\text{T}) \times \text{EXP}(1.\text{D8/T}^3) \times 0.4$
C536O2+HO2>C536OOH+O2	2.91 x 10 ⁻¹³ x EXP(1300/T)*0.706
C536O2+NO>C536O+NO2	$2.54 \times 10^{-12} \times \text{EXP}(360./\text{T})$
C536O2+NO3>C536O+NO2	2.50×10^{-12}
C536O2>C536O	9.20 x 10 ⁻¹⁴ x RO2
C536O2>DHPMEK+CO+OH	$6.52 \times 10^{-53} \times T^{20.52} \times \exp(1669/T)$
C537O2+HO2>C537OOH+O2	2.91 x 10 ⁻¹³ x EXP(1300/T)*0.706
C537O2+NO>C537O+NO2	$2.54 \times 10^{-12} \times \text{EXP}(360./\text{T})$
C537O2+NO3>C537O+NO2	2.50×10^{-12}
C537O2>C537O	8.80 x 10 ⁻¹³ x RO2
C537O2>DHPMPAL+CO+OH	$6.52 \times 10^{-53} \times T^{20.52} \times \exp(1669/T)$
C536OOH+OH>DHPMEK+CO+OH	6.60×10^{-11}
C536O>MGLYOX+HOOCH2CHO+OH	1.00×10^6
C537OOH+OH>DHPMPAL+CO+OH	5.64×10^{-11}
C537O>GLYOX+HYPERACET+OH	1.00×10^6
DHPMEK+OH>BIACETOOH+OH+H2O	$2.92 \times 10^{-11} \times 0.56$
DHPMEK+OH>C4CO2OOH+OH+H2O	$2.92 \times 10^{-11} \times 0.44$
DHPMPAL+OH>C3MDIALOOH+OH+H2O	$3.77 \times 10^{-11} \times 0.32$
DHPMPAL+OH>HYPERACET+CO+OH+ H2O	$3.77 \times 10^{-11} \times 0.68$
C3MDIALOOH+OH>C3MDIALO2+H2O	1.35×10^{-10}
C4CO2OOH+OH>CO23C3CHO+OH+H2O	7.83×10^{-11}
C4CO2O+O2>GLYOX+CH3CO3	$1.00 \times 10^6 \times 0.5$
C4CO2O+O2>MGLYOX+HO2+CO	$1.00 \times 10^{6} \times 0.5$
C3MDIALO+O2>MGLYOX+CO+HO2	1.00×10^6 1.00×10^6
C536OOH+hv>C3MDIALOOH+HCHO+OH+OH	jx(ip CH3OOH)
C536OOH+hv>DHPMEK+CO+OH+HO2	jx(ip_ERCHO2HCO)
C536OOH+hv>MGLYOX+HOOCH2CHO+OH+OH	jx(ip_CH3OOH)*2
C537OOH+hv>C4CO2OOH+HCHO+OH+OH	jx(ip CH3OOH)
C537OOH+hv>DHPMPAL+CO+OH+HO2	jx(ip_CHO2HCO)
C537OOH+hv>GLYOX+HYPERACET+OH+OH	jx(ip_HRCH02H00) jx(ip_CH3OOH)*2
DHPMEK+hv>CH3CO3+HOOCH2CHO+OH	$jx(ip_CH3OOH) + jx(ip_CHOH) * 0.42$
DHPMEK+hv>MGLYOX+HCHO+OH+OH	jx(ip_CH3OOH)
DHPMPAL+hv>C3MDIALOOH+OH	jx(ip_CH3OOH)
DHPMPAL+hv>HYPERACET+OH+CO+HO2	jx(ip_C3H7CHO2HCO)
DHPMPAL+hv>MGLYOX+OH+HCHO+OH	jx(ip_CH3OOH)
C3MDIALOOH+hv>C3MDIALO+OH	jx(ip_CH3OOH)
C3MDIALOOH+hv>MGLYOX+OH+HO2+CO	jx(ip_EHSOOH) jx(ip_IPRCHO2HCO)*2
C4CO2OOH+hv>C4CO2O+OH	jx(ip_CH3OOH)
C4CO2OOH+hv>CH3CO3+GLYOX+OH	jx(ip_CHOH)* 0.42
C4CO2OOH+hv->HO2+CO+MGLYOX+OH	jx(ip_EHOH) 0.42 jx(ip_IPRCHO2HCO)
0+0020011117-21102+00+100E10A+011	JA(1P_11 AC11021100)

Table S7. Changes to the MOM mechanism used in this study to assess the global impact of isomerisation reaction in the isoprene chemistry. The names of the compounds are as in the original MOM mechanism, whereas newly added compounds are labeled as in the MCMv3.3.1.

D. Additional tables and figures

Table S8. Rate coefficients for the addition of O_2 to OH-isoprene adducts, and for re-dissociation of isoprene-RO₂ (Fig. 1). The rate coefficients for the oxygen additions (kf) are in cm³ s⁻¹ and are typically temperature independent. The rate coefficient for the re-dissociations (kr) are in s⁻¹.

	LIM1(Peeters et al., 2014)	MCMv3.3.1 (Jenkin et al., 2015)	Caltech (Wennberg et al., 2018)
kf1	$0.5 \times 10^{-12} \times \exp(-480/T)$ -	$2.5 \times 10^{-12} \times \exp(-480/T)$	0.4×10^{-12}
kf2	0.6×10^{-12}	3.0×10^{-12}	0.8×10^{-12}
kf3	0.6×10^{-12}	3.0×10^{-12}	0.8×10^{-12}
kf4	0.7×10^{-12}	3.5×10^{-12}	0.1×10^{-12}
kf5	0.4×10^{-12}	2.0×10^{-12}	0.2×10^{-12}
kf6	0.7×10^{-12}	3.5×10^{-12}	0.7×10^{-12}
kf7	0.7×10^{-12}	3.5×10^{-12}	0.7×10^{-12}
kf8	$0.5 \times 10^{-12} \times \exp(-480/T)$	$2.5 \times 10^{-12} \times \exp(-480/T)$	0.5×10^{-12}
kr1	$5.7 \times 10^{13} \times \exp(-9028/T)$	$2.9 \times 10^{14} \times \exp(-9028/T)$	$1.8 \times 10^{14} \times \exp(-8930/\text{T})$
kr2	$1.7 \times 10^{15} \times \exp(-10743/T)$	$8.5 \times 10^{15} \times \exp(-10743/T)$	$2.2 \times 10^{15} \times \exp(-10355/T)$
kr3	$1.7 \times 10^{15} \times \exp(-11322/T)$	$8.6 \times 10^{15} \times \exp(-11322/T)$	$2.2 \times 10^{15} \times \exp(-10865/T)$
kr4	$1.0 \times 10^{15} \times \exp(-9838/T)$	$5.2 \times 10^{15} \times \exp(-9838/T)$	$1.8 \times 10^{14} \times \exp(-8830/\text{T})$
kr5	$6.1 \times 10^{14} \times \exp(-10254/T)$	$3.1 \times 10^{15} \times \exp(-10254/T)$	$1.7 \times 10^{14} \times \exp(-9054/T)$
kr6	$2.1 \times 10^{15} \times \exp(-11705/T)$	$1.1 \times 10^{16} \times \exp(-11705/T)$	$2.5 \times 10^{15} \times \exp(-10890/T)$
kr7	$2.1 \times 10^{15} \times \exp(-11569/T)$	$1.1 \times 10^{16} \times \exp(-11569/T)$	$2.5 \times 10^{15} \times \exp(-11112/T)$
kr8	$4.2 \times 10^{13} \times \exp(-9984/T)$	$2.1 \times 10^{14} \times \exp(-9984/T)$	$2.1 \times 10^{14} \times \exp(-9400/T)$

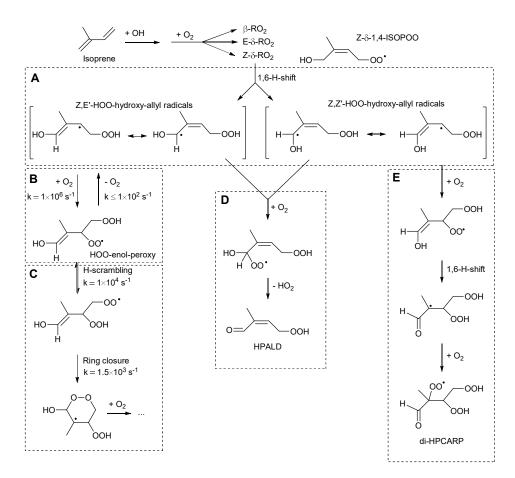


Figure S4: Reaction scheme detailing the reaction steps affecting the HPALD vrs. di-HPCARP yields. The submechanism in the labeled boxes A through E are discussed in the text.

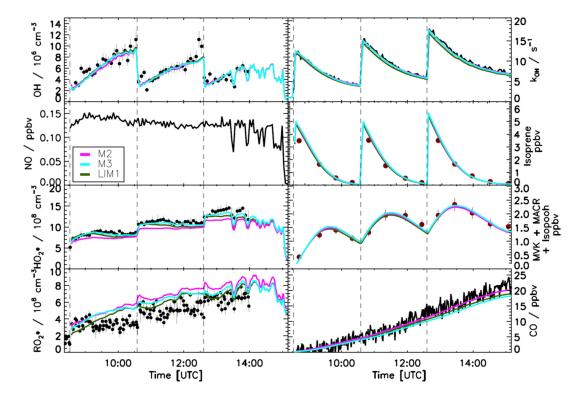


Figure S5. Comparison of modelled and measured trace gases for an experiment with NO < 0.2 ppbv. Measured time series of radicals and OH reactivity (LIF), isoprene and MVK+MACR+ISOPOOHs (GC) and CO (Picarro) are compared to model calculations. Vertical dashed lines indicate the times when isoprene was injected. Good agreement is observed when using M2, M3 or LIM1 (Table 2). Error bars represent 1 σ standard deviation.

References

Alecu, I. M., Zheng, J., Zhao, Y., and Truhlar, D. G.: Computational Thermochemistry: Scale Factor Databases and Scale Factors for Vibrational Frequencies Obtained from Electronic Model Chemistries, Journal of Chemical Theory and Computation, 6, 2872-2887, doi:10.1021/ct100326h, 2010.

Bao, J. L., Zheng, J., Alecu, I. M., Lynch, B. J., Zhao, Y., and Truhlar, D. G.: Database of Frequency Scale Factors for Electronic Model Chemistries (Version 3 Beta 2), 2017.

Berndt, T., Hyttinen, N., Herrmann, H., and Hansel, A.: First oxidation products from the reaction of hydroxyl radicals with isoprene for pristine environmental conditions, Comm. Chem., 2, 21, doi:10.1038/s42004-019-0120-9, 2019.

Dunning, T. H.: Gaussian basis sets for use in correlated molecular calculations. I. The atoms boron through neon and hydrogen, The Journal of Chemical Physics, 90, 1007-1023, doi:10.1063/1.456153, 1989.

Jenkin, M. E., Young, J. C., and Rickard, A. R.: The MCM v3.3.1 degradation scheme for isoprene, Atmos Chem Phys, 15, 11433-11459, doi:10.5194/acp-15-11433-2015, 2015.

Jöckel, P., Kerkweg, A., Pozzer, A., Sander, R., Tost, H., Riede, H., Baumgaertner, A., Gromov, S., and Kern, B.: Development cycle 2 of the Modular Earth Submodel System (MESSy2), Geosci. Model Dev., 3, 717-752, doi:10.5194/gmd-3-717-2010, 2010.

Kaminski, M., Fuchs, H., Acir, I. H., Bohn, B., Brauers, T., Dorn, H. P., Häseler, R., Hofzumahaus, A., Li, X., Lutz, A., Nehr, S., Rohrer, F., Tillmann, R., Vereecken, L., Wegener, R., and Wahner, A.: Investigation of the β-pinene photooxidation by OH in the atmosphere simulation chamber SAPHIR, Atmos. Chem. Phys., 17, 6631-6650, doi:10.5194/acp-17-6631-2017, 2017.

Miyoshi, A.: Systematic computational study on the unimolecular reactions of alkylperoxy (RO₂), hydroperoxyalkyl (QOOH), and hydroperoxyalkylperoxy (O₂QOOH) radicals, J. Phys. Chem. A, 115, 3301-3325, doi:10.1021/jp112152n, 2011.

Møller, K. H., Otkjær, R. V., Hyttinen, N., Kurtén, T., and Kjaergaard, H. G.: Cost-Effective Implementation of Multiconformer Transition State Theory for Peroxy Radical Hydrogen Shift Reactions, J Phys Chem A, 120, 10072-10087, doi:10.1021/acs.jpca.6b09370, 2016.

Møller, K. H., Bates, K. H., and Kjaergaard, H. G.: The importance of peroxy radical hydrogen-shift reactions in atmospheric isoprene oxidation, J. Phys. Chem. A, 123, 920-932, doi:10.1021/acs.jpca.8b10432, 2019.

Müller, J. F., Stavrakou, T., and Peeters, J.: Chemistry and deposition in the Model of Atmospheric composition at Global and Regional scales using Inversion Techniques for Trace gas Emissions (MAGRITTE v1.1) – Part 1: Chemical mechanism, Geosci. Model Dev., 12, 2307-2356, doi:10.5194/gmd-12-2307-2019, 2019.

Nozière, B., and Vereecken, L.: Direct Observation of Aliphatic Peroxy Radical Autoxidation and Water Effects: An Experimental and Theoretical Study, Angewandte Chemie International Edition, 0, doi:10.1002/anie.201907981.

Ocaña, A. J., Blázquez, S., Potapov, A., Ballesteros, B., Canosa, A., Antiñolo, M., Vereecken, L., Albaladejo, J., and Jiménez, E.: Gas-phase reactivity of CH₃OH toward OH at interstellar temperatures (11.7–177.5 K): experimental and theoretical study, Phys Chem Chem Phys, DOI:-10.1039/C1039CP00439D, doi:10.1039/C9CP00439D, 2019.

Otkjær, R. V., Jakobsen, H. H., Tram, C. M., and Kjaergaard, H. G.: Calculated Hydrogen Shift Rate Constants in Substituted Alkyl Peroxy Radicals, The Journal of Physical Chemistry A, 122, 8665-8673, doi:10.1021/acs.jpca.8b06223, 2018.

Peeters, J., Müller, J.-F., Stavrakou, T., and Nguyen, V. S.: Hydroxyl radical recycling in isoprene oxidation driven by hydrogen bonding and hydrogen tunneling: the upgraded LIM1 mechanism, J. Phys. Chem. A, doi:10.1021/jp5033146, 2014.

Purvis, G. D., and Bartlett, R. J.: A full coupled-cluster singles and doubles model: The inclusion of disconnected triples, The Journal of Chemical Physics, 76, 1910, doi:10.1063/1.443164, 1982.

Sander, R., Baumgaertner, A., Cabrera-Perez, D., Frank, F., Gromov, S., Grooß, J. U., Harder, H., Huijnen, V., Jöckel, P., Karydis, V. A., Niemeyer, K. E., Pozzer, A., Riede, H., Schultz, M. G., Taraborrelli, D., and Tauer, S.: The community atmospheric chemistry box model CAABA/MECCA-4.0, Geosci. Model Dev., 12, 1365-1385, doi:10.5194/gmd-12-1365-2019, 2019.

Sharma, S., Raman, S., and Green, W. H.: Intramolecular Hydrogen Migration in Alkylperoxy and Hydroperoxyalkylperoxy Radicals: Accurate Treatment of Hindered Rotors, The Journal of Physical Chemistry A, 114, 5689-5701, doi:10.1021/jp9098792, 2010.

Teng, A. P., Crounse, J. D., and Wennberg, P. O.: Isoprene peroxy radical dynamics, J Am Chem Soc, 139, 5367-5377, doi:10.1021/jacs.6b12838, 2017.

Vereecken, L., and Peeters, J.: The 1,5-H-shift in 1-butoxy: A case study in the rigorous implementation of transition state theory for a multirotamer system, J. Chem. Phys., 119, 5159-5170, doi:10.1063/1.1597479, 2003.

Vereecken, L., and Peeters, J.: Nontraditional (Per)oxy Ring-Closure Paths in the Atmospheric Oxidation of Isoprene and Monoterpenes, The Journal of Physical Chemistry A, 108, 5197-5204, doi:10.1021/jp049219g, 2004.

Wang, S., Riva, M., Yan, C., Ehn, M., and Wang, L.: Primary formation of highly oxidized multifunctional products in the OH-Initiated oxidation of Isoprene: a combined theoretical and experimental study, Environ Sci Technol, 52, 12255-12264, doi:10.1021/acs.est.8b02783, 2018.

Wennberg, P. O., Bates, K. H., Crounse, J. D., Dodson, L. G., McVay, R. C., Mertens, L. A., Nguyen, T. B., Praske, E., Schwantes, R. H., Smarte, M. D., St Clair, J. M., Teng, A. P., Zhang, X., and Seinfeld, J. H.: Gasphase reactions of isoprene and its major oxidation products, Chem. Rev., doi:10.1021/acs.chemrev.7b00439, 2018.

Zhao, Y., and Truhlar, D. G.: The M06 suite of density functionals for main group thermochemistry, thermochemical kinetics, noncovalent interactions, excited states, and transition elements: two new functionals and systematic testing of four M06-class functionals and 12 other functionals, Theoretical Chemistry Accounts, 120, 215-241, doi:10.1007/s00214-007-0310-x, 2008.

Raw quantum chemical data:

****** E-HOCH=CHCH2CH2OD ring closure HOCHCHCH2CH2OO.Ecpmc E(UM062X/Aug-CC-pVTZ) (Hartree): -382.13875016 Electronic state : 2-A Cartesian coordinates (Angs): C -1.464605 -0.422977 0.119382 0.847892 С -1.214437 -0.164136 -0.092726 0.476854 С 0.132747 1.506700 0.655855 С 1.242428 -0.394003 -1.221736 -0.472187 -0.000305 0 1.542377 0 2.422013 -2.679471 -0.700741 -1.027466 -1.127820 Ο 0.067432 н 0.419328 н -2.038291 1.479660 -0.483204 0.436862 1.853511 -1.084376 Η Н 0.067173 2.402931 0.529284 2.158746 1.227493 0.615094 Н н 0.967614 0.177698 1,416724 Н -3.347513 -0.392658 -0.208613 H -3.34/013 Rotational constants (GHz): 4.5202800 Vibrational harmonic frequencies (cm-1): 124.2428 124.2428 1.4779300 1.1717900 131.8012 214.6629 263.0421 302.0468 395,1256 448.3625 524,2222 619.2420 798.5684 872.2430 939.1204 992,9402 1001.4340 1064.1514 1112.3987 1161.7700 1229.2525 1254.3525 1293.3706 1297.0187 1350.5167 1387.6863 1403.8246 1421.8062 1476.3599 1506.1178 1767.7863 3052.5511 3078.7936 3092.3963 3144.1966 3156.9067 3222.3314 3857.5254 Zero-point correction (Hartree): 0.111644 HOCHCHCH2CH2OO.Ecpmt E(UM062X/Aug-CC-pVTZ) (Hartree): -382.13755268 Electronic state : 2-A Cartesian coordinates (Angs): С -1.459720 -1.195673 -0.380138 0.100018 0.890109 С -0.161260 1.527147 0.656818 -0.087119 0.472133 C C 0.160351 1.259783 -0.395509 -1.292747 -0.482336 0.015563 Ο 1.538632 2.331305 0 0 -2.730887 -0.869703 0.027081 -0.695940 -1.096969 0.379060 Η Н -2.0219991.524596 -0.459245 0.465324 1.880214 -1.076448 Н н 0.109175 2,419006 0.542606 2.186733 1.212246 0.607498 н 0.982718 0.178054 1,410801 -2.726850 -1.817098 0.170634 Rotational constants (GHz): 4.4196600 1.1816000 1.5059900 Vibrational harmonic frequencies (cm-1): 42.0257 126,7007 135.7249 206.3338 235.5286 286.2958 312.5589 394.5795 519,4377 802.1858 972.8706 621.7216 879.4116 994.0134 933.8539 1062.5462 1111.2065 1185.9560 1235.8830 1215.4124 1286.2828 1299.1804 1353.5418 1387.9902 1389.6808 1417,4445 1475.1009 1504.8745 3078.1940 1790.0874 3052.1121 3091.5871 3143.5744 3188.7776 3190.6990 3917.2498 Zero-point correction (Hartree): 0.111267 HOCHCHCH2CH2OO.Ecppc E(UM062X/Aug-CC-pVTZ) (Hartree): -382.13947030 Electronic state : 2-A Cartesian coordinates (Angs): -1.529484-0.302489 0.170987 C

С	-1.034845	0.811980	-0.349991
С	0.374698	1.300939	-0.188853
С	1.232616	0.510313	0.773581
0	1.481866	-0.830752	0.290517
0	2.258116	-0.821903	-0.748450
0	-2.804690	-0.750430	0.033491
Н	-0.945277	-0.991818	0.765712
H	-1.686990	1.431986	-0.958476
Н	0.886349	1.319515	-1.154593
Н	0.364612	2.334302	0.167739
Н	2.203798	0.980548	0.914588

H H Rotational				
н	0.745164	0.362278	1.736279	
Potation-1	-3.307907	-0.136598	-0.510058	
nutational	constants ((GHz): 4.9983100	1,4387300	1.2663800
		requencies (cm-1):		112000000
	8308	117.8662		148.3515
	1084	269.3890		314.1250
	1025	446.1421		535.4174
	5700	811.4498		862.5680
	0912	984.7397		995.4913
1037.		1118.6221		1160.2299
1227.		1248.8181		1283.3823
1316.		1350.1384		1390.1106
1399.		1413.6909		1474.9318
1494.	2587	1766.1610		3055.8556
3083.	2992	3099.4234		3154.0351
3155.	0453	3223.1537		3859.8894
Zero-point	correction	(Hartree): 0.11175	3	
HOCHCHCH2C	H200.Ecppt			
~~~~~~~~	~~~~~~~~			
E(UMO62X/A	ug-CC-pVTZ)	(Hartree): -382.13	802000	
Electronic	state : 2-A	l		
Cartesian	coordinates	(Angs):		
С		-0.270471	0.138609	
С	-1.022385	0.847727	-0.355323	
c	0.393919		-0.189437	
c	1.239116		0.773733	
0	1.461834		0.299354	
0	2.237854		-0.739800	
0	-2.840301		-0.051762	
Н	-0.944052 -1.680273	-0.982245	0.709316	
Н	-1.680273	1.480772 1.324864	-0.939231	
Н	0.906484	1.324864	-1.154913	
Н	0.399687		0.169092	
Н	2.219956	0.958170	0.911539	
Н	0.749641	0.373436	1.737641	
Н	-3.013743	-1.474224	0.298727	
Rotational	constants (	(GHz): 4.9691000	1,4437000	1.2654800
		requencies (cm-1):		
	3447	120.3136		150.1679
	9145	232.0141		293.8005
	3200	440.0979		534.0222
	9645	814.0036		865.5497
	5620	971.6286		985.4511
1035.		1118.1520		1185.3130
1218.		1229.5988		1278.3390
1313.		1355.4120		1387.3704
1392.	6868	1407.0145		1473.1566
1491.	9981	1788.7664		3055.7378
3082.	3562	3098.1625		3153.7357
3187.	0484	3189.4940		3917.0116
Zero-point	correction	(Hartree): 0.11140	0	
HOCHCHCH2C	H200.Ectpc			
~~~~~~~~				
	~~~~~~~~			
		(Hartree): -382.13	938546	
E(UM062X/A			938546	
E(UM062X/A Electronic	ug-CC-pVTZ) state : 2-4	1	938546	
E(UM062X/A Electronic	ug-CC-pVTZ) state : 2-4 coordinates	1	-0.048058	
E(UM062X/A Electronic Cartesian	ug-CC-pVTZ) state : 2-A coordinates 1.936312	(Angs): -0.344147		
E(UM062X/A Electronic Cartesian C	ug-CC-pVTZ) state : 2-4 coordinates 1.936312 1.221437	A (Angs): -0.344147 0.766858	-0.048058 0.066513	
E(UM062X/A Electronic Cartesian C C	ug-CC-pVTZ) state : 2-A coordinates 1.936312	A (Angs): -0.344147 0.766858 0.828034	-0.048058	
E(UMO62X/A Electronic Cartesian C C C C C C	ug-CC-pVTZ) state : 2-A coordinates 1.936312 1.221437 -0.268783 -0.935101	A (Angs): -0.344147 0.766858 0.828034 -0.530449	-0.048058 0.066513 0.220496 0.227231	
E(UM062X/A Electronic Cartesian C C C C C C O	ug-CC-pVTZ) state : 2-H coordinates 1.936312 1.221437 -0.268783 -0.935101 -2.358621	(Angs): -0.344147 0.766858 0.828034 -0.530449 -0.381508	-0.048058 0.066513 0.220496 0.227231 0.409864	
E(UM062X/A Electronic Cartesian C C C C C C O 0 0	ug-CC-pVTZ) state : 2-A coordinates 1.936312 1.221437 -0.268783 -0.935101 -2.358621 -2.926371	(Angs): -0.344147 0.766858 0.828034 -0.530449 -0.381508 0.085049	-0.048058 0.066513 0.220496 0.227231 0.409864 -0.659898	
E(UM062X/A Electronic Cartesian C C C C C C 0 0 0	ug-CC-pVTZ) state : 2-4 coordinates 1.936312 1.221437 -0.268783 -0.935101 -2.358621 -2.926371 3.285433	(Angs): -0.344147 0.766858 0.828034 -0.530449 -0.381508 0.085049 -0.418540	-0.048058 0.066513 0.220496 0.227231 0.409864 -0.659898 -0.190501	
E(UM062X/A Electronic Cartesian C C C C C O O O H	ug-CC-pVTZ) state : 2-A coordinates 1.936312 1.221437 -0.268783 -0.935101 -2.358621 -2.926371 3.285433 1.502893	(Angs): -0.344147 0.766858 0.828034 -0.530449 -0.381508 0.085049 -0.418540 -1.335730	-0.048058 0.066513 0.220496 0.227231 0.409864 -0.659898 -0.190501 -0.039989	
E(UM062X/A Electronic Cartesian C C C C C O 0 0 H H H	ug-CC-pVTZ) state : 2-A coordinates 1.936312 1.221437 -0.268783 -0.935101 -2.358621 -2.926371 3.285433 1.502893 1.740157	(Angs): -0.344147 0.766858 0.828034 -0.530449 -0.381508 0.085049 -0.418540 -1.335730 1.720866	$\begin{array}{c} -0.048058\\ 0.066513\\ 0.220496\\ 0.227231\\ 0.409864\\ -0.659898\\ -0.190501\\ -0.039899\\ 0.048268\end{array}$	
E(UM062X/A Electronic Cartesian C C C C C C C O O U H H H	ug-CC-pVTZ) state : 2-A coordinates 1.936312 1.221437 -0.268783 -0.935101 -2.926871 3.285423 1.740157 -0.526798	(Angs): -0.344147 0.766858 0.828034 -0.530449 -0.381508 0.085049 -0.418540 -1.335730 1.720866 1.344957	$\begin{array}{c} -0.048058\\ 0.066513\\ 0.220496\\ 0.227231\\ 0.409864\\ -0.659898\\ -0.190501\\ -0.039989\\ 0.048268\\ 1.148427 \end{array}$	
E(UM062X/A Electronic Cartesian C C C C C C O O O H H H H H	ug-CC-pVTZ) state : 2-J coordinates 1.936312 1.221437 -0.268783 -0.935101 -2.358621 -2.926371 3.285433 1.502893 1.740157 -0.526798 -0.706390	(Angs): -0.344147 0.766858 0.828034 -0.530449 -0.381508 0.085049 -0.418540 -1.335730 1.720866 1.344957 1.441545	-0.048058 0.066513 0.220496 0.227231 0.409864 -0.659898 0.190501 -0.039989 0.048268 1.148427 -0.592537	
E(UM062X/A Electronic Cartesian C C C C C C O O O H H H H H H H	ug-CC-pVTZ) state : 2-/ coordinates 1.936312 1.221437 -0.268783 -0.935101 -2.358621 -2.926371 3.285433 1.502893 1.740157 -0.526798 -0.780619	(Angs): -0.344147 0.766858 0.828034 -0.530449 -0.381508 0.085049 -0.418540 -1.335730 1.720866 1.344957 1.411545 -1.069171	-0.048058 0.066513 0.220496 0.227231 0.409864 -0.659898 -0.190501 -0.039989 0.048268 1.148427 -0.592537 -0.707047	
E(UM062X/A Electronic Cartesian C C C C C C O O O H H H H H H H H H	ug-CC-pVTZ) : state : 2-/ coordinates 1.936312 1.221437 -0.268783 -0.935101 -2.358621 .2.358621 3.285433 1.502893 1.740157 -0.526798 -0.780617 -0.617071	(Angs): -0.344147 0.766858 0.828034 -0.530449 -0.381508 0.085049 -0.418540 -1.335730 1.720866 1.344957 1.411545 -1.069171 -1.141356	-0.048058 0.066513 0.220496 0.227231 0.409864 -0.659898 -0.190501 -0.039989 0.048268 1.148427 -0.592537 -0.707047 1.070902	
E(UM062X/A Electronic Cartesian C C C C C C O O O H H H H H H H H H H H	ug-CC-pVTZ) state : 2-/ coordinates 1.936312 1.221437 -0.268783 -0.935101 -2.358621 -2.926371 1.502893 1.740157 -0.526798 -0.780617 -0.617071 3.661109	(Angs): -0.344147 0.766858 0.828034 -0.530449 -0.381508 0.085049 -0.418540 -1.335730 1.720866 1.344957 1.411545 -1.069171 -1.141356 0.467113	-0.048058 0.066513 0.220496 0.227231 0.409864 -0.659898 0.048268 1.148427 -0.592537 -0.707047 1.070902 -0.200841	
E(UM062X/A Electronic Cartesian C C C C C C O O H H H H H H H H H H H Rotational	ug-CC-pVTZ) state : 2-1 coordinates 1.936312 1.221437 -0.268783 -0.935101 -2.358621 -2.358621 -2.326431 3.285433 1.502893 1.740157 -0.526798 -0.780617 -0.617071 3.661109 constants	(Angs): -0.344147 0.766858 0.828034 -0.530449 -0.381508 0.085049 -0.418540 -1.335730 1.720866 1.344957 1.411545 -1.069171 -1.141356 0.467113 (GHz): 9.8150100	-0.048058 0.066513 0.220496 0.227231 0.409864 -0.659898 0.048268 1.148427 -0.592537 -0.707047 1.070902 -0.200841	0.9536900
E(UM062X/A Electronic Cartesian C C C C C C O O H H H H H H H H H H H H	ug-CC-pVTZ) state : 2-/ coordinates 1.936312 1.221437 -0.268783 -0.935101 -2.358621 1.2426371 3.285433 1.502893 1.740157 -0.526798 -0.783617 -0.617071 3.661109 .constants ( l harmonic f	(Angs): -0.344147 0.766858 0.828034 -0.530449 -0.381508 0.085049 -0.418540 -1.335730 1.720866 1.344957 1.411545 -1.069171 -1.141356 0.467113 GHz): 9.8150100 irequencies (cm-1):	-0.048058 0.066513 0.220496 0.227231 0.409864 -0.659898 0.048268 1.148427 -0.592537 -0.707047 1.070902 -0.200841	
E(UM062X/A Electronic Cartesian C C C C C C C O O H H H H H H H H H H H	ug-CC-pVTZ) state : 2-1 coordinates 1.936312 1.221437 -0.268783 -0.935101 -2.358621 -2.926371 3.285433 1.502893 1.740157 -0.526798 -0.706390 -0.78061707 3.661109 constants ( 1. harmonic f 9008	(Angs): -0.344147 0.766858 0.828034 -0.530449 -0.381508 0.085049 -0.418540 -1.335730 1.720866 1.34957 1.411545 -1.069171 -1.141356 0.467113 (GHz): 9.8150100 :requencies (cm-1): 110.5973	-0.048058 0.066513 0.220496 0.227231 0.409864 -0.659898 0.048268 1.148427 -0.592537 -0.707047 1.070902 -0.200841	147.6182
E(UM062X/A Electronic Cartesian C C C C C C C O O H H H H H H H H H H H	ug-CC-pVTZ) state : 2-/ coordinates 1.936312 1.221437 -0.268783 -0.935101 -2.358621 1.2426371 3.285433 1.502893 1.740157 -0.526798 -0.783617 -0.617071 3.661109 .constants ( l harmonic f	(Angs): -0.344147 0.766858 0.828034 -0.530449 -0.381508 0.085049 -0.418540 -1.335730 1.720866 1.344957 1.411545 -1.069171 -1.141356 0.467113 GHz): 9.8150100 irequencies (cm-1):	-0.048058 0.066513 0.220496 0.227231 0.409864 -0.659898 0.048268 1.148427 -0.592537 -0.707047 1.070902 -0.200841	
E(UM062X/A Electronic Cartesian C C C C C C O O O H H H H H H H H H H H	ug-CC-pVTZ) state : 2-1 coordinates 1.936312 1.221437 -0.268783 -0.935101 -2.358621 -2.926371 3.285433 1.502893 1.740157 -0.526798 -0.706390 -0.78061707 3.661109 constants ( 1. harmonic f 9008	(Angs): -0.344147 0.766858 0.828034 -0.530449 -0.381508 0.085049 -0.418540 -1.335730 1.720866 1.34957 1.411545 -1.069171 -1.141356 0.467113 (GHz): 9.8150100 :requencies (cm-1): 110.5973	-0.048058 0.066513 0.220496 0.227231 0.409864 -0.659898 0.048268 1.148427 -0.592537 -0.707047 1.070902 -0.200841	147.6182
E(UM062X/A Electronic Cartesian C C C C C C C O O O H H H H H H H H H H	ug-CC-pVTZ) state : 2-1 coordinates 1.936312 1.221437 -0.268783 -0.935101 -2.358621 -2.926371 3.285431 3.285431 1.502893 1.740157 -0.526798 -0.780617 -0.617071 3.661109 constants ( 1.harmonic f 9008 2996	(Angs): -0.344147 0.766858 0.828034 -0.530449 -0.381508 0.085049 -0.418540 -1.335730 1.720866 1.344957 1.411545 -1.069171 -1.141356 0.467113 (GHz): 9.8150100 requencies (cm-1): 110.5973 271.1103	-0.048058 0.066513 0.220496 0.227231 0.409864 -0.659898 0.048268 1.148427 -0.592537 -0.707047 1.070902 -0.200841	147.6182 322.2673
E(UM062X/A Electronic Cartesian C C C C C C C C C C U U U U H H H H H H	ug-CC-pVTZ) state : 2-1 coordinates 1.936312 1.221437 -0.268783 0.935101 -2.358621 -2.926371 3.285433 1.502893 1.740157 -0.526798 -0.706390 -0.7806177 3.661109 constants ( 1. harmonic f 9008 2996 4266 5200	(Angs): -0.344147 0.766858 0.828034 -0.530449 -0.381508 0.085049 -0.418540 -1.335730 1.720866 1.344957 1.411545 -1.069171 -1.141356 0.467113 (GHz): 9.8150100 :requencies (cm-1): 110.5973 271.1103 438.7931 774.6939	-0.048058 0.066513 0.220496 0.227231 0.409864 -0.659898 0.048268 1.148427 -0.592537 -0.707047 1.070902 -0.200841	147.6182 322.2673 543.6010 854.3725
E(UM062X/A Electronic Cartesian C C C C C C C 0 0 0 H H H H H H H H H H	ug-CC-pVTZ) state : 2-J coordinates 1.936312 1.221437 -0.268783 -0.935101 -2.358621 -2.926371 3.285431 3.285431 1.502893 1.740157 -0.526798 -0.780617 -0.617071 3.661109 constants (1) 1 armonic 1 9008 2996 4266 5200 3967	(Angs): -0.344147 0.766858 0.828034 -0.530449 -0.381508 0.085049 -0.418540 -1.335730 1.720866 1.344957 1.411545 -1.069171 -1.141356 0.467113 (GHz): 9.8150100 irequencies (cm-1): 110.5973 271.1103 438.7931 774.6993 987.5271	-0.048058 0.066513 0.220496 0.227231 0.409864 -0.659898 0.048268 1.148427 -0.592537 -0.707047 1.070902 -0.200841	147.6182 322.2673 543.6010 854.3725 994.7808
E(UM062X/A Electronic Cartesian C C C C C C C 0 0 0 H H H H H H H H H H	ug-CC-pVTZ) state : 2-4 coordinates 1.936312 1.221437 -0.268783 -0.935101 -2.358621 -2.358621 1.502893 1.740157 -0.526798 -0.706390 -0.780617 -0.617071 3.661109 constants ( 1 harmonic 1 9008 2996 4266 5200 3967 3430	(Angs): -0.344147 0.766858 0.828034 -0.530449 -0.381508 0.085049 -0.418540 -1.335730 1.720866 1.344957 1.411545 -1.069171 -1.141356 0.467113 (GHz): 9.8150100 crequencies (cm-1): 110.5973 271.1103 438.7931 774.6993 987.5271 1108.4992	-0.048058 0.066513 0.220496 0.227231 0.409864 -0.659898 0.048268 1.148427 -0.592537 -0.707047 1.070902 -0.200841	147.6182 322.2673 543.6010 854.3725 994.7808 1158.9623
E(UM062X/A Electronic Cartesian C C C C C C C C C C C C C C C C C C C	ug-CC-pVTZ) state : 2-1 coordinates 1.936312 1.221437 -0.268783 0.935101 -2.358621 -2.926371 3.285433 1.502893 1.740157 -0.526798 -0.706390 -0.7806177 -0.6117071 3.661109 constants ( 1. harmonic f 9008 2996 4266 5200 3967 3430	(Angs): -0.344147 0.766858 0.828034 -0.530449 -0.381508 0.085049 -0.418540 -1.335730 1.720866 1.344957 1.411545 -1.069171 -1.141356 0.467113 (GHz): 9.8150100 irrequencies (cm-1): 110.5973 271.1103 438.7931 774.6993 987.5271 1108.4992 1253.1820	-0.048058 0.066513 0.220496 0.227231 0.409864 -0.659898 0.048268 1.148427 -0.592537 -0.707047 1.070902 -0.200841	147.6182 322.2673 543.6010 854.3725 994.7808 1158.9623 1285.9201
E(UM062X/A Electronic Cartesian C C C C C C C 0 0 0 H H H H H H H H H H	ug-CC-pVTZ) state : 2-/ coordinates 1.936312 1.221437 -0.268783 -0.935101 -2.358621 -2.926371 3.285433 1.502893 1.740157 -0.526798 -0.706390 -0.780617 -0.617071 3.661109 constants ( 1 harmonic f 9008 2996 4266 5200 3967 3430 2333 6570	(Angs): -0.344147 0.766858 0.828034 -0.530449 -0.381508 0.085049 -0.418540 -1.335730 1.720866 1.344957 1.411545 -1.069171 -1.141556 0.467113 (GHz): 9.8150100 irequencies (cm-1): 110.5973 271.1103 438.7931 774.6993 987.5271 1108.4992 1253.1820 1340.1831	-0.048058 0.066513 0.220496 0.227231 0.409864 -0.659898 0.048268 1.148427 -0.592537 -0.707047 1.070902 -0.200841	147.6182 322.2673 543.6010 854.3725 994.7808 1158.9623 1285.9201 1350.9176
E(UM062X/A Electronic Cartesian C C C C C C C 0 0 0 H H H H H H H H H H	ug-CC-pVT2) state : 2-4 coordinates 1.936312 1.221437 -0.268783 -0.935101 -2.358621 1.2.246373 1.502893 1.740157 -0.526798 -0.706390 -0.780617 -0.617071 3.661109 .constants ( 1.harmonic 1 9008 2996 4266 5200 3967 3430 2333 6570 4472	(Angs): -0.344147 0.766858 0.828034 -0.530449 -0.381508 0.085049 -0.418540 -1.335730 1.720866 1.344957 1.411545 -1.069171 -1.141356 0.467113 (GHz): 9.8150100 Prequencies (cm-1): 110.5973 271.1103 438.7931 774.6993 987.5271 1108.4992 1253.1820 1340.1831 1422.6524	-0.048058 0.066513 0.220496 0.227231 0.409864 -0.659898 0.048268 1.148427 -0.592537 -0.707047 1.070902 -0.200841	$\begin{array}{c} 147.6182\\ 322.2673\\ 543.6010\\ 854.3725\\ 994.7808\\ 1158.9623\\ 1285.9201\\ 1350.9176\\ 1492.0627\end{array}$
E(UM062X/A Electronic Cartesian C C C C C C C C C C C C C C C C C C C	ug-CC-pVTZ) state : 2-/ coordinates 1.936312 1.221437 -0.268783 -0.935101 -2.358621 -2.926371 3.285433 1.502893 1.740157 -0.526798 -0.706390 -0.7806177 -0.6117071 3.661109 constants (1) harmonic f 9008 2996 4226 5200 3967 3430 2333 6570 4472 2176	(Angs): -0.344147 0.766858 0.828034 -0.530449 -0.381508 0.085049 -0.418540 -1.335730 1.720866 1.344957 1.411545 -1.069171 -1.141356 0.467113 (GHz): 9.8150100 :requencies (cm-1): 110.5973 271.1103 438.7931 774.6993 987.5271 1108.4992 1253.1820 1340.1831 1422.6524 1766.7069	-0.048058 0.066513 0.220496 0.227231 0.409864 -0.659898 0.048268 1.148427 -0.592537 -0.707047 1.070902 -0.200841	$\begin{array}{c} 147.6182\\ 322.2673\\ 543.6010\\ 854.3725\\ 994.7808\\ 1158.9623\\ 1285.9201\\ 1350.9176\\ 1492.0627\\ 3055.1602 \end{array}$
E(UM062X/A Electronic Cartesian C C C C C C C C C C C C C C C C C C C	ug-CC-pVTZ) state : 2-/ coordinates 1.936312 1.221437 -0.268783 -0.935101 -2.358621 -2.926371 3.285433 1.502893 1.740157 -0.526798 -0.706390 -0.780617 -0.617071 3.661109 constants ( 1.1 harmonic 1 9008 2996 4266 5200 3967 3430 2333 6570 4472 2176 3721	(Angs): -0.344147 0.766858 0.828034 -0.530449 -0.381508 0.085049 -0.418540 -1.335730 1.720866 1.344957 1.411545 -1.069171 -1.141356 0.467113 (GHz): 9.8150100 irequencies (cm-1): 110.5973 271.1103 438.7931 774.6993 987.5271 1108.4992 1253.1820 1340.1831 1422.6524 1766.7069 3090.7007	-0.048058 0.066513 0.220496 0.227231 0.409864 -0.659898 0.048268 1.148427 -0.592537 -0.707047 1.070902 -0.200841	147.6182 322.2673 543.6010 854.3725 994.7808 1158.9623 1285.9201 1350.9176 1492.0627 3055.1602 3150.9597
E(UM062X/A Electronic Cartesian C C C C C C C 0 0 0 H H H H H H H H H H	ug-CC-pVTZ) state : 2-4 coordinates 1.936312 1.221437 -0.268783 -0.935101 -2.358621 1.242433 1.502893 1.740157 -0.526798 -0.706390 -0.780617 -0.617071 3.661109 .constants ( 1.harmonic 1 9008 2996 4266 5200 6570 4472 2176 3721 3541	(Angs): -0.344147 0.766858 0.828034 -0.530449 -0.381508 0.085049 -0.418540 -1.335730 1.720866 1.344957 1.411545 -1.069171 -1.141356 0.467113 (GHz): 9.8150100 irequencies (cm-1): 110.5973 271.1103 438.7931 774.6993 987.5271 1108.4992 1253.1820 1340.1831 1422.6524 1766.7069 3090.7007 3214.6008	-0.048058 0.066513 0.220496 0.227231 0.409864 -0.659898 0.048268 1.148427 -0.592537 -0.707047 1.070902 -0.200841 0.9944200	$\begin{array}{c} 147.6182\\ 322.2673\\ 543.6010\\ 854.3725\\ 994.7808\\ 1158.9623\\ 1285.9201\\ 1350.9176\\ 1492.0627\\ 3055.1602 \end{array}$
E(UM062X/A Electronic Cartesian C C C C C C C 0 0 0 H H H H H H H H H H	ug-CC-pVTZ) state : 2-4 coordinates 1.936312 1.221437 -0.268783 -0.935101 -2.358621 1.242433 1.502893 1.740157 -0.526798 -0.706390 -0.780617 -0.617071 3.661109 .constants ( 1.harmonic 1 9008 2996 4266 5200 6570 4472 2176 3721 3541	(Angs): -0.344147 0.766858 0.828034 -0.530449 -0.381508 0.085049 -0.418540 -1.335730 1.720866 1.344957 1.411545 -1.069171 -1.141356 0.467113 (GHz): 9.8150100 irequencies (cm-1): 110.5973 271.1103 438.7931 774.6993 987.5271 1108.4992 1253.1820 1340.1831 1422.6524 1766.7069 3090.7007	-0.048058 0.066513 0.220496 0.227231 0.409864 -0.659898 0.048268 1.148427 -0.592537 -0.707047 1.070902 -0.200841 0.9944200	147.6182 322.2673 543.6010 854.3725 994.7808 1158.9623 1285.9201 1350.9176 1492.0627 3055.1602 3150.9597
E(UM062X/A Electronic Cartesian C C C C C 0 0 0 H H H H H H H H H H H H	ug-CC-pVTZ) state : 2-4 coordinates 1.936312 1.221437 -0.268783 -0.935101 -2.358621 1.242433 1.502893 1.740157 -0.526798 -0.706390 -0.780617 -0.617071 3.661109 .constants ( 1.harmonic 1 9008 2996 4266 5200 6570 4472 2176 3721 3541	(Angs): -0.344147 0.766858 0.828034 -0.530449 -0.381508 0.085049 -0.418540 -1.335730 1.720866 1.344957 1.411545 -1.069171 -1.141356 0.467113 (GHz): 9.8150100 irequencies (cm-1): 110.5973 271.1103 438.7931 774.6993 987.5271 1108.4992 1253.1820 1340.1831 1422.6524 1766.7069 3090.7007 3214.6008	-0.048058 0.066513 0.220496 0.227231 0.409864 -0.659898 0.048268 1.148427 -0.592537 -0.707047 1.070902 -0.200841 0.9944200	147.6182 322.2673 543.6010 854.3725 994.7808 1158.9623 1285.9201 1350.9176 1492.0627 3055.1602 3150.9597

HOCHCH2CH2CD20.Ectpt ------E(UM062X/Aug-CC-pVTZ) (Hartree): -382.13741398 Electronic state : 2-A Cartesian coordinates (Angs):

С	1.939941	-0.306288	-0.043998 0.054537		
С	-0.277420	-0.306288 0.795109 0.841180 -0.522116	0.204218		
С	-0.931955	-0.522116	0.240755		
0	-2 357334	-0 384119	0.418383		
0	-2.929968	0.042776 -0.251505 -1.302568 1.744451 1.377099	-0.665264		
0	3.297206	-0.251505			
н	1.511880	-1.302568	-0.024448		
Н	1.733897	1.744451	0.023800		
Н	-0.541629	1.377099	1.119589		
н			-0.621714		
Н	-0.772293	-1.080333 -1.110884 -1.135645	-0.681255		
H	-0.609342	-1.110884	1.098530		
H			-0.245271	0.0510100	
	l constants	(GHZ): 9.8556000 frequencies (cm-1):		0.9516100	
	.2076	106.6733		144.7125	
	.4354	191.3743		296.9736	
323	.3690	370.0179		543.0483	
668	.8520	773.9917	7	862.0336	
949.	. 6565	970.6268	3	991.1841	
1100	.9311	1106.9279	9	1182.2731	
	.8489	1238.4636		1285.5997	
	.8167	1339.1135		1355.0051	
	.0531	1421.4667		1490.5967	
	.8193	1787.9223		3055.0370	
	.8865 .5770	3089.4569 3191.1718		3148.9799 3919.9732	
		(Hartree): 0.11123		3313.3732	
Dero point	, correction	(1010100). 0.11120			
HOCHCHCH20	CH200.Ecttc				
		(Hartree): -382.13	876938		
Point grou					
	state : 2-				
	coordinates		0.000000		
C C		-1.802408	0.000000		
C	0.515982	-1.485695	0.000000		
C	-0.000000	-1.485695 -0.090714 0.979201	0.000000		
õ	0.681606	2.250581	0.000000		
0	-0.157836	3.238907	0.000000		
0	-1.288633	-3.057915	0.000000		
Н	-1.565508	-1.066926	0.000000		
Н	1.246994	-2.288398	0.000000		
Н	1.705699	-3.057915 -1.066926 -2.288398 0.056392	0.873368		
н	1.705699	0.056392	-0.873368		
Н	-0.628043		-0.890070		
н	-0.628043	0.945712 -3.703771	0.890070		
H	-0.5/50/4	(GHz): 9.0291200	0.000000	0 8018700	
Vibrationa	al harmonic .	frequencies (cm-1):	0.3110300	0.0310/00	
	.9734 ( A")			122.8267 ( A	)
	.4241 ( A")			288.7826 ( A	
	.1405 ( A')			526.8094 ( A	
	.7481 ( A')		) ( A")	849.9082 ( A'	
	.3574 ( A')		( A")	1031.1827 ( A	
	.6697 ( A")			1161.8411 ( A	
	.6135 ( A")			1296.4638 ( A	
	.5496 ( A")			1351.7050 ( A	
	.0158 ( A') .6102 ( A')			1498.7546 ( A 3055.2827 ( A	
3083		2004 1666	(		
	.1958 ( A')	2004 1666	(	3140.6048 ( A'	')
3162	.1958 ( A') .7702 ( A')	3084.1565 3218.6361	5 ( A") L ( A')		')
3162	.1958 ( A') .7702 ( A')	2004 1666	5 ( A") L ( A')	3140.6048 ( A'	')
3162 Zero-point	.1958 ( A') .7702 ( A')	3084.1565 3218.6361	5 ( A") L ( A')	3140.6048 ( A'	')
3162 Zero-point HOCHCHCH20	.1958 ( A') .7702 ( A') t correction CH200.Ecttt	3084.1565 3218.6361 (Hartree): 0.11147	5 ( A") L ( A') 76	3140.6048 ( A'	')
3162 Zero-point HOCHCHCH20 E(UM062X//	.1958 ( A') .7702 ( A') t correction CH200.Ecttt Aug-CC-pVTZ)	3084.1565 3218.6361	5 ( A") L ( A') 76	3140.6048 ( A'	')
3162 Zero-point HOCHCHCH20 E(UM062X/J Point grou	.1958 ( A') .7702 ( A') t correction CH200.Ecttt Aug-CC-pVTZ) up : CS	3084.1565 3218.6361 (Hartree): 0.11147 (Hartree): -382.13	5 ( A") L ( A') 76	3140.6048 ( A'	')
3162. Zero-point HOCHCHCH20 E(UM062X// Point grou Electronic	.1958 ( A') .7702 ( A') t correction CH200.Ecttt Aug-CC-pVTZ) ap : CS c state : 2-J	3084.1565 3218.6361 (Hartree): 0.11147 (Hartree): -382.13	5 ( A") L ( A') 76	3140.6048 ( A'	')
3162. Zero-point HOCHCHCH20 E(UM062X/A Point grou Electronic Cartesian	.1958 ( A') .7702 ( A') t correction CH200.Ecttt Aug-CC-pVTZ) up : CS c state : 2-J coordinates	3084.1565 3218.6361 (Hartree): 0.11147 (Hartree): -382.13 (Margs):	5 ( A") L ( A') 76 3700871	3140.6048 ( A'	')
3162. Zero-point HOCHCHCH20 E(UM062X// Point grou Electronic	.1958 ( A') .7702 ( A') t correction CH200.Ecttt Aug-CC-pVTZ) up : CS c state : 2-, coordinates -0.730667	3084.1565 3218.6361 (Hartree): 0.11147 (Hartree): -382.13 (Mags): -1.816974	5 ( A") 1 ( A?) 6 3700871 0.000000	3140.6048 ( A'	')
3162. Zero-point HOCHCHCH20 E(UMO62X// Point grou Electronic Cartesian C	.1958 ( A') .7702 ( A') t correction CH200.Ecttt Aug-CC-pVTZ) up : CS c state : 2-J coordinates	3084.1565 3218.6361 (Hartree): 0.11147 (Hartree): -382.13 (Hartree): -382.13 (Mags): -1.816974 -1.482173	5 ( A") L ( A') 76 3700871	3140.6048 ( A'	')
3162. Zero-point HOCHCHCH22 E(UM062X// Point grou Electronic Cartesian C	.1958 ( A') .7702 ( A') t correction CH200.Ecttt Aug-CC-pVTZ) up : CS c state : 2 coordinates -0.730667 0.550123	3084.1565 3218.6361 (Hartree): 0.11147 (Hartree): -382.13 (Hartree): -382.13 (Angs): -1.816974 -1.482173 -0.080256	5 ( A") 1 ( A?) 76 8700871 0.000000 0.000000	3140.6048 ( A'	')
3162. Zero-point HOCHCHCH2C E(UM062X// Point grou Electronic Cartesian C C C	.1958 ( A') .7702 ( A') t correction CH200.Ecttt Aug-CC-pVTZ) up : CS c state : 2-/ coordinates -0.730667 0.550123 1.078835	3084.1565 3218.6361 (Hartree): 0.11147 (Hartree): -382.13 (Angs): -1.816974 -1.482173 -0.080256 0.976032	5 ( A") 1 ( A') 6 8700871 0.000000 0.000000 0.000000	3140.6048 ( A'	')
3162. Zero-point HOCHCHCH2C E(UM062X// Point grou Electronic Cartesian C C C C C 0 0	.1958 ( A') .7702 ( A') t correction CH200.Ecttt Aug-CC-pVT2) up : CS c state : 2-, coordinates -0.730667 0.550123 1.078835 -0.000000 0.661347 -0.193057	3084.1565 3218.6361 (Hartree): 0.11147 (Hartree): -382.13 (Angs): -1.816974 -1.482173 -0.080256 0.976032 2.258959 3.234275	5 ( A") 1 ( A') 6 3700871 0.000000 0.000000 0.000000 0.000000 0.000000 0.000000	3140.6048 ( A'	')
3162 Zero-point HOCHCHCH20 E(UM062X// Point grot Electronic Cartesian C C C C C C C 0 0 0	.1958 ( A') .7702 ( A') t correction CH200.Ecttt Aug-CC-pVTZ) up: CS c state : 2- coordinates -0.730667 0.550123 1.078835 -0.000000 0.661347 -0.193057 -1.122947	3084.1565 3218.6361 (Hartree): 0.11147 (Hartree): -382.13 (Angs): -1.816974 -1.452173 -0.080256 0.976032 2.258959 3.234275 -3.123534	5 ( A") 1 ( A') 6 8700871 0.000000 0.000000 0.000000 0.000000 0.000000 0.000000 0.000000 0.000000	3140.6048 ( A'	')
3162 Zero-point HOCHCHCH20 E(UM062X// Point gro Electronic Cartesian C C C C C C C C C C C C C C C C C C C	.1958 ( A') .7702 ( A') t correction 2H200.Ecttl Aug-CC-pVT2) ap : CS c state : 2-, coordinates -0.730667 0.550123 1.07835 -0.00000 0.661347 -0.193057 -1.122947 -1.532954	3084.1565 3218.6361 (Hartree): 0.11147 (Hartree): -382.13 (Angs): -1.816974 -1.482173 -0.080256 0.976032 2.258959 3.234275 -3.123534 -1.087177	5 ( A") 1 ( A ² ) 6 3700871 0.000000 0.000000 0.000000 0.000000 0.000000 0.000000 0.000000 0.000000 0.000000	3140.6048 ( A'	')
3162 Zero-point HOCHCHCH2C Fe(UM062X// Point grou Electronic Cartesian C C C C C C C C C C H H H	.1958 ( A') .7702 ( A') t correction CH200.Ecttt Aug-CC-pVT2) up : CS c state : 2-, coordinates -0.73067 0.550123 1.078835 -0.000000 0.661347 -0.193057 -1.122947 1.532954 1.278914	3084.1565 3218.6361 (Hartree): 0.11147 (Hartree): -382.13 (Hartree): -382.13 (Angs): -1.816974 -1.482173 -0.080256 0.976032 2.258959 3.234275 -3.123534 -1.087177 -2.283852	5 ( A") 1 ( A') 6 3700871 0.000000 0.000000 0.000000 0.000000 0.000000 0.000000 0.000000 0.000000 0.000000 0.000000	3140.6048 ( A'	')
3162 Zero-point HOCHCHCH20 ECUMO62X// Point grou Electronic Cartesian C C C C C C C C C C C C C C H H H	.1958 ( A') .7702 ( A') t correction CH200.Ecttt Aug-CC-pVTZ) up: CS c state : 2 coordinates -0.730667 0.550123 1.078835 -0.000000 0.661347 -0.193057 -1.122947 -1.52254 1.278914 1.717525	3084.1565 3218.6361 (Hartree): 0.11147 (Hartree): -382.13 (Mags): -1.816974 -1.482173 -0.080256 0.976032 2.258559 3.234275 -3.123534 -1.087177 -2.283852 0.073764	5 ( A") 1 ( A') 6 3700871 0.000000 0.000000 0.000000 0.000000 0.000000 0.000000 0.000000 0.000000 0.000000 0.000000 0.000000 0.873326	3140.6048 ( A'	')
3162 Zero-point HOCHCHCH20 E(UMO62X// Point gro Electronic Cartesian C C C C C C C C C H H H H H	.1958 ( A') .7702 ( A') t correction CH200 Ecttl DH200 Ecttl CS c state : 2 coordinates -0.730667 0.550123 .0550123 .0550123 .078835 -0.00000 0.661347 -0.193057 -1.122947 -1.532954 1.278914 1.717525	3084.1566 3218.6361 (Hartree): 0.11147 (Hartree): -382.13 (Angs): -1.816974 -1.482173 -0.080256 0.976032 2.258959 3.234275 -3.123534 -1.087177 -2.283852 0.073764	5 ( A") 1 ( A ² ) 6 3700871 0.000000 0.000000 0.000000 0.000000 0.000000 0.000000 0.000000 0.000000 0.000000 0.000000 0.000000 0.000000 0.000000 0.000000 0.000000 0.000000 0.000000 0.000000 0.000000 0.000000 0.000000 0.000000 0.000000 0.000000 0.000000 0.000000 0.000000 0.000000 0.000000 0.000000 0.000000 0.000000 0.000000 0.000000 0.000000 0.000000 0.000000 0.000000 0.000000 0.000000 0.000000 0.000000 0.000000 0.000000 0.000000 0.000000 0.000000 0.000000 0.000000 0.000000 0.000000 0.000000 0.000000 0.000000 0.000000 0.000000 0.000000 0.000000 0.000000 0.000000 0.000000 0.000000 0.000000 0.000000 0.000000 0.000000 0.000000 0.000000 0.000000 0.000000 0.000000 0.000000 0.000000 0.000000 0.000000 0.000000 0.000000 0.000000 0.000000 0.000000 0.000000 0.000000 0.000000 0.000000 0.000000 0.000000 0.000000 0.000000 0.000000 0.000000 0.000000 0.000000 0.000000 0.000000 0.000000 0.000000 0.000000 0.000000 0.000000 0.000000 0.000000 0.000000 0.000000 0.000000 0.000000 0.000000 0.000000 0.000000 0.000000 0.000000 0.000000 0.000000 0.000000 0.000000 0.000000 0.000000 0.000000 0.000000 0.000000 0.000000 0.000000 0.000000 0.000000 0.000000 0.000000 0.000000 0.000000 0.000000 0.000000 0.000000 0.000000 0.000000 0.000000 0.000000 0.000000 0.000000 0.000000 0.000000 0.000000 0.000000 0.000000 0.000000 0.000000 0.000000 0.000000 0.000000 0.000000 0.000000 0.000000 0.000000 0.000000 0.000000 0.000000 0.0000000 0.000000 0.000000 0.000000 0.000000 0.000000 0.0000000 0.000000 0.000000 0.000000 0.000000 0.000000 0.000000 0.0000000 0.00000000	3140.6048 ( A'	')
3162 Zero-point HOCHCHCH20 ECUMO62X// Point grou Electronic Cartesian C C C C C C C C C C C C C C H H H	.1958 ( A') .7702 ( A') t correction CH200.Ecttt Aug-CC-pVT2) up : CS c state : 2-, coordinates -0.730667 0.550123 1.078835 -0.000000 0.661347 -0.193057 -1.122947 -1.522954 1.278914 1.717525 -0.627193	3084.1566 3218.6361 (Hartree): 0.11147 (Hartree): -382.13 (Mags): -1.816974 -1.482173 -0.080256 0.976032 2.258959 3.234275 -3.123534 -1.087177 -2.283852 0.073764 0.073764 0.073764	5 ( A") 1 ( A') 5 6 3700871 0.000000 0.000000 0.000000 0.000000 0.000000 0.000000 0.000000 0.000000 0.000000 0.000000 0.000000 0.000000 0.000000 0.000000 0.000000 0.000000 0.000000 0.000000 0.000000 0.000000 0.000000 0.000000 0.000000 0.000000 0.000000 0.000000 0.000000 0.000000 0.000000 0.000000 0.000000 0.000000 0.000000 0.000000 0.000000 0.000000 0.000000 0.000000 0.000000 0.000000 0.000000 0.000000 0.000000 0.000000 0.000000 0.000000 0.000000 0.000000 0.000000 0.000000 0.000000 0.000000 0.000000 0.000000 0.000000 0.000000 0.000000 0.000000 0.000000 0.000000 0.000000 0.000000 0.000000 0.000000 0.000000 0.000000 0.000000 0.000000 0.000000 0.000000 0.000000 0.000000 0.000000 0.000000 0.000000 0.000000 0.000000 0.000000 0.000000 0.000000 0.000000 0.000000 0.000000 0.000000 0.000000 0.000000 0.000000 0.000000 0.000000 0.000000 0.000000 0.000000 0.000000 0.000000 0.000000 0.000000 0.000000 0.000000 0.000000 0.000000 0.000000 0.000000 0.000000 0.000000 0.000000 0.000000 0.000000 0.000000 0.000000 0.000000 0.000000 0.000000 0.000000 0.000000 0.000000 0.000000 0.000000 0.000000 0.000000 0.000000 0.000000 0.000000 0.000000 0.000000 0.000000 0.000000 0.000000 0.000000 0.000000 0.000000 0.000000 0.000000 0.000000 0.000000 0.000000 0.000000 0.000000 0.000000 0.000000 0.000000 0.000000 0.000000 0.000000 0.000000 0.000000 0.000000 0.000000 0.000000 0.000000 0.000000 0.000000 0.000000 0.000000 0.0000000 0.000000 0.000000 0.000000 0.000000 0.000000 0.0000000 0.000000 0.000000 0.000000 0.0000000 0.00000000	3140.6048 ( A'	')
3162 Zero-point HOCHCHCH2C Feintgrou Electronic Cartesian C C C C C C C C C C H H H H H H H	.1958 ( A') .7702 ( A') t correction CH200.Ecttt Aug-CC-pVT2) up: CS c state : 2 coordinates -0.730667 0.550123 1.078835 -0.000000 0.661347 -1.122947 -1.152954 1.278914 1.278914 1.278914 1.717525 0.627193 -0.627193	3084.1565 3218.6361 (Hartree): 0.11147 (Hartree): -382.13 (" (Angs): -1.816974 -1.482173 -0.080256 0.976032 2.258959 3.234275 -3.123534 -1.087177 -2.283852 0.073764 0.073764 0.934602	5 ( A") 1 ( A') 6 3700871 0.000000 0.000000 0.000000 0.000000 0.000000 0.000000 0.000000 0.000000 0.000000 0.000000 0.000000 0.000000 0.000000 0.000000 0.000000 0.000000 0.000000 0.000000 0.000000 0.000000 0.000000 0.000000 0.000000 0.000000 0.000000 0.000000 0.000000 0.000000 0.000000 0.000000 0.000000 0.000000 0.000000 0.000000 0.000000 0.000000 0.000000 0.000000 0.000000 0.000000 0.000000 0.000000 0.000000 0.000000 0.000000 0.000000 0.000000 0.000000 0.000000 0.000000 0.000000 0.000000 0.000000 0.000000 0.000000 0.000000 0.000000 0.000000 0.000000 0.000000 0.000000 0.000000 0.000000 0.000000 0.000000 0.000000 0.000000 0.000000 0.000000 0.000000 0.000000 0.000000 0.000000 0.000000 0.000000 0.000000 0.000000 0.000000 0.000000 0.000000 0.000000 0.000000 0.000000 0.000000 0.000000 0.000000 0.000000 0.000000 0.000000 0.000000 0.000000 0.000000 0.000000 0.000000 0.000000 0.000000 0.000000 0.000000 0.000000 0.000000 0.000000 0.000000 0.000000 0.000000 0.000000 0.000000 0.000000 0.000000 0.000000 0.000000 0.000000 0.000000 0.000000 0.000000 0.000000 0.000000 0.000000 0.000000 0.000000 0.000000 0.000000 0.000000 0.000000 0.000000 0.000000 0.000000 0.000000 0.000000 0.000000 0.000000 0.000000 0.000000 0.000000 0.000000 0.000000 0.000000 0.000000 0.000000 0.000000 0.000000 0.000000 0.000000 0.000000 0.000000 0.000000 0.000000 0.000000 0.000000 0.000000 0.000000 0.000000 0.000000 0.000000 0.000000 0.000000 0.000000 0.000000 0.000000 0.0000000 0.000000 0.000000 0.000000 0.000000 0.000000 0.000000 0.0000000 0.000000 0.0000000 0.00000000	3140.6048 ( A'	')
3162 Zero-point HOCHCHCH20 E(UMO62X// Point grou Electronic C C C C C C C C C C O 0 0 H H H H H H H H	.1958 ( A') .7702 ( A') t correction 2H200 Ecttl Aug-CC-pVTZ) up : CS c state : 2 coordinates -0.730667 0.550123 1.078835 -0.000000 0.661347 -0.193057 -1.122947 -1.532954 1.278914 1.717525 -0.627193 -0.627193 -2.079119	3084.1566 3218.6361 (Hartree): 0.11147 (Hartree): -382.13 (Angs): -1.816974 -1.462173 -0.080256 0.976032 2.258959 3.234275 -3.123534 -1.087177 -2.283852 0.073764 0.073764 0.934602 -3.183081	5 ( A") 1 ( A') 6 3700871 0.000000 0.000000 0.000000 0.000000 0.000000 0.000000 0.000000 0.000000 0.000000 0.000000 0.000000 0.000000 0.000000 0.873326 -0.890543 0.890543 0.000000	3140.6048 ( A' 3860.5767 ( A	')
3162. Zero-point HOCHCHCH2C Feint grou Electronic Cartesian C C C C C C C C 0 0 H H H H H H H H H H	.1958 ( A') .7702 ( A') t correction CH200.Ecttt Aug-CC-pVT2) up : CS c state : 2-, coordinates -0.730667 0.550123 1.078835 -0.000000 0.661347 -0.193057 -1.122947 -1.522954 1.278914 1.278914 1.717525 -0.627193 -0.627193 -2.079119 l constants	3084.1565 3218.6361 (Hartree): 0.11147 (Hartree): -382.13 (" (Angs): -1.816974 -1.482173 -0.080256 0.976032 2.258959 3.234275 -3.123534 -1.087177 -2.283852 0.073764 0.073764 0.934602	5 ( A") 6 ( A') 6 ( A') 7 (A') 7 (A')	3140.6048 ( A' 3860.5767 ( A	')
3162 Zero-point HOCHCHCH20 ECUMO62X// Point grou Electronic C C C C C C C C C C C C O 0 0 H H H H H H H H H H H H H H H T H T	.1958 ( A') .7702 ( A') t correction 2H200.Ecttl Aug-CC-pVTZ) up : CS c state : 2 coordinates -0.730667 0.550123 1.078835 -0.000000 0.661347 -0.193057 -1.122947 1.532954 1.278914 1.717525 -0.627193 -0.627193 -2.079119 l constants al harmonic : .1147 ( A")	3084.1565 3218.6361 (Hartree): 0.11147 (Hartree): 0.11147 (Angs): -1.816974 -1.482173 -0.080256 0.976032 2.258959 3.234275 -3.123534 -1.087177 -2.283852 0.073764 0.073764 0.934602 0.934602 0.334602 -3.183081 (GHz): 9.0451300	5 ( A") 1 ( A') 6 3700871 0.000000 0.000000 0.000000 0.000000 0.000000 0.000000 0.000000 0.000000 0.000000 0.000000 0.000000 0.000000 0.000000 0.0873326 -0.887326 -0.890543 0.890543 0.000000 0.09756500	3140.6048 ( A' 3860.5767 ( A	') ')
3162 Zero-point HOCHCHCH20 Feint grou Electronic Cartesian C C C C C C C C C C O O H H H H H H H H	.1958 ( A') .7702 ( A') t correction CH200.Ecttt Aug-CC-pVT2) up : CS c state : 2-, coordinates -0.730667 0.550123 1.078835 -0.000000 0.661347 -0.193057 -1.122947 -1.532954 1.278914 1.278914 1.278914 1.278914 1.278914 1.278914 1.278914 1.278914 1.278914 1.278914 1.278914 1.278914 1.278914 1.278914 1.278914 1.278914 1.278914 1.278914 1.278914 1.278914 1.278914 1.278914 1.278914 1.278914 1.278914 1.278914 1.278914 1.278914 1.278914 1.278914 1.278914 1.278914 1.278914 1.278914 1.278914 1.278914 1.278914 1.278914 1.278914 1.278914 1.278914 1.278914 1.278914 1.278914 1.278914 1.278914 1.278914 1.278914 1.278914 1.278914 1.278914 1.278914 1.278914 1.278914 1.278914 1.278914 1.278914 1.278914 1.278914 1.278914 1.278914 1.278914 1.278914 1.278914 1.278914 1.278914 1.278914 1.278914 1.278914 1.278914 1.278914 1.278914 1.278914 1.278914 1.278914 1.278914 1.278914 1.278914 1.278914 1.278914 1.278914 1.278914 1.278914 1.278914 1.278914 1.278914 1.278914 1.278914 1.278914 1.278914 1.278914 1.278914 1.278914 1.278914 1.278914 1.278914 1.278914 1.278914 1.278914 1.278914 1.278914 1.278914 1.278914 1.278914 1.278914 1.278914 1.278914 1.278914 1.278914 1.278914 1.278914 1.278914 1.278914 1.278914 1.278914 1.278914 1.278914 1.278914 1.278914 1.278914 1.278914 1.278914 1.278914 1.278914 1.278914 1.278914 1.278914 1.278914 1.278914 1.278914 1.278914 1.278914 1.278914 1.278914 1.278914 1.278914 1.278914 1.278914 1.278914 1.278914 1.278914 1.278914 1.278914 1.278914 1.278914 1.278914 1.278914 1.278914 1.278914 1.278914 1.278914 1.278914 1.278914 1.278914 1.278914 1.278914 1.278914 1.278914 1.278914 1.278914 1.278914 1.278914 1.278914 1.278914 1.278914 1.278914 1.278914 1.278914 1.278914 1.278914 1.278914 1.278914 1.278914 1.278914 1.278914 1.278914 1.278914 1.278914 1.278914 1.278914 1.278914 1.278914 1.278914 1.278914 1.278914 1.278914 1.278914 1.278914 1.278914 1.278914 1.278914 1.278914 1.278914 1.278914 1.278914 1.278914 1.278914 1.278914 1.278914 1.278914 1.278914 1.278914 1.278914 1.278914 1.278914 1.278914 1.278914 1.278914 1	3084.1565 3218.6361 (Hartree): 0.11147 (Hartree): 0.11147 (Angs): -1.816974 -1.482173 -0.080256 0.976032 2.258959 3.234275 -3.123534 -1.087177 -2.283852 0.073764 0.073764 0.934602 0.334602 0.334602 0.334602 0.334602 0.334602 0.334602 0.334602 0.334602 0.334602 0.334602 0.334602 0.334602 0.334602 0.334602 0.334602 0.334602 0.334602 0.334602 0.334602 0.334602 0.334602 0.334602 0.334602 0.334602 0.334602 0.334602 0.334602 0.334602 0.334602 0.334602 0.334602 0.334602 0.334602 0.334602 0.334602 0.334602 0.334602 0.334602 0.334602 0.334602 0.334602 0.334602 0.334602 0.334602 0.334602 0.334602 0.334602 0.34602 0.34602 0.34602 0.34602 0.34602 0.34602 0.34602 0.34602 0.34602 0.34602 0.34602 0.34602 0.34602 0.34602 0.34602 0.34602 0.34602 0.34602 0.34602 0.34602 0.34602 0.34602 0.34602 0.34602 0.34602 0.34602 0.34602 0.34602 0.34602 0.34602 0.34602 0.34602 0.34602 0.34602 0.34602 0.34602 0.34602 0.34602 0.34602 0.34602 0.34602 0.34602 0.34602 0.34602 0.34602 0.34602 0.34602 0.34602 0.34602 0.34602 0.34602 0.34602 0.34602 0.34602 0.34602 0.34602 0.34602 0.34602 0.34602 0.34602 0.34602 0.34602 0.34602 0.34602 0.34602 0.34602 0.34602 0.34602 0.34602 0.34602 0.34602 0.34602 0.34602 0.34602 0.34602 0.34602 0.34602 0.34602 0.34602 0.34602 0.34602 0.34602 0.34602 0.34602 0.34602 0.34602 0.34602 0.34602 0.34602 0.34602 0.34602 0.34602 0.34602 0.34602 0.34602 0.34602 0.34602 0.34602 0.34602 0.34602 0.34602 0.34602 0.34602 0.34602 0.34602 0.34602 0.34602 0.34602 0.34602 0.34602 0.34602 0.34602 0.34602 0.34602 0.34602 0.34602 0.34602 0.34602 0.34602 0.34602 0.34602 0.34602 0.34602 0.34602 0.34602 0.34602 0.34602 0.34602 0.34602 0.34602 0.34602 0.34602 0.34602 0.34602 0.34602 0.34602 0.34602 0.34602 0.34602 0.34602 0.34602 0.34602 0.34602 0.34602 0.34602 0.34602 0.34602 0.34602 0.34602 0.34602 0.34602 0.34602 0.34602 0.34602 0.34602 0.34602 0.34602 0.34602 0.34602 0.34602 0.34602 0.34602 0.34602 0.34602 0.34602 0.34602 0.34602 0.34602 0.34602 0.34602 0.34602 0.34602 0.34602 0.34602 0.34602 0.34602 0.34602 0.34602 0.34602 0.34602 0.3	5 ( A") 6 ( A') 6 ( A') 7 (	3140.6048 ( A' 3860.5767 ( A' 0.8903900 123.3877 ( A' 288.1418 ( A'	
3162 Zero-point HOCHCHCH22 ECUM062X// Point grou Electronic C C C C C C C C C C C C O O H H H H H H H H H H H H H H Stational Vibrational 78 1411. 304	.1958 ( A') .7702 ( A') t correction CH200.Ecttt Aug-CC-pVT2) up : CS c state : 2 coordinates -0.730667 0.550123 1.078835 -0.000000 0.661347 -0.193057 -1.122947 -1.522954 1.278914 1.278914 1.717525 1.717525 1.717525 0.627193 -0.627193 -0.627193 1.constants al harmonic : .1147 ( A") .6512 ( A")	3084.1565 3218.6361 (Hartree): 0.11147 (Hartree): 0.11147 (Angs): -1.816974 -1.482173 -0.080256 0.976032 2.258959 3.234275 -3.123534 -1.087177 -2.283852 0.073764 0.0334602 0.934602 -3.183081 (GHz): 9.0451300 frequencies (cm-1): 105.6336 214.4010 364.9563	5 ( A") 1 ( A') 6 3700871 0.000000 0.000000 0.000000 0.000000 0.000000 0.000000 0.000000 0.000000 0.000000 0.000000 0.000000 0.000000 0.000000 0.000000 0.000000 0.000000 0.000000 0.000000 0.000000 0.000000 0.000000 0.000000 0.000000 0.000000 0.000000 0.000000 0.000000 0.000000 0.000000 0.000000 0.000000 0.000000 0.000000 0.000000 0.000000 0.000000 0.000000 0.000000 0.000000 0.000000 0.000000 0.000000 0.000000 0.000000 0.000000 0.000000 0.000000 0.000000 0.000000 0.000000 0.000000 0.000000 0.000000 0.000000 0.000000 0.000000 0.000000 0.000000 0.000000 0.000000 0.000000 0.000000 0.000000 0.000000 0.000000 0.000000 0.000000 0.000000 0.000000 0.000000 0.000000 0.000000 0.000000 0.000000 0.000000 0.000000 0.000000 0.000000 0.000000 0.000000 0.000000 0.000000 0.000000 0.000000 0.000000 0.000000 0.000000 0.000000 0.000000 0.000000 0.000000 0.000000 0.000000 0.000000 0.000000 0.000000 0.000000 0.000000 0.000000 0.000000 0.000000 0.000000 0.000000 0.000000 0.000000 0.000000 0.000000 0.000000 0.000000 0.000000 0.000000 0.000000 0.000000 0.000000 0.000000 0.000000 0.000000 0.000000 0.000000 0.000000 0.000000 0.000000 0.000000 0.000000 0.000000 0.000000 0.000000 0.000000 0.000000 0.000000 0.000000 0.000000 0.000000 0.000000 0.000000 0.00000 0.00000 0.00000 0.00000 0.00000 0.00000 0.00000 0.00000 0.00000 0.00000 0.00000 0.00000 0.00000 0.00000 0.00000 0.00000 0.00000 0.00000 0.00000 0.00000 0.00000 0.00000 0.00000 0.00000 0.00000 0.00000 0.00000 0.00000 0.00000 0.00000 0.00000 0.00000 0.00000 0.00000 0.00000 0.00000 0.00000 0.00000 0.000000 0.000000 0.000000 0.000000 0.000000 0.000000 0.000000 0.000000 0.000000 0.000000 0.000000 0.000000 0.000000 0.000000 0.000000 0.000000 0.000000 0.000000 0.000000 0.000000 0.000000 0.000000 0.000000 0.000000 0.000000 0.000000 0.0000000 0.00000000	3140.6048 ( A' 3860.5767 ( A' 0.8903900 123.3877 ( A' 288.1418 ( A' 524.9464 ( A'	
3162. Zero-point HOCHCHCH22 ECUM062X// Point grou Electronic C C C C C C C C C C C C C C O 0 0 H H H H H H H H H H H H H H H H H	.1958 ( A') .7702 ( A') t correction CH200.Ecttt Aug-CC-pVTZ) up: CS c state : 2 coordinates -0.730667 0.550123 1.078835 -0.000000 0.661347 -0.193057 -1.122947 -1.532954 1.717525 1.717525 -0.627193 -2.079119 l constants -2.079119 l constants -1.147 ( A") .9511 ( A")	3084.1565 3218.6361 (Hartree): 0.11147 (Hartree): 0.11147 (Angs): -1.816974 -1.482173 -0.080256 0.976032 2.258959 3.234275 -3.123534 -1.087177 -2.283852 0.073764 0.934602 -3.183081 (GHz): 9.0451300 frequencies (cm-1): 105.6336 214.4010 364.9563 765.6786	5 ( A") 1 ( A') 6 8700871 8700871 8700871 8700800 0.000000 0.000000 0.000000 0.000000 0.000000 0.000000 0.000000 0.000000 0.000000 0.000000 0.000000 0.000000 0.000000 0.000000 0.000000 0.000000 0.000000 0.000000 0.000000 0.000000 0.000000 0.000000 0.000000 0.000000 0.000000 0.000000 0.000000 0.000000 0.000000 0.000000 0.000000 0.000000 0.000000 0.000000 0.000000 0.000000 0.000000 0.000000 0.000000 0.000000 0.000000 0.000000 0.000000 0.000000 0.000000 0.000000 0.000000 0.000000 0.000000 0.000000 0.000000 0.000000 0.000000 0.000000 0.000000 0.000000 0.000000 0.000000 0.000000 0.000000 0.000000 0.000000 0.000000 0.000000 0.000000 0.000000 0.000000 0.000000 0.000000 0.000000 0.000000 0.000000 0.000000 0.000000 0.000000 0.000000 0.000000 0.000000 0.000000 0.000000 0.000000 0.000000 0.00756500 5 ( A") 5 ( A	3140.6048 ( A' 3860.5767 ( A' 3860.5767 ( A' 288.1418 ( A' 524.9464 ( A' 855.0770 ( A'	
3162. Zero-point HOCHCHCH22 ECUM062X// Point grou Electronic C C C C C C C C C C C C C C O 0 0 H H H H H H H H H H H H H H H H H	.1958 ( A') .7702 ( A') t correction CH200.Ecttt Aug-CC-pVT2) up : CS c state : 2 coordinates -0.730667 0.550123 1.078835 -0.000000 0.661347 -0.193057 -1.122947 -1.522954 1.278914 1.278914 1.717525 1.717525 1.717525 0.627193 -0.627193 -0.627193 1.constants al harmonic : .1147 ( A") .6512 ( A")	3084.1565 3218.6361 (Hartree): 0.11147 (Hartree): 0.11147 (Angs): -1.816974 -1.482173 -0.080256 0.976032 2.258959 3.234275 -3.123534 -1.087177 -2.283852 0.073764 0.0334602 0.934602 -3.183081 (GHz): 9.0451300 frequencies (cm-1): 105.6336 214.4010 364.9563	5 ( A") 1 ( A') 6 8700871 8700871 8700871 8700800 0.000000 0.000000 0.000000 0.000000 0.000000 0.000000 0.000000 0.000000 0.000000 0.000000 0.000000 0.000000 0.000000 0.000000 0.000000 0.000000 0.000000 0.000000 0.000000 0.000000 0.000000 0.000000 0.000000 0.000000 0.000000 0.000000 0.000000 0.000000 0.000000 0.000000 0.000000 0.000000 0.000000 0.000000 0.000000 0.000000 0.000000 0.000000 0.000000 0.000000 0.000000 0.000000 0.000000 0.000000 0.000000 0.000000 0.000000 0.000000 0.000000 0.000000 0.000000 0.000000 0.000000 0.000000 0.000000 0.000000 0.000000 0.000000 0.000000 0.000000 0.000000 0.000000 0.000000 0.000000 0.000000 0.000000 0.000000 0.000000 0.000000 0.000000 0.000000 0.000000 0.000000 0.000000 0.000000 0.000000 0.000000 0.000000 0.000000 0.000000 0.000000 0.000000 0.00756500 5 ( A") 5 ( A	3140.6048 ( A' 3860.5767 ( A' 0.8903900 123.3877 ( A' 288.1418 ( A' 524.9464 ( A'	

С

1.939941

-0.306288

-0.043998

1082.5480 ( A")	1124.5327 (	A') 118	34.5187 (	A')
1224.9998 ( A')	1228.0631 (	A") 129	96.3103 (	A')
1306.9655 ( A")	1329.6117 (	A') 13	56.7021 (	A')
1384.6632 ( A')	1429.1669 (	A') 149	97.5473 (	A')
1511.9850 ( A')	1787.3630 (	A') 30!	54.9617 (	A')
3080.6423 ( A')	3083.6770 (	A") 31:	37.9846 (	A")
3181.5268 ( A')	3193.1579 (	A') 39:	19.4957 (	A')
Zero-point correction	(Hartree): 0.111136			

# 177

neononeneneoneoneoneoneone

E(CCSD(T)/Aug-CC-pVTZ) (Hartree): -381.59741321 E(CCSD/Aug-CC-pVTZ) (Hartree): -381.53562656 T1 diagnostic: 0.021635 T1 diagnostic: 0.021635 E(MP2/Aug-CC-pVT2) (Hartree): -381.49135115 E(MP3/Aug-CC-pVT2) (Hartree): -381.52284012 E(PMP2/Aug-CC-pVT2) (Hartree): -381.52470252 E(PUHF/Aug-CC-pVT2) (Hartree): -380.13366994 E(UHF/Aug-CC-pVT2) (Hartree): -380.13262112 E(UM062X/Aug-CC-pVT2) (Hartree): -382.14077322 Electronic state : 2-A Cartesian coordinates (Angs): Cartesian coordinates (Angs): C 1.710511 -0.236631 0.326987 С 0.944346 0.767676 -0.075868 0.572448 -0.364970 1.093381 C C -1.559565 0.810304 -0.322689 0 -1.648835 -0.595790 -0.641420 0 -1.913557 -1.302412 0.413399 0 2.897580 -0.615656 -0.206873 H H 1.435802 -0.870144 1,161279 1.254587 1.369726 -0.925861 н -0.486348 0.518270 1,490682 -0.411223 2.150053 0.846885 H 1.093650 Н 0.152897 H -1.469744 1.294969 -1.293789 -0.054046 3.111038 -0.958204 Н Rotational constants (GHz): 4.8942000 1.4051200 1.2198500 Vibrational harmonic frequencies (cm-1): 48.4327 73.9465 138.6868 282.0698 203.0000 338.0806 432.5349 576.6960 464.7401 817.7682 534.2373 871.9379 917.7207 1056.1982 978.5767 1130.6006 989.2948 1160.8082 1215.2377 1308.6740 1261.8162 1341.0988 1278.7131 1362.0063 1409.4212 1764.6782 1399.2443 1476.6644 3063.6467 1490.7193 3117.6738 3205.8634 3091.5359 3151.0787 3153.2238 3858.7646 Zero-point correction (Hartree): 0.111551

#### HOCHCHCH2CH2OO.Egppt

E(UM062X/Aug-CC-pVTZ) (Hartree): -382.13943708 Electronic state: 2-A Cartesian coordinates (Angs): C 1.687236 -0.201097 0.290896 C 0.928303 0.817527 -0.079823 C -0.388725 1.111221 0.566132 C -1.573046 0.788725 -0.329917 0 -1.625150 -0.623845 -0.632210

C	-1.573040	0.100120	-0.329917	
0	-1.625150	-0.623845	-0.632210	
0	-1.858347	-1.327385	0.431741	
0	2.875457	-0.478173	-0.312634	
Н	1.391623	-0.864289	1.097960	
Н	1.258737	1.441503	-0.902645	
Н	-0.499833	0.540022	1.488258	
Н	-0.463606	2.168069	0.832364	
Н	-2.520100	1.052277	0.139199	
Н	-1.491630	1.262981	-1.306601	
Н	3.266520	-1.263601	0.072556	
Rotational	constants	(GHz): 4.8400900	1.4303100	1.2324500
Vibrational	l harmonic f	frequencies (cm-1):		
47.9	9251	75.1564		145.3360
199.4	4227	255.2148		299.2435
337.	1138	454.6666		532.7269
576.	7199	824.7387		880.4943
914.9	9683	965.1112		979.4742
1051.9	9435	1134.6384		1179.6874
1207.3	3830	1246.9137		1270.9962
1304.0	0541	1339.5274		1365.6406
1395.8	8855	1399.3995		1477.7779
1490.		1787.2229		3065.8359
3092.	1485	3116.9292		3153.6702
3169.3	3150	3183.6903		3915.4862

Zero-point correction (Hartree): 0.111259

HOCHCHCH2CH2OO.Egptt

E(UM062X/Aug-CC-pVTZ) (Hartree): -382.13810416 Electronic state : 2-A

Cartesian coordinates (Angs):

C C -0.348775 1.054218 0.635267 -0.127526 1.310639 0.274269 C C D -1.450685 -0.222213 0.761239 -1.582532 -0.580829 0.295585 0 -2.656826-1.158544-0.143306-0.254017 1.388712 0 2.936654 -0.767166 Н 1.728227 -0.344927 1.232642 0.780890 -1.408353 1.360925 н Η Н -0.117389 2.380612 1.331426 0.054960 Η -1.494215 3.386003 н 0.695959 -1.308917 -1.326284 0.381331 Η Rotational constants (GHz): 5.3088800 1.2317300 1.0613900 Vibrational harmonic frequencies (cm-1): 44.1585 188.9176 72.5962 110.5274 240.8283 278.9011 332.8114 396.6938 537.4121 566.3702 818.6533 871.5105 917.0749 1067.3404 963.8968 1031.6287 1123.0761 1179.5649 1205 2590 1250 2644 1276 6812 1299.0977 1337.7871 1364.5492 1392.9945 1406.0468 1473.0211 1500.3771 1790.1720 3062.0313 3083.9850 3105.3708 3142.0309 3170.7630 3183.3007 3917.6972 Zero-point correction (Hartree): 0.110954 HOCHCHCH2CH2OO.Elmmc E(CCSD(T)/Aug-CC-pVTZ) (Hartree): -381.59783370 E(CCSD/Aug-CC-pVTZ) (Hartree): -381.53613947 T1 diagnostic: 0.021613 E(MP2/Aug-CC-pVTZ) (Hartree): -381.49167334 E(MP3/Aug-CC-pVTZ) (Hartree): -381.52332066 E(MP3/Aug-CC-pVIZ) (Hartree): -381.5232066 E(PMP2/Aug-CC-pVIZ) (Hartree): -381.49483364 E(PMP3/Aug-CC-pVIZ) (Hartree): -381.52518461 E(PUHF/Aug-CC-pVIZ) (Hartree): -380.12467350 E(UHF/Aug-CC-pVIZ) (Hartree): -380.12952628 E(UM652X/Aug-CC-pVIZ) (Hartree): -382.14119558 Elactronic.ctata.2a Electronic state : 2-A Cartesian coordinates (Angs): C 2.124153 0.276916 -0.042485 С 0.874173 -0.099991 0.871925 -0.272337 -0.502115 С C O -1.331538 0.777029 0.551962 0.557753 -0.543726 -1.920688 -0.511793 0.177972 Ο -2.625917-0.751207 -0.535457 3.188259 0 н 2,419325 1.318728 -0.015007 0.628268 -1.157591 -0.294153 Η н 0.142333 -0.708634 1.893574 -0.495348 -1.475186 0.706852 Н н -0.933191 0.894050 1.558058 -2.137311 0.372899 1.487177 н 2,906379 -1.454950 0.147128 Rotational constants (GHz): 7.1870100 1.0976100 1.0399700 Vibrational harmonic frequencies (cm-1): 56.8155 83.9327 145.6926 184.7958 282,8152 330,2073 441.3317 475.5827 532.5543 584,2154 819,8312 856.1046 908.1255 989.8147 997.8385 1093.6706 1120.4717 1158.1126 1207.1273 1245.8661 1294.7724 1306.4289 1340.7014 1365.5644 1394.4322 1413.1006 1474.5714 1489.2539 1763.9730 3068.0372 3093.6743 3112.8341 3158.6898 3163.9251 3203.8754 3858.7945 Zero-point correction (Hartree): 0.111670 HOCHCHCH2CH2OO.Elmmt E(UM062X/Aug-CC-pVTZ) (Hartree): -382.13870637 Electronic state : 2-A Cartesian coordinates (Angs): C 2.125235 0.248322 -0.058651 -0.128232 0.845137 С 0.872717 -0.259321-0.498006 С -0.238762 С -1.328976 0.766348 0.557172 -0.538911 -1.950491 0 0 -2.674554 -0.711942-0.511242 -0.649485 3.126265 0.162286 0 2.416229 0.636743 1.294412 -1.185922 -0.065456 -0.247669 н н н 0.146936 1.866620 -0.504487 -0.709261 0.670049 -1.467856 н н -0.9270130.865361 1.563809 -2.117523 1.497240 0.384897

Η Н

3.962841

-0.194512

0.267517

1.871289

-0.153176

0.329989

		GHz): 7.4165000	1.0823000	1.0299300
		requencies (cm-1):		
	1094	83.5004		145.1692
	0405	261.2688		283.6740
	9772	473.3522		529.3861
	8470	819.7825		865.7344
	1426	967.9874		997.4035
1095.		1120.2871		1176.8371
1197.		1237.6120		1272.9478
1306.		1339.9534		1366.4940
1393.		1401.3962		1474.2716
1488.		1786.6412		3064.6038
3092.		3109.0438		3157.2482
3166.		3193.1663	_	3917.7310
Zero-point	correction	(Hartree): 0.11129	D .	
	H200.Elmpc			
	~~~~~~~~~	(		
		(Hartree): -382.140	045498	
	state : 2-A			
	coordinates		0 147057	
c c		0.290723	0.147957 -0.378955	
c	0.783071 -0.267488	0.146789 1.210011		
c			-0.300446	
0	-1.511384 -2.173244		0.459024	
			-0.251029	
0	-1.760532 2.994221		0.130963	
0 H	2.994221		0.132025 0.657647	
н	0.524123		-0.880382	
Н	0.524125		0.204050	
н	-0.576875		-1.299715	
Н	-1.276596		1.454863	
Н	-2.249624		0.506442	
н	2.249024	-1.425720	-0.304047	
		GHz): 5.3864800		1.1153500
		requencies (cm-1):	1.011//00	1.1100000
	8294	89.1137		132.6084
	0105	288.9820		340.3975
	6962	474.8875		529.9831
	1000	845.9667		860.7239
	3868	990.1286		1016.3122
1084.		1116.5833		1160.1911
1213.		1237.8761		1291.0053
1322.		1344.0177		1370.2374
	2854	1415.5074		1472.7173
	0646	1763 5710		3057 6900
1485.		1763.5710 3104.3023		3057.6900 3161.1612
1485. 3092.	6181	3104.3023		3161.1612
1485. 3092. 3167.	6181 6961	3104.3023 3201.1436	2	
1485. 3092. 3167.	6181 6961	3104.3023	2	3161.1612
1485. 3092. 3167. Zero-point	6181 6961	3104.3023 3201.1436	2	3161.1612
1485. 3092. 3167. Zero-point HOCHCHCH20	6181 6961 correction	3104.3023 3201.1436	2	3161.1612
1485. 3092. 3167. Zero-point HOCHCHCH2C	6181 6961 correction CH200.Elmpt	3104.3023 3201.1436 (Hartree): 0.111662		3161.1612
1485. 3092. 3167. Zero-point HOCHCHCH20 	6181 6961 correction CH200.Elmpt	3104.3023 3201.1436 (Hartree): 0.11166 (Hartree): -382.13		3161.1612
1485. 3092. 3167. Zero-point HOCHCHCH20 E(UM062X/# Electronic	6181 6961 c correction CH200.Elmpt Lug-CC-pVTZ)	3104.3023 3201.1436 (Hartree): 0.111663 (Hartree): -382.13		3161.1612
1485. 3092. 3167. Zero-point HOCHCHCH20 E(UM062X/# Electronic	6181 6961 correction 2H200.Elmpt Lug-CC-pVTZ) c state : 2-A	3104.3023 3201.1436 (Hartree): 0.111663 (Hartree): -382.13		3161.1612
1485. 3092. 3167. Zero-point HOCHCHCH2C E(UMO62X/A Electronic Cartesian	6181 6961 correction H200.Elmpt 	3104.3023 3201.1436 (Hartree): 0.11166 (Hartree): -382.13 (Angs):	752742	3161.1612
1485. 3092. 3167. Zero-point HOCHCHCH2C E(UM062X/A Electronic Cartesian C	6181 6961 correction CH200.Elmpt ug-CC-pVTZ) cstate : 2-A coordinates 1.989507 0.777124 -0.261349	3104.3023 3201.1436 (Hartree): 0.111663 (Hartree): -382.13 (Angs): 0.262297 0.125563 1.198630	0.130044	3161.1612
1485. 3092. 3167. Zero-point HOCHCHCH2C E(UMO62X// Electronic Cartesian C C C C	6181 6961 : correction H200.Elmpt ::state : 2-A coordinates 1.989507 0.777124 -0.261349 -1.508613	3104.3023 3201.1436 (Hartree): 0.11166: (Hartree): -382.13 (Angs): 0.262297 0.125563 1.198630 0.770590	752742 0.130044 -0.382394	3161.1612
1485. 3092. 2ero-point HOCHCHCH2C ELectronic Cartesian C C C C C C C C C	6181 6961 correction CH200.Elmpt ug-CC-pVTZ) cstate : 2-A coordinates 1.989507 0.777124 -0.261349	3104.3023 3201.1436 (Hartree): 0.11166: (Hartree): -382.13 (Angs): 0.262297 0.125563 1.198630 0.770590	0.130044 -0.382394 -0.291182	3161.1612
1485. 3092. 3167. Zero-point HOCHCHCH2C ELECTRONIC Cartesian C C C C C 0 0	6181 6961 : correction H200.Elmpt ::state : 2-A coordinates 1.989507 0.777124 -0.261349 -1.508613 -2.193658 -1.812128	3104.3023 3201.1436 (Hartree): 0.111663 (Hartree): -382.13 (Angs): 0.262297 0.125563 1.198630 0.770590 -0.275300 -1.459012	0.130044 -0.382394 -0.291182 0.468626 -0.251268 0.124798	3161.1612
1485. 3092. Zero-point HOCHCHCH2C Electronic Cartesian C C C C C 0 0	6181 6961 correction CH200.Elmpt 	3104.3023 3201.1436 (Hartree): 0.11166: (Hartree): -382.13 (Angs): 0.262297 0.125563 1.198630 0.770590 -0.275300 -1.459012 -0.719142	0.130044 -0.382394 -0.291182 0.468626 -0.251268 0.124798 0.038424	3161.1612
1485. 3092. Zero-point HOCHCHCH2C ELECTONIC Cartesian C C C C C C C C C C C C C C C C C C C	6181 6961 24200.Elmpt 24200.Elmpt 2540.CorpVTZ) 2540.CorpVTZ 2540.CorpVTZ) 2540.CorpVTZ 2540.Cor	3104.3023 3201.1436 (Hartree): 0.11166: (Hartree): -382.13 (Angs): 0.262297 0.125563 1.198630 0.770590 -0.275300 -1.459012 -0.719142 1.168905	0.130044 -0.382394 -0.291182 0.468626 -0.251268 0.124798 0.038424 0.643384	3161.1612
1485. 3092. 3167. Zero-point HOCHCHCH2C ELECTONIC Cartesian C C C C C C C C C C H H	6181 6961 : correction H200.Elmpt : state : 2-A coordinates 1.989507 0.777124 -0.261349 -1.508613 -2.193658 -1.812128 2.93095 2.295569 0.522343	3104.3023 3201.1436 (Hartree): 0.11166: (Hartree): -382.13' (Angs): 0.262297 0.125563 1.198630 0.770590 -0.275300 -1.459012 -0.719142 1.168905 -0.80812	0.130044 -0.382394 -0.291182 0.468626 -0.251268 0.124798 0.038424 0.643384 -0.883005	3161.1612
1485. 3092. Zero-point HOCHCHCH2C Electronic Cartesian C C C C C C C C C H H H	6181 6961 correction 2H200.Elmpt coordinates 1.989507 0.777124 -0.261349 -1.506613 -2.193658 -1.812128 2.930095 2.295569 0.522343 0.147817	3104.3023 3201.1436 (Hartree): 0.11166: (Hartree): -382.13' (Angs): 0.262297 0.125563 1.198630 0.770590 -0.275300 -1.459012 -0.719142 1.168905 -0.800812 2.075144	0.130044 -0.382394 -0.291182 0.468626 -0.251268 0.124798 0.038424 0.643384 -0.883005 0.216406	3161.1612
1485. 3092. Zero-point HOCHCHCH2C Electronic Cartesian C C C C C C C C C C C C H H H H	6181 6961 2000.Elmpt 2000.Elmpt 2000.Elmpt 2000.Elmpt 2000.Elmpt 2000.Elmpt 2000.2014	3104.3023 3201.1436 (Hartree): 0.11166: (Hartree): -382.13 (Angs): 0.262297 0.125563 1.198630 0.770590 -0.275300 -1.459012 -0.719142 1.168905 -0.800812 2.075144 1.522324	0.130044 -0.382394 -0.291182 0.468626 -0.251268 0.124798 0.038424 0.643384 -0.883005 0.216406 -1.287893	3161.1612
1485. 3092. 3167. Zero-point HOCHCHCH2C ECUNGE2X/H Electronic Cartesian C C C C C C C 0 0 0 H H H H H H H	6181 6961 2H200.Elmpt 2H200.Elmpt 2:state : 2-A coordinates 1.989507 0.777124 -0.261349 -1.508613 -2.193658 -1.812128 2.930095 2.295569 0.522343 0.147817 -0.571079 -1.275494	3104.3023 3201.1436 (Hartree): 0.11166: (Hartree): -382.13' (Angs): 0.262297 0.125563 1.198630 0.770590 -0.275300 -1.459012 -0.719142 1.168905 -0.800812 2.075144 1.522324 0.383278	0.130044 -0.382394 -0.291182 0.468626 -0.251268 0.124798 0.038424 0.643384 -0.883005 0.216406 -1.287893 1.458211	3161.1612
1485. 3092. Zero-point HOCHCHCH2C Electronic Cartesian C C C C C C 0 0 H H H H H H	6181 6961 24200.Elmpt 24200.Elmpt 2500.Elmpt	3104.3023 3201.1436 (Hartree): 0.11166: (Hartree): -382.13 (Angs): 0.262297 0.125563 1.198630 0.770590 -0.275300 -1.459012 -0.719142 1.168905 -0.800812 2.075144 1.522324 0.383278 1.582752	0.130044 -0.382394 -0.291182 0.468626 -0.251268 0.124798 0.038424 0.643384 -0.883005 0.216406 -1.287893 1.458211 0.531264	3161.1612
1485. 3092. 3167. Zero-point HOCHCHCH2C Cartesian C C C C C C C C C C C C C C C C C C C	6181 6961 2000.Elmpt 2000.Elmpt 2000.Elmpt 2000.Elmpt 2000.Elmpt 2000.2014 2	3104.3023 3201.1436 (Hartree): 0.11166: (Hartree): -382.13' (Angs): 0.262297 0.125563 1.198630 0.770590 -0.275300 -1.459012 -0.719142 1.168905 -0.800812 2.075144 1.522324 0.383278 1.582752 -0.446456	0.130044 -0.382394 -0.291182 0.468626 -0.251268 0.124798 0.038424 0.643384 -0.883005 0.216406 -1.287893 1.458211 0.531264 0.475440	3161.1612 3857.5971
1485. 3092. 3167. Zero-point HOCHCHCH2C ELECTONIC Cartesian C C C C C C C C O O O H H H H H H H H H	6181 6961 2000.Elmpt 2000.Elmpt 2000.Elmpt 2000.elmpt 2	3104.3023 3201.1436 (Hartree): 0.11166: (Hartree): -382.13 (Angs): 0.262297 0.125563 1.198630 0.770590 -0.275300 -1.459012 -0.719142 1.168905 -0.800812 2.075144 1.582752 -0.446456 GHz): 5.4572000	0.130044 -0.382394 -0.291182 0.468626 -0.251268 0.124798 0.038424 0.643384 -0.883005 0.216406 -1.287893 1.458211 0.531264 0.475440	3161.1612 3857.5971
1485. 3092. 3167. Zero-point HOCHCHCH2C Electronic Cartesian C C C C C C C 0 0 H H H H H H H H H H H	6181 6961 24200.Elmpt 24200.Elmpt 24200.Elmpt 25400.Conversion 2007 2007 2007 2007	3104.3023 3201.1436 (Hartree): 0.11166: (Hartree): -382.13' (Angs): 0.262297 0.125563 1.198630 0.770590 -0.275300 -1.459012 -0.719142 1.168905 -0.800812 2.075144 1.522324 0.383278 1.582752 -0.446456 GHz): 5.4572000	0.130044 -0.382394 -0.291182 0.468626 -0.251268 0.124798 0.038424 0.643384 -0.883005 0.216406 -1.287893 1.458211 0.531264 0.475440	3161.1612 3857.5971 1.1070100
1485. 3092. Zero-point HOCHCHCH2C Electronic Cartesian C C C C C C C C C C C C C C C C C C C	6181 6961 2H200.Elmpt 2H200.Elmpt 2state: 2-A coordinates 1.989507 0.777124 -0.261349 -1.506613 -2.193658 -1.812128 2.930095 2.295569 0.522343 0.147817 -0.571089 -1.275494 -2.231510 3.737879 2.constants (1.1 harmonic f 2559	3104.3023 3201.1436 (Hartree): 0.11166: (Hartree): 0.11166: (Angs): 0.262297 0.125563 1.198630 0.770590 -0.275300 -1.459012 -0.719142 1.168905 -0.800812 2.075144 1.522324 0.383278 1.582752 -0.446456 GHz): 5.4572000 requencies (cm-1): 86.3268	0.130044 -0.382394 -0.291182 0.468626 -0.251268 0.124798 0.038424 0.643384 -0.883005 0.216406 -1.287893 1.458211 0.531264 0.475440	3161.1612 3857.5971 1.1070100 130.5274
1485. 3092. 3167. Zero-point HOCHCHCH2C Cartesian C C C C C C C C C C C C C C C C C C C	6181 6961 24200.Elmpt 24200.Elmpt 2540.2014 2540.2014 2540.2014 2559 2559 2559 2559 2559 2559 2559 255	3104.3023 3201.1436 (Hartree): 0.11166: (Hartree): 0.11166: (Angs): 0.262297 0.125563 1.196630 0.770590 -0.275300 -1.459012 -0.275300 -1.459012 -0.275300 -1.459012 -0.800812 2.075144 1.522324 0.383278 1.582752 -0.446456 GHz): 5.4572000 requencies (cm-1): 86.3268 258.9797	0.130044 -0.382394 -0.291182 0.468626 -0.251268 0.124798 0.038424 0.643384 -0.883005 0.216406 -1.287893 1.458211 0.531264 0.475440	3161.1612 3857.5971 1.1070100 130.5274 287.9710
1485. 3092. 3167. Zero-point HOCHCHCH2C Electronic Cartesian C C C C C C C C C C C C C C H H H H H	6181 6961 24200.Elmpt 24200.Elmpt 24200.Elmpt 25400.Elmpt 25400.CompVT2) 25400.CompVT2) 25400.CompVT2 25400.CompVT2 25400.CompVT2 25400.CompVT2 25400.CompVT2 25400.CompVT2 25500.ComPVT2 25500.ComPVT	3104.3023 3201.1436 (Hartree): -382.13' (Angs): 0.262297 0.125563 1.198630 0.770590 -0.275300 -1.459012 -0.719142 1.168905 -0.800812 2.075144 1.522324 0.383278 1.582752 -0.446456 GHz): 5.4572000 requencies (cm-1): 86.3268 258.9797 474.4244	0.130044 -0.382394 -0.291182 0.468626 -0.251268 0.124798 0.038424 0.643384 -0.883005 0.216406 -1.287893 1.458211 0.531264 0.475440	3161.1612 3857.5971 1.1070100 130.5274 287.9710 526.6953
1485. 3092. Zero-point HOCHCHCH2C Cartesian C C C C C C C C C C C C C C C C C C C	6181 6961 24200.Elmpt 24200.Elmpt 25400.CompVT2) 25400.26134 2000000000000000000000000000000000000	3104.3023 3201.1436 (Hartree): 0.11166: (Hartree): 0.11166: (Angs): 0.262297 0.125563 1.198630 0.770590 -0.275300 -1.459012 -0.719142 1.168905 -0.800812 2.075144 1.522324 0.383278 1.582752 -0.446456 GHz): 5.4572000 requencies (cm-1): 86.3268 258.9797 474.4244 844.4467	0.130044 -0.382394 -0.291182 0.468626 -0.251268 0.124798 0.038424 0.643384 -0.883005 0.216406 -1.287893 1.458211 0.531264 0.475440	3161.1612 3857.5971 1.1070100 130.5274 287.9710 526.6953 871.0567
1485. 3092. 3167. Zero-point HOCHCHCH2C Cartesian C C C C C C C C C C C 0 0 0 H H H H H H	6181 6961 H200.Elmpt coordinates 1.989507 0.777124 -0.261349 -1.508613 -2.193658 -1.812128 2.930652 0.522343 0.147817 -0.571089 -1.275494 -2.231510 3.737879 constants (1) harmonic f 2559 1882 5359 9309 9309	3104.3023 3201.1436 (Hartree): 0.11166: (Hartree): -382.13' (Angs): 0.262297 0.125563 1.198630 0.770590 -0.275300 -1.459012 -0.719142 1.168905 -0.800812 2.075144 1.522324 0.383278 1.582752 -0.446456 GHz): 5.4572000 requencies (cm-1): 86.3268 258.9797 474.4244 84.4467 970.8423	0.130044 -0.382394 -0.291182 0.468626 -0.251268 0.124798 0.038424 0.643384 -0.883005 0.216406 -1.287893 1.458211 0.531264 0.475440	3161.1612 3857.5971 1.1070100 130.5274 287.9710 526.6953 871.0667 1018.2529
1485. 3092. 3167. Zero-point HOCHCHCH2C ELECTONIC Cartesian C C C C C C C C C C C C C C C C C C C	6181 6961 24200.Elmpt 24200.Elmpt 24200.Elmpt 25400.Elmpt 25400.CompVT2) 25400.CompVT2) 25400.CompVT2 25400.CompVT2 25400.CompVT2 25400.CompVT2 25400.CompVT2 25400.CompVT2 25500.ComPVT2 25500.ComPVT	3104.3023 3201.1436 (Hartree): 0.11166: (Hartree): -382.13' (Angs): 0.262297 0.125563 1.198630 0.770590 -0.275300 -1.459012 -0.719142 1.168905 -0.800812 2.075144 1.522324 0.383278 1.582752 -0.446456 GHz): 5.4572000 requencies (cm-1): 86.3268 258.9707 474.4244 844.4467 970.8423 1117.4167	0.130044 -0.382394 -0.291182 0.468626 -0.251268 0.124798 0.038424 0.643384 -0.883005 0.216406 -1.287893 1.458211 0.531264 0.475440	3161.1612 3857.5971 1.1070100 130.5274 287.9710 526.6953 871.0567 1018.2529 1179.0426
1485. 3092. 3167. Zero-point HOCHCHCH2C Cartesian C C C C C C C C C C C C C C C C C C C	6181 6961 24200.Elmpt 24200.Elmpt coordinates 1.989507 0.777124 -0.261349 -1.506613 -2.193658 -1.812128 2.930095 2.295569 0.522343 0.147817 -0.571089 -1.275494 -2.231510 3.737879 2.00514757 (1) harmonic f 2559 1882 5359 9309 9824 6321 6086	3104.3023 3201.1436 (Hartree): 0.11166: (Hartree): 0.11166: (Angs): 0.262297 0.125563 1.198630 0.770590 -0.275300 -1.459012 -0.719142 1.168905 -0.800812 2.075144 1.522324 0.383278 1.582752 -0.446456 GHz): 5.4572000 requencies (cm-1): 86.3268 258.9797 474.4244 844.4467 970.8423 1117.4167 1237.9409	0.130044 -0.382394 -0.291182 0.468626 -0.251268 0.124798 0.038424 0.643384 -0.883005 0.216406 -1.287893 1.458211 0.531264 0.475440	3161.1612 3857.5971 1.1070100 130.5274 287.9710 526.6953 871.0567 1018.2529 1179.0426 1264.4799
1485. 3092. 3167. Zero-point HOCHCHCH2C 	6181 6961 H200.Elmpt H200.Elmpt :state: 2-A coordinates 1.989507 0.777124 -0.261349 -1.508613 -2.193658 -1.812128 2.93065 2.295569 0.522343 0.147817 -0.571089 -1.275494 -2.231510 3.737879 constants (11 harmonic f 2559 1882 5359 9309 9824 6321 6086 6075	3104.3023 3201.1436 (Hartree): 0.11166: (Hartree): 0.11166: (Iartree): 0.1255 0.125563 1.198630 0.770590 -0.275300 -1.459012 -0.719142 1.168905 -0.800812 2.075144 1.522324 0.383278 1.582752 -0.446456 GHz): 5.4572000 requencies (cm-1): 86.3268 258.9797 474.4244 84.4467 970.8423 1117.4167 1237.9409 1345.9730	0.130044 -0.382394 -0.291182 0.468626 -0.251268 0.124798 0.038424 0.643384 -0.883005 0.216406 -1.287893 1.458211 0.531264 0.475440	3161.1612 3857.5971 1.1070100 130.5274 287.9710 526.6953 871.0567 1018.2529 1179.0426 1264.4799 1370.6756
1485. 3092. 3167. Zero-point HOCHCHCH2C ELECTONIC Cartesian C C C C C C C C C C C C C C C C C C C	6181 6961 24200.Elmpt 24200.Elmpt 24200.Elmpt 25300.2007 25300 20071124 20071124 20071124 2007124 2007124 2007124 2007124 2007124 2007124 200712 2007	3104.3023 3201.1436 (Hartree): -0.11166: (Hartree): -382.13' (Angs): 0.262297 0.125563 1.198630 0.770590 -0.275300 -1.459012 -0.719142 1.168905 -0.800812 2.075144 1.522324 0.383278 1.582752 -0.446456 GHz): 5.4572000 requencies (cm-1): 86.3268 258.9707 474.4244 844.4467 970.8423 1117.4167 1237.9409 1345.9730	0.130044 -0.382394 -0.291182 0.468626 -0.251268 0.124798 0.038424 0.643384 -0.883005 0.216406 -1.287893 1.458211 0.531264 0.475440	3161.1612 3857.5971 3857.5971 130.5274 287.9710 526.6953 871.0567 1018.2529 1179.0426 1264.4799 1370.6756 1472.6167
1485. 3092. 2ero-point HOCHCHCH2C Cartesian C C C C C C C C C C C C C C C C C C C	6181 6961 24200.Elmpt 24200.Elmpt 2500.CompVT2) 2510.26134 200.777124 -0.261349 -1.506613 -2.193658 -1.812128 2.930095 2.295569 0.522343 0.147817 -0.571089 -1.275494 -2.231510 3.737879 2.0051475 2.2559 1882 2.5359 9309 9824 6321 6086 6075 7920 7002	3104.3023 3201.1436 (Hartree): 0.11166: (Hartree): 0.11166: (Angs): 0.262297 0.125563 1.198630 0.770590 -0.275300 -1.459012 -0.719142 1.168905 -0.800812 2.075144 1.522324 0.383278 1.582752 -0.446456 GHz): 5.4572000 requencies (cm-1): 86.3268 258.9797 474.4244 844.4467 970.8423 1117.4167 1237.9409 1345.9730	0.130044 -0.382394 -0.291182 0.468626 -0.251268 0.124798 0.038424 0.643384 -0.883005 0.216406 -1.287893 1.458211 0.531264 0.475440	3161.1612 3857.5971 1.1070100 130.5274 287.9710 526.6953 871.0567 1018.2529 1179.0426 1264.4799 1370.6756 1472.6167 3055.0045
1485. 3092. 3167. Zero-point HOCHCHCH2C Cartesian C C C C C C C C C C C 0 0 H H H H H H H	6181 6961 200.Elmpt 200.Elmpt 200.Elmpt 200.C-pVT2) 20	3104.3023 3201.1436 (Hartree): 0.11166: (Hartree): 0.11166: (Angs): 0.262297 0.125563 1.198630 0.770590 -0.275300 -1.459012 -0.719142 1.168905 -0.800812 2.075144 1.522324 0.383278 1.582752 -0.446456 GHz): 5.4572000 requencies (cm-1): 86.3268 258.9797 474.4244 844.4467 970.8423 1117.4167 1237.9409 1345.9730 1403.8346 1785.9588 3101.1149	0.130044 -0.382394 -0.291182 0.468626 -0.251268 0.124798 0.038424 0.643384 -0.883005 0.216406 -1.287893 1.458211 0.531264 0.475440	3161.1612 3857.5971 3857.5971 1.1070100 130.5274 287.9710 526.6953 871.0567 1018.2529 1179.0426 1264.4799 1370.6756 1472.6167 3159.7897
1485. 3092. 3167. Zero-point HOCHCHCH2C Cartesian C C C C C C C C C C C C C C C C C C C	6181 6961 2H200.Elmpt 2H200.Elmpt coordinates 1.989507 0.777124 -0.26139 -1.508613 -2.193658 1.812128 2.930095 2.295569 0.522343 0.147817 -0.571089 0.522343 0.147817 -0.571089 -1.275494 -2.231510 3.737879 constants (1 harmonic f 2559 9309 9824 6321 6086 6321 6086 6321 6086 6321 6026 9384	3104.3023 3201.1436 (Hartree): -382.13' (Angs): 0.262297 0.125563 1.198630 0.770590 -0.275300 -1.459012 -0.719142 1.168905 -0.800812 2.075144 1.522324 0.383278 1.582752 -0.446456 GHz): 5.4572000 requencies (cm-1): 86.3268 258.9707 474.4244 844.4467 970.8423 1117.4167 1237.9409 1345.9730 1403.8346 1785.9588 3101.1149 3196.9708	0.130044 -0.382394 -0.291182 0.468626 -0.251268 0.124798 0.038424 0.643384 -0.883005 0.216406 -1.287893 1.458211 0.531264 0.475440 1.2998800	3161.1612 3857.5971 1.1070100 130.5274 287.9710 526.6953 871.0567 1018.2529 1179.0426 1264.4799 1370.6756 1472.6167 3055.0045
1485. 3092. 3167. Zero-point HOCHCHCH2C Cartesian C C C C C C C C C C C C C C C C C C C	6181 6961 24200.Elmpt 24200.Elmpt 24200.Elmpt 25200.Elmpt 25200.Elmpt 25200.Elmpt 25200.2000 2000.2000 2000.2000.2000 2000.2000.2000 2000.2000.2000 2000.2000.2000.2000 2000.200000.2000.2000000	3104.3023 3201.1436 (Hartree): 0.11166: (Hartree): 0.11166: (Angs): 0.262297 0.125563 1.198630 0.770590 -0.275300 -1.459012 -0.719142 1.168905 -0.800812 2.075144 1.522324 0.383278 1.582752 -0.446456 GHz): 5.4572000 requencies (cm-1): 86.3268 258.9797 474.4244 844.4467 970.8423 1117.4167 1237.9409 1345.9730 1403.8346 1785.9588 3101.1149	0.130044 -0.382394 -0.291182 0.468626 -0.251268 0.124798 0.038424 0.643384 -0.883005 0.216406 -1.287893 1.458211 0.531264 0.475440 1.2998800	3161.1612 3857.5971 3857.5971 1.1070100 130.5274 287.9710 526.6953 871.0567 1018.2529 1179.0426 1264.4799 1370.6756 1472.6167 3159.7897
1485. 3092. 3167. Zero-point HOCHCHCH2C Cartesian C C C C C C C C C C C 0 0 H H H H H H H	6181 6961 3: correction 3: 2200.Elmpt 	3104.3023 3201.1436 (Hartree): -382.13' (Angs): 0.262297 0.125563 1.198630 0.770590 -0.275300 -1.459012 -0.719142 1.168905 -0.800812 2.075144 1.522324 0.383278 1.582752 -0.446456 GHz): 5.4572000 requencies (cm-1): 86.3268 258.9707 474.4244 844.4467 970.8423 1117.4167 1237.9409 1345.9730 1403.8346 1785.9588 3101.1149 3196.9708	0.130044 -0.382394 -0.291182 0.468626 -0.251268 0.124798 0.038424 0.643384 -0.883005 0.216406 -1.287893 1.458211 0.531264 0.475440 1.2998800	3161.1612 3857.5971 3857.5971 1.1070100 130.5274 287.9710 526.6953 871.0567 1018.2529 1179.0426 1264.4799 1370.6756 1472.6167 3159.7897
1485. 3092. 3167. Zero-point HOCHCHCH2C Cartesian C C C C C C C C C C C C C C C C C C C	6181 6961 24200.Elmpt 24200.Elmpt 24200.Elmpt 25200.Elmpt 25200.Elmpt 25200.2007 200701000 2007010000 200700000 200700000 20070000000000	3104.3023 3201.1436 (Hartree): -382.13' (Angs): 0.262297 0.125563 1.198630 0.770590 -0.275300 -1.459012 -0.719142 1.168905 -0.800812 2.075144 1.522324 0.383278 1.582752 -0.446456 GHz): 5.4572000 requencies (cm-1): 86.3268 258.9707 474.4244 844.4467 970.8423 1117.4167 1237.9409 1345.9730 1403.8346 1785.9588 3101.1149 3196.9708	0.130044 -0.382394 -0.291182 0.468626 -0.251268 0.124798 0.038424 0.643384 -0.883005 0.216406 -1.287893 1.458211 0.531264 0.475440 1.2998800	3161.1612 3857.5971 3857.5971 1.1070100 130.5274 287.9710 526.6953 871.0567 1018.2529 1179.0426 1264.4799 1370.6756 1472.6167 3159.7897
1485. 3092. 3167. Zero-point HOCHCHCH2C Cartesian C C C C C C C C C C C C C C C C C C C	6181 6961 3: correction 3:H200.Elmpt 	3104.3023 3201.1436 (Hartree): -0.11166: (Hartree): -382.13' (Angs): 0.262297 0.125563 1.198630 0.770590 -0.275300 -1.459012 -0.719142 1.168905 -0.800812 2.075144 1.522324 0.383278 1.582752 -0.446456 GHz): 5.4572000 requencies (cm-1): 86.3268 258.9797 474.4244 844.4467 970.8423 1117.4167 1237.9409 1345.9730 1403.8346 1785.9588 3101.1149 3196.9708 (Hartree): 0.111280	0.130044 -0.382394 -0.291182 0.468626 -0.251268 0.124798 0.038424 0.643384 -0.883005 0.216406 -1.287893 1.458211 0.531264 0.475440 1.2998800	3161.1612 3857.5971 3857.5971 1.1070100 130.5274 287.9710 526.6953 871.0567 1018.2529 1179.0426 1264.4799 1370.6756 1472.6167 3159.7897
1485. 3092. 3167. Zero-point HOCHCHCH2C Cartesian C C C C C C C C C C C C C C C C C C C	6181 6961 3: correction 3: 2200.Elmpt 	3104.3023 3201.1436 (Hartree): 0.11166: (Hartree): 0.11166: (Iartree): 0.11166: (Angs): 0.262297 0.125563 1.198630 0.770590 -0.275300 -1.459012 -0.719142 1.168905 -0.800812 2.075144 1.522324 0.383278 1.582752 -0.446456 GHz): 5.4572000 requencies (cm-1): 86.3268 258.9797 474.4244 844.4467 970.8423 1117.4167 1237.9409 1345.9730 1403.8346 1785.9588 3101.1149 3196.9708 (Hartree): -382.144	0.130044 -0.382394 -0.291182 0.468626 -0.251268 0.124798 0.038424 0.643384 -0.883005 0.216406 -1.287893 1.458211 0.531264 0.475440 1.2998800	3161.1612 3857.5971 3857.5971 1.1070100 130.5274 287.9710 526.6953 871.0567 1018.2529 1179.0426 1264.4799 1370.6756 1472.6167 3159.7897
1485. 3092. 3167. Zero-point HOCHCHCH2C Cartesian C C C C C C C C C C C C C C C C C C C	6181 6961 3: correction 3:H200.Elmpt 	3104.3023 3201.1436 (Hartree): 0.11166: (Hartree): 0.11166: (Angs): 0.262297 0.125563 1.198630 0.770590 -0.275300 -0.275300 -0.489012 -0.719142 1.168905 -0.800812 2.075144 1.522324 0.383278 1.582752 -0.446456 GHz): 5.4572000 requencies (cm-1): 86.3268 258.9707 474.4244 844.4467 970.8423 1117.4167 1237.9409 1345.9730 1403.8346 1785.9588 3101.1149 3196.9708 (Hartree): -382.144	0.130044 -0.382394 -0.291182 0.468626 -0.251268 0.124798 0.038424 0.643384 -0.883005 0.216406 -1.287893 1.458211 0.531264 0.475440 1.2998800	3161.1612 3857.5971 3857.5971 1.1070100 130.5274 287.9710 526.6953 871.0567 1018.2529 1179.0426 1264.4799 1370.6756 1472.6167 3159.7897

artesian	coordinates	(Angs):	
С	2.175963	0.186009	0.179724
С	0.978214	0.057207	-0.373761

C 0 0		1.126498	-0.303036	
Ō	-1.324123	1.126498 0.674537 -0.397832 -0.892729 -0.730064 1.081714	0.417155	
	-1.901820	-0.397832	-0.361864	
	-2.954285	-0.892729	0.211247	
0	3.175990	-0.730064	0.170248	
Н	2.475424 0.723648 0.322422 -0.351103 -1.111008	1.081714		
Н	0.723648	-0.859065 1.997960 1.458940	-0.897583	
Н	0.322422	1.997960	0.224062	
Н	-0.351103	1.458940	-1.304999	
н	-1.111008	0.276191	1.408134	
н	-2.073764	1.462124	0.484559	
н	2 890411	-1.518371	-0.301936	
	2.000411	0.276191 1.462124 -1.518371 Hz): 7.087060	0 1.0463600	0 0507700
Nibertiona.	i constants (Gn	12). 1.007000	1.0403000	0.9591100
		equencies (cm-1)		
	.5994	90.388		116.2541
	. 2059	270.140		329.0272
	.3809	452.897	'1	546.4457
570	.7131	812.193	39	856.0773
929	.8350	991.593	34	1033.3265
1078	.2671	1125.624	8	1160.3652
1217	.0645	1246.073	88	1296.9406
1298	.3373	1341.457	4	1365.5075
	.7018	1414.160		1472.0318
	.0744	1763.300		3060.7044
	.6154	3109.244		3146.6216
		3201.774		
	.8735			3857.2177
Zero-poin	t correction (h	lartree): 0.1114	194	
	CH200.Elmtt			
	~~~~~~			
E(UM062X/	Aug-CC-pVTZ) (H	lartree): -382.1	.3798496	
Electronic	c state : 2-A			
Cartesian	coordinates (A	ings):		
С			0.157258	
С	0.970963	0.167424 0.041464	-0.381228	
С	-0.072376	1.111851	-0.290724	
c	-1 324757	1.111851 0.656602 -0.388564 -0.874250 -0.815310	0.432221	
Ö	-1 006110	-0.200564	-0.364734	
	-1.920112	-0.388304		
0	-2.964436	-0.074250	0.205234 0.071604	
0	3.112428	-0.815310		
н	2.470110	1.065938	0.689801	
н	0.724771 0.322664 -0.361053 -1.105852	-0.874854	-0.904278	
н	0.322664	1.978532	0.242455	
Н	-0.361053	1.454522	-1.287458	
Н	-1.105852	0.232019	1.411023	
Н	-2.063330	1.451864 -0.547075	0.527200	
н	3,915968	-0.547075	0.519265	
		Iz): 7.258110		0.9544000
				0.3344000
		equencies (cm-1)		444 0507
	.3622	91.455		114.8537
	.4182	259.305		273.7506
	.7793	398.965		541.7653
570	.7578	811.928		867.1642
927	.9807	970.456	59	1033.7417
1079	.4163	1128.470	)7	1178.0868
1206	.8534	1237.134	3	1279.3676
1297	. 4922	1339.960	02	1367.0724
	. 1003	1403.224		1471.8138
	.6779	1786.280		3058.6410
	. 1347	3105.601		3145.9876
	.0356	3195.569		
				3917.2662
Zero-poin	t correction (h	lartree): 0.1111	.51	
	CH2OO.Elpmc			
	~~~~~~			
		lartree): -382.1	4031527	
Electroni	c state : 2-A			
Cartesian		ings):		
our costun	coordinates (A		-0.385021	
C	coordinates (A -1.716898	0.146092		
		0.146092 0.610804	0.416624	
C C	-1.716898 -0.768732	0.610804		
C C C	-1.716898 -0.768732 0.428961	0.610804 1.348511	-0.088900	
с с с	-1.716898 -0.768732 0.428961 1.742575	0.610804 1.348511 0.638342	-0.088900 0.211557	
С С С О	-1.716898 -0.768732 0.428961 1.742575 1.802244	0.610804 1.348511 0.638342 -0.622303	-0.088900 0.211557 -0.477781	
с с с о	-1.716898 -0.768732 0.428961 1.742575 1.802244 1.259329	0.610804 1.348511 0.638342 -0.622303 -1.577483	-0.088900 0.211557 -0.477781 0.218050	
С С С О О	-1.716898 -0.768732 0.428961 1.742575 1.802244 1.259329 -2.823031	0.610804 1.348511 0.638342 -0.622303 -1.577483 -0.544588	-0.088900 0.211557 -0.477781 0.218050 -0.015065	
С С С О О Н	-1.716898 -0.768732 0.428961 1.742575 1.802244 1.259329 -2.823031 -1.686140	0.610804 1.348511 0.638342 -0.622303 -1.577483 -0.544588 0.288376	-0.088900 0.211557 -0.477781 0.218050 -0.015065 -1.458048	
С С С О И Н Н	-1.716898 -0.768732 0.428961 1.742575 1.802244 1.259329 -2.823031 -1.686140 -0.834430	$\begin{array}{c} 0.610804\\ 1.348511\\ 0.638342\\ -0.622303\\ -1.577483\\ -0.544588\\ 0.288376\\ 0.427859 \end{array}$	-0.088900 0.211557 -0.477781 0.218050 -0.015065 -1.458048 1.485386	
С С С О О Н	-1.716898 -0.768732 0.428961 1.742575 1.802244 1.259329 -2.823031 -1.686140	0.610804 1.348511 0.638342 -0.622303 -1.577483 -0.544588 0.288376	-0.088900 0.211557 -0.477781 0.218050 -0.015065 -1.458048	
С С С О И Н Н	-1.716898 -0.768732 0.428961 1.742575 1.802244 1.259329 -2.823031 -1.686140 -0.834430	$\begin{array}{c} 0.610804\\ 1.348511\\ 0.638342\\ -0.622303\\ -1.577483\\ -0.544588\\ 0.288376\\ 0.427859 \end{array}$	-0.088900 0.211557 -0.477781 0.218050 -0.015065 -1.458048 1.485386	
С С С О И Н Н Н	-1.716898 -0.768732 0.428961 1.742575 1.802244 1.259329 -2.823031 -1.686140 -0.834430 0.348477	$\begin{array}{c} 0.610804 \\ 1.348511 \\ 0.638342 \\ -0.622303 \\ -1.577483 \\ -0.544588 \\ 0.288376 \\ 0.427859 \\ 1.499505 \end{array}$	-0.088900 0.211557 -0.477781 0.218050 -0.015065 -1.458048 1.485386 -1.166609	
С С С О О Н Н Н Н Н	$\begin{array}{c} -1.716898\\ -0.768732\\ 0.4228961\\ 1.742575\\ 1.802244\\ 1.259329\\ -2.823031\\ -1.686140\\ -0.834430\\ 0.348477\\ 0.496962\end{array}$	0.610804 1.348511 0.638342 -0.622303 -1.577483 -0.544588 0.288376 0.427859 1.499505 2.339651	-0.088900 0.211557 -0.477781 0.218050 -0.015065 -1.458048 1.485386 -1.166609 0.368448	
С С С О И Н Н Н Н Н Н	-1.716898 -0.768732 0.428961 1.742575 1.802244 1.259329 -2.823031 -1.686140 -0.834430 0.348477 0.496962 2.593005 1.864156	$\begin{array}{c} 0.610804\\ 1.348511\\ 0.638342\\ -0.622303\\ -1.577483\\ -0.544588\\ 0.288376\\ 0.427859\\ 1.499505\\ 2.339651\\ 1.204843\\ 0.433781 \end{array}$	-0.088900 0.211557 -0.477781 0.218050 -0.015065 -1.458048 1.485386 -1.166609 0.368448 -0.164387 1.274056	
С С С О О И Н Н Н Н Н Н Н Н	$\begin{array}{c} -1.716898\\ -0.768732\\ 0.428961\\ 1.742575\\ 1.802244\\ 1.259329\\ -2.823031\\ -1.686140\\ -0.834430\\ 0.348477\\ 0.496962\\ 2.593005\\ 1.864156\\ -2.805809 \end{array}$	0.610804 1.348511 0.63342 -0.622303 -1.577483 -0.544588 0.288376 0.427859 1.499505 2.339651 1.204843 0.433781 -0.701510	-0.088900 0.211557 -0.477781 0.218050 -0.015065 -1.458048 1.485386 -1.166609 0.388448 -0.164387 1.274056 0.933953	1.2629400
C C C O O H H H H H H H H H Rotational	-1.716898 -0.768732 0.428961 1.742575 1.802244 1.259329 -2.823031 -1.686140 -0.834430 0.348477 0.496962 2.593005 1.864156 -2.805809 1 constants (GH	0.610804 1.348511 0.63842 -0.622303 -1.577483 -0.544588 0.288376 0.427859 1.499505 2.339651 1.204843 0.433781 -0.701510 Iz): 4.627940	-0.088900 0.211557 -0.477781 0.218050 -0.015065 -1.458048 1.485386 -1.166609 0.388448 -0.164387 1.274056 0.933953 00 1.5523400	1.2629400
C C C C O O H H H H H H H H Kotational Vibrational	-1.716898 -0.768732 0.428961 1.742575 1.802244 1.259329 -2.823031 -1.686140 -0.834430 0.348477 0.496962 2.593005 1.864156 -2.805809 1 constants (GR al harmonic free	0.610804 1.348511 0.638342 -0.622303 -1.577483 -0.544588 0.288376 0.427859 1.499505 2.339651 1.204843 0.433781 -0.701510 [z]: 4.627940 equencies (cm-1)	-0.088900 0.211557 -0.477781 0.218050 -0.015065 -1.458048 1.465386 -1.166609 0.368448 -0.164387 1.274056 0.933953 00 1.5523400 :	
C C C C O O H H H H H H H H Kotational 62	-1.716898 -0.768732 0.428961 1.742575 1.802244 1.259329 -2.823031 -1.666140 -0.834430 0.348477 0.496962 2.553005 1.864156 -2.805809 1 constants (GH al harmonic fre .2880	0.610804 1.348511 0.638342 -0.622303 -1.577483 -0.544588 0.288376 0.427859 1.499505 2.339651 1.204843 0.433781 -0.701510 -0.701510 requencies (cm-1) 96.075	-0.088900 0.211557 -0.477781 0.218050 -0.015065 -1.458048 1.485386 -1.166609 0.388448 -0.164387 1.274056 0.933953 00 1.5523400 :	108.9101
C C C C C O O H H H H H H H H H Rotational Vibrational 2193	-1.716898 -0.768732 0.4228961 1.742575 1.802244 1.259329 -2.823031 -1.686140 -0.834430 0.348477 0.496962 2.593005 1.864156 -2.805809 1 constants (GH al harmonic fre .2880 .1536	0.610804 1.348511 0.63842 -0.622303 -1.577483 -0.544588 0.288376 0.427859 1.499505 2.339651 1.204843 0.433781 -0.701510 iz): 4.627940 iquencies (cm-1) 96.075 290.670	-0.088900 0.211557 -0.477781 0.218050 -0.015065 -1.458048 1.485386 -1.166609 0.368448 -0.164387 1.274056 0.933953 00 1.5523400 :: 77	108.9101 350.8344
C C C C C O O H H H H H H H H Stational S 2 193 2422	-1.716898 -0.768732 0.428961 1.742575 1.802244 1.259329 -2.823031 -1.686140 -0.834430 0.348477 0.496962 2.593005 1.864156 -2.805809 1 constants (GH al harmonic free .2880 .1536 .9886	0.610804 1.348511 0.638342 -0.622303 -1.577483 -0.544588 0.288376 0.427859 1.499505 2.339651 1.204843 0.433781 -0.701510 dayset -0.701510 dayset -0.70150 -0.70	-0.088900 0.211557 -0.477781 0.218050 -0.015065 -1.458048 1.485366 -1.166609 0.368448 -0.164387 1.274056 0.933953 00 1.5523400	108.9101 350.8344 540.3184
C C C C C 0 0 H H H H H H H H H H C tational 62 193 422 553	-1.716898 -0.768732 0.428961 1.742575 1.802244 1.259329 -2.823031 -1.686140 -0.834430 0.348477 0.496962 2.593005 1.864156 -2.805809 1 constants (GH al harmonic fre .2880 .1536 .9886 .98728	0.610804 1.348511 0.638342 -0.622303 -1.577483 -0.544588 0.288376 0.427859 1.499505 2.339651 1.204843 0.433781 -0.701510 (z): 4.627940 (cm-1) 96.075 290.677 466.911 824.187	-0.088900 0.211557 -0.477781 0.218050 -0.015065 -1.458048 1.485386 -1.166609 0.368448 -0.164387 1.274056 0.933953 00 1.5523400 : : : : : : : : : : : : :	108.9101 350.8344 540.3184 861.6162
C C C C C 0 0 H H H H H H H H H H C tational 62 193 422 553	-1.716898 -0.768732 0.428961 1.742575 1.802244 1.259329 -2.823031 -1.686140 -0.834430 0.348477 0.496962 2.593005 1.864156 -2.805809 1 constants (GH al harmonic free .2880 .1536 .9886	0.610804 1.348511 0.638342 -0.622303 -1.577483 -0.544588 0.288376 0.427859 1.499505 2.339651 1.204843 0.433781 -0.701510 dayset -0.701510 dayset -0.70150 -0.70	-0.088900 0.211557 -0.477781 0.218050 -0.015065 -1.458048 1.485386 -1.166609 0.368448 -0.164387 1.274056 0.933953 00 1.5523400 : : : : : : : : : : : : :	108.9101 350.8344 540.3184
C C C C C 0 0 H H H H H H H Rotational 62 193 422 553 5942	-1.716898 -0.768732 0.428961 1.742575 1.802244 1.259329 -2.823031 -1.686140 -0.834430 0.348477 0.496962 2.593005 1.864156 -2.805809 1 constants (GH al harmonic fre .2880 .1536 .9886 .98728	0.610804 1.348511 0.638342 -0.622303 -1.577483 -0.544588 0.288376 0.427859 1.499505 2.339651 1.204843 0.433781 -0.701510 (z): 4.627940 (cm-1) 96.075 290.677 466.911 824.187	-0.088900 0.211557 -0.477781 0.218050 -0.015065 -1.458048 1.485386 -1.166609 0.368448 -0.164387 1.274056 0.933953 00 1.5523400 :: .7 .7 .1 .1 .1	108.9101 350.8344 540.3184 861.6162
C C C C C 0 0 H H H H H H H H H H Stational 2193 422 553 942 1040	-1.716898 -0.768732 0.428961 1.742575 1.802244 1.259329 -2.823031 -1.686140 -0.834430 0.348477 0.496962 2.5593005 1.864156 -2.805809 1 constants (GH al harmonic fre .2880 .1536 .9886 .9728 6393	0.610804 1.348511 0.638342 -0.622303 -1.577483 -0.544588 0.288376 0.427859 1.499505 2.339651 1.204843 0.433781 -0.701510 iz): 4.627940 iquencies (cm-1) 96.075 290.670 466.915 824.187 983.811	-0.088900 0.211557 -0.477781 0.218050 -0.015065 -1.458048 1.458386 -1.166609 0.368448 -0.164387 1.274056 0.933953 00 1.5523400 :: 77 79 99 58 11	108.9101 350.8344 540.3184 861.6162 993.8037
C C C C O O H H H H H H H H H H H Cotational 02 193 422 553 942 2553 942 21040 1225	-1.716898 -0.768732 0.428961 1.742575 1.802244 1.259329 -2.823031 -1.686140 -0.834430 0.348477 0.496962 2.593005 1.864156 -2.805809 1 constants (GH al harmonic free .2880 .1536 .9886 .9728 .6393 .3522	0.610804 1.348511 0.638342 -0.622303 -1.577483 -0.544588 0.288376 0.427859 1.499505 2.339651 1.204843 0.433781 -0.701510 equencies (cm-1) 96.075 290.677 466.915 824.187 983.811 1132.595	-0.088900 0.211557 -0.477781 0.218050 -0.015065 -1.458048 1.485386 -1.166609 0.368448 -0.164387 1.274056 0.933953 1.5523400 :	108.9101 350.8344 540.3184 861.6162 993.8037 1164.1930
C C C C C C C O O H H H H H H H H H Kotational C C O O U U U S C C C O O U U U U U U U U U U U U U U U	-1.716898 -0.768732 0.428961 1.742575 1.802244 1.259329 -2.823031 -1.686140 -0.834430 0.348477 0.496962 2.593005 1.864156 -2.805809 1 constants (GH al harmonic fre .2880 .1536 .9886 .9728 .6393 .3522 .5704	0.610804 1.348511 0.638342 -0.622303 -1.577483 -0.544588 0.288376 0.427859 1.499505 2.339651 1.204843 0.433781 -0.701510 -0.701510 12): 4.627940 equencies (cm-1) 96.075 290.677 466.915 824.187 983.811 1132.595 1237.315	-0.088900 0.211557 -0.477781 0.218050 -0.015065 -1.458048 1.485386 -1.166609 0.368448 -0.164387 1.274056 0.933953 00 1.5523400 : : 77 99 88 11 11 11 15 99	108.9101 350.8344 540.3184 861.6162 993.8037 1164.1930 1280.0041
C C C C C C C O O H H H H H H H H H Kotational C C O O U U U S C C C O O U U U U U U U U U U U U U U U	-1.716898 -0.768732 0.428961 1.742575 1.802244 1.259329 -2.823031 -1.686140 -0.834430 0.348477 0.496962 2.553005 1.864156 -2.805809 1 constants (GH al harmonic free .2880 .1536 .9886 .9728 .6393 .3522 .5704 .0575	0.610804 1.348511 0.638342 -0.622303 -1.577483 -0.544588 0.288376 0.427859 1.499505 2.339651 1.204843 0.433781 -0.701510 Iz): 4.62794C iquencies (cm-1) 96.075 290.670 466.911 824.187 983.811 1132.595 1237.315 1343.410	-0.088900 0.211557 -0.477781 0.218050 -0.015065 -1.458048 1.485386 -1.166609 0.368448 -0.164387 1.274056 0.933953 00 1.5523400 : : 77 99 88 11 11 11 15 99	108.9101 350.8344 540.3184 861.6162 993.8037 1164.1930 1280.0041 1360.5222

С

-0.069240

1.126498

-0.303036

1485.	7502	1764.5370		3051.7259
3091.	9388	3105.8278		3154.9038
	3070 correction	3207.7406 (Hartree): 0.111534	1	3860.3590
HOCHCHCH20	H200.Elpmt			
E(UM062X/A		(Hartree): -382.138	329904	
	coordinates			
С	1.679246	0.110683	0.354616	
c c	0.765612		-0.412719	
c	-1.743553		0.142140 -0.199469	
Ő	-1.783544	-0.650949	0.461241	
0	-1.236397	-1.586352	-0.258257	
0	2.781777		-0.162806	
Н	1.592392		1.436620	
Н	0.886845		-1.488836 1.227989	
H H	-0.541797	1.436458 2.369393	-0.249760	
н	-2.611147	1.164789	0.178867	
н	-1.844907		-1.267936	
Н	3.283043	-0.922361	0.534221	
Rotational	constants	(GHz): 4.5792500	1.5738300	1.2710500
		frequencies (cm-1):		
	7528	97.4223 241.9628		108.0751 299.6491
	1658 1428	462.0451		539.3009
	7923	828.6190		865.8652
	9980	961.6997		986.9639
1038.		1136.0127		1180.7630
1211.		1235.3846		1257.8402
1313.	9456	1340.3052		1361.4416
1392.		1399.1790		1473.5968
1484.		1787.1973		3054.9106
3091.		3103.3339		3155.9447
3170.		3189.6327	-	3917.6516
Zero-point	correction	(Hartree): 0.11112	0	
носнененос	H200.Elptc			
E(UM062X/A	ug-CC-pVTZ)	(Hartree): -382.139	968393	
	state : 2-1			
Cartesian	coordinates	(Angs):		
С	-1.897069		-0.371056	
C	-1.056654	0.583217	0.350585	
C	0.114627	1.304085	-0.242630	
C D	1.447573 1.597683	0.762783 -0.567063	0.234917 -0.306902	
0	2.675606		0.129742	
0	-2.970820		0.085399	
н	-1.789832		-1.443022	
Н	-1.197984		1.425816	
н	0.080097	1.244268	-1.331847	
Н	0.085634	2.364985	0.016705	
Н	2.288937	1.353669	-0.125466	
Н	1.498795	0.678604	1.320216	
H	-3.036259 constants		1.040786 1.2172800	1 0551600
		(GHz): 5.3681500 frequencies (cm-1):	1.21/2000	1.0551600
	1882	74.8600		110.7871
	1682	265.0175		334.2196
391.	4892	446.2482		540.5382
567.	6268	814.9271		863.6201
917.	8374	988.6263		1035.2476
1069.		1122.3981		1159.4625
1215.		1267.2054		1288.0298
1298.		1341.6350		1362.4937
1398. 1500.		1414.8400 1766.3020		1472.9430 3062.0597
3082.		3106.9162		3140.2931
3153.		3208.4551		3860.2757
		(Hartree): 0.11139:	1	
- HOCHCHCH2C	H200.Eltmc			
	· · · · · · · · · · · · · · · · · · ·	(II	757710	
E(CCSD/Aug	g-CC-pVTZ) (H) (Hartree): -381.59 Hartree): -381.53594		
II di F(MP2/Au-	agnostic: ().021541 artree): -381.491364	126	
		artree): -381.491364		
E(PMP2/And	-CC-DVTZ) (H	Hartree): -381.49452	2390	
E(PMP3/A11	-CC-pVTZ) (I	Hartree): -381.52516	5264	
		Hartree): -380.13519		
E(UHF/Aug-	-CC-pVTZ) (Ha	artree): -380.130052	206	
E(UM062X/A	ug-CC-pVTZ)	(Hartree): -382.140		
	state : 2-1			
Cartesian	coordinates	(Angs):		

Cartesian coordinates (Angs):

LOCDIUN	coorainates	(MED).	
С	-2.116996	0.458740	0.023049
С	-1.201545	-0.458753	0.304944
С	0.215959	-0.116171	0.646310
С	1.167619	-0.590526	-0.439314

0	2.539002	-0.357420	-0.056058	
0	2.539002 2.828865	0.907518	-0.091009	
0	-3.413943	0.237036	-0.302756	
Н	-1.893836	1.518356	0.037417	
Н	-1.476744	-1.509855	0.279228	
H H	0.330920 0.510763	0.961839 -0.579923	0.759748 1.590163	
Н	1.107798	-1.667516	-0.590321	
и	0 000422	-0.071409	-1 200000	
н	-3.592948	-0.708296	-0.307352	
		Hz): 10.036870		0.9000000
		equencies (cm-1)		
	6193	86.071		114.6904
178.	5780	307.715	51	321.7048
372.	5639	446.005		522.6093
624.		795.846		850.8975
958.		991.046		1019.8069
1068. 1220.		1129.275		1160.1231
1312.		1266.919 1329.521		1283.4531 1347.5466
1395.		1412.266		1485.2413
1499.		1761.854		3064.9628
3093.		3118.454		3151.9409
3157.		3205.817		3858.7043
Zero-point	correction (Hartree): 0.1115	578	
HOCHCHCH2C				
		Hartree): -382.1	13929131	
	state : 2-A			
Cartesian	coordinates (0.416829	0.046261	
c	-1.191134	-0.498223	0.288145	
C	0 220217	-0.498223 -0.150112 -0.580618	0.644152	
С	1.178600	-0.580618	-0.453727	
0	2.546494	-0.334731	-0.064552	
0	2.817275	0.934757	-0.071963	
0	-3.393009	0.084359	-0.290855	
Н	-1.898587	1.478277 -1.544455 0.924914 -0.642064	0.110791	
Н	-1.466099	-1.544455	0.212146	
H H	0.326348	-0.642064	0.792302 1.572851	
н	1.135422	-1.653914	-0.632830	
н	0 995182	-0 039785	-1.380697	
н	-3.922847	0.874692	-0.404589	
		Hz): 10.057490		0.9003200
Vibrationa	l harmonic fr	equencies (cm-1)	:	
	7043	88.021	15	115.2441
	7043			115.2441 316.5343
62. 181. 323.	7043 9248 3749	88.021 265.816 385.144	56 19	316.5343 520.7013
62. 181. 323. 621.	7043 9248 3749 7596	88.021 265.816 385.144 796.685	66 19 55	316.5343 520.7013 865.7763
62. 181. 323. 621. 956.	7043 9248 3749 7596 6579	88.021 265.816 385.144 796.685 970.686	56 19 55 50	316.5343 520.7013 865.7763 1017.8475
62. 181. 323. 621. 956. 1067.	7043 9248 3749 7596 6579 6172	88.021 265.816 385.144 796.685 970.686 1133.866	56 19 55 50 54	316.5343 520.7013 865.7763 1017.8475 1179.0186
62. 181. 323. 621. 956. 1067. 1212.	7043 9248 3749 7596 6579 6172 3615	88.021 265.81(385.144 796.685 970.686 1133.866 1246.336	56 19 55 50 54 50	316.5343 520.7013 865.7763 1017.8475 1179.0186 1283.4095
62. 181. 323. 621. 956. 1067. 1212. 1299.	7043 9248 3749 7596 6579 6172 3615 5434	88.021 265.81(335.144 796.685 970.686 1133.866 1246.336 1330.516	56 19 55 50 54 50 57	316.5343 520.7013 865.7763 1017.8475 1179.0186 1283.4095 1356.9055
62. 181. 323. 621. 956. 1067. 1212. 1299. 1382.	7043 9248 3749 7596 6579 6172 3615 5434 7914	88.021 265.816 385.144 796.686 1133.866 1246.336 1330.516 1407.650	36 19 55 50 54 50 57 53	316.5343 520.7013 865.7763 1017.8475 1179.0186 1283.4095 1356.9055 1484.8791
62. 181. 323. 621. 956. 1067. 1212. 1299.	7043 9248 3749 7596 6579 6172 3615 5434 7914 8352	88.021 265.81(335.144 796.685 970.686 1133.866 1246.336 1330.516	56 19 55 50 54 50 54 57 57 22	316.5343 520.7013 865.7763 1017.8475 1179.0186 1283.4095 1356.9055
62. 181. 323. 621. 956. 1067. 1212. 1299. 1382. 1499.	7043 9248 3749 7596 6579 6172 3615 5434 7914 8352 1621	88.021 265.816 385.144 796.686 1133.866 1246.336 1330.516 1407.655 1785.092	56 19 55 50 54 50 57 77 57	316.5343 520.7013 865.7763 1017.8475 1179.0186 1283.4095 1356.9055 1484.8791 3063.0106
62. 181. 323. 621. 966. 1067. 1212. 1299. 1382. 1499. 3094. 3171.	7043 9248 7749 7596 6579 6172 3615 5434 7914 8352 1621 1139	88.021 265.81 385.144 796.685 970.686 1133.866 1246.33 1330.516 1407.656 1785.092 3115.445	56 19 55 50 50 57 77 57 57 66	$\begin{array}{c} 316.5343\\ 520.7013\\ 865.7763\\ 1017.8475\\ 1179.0186\\ 1283.4095\\ 1356.9055\\ 1484.8791\\ 3063.0106\\ 3156.4935 \end{array}$
62. 181. 323. 621. 956. 1067. 1212. 1299. 1382. 1499. 3094. 3171. Zero-point	7043 9248 93749 7596 6579 66172 3615 5434 7914 8352 1621 1139 correction (88.021 265.81(385.144 796.68 970.68 1133.86 1246.33 1330.51(1407.65(1785.09) 3115.44 3181.971	56 19 55 50 50 57 77 57 57 66	$\begin{array}{c} 316.5343\\ 520.7013\\ 865.7763\\ 1017.8475\\ 1179.0186\\ 1283.4095\\ 1356.9055\\ 1484.8791\\ 3063.0106\\ 3156.4935 \end{array}$
62. 181. 323. 621. 956. 1067. 1212. 1299. 1382. 1499. 3094. 3171. Zero-point HOCHCHCH2C	7043 9248 3749 7596 6579 6172 3615 5434 7914 8352 1621 1139 correction (H200.Eltpc	88.021 265.81(385.144 796.68 970.68 1133.86 1246.33 1330.51(1407.65(1785.09) 3115.44 3181.971	56 19 55 50 50 57 77 57 57 66	$\begin{array}{c} 316.5343\\ 520.7013\\ 865.7763\\ 1017.8475\\ 1179.0186\\ 1283.4095\\ 1356.9055\\ 1484.8791\\ 3063.0106\\ 3156.4935 \end{array}$
62. 181. 323. 621. 956. 1067. 1212. 1299. 3094. 3171. Zero-point HOCHCHCH2CC	7043 9248 9749 7596 6579 6172 3615 5434 7914 8352 1621 1139 correction (H200.Eltpc	88.022 265.816 385.144 796.688 970.688 1133.866 1246.330 1330.516 1407.655 1785.092 3115.444 3181.971 Hartree): 0.1115	56 19 55 50 50 57 57 57 57 66 303	$\begin{array}{c} 316.5343\\ 520.7013\\ 865.7763\\ 1017.8475\\ 1179.0186\\ 1283.4095\\ 1356.9055\\ 1484.8791\\ 3063.0106\\ 3156.4935 \end{array}$
62. 181. 323. 621. 956. 1067. 1212. 1299. 1382. 1499. 3094. 3171. Zero-point HOCHCH2C2 E(CCSD(T)/	7043 9248 3749 7596 6579 6172 3615 5434 7914 8352 1621 1139 correction (H200.Eltpc 	88.021 265.814 385.144 796.685 970.685 1133.866 1246.336 1330.516 1407.656 1785.097 3115.445 3181.977 Hartree): 0.1115 (Hartree): -381.	56 55 50 54 57 57 57 57 57 74 83 3 5 5 5 5 7 7 4 83 3 5 5 5 7 7 4 83 3	$\begin{array}{c} 316.5343\\ 520.7013\\ 865.7763\\ 1017.8475\\ 1179.0186\\ 1283.4095\\ 1356.9055\\ 1484.8791\\ 3063.0106\\ 3156.4935 \end{array}$
62. 181. 323. 621. 956. 1067. 1212. 1299. 1382. 1499. 3094. 3171. Zero-point HOCHCHCH2C 	7043 9248 3749 7596 6579 6172 3615 5434 7914 8352 1621 1139 correction (H200.Eltpc 	88.021 265.81 385.144 796.685 970.686 1133.866 1246.333 1330.516 1407.65 1785.092 3115.445 3181.973 Hartree): 0.1113 (Hartree): -381.536	56 55 50 54 57 57 57 57 57 74 83 3 5 5 5 5 7 7 4 83 3 5 5 5 7 7 4 83 3	$\begin{array}{c} 316.5343\\ 520.7013\\ 865.7763\\ 1017.8475\\ 1179.0186\\ 1283.4095\\ 1356.9055\\ 1484.8791\\ 3063.0106\\ 3156.4935 \end{array}$
62. 181. 323. 621. 956. 1067. 1212. 1299. 3094. 3171. Zero-point HOCHCHCH2CC E(CCSD/Aug T1 di	7043 9248 9749 7596 6579 6172 3615 5434 7914 8352 1621 1139 correction (H200.Eltpc 	88.022 265.816 385.144 796.688 970.688 1133.866 1246.330 1330.516 1407.655 1785.092 3115.444 3181.977 Hartree): -381. (Hartree): -381.536 021615	56 19 55 50 50 57 73 57 66 66 59774833 508544	$\begin{array}{c} 316.5343\\ 520.7013\\ 865.7763\\ 1017.8475\\ 1179.0186\\ 1283.4095\\ 1356.9055\\ 1484.8791\\ 3063.0106\\ 3156.4935 \end{array}$
62. 181. 323. 621. 956. 1067. 1212. 1299. 1382. 1382. 1499. 3094. 3171. Zero-point HOCHCHCH2C E(CCSD/Aug CCSD/Aug T1 di E(MP2/Aug-	7043 9248 3749 7596 5579 56172 3615 5434 7914 8352 1621 1139 correction (H200.Eltpc 	88.022 265.816 385.144 796.685 970.686 1133.866 1246.336 1330.516 1407.656 1785.099 3115.446 3181.977 Hartree): -381.536 021615 tree): -381.4916	56 55 50 50 57 57 57 57 57 57 57 57 57 57	$\begin{array}{c} 316.5343\\ 520.7013\\ 865.7763\\ 1017.8475\\ 1179.0186\\ 1283.4095\\ 1356.9055\\ 1484.8791\\ 3063.0106\\ 3156.4935 \end{array}$
62. 181. 323. 621. 956. 1067. 1212. 1299. 1382. 1499. 3094. 3171. Zero-point HOCHCHCH2C F(CCSD(T)// E(CCSD/Aug T1 di E(MP2/Aug ⁻)	7043 9248 3749 7596 6579 6172 3615 5434 7914 8352 1621 1139 correction (H200.Eltpc 	88.022 265.816 385.144 796.686 970.686 1133.866 1246.336 1407.655 1785.092 3115.445 3181.977 Hartree): -381.537 021615 tree): -381.4914 tree): -381.523	56 19 55 50 50 57 50 57 66 50 59 77 48 50 59 77 48 50 59 77 48 50 50 57 57 57 50 57 50 50 50 50 50 50 50 50 50 50	$\begin{array}{c} 316.5343\\ 520.7013\\ 865.7763\\ 1017.8475\\ 1179.0186\\ 1283.4095\\ 1356.9055\\ 1484.8791\\ 3063.0106\\ 3156.4935 \end{array}$
62. 181. 323. 621. 956. 1067. 1212. 1299. 1382. 1499. 3094. 3171. Zero-point HOCHCHCH2C E(CCSD/Aug- E(CMP3/Aug- E(PMP3/	7043 9248 3749 7596 6579 6172 3615 6434 7914 8352 6621 1139 correction (H200.Eltpc 	88.021 265.81 385.144 796.685 970.685 1133.866 1246.336 1330.516 1407.656 1785.099 3115.444 3181.977 Hartree): -381.547 (Hartree): -381.547 tree): -381.527 tree): -381.4947 tree): -381.4947 tree): -381.4947 tree): -381.527	56 55 50 50 57 57 57 57 57 57 57 57 57 57	$\begin{array}{c} 316.5343\\ 520.7013\\ 865.7763\\ 1017.8475\\ 1179.0186\\ 1283.4095\\ 1356.9055\\ 1484.8791\\ 3063.0106\\ 3156.4935 \end{array}$
62. 181. 323. 621. 956. 1067. 1212. 1299. 1382. 1499. 3094. 3171. Zero-point HOCHCHCH2C 	7043 9248 3749 7596 6579 6172 3615 5434 7914 8352 1621 1139 correction (H200.Eltpc 	88.022 265.816 385.144 796.688 970.686 1133.866 1246.336 1407.655 1785.092 3115.445 3181.977 Hartree): -381.537 021615 tree): -381.4914 tree): -381.4914 tree): -381.4914 tree): -381.523 trtree): -381.523 trtree): -381.523	56 55 50 50 57 50 57 50 57 57 59 59 77 48 50 59 77 48 50 59 77 48 50 59 77 48 50 50 57 74 83 50 57 57 57 50 57 57 57 57 57 57 57 57 57 57	$\begin{array}{c} 316.5343\\ 520.7013\\ 865.7763\\ 1017.8475\\ 1179.0186\\ 1283.4095\\ 1356.9055\\ 1484.8791\\ 3063.0106\\ 3156.4935 \end{array}$
62. 181. 323. 621. 956. 1067. 1212. 1299. 3094. 3171. Zero-point HOCHCHCH2C CCSD(Aug T1 di E(MP2/Aug- E(MP3/Aug E(PHF)Aug E(UHF/Aug	7043 9248 3749 7596 6579 6172 3615 5434 7914 8352 1621 1139 correction (4200.Eltpc 	88.022 265.816 385.144 796.688 970.688 1133.866 1246.330 1330.516 1407.655 1785.092 3115.444 3181.977 Hartree): -381.533 021615 tree): -381.494 tree): -381.303 (tree): -381.523 (tree):	56 55 50 50 57 50 57 52 57 57 50 59 59 59 59 50 50 50 50 50 50 50 50 50 50	$\begin{array}{c} 316.5343\\ 520.7013\\ 865.7763\\ 1017.8475\\ 1179.0186\\ 1283.4095\\ 1356.9055\\ 1484.8791\\ 3063.0106\\ 3156.4935 \end{array}$
62. 181. 323. 621. 956. 1067. 1212. 1299. 1382. 1499. 3094. 3171. Zero-point HOCHCHCH2C CCSD/Aug- E(CCSD/Aug- E(MP2/Aug- E(PMP3/Aug	7043 9248 3749 7596 5579 6172 3615 5434 7914 8352 1621 1139 correction (H200.Eltpc -CC-pVTZ) (Ha cC-pVTZ) (Har CC-pVTZ) (Har CC	88.022 265.816 385.144 796.688 970.686 1133.866 1246.333 1330.516 1407.655 1785.092 3115.445 3181.977 Hartree): -381.537 021615 tree): -381.4914 tree): -381.4914 tree): -381.523 trtree): -381.523 trtree): -381.524 trtree): -381.523 trtree): -381.524 trtree): -381.523 trtree): -381.524 trtree): -381.525 trtree): -381.525 trtree]: -381.525 trtree]: -381.525 trtree]: -381.525 trtree]:	56 55 50 50 57 50 57 52 57 57 50 59 59 59 59 50 50 50 50 50 50 50 50 50 50	$\begin{array}{c} 316.5343\\ 520.7013\\ 865.7763\\ 1017.8475\\ 1179.0186\\ 1283.4095\\ 1356.9055\\ 1484.8791\\ 3063.0106\\ 3156.4935 \end{array}$
62. 181. 323. 621. 956. 1067. 1212. 1299. 1382. 1499. 3094. 3171. Zero-point HOCHCHCH2C E(CCSD/Aug- E(CCSD/Aug- E(MP3/Aug- E(MP3/Aug- E(PMP3/Aug- E(PMF)Aug- E(PMF)Aug- E(PMF)Aug- E(UM062X/Aug- Electronic	7043 9248 3749 7596 5579 6172 3615 5434 7914 8352 1621 1139 correction (H200.Eltpc 	88.021 265.814 796.685 970.685 970.685 1133.866 1246.336 1330.516 1407.656 1785.099 3115.444 3181.977 Hartree): -381.523 (Hartree): -381.523 tree): -381.523 tree]: -381.523 tree	56 55 50 50 57 50 57 52 57 57 50 59 59 59 59 50 50 50 50 50 50 50 50 50 50	$\begin{array}{c} 316.5343\\ 520.7013\\ 865.7763\\ 1017.8475\\ 1179.0186\\ 1283.4095\\ 1356.9055\\ 1484.8791\\ 3063.0106\\ 3156.4935 \end{array}$
62. 181. 323. 621. 956. 1067. 1212. 1299. 3094. 3171. Zero-point HOCHCHCH2C CCSD(T)/ E(CCSD(T)/ E(CCSD(T)/ E(CCSD(T)/ E(MP3/Aug- E(MP3/Aug- E(MP3/Aug- E(MP4)/Aug- E(MP	7043 9248 9749 97596 6579 6579 6573 6515 5434 7914 8352 1621 1139 correction (#200.Eltpc 	88.022 265.816 385.144 796.688 970.686 1133.866 1246.334 1330.516 1407.655 1785.092 3115.444 3181.977 Hartree): -381.533 021615 tree): -381.533 021615 tree): -381.533 021615 tree): -381.523 rtree): -381.523 tree): -382.13 tree): -382.13 tree]: -382.13 tree]: -382.13 tree]: -382.13 tree]: -382.13	56 55 50 50 57 52 57 57 58 59 59 77 48 50 59 77 48 50 59 77 48 50 59 77 48 50 59 77 48 50 50 57 57 57 57 57 57 57 50 57 57 57 57 57 57 57 57 57 57	$\begin{array}{c} 316.5343\\ 520.7013\\ 865.7763\\ 1017.8475\\ 1179.0186\\ 1283.4095\\ 1356.9055\\ 1484.8791\\ 3063.0106\\ 3156.4935 \end{array}$
62. 181. 323. 621. 956. 1067. 1212. 1299. 1382. 1499. 3094. 3171. Zero-point HOCHCHCH2C E(CCSD/Aug- E(CCSD/Aug- E(MP3/Aug- E(MP3/Aug- E(PMP3/Aug- E(PMF)Aug- E(PMF)Aug- E(PMF)Aug- E(UM062X/Aug- Electronic	7043 9248 3749 7596 5579 6172 3615 5434 7914 8352 1621 1139 correction (H200.Eltpc 	88.022 265.816 385.144 796.685 970.686 1133.866 11246.336 1330.516 1407.656 1785.092 3115.444 3181.977 Hartree): -381.536 021615 tree): -381.5491 tree): -381.494 rtree): -381.494 rtree): -381.494 rtree): -381.494 rtree): -381.494 rtree): -381.494 rtree): -381.494 rtree): -381.494 rtree): -381.325 rtree): -380.130 Hartree): -380.130 Hartree): -380.130	56 55 50 50 57 50 57 52 57 57 50 59 59 59 59 50 50 50 50 50 50 50 50 50 50	$\begin{array}{c} 316.5343\\ 520.7013\\ 865.7763\\ 1017.8475\\ 1179.0186\\ 1283.4095\\ 1356.9055\\ 1484.8791\\ 3063.0106\\ 3156.4935 \end{array}$
62. 181. 323. 621. 956. 1067. 1212. 1299. 3094. 3171. Zero-point HOCHCHCH2C CCSD/Aug E(MP2/Aug- E(MP2/Aug- E(MP3/Aug- E(PMP3/Aug E(PMP3/Aug E(PMP3/Aug E(PMP3/Aug- E(MM)) E(MP3/Aug- C) C(MP3/Aug- E(M	7043 9248 9749 97596 6579 6579 6573 6515 5434 7914 8352 1621 1139 correction (#200.Eltpc 	88.022 265.816 385.144 796.688 970.686 1133.866 1246.334 1330.516 1407.655 1785.092 3115.444 3181.977 Hartree): -381.533 021615 tree): -381.533 021615 tree): -381.533 021615 tree): -381.523 rtree): -381.523 tree): -382.13 tree): -382.13 tree]: -382.13 tree]: -382.13 tree]: -382.13 tree]: -382.13	56 59 55 50 50 57 57 57 57 57 57 57 57 57 57	$\begin{array}{c} 316.5343\\ 520.7013\\ 865.7763\\ 1017.8475\\ 1179.0186\\ 1283.4095\\ 1356.9055\\ 1484.8791\\ 3063.0106\\ 3156.4935 \end{array}$
62. 181. 323. 621. 956. 1067. 1229. 1382. 1499. 3094. 3171. Zero-point HOCHCHCH2C CCSD/Aug- E(MP2/Aug- E(MP3/Aug- E(PMP	7043 9248 3749 7596 5579 6172 3615 5434 7914 8352 1621 1139 ccorrection (H200.Eltpc -CC-pVTZ) (Har CC-pVTZ) (Har	88.022 265.816 385.144 796.688 970.686 1133.866 1246.333 1330.516 1407.655 1785.092 3115.445 3181.977 Hartree): -381.523 tree): -381.4914 tree): -381.523 trtee): -381.523 tree): -381.523 tree]: -381.523 tree]: -381.523 tree]: -381.523 tree]: -381.523 t	56 55 50 55 50 57 57 57 57 57 57 57 57 57 57	$\begin{array}{c} 316.5343\\ 520.7013\\ 865.7763\\ 1017.8475\\ 1179.0186\\ 1283.4095\\ 1356.9055\\ 1484.8791\\ 3063.0106\\ 3156.4935 \end{array}$
62. 181. 323. 621. 956. 1067. 1212. 1299. 1382. 1499. 3094. 3171. Zero-point HOCHCHCH2C E(CCSD/Aug- E(CCSD/Aug- E(MP3/Aug- E(PM7)Aug- E(PM7/Aug-	7043 9248 3749 7596 5579 6172 3615 5434 7914 3852 1621 1139 correction (H200.Eltpc 	88.022 265.816 385.144 796.685 970.686 1133.866 1246.336 1330.516 1407.656 1785.099 3115.445 3181.971 Hartree): -381.512 (Hartree): -381.523 rtree): -381.494 tree): -381.523 rtree): -381.494 tree): -381.525 rtree): -380.130 tree): -380.130 tree): -380.135 tree): -382.13 Angs): 0.135592 -0.409745 -0.304048 0.557499	56 57 50 50 50 50 50 57 57 57 57 57 57 57 57 57 57	$\begin{array}{c} 316.5343\\ 520.7013\\ 865.7763\\ 1017.8475\\ 1179.0186\\ 1283.4095\\ 1356.9055\\ 1484.8791\\ 3063.0106\\ 3156.4935 \end{array}$
62. 181. 323. 621. 956. 1067. 1212. 1299. 3094. 3171. Zero-point HOCHCHCH2C 	7043 9248 9749 9248 9749 6579 6579 6579 6573 6515 6434 7914 8352 1621 1139 correction (#200.Eltpc 	88.022 265.816 385.144 796.688 970.686 1133.866 1246.338 1330.561 1407.655 1785.092 3115.448 3181.977 Hartree): -381.537 021615 tree): -381.523 tree): -381.523 tree]: -381.523 tree]: -381.523 tree]: -381.523 tree]: -381.523	56 55 50 55 50 57 50 57 50 57 50 57 50 57 50 57 57 50 57 50 57 50 57 50 50 57 50 50 50 50 50 50 50 50 50 50	$\begin{array}{c} 316.5343\\ 520.7013\\ 865.7763\\ 1017.8475\\ 1179.0186\\ 1283.4095\\ 1356.9055\\ 1484.8791\\ 3063.0106\\ 3156.4935 \end{array}$
62. 181. 323. 621. 956. 1067. 1212. 1299. 3094. 3171. Zero-point HOCHCHCH2CC FCCSD/Aug- E(CCSD/Aug- E(PMP3/Aug- E(DMP3/Aug- E(DMP3/Aug- E(DMP3/Aug- C) C) C) C) C) C) C) C) C) C)	7043 9248 3749 7596 5579 6172 3615 5434 7914 8352 1621 1139 ccorrection (H200.Eltpc 	88.022 265.816 385.144 796.685 970.686 1133.866 1246.336 1330.516 1407.656 1785.092 3115.444 3181.977 Hartree): -381.536 021615 tree): -381.536 021615 tree): -381.494 rtree): -381.494 rtree): -381.494 rtree): -381.494 rtree): -381.494 rtree): -381.494 rtree): -381.494 rtree): -381.494 rtree): -381.494 rtree): -381.392 0.135592 -0.409745 -0.304048 0.517425 0.557499 -0.583770 0.090426	56 59 50 50 50 50 50 50 50 50 50 50	$\begin{array}{c} 316.5343\\ 520.7013\\ 865.7763\\ 1017.8475\\ 1179.0186\\ 1283.4095\\ 1356.9055\\ 1484.8791\\ 3063.0106\\ 3156.4935 \end{array}$
62. 181. 323. 621. 956. 1067. 1212. 1299. 1382. 1499. 3094. 3171. Zero-point HOCHCHCH2C CCSD/Aug- E(MP3/Aug- E(MP3/Aug- E(PMF3/Aug-	7043 9248 9749 9248 9749 7596 6579 6579 6579 6572 6573 6573 6573 6574 8352 1621 1139 correction (H200.Eltpc 	88.022 265.816 385.144 796.688 970.686 1133.866 1246.336 1430.516 1407.655 1785.092 3115.445 3181.977 Hartree): -381.523 tree): -381.4914 tree): -381.523 tree): -381.4914 tree): -381.523 tree): -381.523 tree): -381.523 tree): -381.523 tree): -381.523 tree): -380.130 Hartree): -380.130 Hartree): -380.330 Hartree): -382.52 0.135592 -0.409745 -0.304048 0.517425 0.557499 -0.583770 0.090426 0.665380	56 57 50 50 50 50 50 50 50 50 50 50	$\begin{array}{c} 316.5343\\ 520.7013\\ 865.7763\\ 1017.8475\\ 1179.0186\\ 1283.4095\\ 1356.9055\\ 1484.8791\\ 3063.0106\\ 3156.4935 \end{array}$
62. 181. 323. 621. 956. 1067. 1212. 1299. 3094. 3171. Zero-point HOCHCHCH2C 	7043 9248 9749 9248 9749 7596 6579 6172 9615 96172 9614 8352 1621 1139 correction (#200.Eltpc Mag-CC-pVT2) (Ha CC-pVT2) (Har CC-pVT2) (Har State : 2-A coordinates (2.23438 1.152266 -0.208548 -1.139220 -2.467277 -3.071055 3.496844 2.198969 1.240777	88.022 265.816 385.144 796.688 970.686 1133.866 1246.333 1330.516 1407.655 1785.092 3115.448 3181.977 Hartree): -381.533 021615 tree): -381.533 021615 tree): -381.533 021615 tree): -381.523 tree): -381.523 tree]: -381.523 t	56 57 50 50 50 50 50 50 50 50 50 50	$\begin{array}{c} 316.5343\\ 520.7013\\ 865.7763\\ 1017.8475\\ 1179.0186\\ 1283.4095\\ 1356.9055\\ 1484.8791\\ 3063.0106\\ 3156.4935 \end{array}$
62. 181. 323. 621. 956. 1067. 1212. 1299. 3094. 3171. Zero-point HOCHCHCH2CC T1 di E(MP2/Aug- E(MP3/Aug- C) C C C C (M) C C C C (M) C (M)	7043 9248 3749 7596 5579 6172 3615 5434 7914 8352 1621 1139 ccorrection (H200.Eltpc 	88.022 265.816 385.144 796.688 970.668 173.666 1246.336 1330.516 1407.655 1785.092 3115.444 3181.977 Hartree): -381.536 021615 tree): -381.494 tree): -381.536 021615 tree): -381.494 tree): -381.532 0.135592 -0.409745 -0.304048 0.517425 0.557499 -0.685380 -0.954326 0.158791	56 59 50 50 50 50 50 50 50 50 50 50	$\begin{array}{c} 316.5343\\ 520.7013\\ 865.7763\\ 1017.8475\\ 1179.0186\\ 1283.4095\\ 1356.9055\\ 1484.8791\\ 3063.0106\\ 3156.4935 \end{array}$
62. 181. 323. 621. 956. 1067. 1219. 1382. 1499. 3094. 3171. Zero-point HOCHCHCH2C CCSD/Aug E(MP2/Aug- E(CCSD/Aug- E(MP2/Aug- E(MP3/Aug- E(PMP3/Aug- E(PMP3/Aug- E(PMP3/Aug- E(PMP3/Aug- E(PMP3/Aug- E(PMP3/Aug- E(PMP3/Aug- E(PMP3/Aug- E(PMP3/Aug- E(PMP3/Aug- E(PMP3/Aug- E(PMP3/Aug- E(PMP3/Aug- E(PMP3/Aug- E(PMP3/Aug- E(PMP3/Aug- C) C C C C C C C C C C C C C C	7043 9248 3749 7596 6579 6579 6579 65172 3615 5434 7914 8352 1621 1139 correction (H200.Eltpc 	88.022 265.816 385.144 796.688 970.686 1133.866 1246.336 1330.516 1407.655 1785.092 3115.445 3181.977 Hartree): -381.523 tree): -381.4914 tree): -381.523 tree): -381.523 tree): -381.523 tree): -380.130 Hartree): -380.130 Hartree): -380.130 Hartree): -380.130 tree): -380.130 tree): -380.130 tree): -380.523 tree): -380.130 tree): -380.523 tree): -380.130 tree): -380.130 tree]: -380.130	56 57 57 50 50 50 57 57 57 57 57 57 57 57 57 57	$\begin{array}{c} 316.5343\\ 520.7013\\ 865.7763\\ 1017.8475\\ 1179.0186\\ 1283.4095\\ 1356.9055\\ 1484.8791\\ 3063.0106\\ 3156.4935 \end{array}$
62. 181. 323. 621. 956. 1067. 1212. 1299. 3094. 3171. Zero-point HOCHCHCH2C 	7043 9248 9749 9248 9749 7596 6579 6579 6579 6573 6513 434 7914 8352 1621 1139 correction (#200.Eltpc 	88.022 265.816 385.144 796.688 970.686 1133.866 1246.336 133.616 1407.655 1785.092 3115.448 3181.977 Hartree): -381.537 021615 tree): -381.537 021615 tree): -381.523 tree): -381.523 tree): -381.523 tree): -381.523 tree): -381.523 tree): -381.523 tree): -381.523 tree): -381.523 tree): -381.523 tree): -381.523 0.135592 -0.409745 -0.304048 0.517425 0.557499 -0.583770 0.090426 0.685380 -0.954326 0.158791 -1.291129 0.101001	56 57 50 50 50 50 50 50 50 50 50 50	$\begin{array}{c} 316.5343\\ 520.7013\\ 865.7763\\ 1017.8475\\ 1179.0186\\ 1283.4095\\ 1356.9055\\ 1484.8791\\ 3063.0106\\ 3156.4935 \end{array}$
62. 181. 323. 621. 956. 1067. 1219. 1382. 1499. 3094. 3171. Zero-point HOCHCHCH2C CCSD/Aug E(MP2/Aug- E(CCSD/Aug- E(MP2/Aug- E(MP3/Aug- E(PMP3/Aug- E(PMP3/Aug- E(PMP3/Aug- E(PMP3/Aug- E(PMP3/Aug- E(PMP3/Aug- E(PMP3/Aug- E(PMP3/Aug- E(PMP3/Aug- E(PMP3/Aug- E(PMP3/Aug- E(PMP3/Aug- E(PMP3/Aug- E(PMP3/Aug- E(PMP3/Aug- E(PMP3/Aug- C) C C C C C C C C C C C C C C	7043 9248 3749 7596 5579 6172 3615 5434 7914 8352 1621 1139 ccorrection (H200.Eltpc 	88.022 265.816 385.144 796.688 970.686 1133.866 1246.336 1330.516 1407.655 1785.092 3115.445 3181.977 Hartree): -381.523 tree): -381.4914 tree): -381.523 tree): -381.523 tree): -381.523 tree): -380.130 Hartree): -380.130 Hartree): -380.130 Hartree): -380.130 tree): -380.130 tree): -380.130 tree): -380.523 tree): -380.130 tree): -380.523 tree): -380.130 tree): -380.130 tree]: -380.130	56 57 57 50 50 50 57 57 57 57 57 57 57 57 57 57	$\begin{array}{c} 316.5343\\ 520.7013\\ 865.7763\\ 1017.8475\\ 1179.0186\\ 1283.4095\\ 1356.9055\\ 1484.8791\\ 3063.0106\\ 3156.4935 \end{array}$
62. 181. 323. 621. 956. 1067. 1212. 1299. 1382. 1499. 3094. 3171. Zero-point HOCHCHCH2C 	7043 9248 3749 7596 5579 6172 3615 5434 7914 8352 1621 1139 ccorrection (H200.Eltpc 	88.022 265.816 385.144 796.688 970.686 1133.866 1246.336 1330.516 1407.655 1785.092 3115.445 3181.977 Hartree): -381.523 tree): -381.4914 tree): -381.523 tree): -381.523 tree): -381.523 tree): -380.130 Hartree): -380.130 Hartree): -380.130 Hartree): -380.31 tree): -380.31 tree): -380.4914 tree): -381.529 0.135592 -0.409745 -0.304048 0.517425 0.557499 -0.583770 0.090426 0.665380 -0.954326 0.158791 -1.291129 0.101001 1.559128 -0.407433	56 57 57 50 50 50 57 57 57 57 57 57 57 57 57 57	316.5343 520.7013 865.7763 1017.8475 1179.0186 1283.4095 1356.9055 1484.8791 3063.0106 3156.4935 3915.6844
62. 181. 323. 621. 956. 1067. 1212. 1299. 3094. 3171. Zero-point HOCHCHCH2CC E(CCSD/Aug- E(MP2/Aug- E(MP2/Aug- E(MP3/Aug-	7043 9248 9749 9248 9749 7596 5579 6172 3615 5434 9714 8352 1621 1139 correction (H200.Eltpc 	88.022 265.816 385.144 796.688 970.686 1133.866 1246.336 1330.516 1407.655 1785.092 3115.445 3181.977 Hartree): -381.523 tree): -381.4914 tree): -381.523 tree): -381.523 tree): -381.523 tree): -380.130 Hartree): -380.130 Hartree): -380.130 Hartree): -380.31 tree): -380.31 tree): -380.4914 tree): -381.529 0.135592 -0.409745 -0.304048 0.517425 0.557499 -0.583770 0.090426 0.665380 -0.954326 0.158791 -1.291129 0.101001 1.559128 -0.407433	56 57 50 50 50 50 50 50 50 50 50 50	316.5343 520.7013 865.7763 1017.8475 1179.0186 1283.4095 1356.9055 1484.8791 3063.0106 3156.4935 3915.6844
62. 181. 323. 621. 956. 1067. 1212. 1299. 1382. 1499. 3094. 3171. Zero-point HOCHCHCH2C 	7043 9248 3749 7596 6579 6579 6579 65172 3615 5434 7914 8352 1621 1139 correction (H200.Eltpc 	88.022 265.816 385.144 796.688 970.686 1133.866 1246.336 1330.516 1407.655 1785.092 3115.445 3181.977 Hartree): -381.523 tree): -381.4914 tree): -381.523 tree): -381.523 tree): -381.523 tree): -380.130 Hartree): -380.130 Hartree): -380.130 Hartree): -380.130 Hartree): -380.130 Hartree): -380.130 Hartree): -380.130 tree): -380.130 tree): -380.130 tree): -380.130 tree): -380.130 tree): -380.130 Hartree): -380.130 H	56 57 57 50 50 50 50 57 57 57 57 57 57 57 57 57 57	316.5343 520.7013 865.7763 1017.8475 1179.0186 1283.4095 1356.9055 1484.8791 3063.0106 3156.4935 3915.6844 0.156.4935 3915.6844
62. 181. 323. 621. 956. 1067. 1212. 1299. 3094. 3171. Zero-point HOCHCHCH2CC E(CCSD/Aug- E(MP2/Aug- E(MP2/Aug- E(MP3/Aug-	7043 9248 3749 7596 6579 6579 6579 65172 3615 5434 7914 8352 1621 1139 correction (H200.Eltpc 	88.022 265.816 385.144 796.688 970.686 1133.866 1246.330 1133.516 1440.7655 1785.092 3115.444 3181.977 Hartree): -381.536 021615 tree): -381.494 tree): -381.494 tree): -381.494 tree): -381.494 tree): -381.494 tree): -381.494 tree): -381.494 tree): -381.523 tree): -380.130 Hartree): -380.130 Hartree): -380.130 Hartree): -380.130 0.135592 0.135592 0.0409745 0.557499 0.557499 0.0583700 0.090426 0.685380 0.0584326 0.158791 -1.291129 0.01001 1.559128 -0.407433 Hz): 11.31.44666 equencies (cm-1)	56 57 57 50 50 50 50 57 57 57 57 57 57 57 57 57 57	316.5343 520.7013 865.7763 1017.8475 1179.0186 1283.4095 1356.9055 1464.8791 3063.0106 3156.4935 3915.6844 915.6844

372	.3254	440.968	32	536.2726
616	7591	789.131	1	849.8083
	. 1622	989.959		1014.5884
	. 2345	1126.406		1158.0426
	.3138 .0186	1255.770 1331.208		1293.0913 1346.1744
	. 1945	1412.486		1483.8683
	.2063	1764.331		3068.2706
3092	.7231	3113.954	14	3151.3558
	.2694	3205.399		3859.9303
Zero-point	t correction	(Hartree): 0.1115	557	
HOCHCHCH20	CH200.Eltpt			
	r			
		(Hartree): -382.1	3930049	
	c state : 2-A	()		
Cartesian C	coordinates -2.230972		0.344730	
c	-1.142923		-0.259035	
С	0.211479		0.375652	
С	1.147173		-0.382958	
0	2.467725		0.198395	
0 0	3.082314 -3.453504		-0.062484 -0.254464	
Н	-2.198295		1.351149	
Н	-1.236164		-1.263260	
н	0.141500	-0.028243	1.412508	
н	0.660147		0.376634	
H	1.244648		-1.427997	
H	0.830008 -4.122658		-0.313275 0.342337	
		GHz): 13.316480		0.8703500
		requencies (cm-1)		
68	.0919	72.115	52	131.6989
	.9317	240.620		305.5826
	.2599 .6315	384.981 793.214		534.3830 862.2344
	.0369	973.871		1011.7579
	.5068	1129.829		1178.0602
1214	. 5548	1242.434	14	1280.3932
	. 1409	1331.011		1354.6634
1382	. 6060	1408.198	32	1484.8761
	0454	4705 400		0005 4744
1499	. 3454	1785.466	32	3065.4744
1499 3093	. 5087	3110.762	32 24	3157.8435
1499 3093 3168	.5087 .6656		52 24 17	
1499 3093 3168 Zero-point	.5087 .6656 t correction	3110.762 3184.894	52 24 17	3157.8435
1499 3093 3168 Zero-point HOCHCHCH20	.5087 .6656 t correction CH200.Elttc	3110.762 3184.894	52 24 17	3157.8435
1499 3093 3168 Zero-point HOCHCHCH20	.5087 .6656 t correction CH200.Elttc	3110.762 3184.894 (Hartree): 0.1112	32 24 17 225	3157.8435
1499 3093 3168 Zero-point HOCHCHCH20 E(UM062X/A	.5087 .6656 t correction CH200.Elttc Aug-CC-pVTZ)	3110.762 3184.894	32 24 17 225	3157.8435
1499 3093 3168 Zero-point HOCHCHCH20 ECUM062X/J Electronic	.5087 .6656 t correction CH200.Elttc	3110.762 3184.894 (Hartree): 0.1112 (Hartree): -382.1	32 24 17 225	3157.8435
1499 3093 3168 Zero-point HOCHCHCH20 E(UMO62X// Electronic Cartesian C	.5087 .6656 t correction CH200.Elttc 	3110.762 3184.894 (Hartree): 0.1112 (Hartree): -382.1 (Angs): 0.148690	52 24 17 225 40004222 -0.367891	3157.8435
1499 3093 3168 Zero-point HOCHCHCH2(.5087 .6656 t correction CH200.Elttc 	3110.762 3184.894 (Hartree): 0.1112 (Hartree): -382.1 (Angs): 0.148690 0.112279	52 24 17 1225 14004222 -0.367891 0.484643	3157.8435
1499 3093 3168 Zero-point HOCHCHCH22 ECUMO62X/I Electronic Cartesian C C C	.5087 .6656 t correction CH200.Elttc Aug-CC-pVTZ) c state : 2-A coordinates -2.275809 -1.260724 0.071423	3110.762 3184.894 (Hartree): 0.1112 (Hartree): -382.1 (Angs): 0.148690 0.112279 0.733498	52 24 17 225 -0.367891 0.484643 0.193929	3157.8435
1499 3093 3168 Zero-point HOCHCHCH2(5087 .6656 t correction CH200.Elttc Aug-CC-PVTZ) c state : 2-A coordinates -2.275809 -1.260724 0.071423 1.150763	3110.762 3184.894 (Hartree): 0.1112 (Hartree): -382.1 (Angs): 0.148690 0.112279 0.733498 -0.325924	52 24 17 1225 14004222 -0.367891 0.484643	3157.8435
1499 3093 3168 Zero-point HOCHCHCH20 ELCTONIC Cartesian C C C C C	5087 .6556 t correction CH200.Elttc 	3110.762 3184.894 (Hartree): 0.1112 (Hartree): -382.1 (Angs): 0.148690 0.112279 0.733498 -0.325924 0.349900 -0.491871	52 24 17 225 -0.367891 0.484643 0.193929 0.094412	3157.8435
1499 3093 3168 Zero-point HOCHCHCH20 Electronic Cartesian C C C C C C 0	5087 .6656 c correction CH2DO.Elttc Aug-CC-pVTZ) c state : 2-A coordinates -2.275809 -1.260724 0.07124 0.07124 0.07124 0.07126 3.395681 -3.506287	3110.762 3184.894 (Hartree): 0.1112 (Hartree): -382.1 (Angs): 0.148690 0.112279 0.733498 -0.325924 0.349900 -0.491871 -0.380315	52 24 27 225 44004222 -0.367891 0.484643 0.133929 0.094412 -0.033776 -0.180792 -0.18617	3157.8435
1499 3093 3168 Zero-point HOCHCHCH20 ELectronic Cartesian C C C C C C C C C C C C C C C C C C C	5087 .6656 .6656 .4200.Elttc .409-CC-pVTZ) .5 state : 2-A coordinates -2.275809 -1.260724 0.071423 1.150763 2.412869 3.395681 -3.506287 -2.204780	3110.762 3184.894 (Hartree): 0.1112 (Hartree): -382.1 (Angs): 0.148690 0.112279 0.733498 -0.325924 0.349900 -0.491871 -0.390315 0.644611	52 24 17 225 14004222 -0.367891 0.484643 0.193929 0.094412 -0.093776 -0.180792 -0.180792 -0.180792	3157.8435
1499 3093 3168 Zero-point HOCHCHCH22 ECUM062X/L Electronic Cartesian C C C C C 0 0 0 H H	5087 .6656 c correction 2H200.Elttc 	3110.762 3184.894 (Hartree): 0.1112 (Hartree): -382.1 (Angs): 0.148690 0.112279 0.733498 -0.325924 0.349900 -0.491871 -0.390315 0.644611 -0.396042	52 24 27 225 14004222 -0.367891 0.484643 0.193929 0.094412 -0.093776 -0.187617 -1.328060 1.437314	3157.8435
1499 3093 3168 Zero-point E(UM062X// Electronic Cartesian C C C C C C 0 0 0 H H H	5087 .6656 .6520.Elttc 	3110.762 3184.894 (Hartree): 0.1112 (Hartree): -382.1 (Angs): 0.148690 0.112279 0.733498 -0.325924 0.349900 -0.491871 -0.390315 0.644611 -0.396042 1.293552	52 24 27 225 14004222 -0.367891 0.484643 0.133929 0.094412 -0.093776 -0.180792 -0.187617 -1.328060 1.437314 -0.740915 -0.740915	3157.8435
1499 3093 3168 Zero-point HOCHCHCH22 ECUM062X/L Electronic Cartesian C C C C C 0 0 0 H H	5087 .6656 t correction 2H200.Elttc 2ug-CC-pVTZ) 2 state : 2-A coordinates -2.275809 -1.260724 0.071423 1.150763 2.412869 3.395681 -3.506287 -2.204780 -1.382734	3110.762 3184.894 (Hartree): 0.1112 (Hartree): -382.1 (Angs): 0.148690 0.112279 0.733498 -0.325924 0.349900 -0.491871 -0.390315 0.644611 -0.390315 1.438096	52 24 27 225 14004222 -0.367891 0.484643 0.193929 0.094412 -0.093776 -0.187617 -1.328060 1.437314	3157.8435
1499 3093 3168 Zero-point HOCHCHCH22 Electronia Cartesia C C C C C C C C C H H H H H	5087 .6656 c correction 2H200.Elttc Aug-CC-pVTZ) c state : 2-A coordinates -2.275809 -1.260724 0.071423 1.150763 2.412869 3.395681 -3.506281 -3.506281 -3.202780 -1.382734 0.028218 0.348530 1.231526	3110.762 3184.894 (Hartree): 0.1112 (Hartree): -382.1 (Angs): 0.148690 0.112279 0.733498 -0.325924 0.349900 -0.491871 -0.390315 0.644611 -0.396042 1.293552 1.438096 -0.919900 0.09140	52 24 24 27 225 225 24004222 -0.367891 0.484643 0.193929 0.094412 -0.033776 -0.180792 -0.187617 -1.328060 1.437314 -0.740915 0.981051 1.004892 2.75000	3157.8435
1499 3093 3168 Zero-point E(UM062X// Electronia C C C C C C C C C C C C C C C H H H H	5087 .6656 .correction 2H200.Elttc Aug-CC-pVTZ) .state : 2-A coordinates coordinates -2.275809 -1.260724 0.071423 1.150763 2.412869 3.395681 -3.506287 -2.204780 -1.382734 0.028218 0.348530 1.231526 0.998327 -3.551102	3110.762 3184.894 (Hartree): 0.1112 (Hartree): -382.1 (Angs): 0.148690 0.112279 0.733498 -0.325924 0.349900 -0.491871 -0.390315 0.644611 -0.390315 0.644611 -0.390315 1.438096 -0.919900 -0.988116 -0.825174	52 24 24 25 225 225 225 225 225	3157.8435 3916.5030
1499 3093 3168 Zero-point E(UM062X/L Electronic Cartesian C C C C C 0 0 0 H H H H H H H H H H H H	5087 .6656 t correction 2H200.Elttc Aug-CC-pVTZ) c state : 2-A coordinates -2.275809 -1.260724 0.071423 1.150763 2.412869 3.395681 -3.506287 -2.204780 -1.382734 0.028218 0.348530 1.231526 0.998327 -3.551102 L constants (/	3110.762 3184.894 (Hartree): 0.1112 (Hartree): -382.1 (Angs): 0.148690 0.112279 0.733498 -0.325924 0.349900 -0.491871 -0.390315 0.644611 -0.396042 1.293552 1.438096 -0.919900 -0.988116 -0.825174 SHz): 13.687440	52 54 57 52 52 52 52 52 52 52 52 52 52	3157.8435
1499 3093 3168 Zero-point HOCHCHCH22 ELECTORIC Cartesian C C C C C C C C C C C H H H H H H H H	5087 .6656 c correction CH200.Elttc Aug-CC-pVTZ) c state : 2-A coordinates -2.275809 -1.260724 0.07124 0.07124 0.07124 0.07124 0.07124 0.07124 0.07124 0.07124 0.07124 0.07124 0.028218 0.348530 0.28218 0.348530 0.28218 0.348530 1.231526 0.998327 -3.551102 L constants (l constants (l constants)	3110.762 3184.894 (Hartree): 0.1112 (Hartree): 0.1112 (Angs): 0.148690 0.112279 0.733498 -0.325924 0.349900 -0.491871 -0.390315 0.644611 -0.39052 1.438096 -0.919900 -0.988116 -0.825174 SHz): 13.687442 requencies (cm-1)	52 24 24 25 225 225 225 225 225	3157.8435 3916.5030 0.8191700
1499 3093 3168 Zero-point E(UM062X/J Electronic Cartesian C C C C C C C C C C C C C C C C C C H H H H H H H H H H H Kotational 60	5087 .6656 t correction 2H200.Elttc Aug-CC-pVTZ) c state : 2-A coordinates -2.275809 -1.260724 0.071423 1.150763 2.412869 3.395681 -3.506287 -2.204780 -1.382734 0.028218 0.348530 1.231526 0.998327 -3.551102 L constants (/	3110.762 3184.894 (Hartree): 0.1112 (Hartree): -382.1 (Angs): 0.148690 0.112279 0.733498 -0.325924 0.349900 -0.491871 -0.390315 0.644611 -0.396042 1.293552 1.438096 -0.919900 -0.988116 -0.825174 SHz): 13.687440	52 44 47 52 52 44004222 -0.367891 0.484643 0.133929 0.094412 -0.033776 -0.180792 -0.187617 -1.328060 1.437314 -0.740915 0.981051 1.004892 -0.756826 0.669474 00 0.8329600 0:	3157.8435 3916.5030
1499 3093 3168 Zero-point E(UM062X/) Electronic Cartesian C C C C C 0 0 0 H H H H H H H H H H H H	5087 .6656 t correction 2H200.Elttc Aug-CC-pVTZ) c state : 2-A coordinates -2.275809 -1.260724 0.071423 1.150763 2.412869 3.395681 -3.506287 -2.204780 -1.382734 0.028218 0.348530 1.231526 0.998327 -3.551102 L constants (r al harmonic f: 8.092	3110.762 3184.894 (Hartree): 0.1112 (Hartree): 0.1112 (Angs): 0.148690 0.112279 0.733498 -0.325924 0.349900 -0.491871 -0.390315 0.644611 -0.390315 0.644611 -0.390315 0.644611 -0.390315 0.644611 -0.39552 1.438096 -0.919900 -0.988116 -0.825174 SHz): 13.687440 requencies (cm=1) 90.365	52 54 57 52 52 52 52 52 52 52 52 52 52	3157.8435 3916.5030 0.8191700 93.3198
1499 3093 3168 Zero-point E(UM062X// Electronic Cartesian C C C C C C C C C C C C C C C C C C C	5087 .6656 c correction CH2DD.Elttc Aug-CC-pVTZ) c state : 2-A coordinates -2.275809 -1.260724 0.071423 1.150763 2.412869 3.395681 -3.506287 -2.204780 0.28218 0.348530 1.231526 0.998327 -3.551102 L constants (i al harmonic f: 8092 2.7775 .8092	3110.762 3184.894 (Hartree): 0.1112 (Hartree): -382.1 (Angs): 0.148690 0.112279 0.733498 -0.325924 0.349900 -0.491871 -0.390315 0.644611 -0.390315 0.644611 -0.390315 0.644611 -0.390315 0.644611 -0.39552 1.438096 -0.919900 -0.988116 -0.825174 SH2): 13.687440 requencies (cm=1) 90.365 280.755 453.974 785.755	52 44 47 52 52 44004222 -0.367891 0.484643 0.133929 0.094412 -0.033776 -0.180792 -0.187617 -1.328060 1.437314 -0.740915 0.981051 1.004892 -0.756826 0.669474 00 0.8329600 57 57	3157.8435 3916.5030 0.8191700 93.3198 313.8347 528.9095 851.2485
1499 3093 3168 Zero-point E(UM062X/L Electronic Cartesian C C C C C 0 0 0 H H H H H H H H H H H H	5087 .6656 c correction 2H200.Elttc Aug-CC-pVTZ) c state : 2-A coordinates -2.275809 -1.260724 0.071423 1.150763 2.412869 3.395681 -3.50623 -3.395681 -3.50623 0.28218 0.348530 1.231526 0.998327 -3.551102 L constants (r al harmonic f: 8.092 2775 1919 .7630 .6390	3110.762 3184.894 (Hartree): 0.1112 (Hartree): 0.1112 (Angs): 0.148690 0.112279 0.733498 -0.325924 0.349900 -0.491871 -0.396042 1.293552 1.438096 -0.919900 -0.988116 -0.825174 3Hz): 13.687442 requencies (cm) 90.365 280.755 453.974 785.755 993.042	52 52 54 54 57 52 55 55 55 55 55 55 55 55 55	0.8191700 93.3198 313.8347 528.9095 851.2485 1029.7627
1499 3093 3168 Zero-point E(UM062X/I Electronic Cartesian C C C C C 0 0 0 H H H H H H H H H H H H	5087 .6656 c correction CH200.Elttc 	3110.762 3184.894 (Hartree): 0.1112 (Hartree): 0.1112 (Angs): 0.148690 0.112279 0.733498 -0.325924 0.349900 -0.491871 -0.390315 0.644611 -0.390315 0.644611 -0.390642 1.293552 1.438096 -0.919900 -0.988116 -0.825174 JHz): 13.687447 requencies (cm-1) 90.366 280.755 453.974 785.755 993.042 1122.001	52 54 54 57 52 55 55 55 55 55 55 55 55 55	0.8191700 93.3198 313.8347 528.9095 851.2485 1029.7627 1159.0048
1499 3093 3168 Zero-point E(UM062X// Electronic Cartesian C C C C C C C C C C C C C C C C C C C	5087 .6656 c correction 2H200.Elttc Aug-CC-pVTZ) c state : 2-A coordinates -2.275809 -1.260724 0.071423 1.150763 2.412869 3.395681 -3.50623 -3.395681 -3.50623 0.28218 0.348530 1.231526 0.998327 -3.551102 L constants (r al harmonic f: 8.092 2775 1919 .7630 .6390	3110.762 3184.894 (Hartree): 0.1112 (Hartree): -382.1 (Angs): 0.148690 0.112279 0.733498 -0.325924 0.349900 -0.491871 -0.390315 0.644611 -0.390315 0.644611 -0.390315 0.644611 -0.390315 0.644611 -0.396042 1.293552 1.438096 -0.919900 -0.988116 -0.825174 SH2): 13.687440 requencies (cm-1) 90.365 453.974 785.755 993.042 1122.001 1269.080	52 54 54 57 525 56 57 56 57 57 56 57 57 57 57 57 57 57 57 57 57	0.8191700 93.3198 313.8347 528.9095 851.2485 1029.7627 1159.0048 1294.2590
1499 3093 3168 Zero-point E(UM062X/L) Electronic Cartesian C C C C C 0 0 0 H H H H H H H H H H H H	5087 .6656 c correction CH2DD.Elttc Aug-CC-pVTZ) c state : 2-A coordinates -2.275809 -1.260724 0.071423 1.150763 2.412869 3.395681 -3.506287 -2.204780 0.28218 0.348530 1.231526 0.998327 -3.551102 L constants (i al harmonic f: 8092 2.7775 .1919 .7630 .6390 .1550 0.0828	3110.762 3184.894 (Hartree): 0.1112 (Hartree): 0.1112 (Angs): 0.148690 0.112279 0.733498 -0.325924 0.349900 -0.491871 -0.390315 0.644611 -0.390315 0.644611 -0.390642 1.293552 1.438096 -0.919900 -0.988116 -0.825174 JHz): 13.687447 requencies (cm-1) 90.366 280.755 453.974 785.755 993.042 1122.001	52 52 54 57 52 55 55 55 55 55 55 55 55 55	0.8191700 93.3198 313.8347 528.9095 851.2485 1029.7627 1159.0048
1499 3093 3168 Zero-point E(UM062X/J Electronic Cartesian C C C C C C C C C C C C C C C C C C C	5087 .6656 c correction CH2D0.Elttc Aug-CC-pVTZ) c state : 2-A coordinates -2.275809 -1.260724 0.07124 0.07124 0.07124 0.07124 0.07124 0.07124 0.02218 0.345630 1.231526 0.998327 -3.551102 L constants (i 1 harmonic f: 8092 27775 1919 .7630 .6330 .1550 .0828 .3583 .2386	3110.762 3184.894 (Hartree): 0.1112 (Hartree): -382.1 (Angs): 0.148690 0.112279 0.1325924 0.349900 -0.491871 -0.390315 0.644611 -0.390315 0.644611 -0.390315 0.644611 -0.390315 0.644611 -0.396042 1.293552 1.438096 -0.919900 -0.988116 -0.825174 SHZ): 13.687440 requencies (cm-1) 90.365 280.755 453.974 785.755 993.042 1122.001 1269.080 1318.280 1419.610	52 54 54 57 525 56 57 57 56 57 56 57 56 57 56 57 56 57 56 57 57 56 57 56 57 56 57 56 57 56 57 56 57 56 57 56 57 56 57 57 57 57 57 57 57 57 57 57	3157.8435 3916.5030 93.3198 313.8347 528.9095 851.2485 1029.7627 1159.0048 1294.2590 1346.6675 1490.8330 3063.5670
1499 3093 3168 Zero-point E(UM062X// Electronic Cartesian C C C C C 0 0 0 H H H H H H H H H H H H	5087 .6656 c correction H200.Elttc Aug-CC-pVTZ) c state : 2-A coordinates coor	3110.762 3184.894 (Hartree): 0.1112 (Hartree): 0.1112 (Angs): 0.148690 0.112279 0.733498 -0.325924 0.349900 -0.491871 -0.390315 0.644611 -0.390315 0.644611 -0.390315 0.644611 -0.390315 1.438096 -0.919900 -0.98116 -0.825174 Hz): 13.687444 requencies (cm-1) 90.366 280.755 453.974 785.755 993.042 1122.001 1226.002 1318.280 1419.610 1765.097 3108.956	52 52 54 54 57 5225 55 55 55 55 55 55 55 55	0.8191700 93.3198 313.8347 528.9095 851.2485 1029.7627 1159.0048 1294.2590 1346.6675 1490.8330 1344.2032
1499 3093 3168 Zero-point E(UM062X/L) Electronic Cartesian C C C C C C C 0 0 H H H H H H H H H H H	5087 .6656 c correction CH200.Elttc 	3110.762 3184.894 (Hartree): 0.1112 (Hartree): 0.1112 (Angs): 0.148690 0.112279 0.733498 -0.325924 0.349900 -0.491871 -0.390315 0.644611 -0.390315 0.644611 -0.390642 1.293552 1.438096 -0.919900 -0.988116 -0.825174 JHz): 13.68744 requencies (cm-1) 90.366 280.755 453.974 785.755 993.042 1122.001 1229.082 1318.286 1419.610 1765.097 3108.956 3207.297	52 54 54 57 52 55 56 57 57 56 57 57 56 57 57 57 57 57 57 57 57 57 57	3157.8435 3916.5030 93.3198 313.8347 528.9095 851.2485 1029.7627 1159.0048 1294.2590 1346.6675 1490.8330 3063.5670
1499 3093 3168 Zero-point E(UM062X/L) Electronic Cartesian C C C C C C C 0 0 H H H H H H H H H H H	5087 .6656 c correction CH200.Elttc 	3110.762 3184.894 (Hartree): 0.1112 (Hartree): 0.1112 (Angs): 0.148690 0.112279 0.733498 -0.325924 0.349900 -0.491871 -0.390315 0.644611 -0.390315 0.644611 -0.390315 0.644611 -0.390315 1.438096 -0.919900 -0.98116 -0.825174 Hz): 13.687444 requencies (cm-1) 90.366 280.755 453.974 785.755 993.042 1122.001 1226.002 1318.280 1419.610 1765.097 3108.956	52 54 54 57 52 55 56 57 57 56 57 57 56 57 57 57 57 57 57 57 57 57 57	0.8191700 93.3198 313.8347 528.9095 851.2485 1029.7627 1159.0048 1294.2590 1346.6675 1490.8330 1344.2032
1499 3093 3168 Zero-point E(UM062X/L Electronic Cartesian C C C C C 0 0 0 H H H H H H H H H H H H	5087 .6656 c correction CH200.Elttc 	3110.762 3184.894 (Hartree): 0.1112 (Hartree): 0.1112 (Angs): 0.148690 0.112279 0.733498 -0.325924 0.349900 -0.491871 -0.390315 0.644611 -0.390315 0.644611 -0.390642 1.293552 1.438096 -0.919900 -0.988116 -0.825174 JHz): 13.68744 requencies (cm-1) 90.366 280.755 453.974 785.755 993.042 1122.001 1229.082 1318.286 1419.610 1765.097 3108.956 3207.297	52 54 54 57 52 55 56 57 57 56 57 57 56 57 57 57 57 57 57 57 57 57 57	0.8191700 93.3198 313.8347 528.9095 851.2485 1029.7627 1159.0048 1294.2590 1346.6675 1490.8330 1344.2032

E(UM062X/Aug-CC-pVTZ) (Hartree): -382.13833875 Electronic state : 2-A Cartesian coordinates (Angs):

С	-2.273429	0.105513	-0.345910
С	-1.250519	0.154109	0.492492
С	0.075477	0.744656	0.126087
С	1.158404	-0.315660	0.135892
0	2.416046	0.340116	-0.137218
0	3.400500	-0.503981	-0.153931

0 -3.469088 H -2.206311 H -1.375714 H 0.027645 H 0.364735 H 1.248309 H 1.248309 H 1.003251 H -4.091178 Rotational constants Vibrational harmonic 57.7469 158.1623 314.3737	0.507793 -0.260890 1.201252 1.529938 -0.804624 -1.068940 -0.375805 (GHz): 13.8484500 frequencies (cm-1): 90.3574 229.2653 359.8705	0.003341 -1.351936 1.486384 -0.863577 0.832104 1.105628 -0.635313 -0.722381 0.8326000	103.0039 299.1034 526.9658
590.0482 967.4995 1103.2365 1199.0412 1302.6613 1382.0788 1507.2022 3086.0660 3169.8118 Zero-point correction			863.0777 1029.3380 1179.2551 1293.4717 1355.5095 1491.3168 3061.7607 3145.2990 3916.9350
TS.HOCHCHCH2CH200.cyc E(UM062X/Aug-CC-pVTZ) Electronic state : 2- Cartesian coordinates C 1.217466 C 0.341773 C -1.027092 C -1.844235 O -0.992753 O 0.005605 O 2.391428 H 1.213890 H 0.518331 H -0.974047	(Hartree): -382.107 A (Angs): 0.279742 1.097742 1.246613 -0.064593 -1.095210 -1.255843 -0.139894 0.247341 1.286381	724016 0.364305 -0.320596 0.229747 -0.045476 -0.485394 0.439528 -0.136307 1.445253 -1.373712 1.307886	
H -1.549034 H -2.563582 H 2.354263 Rotational constants Vibrational harmonic : i685.0331 266.7727 421.1075 651.4000 891.5753 1039.4828 1159.3361 1279.5097 1371.2509 1504.3742 3087.8182 3173.8162	-0.370132 0.066706 -0.151259 (GHz): 4.7724200 frequencies (cm-1): 79.5739 368.0530 441.7393 781.5885 903.7398 1100.8839 1225.4296 1296.2485 1405.3781 1563.6009 3127.3766 3211.4429		1.7445200 248.9258 402.7393 542.8748 819.2272 977.2995 1133.4693 1268.0599 1321.3174 1487.8162 3068.4393 3146.3952 3854.2426
Zero-point correction TS.HOCHCHCH2CH2C00.cyc 	HOCHCHCH2CH2OD.Ec 	7644612 2223 551 384 4524 7730 155 587402 0.396882 -0.200909 0.187134 -0.246750 0.316294 -0.319510 0.004603 1.406366 -1.151471 1.268525 -0.278811 0.151243 -1.333491 -0.891592	1.7081900
i612.2148 308.9601 432.1901	155.8931 339.9696 440.3496		259.5245 400.6085 541.4172

590.77	723	747.562	7	862.9943
933.54		972.990		987.3404
1024.84		1090.46	12	1128.1823
1165.35		1214.91		1262.3010
1277.64		1318.633		1327.6199
1367.98 1488.65		1403.746		1484.0993
3076.33		1571.114 3128.185		3073.6098 3139.6010
3172.69		3222.891		3853.6386
		artree): 0.1110		
		HCHCH2CH2OO.Et		
		artree): -382.1		
Electronic s				
Cartesian co	ordinates (A	ngs):		
C		0.289700	0.332681	
C C	0.326195 -1.033088	1.114648 1.235463	-0.316324 0.261697	
	-1.845033	-0.070021	-0.053565	
Ū	-0.991057	-1.100931	-0.491333	
0	0.004584	-1.260867	0.433509	
0	2.353683	-0.063418	-0.294347	
H H	1.212212	0.218401	1.414086	
	0.498114 -0.967915	1.324250 1.341177	-1.363766 1.344097	
u	-1 571161	2.095330	-0.132183	
Н	-2.385987	-0.385297	0.840440	
11	2.044401	0.076333	-0.875285	
Н	2.847487	-0.687210	0.243044	
		z): 4.750860 quencies (cm-1)		1.7416400
i672.32		quencies (cm 1) 91.422		248.4742
275.68		318.708		368.7678
416.87		431.787		540.0841
655.48		795.118		823.1929
885.91 1036.24		903.520 1094.710		972.9894 1133.0696
1177.55		1217.29		1251.4219
1276.52		1297.279		1318.4758
1357.50	98	1390.889	92	1487.3773
1503.73		1588.428		3065.0986
3087.28	372	3126.578	39	3145.9153
2174 20	000		0	
3174.32 Zero-point o		3205.550 artree): 0.1106		3893.7939
		3205.550 artree): 0.1106		3893.7939
Zero-point o	correction (H 2CH2OO.cycHOC	artree): 0.1106 HCHCH2CH200.Et		3893.7939
Zero-point of TS.HOCHCHCH2	correction (H 2CH2OO.cycHOC	artree): 0.1106 HCHCH2CH2OO.Et	521	3893.7939
Zero-point of TS.HOCHCHCH2 E(CCSD(T)/Au	correction (H 2CH2OO.cycHOC ng-CC-pVTZ) (artree): 0.1106 HCHCH2CH200.Et 	521	3893.7939
Zero-point of TS.HOCHCHCH2 E(CCSD(T)/Au E(CCSD/Aug-0	correction (H 2CH2OO.cycHOC ng-CC-pVTZ) (CC-pVTZ) (Har	artree): 0.1106 HCHCH2CH2OD.Et Hartree): -381. tree): -381.510	521	3893.7939
Zero-point of TS.HOCHCHCH2 E(CCSD(T)/Au E(CCSD/Aug-C T1 diag	correction (H 2CH2OO.cycHOC ng-CC-pVTZ) (2C-pVTZ) (Har gnostic: 0.0	artree): 0.1106 HCHCH2CH2OD.Et Hartree): -381. tree): -381.510	521 57685956 553770	3893.7939
Zero-point c TS.HOCHCHCH2 E(CCSD/T)/Au E(CCSD/Aug-C T1 diag E(MP2/Aug-CC E(MP3/Aug-CC	Correction (H 2CH200.cycHOC 1g-CC-pVTZ) (G C-pVTZ) (Har mostic: 0.0 2-pVTZ) (Hart 2-pVTZ) (Hart	artree): 0.1106 HCHCH2CH200.Et 	57685956 553770 51972 31210	3893.7939
Zero-point c TS.HOCHCHCH2 E(CCSD(T)/Au E(CCSD/Aug-C T1 diag E(MP2/Aug-CC E(MP2/Aug-CC E(MP2/Aug-CC	Correction (H 2CH2OD.cycHOC 	artree): 0.1106 HCHCH2CH200.Et 	521 57685956 553770 51972 81210 333678	3893.7939
Zero-point c TS.HOCHCHCH2 E(CCSD(T)/Au E(CCSD/Aug-C T1 diag E(MP2/Aug-CC E(MP3/Aug-CC E(PMP2/Aug-C E(PMP3/Aug-C	Correction (H 2CH200.cycH0C 	artree): 0.1100 HCHCH2CH200.Et Hartree): -381.510 (28927 ree): -381.4900 ree): -381.4900 tree): -381.4900 tree): -381.504	57685956 553770 51972 51210 333678 123593	3893.7939
Zero-point c TS.HOCHCHCH2 E(CCSD/Aug-C T1 diag E(MP2/Aug-C E(MP3/Aug-C E(MP3/Aug-C E(PMP3/Aug-C E(PMP3/Aug-C	correction (H 2CH200.cycHOC C-pVTZ) (G C-pVTZ) (Hart C-pVTZ) (Hart C-pVTZ) (Hart C-pVTZ) (Hart C-pVTZ) (Hart C-pVTZ) (Hart	artree): 0.1106 HCHCH2CH200.Et 	521 57685956 553770 51972 31210 333678 123593 3485561	3893.7939
Zero-point of TS.HOCHCHCH2 E(CCSD/Aug-C T1 diag E(MP2/Aug-CC E(MP3/Aug-CC E(PMP3/Aug-C E(PMP3/Aug-C E(PMF)/Aug-C	correction (H 2CH200.cycHOC CC-pVTZ) (Har gnostic: 0.0 C-pVTZ) (Hart C-pVTZ) (Hart CC-pVTZ) (Hart CC-pVTZ) (Har C-pVTZ) (Hart	artree): 0.1106 HCHCH2CH2CD0.Et 	521 57685956 553770 51972 31210 333678 122593 348561 3496861 3496861 3496861 3496861 3496861 3496861 3496861 3496861 3496861 3496861 3496861 3496866 34968666 3496866666666666666666666666666666666666	3893.7939
Zero-point of TS.HOCHCHCH2 E(CCSD/T)/Au E(CCSD/Aug-C E(MP2/Aug-CC E(MP3/Aug-C E(PMP3/Aug-C E(PMP3/Aug-C E(PMP3/Aug-C E(PMP3/Aug-C E(PMF/Aug-C E(UMF/Aug-C E(UMF/Aug-C E(UM62X/Aug Electronic s	correction (H 2CH200.cycHOC C-pVT2) (G C-pVT2) (Har C-pVT2) (Hart C-pVT2) (Hart C-pVT2) (Hart C-pVT2) (Hart C-pVT2) (Har C-pVT2) (Hart C-pVT2) (Hart C-pVT2) (Hart C-pVT2) (Hart C-pVT2)	artree): 0.1106 HCHCH2CH200.Et Hartree): -381.510 (28927 ree): -381.4900 tree): -381.4900 tree): -381.4900 tree): -381.4900 tree): -381.500 tree): -380.110 ree): -380.0890 artree): -380.3890	521 57685956 553770 51972 31210 333678 122593 348561 3496861 3496861 3496861 3496861 3496861 3496861 3496861 3496861 3496861 3496861 3496861 3496866 34968666 3496866666666666666666666666666666666666	3893.7939
Zero-point of TS.HOCHCHCH2 E(CCSD(T)/At E(CCSD/Aug-C T1 diag E(MP3/Aug-C E(MP3/Aug-C E(PMP2/Aug-C E(PMP3/Aug-C E(PMP3/Aug-C E(PMF/Aug-C E(UHF/Aug-C E(UHF/Aug-C E(UHF/Aug-C E(UHF/Aug-C E(UHF/Aug-C E(UHF/Aug-C) E(UHF/AUg-C) E(UHF/AUg-C) E(UHF/AUg-C) E(UHF/AUg-C) E(UHF/AUg-C) E(UHF/AUg-C) E(UHF/AUg-C) E(UHF/AUg-C) E(UHF/AUg-C) E(UHF/AUg-C) E(UHF/AUg-C) E(UHF/AUg-C) E(UHF/AUg-C) E(UHF/AUg-C) E(UHF/AUg-C) E(UH	correction (H 2CH200.cycHOC CC-pVT2) (Har mostic: 0.0 5-pVT2) (Hart 2C-pVT2) (Hart 5C-pVT2) (Hart 5-CPVT2) (Hart 5-CPVT2) (Hart 5-CPVT2) (Hart 5-CPVT2) (Har	artree): 0.1106 HCHCH2CH2CD0.Et 	521 57685956 553770 51972 31210 333678 122593 348561 50202 11743003	3893.7939
Zero-point of TS.HOCHCHCH2 E(CCSD(T)/At E(CCSD/Aug-C) E(MP2/Aug-C) E(MP2/Aug-C) E(PMP2/Aug-C) E(PMP3/Aug-C) E(PMP3/Aug-C) E(PMP3/Aug-C) E(PMP3/Aug-C) E(PMP3/Aug-C) E(UHF/Aug-C) E(UHF/Aug-C) E(UHF/Aug-C) E(UHF/Aug-C) E(UHF/Aug-C) E(UHF/Aug-C) E(UHF/Aug-C) E(UHF/Aug-C) E(UHO2X/Aug) Electronic s Cartesian co C	correction (H 2CH200.cycHOC gc-Cc-pVT2) (Har mostic: 0.0 C-pVT2) (Hart C-pVT2) (Hart C-pVT2) (Hart CC-pVT2) (Hart CC-pVT2) (Hart CC-pVT2) (Hart gc-CVT2) (Hart gc-CC-pVT2) (Hart gc-CC-pVT2) (Hart gc-CC-pVT2) (Hart gc-CC-pVT2) (Ha	artree): 0.1100 HCHCH2CH200.Et Hartree): -381.510 (28927 ree): -381.4600 ree): -381.4600 tree): -381.470 tree): -381.470 tree): -380.111 (ree): -380.111 (ree): -380.130 artree): -382.1 ngs): 0.214569	521 57685956 553770 51972 51972 51210 333678 123593 123593 124561 10202 11743003 0.362170	3893.7939
Zero-point of TS.HOCHCHCH2 E(CCSD(T)/Ar E(CCSD/AUg-C) TI diag E(MP2/Aug-CC E(MP3/Aug-CC E(MP3/Aug-CC E(MP3/Aug-CC E(UHF)/Aug-CC E(UHF)/Aug-CC E(UHF/Aug-CC E(UHF/Aug-CC E(UHF/Aug-CC C C C	correction (H 2CH200.cycHOC CC-pVT2) (Har mostic: 0.0 5-pVT2) (Hart 2C-pVT2) (Hart 5C-pVT2) (Hart 5-CPVT2) (Hart 5-CPVT2) (Hart 5-CPVT2) (Hart 5-CPVT2) (Har	artree): 0.1106 HCHCH2CH2CD0.Et 	521 57685956 553770 51972 31210 333678 122593 348561 30202 11743003	3893.7939
Zero-point of TS.HOCHCHCH2 E(CCSD(T)/An E(CCSD)/Aug-C E(MP2/Aug-C E(MP2/Aug-C E(MP3/Aug-C E(PMP3/Aug-C E(PMP3/Aug-C E(PMP3/Aug-C E(PMP3/Aug-C E(UHF/Aug-C E(UHF/Aug-C C C C C C C C C	correction (H 2CH200.cycHOC Jg-CC-pVT2) (Har mostic: 0.0 J-pVT2) (Hart C-pVT2) (Hart CC-pVT2) (Hart CC-pVT2) (Hart CC-pVT2) (Hart CC-pVT2) (Hart g-CC-pVT2) (Hart g-CC-pVT2) (Hart g-CC-pVT2) (Hart g-CC-pVT2) (Ha	artree): 0.1106 HCHCH2CH200.Et Hartree): -381.510 28927 ree): -381.4600 ree): -381.4600 tree): -381.470 tree): -381.500 tree): -380.0899 artree): -380.399 artree): -382.1 ngs): 0.214569 1.166516 1.255057 -0.052670	521 57685956 553770 51972 81210 333678 123593 048561 048561 040202 11743003 0.362170 -0.223427 0.192903 -0.223763	3893.7939
Zero-point of TS.HOCHCHCH2 E(CCSD(T)/Au E(CCSD/Aug-C) TI diag E(MP2/Aug-C) E(MP3/Aug-C) E(MP3/Aug-C) E(PMP3/Aug-C) E(PMP3/Aug-C) E(PMP3/Aug-C) E(UHF/Aug-C) E(UHF/Aug-C) E(UHF/Aug-C) C C C C C C C C C C C C 0	correction (H 2CH200.cycHOC 1g-CC-pVT2) (C 2C-pVT2) (Har 7postic: 0.0 5-pVT2) (Hart 7-pVT2) (Hart 2C-pVT2) (Hart 7C-pVT2) (Hart 5-pVT2) (Hart	artree): 0.1106 HCHCH2CH200.Et 	521 57685956 553770 51972 51972 51210 333678 123593 548561 50202 11743003 0.362170 -0.223427 0.192903 -0.223763 0.327652	3893.7939
Zero-point of TS.HOCHCHCH2 E(CCSD(T)/At E(CCSD(T)/At E(CCSD/Aug-C E(PMP2/Aug-C E(PMP2/Aug-C E(PMP3/Aug-C E(PMP3/Aug-C E(PMF/Aug-C E(UHF/Aug-C E(UHF/Aug-C E(UHG2X/Aug Electronic a C C C C C C C C 0 0	Correction (H 2CH200.cycH0C 	artree): 0.1106 HCHCH2CH2CD0.Et 	521 57685956 553770 51972 51210 333678 122593 348561 30202 11743003 0.362170 -0.223427 0.192903 -0.223763 0.327652 -0.343113	3893.7939
Zero-point of TS.HOCHCHCHE E(CCSD(7)/Au E(CCSD)/Aug-C E(MP2/Aug-C E(MP3/Aug-CC E(MP3/Aug-C E(PMP3/Aug-C E(PMP3/Aug-C E(PMP3/Aug-C E(PMP3/Aug-C E(UHF/Aug-C E(UHF/Aug-C E(UHF/Aug-C C C C C C C C C C C C 0 0 0	correction (H 2CH200.cycHOC CC-pVT2) (Har mostic: 0.0 -pVT2) (Hart CC-pVT2) (Hart CC-pVT2) (Hart CC-pVT2) (Hart CC-pVT2) (Hart -CC-pVT2) (Hart -cC-pVT2) (Hart -cC-pVT2) (Hart -1.47043 0.350660 -1.071962 -1.791056 -1.091404 0.098491 2.388067	artree): 0.1106 HCHCH2CH200.Et Hartree): -381.510 28927 ree): -381.4600 tree): -381.4600 tree): -381.470 tree): -381.470 tree): -380.0899 artree): -380.100 ree): -380.100 ree): -380.500 artree): -382.1 ngs): 0.214569 1.166516 1.255057 -0.052670 -1.144407 -1.285160 0.005591	521 57685956 553770 51972 51972 51210 51333678 123593 5048561 50202 11743003 0.362170 -0.223427 0.192903 -0.223763 0.327652 -0.343113 -0.115672	3893.7939
Zero-point of TS.HOCHCHCH2 E(CCSD(T)/Au E(CCSD/Aug-CC E(MP2/Aug-CC E(MP3/Aug-CC E(PMP3/Aug-CC E(PMP3/Aug-CC E(PMP3/Aug-CC E(PMP3/Aug-CC E(UMF/Aug-CC E(UMF/Aug-CC C UMF/Aug-CC C C C C C C C C C C C C C C C C C C	correction (H 2CH200.cycHOC 3C-pVT2) (G 2C-pVT2) (Hart 5-pVT2) (Hart 5-pVT2) (Hart 5-pVT2) (Hart 5C-pVT2) (Hart 5C-pVT2) (Hart 5-CC-pVT2) (Har	artree): 0.1106 HCHCH2CH200.Et Hartree): -381.500 Z9927 ree): -381.4600 tree): -381.4600 tree): -381.470 tree): -381.470 tree): -381.470 tree): -380.110 ree): -380.30 tree): -380.30 sattree): -382.3 ngs): 0.214569 1.166516 1.255057 -0.052670 -1.144407 -1.285160 0.0005591 -0.138660	521 57685956 553770 51972 31210 333678 123593 148561 00202 11743003 0.362170 -0.223427 0.192903 -0.223763 0.327652 -0.343113 -0.115672 1.365124	3893.7939
Zero-point of TS.HOCHCHCHE E(CCSD(7)/Au E(CCSD)/Aug-C E(MP2/Aug-C E(MP2/Aug-C E(MP3/Aug-C E(PMP3/Aug-C E(PMP3/Aug-C E(PMP3/Aug-C E(PMP3/Aug-C E(PMP3/Aug-C E(PMP3/Aug-C E(MF/Aug-C E(UMF/Aug-C E(UMF/Aug-C E(UMF/Aug-C E) E(UMF/Aug-C E) E(UMF/Aug-C E) E(UMF/Aug-C E) E(UMF	correction (H 2CH200.cycHOC CC-pVT2) (Har mostic: 0.0 2-pVT2) (Hart D-pVT2) (Hart CC-pVT2) (Hart	artree): 0.1106 HCHCH2CH200.Et 	521 57685956 553770 51972 51975 51972 51975	3893.7939
Zero-point of TS.HOCHCHCH2 E(CCSD(T)/Au E(CCSD/Aug-CC E(MP2/Aug-CC E(MP3/Aug-CC E(PMP3/Aug-CC E(PMP3/Aug-CC E(PMP3/Aug-CC E(PMP3/Aug-CC E(UHF/Aug-CC E(UHF/Aug-CC E(UHF/Aug-CC C C C C C C C C C C C C C C C C C C	Correction (H CCH200.cycHOC GC-pVT2) (G CC-pVT2) (Hart C-pVT2) (Hart C-pVT2) (Hart C-pVT2) (Hart CC-pVT2) (Hart CC-pVT	artree): 0.1106 HCHCH2CH200.Et Hartree): -381. tree): -381.510 28927 ree): -381.4600 tree): -381.4600 tree): -381.470 tree): -381.470 tree): -381.470 tree): -381.470 tree): -381.470 tree): -381.470 tree): -380.11 tree): -380.11 tree): -380.10 tree): -380.089 artree): -382.1 ngs): 0.214569 1.166516 1.255057 -0.052670 -1.144407 -1.285160 0.005591 -0.138660 1.583833 1.347532 2.104419	521 57685956 553770 51972 31210 333678 123593 348561 30202 11743003 0.362170 -0.223427 0.192903 -0.223763 0.327652 -0.343113 -0.115672 1.365124 -1.167781 1.275518 -0.268728	3893.7939
Zero-point of TS.HOCHCHCH2 E(CCSD(T)/At E(CCSD/Aug-C E(PMP2/Aug-C E(PMP2/Aug-C E(PMP3/Aug-C E(PMP3/Aug-C E(PMP3/Aug-C E(PMP3/Aug-C E(PMF/Aug-C E(PMF/Aug-C E(PMF/Aug-C C C C C C C C C C C C C C C C C C C C	Correction (H 2CH200.cycH0C CC-pVT2) (C pVT2) (Hart CC-pVT2) (Hart CC-pVT	artree): 0.1106 HCHCH2CH2CD0.Et 	521 57685956 53770 51972 51210 333678 122593 348561 50202 11743003 0.362170 -0.223427 0.192903 -0.223763 0.327652 -0.343113 -0.115672 1.365124 -1.167781 1.275518 -0.268728 0.192044	3893.7939
Zero-point of TS.HOCHCHCHE E(CCSD(7)/Au E(CCSD)/Aug-C E(MP2/Aug-C E(MP2/Aug-C E(PMP2/Aug-C E(PMP3/Aug-C E(PMP3/Aug-C E(PMP3/Aug-C E(PMP3/Aug-C E(PMP3/Aug-C E(PMP3/Aug-C E(PMP3/Aug-C E(PMP3/Aug-C E(PMP3/Aug-C E(PMP3/Aug-C E(PMP3/Aug-C E(PMP3/Aug-C E(PMP3/Aug-C E(PMP3/Aug-C E(PMP3/Aug-C E(PMP3/Aug-C E(PMP3/Aug-C E(PMP3/Aug-C E) E(PMP3/Aug-C C C C C C C C C D D D D D D D D D D D	correction (H 2CH200.cycHOC CC-pVT2) (Gr mostic: 0.0 7-pVT2) (Hart CC-pVT2) (Hart	artree): 0.1106 HCHCH2CH200.Et Hartree): -381.510 28927 ree): -381.4600 tree): -381.4600 tree): -381.4600 tree): -380.0899 artree): -380.100 ree): -380.100 ree): -380.100 ree): -380.100 nce): -380.100	521 57685956 553770 51972 51972 51210 533678 122593 5048561 50202 11743003 0.362170 -0.223427 0.192903 -0.223763 0.327652 -0.343113 -0.115672 1.365124 -1.167781 1.275518 -0.288728 0.192044 -1.309517	3893.7939
Zero-point of TS.HOCHCHCH2 E(CCSD(T)/Au E(CCSD)/Aug-CC E(MP2/Aug-C E(MP3/Aug-CC E(MP3/Aug-CC E(PMP3/Aug-C E(PMP3/Aug-C E(PMP3/Aug-C E(UHF/Aug-C E(UHF/Aug-C E(UHF/Aug-C C C C C C C C C C C C C C C C C C C C	Correction (H 2CH200.cycH0C CC-pVT2) (C pVT2) (Hart CC-pVT2) (Hart CC-pVT	artree): 0.1106 HCHCH2CH200.Et Hartree): -381. tree): -381.4600 ree): -381.4600 tree): -381.4600 tree): -381.4600 tree): -380.110 (0.214569 1.166516 1.255057 -0.052670 -1.144407 -1.285160 0.005591 -0.138660 1.583833 1.347532 2.104419 -0.098079 -0.148961 -0.759101	521 57685956 553770 51972 51975 51972 51975 51972 51975	1.7036200
Zero-point of TS.HOCHCHCH2 E(CCSD(T)/At E(CCSD/Aug-C T1 diag E(MP3/Aug-CC E(MP3/Aug-C E(PMP2/Aug-C E(PMP3/Aug-C E(PMP3/Aug-C E(PMP3/Aug-C E(PMP3/Aug-C E(PMP3/Aug-C E(PMP3/Aug-C C E(MM62X/Aug Electronic s C C C C C C C C C C C C C C C C C C C	Correction (H 2CH200.cycH0C CC-pVT2) (C pVT2) (Hart CC-pVT2) (Hart CC-pVT	artree): 0.1106 HCHCH2CH200.Et Hartree): -381. tree): -381.4600 ree): -381.4600 tree): -381.4600 tree): -381.4600 tree): -380.110 (0.214569 1.166516 1.255057 -0.052670 -1.144407 -1.285160 0.005591 -0.138660 1.583833 1.347532 2.104419 -0.098079 -0.148961 -0.759101	521 57685956 553770 51972 51210 333678 122593 348561 30202 11743003 0.362170 -0.223427 0.192903 -0.223763 0.327652 -0.343113 -0.115672 1.365124 -1.167781 1.275518 -0.268728 0.192044 -1.309517 0.315106 02.3156100	
Zero-point of TS.HOCHCHCH2 E(CCSD(7)/Au E(CCSD)/Aug-C E(MP2/Aug-C E(MP3/Aug-C E(MP3/Aug-C E(MP3/Aug-C E(MP4/Aug-C E(MP4/Aug-C E(MP4/Aug-C E(MP6/Aug-C C C C C C C C C O O H H H H H H H H H H H H H	correction (H 2CH200.cycHOC GC-pVT2) (Har mostic: 0.0 J-pVT2) (Hart C-pVT2) (Hart CC-pVT2) (Hart CC-pVT2) (Hart CC-pVT2) (Hart CC-pVT2) (Hart CC-pVT2) (Hart CC-pVT2) (Hart GC-pVT2) (Hart J-pVT2) (Hart C-pVT2) (Hart J-pVT2) (Hart J-pVT2) (Hart J-1, 147043 0.350660 -1.071962 -1.791056 -1.091404 0.098491 2.388067 0.939296 0.673943 -1.167356 -1.573728 -2.797301 -1.822870 2.778671 constants (GH harmonic fre 0.947	artree): 0.1106 HCHCH2CH200.Et Hartree): -381.510 28927 ree): -381.4600 tree): -381.4600 tree): -381.4600 tree): -381.470 tree): -381.470 tree): -381.470 tree): -381.470 tree): -380.089 artree): -382.3 ngs): 0.214569 1.166516 1.255057 -0.052670 -1.144407 -1.285160 0.005591 -0.138660 1.583833 1.347532 2.104419 -0.098079 -0.148961 -0.759101 z): 4.765180 quencies (cm-1)	521 57685956 553770 51972 51975 51972 51975 51972 51975	1.7036200 269.6552
Zero-point of TS.HOCHCHCH2 E(CCSD(T)/At E(CCSD)/Aug-C E(CCSD/Aug-C E(PMP2/Aug-C E(PMP2/Aug-C E(PMP2/Aug-C E(PMP3/Aug-C E(PMP3/Aug-C E(UHF/Aug-C E(UHF/Aug-C E(UHF/Aug-C C C C C C C C C C C C C C C C C C C C	Correction (H 2CH200.cycH0C CC-pVT2) (C CC-pVT2) (Hart grostic: 0.0 C-pVT2) (Hart CC-pVT2) (Hart CC-pVT	artree): 0.1106 HCHCH2CH2CD0.Et 	521 57685956 53770 51972 51210 333678 523593 448561 50202 11743003 0.362170 -0.223427 0.192903 -0.223763 0.327652 -0.343113 -0.115672 1.365124 -1.167781 1.275518 -0.268728 0.192044 -1.309517 0.315106 00 2.3156100 1: 36	1.7036200 269.6552 374.2063
Zero-point of TS.HOCHCHCHE E(CCSD(7)/AL E(CCSD)/Aug-C E(MP3/Aug-CC E(PMP2/Aug-C E(PMP3/Aug-C E(PMP3/Aug-C E(PMP3/Aug-C E(PMP3/Aug-C E(UHF/Aug-CC C C C C C C C C C C C C C C C C C C	correction (H 2CH200.cycHOC CycPVT2) (CycPVT2) (Har mostic: 0.0 2-pVT2) (Hart CycPVT2) (Hart Cyc	artree): 0.1106 HCHCH2CH200.Et Hartree): -381.510 28927 ree): -381.4600 ree): -381.4600 tree): -381.4600 tree): -380.0899 artree): -380.110 ree): -380.110 ree]: -380.110 r	521 57685956 553770 51972 51972 51972 51210 533678 522593 548561 50202 11743003 0.362170 -0.223427 0.192903 -0.223763 0.327652 -0.34313 -0.115672 1.365124 -1.365124 -1.365124 -1.365124 -1.365124 -1.365124 -1.365126 0.192044 -1.309517 0.315106 00 2.3156100 :: 36	1.7036200 269.6552 374.2063 538.4892
Zero-point of TS.HOCHCHCH2 E(CCSD(T)/At E(CCSD)/Aug-C E(CCSD/Aug-C E(PMP2/Aug-C E(PMP2/Aug-C E(PMP2/Aug-C E(PMP3/Aug-C E(PMP3/Aug-C E(UHF/Aug-C E(UHF/Aug-C E(UHF/Aug-C C C C C C C C C C C C C C C C C C C C	correction (H 2CH200.cycHOC CC-pVT2) (Gar mostic: 0.0 -pVT2) (Hart CC-pVT2) (Hart CC-pVT2) (Hart CC-pVT2) (Hart CC-pVT2) (Hart CC-pVT2) (Hart CC-pVT2) (Hart -CC-pVT2) (Hart -CC-pVT2) (Hart -CC-pVT2) (Hart -0.07942) -1.071962 -1.071962 -1.071962 -1.071966 -1.071966 -1.071966 -1.071966 -1.071966 -1.071966 -1.071966 -1.071966 -1.071966 -1.07366 -1.573728 -2.777301 -1.822870 2.778671 constants (GH harmonic fre 347 391 305	artree): 0.1106 HCHCH2CH2CD0.Et 	521 57685956 553770 51972 51975 51972 51975	1.7036200 269.6552 374.2063
Zero-point of TS.HOCHCHCHE E(CCSD(7)/Au E(CCSD)/Aug-C E(MP2/Aug-C E(MP3/Aug-C E(MP3/Aug-C E(MP4/Aug-C E(MP4/Aug-C E(MP4/Aug-C E(MP4/Aug-C E(MP6/Aug-C C C C C C C C C C O O H H H H H H H H H H H H H	Correction (H 2CH200.cycH0C CC-pVT2) (C CC-pVT2) (Hart mostic: 0.0 C-pVT2) (Hart CC-pVT2) (Hart CC-pVT2	artree): 0.1106 HCHCH2CH200.Et Hartree): -381.510 28927 ree): -381.4600 tree): -381.4600 tree): -381.4600 tree): -381.470 tree): -381.470 tree): -381.470 tree): -381.470 tree): -380.089 artree): -382.3 ngs): 0.214569 1.166516 1.255057 -0.052670 -1.144407 -0.052670 -1.188630 1.583833 1.347532 2.104419 -0.098079 -0.148961 -0.759101 z): 4.765186 quencies (cm-1) 435.666 773.503	521 57685956 53770 51972 51210 333678 523593 548561 50202 11743003 0.362170 -0.223427 0.192903 -0.223763 0.327652 -0.343113 -0.115672 1.365124 -1.167781 1.275518 -0.268728 0.192044 -1.309517 0.315106 00 2.3156100 1: 22 23 24 25 25 25 25 25 25 25 25 25 25	1.7036200 269.6552 374.2063 538.4892 860.5234
Zero-point of TS.HOCHCHCHE E(CCSD(7)/Au E(CCSD)/Aug-C E(MP2/Aug-C E(MP2/Aug-C E(MP3/Aug-C E(MP3/Aug-C E(MP4)/Aug-C C C C C C C C C C C C O O N H H H H H H H H H H H H H	correction (H 2CH200.cycHOC CC-pVT2) (Gr mostic: 0.0 2-pVT2) (Hart D-pVT2) (Hart CC-pVT2) (Hart	artree): 0.1106 HCHCH2CH200.Et Hartree): -381.510 28927 ree): -381.4600 ree): -381.4600 ree): -381.4600 ree): -381.477 tree): -381.477 tree): -380.0899 artree): -380.100 ree): -380.380 artree): -382.3 ngs): 0.214569 1.166516 1.255057 -0.052670 -1.184407 -0.052670 -1.184601 0.005591 -0.138603 1.387532 2.104419 -0.098079 -0.148961 -0.759101 z): 4.765180 quencies (cm-1) 159.418 342.811 435.667 773.503 971.033 1084.122 1208.950	521 57685956 553770 51972 51972 51210 533678 523593 5048561 50202 11743003 0.362170 -0.223427 0.322903 -0.223763 0.327652 -0.343113 -0.115672 1.365124 -1.167781 1.275518 -0.268728 0.192044 -1.309517 0.3156100 0: 323 333 00	1.7036200 269.6552 374.2063 538.4892 860.5234 982.5272 1128.2875 1126.2875
Zero-point of TS.HOCHCHCH2 E(CCSD(T)/AL E(CCSD)/Aug-C T1 diag E(MP3/Aug-CC E(MP3/Aug-CC E(PMP2/Aug-C E(PMP3/Aug-C E(PMP3/Aug-C E(PMP3/Aug-C E(PMP3/Aug-C E(PMP3/Aug-C E(PMP3/Aug-C E(PMP3/Aug-C C C (D	Correction (H 2CH200.cycH0C 	artree): 0.1106 HCHCH2CH200.Et Hartree): -381.510 28927 ree): -381.4600 tree): -381.470 tree): -381.4900 tree): -381.4900 tree): -381.4900 tree): -381.4900 tree): -380.110 ree): -380.110 ree: -380.110	521 57685956 53770 53770 53770 53972 1210 333678 122593 448561 50202 11743003 0.362170 -0.223427 0.192903 -0.223763 0.327652 -0.343113 -0.115672 1.365124 -1.167781 1.275518 -0.268728 0.192044 -1.309517 0.315106 00 2.3156100 1: 36 39 30 50	1.7036200 269.6552 374.2063 538.4892 860.5234 982.5272 1128.2875 1256.2854 1322.9792
Zero-point of TS.HOCHCHCH2 FCCSD(T)/AL E(CCSD)/Aug-C T1 diag E(MP2/Aug-CC E(MP3/Aug-C E(PMP2/Aug-C E(PMP3/	Correction (H 2CH200.cycHOC CC-pVT2) (Hart mostic: 0.0 '-pVT2) (Hart C-pVT2) (Hart C-pVT2) (Hart C-pVT2) (Hart C-pVT2) (Hart C-pVT2) (Hart -co-pVT2)	artree): 0.1106 HCHCH2CH20D0.Et Hartree): -381.500 28927 ree): -381.4600 ree): -381.4600 tree): -381.4600 tree): -380.110 ree): -380.110 ree): -380.110 ree): -380.110 ree): -380.110 ree): -380.110 ree): -380.50 artree): -380.50 artree: -380.50 artree: -380.50 a	521 57685956 553770 51972 51975	1.7036200 269.6552 374.2063 538.4892 860.5234 982.5272 1128.2875 1256.2854 1332.9792 1483.8822
Zero-point of TS.HOCHCHCHE E(CCSD(7)/Au E(CCSD)/Aug-C E(MP2/Aug-C E(MP2/Aug-C E(MP3/Aug-C E(MP3/Aug-C E(MP4)/Aug-C E(MP4)/Aug-C E(MP4)/Aug-C E(MP6)/Aug-C E(MP	correction (H 2CH200.cycHOC GC-pVT2) (Hart mostic: 0.0 2-pVT2) (Hart D-pVT2) (Hart C-pVT2) (Hart C-p	artree): 0.1106 HCHCH2CH200.Et Hartree): -381.510 28927 ree): -381.4600 ree): -381.4600 tree): -381.4600 tree): -381.4600 tree): -380.100 ree): -380.101 ree]: -380.101 ree	521 57685956 553770 51972 51972 51972 51210 533678 523593 5048561 50202 11743003 0.362170 -0.223427 0.322363 0.327652 -0.24373 -0.223763 0.327652 -0.343113 -0.115672 1.365124 -1.167781 1.275518 -0.268728 0.192044 -1.309517 0.315106 00 2.3156100 2.3156100 523 525 545 555 555 555 555 555 555	1.7036200 269.6552 374.2063 538.4892 860.5234 982.5272 1128.2875 1256.2854 1332.9792 1483.8822 3075.6803
Zero-point of TS.HOCHCHCH2 FCCSD(T)/AL E(CCSD)/Aug-C T1 diag E(MP2/Aug-CC E(MP3/Aug-C E(PMP2/Aug-C E(PMP3/	Correction (H 2CH200.cycH0C 	artree): 0.1106 HCHCH2CH20D0.Et Hartree): -381.500 28927 ree): -381.4600 ree): -381.4600 tree): -381.4600 tree): -380.110 ree): -380.110 ree): -380.110 ree): -380.110 ree): -380.110 ree): -380.110 ree): -380.50 artree): -380.50 artree: -380.50 artree: -380.50 a	521 57685956 53770 51972 51210 333678 523593 548561 50202 11743003 0.362170 -0.223427 0.192903 -0.223763 0.3227652 -0.343113 -0.115672 1.365124 -1.167781 1.275518 -0.268728 0.192044 -1.309517 0.315106 00 2.3156100 1: 22 22 23 33 30 30 30 30 30 30 30 30 3	1.7036200 269.6552 374.2063 538.4892 860.5234 982.5272 1128.2875 1256.2854 1332.9792 1483.8822

Zero-point correction (Hartree): 0.111054

HOCHCHCH2C				
	ug-CC-pVTZ)	(Hartree): -382.1	3711336	
	state : 2-A coordinates			
C	-1.776794	-0.554659	-0.256263	
С	-1.493800		-0.393931	
c c	-0.341202 0.865022		0.179422	
0	1.362636		0.611509 -0.550034	
0	2.306136		-0.236274	
0	-1.045956	-1.415474	0.509502	
Н	-2.641959		-0.748092	
H H	-2.189973 -0.017457		-1.001782 -0.560669	
н	-0.672659		1.047217	
Н	1.667247	1.352616	0.959066	
Н	0.637097	-0.043564 -2.321888	1.366069	
H		-2.321888 (GHz): 3.927880		1 5310900
		requencies (cm-1)		1.0010000
	9236	64.917		135.0800
247.		265.499		269.3807
385.		449.830 759.370		535.0364
	0012 4570	975.096		851.3365 1014.7206
1055.		1080.199		1130.9052
1232.	4978	1259.811		1284.3392
1303.		1317.002		1385.4671
1420. 1505.		1446.442 1788.838		1472.3424 3052.2248
3086.		3096.160		3178.5278
3182.		3214.469		3910.7664
Zero-point	correction	(Hartree): 0.1116	81	
HOCHCHCH2C	H200.Zctpt			
E(IIM062X/A		(Hartree): -382.1	3858979	
	state : 2-A			
	coordinates			
С		0.186620	-0.159502	
c c	1.324382 -0.138910		-0.020896 0.264829	
c	-0.670348		0.176316	
0	-2.097451		0.413555	
0	-2.742614		-0.592871	
0	2.019007		-0.046563	
H H	3.284895 1.671553		-0.367898 -0.122294	
н	-0.365199		1.258467	
Н	-0.708414	1.553057	-0.443552	
Н	-0.503577		-0.802703	
H H	-0.273150 2.820279		0.949555 -0.229019	
		(GHz): 6.253900		1.1658700
		requencies (cm-1)		
	5428	88.939		136.3872
180. 372.		222.330 454.784		282.7500 567.1876
745.		765.614		806.7722
929.		975.106		977.1411
1054.		1098.451		1128.5862
1236. 1310		1247.245		1290.1310 1348.8740
1422.	0002	1441.656		1484.8573
1496.		1791.575		3050.7558
3091.		3117.664		3185.2642
3187.		3213.306		3917.4230
∠ero-point	correction	(Hartree): 0.1115	600	
HOCHCHCH2C				
		(Hartree): -382.1	3442233	
Point grou	p : CS			
	state : 2-A			
Cartesian	-0.377205	-2.307271	0.000000	
c	0.796415		0.000000	
С	1.154718		0.000000	
C D	-0.000000 0.571304	0.750786	0.000000	
0	-0.349166		0.000000 0.000000	
0	-1.641430		0.000000	
Н	-0.408505	-3.388123	0.000000	
H	1.648626		0.000000	
Н			0.872495	
	1.777089			
H H		-0.010247	-0.872495	
Н	1.777089 1.777089 -0.617134 -0.617134	-0.010247 0.675760	-0.872495	
Н Н Н	1.777089 1.777089 -0.617134 -0.617134 -1.649264	-0.010247 0.675760 0.675760 -0.850327	-0.872495 -0.897332 0.897332 0.000000	1 0000000
Н Н Н	1.777089 1.777089 -0.617134 -0.617134 -1.649264	-0.010247 0.675760 0.675760	-0.872495 -0.897332 0.897332 0.000000	1.0608800

81.4073 (A") 129.0539 (A') 43.1149 (A") 149.1265 (379.5594 (A") A') 268.3374 (482.1220 (A') A") 311.4776 (A") 508.2954 (A') 751.1183 (A") 767.0594 (A') 814.7686 (913.8562 (A') 1003.6698 (A") 1031.8930 (A') A') 1088.9370 (1253.1947 (1073.4671 (A") 1145.5511 (1230.7542 (A") 1290.3416 (1317.5934 (1427.3542 (A") A') 1342.4242 (1444.3698 (A') A') 1362.1290 (1497.6006 (1532.5811 (3061.3874 (A') A') 1767.2677 (3082.0577 (A') A") 3052.1786 (3121.4614 (3196.9164 (A') 3224,9995 (A') 3910.9139 (Zero-point correction (Hartree): 0.111763 HOCHCHCH2CH2OO.Zcttt E(UM062X/Aug-CC-pVTZ) (Hartree): -382.13769930 Point group : CS Electronic state : 2-A" Cartesian coordinates (Angs): C -0.410643 -2.264632 0.000000 С 0.790060 -1.705198 0.000000 С 1.158136 -0.250913 0.000000 С 0.000000 0.723795 0.000000 0.595745 2.042813 0.000000 0 0 -0.306243 2.973965 0.000000 -1.579759 -1.557348 0.000000 0 н -0.514846 -3.342783 0.000000 Н 1.619897 -2.399009 0.000000 Н 1.783976 -0.0423580.871782 Н 1.783976 -0.042358 -0.871782 н -0.624334 0.644558 -0.886550 -0.624334 0.644558 0.886550 H -2.327588 Н -2.156356 0.000000 Rotational constants (GHz): 5.8453500 1.3275400 1.0964700 Vibrational harmonic frequencies (cm-1): 17.2363 (A") 78.2270 (A") 128.1975 (A") 138.3477 (A') 380.3751 (A') 745.6136 (A") 270.7581 (A") 510.4761 (A') 803.5707 (A") 253,4598 (A') A") 456.1568 (770.0082 (A') 930.3358 (1069.1464 (A') A') 978.1798 (1076.6634 (A") A") 1016.3361 (1144.0290 (1221.3629 (1314.2764 (A") A') 1252.0845 (1315.9130 (A') A") 1299.7341 (A') 1340.0882 (A') 1443.9492 (1428.7474 (1503.7163 (A') A') A') A') 1493.9967 (A') 3051.8416 (A') 1792.5665 (3079.8236 (A") 3187.6752 (A') 3111.9295 (3213.1564 (3171.9629 (A") 3916.7245 (A') A') A') Zero-point correction (Hartree): 0.111418 HOCHCHCH2CH2OO.Zgpmc E(UM062X/Aug-CC-pVTZ) (Hartree): -382.14139996 Electronic state : 2-A Cartesian coordinates (Angs): C -1.737468 -0. -0.146900 0.370704 С -0.997116 0.936025 0.587248 0.077260 1.427802 -0.337557 С С 1.434514 0.783067 -0.094846 0 1.333949 -0.627424 -0.393721 0 1,297258 -1.3658670.677108 0 -1.644538 -0.999462 -0.676321 Н -2.531448-0.4356131.045857 Н -1.192722 1.491430 1.493099 н -0.201334 1.255270 -1.380993 Н 0.200699 2.505915 -0.228546 2.192512 -0.773936 Н 1.171852 1.761229 0.867044 0.938717 H Н -0.785432-0.913843 -1.104020 Rotational constants (GHz): 3.6140200 2.2889700 1.7079300 Vibrational harmonic frequencies (cm-1): 58.2574 93.1132 123.1605 265.0035 232.3401 361.0549 456.4881 657.9690 524.6469 761.3718 582.7744 837.5371 919.5851 1035.9988 981.6888 1083.2694 992.3137 1141.7043 1228.6007 1350.0219 1276.7832 1370.6682 1223.1119 1312.6929 1383.0603 1438.3066 1483.6831 1488.0368 1742.8540 3054.4239 3091.7480 3110.0397 3163.6564 3210.9156 3231.1092 3838.7502 Zero-point correction (Hartree): 0.111873 HOCHCHCH2CH2OO.Zgppt

Vibrational harmonic frequencies (cm-1):

A")

A')

A')

A')

A') A')

A') A")

A')

A') A')

.

E(UM062X/Aug-CC-pVTZ) (Hartree): -382.13954204 Electronic state : 2-A Cartesian coordinates (Angs):

ur ocorun	coorainates	(MILED).	
С	1.914859	0.090571	-0.431387
С	0.985666	1.025018	-0.298066

С С О О Н Н	-0.116046 -1.485281 -1.596557 -1.635879 1.969504 2.684108 1.022074	0.973688 0.843125 -0.397079 -1.415766 -0.998001 0.156570 1.860050	0.714388 0.071006 -0.661614 0.141001 0.385586 -1.191408 -0.985306	
Vibrationa	0.028552 -0.126916 -2.284305 -1.659541 2.644287 constants (C l harmonic fr 3230	0.133836 1.885411 0.853205 1.610620 -1.607334 SHz): 4.1422700 requencies (cm-1): 59.2797		1.4550000
214. 378. 668. 890. 1047. 1215. 1296. 1398. 1490. 3089. 3184.	5535 7974 2856 9170 5808 0584 0053 7465 7725 8000 5111	35-2151 252.6222 519.7864 766.4665 973.7082 1076.0585 1257.7822 1313.5432 1444.7122 1785.2217 3132.9715 3210.8037 (Hartree): 0.11156	5 <u>1</u> 2 5 5 2 5 5 7 7	144.7831 295.0937 568.4510 861.6718 995.9278 1148.4667 1277.3019 1357.1520 1481.0926 3064.5679 3151.1366 3919.8909
-	CH200.Zgptc			
E(UM062X/A	ug-CC-pVTZ) (state : 2-A	(Hartree): -382.14	241976	
	coordinates ((Angs):		
С	1.897914	-0.385648	-0.365766	
c c	1.383603 0.264452	0.840262 1.332044	-0.401496 0.474141	
С	-1.122747	0.977069	-0.024651	
0	-1.262451 -2.386318	-0.455486 -0.899974	0.137606 -0.330991	
0	1.496806	-1.417339	0.410545	
Н	2.743478	-0.659416	-0.982587	
Н	1.826601	1.532954	-1.102642	
H H	0.369226 0.315083	0.941970 2.417337	1.491084 0.557387	
н	-1.913850	1.441070	0.563359	
Н	-1.261010	1.196692	-1.081776	
Н	0.596840	-1.270578	0.724538	
) 1.8775300	1 1116100
Rotational				1.4146100
Vibrationa	al harmonic fr	requencies (cm-1):		
Vibrationa 68.	al harmonic fr 9838	equencies (cm-1): 87.6903	3	136.6126
Vibrationa 68. 229.	al harmonic fr	requencies (cm-1):	3	
Vibrationa 68. 229. 440. 656.	al harmonic fr 9838 9296 9411 8277	requencies (cm-1): 87.6903 265.9066 503.4870 765.8418	3 3 3 9 3	136.6126 335.7055 609.9387 844.7707
Vibrationa 68. 229. 440. 656. 899.	al harmonic fr 9838 9296 9411 8277 0257	requencies (cm-1): 87.6903 265.9066 503.4870 765.8418 994.9890	3 5 0 3	136.6126 335.7055 609.9387 844.7707 1024.7678
Vibrationa 68. 229. 440. 656. 899. 1053.	al harmonic fr 9838 9296 9411 8277 0257 7330	requencies (cm-1): 87.6903 265.9066 503.4876 765.8418 994.9890 1087.6190	3 5 0 3 0	136.6126 335.7055 609.9387 844.7707 1024.7678 1138.3086
Vibrationa 68. 229. 440. 656. 899.	al harmonic fr 9838 9296 9411 8277 0257 7330 6732	requencies (cm-1): 87.6903 265.9066 503.4870 765.8418 994.9890	3 5 9 3 9 9	136.6126 335.7055 609.9387 844.7707 1024.7678
Vibrationa 68. 229. 440. 656. 899. 1053. 1222.	al harmonic fr 9838 9296 9411 8277 0257 7330 6732 5010	requencies (cm-1): 87.6903 265.9066 503.4870 765.8416 994.9890 1087.6190 1254.0154	3 5 9 9	136.6126 335.7055 609.9387 844.7707 1024.7678 1138.3086 1290.0043
Vibrationa 68 229 440 656 899 1053 1222 1295 1396 1500	al harmonic fr 9838 9296 9411 8277 0257 7330 6732 5010 6054 2293	requencies (cm-1): 87.6903 265.9066 503.4870 765.8416 994.9890 1087.6190 1254.0154 1353.6833 1439.7699 1746.2514	3 5 3 3 9 9 9	$\begin{array}{c} 136.6126\\ 335.7055\\ 609.9387\\ 844.7707\\ 1024.7678\\ 1138.3086\\ 1290.0043\\ 1378.2692\\ 1481.4740\\ 3053.1188\end{array}$
Vibrationa 68, 2299, 440, 656, 899, 1053, 1222, 1295, 1396, 1500, 3087,	ll harmonic fr 9838 9296 9411 8277 0257 7330 6732 5010 6054 2293 8198	requencies (cm-1): 87.6903 265.9066 503.4877 765.8418 994.9890 1087.6190 1254.0156 1353.6833 1439.7699 1746.2514 3118.3686	3 5 9 9 1 9 9 1 8 9 8	$\begin{array}{c} 136.6126\\ 335.7055\\ 609.9387\\ 844.7707\\ 1024.7678\\ 1138.3086\\ 1290.0043\\ 1378.2692\\ 1481.4740\\ 3053.1188\\ 3150.7968\end{array}$
Vibrationa 68. 229. 440. 656. 899. 1053. 1222. 1295. 1396. 1500. 3087. 3205.	ll harmonic fr 9838 9296 9411 8277 0257 7330 6732 5010 6054 2293 8198 22596	requencies (cm-1) 87.6903 265.9066 503.4870 765.8416 994.9890 1087.6190 1254.0154 1353.6833 1439.7695 1746.2514 3118.3686 3225.7011	3 5 9 9 9 9 9 9 9 9 9 9 9 9 9 9 9 9 9 9	$\begin{array}{c} 136.6126\\ 335.7055\\ 609.9387\\ 844.7707\\ 1024.7678\\ 1138.3086\\ 1290.0043\\ 1378.2692\\ 1481.4740\\ 3053.1188\end{array}$
Vibrationa 68. 229 440. 656. 899. 1053. 1222. 1295. 13960. 1500. 3087. 3205. Zero-point	ll harmonic fr 9838 9296 9411 8277 0257 7330 6732 5010 6054 2293 8198 2596 ; correction (requencies (cm-1): 87.6903 265.9066 503.4877 765.8418 994.9890 1087.6190 1254.0156 1353.6833 1439.7699 1746.2514 3118.3686	3 5 9 9 9 9 9 9 9 9 9 9 9 9 9 9 9 9 9 9	$\begin{array}{c} 136.6126\\ 335.7055\\ 609.9387\\ 844.7707\\ 1024.7678\\ 1138.3086\\ 1290.0043\\ 1378.2692\\ 1481.4740\\ 3053.1188\\ 3150.7968\end{array}$
Vibrationa 68. 229. 440. 656. 899. 1053. 1222. 1295. 1396. 1500. 3087. 3205. Zero-point	Ll harmonic fr 9838 99296 9411 8277 0257 7330 6732 5010 6054 2293 8198 22596 c correction (24200.Zgtmt	requencies (cm-1): 87.690 265.9066 503.487(765.8418 994.989(1087.6190 1254.0154 1353.6835 1439.7699 1746.2514 3118.3666 3225.7012 (Hartree): 0.11201	3 5 9 9 9 9 9 9 9 9 9 9 9 9 9 9 9 9 9 9	$\begin{array}{c} 136.6126\\ 335.7055\\ 609.9387\\ 844.7707\\ 1024.7678\\ 1138.3086\\ 1290.0043\\ 1378.2692\\ 1481.4740\\ 3053.1188\\ 3150.7968\end{array}$
Vibrationa 68. 229 440. 656. 899. 1053. 1295. 1396. 1500. 3087. 3205. Zero-point HOCHCHCH22 E(UM062X/A	Ll harmonic fr 9838 99296 9411 8277 0257 7330 6732 5010 6054 2293 8198 22596 c correction (24200.Zgtmt	requencies (cm-1) 87.6903 265.9066 503.4870 765.8416 994.9890 1087.6190 1254.0154 1353.6833 1439.7695 1746.2514 3118.3686 3225.7011	3 5 9 9 9 9 9 9 9 9 9 9 9 9 9 9 9 9 9 9	$\begin{array}{c} 136.6126\\ 335.7055\\ 609.9387\\ 844.7707\\ 1024.7678\\ 1138.3086\\ 1290.0043\\ 1378.2692\\ 1481.4740\\ 3053.1188\\ 3150.7968\end{array}$
Vibrationa 68. 229. 440. 656. 899. 1053. 1222. 1295. 1396. 1500. 3087. 3205. Zero-point HOCHCHCH20 	ll harmonic fr 9838 99296 9411 8277 0257 7330 6732 5010 6054 2293 8198 2296 ; correction (2296 ; correction (2296 ; correction (2297 2596 ; correction (2296 ; correction (2296 ; correction (2297 2596 ; correction (2297 2596 ; correction (2296 ; correction (2296) ; correction	requencies (cm-1): 87.690 265.9066 503.487(765.8416 994.989 1087.6190 1254.0154 1353.6835 1439.7695 1746.2514 3118.3686 3225.7012 (Hartree): -382.14 (Angs):	3 5 7 9 9 9 9 9 9 9 9 9 9 9 9 9 9 9 9 9 9	$\begin{array}{c} 136.6126\\ 335.7055\\ 609.9387\\ 844.7707\\ 1024.7678\\ 1138.3086\\ 1290.0043\\ 1378.2692\\ 1481.4740\\ 3053.1188\\ 3150.7968\end{array}$
Vibrationa 68. 229. 440. 656. 899. 1053. 1222. 1295. 1396. 1500. 3087. 3205. Zero-point HOCHCHCH2C Cartesian C	Ll harmonic fr 9938 99296 9411 8277 0257 7330 6732 5010 6054 2293 8198 2596 c correction (24200.Zgtmt 	requencies (cm-1): 87.690 265.9066 503.487(765.8416 994.989(1087.6199 1254.0154 1353.6836 1439.7699 1746.2514 3118.3686 3225.7012 (Hartree): -382.14 (Hartree): -382.14 (Angs): -0.081809	0.116109	$\begin{array}{c} 136.6126\\ 335.7055\\ 609.9387\\ 844.7707\\ 1024.7678\\ 1138.3086\\ 1290.0043\\ 1378.2692\\ 1481.4740\\ 3053.1188\\ 3150.7968\end{array}$
Vibrationa 68. 229. 440. 656. 899. 1053. 1222. 1296. 1396. 1500. 3087. 3205. Zero-point HOCHCHCH2C ECUM062X// Electronic Cartesian C	ll harmonic fr 9838 9226 9411 8277 0257 7330 6732 5510 6054 2293 8198 2596 : correction (2200.2gtmt 	requencies (cm-1) 87.6903 265.9066 503.4870 765.8416 994.9890 1087.6190 1254.0154 1353.6833 1439.7692 1746.2514 3118.3668 3225.7012 (Hartree): -382.14 (Angs): -0.081809 -1.008545	0.116109 -0.173754	$\begin{array}{c} 136.6126\\ 335.7055\\ 609.9387\\ 844.7707\\ 1024.7678\\ 1138.3086\\ 1290.0043\\ 1378.2692\\ 1481.4740\\ 3053.1188\\ 3150.7968\end{array}$
Vibrationa 68. 229. 440. 656. 899. 1053. 1222. 1295. 1396. 1500. 3087. 3205. Zero-point HOCHCHCH2C Cartesian C	Ll harmonic fr 9938 99296 9411 8277 0257 7330 6732 5010 6054 2293 8198 2596 c correction (24200.Zgtmt 	requencies (cm-1): 87.690 265.9066 503.487(765.8416 994.989(1087.6199 1254.0154 1353.6836 1439.7699 1746.2514 3118.3686 3225.7012 (Hartree): -382.14 (Hartree): -382.14 (Angs): -0.081809	0.116109	$\begin{array}{c} 136.6126\\ 335.7055\\ 609.9387\\ 844.7707\\ 1024.7678\\ 1138.3086\\ 1290.0043\\ 1378.2692\\ 1481.4740\\ 3053.1188\\ 3150.7968\end{array}$
Vibrationa 68. 229. 440. 656. 899. 1053. 1222. 1295. 1396. 1500. 3087. 3205. Zero-point HOCHCHCH22 ELUMO62X// Electronic Cartesian C C C C 0	ll harmonic fr 9338 9296 9411 8277 0257 7330 6732 5510 6054 2293 8198 2596 correction (2293 8198 2596 correction (2293 8198 2596 correction (2203 254 254 254 254 254 254 254 254 254 254	requencies (cm-1) 87.6903 265.9066 503.4870 765.8416 994.9890 1087.6190 1254.0154 1353.6833 1439.7692 1746.2514 3118.3664 3225.7012 (Hartree): -382.14 (Angs): -0.081809 -1.008545 -0.679805 -0.443690 -0.204704	0.116109 -0.173754 -0.596835 0.228308	$\begin{array}{c} 136.6126\\ 335.7055\\ 609.9387\\ 844.7707\\ 1024.7678\\ 1138.3086\\ 1290.0043\\ 1378.2692\\ 1481.4740\\ 3053.1188\\ 3150.7968\end{array}$
Vibrationa 68. 229. 440. 656. 899. 1053. 1222. 1295. 1396. 1500. 3087. 3205. Zero-point HOCHCHCH2C 	Ll harmonic fr 9338 9236 9411 8277 0257 7330 6732 5010 6054 2293 8198 2296 correction (2296 correction (2296 correction (2296 correction (2297 2546 1.368345 -0.033049 -0.912228 -2.28037 -2.418909	requencies (cm-1): 87.6903 265.9066 503.487(765.8416 994.9890 1087.6190 1254.0154 1353.6833 1439.7695 1746.2514 3118.3686 3225.7011 (Hartree): -382.14 (Angs): -0.081809 -1.008545 -0.679805 -0.443690 -0.204704 0.964599	0.116109 -0.173754 -0.596835 0.621475 0.621475 0.228308 -0.318224	$\begin{array}{c} 136.6126\\ 335.7055\\ 609.9387\\ 844.7707\\ 1024.7678\\ 1138.3086\\ 1290.0043\\ 1378.2692\\ 1481.4740\\ 3053.1188\\ 3150.7968\end{array}$
Vibrationa 68. 229. 440. 656. 899. 1053. 1222. 1295. 1396. 1500. 3087. 3205. Zero-point HOCHCHCH2C Cartesian C C C C 0 0	ll harmonic fr 9338 9236 9411 8277 0257 7330 6732 5010 6054 2293 8198 22596 c correction (22596 c correction (22596 c correction (22596 c correction (22596 c correction (2270326 1.368345 -0.033049 -0.912228 -2.280375 -2.418909 1.972686	requencies (cm-1): 87.6903 265.9066 503.487(765.8416 994.9890 1254.0154 1353.6833 1439.7699 1746.2514 3118.3666 3225.7012 (Hartree): -382.14 (Angs): -0.081809 -1.008545 -0.679805 -0.443690 -0.204704 0.964599 1.245837	0.116109 -0.173754 -0.596835 0.621475 0.228308 -0.318224 0.034722	$\begin{array}{c} 136.6126\\ 335.7055\\ 609.9387\\ 844.7707\\ 1024.7678\\ 1138.3086\\ 1290.0043\\ 1378.2692\\ 1481.4740\\ 3053.1188\\ 3150.7968\end{array}$
Vibrationa 68. 229. 440. 656. 899. 1053. 1222. 1295. 1396. 1500. 3087. 3205. Zero-point HOCHCHCH2C 	Ll harmonic fr 9338 9236 9411 8277 0257 7330 6732 5010 6054 2293 8198 2296 correction (2296 correction (2296 correction (2296 correction (2297 2546 1.368345 -0.033049 -0.912228 -2.28037 -2.418909	requencies (cm-1): 87.6903 265.9066 503.487(765.8416 994.9890 1087.6190 1254.0154 1353.6833 1439.7695 1746.2514 3118.3686 3225.7011 (Hartree): -382.14 (Angs): -0.081809 -1.008545 -0.679805 -0.443690 -0.204704 0.964599	0.116109 -0.173754 -0.596835 0.621475 0.621475 0.228308 -0.318224	$\begin{array}{c} 136.6126\\ 335.7055\\ 609.9387\\ 844.7707\\ 1024.7678\\ 1138.3086\\ 1290.0043\\ 1378.2692\\ 1481.4740\\ 3053.1188\\ 3150.7968\end{array}$
Vibrationa 68. 229. 440. 656. 899. 1053. 1222. 1295. 1396. 1500. 3087. 3205. Zero-point HOCHCHCH2C Cartesian C C C C C C C C C C C C C C C C C C C	ll harmonic fr 9338 9236 9411 8277 0257 7330 6732 5010 6054 2293 8198 22596 correction (22596 correction (22596 correction (22596 correction (22592 correction (22592 core	requencies (cm-1): 87.6903 265.9066 503.487(765.8416 994.9890 1087.6190 1254.0154 1353.6833 1439.7699 1746.2514 3118.3686 3225.7011 (Hartree): -382.14 (Angs): -0.081809 -1.008545 -0.679805 -0.443690 -0.204704 0.9664599 1.245837 -0.331255 -2.041996 0.226657	0.116109 -0.173754 -0.596835 0.621475 0.228308 -0.318224 0.034722 0.429921 -0.67885 -1.201609	$\begin{array}{c} 136.6126\\ 335.7055\\ 609.9387\\ 844.7707\\ 1024.7678\\ 1138.3086\\ 1290.0043\\ 1378.2692\\ 1481.4740\\ 3053.1188\\ 3150.7968\end{array}$
Vibrationa 68. 229. 440. 656. 899. 1053. 1222. 1296. 1396. 1500. 3087. 3205. Zero-point HOCHCHCH22 Electronic Cartesian C C C C C C 0 0 H H H H	ll harmonic fr 9838 9826 9411 8277 0257 7330 6732 5510 6054 2293 8198 2596 : correction () 2296 : correction () 2200.2gtmt 	requencies (cm-1) 87.6903 265.9066 503.4870 765.8416 994.9890 1087.6190 1254.0156 31439.7692 1746.2514 3118.3668 3225.7012 (Hartree): -382.14 (Angs): -0.081809 -1.008545 -0.679805 -0.44590 -0.204704 0.964599 1.245837 -0.331255 -2.041996 0.226657 -1.491488	0.116109 0.116109 0.116109 0.173754 0.596835 0.621475 0.228308 -0.318224 0.034722 0.429921 -0.067885 -1.201609 -1.188285	$\begin{array}{c} 136.6126\\ 335.7055\\ 609.9387\\ 844.7707\\ 1024.7678\\ 1138.3086\\ 1290.0043\\ 1378.2692\\ 1481.4740\\ 3053.1188\\ 3150.7968\end{array}$
Vibrationa 68. 229. 440. 656. 899. 1053. 1222. 1295. 1396. 1500. 3087. 3205. Zero-point HOCHCHCH2C Cartesian C C C C C C C C C C C C C C C C C C C	ll harmonic fr 9338 9236 9411 8277 0257 7330 6732 5510 6054 2293 8198 22596 correction (22576 22596 correction (22270326 1.368345 -0.033049 -0.91228 -2.280375 -2.418909 1.9726542 1.665202 -0.047455 0.455768 -0.964202	requencies (cm-1): 87.6903 265.9066 503.487(765.8416 994.9890 1087.6190 1254.0154 1353.6833 1439.7699 1746.2514 3118.3686 3225.7011 (Hartree): -382.14 (Angs): -0.081809 -1.008545 -0.679805 -0.443690 -0.204704 0.9664599 1.245837 -0.331255 -2.041996 0.226657	0.116109 -0.173754 -0.596835 0.621475 0.228308 -0.318224 0.034722 0.429921 -0.67885 -1.201609	$\begin{array}{c} 136.6126\\ 335.7055\\ 609.9387\\ 844.7707\\ 1024.7678\\ 1138.3086\\ 1290.0043\\ 1378.2692\\ 1481.4740\\ 3053.1188\\ 3150.7968\end{array}$
Vibrationa 68. 229. 440. 656. 899. 1053. 1222. 1296. 1396. 1500. 3087. 3205. Zero-point HOCHCHCH22 Electronic Cartesian C C C C C C C C C C C C C C C C C C C	ll harmonic fr 9338 9296 9411 8277 0257 7330 6732 5510 6054 2293 8198 2596 correction (2293 8198 2596 correction (2293 2596 correction (2203 2596 correction (2203 2596 correction (2203 2506 2.2703 2.2703 1.368345 -0.91228 -2.280375 -2.418909 1.972686 3.276542 1.665202 -0.047455 -0.455768 -0.964202 -0.572122 2.750225	requencies (cm-1) 87.6903 265.9066 503.487(765.8416 994.9890 1087.6190 1254.0154 1353.6833 1439.7692 1746.2514 3118.3668 3225.7012 (Hartree): -382.14 (Angs): -0.081809 -1.008545 -0.679805 -0.443690 -0.204704 0.964599 1.245837 -0.331255 -2.041996 0.226657 -1.491488 -1.321549 0.420624 1.776249	0.116109 0.116109 0.116109 0.173754 -0.596835 0.621475 0.228308 -0.318224 0.034722 0.034722 -0.067885 -1.201609 -1.188285 1.263055	$\begin{array}{c} 136.6126\\ 335.7055\\ 609.9387\\ 844.7707\\ 1024.7678\\ 1138.3086\\ 1290.0043\\ 1378.2692\\ 1481.4740\\ 3053.1188\\ 3150.7968\end{array}$
Vibrations 68. 229. 440. 656. 899. 1053. 1222. 1295. 1396. 1500. 3087. 3205. Zero-point HOCHCHCH20 ECUM062X// Electronic Cartesian C C C C C C C 0 0 H H H H H H H H H H H	ll harmonic fr 9338 9236 9411 8277 0257 7330 6732 5510 6054 2293 8198 2596 correction (2223 8198 2596 correction (2220.Zgtmt 	requencies (cm-1): 87.6903 265.9066 503.487(765.8416 994.9890 1087.6190 1254.0154 1353.6833 1439.7695 1746.2514 3118.3686 3225.7011 (Hartree): -382.14 (Angs): -0.081809 -1.008545 -0.679805 -0.679805 -0.204704 0.964599 1.245837 -0.31255 -2.041996 0.226657 -1.491488 -1.321549 0.420624 1.776249 SHz): 5.5989900	0.116109 0.116109 0.173754 0.233 0.233 0.173754 0.596835 0.621475 0.228308 -0.318224 0.034722 0.429921 -0.067885 -1.201609 -1.188285 1.263055 1.189408 0.214973 0.214973 0.13520200	$\begin{array}{c} 136.6126\\ 335.7055\\ 609.9387\\ 844.7707\\ 1024.7678\\ 1138.3086\\ 1290.0043\\ 1378.2692\\ 1481.4740\\ 3053.1188\\ 3150.7968\end{array}$
Vibrationa 68. 229. 440. 656. 899. 1053. 1222. 1295. 1396. 1500. 3087. 3205. Zero-point HOCHCHCH2C 	Ll harmonic fr 9338 9236 9411 8277 7330 6732 5010 6054 2293 8198 22596 correction (2296 correction (2296 correction (2296 correction (2297 2546 1.366345 -0.033049 -0.912228 -2.248375 -2.418909 1.972666 3.276542 1.665202 -0.037642 1.655202 -0.047455 -0.455768 .0.964202 -0.572122 2.750225 constants (constants (co	requencies (cm-1): 87.6903 265.9066 503.487(765.8416 994.9890 1087.6190 1254.0154 1353.6835 1439.7695 1746.2514 3118.3686 3225.7012 (Hartree): -382.14 (Angs): -0.081809 -1.008545 -0.679805 -0.443690 -0.204704 0.964599 1.245837 -0.331255 -2.041996 0.226657 -1.491488 -1.321549 0.420624 1.776249 U.776249 U.776249 U.2 5.5989900 :equencies (cm-1):	0.116109 0.116109 0.173754 -0.596835 0.621475 0.228308 -0.318224 0.034722 0.429921 -0.067885 -1.201609 -1.188285 1.283055 1.189408 0.214973 0 1.3520200	136.6126 335.7055 609.9387 844.7707 1024.7678 1138.3086 1290.0043 1378.2692 1481.4740 3053.1188 3150.7968 3823.1965
Vibrationa 68. 229. 440. 656. 899. 1053. 1222. 1396. 1500. 3087. 3205. Zero-point HOCHCHCH22 Electronic Cartesian C C C C C C C C C C C C C	ll harmonic fr 9338 9236 9411 8277 0257 7330 6732 5510 6054 2293 8198 2596 correction (2223 8198 2596 correction (2220.Zgtmt 	requencies (cm-1): 87.6903 265.9066 503.487(765.8416 994.9890 1087.6190 1254.0154 1353.6833 1439.7695 1746.2514 3118.3686 3225.7011 (Hartree): -382.14 (Angs): -0.081809 -1.008545 -0.679805 -0.679805 -0.204704 0.964599 1.245837 -0.31255 -2.041996 0.226657 -1.491488 -1.321549 0.420624 1.776249 SHz): 5.5989900	0.116109 -0.173754 -0.596835 0.621475 0.228308 -0.318224 0.034722 0.429921 -0.067885 -1.201609 -1.188285 1.283055 1.283055 1.283055 1.189408 0.214973 0.1.3520200	136.6126 335.7055 609.9387 1024.7678 1138.3086 1290.0043 1378.2692 1481.4740 3053.1188 3150.7968 3823.1965
Vibrationa 68. 229. 440. 656. 899. 1053. 1222. 1295. 1396. 1500. 3087. 3205. Zero-point HOCHCHCH20 ECUM062X// Electronic Cartesian C C C C C C C C C C C C C C C C C C C	ll harmonic fr 9338 9236 9411 8277 0257 7330 6732 5510 6054 2293 8198 2596 : correction (2293 8198 2596 : correction (2200.2gtmt 	requencies (cm-1) 87.6903 265.9066 503.4870 765.8416 994.9890 1087.6190 1254.0156 31439.7692 1746.2514 3118.36683 (4artree): -382.14 (Hartree): -382.14 (Hartree): -382.14 (Angs): -0.081809 -1.008545 -0.679805 -0.44890 -0.204704 0.964599 1.245837 -0.331255 -2.041996 0.226657 -1.491488 -1.321549 0.420624 1.776249 Hz): 5.5989900 requencies (cm-1) 65.7345	0.116109 0.116109 0.116109 0.173754 0.596835 0.621475 0.228308 0.318224 0.034722 0.429921 -0.067885 -1.201609 -1.188285 1.263055 1.263055 1.189408 0.214973 1.3520200	136.6126 335.7055 609.9387 1024.7678 1138.3086 1290.0043 1378.2692 1481.4740 3053.1188 3150.7968 3823.1965
Vibrationa 68. 229. 440. 656. 899. 1053. 1222. 1396. 1500. 3087. 3205. Zero-point HOCHCHCH22 Electronic Cartesian C C C C C C C C C C C C C	ll harmonic fr 9338 9236 9411 8277 0257 7330 6732 5510 6054 2293 8198 2596 : correction (2293 8198 2596 : correction (2293 2400. Zgtmt 	requencies (cm-1) 87.6903 265.9066 503.4870 765.8416 994.9890 1087.6190 1254.0156 31439.7692 1746.2514 3118.36683 3225.7012 (Hartree): -382.14 (Angs): -0.081809 -1.008545 -0.679805 -0.44890 -0.204704 0.964599 1.245837 -0.331255 -2.041996 0.226657 -1.491488 -1.321549 0.420624 1.776249 Hz): 5.5989900 requencies (cm-1) 65.7342 257.3633 527.0481	0.116109 -0.173754 -0.596835 0.621475 0.228308 -0.318224 0.034722 0.429921 -0.067885 -1.201609 -1.188285 1.263055 1.189408 0.214973 0.1.3520200	136.6126 335.7055 609.9387 844.7707 1024.7678 1138.3086 1290.0043 3158.2692 1481.4740 3053.1188 3150.7968 3823.1965 3823.1965 1.1808600 120.2632 286.3124 572.4761 817.1081
Vibrationa 68. 229. 440. 656. 899. 1053. 1222. 1295. 1396. 1500. 3087. 3205. Zero-point HOCHCHCH20 C C C C C C C C C C C C C	ll harmonic fr 9338 9236 9411 8277 0257 7330 6054 2293 8198 2596 5 correction (2293 8198 2596 5 correction (2200.Zgtmt 	requencies (cm-1): 87.6903 265.9066 503.4870 765.8416 994.9890 1087.6190 1254.0154 1353.6833 1439.7695 1746.2514 3118.3668 3225.7012 (Hartree): -382.14 (Angs): -0.081809 -1.008545 -0.679805 -0.433690 -0.204704 0.964599 1.245837 -0.331255 -2.041996 0.226657 -1.491488 -1.321549 0.420624 1.776249 SHz): 5.5989900 requencies (cm-1): 65.7344 257.3635 527.0483 764.8300 972.6762	0.116109 -0.173754 -0.596835 0.621475 0.22308 -0.318224 0.034722 0.429921 -0.067885 -1.201609 -1.188285 1.263055 1.189408 0.214973 1.3520200	136.6126 335.7055 609.9387 844.7707 1024.7678 1138.3086 1290.0043 31378.2692 1481.4740 3053.1188 3150.7968 3823.1965 3823.1965 1.1808600 1.1808600 120.2632 286.3124 572.4761 817.1081 985.8933
Vibrationa 68. 229. 440. 656. 899. 1053. 1222. 1295. 1396. 1500. 3087. 3205. Zero-point HOCHCHCH22 	ll harmonic fr 9338 9236 9411 8277 7330 6732 5010 6054 2293 8198 2296 correction (2296 2596 correction (2292 2596 correction (2292 2596 correction (2293 8198 2293 8198 2296 correction (2.270326 1.368345 -0.033049 -0.912228 1.665202 -0.047455 -0.455768 3.276542 1.665202 -0.047455 -0.455768 .0.945202 co.572122 2.750225 constants ((1.1 harmonic fr 3704 9634 0370 5690 4980 5337	requencies (cm-1): 87.6903 265.9066 503.487(765.8416 994.9890 1087.6190 1254.0154 1353.6833 1439.7699 1746.2514 3118.3686 3225.7011 (Hartree): -382.14 (Angs): -0.081809 -1.008545 -0.679805 -0.443690 -0.204704 0.964599 1.245837 -0.331255 -2.041996 0.226657 -1.491488 -1.321549 0.420624 1.776249 Hz): 5.5989900 requencies (cm-1): 65.7346 257.3643 527.0481 764.8300 972.6766 1079.6370	0.116109 0.116109 0.173754 -0.596835 0.621475 0.228308 -0.318224 0.034722 0.429921 -0.067885 -1.201609 -1.182285 1.263055 1.189408 0.214973 1.3520200 3.520200	136.6126 335.7055 609.9387 844.7707 1024.7678 1138.3086 1290.0043 31378.2692 1481.4740 3053.1188 3150.7968 3823.1965 3823.1965 1.1808600 120.2632 286.3124 572.4761 817.1081 985.8933 1137.5424
Vibrationa 68. 229. 440. 656. 899. 1053. 1222. 1295. 1396. 1500. 3087. 3205. Zero-point HOCHCHCH20 C E(UM062X// Electronic Cartesian C C C C C C C C C C C C C	ll harmonic fr 9338 9236 9411 8277 0257 7330 6732 5510 6054 2293 8198 2596 correction (8198 2596 correction (8198 2596 correction (8198 2596 correction (8198 2596 correction (8198 2596 correction (8198 2293 8198 2296 2270 2410 2.27032 1.368345 -0.033049 -0.91228 -2.280375 -2.418909 1.972686 3.276542 1.665202 2.750225 constants ((1.harmonic fr 3704 9634 0370 5690 4980 5337 2900	requencies (cm-1): 87.6903 265.9066 503.4870 765.8416 994.9890 1087.6190 1254.0154 1353.6833 1439.7695 1746.2514 3118.3668 3225.7012 (Hartree): -382.14 (Angs): -0.081809 -1.008545 -0.679805 -0.433690 -0.204704 0.964599 1.245837 -0.331255 -2.041996 0.226657 -1.491488 -1.321549 0.420624 1.776249 SHz): 5.5989900 requencies (cm-1): 65.7344 257.3635 527.0483 764.8300 972.6762	0.116109 -0.173754 -0.596835 0.621475 0.228308 -0.318224 0.034722 0.429921 -0.067885 -1.201609 -1.188285 1.263055 1.189408 0.214973 0.1.3520200	136.6126 335.7055 609.9387 844.7707 1024.7678 1138.3086 1290.0043 31378.2692 1481.4740 3053.1188 3150.7968 3823.1965 3823.1965 1.1808600 1.1808600 120.2632 286.3124 572.4761 817.1081 985.8933
Vibrationa 68. 229. 440. 656. 899. 1053. 1222. 1396. 1500. 3087. 3205. Zero-point HOCHCHCH22 Electronic Cartesian C C C C C C C C C C C C C	ll harmonic fr 9338 9236 9411 8277 0257 7330 6054 2293 8198 2596 correction (2293 8198 2596 correction (2200.Zgtmt 	requencies (cm-1) 87.6903 265.9066 503.4870 765.8416 994.9890 1087.6190 1254.0154 3153.6833 1439.7692 1746.2514 3118.3668 3225.7012 (Hartree): -382.14 (Angs): -0.081809 -1.008545 -0.679805 -0.44890 -0.204704 0.964599 1.245837 -0.331255 -2.041996 0.226657 -1.491488 -1.321549 0.420624 1.776249 HHz): 5.5989900 requencies (cm-1) 65.7345 527.0481 764.8305 972.6765	0.116109 -0.173754 -0.596835 0.621475 0.22308 -0.318224 0.034722 0.429921 -0.067885 -1.201609 -1.188285 1.263055 1.189408 0.214973 1.3520200	136.6126 335.7055 609.9387 844.7707 1024.7678 1138.3086 1290.0043 31378.2692 1481.4740 3053.1188 3150.7968 3823.1965 3823.1965 1.1808600 120.2632 286.3124 572.471 817.1081 985.8933 1137.5424

1502.	2942	1772.3973	3	3082.3660
3098.		3130.6060	3162.4014	
3191.		3226.1186		3915.6145
Zero-point	correction	(Hartree): 0.11164	14	
HOCHCHCH2C				
E(UM062X/A	ug-CC-pVTZ)	(Hartree): -382.14	1075752	
Electronic	state : 2-A	L		
	coordinates			
C	-2.374942	0.337594	0.155917	
C	-1.213663	0.969303	0.026282	
C C	0.051787 0.940906	0.353347 -0.095044	-0.491740 0.658214	
0	2.162758	-0.680760	0.162951	
0	2.948064		-0.339989	
0	-2.645564		-0.168538	
Н	-3.253375	0.830196	0.548466	
Н	-1.180539	2.000982	0.346920	
Н	-0.142237		-1.142065	
Н	0.609705	1.072998	-1.090594	
Н	1.211162	0.739468	1.303249	
Н	0.474510		1.247021	
H	-1.865818		-0.540433	1 0406700
	constants (1.0406700
	6412	requencies (cm-1): 67.0647		124.0091
202.		276.6980		353.9663
400.		544.5398		578.0624
659.		773.9056		803.7664
971.		980.5378		995.6468
1062.		1078.2751	L	1139.3897
1219.	6081	1248.4100)	1274.1562
1303.	1465	1327.5545	5	1348.3426
1397.	1146	1436.2636	5	1488.9787
1512.		1754.1465		3055.7317
3094.		3114.3684		3156.7534
3212.	0556	3233.4812)	3862.2667
				000212001
		(Hartree): 0.11181		000212001
Zero-point HOCHCHCH2C	correction H200.Zgtpt			000212001
Zero-point HOCHCHCH2C	correction H200.Zgtpt	(Hartree): 0.11181	1	000212001
Zero-point HOCHCHCH2C E(UM062X/A	correction H2OO.Zgtpt ug-CC-pVTZ)	(Hartree): 0.11181 (Hartree): -382.14	1	
Zero-point HOCHCHCH2C E(UM062X/A Electronic	correction H200.Zgtpt ug-CC-pVTZ) state : 2-A	(Hartree): 0.11181 (Hartree): -382.14	1	
Zero-point HOCHCHCH2C E(UM062X/A Electronic	correction H2OO.Zgtpt ug-CC-pVTZ)	(Hartree): 0.11181 (Hartree): -382.14 (Angs):	1	
Zero-point HOCHCHCH2C E(UMO62X/A Electronic Cartesian	correction H2OO.Zgtpt ug-CC-pVTZ) state : 2-A coordinates	(Hartree): 0.11181 (Hartree): -382.14	11 1074793	
Zero-point HOCHCHCH2C E(UMO62X/A Electronic Cartesian C	correction H200.Zgtpt ug-CC-pVTZ) state : 2-A coordinates -2.324227	(Hartree): 0.11181 (Hartree): -382.14 (Angs): 0.311436 1.035274	11 1074793 0.177412	
Zero-point HOCHCHCH2C E(UM062X/A Electronic Cartesian C C C C C	correction H200.Zgtpt ug-CC-pVTZ) state : 2-A coordinates -2.324227 -1.219788 0.059043 0.866340	(Hartree): 0.11181 (Hartree): -382.14 (Angs): 0.311436 1.035274 0.494489 -0.199202	11 1074793 0.177412 0.068940 -0.498552 0.587154	
Zero-point HOCHCHCH2C E(UM062X/A Electronic Cartesian C C C C C C O	correction H200.Zgtpt 	(Hartree): 0.11181 (Hartree): -382.14 (Angs): 0.311436 1.035274 0.494489 -0.199202 -0.717299	11 1074793 0.177412 0.068940 -0.498552 0.587154 0.053086	
Zero-point HOCHCHCH2C E(UM062X/A Electronic Cartesian C C C C C C C C C C C C C C C C C C C	correction H200.Zgtpt 	(Hartree): 0.11181 (Hartree): -382.14 (Angs): 0.311436 1.035274 0.494489 -0.199202 -0.717299 0.237649	11 1074793 0.177412 0.068940 -0.498552 0.587154 0.053086 -0.200539	
Zero-point HOCHCHCH2C E(UM062X/A Electronic Cartesian C C C C C C C 0 0 0	correction H200.Zgtpt ug-CC-pVT2) state : 2-A coordinates -2.324227 -1.219788 0.059043 0.866340 2.103565 2.945104 -2.363701	(Hartree): 0.11181 (Hartree): -382.14 (Angs): 0.311436 1.035274 0.494489 -0.199202 -0.717299 0.237649 -0.388806	11 1074793 0.177412 0.068940 -0.498552 0.587154 0.053086 -0.200539 -0.234841	
Zero-point HOCHCHCH2C E(UM062X/A Electronic Cartesian C C C C C C C U 0 0 0 H	correction H200.Zgtpt ug-CC-pVT2) state : 2-4 coordinates -2.324227 -1.219788 0.055043 0.866340 2.103665 2.945104 -2.363701 -3.239998	(Hartree): 0.11181 (Hartree): -382.14 (Angs): 0.311436 1.035274 0.494489 -0.199202 -0.717299 0.237649 -0.988806 0.710018	074793 0.177412 0.068940 -0.498552 0.587154 0.053086 -0.200539 -0.234841 0.596257	
Zero-point HOCHCHCH2C E(UM062X/A Electronic Cartesian C C C C C 0 0 0 H H	correction H200.Zgtpt 	(Hartree): 0.11181 (Hartree): -382.14 (Angs): 0.311436 1.035274 0.494489 -0.19920 -0.717299 0.237649 -0.988806 0.710018 2.050569	11 1074793 0.177412 0.068940 -0.498552 0.587154 0.053066 -0.200539 -0.234841 0.5926257 0.437250	
Zero-point HOCHCHCH2C E(UM062X/A Electronic Cartesian C C C C C C C U 0 0 0 H	correction H200.Zgtpt state:2-A coordinates -2.324227 -1.219788 0.059043 0.866340 2.045104 -2.363701 -3.239998 -1.251137 -0.153083	(Hartree): 0.11181 (Hartree): -382.14 (Angs): 0.311436 1.035274 0.494489 -0.199202 -0.717299 0.237649 -0.988806 0.710018 2.050569 -0.226551	11 1074793 0.177412 0.068940 -0.498552 0.587154 0.053086 -0.200539 -0.234841 0.596257 0.437250 -1.288160	
Zero-point HOCHCHCH2C ECUMO62X/A Electronic Cartesian C C C C C 0 0 0 H H H	correction H200.Zgtpt ug-CC-pVT2) state : 2-A coordinates -2.324227 -1.219788 0.059043 0.866340 2.103665 2.945104 -2.363701 -3.239988 -1.251137 -0.153083 0.6664985	(Hartree): 0.11181 (Hartree): -382.14 (Angs): 0.311436 1.035274 0.494489 -0.199202 -0.717299 0.237649 -0.988806 0.710018 2.050569 -0.226551 1.295553	074793 0.177412 0.068940 -0.498552 0.587154 0.053086 -0.200539 -0.234841 0.596257 0.437250 -1.288160 -0.919357	
Zero-point HOCHCHCH2C E(UM062X/A Electronic Cartesian C C C C C C 0 0 0 H H H H H	correction H200.Zgtpt state:2-A coordinates -2.324227 -1.219788 0.059043 0.866340 2.045104 -2.363701 -3.239998 -1.251137 -0.153083	(Hartree): 0.11181 (Hartree): -382.14 (Angs): 0.311436 1.035274 0.494489 -0.199202 -0.717299 0.237649 -0.988806 0.710018 2.050569 -0.226551	11 1074793 0.177412 0.068940 -0.498552 0.587154 0.053086 -0.200539 -0.234841 0.596257 0.437250 -1.288160	
Zero-point HOCHCHCH2C E(UM062X/A Electronic Cartesian C C C C C 0 0 0 0 H H H H H H H	correction H200.Zgtpt 	(Hartree): 0.11181 (Hartree): -382.14 (Angs): 0.311436 1.035274 0.494489 -0.199202 -0.717299 0.237649 -0.988806 0.710018 2.050569 -0.226551 1.295553 0.478128	11 1074793 0.177412 0.068940 -0.498552 0.587154 0.053086 -0.200539 -0.234841 0.596257 0.437250 -1.288160 -0.919357 1.401064	
Zero-point HOCHCHCH2C E(UM062X/A Electronic Cartesian C C C C C C O O O H H H H H H H H H H H	correction H200.Zgtpt 	<pre>(Hartree): 0.11181 (Hartree): -382.14 (Angs):</pre>	11 1074793 0.177412 0.068940 -0.498552 0.587154 0.053066 -0.200539 -0.234841 0.596257 0.437250 -1.288160 -0.919357 1.401064 0.970777 -0.149199 0.1.1750500	1.0826100
Zero-point HOCHCHCH2C E(UM062X/A Electronic Cartesian C C C C C C C 0 0 0 H H H H H H H H H H	correction H200.Zgtpt 	<pre>(Hartree): 0.11181 (Hartree): -382.14 (Angs): 0.311436 1.035274 0.494489 -0.199202 -0.717299 0.237649 -0.988806 0.710018 2.050569 -0.226551 1.295553 0.478128 -1.329617 (GHz): 7.5430100 requencies (cm-1):</pre>	11 1074793 0.177412 0.068940 -0.498552 0.587154 0.053086 -0.200539 -0.234841 0.596257 0.437250 -1.288160 -0.919357 1.401064 0.970777 -0.149199 0.1.1750500	1.0826100
Zero-point HOCHCHCH2C E(UM062X/A Electronic Cartesian C C C C C C O O H H H H H H H H H H H H	correction H200.Zgtpt ug-CC-pVT2) state : 2A coordinates -2.324227 -1.219788 0.059043 0.866340 2.945104 -2.363701 -3.239998 -1.251137 -0.153083 0.664985 1.120232 0.342422 -3.251384 constants (1 harmonic f 4640	(Hartree): 0.11181 (Hartree): -382.14 (Angs): 0.311436 1.035274 0.494489 -0.199202 -0.717299 0.237649 -0.988806 0.710018 2.050569 -0.226551 1.295553 0.478128 -1.072435 -1.339617 (GHz): 7.5430100 (requencies (cm-1): 68.1805	11 1074793 0.177412 0.068940 -0.498552 0.587154 0.053086 -0.200539 -0.234841 0.596257 0.437250 -1.288160 -0.919357 1.401064 0.970777 -0.149199 0.1.1750500	1.0826100 125.1362
Zero-point HOCHCHCH2C E(UM062X/A Electronic Cartesian C C C C C C C O O O H H H H H H H H H H	correction H200.Zgtpt 	<pre>(Hartree): 0.11181 (Hartree): -382.14 (Angs):</pre>	11 1074793 0.177412 0.068940 -0.498552 0.587154 0.053066 -0.200539 -0.234841 0.596257 0.437250 -1.288160 -0.919357 1.401064 0.970777 -0.149199 0.1.1750500	1.0826100 125.1362 270.6904
Zero-point HOCHCHCH2C E(UM062X/A Electronic C C C C C C C C C C C C C C C C C C C	correction H200.2gtpt 	<pre>(Hartree): 0.11181 (Hartree): -382.14 (Angs): 0.311436 1.035274 0.494489 -0.199202 -0.717299 0.237649 -0.988806 0.710018 2.050569 -0.226551 1.295553 0.478128 -1.072435 -1.339617 (GHz): 7.5430100 requencies (cm-1): 68.1800 252.2195 526.6943</pre>	11 1074793 0.177412 0.068940 -0.498552 0.587154 0.053086 -0.200539 -0.234841 0.596257 0.437250 -1.288160 -0.919357 1.401064 0.970777 -0.149199 0.1.1750500	1.0826100 125.1362 270.6904 578.7486
Zero-point HOCHCHCH2C E(UM062X/A Electronic C C C C C C C C C C C C C C C C C C C	correction H200.Zgtpt ug-CC-pVT2) state : 2-A coordinates -2.324227 -1.219788 0.059043 0.866340 2.945104 -2.363701 -3.239998 -1.251137 -0.153083 0.664985 1.120232 0.342422 -3.251384 constants (1 harmonic f 4640 0655 9977 4526	(Hartree): -382.14 (Angs): 0.311436 1.035274 0.494489 -0.199202 -0.717299 0.237649 -0.988806 0.710018 2.050569 -0.226551 1.295553 0.478128 -1.072435 -1.339617 (GHz): 7.5430100 (requencies (cm-1): 68.1805 252.2195 526.6943 766.1211	11 1074793 0.177412 0.068940 -0.498552 0.587154 0.053086 -0.200539 -0.234841 0.596257 0.437250 -1.288160 -0.919357 1.401064 0.970777 -0.149199 0.1.1750500	1.0826100 125.1362 270.6904 578.748 809.5074
Zero-point HOCHCHCH2C E(UM062X/A Electronic Cartesian C C C C C C O O O H H H H H H H H H H H	correction H200.Zgtpt 	<pre>(Hartree): 0.11181 (Hartree): -382.14 (Angs):</pre>	11 1074793 0.177412 0.068940 -0.498552 0.587154 0.053086 -0.200539 -0.234841 0.596257 0.437250 -1.288160 -0.919357 1.401064 0.970777 -0.149199 0.1.1750500	1.0826100 125.1362 270.6904 578.7486 809.5074 988.3892
Zero-point HOCHCHCH2C E(UM062X/A Electronic C C C C C C C C C C C C C C C C C C C	correction H200.Zgtpt 	(Hartree): -382.14 (Angs): 0.311436 1.035274 0.494489 -0.199202 -0.717299 0.237649 -0.988806 0.710018 2.050569 -0.226551 1.295553 0.478128 -1.072435 -1.339617 (GHz): 7.5430100 (requencies (cm-1): 68.1805 252.2195 526.6943 766.1211	11 1074793 0.177412 0.068940 -0.498552 0.587154 0.053086 -0.200539 -0.234841 0.596257 0.437250 -1.288160 -0.919357 1.401064 0.970777 -0.149199 0.1.1750500	1.0826100 125.1362 270.6904 578.7486 809.5074 988.3892 1135.2163
Zero-point HOCHCHCH2C E(UM062X/A Electronic C C C C C C C C C C C C C C C C C C C	correction H200.Zgtpt ug-CC-pVT2) state : 2A coordinates -2.324227 -1.219788 0.659043 0.866340 2.945104 -2.363701 -3.239998 1.251137 -0.153083 0.664985 1.120232 0.342422 -3.251384 constants (1 harmonic f 4640 0655 9977 4526 7978 2591 4347	<pre>(Hartree): 0.11181 (Hartree): -382.14 (Angs): 0.311436 1.035274 0.494489 -0.199202 -0.717299 0.237649 -0.988806 0.710018 2.050569 -0.226551 1.295553 0.478128 -1.072435 -1.339617 (GHz): 7.5430100 requencies (cm-1): 68.1800 252.2195 526.6943 766.1211 974.4644 1078.1403</pre>	11 1074793 0.177412 0.068940 -0.498552 0.587154 0.053086 -0.200539 -0.234841 0.596257 0.437250 -1.288160 -0.919357 1.401064 0.970777 -0.149199 1.1750500	1.0826100 125.1362 270.6904 578.7486 809.5074 988.3892
Zero-point HOCHCHCH2C E(UM062X/A Electronic C C C C C C C C C C C C C C C C C C C	correction H200.Zgtpt 	<pre>(Hartree): 0.11181 (Hartree): -382.14 (Angs): 0.311436 1.035274 0.494489 -0.199202 -0.717299 0.237649 -0.988806 0.710018 2.05659 -0.226551 1.295553 0.478128 -1.072435 -1.339617 (GHz): 7.5430100 (requencies (cm-1):</pre>	11 1074793 0.177412 0.068940 -0.498552 0.587154 0.053086 -0.200539 -0.234841 0.596257 0.437250 -1.288160 -0.919357 1.401064 0.970777 0.919199 1.1750500	1.0826100 125.1362 270.6904 578.7486 809.5074 988.3892 1135.2163 1288.1527
Zero-point HOCHCHCH2C E(UM062X/A Electronic Cartesian C C C C C C 0 0 0 H H H H H H H H H H H	correction H200.Zgtpt 	<pre>(Hartree): 0.11181 (Hartree): -382.14 (Angs):</pre>	11 1074793 0.177412 0.068940 -0.498552 0.587154 0.053086 -0.200539 -0.234841 0.596257 0.437250 -1.288160 -0.919357 1.401064 0.970777 -0.149199 0.1.1750500	1.0826100 125.1362 270.6904 578.7486 809.5074 988.3892 1135.2163 1288.1527 1334.8408
Zero-point HOCHCHCH2CC E(UM062X/A Electronic Cartesian C C C C C 0 0 0 H H H H H H H H H H H H	correction H200.Zgtpt 	<pre>(Hartree): 0.11181 (Hartree): -382.14 (Angs):</pre>	11 1074793 0.177412 0.068940 -0.498552 0.587154 0.053086 -0.200539 -0.234841 0.596257 0.437250 -1.288160 -0.919357 1.401064 0.970777 -0.349199 1.1750500	1.0826100 125.1362 270.6904 578.7486 809.5074 988.3892 1135.2163 1288.1527 1334.8408 1485.8232 3082.8514 3162.7554
Zero-point HOCHCHCH2C E(UM062X/A Electronic Cartesian C C C C C C C C C C C C C C C C C C C	correction H200.Zgtpt 	<pre>(Hartree): 0.11181 (Hartree): -382.14 (Angs): 0.311436 1.035274 0.494489 -0.199202 -0.717299 0.337649 -0.988806 0.710018 2.050569 -0.226551 1.295553 0.478128 -1.072435 -1.339617 (GHz): 7.5430100 requencies (cm-1): 68.1800 252.2196 526.6943 766.1211 974.4644 1078.1403 1262.0164 131.5307 1434.8279 1774.3630 3122.512 3228.2664</pre>	11 1074793 0.177412 0.068940 -0.498552 0.587154 0.053086 -0.200539 -0.234841 0.596257 0.437250 -1.288160 -0.919357 1.401064 0.970777 -0.149199 0.1.1750500 3.4 4.5 3.4 4.5 5.5 5.5 5.5 5.5 5.5 5.5 5	1.0826100 125.1362 270.6904 578.7486 809.5074 988.3892 1135.2163 1288.1527 1334.8408 1485.8232 3082.8514
Zero-point HOCHCHCH2C E(UM062X/A Electronic Cartesian C C C C C C C C C C C C C C C C C C C	correction H200.Zgtpt 	<pre>(Hartree): 0.11181 (Hartree): -382.14 (Angs):</pre>	11 1074793 0.177412 0.068940 -0.498552 0.587154 0.053086 -0.200539 -0.234841 0.596257 0.437250 -1.288160 -0.919357 1.401064 0.970777 -0.149199 0.1.1750500 3.4 4.5 3.4 4.5 5.5 5.5 5.5 5.5 5.5 5.5 5	1.0826100 125.1362 270.6904 578.7486 809.5074 988.3892 1135.2163 1288.1527 1334.8408 1485.8232 3082.8514 3162.7554

HOCHCH2CH2OO.Zgttc						
~~~~~~~~						
E(UM062X/Aug-CC-pVTZ) (Hartree): -382.13967776						
Electronic	: state : 2-4	l				
Cartesian	coordinates	(Angs):				
С	2.398795	0.120656	-0.319230			
С	1.388901	0.958388	-0.113563			
С	0.123169	0.616565	0.617809			
С	-0.960737	0.190896	-0.354749			
0	-2.151912	-0.090414	0.411191			
0	-3.129570	-0.472234	-0.351222			
0	2.490714	-1.166102	0.096813			
Н	3.285422	0.415956	-0.862452			
Н	1.484300	1.951272	-0.529376			
Н	0.277657	-0.180984	1.349411			
Н	-0.228776	1.479200	1.183930			
Н	-1.203033	0.978332	-1.067333			
Н	-0.693941	-0.714815	-0.898969			

Н	1.103/5/			
	constants (C	-1.418004		1 0052600
		Hz): 7.196710		1.0055000
	6140	equencies (cm-1) 75.306		103.2976
	6930	279.975		327.4172
	5551	486.718		584.7638
	6895	772.586		798.5818
	9454	998.318		1023.3267
1066.	5952	1102.623	7	1135.4684
1203.	3977	1251.521	0	1290.0301
1301.		1310.192	0	1349.7321
1403.	9103	1437.306	7	1501.7698
1515.	9947	1754.934	8	3056.6056
3086.	3611	3107.603	9	3144.8072
3213.	9386	3234.431	1	3863.8149
		Hartree): 0.1116		
Doro poind			10	
иосисисиро	H200.Zgttt			
		(I	2072051	
		Hartree): -382.13	39/3051	
	state : 2-A			
	coordinates (			
С	2.351439	0.076127	-0.312571	
С	1.403691	0.990183	-0.166351	
C	0.127070	0.732235	0.579489	
C	-0.917596	0.150776	-0.353388	
0	-2.130330	-0.040952	0.408884	
0	-3.082366	-0.527365	-0.325056	
0	2.223606	-1.171407	0.223381	
Н	3.264418	0.272205	-0.861180	
Н	1.560642		-0.635060	
		1.950948		
Н	0.303140	0.027431	1.391986	
Н	-0.254728	1.656223	1.013054	
Н	-1.154796	0.818428	-1.180964	
Н	-0.613335	-0.819983	-0.742173	
Н	3.019754	-1.683391	0.073604	
Rotational	constants (G	Hz): 6.821970	0 1.1327600	1.0449100
Vibrationa	l harmonic fr	equencies (cm-1)	:	
	7531	75.606		100.6331
	6008	251.602		256.2517
	1504	470.827		578.0969
	1409	764.738		804.8320
	3141	972.873		1022.0913
1068.		1103.554		1130.0493
1208.		1269.621		1292.2993
1293.	7736	1312.533	1	1316.4638
	7061	1/25 007	<u>a</u>	1494.8269
1403.	1001	1435.997	5	1404.0200
1403. 1505.		1776.534		3080.9903
1505.	7502	1776.534	0	3080.9903
1505. 3090.	7502 6090	1776.534 3125.272	0 9	3080.9903 3151.1963
1505. 3090. 3192.	7502 6090 8048	1776.534 3125.272 3228.065	0 9 9	3080.9903
1505. 3090. 3192.	7502 6090 8048	1776.534 3125.272	0 9 9	3080.9903 3151.1963
1505. 3090. 3192. Zero-point	7502 6090 8048 correction (	1776.534 3125.272 3228.065	0 9 9	3080.9903 3151.1963
1505. 3090. 3192. Zero-point HOCHCHCH2C	7502 6090 8048 correction ( H200.Zlmmc	1776.534 3125.272 3228.065	0 9 9	3080.9903 3151.1963
1505. 3090. 3192. Zero-point HOCHCHCH2C	7502 6090 8048 correction ( H200.Z1mmc	1776.534 3125.272 3228.065 Hartree): 0.1113	0 9 9 38	3080.9903 3151.1963
1505. 3090. 3192. Zero-point HOCHCHCH2C 	7502 6090 8048 correction ( H200.Zlmmc  ug-CC-pVTZ) (	1776.534 3125.272 3228.065	0 9 9 38	3080.9903 3151.1963
1505. 3090. 3192. Zero-point HOCHCHCH2C E(UM062X/A Electronic	7502 6090 8048 correction ( H200.Zlmmc  ug-CC-pVTZ) ( state : 2-A	1776.534 3125.272 3228.065 Hartree): 0.1113 Hartree): -382.13	0 9 9 38	3080.9903 3151.1963
1505. 3090. 3192. Zero-point HOCHCHCH2C E(UM062X/A Electronic Cartesian	7502 6090 8048 correction ( H200.Z1mmc 	1776.534 3125.272 3228.065 Hartree): 0.1113 Hartree): -382.13 Angs):	0 9 9 38 3994056	3080.9903 3151.1963
1505. 3090. 3192. Zero-point HOCHCHCH2C E(UM062X/A Electronic	7502 6090 8048 correction ( H200.Zlmmc  ug-CC-pVTZ) ( state : 2-A	1776.534 3125.272 3228.065 Hartree): 0.1113 Hartree): -382.13	0 9 9 38	3080.9903 3151.1963
1505. 3090. 3192. Zero-point HOCHCHCH2C E(UM062X/A Electronic Cartesian	7502 6090 8048 correction ( H200.Z1mmc 	1776.534 3125.272 3228.065 Hartree): 0.1113 Hartree): -382.13 Angs):	0 9 9 38 3994056	3080.9903 3151.1963
1505. 3090. 3192. Zero-point HOCHCHCH2C E(UM062X/A Electronic Cartesian C	7502 6090 8048 correction ( H200.Zlmmc 	1776.534 3125.272 3228.065 Hartree): 0.1113 Hartree): -382.12 Angs): -0.664679	0 9 38 3994056 0.139343	3080.9903 3151.1963
1505. 3090. 3192. Zero-point HOCHCHCH2C ELUMO62X/A Electronic Cartesian C	7502 6090 correction ( H200.Zlmmc 	1776.534 3125.272 3228.065 Hartree): 0.1113 Hartree): -382.13 Angs): -0.664679 -0.626813	0 9 938 33994056 0.139343 0.007766	3080.9903 3151.1963
1505. 3090. 3192. Zero-point HOCHCHCH2C ECUM062X/A Electronic Cartesian C C C	7502 6090 8048 correction ( #200.Zlmmc  ug-CC-pVTZ) ( state : 2-A coordinates ( 2.143768 0.823500	1776.534 3125.272 3228.065 Hartree): 0.1113 Hartree): -382.13 Angs): -0.664679 -0.626813 0.560010 0.807557	0 9 38 3994056 0.139343 0.007766 -0.410802	3080.9903 3151.1963
1505. 3090. 3192. Zero-point HOCHCHCH2C ECUM062X/A Electronic Cartesian C C C C	7502 6090 8048 correction ( H200.21mmc  ug-CC-pVT2) ( state : 2-A coordinates ( 2.143768 0.823500 0.009027 -1.165145 -2.073223	1776.534 3125.272 3228.065 Hartree): 0.1113 Hartree): -382.13 Angs): -0.664679 -0.626813 0.560010	0 9 38 3994056 0.139343 0.007766 -0.410802 0.521676 0.501905	3080.9903 3151.1963
1505. 3090. Zero-point HOCHCHCH2C ECUMO62X/A Electronic Cartesian C C C C 0 0	7502 6090 8048 correction ( H220.21mmc 	1776.534 3125.272 3228.065 Hartree): 0.1113 Hartree): -382.13 Angs): -0.664679 -0.626813 0.560010 0.807557 -0.316307 -0.316307	0 9 338 3994056 0.139343 0.007766 -0.410802 0.521676 0.501905 -0.629406	3080.9903 3151.1963
1505. 3090. Zero-point HOCHCHCH2C ELUMO62X/A Electronic Cartesian C C C C C 0 0	7502 6090 8048 correction ( H200.21mmc 	1776.534 3128.727 3228.065 Hartree): 0.1113 Hartree): -382.13 Angs): -0.664679 -0.626813 0.560010 0.807557 -0.316307 -0.391193 0.339703	0 9 9 38 3994056 0.139343 0.007766 -0.410802 0.521676 0.501905 -0.629406 -0.091022	3080.9903 3151.1963
1505. 3090. 3192. Zero-point HOCHCHCH2C E(UM062X/A Electronic Cartesian C C C C C C C C C C C C C C C C C C C	7502 6090 8048 correction ( H200.21mmc 	1776.534 3125.272: 3228.065 Hartree): 0.1113. Hartree): -382.13 Angs): -0.664679 -0.626813 0.560010 0.807557 -0.316307 -0.391193 0.339703 -1.560534	0 9 9 38 3994056 0.139343 0.007766 -0.410802 0.521676 0.501905 -0.629406 -0.091022 0.461000	3080.9903 3151.1963
1505. 3090. Zero-point HOCHCHCH2C E(UMO62X/A Electronic Cartesian C C C C C 0 0 H H	7502 6090 8048 correction ( H220.21mmc 	1776.534 3125.272 3228.065 Hartree): 0.1113 Hartree): 0.1113 -0.664679 -0.626813 0.560010 0.807557 -0.316307 -0.391193 0.339703 -1.560534 -1.541015	0 9 9 38 3994056 0.139343 0.007766 -0.410802 0.521676 0.501905 -0.629406 -0.091022 0.461000 0.221674	3080.9903 3151.1963
1505. 3090. Zero-point HOCHCHCH2C ELUMO62X/A Electronic Cartesian C C C C C C 0 0 H H H	7502 6090 8048 correction ( H200.Zlmmc 	1776.534 3125.772 3228.065 Hartree): 0.1113 Hartree): 0.1113 -0.664679 -0.626813 0.560010 0.807557 -0.316307 -0.391193 0.339703 -1.560534 -1.54015 1.479894	0 9 9 38 3994056 0.139343 0.007766 -0.410802 0.521676 0.551905 -0.629406 -0.629406 -0.091022 0.461000 0.221674 -0.427379	3080.9903 3151.1963
1505. 3090. 3192. Zero-point HOCHCHCH2C Cartesian C C C C C C C C C C C C C C C C C C C	7502 6090 8048 correction ( H200.21mmc 	1776.534 3125.272; 3228.065 Hartree): 0.1113 Hartree): -382.1; Angs): -0.664679 -0.626813 0.560010 0.807557 -0.316307 -0.391193 0.339703 -1.560534 -1.541015 1.479894 0.426727	0 9 9 38 3994056 0.139343 0.007766 -0.410802 0.521676 0.501905 -0.629406 -0.091022 0.461000 0.221674 -0.427379 -1.417786	3080.9903 3151.1963
1505. 3090. Zero-point HOCHCHCH2C E(UM062X/A Electronic Cartesian C C C C C 0 0 H H H H H H	7502 6090 8048 correction ( H220.21mmc 	1776.534 3128.272 3228.065 Hartree): 0.1113 Hartree): 0.1113 -0.664679 -0.626813 0.560010 0.807557 -0.316307 -0.391193 0.339703 -1.560534 -1.541015 1.479894 0.42727 0.878497	0 9 9 38 3994056 0.139343 0.007766 -0.410802 0.521676 0.501905 -0.629406 -0.091022 0.461000 0.221674 -0.427379 -1.417786 1.561091	3080.9903 3151.1963
1505. 3090. 3192. Zero-point HOCHCHCH2C Curtesian C C C C C C C C C C C C C C H H H H H	7502 6090 8048 correction ( H200.Z1mmc 	1776.534 3125.272' 3228.065 Hartree): 0.1113 Hartree): 0.1113 -0.664679 -0.664679 -0.626813 0.560010 0.807557 -0.316307 -0.391193 0.339703 -1.560534 -1.541015 1.479894 0.426727 0.878497 1.687549	0 9 9 38 3994056 0.139343 0.007766 -0.410802 0.521676 0.501905 -0.629406 -0.091022 0.461000 0.221674 -0.427379 -1.417786 1.561091 0.232840	3080.9903 3151.1963
1505. 3090. Zero-point HOCHCHCH2C E(UM062X/A Electronic Cartesian C C C C C 0 0 H H H H H H	7502 6090 8048 correction ( H220.21mmc 	1776.534 3125.272 3228.065 3228.065 Hartree): 0.1113 Hartree): -382.13 Angs): -0.664679 -0.626813 0.560010 0.807557 -0.316307 -0.391193 0.339703 -1.560534 -1.541015 1.479894 0.426727 0.878497 1.687549 1.114817	0 9 9 38 3994056 0.139343 0.007766 -0.410802 0.521676 0.501905 -0.629406 -0.91022 0.461000 0.221674 -0.427379 -1.417786 1.561091 0.232840 -0.431159	3080.9903 3151.1963
1505. 3090. 2ero-point HOCHCHCH2C ECUNO62X/A Electronic Cartesian C C C C C C C 0 0 H H H H H H H H H H H	7502 6090 8048 correction ( H220.21mmc 	1776.534 3125.272 3228.065 Hartree): 0.1113 Hartree): 0.1113 -0.664679 -0.626813 0.560010 0.807557 -0.316307 -0.391193 0.339703 -1.560534 -1.541015 1.479894 0.426727 0.878497 1.687549 1.114817 Hz): 8.323620	0 9 9 38 3994056 0.139343 0.007766 -0.410802 0.521676 0.501905 -0.629406 -0.091022 0.461000 0.221674 -0.427379 -1.417786 1.561091 0.232840 -0.431159 0 1.1198900	3080.9903 3151.1963
1505. 3090. 2ero-point HOCHCHCH2C ECUNO62X/A Electronic Cartesian C C C C C C C 0 0 H H H H H H H H H H H	7502 6090 8048 correction ( H220.21mmc 	1776.534 3125.272 3228.065 3228.065 Hartree): 0.1113 Hartree): -382.13 Angs): -0.664679 -0.626813 0.560010 0.807557 -0.316307 -0.391193 0.339703 -1.560534 -1.541015 1.479894 0.426727 0.878497 1.687549 1.114817	0 9 9 38 3994056 0.139343 0.007766 -0.410802 0.521676 0.501905 -0.629406 -0.091022 0.461000 0.221674 -0.427379 -1.417786 1.561091 0.232840 -0.431159 0 1.1198900	3080.9903 3151.1963 3916.2471
1505. 3090. 3192. Zero-point HOCHCHCH2C Cartesian C C C C C C C C C C C C C C C H H H H	7502 6090 8048 correction ( H220.21mmc 	1776.534 3125.272 3228.065 Hartree): 0.1113 Hartree): 0.1113 -0.664679 -0.626813 0.560010 0.807557 -0.316307 -0.391193 0.339703 -1.560534 -1.541015 1.479894 0.426727 0.878497 1.687549 1.114817 Hz): 8.323620	0 9 9 38 3994056 0.139343 0.007766 -0.410802 0.521676 0.501905 -0.629406 -0.091022 0.461000 0.221674 -0.427379 -1.417786 1.561091 0.232840 -0.431159 0 1.1198900 :	3080.9903 3151.1963 3916.2471
1505. 3090. 3192. Zero-point HOCHCHCH2C Cartesian C C C C C C C C C C C C C C C C C C C	7502 6090 8048 correction ( H200.Zlmmc 	1776.534 3125.272' 3228.065 Hartree): 0.1113 Hartree): 0.1113 -0.664679 -0.626813 0.560010 0.807557 -0.316307 -0.391193 0.339703 -1.560534 -1.541015 1.479894 0.426727 0.878497 1.687549 1.114817 Hz): 8.323620	0 9 9 38 3994056 0.139343 0.007766 -0.410802 0.521676 0.501905 -0.629406 -0.091022 0.461000 0.221674 -0.421379 -1.417786 1.561091 0.232840 -0.431159 0 1.1198900 9	3080.9903 3151.1963 3916.2471 1.0759200 141.9868
1505. 3090. 3192. Zero-point HOCHCHCH2C ELECTONIC Cartesian C C C C C C C C C C C C C C C C U H H H H	7502 6090 8048 correction ( H200.21mmc 	1776.534 3125.272 3228.065 Hartree): 0.1113 Hartree): 0.1113 -0.664679 -0.626813 0.560010 0.807557 -0.316307 -0.391193 0.339703 -1.560534 -1.541015 1.479894 0.426727 0.878497 1.687549 1.114817 Hz): 8.323620 equencies (cm-1) 67.823 252.168	0 9 9 38 3994056 0.139343 0.007766 -0.410802 0.521676 0.501905 -0.629406 -0.091022 0.461000 0.221674 -0.427379 -1.417786 1.561091 0.232840 -0.323840 -0.431159 0 1.1198900 : 9	3080.9903 3151.1963 3916.2471 1.0759200 141.9868 318.5315
1505. 3090. 3192. Zero-point HOCHCHCH2C Cartesian C C C C C C C C C C C C C C C C C C C	7502 6090 8048 correction ( H200.Zlmmc 	1776.534 3125.272' 3228.065 Hartree): 0.1113 Hartree): 0.1113 -0.664679 -0.664679 -0.626813 0.560010 0.807557 -0.316307 -0.391193 0.339703 -1.560534 -1.541015 1.479894 0.426727 0.878497 1.687549 1.114817 Hz): 8.323620 equencies (cm-1) 67.823 252.168 524.921	0 9 9 38 3994056 0.139343 0.007766 -0.410802 0.521676 0.501905 -0.629406 -0.091022 0.461000 0.221674 -0.427379 -1.417786 1.561091 0.232840 -0.431159 0 1.1198900 : 5 3	3080.9903 3151.1963 3916.2471 1.0759200 141.9868 318.5315 588.2432
1505. 3090. 3192. Zero-point HOCHCHCH2C Cartesian C C C C C C C C C C C C C C C C C C C	7502 6090 8048 correction ( H200.21mmc cordinates ( 2.143768 0.823500 0.009027 -1.165145 -2.073223 2.655945 0.286885 0.286885 0.588678 -0.393321 -0.850580 -1.737194 2.573202 constants (G 1 harmonic fr 6350 7837 7667 9435	1776.534 3128.727 3228.065 Hartree): 0.1113 Hartree): 0.1113 -0.664679 -0.664679 -0.626813 0.560010 0.807557 -0.316307 -0.391193 0.339703 -1.560534 -1.541015 1.479894 0.426727 0.878497 1.14817 Hz): 8.3236200 equencies (cm-1) 67.823 252.168 524.921 778.032	0 9 9 38 3994056 0.139343 0.007766 -0.410802 0.521676 0.501905 -0.629406 -0.091022 0.461000 0.221674 -0.427379 -1.417786 1.561091 0.232840 -0.431159 0.1.1198900 1.1198900 3.3	3080.9903 3151.1963 3916.2471 1.0759200 141.9868 318.5315 588.2432 823.9482
1505. 3090. 3192. Zero-point HOCHCHCH2C Cartesian C C C C C C C C C C C C 0 0 H H H H H H	7502 6090 8048 correction ( H220.21mmc 	1776.524 3125.272 3228.065 Hartree): 0.1113 Hartree): 0.1113 Hartree): 0.1113 -0.664679 -0.626813 0.560010 0.807557 -0.316307 -0.391193 0.339703 -1.560534 -1.541015 1.479894 0.426727 0.878497 1.687549 1.114817 Hz): 8.323620 equencies (cm-1) 67.823 252.168 524.921 778.032 997.080	0 9 9 38 3994056 0.139343 0.007766 -0.410802 0.521676 0.501905 -0.629406 -0.091022 0.461000 0.221674 -0.427379 -1.417786 1.561091 0.232840 -0.431159 0.1198900 : 9 5 3 7	3080.9903 3151.1963 3916.2471 1.0759200 141.9868 318.5315 588.2432 823.9482 1004.6641
1505. 3090. 3192. Zero-point HOCHCHCH2C Cartesian C C C C C C C C C C C C C C C C C C C	7502 6090 8048 correction ( H200.Zlmmc 	1776.534 3125.272' 3228.065 Hartree): 0.1113 Hartree): 0.1113 -0.664679 -0.626813 0.560010 0.807557 -0.316307 -0.391193 0.339703 -1.560534 -1.541015 1.479894 0.426727 0.878497 1.687549 1.114817 Hz): 8.326200 equencies (cm-1) 67.823 252.168 524.921 778.322 997.0800 1106.6700	0 9 9 38 3994056 0.139343 0.007766 -0.410802 0.521676 0.501905 -0.629406 -0.091022 0.461000 0.221674 -0.427379 -1.417786 1.561091 0.232840 -0.431159 0 1.1198900 : 5 3 3 7 5	3080.9903 3151.1963 3916.2471 1.0759200 141.9868 318.5315 588.2432 823.9482 1004.6641 1128.8582
1505. 3090. 2ero-point HOCHCHCH2C Cartesian C C C C C C C C C C C C C C C C C C C	7502 6090 8048 correction ( H200.Zlmmc 	1776.534 3125.272' 3228.065 Hartree): 0.1113 Hartree): 0.1113 -0.664679 -0.664679 -0.626813 0.560010 0.807557 -0.316307 -0.391193 0.339703 -1.560534 -1.541015 1.479894 0.426727 0.878497 1.687549 1.114817 Hz): 8.323620 equencies (cm-1) 67.823 252.168 524.921 778.032 997.0800 1106.670 1238.5766	0 9 9 38 3994056 0.139343 0.007766 -0.410802 0.521676 0.551905 -0.629406 -0.091022 0.461000 0.221674 -0.427379 -1.417786 1.561091 0.222840 -0.431159 0.1.1198900 : 5 3 3 7 5 8	3080.9903 3151.1963 3916.2471 1.0759200 141.9868 318.5315 588.2432 823.9482 1004.6641 1128.8582 1279.6884
1505. 3090. 3192. Zero-point HOCHCHCH2C Cartesian C C C C C C C C C C C C C C C C C C C	7502 6090 8048 correction ( H200.Zlmmc 	1776.534 3125.272' 3228.065 Hartree): 0.1113 Hartree): 0.1113 -0.664679 -0.626813 0.560010 0.807557 -0.316307 -0.391193 0.339703 -1.560534 -1.541015 1.479894 0.426727 0.878497 1.687549 1.114817 Hz): 8.326200 equencies (cm-1) 67.823 252.168 524.921 778.322 997.0800 1106.6700	0 9 9 38 3994056 0.139343 0.007766 -0.410802 0.521676 0.551905 -0.629406 -0.091022 0.461000 0.221674 -0.427379 -1.417786 1.561091 0.222840 -0.431159 0.1.1198900 : 5 3 3 7 5 8	3080.9903 3151.1963 3916.2471 1.0759200 141.9868 318.5315 588.2432 823.9482 1004.6641 1128.8582
1505. 3090. 2ero-point HOCHCHCH2C Cartesian C C C C C C C C C C C C C C C C C C C	7502 6090 8048 correction ( H220.21mmc 	1776.534 3125.272' 3228.065 Hartree): 0.1113 Hartree): 0.1113 -0.664679 -0.664679 -0.626813 0.560010 0.807557 -0.316307 -0.391193 0.339703 -1.560534 -1.541015 1.479894 0.426727 0.878497 1.687549 1.114817 Hz): 8.323620 equencies (cm-1) 67.823 252.168 524.921 778.032 997.0800 1106.670 1238.5766	0 9 9 38 3994056 0.139343 0.007766 -0.410802 0.521676 0.501905 -0.629406 -0.091022 0.461000 0.221674 -0.427379 -1.417786 1.561091 0.232840 -0.431159 0.1198900 : 9 5 3 3 7 5 8	3080.9903 3151.1963 3916.2471 1.0759200 141.9868 318.5315 588.2432 823.9482 1004.6641 1128.8582 1279.6884
1505. 3090. 3192. Zero-point HOCHCHCH2C ECUM062X/A Electronic Cartesian C C C C C C C C 0 0 H H H H H H H H H H	7502 6090 8048 correction ( H200.Zlmmc 	1776.534 3125.272 3228.065 Hartree): 0.1113 Hartree): 0.1113 Hartree): 0.1113 -0.664679 -0.626813 0.560010 0.807557 -0.316307 -0.391193 0.339703 -1.560534 -1.541015 1.479894 0.426727 0.878497 1.687549 1.114817 Hz): 8.323620 equencies (cm-1) 67.823 252.168 524.921 778.032 997.080 1106.670 1238.576 1337.606	0 9 9 38 3994056 0.139343 0.007766 -0.410802 0.521676 0.501905 -0.629406 -0.091022 0.461000 0.221674 -0.427379 -1.417786 1.561091 0.232840 -0.431159 0.1198900 : 9 5 3 3 7 5 8 8 9	3080.9903 3151.1963 3916.2471 1.0759200 141.9868 318.5315 588.2432 203.9482 1004.6641 1128.8582 1279.6884 1369.0230
1505. 3090. 3192. Zero-point HOCHCHCH2C Cartesian C C C C C C C C C C C C C C C C C C C	7502 6090 8048 correction ( H200.Zlmmc 	1776.534 3125.272 3228.065 Hartree): 0.1113 Hartree): 0.1113 -0.664679 -0.626813 0.560010 0.807557 -0.316307 -0.391193 0.339703 -1.560534 -1.541015 1.479894 0.426727 0.878497 1.687549 1.114817 Hz): 8.323620 equencies (cm-1) 67.823 252.168 524.921 778.032 2997.080 1106.670 1238.5766 1337.606 1337.606	0 9 9 38 3994056 0.139343 0.007766 -0.410802 0.521676 0.551905 -0.629406 -0.091022 0.461000 0.221674 -0.427379 -1.417786 1.561091 0.222840 -0.431159 0.1.1198900 : 5 5 8 8 8 9 5	3080.9903 3151.1963 3916.2471 1.0759200 141.9868 318.5315 588.2432 823.9482 1004.6641 1128.8582 1279.6884 1472.6402
1505. 3090. 3192. Zero-point HOCHCHCH2C Cartesian C C C C C C C C C C C 0 0 H H H H H H H	7502 6090 8048 correction ( H220.21mmc 	1776.534 3128.272 3228.065 Hartree): 0.1113 Hartree): 0.1113 Hartree): 0.1113 -0.664679 -0.626813 0.560010 0.807557 -0.316307 -0.391193 0.339703 0.339703 -1.560534 -1.541015 1.479894 0.426727 0.878497 1.687549 1.114817 Hz): 8.323620 equencies (cm-1) 67.823 252.168 524.921 778.032 997.080 1106.670 1238.576 1337.606 1441.744	0 9 9 38 3994056 0.139343 0.007766 -0.410802 0.521676 0.501905 -0.629406 -0.091022 0.461000 0.221674 -0.427379 -1.417786 1.561091 0.232840 -0.431159 0 1.1198900 : 9 5 3 3 7 5 8 8	3080.9903 3151.1963 3916.2471 1.0759200 141.9868 318.5315 588.2432 823.9482 1004.6641 1128.8582 1279.6884 1369.0230 1472.6402 1279.6884 1369.9230
1505. 3090. 3192. Zero-point HOCHCHCH2C ECUN062X/A Electronic Cartesian C C C C C C C C C C C C C	7502 6090 8048 correction ( H200.21mmc 	1776.534 3125.272 3228.065 Hartree): 0.1113 Hartree): 0.1113 -0.664679 -0.626813 0.560010 0.807557 -0.316307 -0.391193 0.339703 -1.560534 -1.541015 1.479894 0.426727 0.8378497 1.687549 1.114817 Hz): 8.323620 equencies (cm-1) 67.823 252.168 524.921 778.032 2997.080 1106.670 1238.576 1337.606 1337.606	0 9 9 38 3994056 0.139343 0.007766 -0.410802 0.521676 0.501905 -0.629406 -0.091022 0.461000 0.221674 -0.427379 -1.417786 1.561091 0.232840 -0.431159 0.1.1198900 : 9 5 5 8 8 9 5 5	3080.9903 3151.1963 3916.2471 1.0759200 141.9868 318.5315 588.2432 823.9482 1004.6641 1128.8541 1128.8541 1128.8541 1128.4542 1279.6884 1369.0230 1472.6402 3057.5479
1505. 3090. 3192. Zero-point HOCHCHCH2C ECUN062X/A Electronic Cartesian C C C C C C C C C C C C C	7502 6090 8048 correction ( H200.21mmc 	1776.534 3128.272 3228.065 Hartree): 0.1113 Hartree): 0.1113 Hartree): 0.1113 -0.664679 -0.626813 0.560010 0.807557 -0.316307 -0.391193 0.339703 0.339703 -1.560534 -1.541015 1.479894 0.426727 0.878497 1.687549 1.114817 Hz): 8.323620 equencies (cm-1) 67.823 252.168 524.921 778.032 997.080 1106.670 1238.576 1337.606 1441.744	0 9 9 38 3994056 0.139343 0.007766 -0.410802 0.521676 0.501905 -0.629406 -0.091022 0.461000 0.221674 -0.427379 -1.417786 1.561091 0.232840 -0.431159 0.1.1198900 : 9 5 5 8 8 9 5 5	3080.9903 3151.1963 3916.2471 1.0759200 141.9868 318.5315 588.2432 823.9482 1004.6641 1128.8582 1279.6884 1369.0230 1472.6402 1279.6884 1369.9230
1505. 3090. 3192. Zero-point HOCHCHCH2C Cartesian C C C C C C C C C C 0 0 H H H H H H H H	7502 6090 8048 correction ( H200.21mmc 	1776.534 3125.272 3228.065 Hartree): 0.1113 Hartree): 0.1113 -0.664679 -0.626813 0.560010 0.807557 -0.316307 -0.391193 0.339703 -1.560534 -1.541015 1.479894 0.426727 0.8378497 1.687549 1.114817 Hz): 8.323620 equencies (cm-1) 67.823 252.168 524.921 778.032 2997.080 1106.670 1238.576 1337.606 1337.606	0 9 9 38 3994056 0.139343 0.007766 -0.410802 0.521676 0.501905 -0.629406 -0.091022 0.461000 0.221674 -0.427379 -1.417786 1.561091 0.232840 -0.431159 0.1.1198900 : 9 5 5 8 8 9 5 5	3080.9903 3151.1963 3916.2471 1.0759200 141.9868 318.5315 588.2432 823.9482 1004.6641 1128.8582 1279.6884 1369.0230 1472.6402 1279.6884 1369.9230

HOCHCHCH2CH2CD.2lmmt E(UM062X/Aug-CC-pVTZ) (Hartree): -382.14069596 Electronic state : 2-A Cartesian coordinates (Angs): C -2.088309 -0.661230 -0.159

-0.159614

-0.799558 -0.727793 0.137412 C C 0.004714 0.427704 0.647944 C O 1.058514 0.886017 -0.344729 1.993842 -0.630865 -0.1800620 2.748805 -0.433773 0.393502 O H -2.8074250.491902 -0.019341 -2.635411 -1.519816 -0.529306 -0.303212 Н -1.676494 -0.011978 -0.647327 0.514923 1.274451 0.159490 0.860453 H Н H 0.624742 1.125067 -1.313747 1.726756 0.033916 Η н -3.725278 0.337827 -0.246486 Rotational constants (GHz): 8.0364600 1.1756500 1.1218800 Vibrational harmonic frequencies (cm-1): 23.9377 62.4069 135.4223 279.2227 602.4719 205.8432 253.4339 389.6089 524.3234 656.0122 890.9544 778.7954 827.2330 976.7741 1004.8483 1048.0315 1099.1372 1132.7352 1211.3681 1247.2811 1294.7766 1300 3257 1305 2226 1357 3751 1392.5991 1444.6908 1480.8993 1489.5894 1781.4930 3077.5404 3130.4073 3159.1728 3094.8937 3191.1439 3224.0324 3920.0462 Zero-point correction (Hartree): 0.111617 HOCHCHCH2CH2OO.Zlmpc E(UM062X/Aug-CC-pVTZ) (Hartree): -382.13868808 Electronic state : 2-A Cartesian coordinates (Angs): -0.744530 0.029943 С -1.989705-0.485431 0.872455 -0.720256 0.318009 С -0.087986 0.366130 С 1.236003 0.929434 -0.382633 0 0 2.209234 0.096137 0.280618 -0.259005 2.301386 -1.081886 0 -2.973361 0.146858 -2.368788 -0.087874 -1.756248 -1.335139 0.000843 H н -0.728776 0.094512 -0.079650 1.398414 H 1.638039 Н 1.182833 Н 1.147655 1.661348 0.572355 -1.406187 -0.357447 1.931503 Н H -2.644486 : Rotational constants (GHz): 1.046223 -0.180442 6.7689600 1.2445200 1.1083900 Vibrational harmonic frequencies (cm-1): 18.0344 91.5867 105.7143 226.4445 433.7305 232.0717 322.9611 515.3716 568.8543 651.4993 878.1583 779.4896 999.1262 844,9060 1017.5783 1051 9170 1093 4299 1129 7210 1230.1992 1236.6756 1271.0215 1318.5707 1345.2177 1372.6220 1390.8427 1445.6145 1469.7737 1485.7653 1760.8773 3047.9076 3082.0069 3098.8408 3163.8554 3211,9308 3234,1030 3877.2726 Zero-point correction (Hartree): 0.111639 HOCHCHCH2CH2OO.Zlmpt E(UM062X/Aug-CC-pVTZ) (Hartree): -382.13978773 Electronic state : 2-A Cartesian coordinates (Angs): -0.708652 0.104527 С -1.922704С -0.703461 -0.461169 0.557734 -0.057498 0.888661 0.521306 C C D 0.936171 0.079601 1.167248 -0.379521 2.204704 0.144661 0 0 2.144685 -2.709907 -1.121019 0.267767 -0.347727 -2.355496 -1.700688 0.142598 H H 1.631260 1.192543 Н -0.767207 0.156524 0.247172 1.525260 Н н 0.948198 0.597554 -1.389685 1.930687 -0.392956 Н 1.610516 н -3.555761 -0.098666 -0.698706 Rotational constants (GHz): 6.1146800 1.3366200 1.2016300 Vibrational harmonic frequencies (cm-1): 27.3716 88.2057 114.5263 221.3444 403.9375 238.6604 513.5193 267.6976 587.8196 654.3555 877.1053 781.7969 849 4386 977.9788 1013.9296 1054,9938 1090.2377 1130.0488 1216.4038 1236.8401 1291.6605 1297.7336 1321.4059 1361.5667

1385.6273 1485.9362	1446.8172 1781.7754		1479.1669 3066.5438
3096.1160	3123.3747		3162.6365
3192.2612	3226.0934		3921.1846
Zero-point correction	(Hartree): 0.111599	)	
HOCHCHCH2CH200.Zlmtc			
E(UM062X/Aug-CC-pVTZ)	(Hartroo) 382 130	005280	
Electronic state : 2-		000209	
Cartesian coordinates			
C -2.192234 C -0.903735		-0.080291 0.212102	
C -0.170168		0.418640	
C 1.165032		-0.299271	
0 1.997363 0 3.143934		0.318060 -0.278970	
0 -3.107001		-0.230218	
H -2.647185	-1.686944	-0.232436	
H -0.333417 H -0.739251		0.311545	
H -0.739251 H 0.009899		0.046180 1.481313	
Н 1.071934		-1.353488	
H 1.680731		-0.191820	
H -2.710451 Rotational constants		-0.039355	0.9728300
Vibrational harmonic		110200000	010120000
19.6535	66.5428		120.1996
217.3154 388.7097	241.8543 501.0476		313.8582 578.1024
661.9453	779.6506		823.0225
908.1268	998.9615		1044.1810
1051.8555	1090.0733		1136.9804
1229.3177 1296.4890	1236.2048 1335.1353		1287.8689 1372.6237
1400.6148	1444.0866		1469.3469
1501.9053	1759.4537		3050.8456
3083.3175 3211.1193	3094.3059 3233.2802		3148.6704 3875.4610
Zero-point correction		7	3875.4010
HOCHCHCH2CH2OO.Zlmtt			
E(UM062X/Aug-CC-pVTZ)		001114	
Electronic state : 2- Cartesian coordinates			
C -2.129890		-0.078516	
C -0.912971		0.440602	
C -0.162846		0.675647	
C 1.084324 D 1.976008		-0.178450 0.223395	
0 3.051639		-0.499865	
0 -2.819622	0.428371	-0.441076	
H -2.637773 H -0.434511		-0.239607	
н -0.434511 Н -0.799649		0.694454 0.448190	
Н 0.129922	0.721365	1.724899	
Н 0.872470		-1.237642	
H 1.616475 H -3.682831		-0.024412 -0.781210	
Rotational constants			1.0485000
Vibrational harmonic			
23.2548 204.1627	68.7763 245.2082		118.9651 274.0911
350.5013	480.3196		602.0876
655.5972	780.3875		824.4920
907.0490 1052.1215	976.6682 1085.7309		1041.0311 1138.5377
1217.7992	1245.1212		1293.7441
1300.0195	1304.5116		1356.4493
1395.4060	1446.1590		1480.4572
1500.4784 3086.9684	1781.5388 3129.9267		3067.6293 3147.0592
3191.7444	3226.1869		3920.6148
Zero-point correction	(Hartree): 0.111450	)	
HOCHCHCH2CH2O0.Zlpmt			
	(77		
E(UM062X/Aug-CC-pVTZ) Electronic state : 2-		949018	
Cartesian coordinates	(Angs):		
C -1.792042		0.497000	
C -0.763719 C 0.080855		0.840462 -0.135131	
C 1.532826		-0.131362	
0 1.629254		-0.573924	
0 1.511557 0 -2.197243		0.414204 -0.798829	
Н -2.365981		1.233637	
Н -0.507953		1.890440	
H -0.322875 H 0.084996		-1.141313 0.106554	
Н 2.127656		-0.844490	

Н	1.979199	0.862095 -1.034385	0.860435	
H Rotational		-1.034385 Iz): 4.248480		1.5147800
Vibrational	L harmonic fre	equencies (cm-1)	:	
17.9 219.1	9802 1300	96.299 246.674		108.0144 290.6683
387.2		523.585		545.1065
672.0 923.9		766.313 971.397		846.1595 991.2150
1047.3		1068.329		1149.5674
1225.9		1235.611		1284.1883
1297.3 1393.2		1318.181 1446.241		1360.7644 1477.8737
1486.1		1782.097	4	3058.1557
3092.6		3127.693 3217.738		3155.3540
3189.6 Zero-point		Martree): 0.1114		3919.5797
НОСНСНСН2СИ	H200.Zlptt			
E(UM062X/Au	ig-CC-pVTZ) (H	Martree): -382.1	3906481	
	state : 2-A coordinates (A	lngs):		
C	-2.005846	-0.189901	0.557402	
C C	-1.055449 -0.149303	0.728700	0.636447 -0.494933	
c	1.307147	1.104773 0.824153	-0.185709	
0	1.465252	-0.607883	-0.080592	
0 0	2.673323 -2.267356	-0.927575 -0.865206	0.263857 -0.597161	
Н		-0.440774	1.408355	
H H	-2.627361	-0.440774 1.219966 0.569448	1.591008	
Н	-0.434299 -0.232266	2.172840	-1.399886 -0.710148	
Н	1.972741	1.163634	-0.978403	
H H	1.622660	1.253347 -1.539498	0.765125	
Rotational	constants (GH	Iz): 5.026190	0 1.3870900	1.2335400
Vibrational 21.3		equencies (cm-1) 66.734		117.6948
209.2		235.319		293.1693
337.7		470.233		570.4101
675.2 890.5		764.139 971.633		852.0397 1039.7919
1062.8		1072.756		1140.2453
1216.0		1265.262		1288.7033
	1313			1356.4039
1296.4		1299.103		
1399.5	5920	1448.056	5	1478.8844 3066.2634
1399.9 1502.9 3082.7	5920 9722 7260	1448.056 1786.242 3125.513	5 0 7	1478.8844 3066.2634 3141.4267
1399.8 1502.9 3082.7 3187.1	5920 9722 7260 1186	1448.056 1786.242 3125.513 3213.112	5 0 7 9	1478.8844 3066.2634
1399.8 1502.3 3082.7 3187.2 Zero-point	5920 9722 7260 1186 correction (H	1448.056 1786.242 3125.513	5 0 7 9	1478.8844 3066.2634 3141.4267
1399.5 1502.5 3082.7 3187.2 Zero-point HOCHCHCH2CH	5920 9722 7260 1186 correction (H 4200.Zpmmc	1448.056 1786.242 3125.513 3213.112 lartree): 0.1113	5 0 7 9 24	1478.8844 3066.2634 3141.4267
1399.5 1502.5 3082.7 3187.2 Zero-point HOCHCHCH2CH E(CCSD(T)//	5920 9722 7260 1186 correction (H 1200.Zpmmc 4ug-CC-pVTZ) (	1448.056 1786.242 3125.513 3213.112 Hartree): 0.1113	5 0 7 9 24 60037010	1478.8844 3066.2634 3141.4267
1399.5 1502.5 3082.7 3187.5 Zero-point HOCHCHCH2CE E(CCSD/A)/J E(CCSD/Aug- T1 dia	5920 7722 7260 1186 1200.Zpmmc 	1448.056 1786.242 3125.513 3213.112 lartree): 0.1113 (Hartree): -381. -tree): -381.537 22191	5 0 7 9 24 60037010 72838	1478.8844 3066.2634 3141.4267
1399.5 1502.5 3082.7 3187.5 Zero-point HOCHCHCH2CE E(CCSD/A)/J E(CCSD/Aug- T1 dia	5920 7722 7260 1186 1200.Zpmmc 	1448.056 1786.242 3125.513 3213.112 lartree): 0.1113 (Hartree): -381. -tree): -381.537 22191	5 0 7 9 24 60037010 72838	1478.8844 3066.2634 3141.4267
1399.8 1502.6 3082.7 3187.3 Zero-point HOCHCHCH2CI E(CCSD(T)// E(CCSD/Aug- T1 dia E(MP2/Aug-C	5920 7722 7260 1186 correction (H 1200.Zpmmc 	1448.056 1786.242 3125.513 3213.112 Martree): 0.1113 (Hartree): -381.537 722191 sree): -381.4944 sree): -381.5247	5 0 7 9 24 60037010 72838 8818 9655	1478.8844 3066.2634 3141.4267
1399.f 1502.f 3082.f 3187.i Zero-point HOCHCHCH2CI E(CCSD/Aug- E(CCSD/Aug- E(MP2/Aug- E(PMP3/Aug- E(PMP3/Aug-	5920 5722 2260 1186 correction (H 1200.Zpmmc -ug-CC-pVTZ) (Hart 320-pVTZ) (Hart 3C-pVTZ) (Hart -CC-pVTZ) (Hart -CC-pVTZ) (Hart	1448.056 1786.242 3125.513 3213.112 lartree): -381.112 (Hartree): -381.537 022191 rree): -381.527 rree): -381.526 'tree): -381.526	5 0 7 9 24 60037010 72838 8818 9655 74632 89599	1478.8844 3066.2634 3141.4267
1399.8 1502.6 3082.7 3187.2 Zero-point HOCHCHCH2CI E(CCSD/Aug- T1 di E(MP2/Aug- E(MP2/Aug- E(PMP3/Aug- E(PMP3/Aug- E(PMP3/Aug-	5920 5922 2260 1186 correction (H 1200.Zpmmc 	1448.056 1786.242 3125.513 3213.112 lartree): -381.31 (Hartree): -381.537 122191 tree): -381.5247 tree): -381.5247 tree): -381.526 tree): -381.526	5 0 7 9 24 60037010 72838 8818 9655 74632 89559 99599	1478.8844 3066.2634 3141.4267
1399. 1502. 3082. 3187. Zero-point HOCHCHCH2CI E(CCSD(T)// E(CCSD/Aug- E(MP2/Aug- E(MP3/Aug- E(PMP3/Aug- E(PMF/Aug- E(UHF/Aug-	5920 7722 7260 1186 correction (H 1200.Zpmmc 	1448.056 1786.242 3125.513 3213.112 lartree): -381.113 (Hartree): -381.537 )22191 rree): -381.5247 rtree): -381.5247 rtree): -381.5247 rtree): -381.5247 rtree): -381.5247 rtree): -381.5247	5 0 7 9 24 60037010 72838 8818 9655 74632 89559 49271 6632	1478.8844 3066.2634 3141.4267
1399.8 1502.6 3082.7 3187.7 Zero-point HOCHCHCH2CI E(CCSD/Aug- T1 dic E(MP2/Aug- E(MP2/Aug- E(PMP/Aug- E(PMP/Aug- E(UMF/Aug- E(UMF/Aug- E(UMF/Aug- E(UMF/Aug- E)	5920 7722 7260 1186 correction (H 1200.Zpmmc 	1448.066 1786.242 3125.513 3213.112 lartree): -381.4 (Hartree): -381.537 722191 ree): -381.5247 rtree): -381.5247 rtree): -381.5247 rtree): -381.5247 rtree): -381.5247 rtree): -381.526 rtree): -381.526 rtree): -380.1261 lartree): -380.1261	5 0 7 9 24 60037010 72838 8818 9655 74632 89559 49271 6632	1478.8844 3066.2634 3141.4267
1399. 1502. 3082. 3187. Zero-point HOCHCHCH2CI E(CCSD/Aug- T1 di: E(MP2/Aug- E(MP3/Aug- E(MP4)Aug- E(UHF/Aug- E(UHF/Aug- E(UHF/Aug- E(UHF/Aug- E(UHF/Aug- Cartesian d	5920 7722 7260 1186 correction (f 1200.Zpmmc 	1448.056 1786.242 3125.513 3213.112 lartree): -381 (Hartree): -381.537 V22191 rree): -381.5247 tree): -381.5247 tree]: -381.5247 tree]: -381.5247 tree]: -381.5247 tree]: -381	5 0 7 9 24 60037010 72838 8818 9655 74632 89599 49271 6632 4414641	1478.8844 3066.2634 3141.4267
1399.8 1502.6 3082.7 3187.2 Zero-point HOCHCHCH2CI E(CCSD/Aug- T1 di: E(MP2/Aug- E(MP3/Aug- E(MP3/Aug- E(PMP3/Aug- E(PMF/Aug- E(UMF/Aug- E(UMF/Aug- E(UMF/Aug- E(UMF/Aug- C C C C C C C C C C C C C C C C C C C	5920 7722 7260 1186 correction (H 1200.Zpmmc 	1448.056 1786.242 3125.513 3213.112 lartree): 0.1113 (Hartree): -381.537 )22191 tree): -381.4944 tree): -381.494 tree): -381.497 ttree): -381.497 ttree): -381.497 ttree): -381.226 ttree): -381.226 ttree): -381.226 ttree): -380.1261 lartree): -382.1 lartree): -382.1	5 0 7 9 24 60037010 72838 8818 9655 74632 89559 49271 6632	1478.8844 3066.2634 3141.4267
1399. 1502. 3082. 3187. Zero-point HOCHCHCH2CI E(CCSD(T)// E(CCSD(Aug- T1 di: E(MP2/Aug-C E(MP3/Aug-C E(MP3/Aug-C E(UHF/Aug- E(UHF/Aug-C E(UHF/Aug-C E(UHF/Aug-C Cartesian C C C	5920 7722 7260 1186 correction (f 1200.Zpmmc 	1448.056 1786.242 3125.513 3213.112 Jartree): 0.1113 (Hartree): 0.381. tree): -381.537 722191 tree): -381.5247 tree): -381.5247 tree): -381.5247 tree): -381.5247 tree): -381.5247 tree): -381.5247 tree): -380.131 tree): -380.131 tree]: -380.131 tree]: -380.131 tree]: -380.131 tree]: -38	5 0 7 9 24 60037010 72838 8818 9655 74632 69599 49271 6632 4414641 0.342809 0.218070 -0.658951	1478.8844 3066.2634 3141.4267
1399. 1502. 3082. 3187. Zero-point HOCHCHCH2CI 	5920 7722 7260 1186 correction (H 4200.Zpmmc 	1448.056 1786.242 3125.513 3213.112 lartree): 0.1113 (Hartree): -381 tree): -381.537 122191 tree): -381.5247 tree): -381.5247 tree): -381.526 tree): -380.131 tree): -380.1261 lartree): -380.1261 lartree): -380.1261 lartree): -382.1 0.079555 1.117681 1.144807 0.807122	5 0 7 9 24 60037010 72838 8818 9655 74632 89599 49271 6632 4414641 0.342809 0.218070 -0.658951 0.068881	1478.8844 3066.2634 3141.4267
1399. 1502. 3082. 3187. Zero-point HOCHCHCH2CI 	5920 7722 7722 7260 1186 correction (f 1200.Zpmmc 	1448.066 1786.242 3125.513 3213.112 Jartree): 0.1113 (Hartree): 0.1113 (Hartree): -381. 112 (Hartree): -381.537 122191 (ree): -381.5247 (tree): -381.5247 (tree): -381.5247 (tree): -381.5247 (tree): -380.131 (ree): -380.1261 Jartree): -380.1261 Ja	5 0 7 9 24 60037010 72838 8818 9655 74632 69599 949271 6632 4414641 0.342809 0.218070 -0.658951 0.068881 0.649006 -0.236220	1478.8844 3066.2634 3141.4267
1399.5 1502.5 3082.7 3187.7 Zero-point HOCHCHCH2CI E(CCSD(T)//I E(CCSD/Aug- T1 dia E(MP2/Aug- E(PMP3/Aug- E(PMP3/Aug- E(PMP3/Aug- E(PMP3/Aug- E(UHF/Aug- E(UHF/Aug- C Cartesian o C C C C C 0 0 0	5920 5920 5922 5020 5020 5020 5020 5020 5020 5020 5020 5020 5020 5020 5020 5020 5020 5020 5020 5020 5020 5020 5020 5020 5020 5020 5020 5020 5020 5020 5020 5020 5020 5020 5020 5020 5020 5020 5020 5020 5020 5020 5020 5020 5020 5020 5020 5020 5020 5020 5020 5020 5020 5020 5020 5020 5020 5020 5020 5020 5020 5020 5020 5020 5020 5020 5020 5020 5020 5020 5020 5020 5020 5020 5020 5020 5020 5020 5020 5020 5020 5020 5020 5020 5020 5020 5020 5020 5020 5020 5020 5020 5020 5020 5020 5020 5020 5020 5020 5020 5020 5020 5020 5020 5020 5020 5020 5020 5020 5020 5020 5020 5020 5020 5020 5020 5020 5020 5020 5020 5020 5020 5020 5020 5020 5020 5020 5020 5020 5020 5020 5020 5020 5020 5020 5020 5020 5020 5020 5020 5020 5020 5020 5020 5020 5020 5020 5020 5020 5020 5020 5020 5020 5020 5020 5020 5020 5020 5020 5020 5020 5020 5020 5020 5020 5020 5020 5020 5020 5020 5020 5020 5020 5020 5020 5020 5020 5020 5020 5020 5020 5020 5020 5020 5020 5020 5020 5020 5020 5020 5020 5020 5020 5020 5020 5020 5020 5020 5020 5020 5020 5020 5020 5020 5020 5020 5020 5020 5020 5020 5020 5020 5020 5020 5020 5020 5020 5020 5020 5020 5020 5020 5020 5020 5020 5020 5020 5020 5020 5020 5020 5020 5020 5020 5020 5020 5020 5020 5020 5020 5020 5020 5020 5020 5020 5020 5020 5020 5020 5020 5020 5020 5020 5020 5020 5020 5020 5020 5020 5020 5020 5020 5020 5020 5020 5020 5020 5020 5020 5020 5020 5020 5020 5020 5020 5020 5020 5020 5020 5020 5020 5020 5020 5020 5020 5020 5020 5020 5020 5020 5020 5020 5020 5020 5020 5020 5020 5020 5020 5020 5020 5020 5020 5020 5020 5020 5020 5020 5020 5020 5020 5020 5020 5020 5020 5020 5020 5020 5020 5020 5020 5020 5020 5020 5020 5020 5020 5020 5020 5020 5020 5020 5020 5020 5020 5020 5020 5020 5020 5020 5020	1448.056 1786.242 3125.513 3213.112 lartree): -381.113 (Hartree): -381.537 )22191 tree): -381.5247 tree): -381.547 tree): -382.547 tree): -382.5	5 60037010 7 9 24 60037010 72838 8818 9655 74632 89599 49271 6632 4414641 0.342809 0.218070 -0.688951 0.068881 0.649006 -0.236220 -0.251044	1478.8844 3066.2634 3141.4267
1399. 1502. 3082. 3187. Zero-point HOCHCHCH2CI 	5920 7722 7722 7720 7722 760 1186 correction (H 1200.Zpmmc 	1448.056 1786.242 3125.513 3213.112 lartree): 0.1113 (Hartree): 0.1113 (tree): -381 113 (tree): -381 1148 (tree): -381.527 (tree): -381.526 (tree): -381.526 (tree): -380.1261 lartree): -380.1261 lartree): -380.1261 lartree): -380.1261 lartree): -380.1261 lartree): -382.1 0.079555 1.117681 1.144807 0.807122 -0.522535 -1.432397 -1.129048 0.133568	5 6 0 7 9 24 60037010 72838 8818 9655 74632 69599 49271 6632 4414641 0.342809 0.218070 -0.658951 0.6658951 0.6658951 0.6659054 0.266220 -0.2561044 0.959152	1478.8844 3066.2634 3141.4267
1399.5 1502.5 3082.7 3187.7 Zero-point HOCHCHCH2CI E(CCSD(T)//I E(CCSD/Aug- E(PMP2/Aug- E(PMP3/Aug- E(PMP3/Aug- E(PMF/Aug- E(UHF/Aug- E(UHF/Aug- C Cartesian o C C C C C C C C C C C C C C C C C C C	5920 7722 7260 1186 correction (f 1200.Zpmmc 	1448.056 1786.242 3125.513 3213.112 lartree): -381 (Hartree): -381 (Tree): -381.537 )22191 Uree): -381.526 tree): -381.526 tree): -380.1261 lartree): -380.1261 lartree): -380.1261 1.117681 1.144807 0.807122 -0.522535 -1.432397 -1.129048 0.135368 2.004009 2.141817	5 6 0 7 9 24 60037010 72838 8818 9655 74632 8959 49271 6632 4414641 0.342809 0.218070 -0.658951 0.068881 0.649006 -0.236220 -0.251044 0.959152 0.787568 -1.082837	1478.8844 3066.2634 3141.4267
1399.8 1502.6 3082.7 3187.2 Zero-point HOCHCHCH2CI E(CCSD/Aug- E(CCSD/Aug- E(MP3/Aug- E(MP3/Aug- E(PUHF/Aug- E(PUHF/Aug- E(PUHF/Aug- E(PUHF/Aug- E(PUHF/Aug- E(PUHF/Aug- C C C C C C C C C C C C C C 0 0 0 H H H H	5920 7722 7722 7726 1726 1786 correction (H 1200.Zpmmc 	1448.056 1786.242 3125.513 3213.112 lartree): 0.1113 (Hartree): 0.1113 (tree): -381.517 122191 tree): -381.527 tree): -381.526 tree): -381.526 tree): -380.1261 lartree): -380.1261 lartree): -380.1261 1.117681 1.144807 0.079555 1.117681 1.144807 0.8079555 1.117681 1.144807 0.8079555 1.117681 1.144807 0.8079555 1.117681 1.1432397 -1.129048 0.135368 2.004009 2.141817 0.466424	5 6 0 7 9 24 60037010 72838 8818 9655 74632 69599 49271 6632 4414641 0.342809 0.218070 -0.658951 0.665951 0.665951 0.665951 0.665951 0.665951 0.665951 0.665951 0.665951 0.665951 0.787568 -1.023627 -1.506073	1478.8844 3066.2634 3141.4267
1399.5 1502.5 3082.7 3187.7 Zero-point HOCHCHCH2CI E(CCSD(T)//I E(CCSD/Aug- E(PMP2/Aug- E(PMP3/Aug- E(PMP3/Aug- E(PMF/Aug- E(UHF/Aug- E(UHF/Aug- C Cartesian o C C C C C C C C C C C C C C C C C C C	5920 7722 7722 7726 7722 7260 1186 correction (H 1200.Zpmmc 	1448.056 1786.242 3125.513 3213.112 lartree): 0.1113 (Hartree): 0.1113 (tree): -381.517 122191 tree): -381.5247 tree): -381.5247 tree): -381.526 tree): -380.1261 lartree): -380.1261 lartree): -380.1261 lartree): -380.1261 lartree): -382.1 0.079555 1.117681 1.144807 0.807152 -0.522535 -1.432397 -1.129048 0.135368 2.004009 2.141817 0.466424 1.451712 0.83791	5 6 0 7 9 24 60037010 72838 8818 9655 74632 69559 49271 6632 4414641 0.342809 0.218070 -0.658951 0.668951 0.668951 0.668906 -0.236220 -0.251044 0.959152 0.787568 -1.062837 -1.506073 0.929058 -0.5926467	1478.8844 3066.2634 3141.4267
1399.8 1502.6 3082.7 3187.2 Zero-point HOCHCHCH2CI E(CCSD/Aug- E(CCSD/Aug- E(MP2/Aug- E(MP2/Aug- E(PUHF/Aug- E(PUHF/Aug- E(PUHF/Aug- E(UMF/Aug- C C C C C C C C C C C C C C C C C C C	5920 7722 7722 7726 7722 7260 1186 correction (H 1200.Zpmmc 	1448.056 1786.242 3125.513 3213.112 lartree): 0.1113 (Hartree): 0.381. tree): -381.537 122191 tree): -381.527 tree): -381.526 tree): -380.1261 lartree): -380.1261 lartree): -380.1261 lartree): -380.1261 1.117681 1.144807 0.079555 1.117681 1.144807 0.807122 -0.522535 -1.432397 -1.129048 0.135368 2.004009 2.141817 0.466424 1.451712 0.834791 -1.257284	5 6 0 7 9 24 60037010 72838 8818 9655 74632 69559 49271 6632 4414641 0.342809 0.218070 -0.658951 0.668951 0.668951 0.668906 -0.236220 -0.251044 0.959152 0.787568 -1.082837 -1.506073 0.929058 -0.595467 -0.610196	1478.8844 3066.2634 3141.4267 3920.4763
1399.5 1502.5 3082.7 3187.7 Zero-point HOCHCHCH2CI  E(CCSD/Aug- E(MP2/Aug-C E(MP2/Aug-C E(MP2/Aug-C E(PMF/Aug-C E(UMF/Aug-C E(UMF/Aug-C E(UMF/Aug-C C C C C C C C C C C C C C C C	5920 7722 7722 7726 1726 186 correction (F 1200.Zpmmc 	1448.066 1786.242 3125.513 3213.112 lartree): 0.1113 (Hartree): -381.412 (tree): -381.537 122191 tree): -381.5267 tree): -381.5267 tree): -381.5267 tree): -381.5267 tree): -380.1261 lartree): -380.1261 lartree): -380.1261 lartree): -380.1261 lartree): -380.1261 0.079555 1.117681 1.144007 0.807122 -0.52255 -1.432397 -1.129048 0.135368 2.004009 2.141817 0.466424 1.451712 0.834791 -1.257284 iz): 3.842720	5 6 0 7 9 24 60037010 72838 8818 9655 74632 69599 949271 6632 4414641 0.342809 0.218070 -0.658951 0.068881 0.64884 0.648906 -0.236220 -0.251044 0.959152 0.787568 -1.506073 0.929058 -0.595467 -0.610196 0.2.2415600	1478.8844 3066.2634 3141.4267 3920.4763
1399.5 1502.5 3082.7 3187.7 Zero-point HOCHCHCH2CI  E(CCSD/Aug- E(MP2/Aug-C E(MP2/Aug-C E(MP2/Aug-C E(PMF/Aug-C E(UMF/Aug-C E(UMF/Aug-C E(UMF/Aug-C C C C C C C C C C C C C C C C	5920 7722 7722 7260 1186 correction (f 1200.Zpmmc 	1448.056 1786.242 3125.513 3213.112 lartree): 0.1113 (Hartree): 0.381. tree): -381.537 122191 tree): -381.527 tree): -381.526 tree): -380.1261 lartree): -380.1261 lartree): -380.1261 lartree): -380.1261 1.117681 1.144807 0.079555 1.117681 1.144807 0.807122 -0.522535 -1.432397 -1.129048 0.135368 2.004009 2.141817 0.466424 1.451712 0.834791 -1.257284	5 6 0 7 9 24 60037010 72838 8818 9655 74632 69599 949271 6632 4414641 0.342809 0.218070 -0.658951 0.068881 0.649006 -0.236220 -0.251044 0.959152 0.787568 -1.082837 -1.506073 0.929058 -0.595467 -0.610196 0 2.2415600 :	1478.8844 3066.2634 3141.4267 3920.4763
1399.5 1502.5 3082.7 3187.7 Zero-point HOCHCHCH2CI 	5920 7722 7722 7726 1726 186 correction (F 1200.Zpmmc 	1448.066 1786.242 3125.513 3213.112 lartree): 0.1113 (Hartree): -381 tree): -381.537 722191 tree): -381.5267 tree): -381.5267 tree): -381.5267 tree): -381.5267 tree): -381.5267 tree): -380.1261 lartree): -380.1261 lartree): -380.1261 lartree): -380.1261 lartree): -380.1261 lartree): -382.12 0.079555 1.117681 1.144807 0.807122 -0.522535 -1.432397 -1.129048 0.135368 2.004009 2.141817 0.466424 1.451712 0.834791 -1.257284 lz): 3.842720 squencies (cm-1) 131.502 291.881	5 6 0 7 9 924 60037010 72838 8818 9655 74632 69599 949271 6632 4414641 0.342809 0.218070 -0.658951 0.068881 0.649006 -0.236220 -0.251044 0.959152 0.787568 -1.092837 -1.506073 0.929058 -0.595467 -0.61966 0 2.2415600 1 2	1478.8844 3066.2634 3141.4267 3920.4763 1.6192300 148.7968 357.7868
1399.5 1502.5 3082.7 3187.7 Zero-point HOCHCHCH2CI 	5920 7722 7260 1186 correction (f 1200.Zpmmc 	1448.066 1786.242 3125.513 3213.112 Jartree): 0.1113 (Hartree): 0.1113 (ree): -381.424 (ree): -381.537 722191 (ree): -381.5247 (tree): -381.5247 (tree): -381.5247 (tree): -381.5247 (tree): -382.12 Jartree): -380.1261 Jartree): -381.526 1.117681 1.144807 0.807122 -0.522535 -1.432397 -1.129048 0.135368 2.004009 2.141817 0.466424 1.451712 0.834791 -1.257284 Jz): 3.842720 equencies (cm-1) 131.502 2.91.881 541.876	5 6 0 7 9 24 60037010 72838 8818 9655 74632 69599 949271 6632 4414641 0.342809 0.218070 -0.658951 0.068881 0.649006 -0.236220 -0.251044 0.959152 0.787568 -1.082837 -1.506073 0.929058 -0.595467 -0.610196 0 2.2415600 1 2 0	1478.8844 3066.2634 3141.4267 3920.4763 1.6192300 148.7968 357.7868 559.5496
1399.5 1502.5 3082.7 3187.7 Zero-point HOCHCHCH2CI 	5920 5920 5922 5260 1186 correction (H 1200.Zpmmc 	1448.066 1786.242 3125.513 3213.112 lartree): 0.1113 (Hartree): -381 tree): -381.537 722191 tree): -381.5267 tree): -381.5267 tree): -381.5267 tree): -381.5267 tree): -381.5267 tree): -380.1261 lartree): -380.1261 lartree): -380.1261 lartree): -380.1261 lartree): -380.1261 lartree): -382.12 0.079555 1.117681 1.144807 0.807122 -0.522535 -1.432397 -1.129048 0.135368 2.004009 2.141817 0.466424 1.451712 0.834791 -1.257284 lz): 3.842720 squencies (cm-1) 131.502 291.881	5 6 0 7 9 24 60037010 72838 8818 9655 74632 69559 49271 6632 4414641 0.342809 0.218070 -0.658951 0.668951 0.668906 -0.236220 -0.251044 0.959152 0.787568 -1.062837 -1.506073 0.929058 -0.595467 -0.610196 0 2.2415600 1 2 0 8	1478.8844 3066.2634 3141.4267 3920.4763 1.6192300 148.7968 357.7868
1399.5 1502.5 3082.7 3187.7 Zero-point HOCHCHCH2CI 	5920 7722 7722 7260 1186 correction (f 1200.Zpmmc 	1448.066 1786.242 3125.513 3213.112 Jartree): 0.1113 (Hartree): 0.1113 (Hartree): -381.4 (Hartree): -381.537 722191 (ree): -381.5247 (tree): -381.5247 (tree): -381.5247 (tree): -381.5247 (tree): -381.5247 (tree): -380.1261 Jartree): -380.1261 Jar	5 6 0 7 9 24 60037010 72838 8818 9655 74632 69599 949271 6632 4414641 0.342809 0.218070 -0.658951 0.68881 0.649006 -0.236220 -0.251044 0.959152 0.787568 -1.082837 -1.506073 0.929058 -0.595467 -0.610196 0 2.2415600 : 1 2 0 8 6 4	1478.8844 3066.2634 3141.4267 3920.4763 1.6192300 148.7968 357.7868 599.5496 849.8795 996.2389 1148.0690
1399.8 1502.6 3082.7 3187.2 Zero-point HOCHCHCH2CI E(CCSD/Aug- E(CCSD/Aug- E(MP3/Aug- E(MP3/Aug- E(MP3/Aug- E(PUHF/Aug- E(PUHF/Aug- E(PUHF/Aug- E(PUHF/Aug- E(PUHF/Aug- E(PUHF/Aug- E(PUHF/Aug- E(PUHF/Aug- E(PUHF/Aug- E(PUHF/Aug- E(PUHF/Aug- E(PUHF/Aug- E(PUHF/Aug- E(PUHF/Aug- C) C C C C C C C C C C C C C C	5920 5920 5922 5920 5922 5920 5920 5920 5920 5920 5920 5920 5920 5920 5920 5920 5920 5920 5920 5920 5920 5920 5920 5920 5920 5920 5920 5920 5920 5920 5920 5920 5920 5920 5920 5920 5920 5920 5920 5920 5920 5920 5920 5920 5920 5920 5920 5920 5920 5920 5920 5920 5920 5920 5920 5920 5920 5920 5920 5920 5920 5920 5920 5920 5920 5920 5920 5920 5920 5920 5920 5920 5920 5920 5920 5920 5920 5920 5920 5920 5920 5920 5920 5920 5920 5920 5920 5920 5920 5920 5920 5920 5920 5920 5920 5920 5920 5920 5920 5920 5920 5920 5920 5920 5920 5920 5920 5920 5920 5920 5920 5920 5920 5920 5920 5920 5920 5920 5920 5920 5920 5920 5920 5920 5920 5920 5920 5920 5920 5920 5920 5920 5920 5920 5920 5920 5920 5920 5920 5920 5920 5920 5920 5920 5920 5920 5920 5920 5920 5920 5920 5920 5920 5920 5920 5920 5920 5920 5920 5920 5920 5920 5920 5920 5920 5920 5920 5920 5920 5920 5920 5920 5920 5920 5920 5920 5920 5920 5920 5920 5920 5920 5920 5920 5920 5920 5920 5920 5920 5920 5920 5920 5920 5920 5920 5920 5920 5920 5920 5920 5920 5920 5920 5920 5920 5920 5920 5920 5920 5920 5920 5920 5920 5920 5920 5920 5920 5920 5920 5920 5920 5920 5920 5920 5920 5920 5920 5920 5920 5920 5920 5920 5920 5920 5920 5920 5920 5920 5920 5920 5920 5920 5920 5920 5920 5920 5920 5920 5920 5920 5920 5920 5920 5920 5920 5920 5920 5920 5920 5920 5920 5920 5920 5920 5920 5920 5920 5920 5920 5920 5920 5920 5920 5920 5920 5920 5920 5920 5920 5920 5920 5920 5920 5920 5920 5920 5920 5920 5920 5920 5920 5920 5920 5920 5920 5920 5920 5920 5920 5920 5920 5920 5920 5920 5920 5920 5920 5920 5920 5920 5920 5920 5920 5920 5920 5920 5920 5920 5920 5920 5920 5920 5920 5920 5920 5920 5920 5920 5920 5920 5920 5920 5920 5920 5920 5920 5920 5920 5920 5920 5920	1448.056 1786.242 3125.513 3213.112 lartree): 0.1113 (Hartree): 0.1113 (Hartree): -381 tree): -381.527 tree): -381.527 tree): -381.527 tree): -381.527 tree): -381.526 tree): -380.1261 lartree): -380.1261 lartree): -380.1261 lartree): -380.1261 lartree): -382.1 0.079555 1.117681 1.144807 0.807122 -0.522535 -1.432397 -1.129048 0.135368 2.044087 2.1451712 0.834791 -1.257284 131.502 291.881 541.876 761.468 981.950 1088.822 1260.310	5 6 0 7 9 24 60037010 72838 8818 9655 74632 6652 4414641 0.342809 0.218070 -0.658951 0.668951 0.668951 0.668951 0.668951 0.668951 0.668951 0.668951 0.669006 -0.251044 0.959152 0.787568 -1.062837 -1.506073 0.929058 -0.5956467 -0.610196 0 2.2415600 1 2 0 8 6 6 4 5	1478.8844 3066.2634 3141.4267 3920.4763 114.1427 3920.4763 114.192300 148.7968 357.7868 359.5496 849.8795 996.2389 1148.0690 1275.4666
1399.5 1502.5 3082.7 3187.7 Zero-point HOCHCHCH2CI E(CCSD/Aug- E(CCSD/Aug- E(MP2/Aug- E(MP2/Aug- E(MP2/Aug- E(PMP/Aug- E(PMP/Aug- E(UMF/Aug- E(UMF/Aug- C(MP2/Aug- E(UMF/Aug- C(MP2/Aug- C(MP2/Aug- C(MP2/Aug- C(MP2/Aug- C(MP2/Aug- C(MP2/Aug- C(MP2/Aug- C(MP2/Aug- C(MP2/Aug- C(MP2/Aug- C(MP2/Aug- C(MP2/Aug- C(MP2/Aug- C(MP2/Aug- C(MP2/Aug- C(MP2/Aug- C(MP2/Aug- C(MP2/Aug- C(MP2/Aug- C(MP2/Aug- C(MP2/Aug- C(MP2/Aug- C(MP2/Aug- C(MP2/Aug- C(MP2/Aug- C(MP2/Aug- C(MP2/Aug- C(MP2/Aug- C(MP2/Aug- C(MP2/Aug- C(MP2/Aug- C(MP2/Aug- C(MP2/Aug- C(MP2/Aug- C(MP2/Aug- C(MP2/Aug- C(MP2/Aug- C(MP2/Aug- C(MP2/Aug- C(MP2/Aug- C(MP2/Aug- C(MP2/Aug- C(MP2/Aug- C(MP2/Aug- C(MP2/Aug- C(MP2/Aug- C(MP2/Aug- C(MP2/Aug- C(MP2/Aug- C(MP2/Aug- C(MP2/Aug- C(MP2/Aug- C(MP2/Aug- C(MP2/Aug- C(MP2/Aug- C(MP2/Aug- C(MP2/Aug- C(MP2/Aug- C(MP2/Aug- C(MP2/Aug- C(MP2/Aug- C) C(MP2/Aug- C) C(MP2/Aug- C) C(MP2/Aug- C) C(MP2/Aug- C) C) C) C) C) C) C) C) C) C)	5920 7722 7722 7722 7720 7722 760 1186 correction (F 1200.Zpmmc 1200.Zpmmc 14200.Zpmmc 14200.ZpmT2) (Hart CC-pVT2) (Hart CC-pVT2	1448.056 1786.242 3125.513 3213.112 lartree): 0.1113 (Hartree): -381. tree): -381.537 122191 tree): -381.5267 tree): -381.5267 1.117681 1.144807 0.807122 -0.522535 -1.432397 -1.129048 0.1353688 2.004009 2.141817 0.466424 1.451712 0.834791 -1.257284 iz): 3.842720 iguencies (cm-1) 131.502 291.881 541.876 761.4868 981.950 1088.8222 1260.310 1351.220	5 6 0 7 9 24 60037010 72838 8818 9655 74632 6652 74632 6632 4414641 0.342809 0.218070 -0.658951 0.668951 0.668951 0.668951 0.668951 0.668951 0.668851 0.668851 0.649006 -0.236220 -0.251044 0.959152 0.787568 -1.062837 -1.506073 0.929058 -0.595467 -0.619660 0.2.2415600 1 2 0 8 8 6 4 4 5 9	1478.8844 3066.2634 3141.4267 3920.4763 1.6192300 148.7968 357.7868 599.5496 849.8795 996.2389 1148.0690 1275.4686 1373.7689
1399.8 1502.6 3082.7 3187.2 Zero-point HOCHCHCH2CI E(CCSD/Aug- E(CCSD/Aug- E(MP3/Aug- E(MP3/Aug- E(MP3/Aug- E(PUHF/Aug- E(PUHF/Aug- E(PUHF/Aug- E(PUHF/Aug- E(PUHF/Aug- E(PUHF/Aug- E(PUHF/Aug- E(PUHF/Aug- E(PUHF/Aug- E(PUHF/Aug- E(PUHF/Aug- E(PUHF/Aug- E(PUHF/Aug- E(PUHF/Aug- C) C C C C C C C C C C C C C C	5920 7722 7722 7260 1186 correction (f 1200.Zpmmc 	1448.056 1786.242 3125.513 3213.112 lartree): 0.1113 (Hartree): 0.1113 (Hartree): -381 tree): -381.527 tree): -381.527 tree): -381.527 tree): -381.527 tree): -381.526 tree): -380.1261 lartree): -380.1261 lartree): -380.1261 lartree): -380.1261 lartree): -382.1 0.079555 1.117681 1.144807 0.807122 -0.522535 -1.432397 -1.129048 0.135368 2.044087 2.1451712 0.834791 -1.257284 131.502 291.881 541.876 761.468 981.950 1088.822 1260.310	5 6 0 7 9 24 60037010 72838 8818 9655 74632 69599 949271 6632 4414641 0.342809 0.218070 -0.658951 0.068881 0.648906 -0.236220 -0.251044 0.959152 0.787568 -1.082837 -1.506073 0.929058 -0.595467 -0.610196 0 2.2415600 : 1 2 0 8 6 4 5 9 9	1478.8844 3066.2634 3141.4267 3920.4763 114.1427 3920.4763 114.192300 148.7968 357.7868 359.5496 849.8795 996.2389 1148.0690 1275.4666

3090. 3205.	6803	3114.1355 3226.0874 (Hartree): 0.11222		3157.0129 3797.6382
		(martree): 0.11222	.2	
~~~~~~~~~	H200.Zptpc			
	ug-CC-pVTZ) state : 2-A	(Hartree): -382.14	299943	
	coordinates			
C C	1.990719		0.149012	
C	1.485695 0.056334		-0.106531 -0.529354	
c	-0.937822		0.595548	
0	-2.050788		0.099607	
0	-1.651134		-0.305940	
0 H	1.331854 3.017806		0.068728 0.456449	
н	2.133420		0.003447	
H	-0.110610		-0.887896	
H	-0.173160		-1.364114	
H	-0.471153 -1.404024		1.382390 1.026043	
Н	0.398713	-1.317709		
		GHz): 4.3235600		1.4811700
		requencies (cm-1):		106 4526
	7356 3773	102.9580 324.4331		196.4536 366.9969
	0243	568.6202		624.7459
707.	6098	753.2826		813.2521
	6509	992.7960		1003.1022
1032. 1230.		1079.1186 1263.6910		1135.4807 1287.2719
1308.		1339.8173		1375.1774
1399.		1431.3431		1493.5697
1509.	4091	1733.6295		3059.1022
3101.		3136.5884		3168.4579
3216. Zero-point		3242.0571 (Hartree): 0.11277		3721.9528
~~~~~~~~		OCHCHCH2CH2OO.Zp	7520128	
E(CCSD/Aug		(Hartree): -381.5 Martree): -381.5081 0.028163		
E(MP2/Aug-	CC-pVTZ) (Ha	rtree): -381.46065	809	
E(MP3/Aug-	CC-pVTZ) (Ha	rtree): -381.48930	848	
		lartree): -381.4778 lartree): -381.5021		
		lartree): -380.1031		
		rtree): -380.08321		
		(Hartree): -382.11	528532	
	state : 2-A			
Cartesian	-1.313651	(Angs): 0.291233	0.341855	
C	-0.290224		0.597926	
С	0.894511		-0.296765	
C	1.630403		-0.144674	
0	0.687093 -0.130432		-0.292135 0.824619	
Ō	-1.677701		-0.885788	
н	-2.107594		1.065677	
Н	-0.202646		1.612946	
H H	0.601424 1.571932	1.347293 2.041338	-1.342140 -0.041842	
Н	2.372267		-0.929519	
Н	2.096557	-0.203814	0.837668	
Н	-0.889856	-0.408346	-1.366413	
			2.8846500	2.2593700
Vibrationa i623.	constants (			
	l harmonic f	requencies (cm-1):		248.3701
280.	l harmonic f			248.3701 432.6138
452.	l harmonic f 4638 9721 0873	requencies (cm-1): 177.6328 391.9599 500.3075		432.6138 587.6845
452. 663.	1 harmonic f 4638 9721 0873 9523	requencies (cm-1): 177.6328 391.9599 500.3075 737.8072		432.6138 587.6845 875.1450
452. 663. 919.	1 harmonic f 4638 9721 0873 9523 1406	requencies (cm-1): 177.6328 391.9599 500.3075 737.8072 932.5186		432.6138 587.6845 875.1450 979.4588
452. 663. 919. 1017.	1 harmonic f 4638 9721 0873 9523 1406 9830	requencies (cm-1): 177.6328 381.9599 500.3075 737.8072 932.5186 1061.3809		432.6138 587.6845 875.1450 979.4588 1077.5628
452. 663. 919.	1 harmonic f 4638 9721 0873 9523 1406 9830 8220	requencies (cm-1): 177.6328 391.9599 500.3075 737.8072 932.5186		432.6138 587.6845 875.1450 979.4588
452. 663. 919. 1017. 1148. 1268. 1369.	1 harmonic f 4638 9721 0873 9523 1406 9830 8220 3454 6287	requencies (cm-1): 177.6328 391.9599 500.3075 737.8072 932.5166 1061.3809 1210.9937 1318.6422 1434.1885		432.6138 587.6845 875.1450 979.4588 1077.5628 1256.2309 1340.3793 1484.4078
452. 663. 919. 1017. 1148. 1268. 1369. 1497.	l harmonic f 4638 9721 0873 9523 1406 9830 8220 3454 6287 9549	requencies (cm-1): 177.6328 391.9599 500.3075 737.8072 932.5186 1061.3809 1210.9937 1318.6422 1434.1885 1538.4045		$\begin{array}{r} 432.6138\\ 587.6845\\ 875.1450\\ 979.4588\\ 1077.5628\\ 1256.2309\\ 1340.3793\\ 1484.4078\\ 3065.6462\end{array}$
452. 663. 919. 1017. 1148. 1268. 1369. 1497. 3076.	l harmonic f 4638 9721 0873 9523 1406 9830 8220 3454 6287 9549 6998	requencies (cm-1): 177.6328 391.9539 500.3075 737.8072 932.5186 1061.3809 1210.9937 1318.6422 1434.1885 1538.4045 3128.7866		$\begin{array}{c} 432.6138\\ 587.6845\\ 875.1450\\ 979.4588\\ 1077.5628\\ 1256.2309\\ 1340.3793\\ 1484.4078\\ 3065.6462\\ 3140.1905 \end{array}$
452. 663. 919. 1017. 1148. 1268. 1369. 1497. 3076. 3209.	l harmonic f 4638 9721 0873 9523 1406 9830 8220 3454 6287 9549 9549 8698 66988	requencies (cm-1): 177.6328 391.9599 500.3075 737.8072 932.5186 1061.3809 1210.9937 1318.6422 1434.1885 1538.4045		$\begin{array}{r} 432.6138\\ 587.6845\\ 875.1450\\ 979.4588\\ 1077.5628\\ 1256.2309\\ 1340.3793\\ 1484.4078\\ 3065.6462\end{array}$

TS.HOCHCHCH2CH200.cycHOCHCHCH2CH200.Zt E(UM062X/Aug-CC-pVTZ) (Hartree): -382.11419635 Electronic state : 2-A Cartesian coordinates (Angs):

С	-1.287511	0.259883	0.386557
С	-0.294591	1.181154	0.633815
С	0.851787	1.247950	-0.305377
С	1.636262	-0.084230	-0.149982

0	0.753486	-1.169180	-0.328771	
0	-0.090769	-1.241275	0.751995	
0	-1.630822	-0.007392	-0.891770	
Н	-2.019276	0.015380	1.147963	
Н	-0.171789	1.509338	1.655646	
Н	0.518979	1.326247	-1.338814	
Н	1.519237	2.078630	-0.080707	
Н	2.397095	-0.186422	-0.923444	
Н	2.090673	-0.145555	0.840312	
Н	-2.025769	-0.883393	-0.942661	
Rotational	constants (G	Hz): 3.8492700	2.8899600	2.2304200
Vibrationa	l harmonic fr	equencies (cm-1):		
i636.	9546	172.7885		237.3710
258.	3095	345.3806		425.8914
446.	6402	470.7412		581.9767
665.	6133	750.0642		868.5386
930.	9654	944.1562		984.0003
1021.	3281	1065.7209		1080.7316
1155.	5223	1207.5550		1260.3485
1273.	2681	1283.4913		1320.2074
1368.	5899	1434.2763		1481.3443
1490.	0791	1559.9629		3068.6534
3091.	3822	3132.4485		3147.5517
3178.	7540	3223.6184		3862.1701
Zero-point	correction (	Hartree): 0.11115	1	
•				

HOCHCCH3CH2CH2OO.Ecppc

~~~~~~~~	~ ~ ~ ~ ~ ~ ~ ~ ~ ~ ~ ~ ~ ~ ~ ~ ~ ~ ~ ~			
		Hartree): -421.4	45033361	
	c state : 2-A			
	coordinates (
C	-1.103065	-0.871471	0.191141	
C	-0.923169	0.437989	0.049117	
С	0.395924	1.105234 0.242106	0.334463	
С	1.491277	0.242106	0.917800	
0	1.954620	-0.751298	-0.027162	
0		-0.202878	-1.014324	
0		-1.571520		
Н	-0.307885	-1.538884	0.491128	
C	-1.996493	1.381879	-0.412544	
Н	0.784451	1.565845	-0.579038	
Н	0.231319	1.930178	1.035728	
Н	2.356948	0.841506	1.192988	
Н	1.153244	-0.338338	1.774789	
Н	-2.959546	-0.976412	-0.277049	
Н	-2.282302	2.070261	0.386228	
Н		0.887905		
Н		1.989086		
			00 1.1959300	1.0071900
Vibration	al harmonic fr	equencies (cm-1):	
51	.8982	69.81		73.8428
147	.1759	217.67	21	261.0593
300	.7799	325.57	90	340.9710
	.0424	492.82	91	545.1056
613	.4975	792.77	49	844.9085
922	.6439	972.10	16	990.6421
1022	.9268	1055.52	05	1118.1250
1179	.2911	1217.18	55	1231.9348
	.5549	1296.81		1317.5123
1396	.5873	1402.23	11	1423.3292
1438	.1956	1472.34	17	1478.9286
1496	.0521	1505.69	38	1781.0266
3038	.5655	3048.20	13	3068.5338
3098	.9307	3100.19		3124.0822
	.6785	3232.93		3881.6709
Zero-poin	t correction (Hartree): 0.139	650	

HOCHCCH3CH2CH2OO.Ecppt

**

E(UM062X/Aug-CC-pVTZ) (Hartree): -421.45049488 Electronic state : 2-A Cartesian coordinates (Angs):

rtesian	coordinates	(Angs):	
С	-1.104756	-0.841832	0.194140
С	-0.917761	0.462519	0.041328
С	0.404086	1.129509	0.303331
С	1.497118	0.278838	0.908852
Ō	1.943860	-0.756505	0.000620
0	2.585868	-0.256450	-1.009129
Ō	-2.321172	-1.428384	-0.034035
H	-0.313292	-1.514921	0.498488
С	-2.014262	1.373580	-0.423936
Н	0.789235	1.563549	-0.624469
H	0.244566	1.974288	0.981369
Н	2.371537	0.878173	1.155111
H	1.158947	-0.265689	1.789342
H	-2.238138	-2.380469	0.030156
Н	-2.237775	2.126436	0.335668
н	-2.924844	0.823720	-0.643640

Rotational Vibrationa 64. 147. 280.	-1.705234 constants (GH l harmonic fre	1.909941		1.0065700
Rotational Vibrationa 64. 147. 280.	constants (GH			1.0065700
Vibrationa 64. 147. 280.				
64. 147. 280.				
147. 280.		69.7592		100 4010
280.				128.4212
	9245	202.7073	3	220.2890
	1259	304.5266	5	309.7661
459.	1385	476.7862	2	545.6244
	3729	804.5104		838.1869
		972.8820		
894.				987.6513
1020.	9739	1061.4689)	1119.3137
1187.	0261	1200.6626	5	1231.1333
1279.	8442	1304.1932	2	1315.6101
1387.		1398.6469		1409.4114
1438.		1469.9868		1491.9479
1493.	7130	1495.7324	-	1800.1772
3041.	0298	3049.1693		3070.3455
3095.		3097.7090		3153.4042
3168.		3202.3506		3921.7865
Zero-point	correction (H	Hartree): 0.13949	13	
носнсснзсн	2CH2OO.Ecptc			
~ ~ ~ ~ ~ ~ ~ ~ ~ ~ ~	~~~~~~~~~			
E(UM062X/A	ug-CC-nVTZ) (H	Hartree): -421.44	964409	
	state : 2-A	lar 0100/. 421.44	001100	
Cartesian	coordinates (A			
С	0.958460	0.920769	0.176224	
C	1.056457	-0.394701	0.011636	
c				
	-0.134754	-1.309029	0.129860	
C	-1.439234	-0.683554	0.559397	
0	-1.928124	0.141653	-0.523660	
Ö	-3.012965		-0.188622	
		0.101960		
0	1.964580	1.833701	0.114548	
Н	0.017272	1.414141	0.372494	
С	2.341567	-1.103477	-0.306493	
Н	-0.295534	-1.825626	-0.822258	
Н	0.096126	-2.096372 -1.437712 -0.046262	0.854757	
Н	-2.201540	-1.437712	0.748404	
н	-1.336795	-0 046262	1.437080	
		0.040202		
н	2.803597	1.393954	-0.044874	
Н	2.649076	-1.746589	0.521495	
Н	3.173599	-0.436166	-0.529254	
н	2 211200	-1.746085	-1.179711	
			1.1.0/11	0.0445700
		Iz): 3.3065000		0.9115700
Vibrationa	l harmonic fre	equencies (cm-1):		
39.	4128	52.5256	5	72.1304
128.	7292	228.7058	3	257.5636
	8939	323.7623		338.1896
	0621	493.4623		563.6174
607.	2767	795.5039)	831.6187
933.	5204	977.2514	L .	1009.9132
1030.		1074.5935		1109.3652
1180.	0895	1216.7749	,	1236.2106
1283.	9118	1295.7526	5	1302.1399
1391.	7808	1407.0620)	1424.9217
1441.		1471.4976		1479.7302
1505.		1508.0329		1781.5179
3035.	6387	3047.6372		3061.6866
3090.	1179	3098.7149)	3125.4747
3142.		3234.4097		3881.7042
		Hartree): 0.13941		
Toro boruc	551166610H (I			
uncucausau	204200 5++			
	2CH2OO.Ecptt			
			000505	
		Hartree): -421.45	0008565	
≞⊥ectronic	state : 2-A			
	coordinates (A	ings):		
Cartesian	0.949245	0.896312	0.173511	
Cartesian C		-0.416643	0.012924	
С		0. 1100IO	0.012021	
C C	1.049244		0 110100	
C C C	-0.135912	-1.337351	0.118120	
C C		-1.337351 -0.719812	0.118120 0.542801	
C C C	-0.135912 -1.445615	-1.337351	0.542801	
с с с о	-0.135912 -1.445615 -1.925296	-1.337351 -0.719812 0.123323	0.542801 -0.531726	
С С С О О	-0.135912 -1.445615 -1.925296 -2.955198	-1.337351 -0.719812 0.123323 0.820810	0.542801 -0.531726 -0.165589	
с с с о о	-0.135912 -1.445615 -1.925296 -2.955198 2.041054	-1.337351 -0.719812 0.123323 0.820810 1.717938	0.542801 -0.531726 -0.165589 0.093176	
С С С О О	-0.135912 -1.445615 -1.925296 -2.955198	-1.337351 -0.719812 0.123323 0.820810	0.542801 -0.531726 -0.165589	
с с с о о	-0.135912 -1.445615 -1.925296 -2.955198 2.041054 0.007111	-1.337351 -0.719812 0.123323 0.820810 1.717938 1.392579	0.542801 -0.531726 -0.165589 0.093176	
С С О О Н С	-0.135912 -1.445615 -1.925296 -2.955198 2.041054 0.007111 2.355536	-1.337351 -0.719812 0.123323 0.820810 1.717938 1.392579 -1.083852	0.542801 -0.531726 -0.165589 0.093176 0.368978 -0.297378	
С С С О И С Н	-0.135912 -1.445615 -1.925296 -2.955198 2.041054 0.007111 2.355536 -0.284575	-1.337351 -0.719812 0.123323 0.820810 1.717938 1.392579 -1.083852 -1.849886	0.542801 -0.531726 -0.165589 0.093176 0.368978 -0.297378 -0.838045	
С С С С С С С С С С С С С С С С С С С	-0.135912 -1.445615 -1.925296 -2.955198 2.041054 0.007111 2.355536 -0.284575 0.095114	-1.337351 -0.719812 0.123323 0.820810 1.717938 1.392579 -1.083852 -1.849886 -2.126970	0.542801 -0.531726 -0.165589 0.093176 0.368978 -0.297378 -0.838045 0.840052	
С С С О И С Н	-0.135912 -1.445615 -1.925296 -2.955198 2.041054 0.007111 2.355536 -0.284575	-1.337351 -0.719812 0.123323 0.820810 1.717938 1.392579 -1.083852 -1.849886	0.542801 -0.531726 -0.165589 0.093176 0.368978 -0.297378 -0.838045	
С С С С С С О О Н С Н Н Н Н Н	-0.135912 -1.445615 -1.925296 -2.955198 2.041054 0.007111 2.355536 -0.284575 0.095114 -2.210711	-1.337351 -0.719812 0.123323 0.820810 1.717938 1.392579 -1.083852 -1.849886 -2.126970 -1.475964	0.542801 -0.531726 -0.165589 0.093176 0.368978 -0.297378 -0.838045 0.840052 0.713060	
С С С С С С О О Н С Н Н Н Н Н Н Н	-0.135912 -1.445615 -1.925296 -2.955198 2.041054 0.007111 2.355536 -0.284575 0.095114 -2.210711 -1.351997	-1.337351 -0.719812 0.123323 0.820810 1.717938 1.392579 -1.083852 -1.849886 -2.126970 -1.475964 -0.094804	0.542801 -0.531726 -0.165589 0.093176 0.368978 -0.297378 -0.838045 0.840052 0.713060 1.430111	
С С С С О О Н С Н Н Н Н Н Н	-0.135912 -1.445615 -1.925296 -2.955198 2.041054 0.007111 2.355536 -0.284575 0.095114 -2.210711 -1.351997 1.762803	-1.337351 -0.719812 0.123323 0.820810 1.717938 1.392579 -1.083852 -1.849886 -2.126970 -1.475964 -0.094804 2.632521	$\begin{array}{c} 0.542801\\ -0.531726\\ -0.165589\\ 0.093176\\ 0.368978\\ -0.297378\\ -0.83045\\ 0.840052\\ 0.713060\\ 1.430111\\ 0.154340 \end{array}$	
С С С С С С О О Н С Н Н Н Н Н Н Н	-0.135912 -1.445615 -1.925296 -2.955198 2.041054 0.007111 2.355536 -0.284575 0.095114 -2.210711 -1.351997	-1.337351 -0.719812 0.123323 0.820810 1.717938 1.392579 -1.083852 -1.849886 -2.126970 -1.475964 -0.094804	0.542801 -0.531726 -0.165589 0.093176 0.368978 -0.297378 -0.838045 0.840052 0.713060 1.430111	
С С С С О О Н С Н Н Н Н Н Н	-0.135912 -1.445615 -1.925296 -2.955198 2.041054 0.007111 2.355536 -0.284575 0.095114 -2.210711 -1.351997 1.762803	-1.337351 -0.719812 0.123323 0.820810 1.717938 1.392579 -1.083852 -1.849886 -2.126970 -1.475964 -0.094804 2.632521	$\begin{array}{c} 0.542801\\ -0.531726\\ -0.165589\\ 0.093176\\ 0.368978\\ -0.297378\\ -0.83045\\ 0.840052\\ 0.713060\\ 1.430111\\ 0.154340 \end{array}$	
С С С С О О О И С И И И И И И И И И И И	-0.135912 -1.445615 -1.925296 -2.955198 2.041054 0.007111 2.355536 -0.284575 0.095114 -2.210711 -1.351997 1.762803 2.621025 3.160225	-1.337351 -0.719812 0.123323 0.820810 1.717938 1.392579 -1.083852 -1.849886 -2.126970 -1.475964 -0.094804 2.632521 -1.794855 -0.360887	0.542801 -0.531726 -0.165589 0.093176 0.368978 -0.297378 -0.838045 0.840052 0.713060 1.430111 0.154340 0.488654 -0.395257	
ССССООНСНННННН	$\begin{array}{c} -0.135912\\ -1.445615\\ -1.925296\\ -2.955198\\ 2.041054\\ 0.007111\\ 2.85536\\ -0.284575\\ 0.095114\\ -2.210711\\ -1.351997\\ 1.762803\\ 2.621025\\ 3.160225\\ 2.281535\end{array}$	-1.337351 -0.719812 0.123323 0.820810 1.717938 1.392579 -1.083852 -1.849886 -2.126970 -1.475964 -0.094804 2.632521 -1.794855 -0.360887 -1.650231	$\begin{array}{c} 0.542801\\ -0.531726\\ -0.165589\\ 0.093176\\ 0.368978\\ -0.297378\\ -0.383045\\ 0.840052\\ 0.713060\\ 1.430111\\ 0.154340\\ 0.488654\\ -0.395257\\ -1.228646 \end{array}$	0.0101120
C C C C O H C H H H H H H H H Rotational	-0.135912 -1.445615 -1.925296 -2.955198 2.041054 0.007111 2.355536 -0.284575 0.095114 -2.210711 -1.351997 1.762803 2.621025 3.160225 2.281535 constants (GR	-1.337351 -0.719812 0.123323 0.820810 1.717938 1.392579 -1.083852 -1.849886 -2.126970 -1.475964 -0.094804 2.632521 -1.794855 -0.360887 -1.650231 iz): 3.3040500	0.542801 -0.531726 -0.165589 0.093176 0.368978 -0.297378 -0.338045 0.713060 1.430111 0.154340 0.488654 -0.395257 -1.228646 1.1760800	0.9184100
C C C C C O O H H C H H H H H H H H H H	-0.135912 -1.445615 -1.925296 -2.955198 2.041054 0.007111 2.355336 -0.284575 0.095114 -2.210711 -1.351997 1.762803 2.621025 3.160225 2.281535 constants (GH harmonic free	-1.337351 -0.719812 0.123323 0.820810 1.717938 1.392579 -1.083852 -1.849886 -2.126970 -1.475964 -0.094804 2.632521 -1.794855 -0.360887 -1.650231 iz): 3.3040500 guencies (cm-1):	0.542801 -0.531726 -0.165589 0.093176 0.368978 -0.297378 -0.838045 0.840052 0.713060 1.430111 0.154340 0.488654 -0.395257 -1.228646 0.1.1760800	
C C C C C O O H H C H H H H H H H H H H	-0.135912 -1.445615 -1.925296 -2.955198 2.041054 0.007111 2.355536 -0.284575 0.095114 -2.210711 -1.351997 1.762803 2.621025 3.160225 2.281535 constants (GR	-1.337351 -0.719812 0.123323 0.820810 1.717938 1.392579 -1.083852 -1.849886 -2.126970 -1.475964 -0.094804 2.632521 -1.794855 -0.360887 -1.650231 iz): 3.3040500	0.542801 -0.531726 -0.165589 0.093176 0.368978 -0.297378 -0.838045 0.840052 0.713060 1.430111 0.154340 0.488654 -0.395257 -1.228646 0.1.1760800	0.9184100 128.1937
C C C C O O H H H H H H H H H Yibrational 39.	-0.135912 -1.445615 -1.925296 -2.955198 2.041054 0.007111 2.355536 -0.284575 0.095114 -2.210711 -1.351997 1.762803 2.621025 3.160225 2.281535 constants (GH 1 harmonic free 1216	-1.337351 -0.719812 0.123323 0.820810 1.717938 1.392579 -1.033852 -1.849886 -2.126970 -1.475964 -0.094804 2.632521 -1.794855 -0.360887 -1.650231 iz): 3.3040500 squencies (cm-1): 64.6219	0.542801 -0.531726 -0.165589 0.093176 0.368978 -0.297378 -0.38405 0.840052 0.713060 1.430111 0.154340 0.488654 -0.395257 -1.228646 1.1760800	128.1937
C C C C O O H H H H H H H H H H H Uibrational Yibrational 39. 3134.	-0.135912 -1.445615 -1.925296 -2.955198 2.041054 0.007111 2.355536 -0.284575 0.095114 -2.210711 -1.351997 1.762803 2.621025 3.160225 2.281535 constants (GH 1 harmonic free 1216 5810	-1.337351 -0.719812 0.123323 0.820810 1.717938 1.392579 -1.083852 -1.849886 -2.126970 -1.475964 -0.094804 2.632521 -1.794855 -0.360887 -1.650231 iz): 3.3040500 squencies (cm-1): 64.6219 219.8758	0.542801 -0.531726 -0.165589 0.093176 0.368978 -0.297378 -0.338045 0.840052 0.713060 1.430111 0.154340 0.488654 -0.395257 -1.228646 1.1760800	128.1937 237.7368
C C C C C O O O H H H H H H H H H H H H	-0.135912 -1.445615 -1.925296 -2.955198 2.041054 0.007111 2.355536 -0.284575 0.095114 -2.210711 -1.351997 1.762803 2.621025 3.160225 2.281535 constants (GR 1 harmonic free 1216 5810 3857	-1.337351 -0.719812 0.123323 0.820810 1.717938 1.392579 -1.083852 -1.849886 -2.126970 -1.475964 -0.094804 2.632521 -1.794855 -0.360887 -1.650231 12): 3.3040500 equencies (cm-1): 64.6219 219.8758 299.8364	0.542801 -0.531726 -0.165589 0.093176 0.368978 -0.297378 -0.838045 0.840052 0.713060 1.430111 0.154340 0.488654 -0.395257 -1.228646 1.1760800	128.1937 237.7368 306.6485
C C C C O O H H H H H H H H H H H H H 39. 3134.	-0.135912 -1.445615 -1.925296 -2.955198 2.041054 0.007111 2.355536 -0.284575 0.095114 -2.210711 -1.351997 1.762803 2.621025 3.160225 2.281535 constants (GR 1 harmonic free 1216 5810 3857	-1.337351 -0.719812 0.123323 0.820810 1.717938 1.392579 -1.083852 -1.849886 -2.126970 -1.475964 -0.094804 2.632521 -1.794855 -0.360887 -1.650231 iz): 3.3040500 squencies (cm-1): 64.6219 219.8758	0.542801 -0.531726 -0.165589 0.093176 0.368978 -0.297378 -0.838045 0.840052 0.713060 1.430111 0.154340 0.488654 -0.395257 -1.228646 1.1760800	128.1937 237.7368
C C C C C O O O H H H H H H H H H H H H	-0.135912 -1.445615 -1.925296 -2.955198 2.041054 0.007111 2.355536 -0.284575 0.095114 -2.210711 -1.351997 1.762803 2.621025 3.160225 2.281535 c.constants (GF 1 harmonic free 1216 5810 3857 6929	-1.337351 -0.719812 0.123323 0.820810 1.717938 1.392579 -1.083852 -1.849886 -2.126970 -1.475964 -0.094804 2.632521 -1.794855 -0.360887 -1.650231 12): 3.3040500 equencies (cm-1): 64.6219 219.8758 299.8364	0.542801 -0.531726 -0.165589 0.093176 0.368978 -0.297378 -0.838045 0.840052 0.713060 1.430111 0.154340 0.488654 -0.395257 -1.228646 1.1760800	128.1937 237.7368 306.6485
C C C C C C C C C C C C C C C C C C C	-0.135912 -1.445615 -1.925296 -2.955198 2.041054 0.007111 2.355536 -0.284575 0.095114 -2.210711 -1.351997 1.762803 2.621025 3.160225 2.281535 constants (GH harmonic free 1216 5810 3857 6929 0092	-1.337351 -0.719812 0.123323 0.820810 1.71738 1.392579 -1.083852 -1.849886 -2.126970 -1.475964 -0.094804 2.632521 -1.794855 -0.360887 -1.650231 iz): 3.3040500 equencies (cm-1): 64.6219 219.8758 299.8364 461.5607 806.0451	0.542801 -0.531726 -0.165589 0.093176 0.368978 -0.297378 -0.383045 0.840052 0.713060 1.430111 0.154340 0.488654 -0.395257 -1.228646 1.1760800	128.1937 237.7368 306.6485 564.4930 825.4997
C C C C C C C C H H H H H H H H H H H H	-0.135912 -1.445615 -1.925296 -2.955198 2.041054 0.007111 2.355536 -0.284575 0.095114 -2.210711 -1.351997 1.762803 2.621025 3.160225 2.281535 constants (GH 1 harmonic free 1216 5810 3857 6929 0092 5628	-1.337351 -0.719812 0.123323 0.820810 1.717938 1.392579 -1.083852 -1.849886 -2.126970 -1.475964 -0.094804 2.632521 -1.794855 -0.360887 -1.650231 1z2: 3.3040500 equencies (cm-1): 64.6213 219.8758 299.8364 461.5607 806.0451 978.5088	0.542801 -0.531726 -0.165589 0.093176 0.368978 -0.297378 -0.838045 0.840052 0.713060 1.430111 0.154340 0.48654 -0.395257 -1.228646 1.1760800	128.1937 237.7368 306.6485 564.4930 825.4997 1008.2744
C C C C C C C C C C C C C C C C C C C	-0.135912 -1.445615 -1.925296 -2.955198 2.041054 0.007111 2.355536 -0.284575 0.095114 -2.210711 -1.351997 1.762803 2.621025 3.160225 2.281535 constants (GH 1 harmonic free 1216 5810 3857 6929 0092 5628 0588	-1.337351 -0.719812 0.123323 0.820810 1.717938 1.392579 -1.033852 -1.849886 -2.126970 -1.475964 -0.094804 2.632521 -1.794855 -0.360887 -1.650231 iz): 3.3040500 squencies (cm-1): 64.6219 219.8758 229.8364 461.5607 806.0451 978.5685 1075.5645	0.542801 -0.531726 -0.165589 0.093176 0.368978 -0.297378 -0.838045 0.713060 1.430111 0.154340 0.488654 -0.395257 -1.228646 1.1760800	128.1937 237.7368 306.6485 564.4930 825.4997 1008.2744 1111.3507
C C C C C C C C H H H H H H H H H H H H	-0.135912 -1.445615 -1.925296 -2.955198 2.041054 0.007111 2.355536 -0.284575 0.095114 -2.210711 -1.351997 1.762803 2.621025 3.160225 2.281535 constants (GH 1 harmonic free 1216 5810 3857 6929 0092 5628 0588	-1.337351 -0.719812 0.123323 0.820810 1.717938 1.392579 -1.083852 -1.849886 -2.126970 -1.475964 -0.094804 2.632521 -1.794855 -0.360887 -1.650231 1z2: 3.3040500 equencies (cm-1): 64.6213 219.8758 299.8364 461.5607 806.0451 978.5088	0.542801 -0.531726 -0.165589 0.093176 0.368978 -0.297378 -0.838045 0.713060 1.430111 0.154340 0.488654 -0.395257 -1.228646 1.1760800	128.1937 237.7368 306.6485 564.4930 825.4997 1008.2744

1286.3389	1298,9974	1305.7658
1387.2775	1395.9645	1413.2556
1443.2880	1469.1613	1493.2110
1494.0080	1506.8397	1800.8022
3038.4796	3048.6987	3064.8658
3089.6645	3094.9998	3142.0858
3168.8376	3203.8529	3920.8200
Zero-point correction	(Hartree): 0.139353	

HOCHCCH3CH2CH2OO.Ectpc

E(UM062X/Aug-CC-pVTZ) (Hartree): -421.45041178 Electronic state : 2-A Cartesian coordinates (Angs):

Cartesian	coordinates	(Angs):		
С	1.572068	-0.848306	-0.035840	
С	1.048365	0.370431	0.058022	
С	-0.430853	0.592940 -0.662205	0.216823	
С	-1.275230	-0.662205	0.231476	
0	-2.664912	-0.314663	0.411511	
0	-3.163533	0.215424	-0.662995	
0	2.883973	-1.174345	-0.191749	
Н		-1.174345 -1.745366	0.005025	
С	1.858942	1.633757	0.008171	
Н	-0.617029	1.146169	1.142711	
Н	-0.792868	1.228042 -1.223420	-0.596810	
Н	-1.198296	-1.223420	-0.698772	
Н	-1.047709	-1.305710	1.079830	
Н	3.418857	-0.378750	-0.252772	
Н	2.936081	1.471320 2.253607	-0.013281	
Н	1.647700	2.253607	0.881680	
Н	1.599093	2.223085	-0.873668	
Rotationa	l constants	(GHz): 4.43487	0.9033900	0.7892900
Vibration	al harmonic :	frequencies (cm-1)):	
53	.6282	69.92	08	88.4423
135	.7319	170.32	19	257.5520
290	.1776	336.95	74	353.7257
404	.0617	491.87	00	547.3106
647	.4542	792.22	81	844.8403
918	.2831	977.56	71	1004.5079
1035	.6693	1091.32	77	1117.8562
1178	.3510	1218.53	45	1240.8101
1279	.3550	1293.04	55	1329.7371
1349	.0943	1410.28	39	1426.3496
1442	.5403	1479.11	71	1490.3443
1503	.1670	1506.43	81	1778.2516
3040	.4836	3052.28	54	3075.5687
3093	.2477	3105.07	26	3127.5160
3154	.5866	3227.00	72	3881.4336
Zero-poin	t correction	(Hartree): 0.139	679	
HOCHCCH3C	H2CH2OO.Ectp	t		
	~ ~ ~ ~ ~ ~ ~ ~ ~ ~ ~ ~ ~ ~ ~ ~ ~ ~ ~			
		(Hartree): -421.4	45000645	
	c state : 2-			
Cartesian	coordinates	(Angs):		
С	1 577852	-0.819250	-0 040591	

-0.819250 0.390526 -0.040591 C C 1.577852 1.039649 0.048849 -0.439288 -1.275694 -2.668115 0.202344 0.243520 0.420538 0.606583 С -0.652926 C O -0.665932 O H C H H H H -3.177044 0.179949 2.928480 -1.001619 -0.009288 0.003073 1.116948 0.988561 -1.727576 1.873460 -0.626141 1.636055 1.177823 -0.803352 -0.623312 -0.676395 1.103607 1,224427 -1.197913 -1.040261 -1.231149 Н 3.126312 2.928756 -1.936141 -0.247113 Н 1.407436 -0.114273Н 1.742175 2.216290 0.919033 n 1.142115 2.272930 H 1.559429 2.272992 Rotational constants (GHz): 4.5430900 Vibrational harmonic frequencies (cm-1): 66.1054 133.7300 168.4497 -0.826568 0.8957900 0.7869900 118.2333 211.6414 270.5425 401.4638 300.3762 463.2389 340.0182 548.0668 655.0680 882.6100 787.2887 976.6554 856.5622 1004.0975 1038.8936 1183.3872 1090.5760 1200.1907 1119.9076 1240.4372 1284.8237 1344.8630 1297.3005 1391.9456 1328.9850 1417.1383 1441.1149 1495.3588 1486.2883 1502.2354 1493.8206 1796.0394 3042.9124 3090.6331 3052.9699 3100.8132 3078.1945 3151.6730

3170.4785 3193.7375 Zero-point correction (Hartree): 0.139478

3923.0461

HOCHCCH3CH2CH2OO.Ecttc

E(UM062X/Aug-CC-pVTZ)	(Hartree):	-421.44977810
Electronic state : 2-A	L	

	state : 2-A			
	coordinates			
C	1.488099	-0.916064	-0.005446	
C	1.157250 -0.277382 -1.301472	0.372000	-0.004153	
C C	-0.277382	0.825472 -0.284018	-0.006417 0.000130	
0	-2.599710	0.348790	0.000616	
0	-3.555657		0.004487	
0	2.740169		0.002084	
Н	0.750225		-0.013362	
c		1.492604	0.004339	
Н	2.156681 -0.453841	1,465276	0.863764	
Н	-0.454740		-0.882589	
Н	-1.248142		-0.888009	
Н	-1.243594	-0.906166	0.892763	
Н	3.398381		0.022418	
H	3.194147		-0.051675	
Н	2.053967	2.092384 2.160124	0.911142	
Н				
		(GHz): 4.519600		0.7311900
		frequencies (cm-1)		
	9873	66.479		104.0525
118.0		126.474		258.2234
277.		336.085		345.7019
356.		491.523		552.7374
628.		781.472		838.9029
916.		1004.702		1027.4762
1032.3		1102.647		1113.7519
1180.3		1219.222		1231.7335
1285. 1346.		1297.237		1310.4639
1346.4		1411.778 1479.547		1429.2141 1495.7512
1506.2		1512.963		1778.6707
3041.0		3052.203		3069.5630
3084.		3103.978		3128,5020
3142.0		3227.475		3881.6338
		(Hartree): 0.1393		
Electronic	ug-CC-pVIZ) state : 2-A	(Hartree): -421.44	4960190	
Cartesian				
	coordinates	(Angs):		
С	coordinates 1.497402	(Angs): -0.887783	0.000047	
C C	coordinates 1.497402 1.149149	(Angs): -0.887783 0.392873	-0.000195	
C C C	coordinates 1.497402 1.149149 -0.286555	(Angs): -0.887783 0.392873 0.836909	-0.000195 -0.000243	
C C C	coordinates 1.497402 1.149149 -0.286555 -1.302947	(Angs): -0.887783 0.392873 0.836909 -0.279254	-0.000195 -0.000243 0.000509	
С С С О	coordinates 1.497402 1.149149 -0.286555 -1.302947 -2.608087	(Angs): -0.887783 0.392873 0.836909 -0.279254 0.338922	-0.000195 -0.000243 0.000509 0.000809	
с с с о	coordinates 1.497402 1.149149 -0.286555 -1.302947 -2.608087 -3.554154	(Angs): -0.887783 0.392873 0.836909 -0.279254 0.338922 -0.547667	-0.000195 -0.000243 0.000509 0.000809 -0.000566	
С С С О О	coordinates 1.497402 1.149149 -0.286555 -1.302947 -2.608087 -3.554154 2.808980	(Angs): -0.887783 0.392873 0.836909 -0.279254 0.338922 -0.547667 -1.279956	-0.000195 -0.000243 0.000509 0.000809 -0.000566 0.000127	
С С С О И	coordinates 1.497402 1.149149 -0.286555 -1.302947 -2.608087 -3.554154 2.808980 0.772529	(Angs): -0.887783 0.392873 0.836909 -0.279254 0.338922 -0.547667 -1.279956 -1.692773	-0.000195 -0.000243 0.000509 0.000809 -0.000566 0.000127 0.000239	
С С С О Н С	coordinates 1.497402 1.149149 -0.286555 -1.302947 -2.608087 -3.554154 2.808980 0.772529 2.167038	(Angs): -0.887783 0.392873 0.836909 -0.279254 0.338922 -0.547667 -1.279956 -1.692773 1.493856	-0.000195 -0.000243 0.000509 0.000809 -0.000566 0.000127 0.000239 -0.000239	
С С С О И	coordinates 1.497402 1.149149 -0.286555 -1.302947 -2.608087 -3.554154 2.808980 0.772529 2.167038 -0.464979 -0.465223	(Angs): -0.887783 0.392873 0.836909 -0.279254 0.338922 -0.547667 -1.279956 -1.692773 1.493856 1.472336 1.471424	-0.000195 -0.000243 0.000509 0.000809 -0.000566 0.000127 0.000239 -0.000459 0.872425	
С С С С С О О Н С Н	coordinates 1.497402 1.149149 -0.286555 -1.302947 -2.608087 -3.554154 2.808980 0.772529 2.167038 -0.464979 -0.465223	(Angs): -0.887783 0.392873 0.836909 -0.279254 0.338922 -0.547667 -1.279956 -1.692773 1.493856 1.472336 1.471424	-0.000195 -0.000243 0.000509 0.000809 -0.000566 0.000127 0.000239 -0.000239	
С С С О Н С Н Н	coordinates 1.497402 1.149140 -0.286555 -1.302947 -2.608087 -3.554154 2.808980 0.772529 2.167038 -0.464979	(Angs): -0.887783 0.392873 0.836909 -0.279254 0.338922 -0.547667 -1.279956 -1.692773 1.493856 1.472336 1.471424 -0.904675	-0.000195 -0.000243 0.000509 0.000809 -0.000566 0.000127 0.000239 -0.000459 0.872425 -0.873521	
С С С О И Н С Н Н Н Н	coordinates 1.497402 1.149149 -0.286555 -1.302947 -2.608087 -3.554154 2.808980 0.772529 2.167038 -0.464979 -0.465223 -1.242267	(Angs): -0.887783 0.392873 0.836909 -0.279254 0.338922 -0.547667 -1.279956 -1.692773 1.493856 1.472336 1.471424 -0.904675 -0.903978	-0.000195 -0.000243 0.000509 0.000809 -0.000566 0.000127 0.000239 -0.000459 0.872425 -0.873521 -0.889847	
С С С О И С И Н Н Н Н Н	coordinates 1.497402 1.149149 -0.286555 -1.302947 -2.608087 -3.554154 2.808980 0.772529 2.167038 -0.464979 -0.465223 -1.242267 -1.241502	(Angs): -0.887783 0.392873 0.836909 -0.279254 0.338922 -0.547667 -1.279956 -1.692773 1.493856 1.472336 1.472336 1.471424 -0.904675 -0.903978 -2.236095	-0.000195 -0.000243 0.000509 0.000809 -0.000566 0.000127 0.000239 -0.000459 0.872425 -0.873521 -0.873521 -0.8891323	
С С С С С С О И Н Н Н Н Н Н Н	coordinates 1.497402 1.149149 -0.286555 -1.302947 -2.608087 -3.554154 2.808980 0.772529 2.167038 -0.464979 -0.465223 -1.242267 -1.241502 2.863827 3.180058 2.039886	(Angs): -0.887783 0.392873 0.836909 -0.279254 0.338922 -0.547667 -1.279956 -1.692773 1.493856 1.472336 1.471424 -0.904675 -0.903978 -2.236095 1.102198 2.130695	-0.000195 -0.000243 0.000509 0.000509 -0.000566 0.000127 0.000239 -0.000459 0.873521 -0.873521 -0.889847 0.891323 0.000007 -0.000860 0.877666	
С ССС О О И С И И И И И И И И И И И И И	coordinates 1.497402 1.149149 -0.286555 -1.302947 -2.608087 -3.554154 2.808980 0.772529 2.167038 -0.464979 -0.465223 -1.242267 -1.241502 2.863827 3.180058 2.039886 2.039237	(Angs): -0.887783 0.392873 0.836909 -0.279254 0.338922 -0.547667 -1.692773 1.493856 1.472336 1.471424 -0.904675 -0.903978 -2.236095 1.102198 2.130695 2.130695	-0.000195 -0.000243 0.000509 -0.000566 0.000127 0.000239 -0.000459 -0.873521 -0.873521 -0.889847 0.891323 0.000007 -0.000860 0.877666 -0.878364	
C C C C O H H H H H H H H H H H H H H H	coordinates 1.497402 1.149149 -0.286555 -1.302947 -2.608087 -3.554154 2.808980 0.772529 2.167038 -0.464979 -0.465223 -1.24267 -1.241502 2.863827 3.180058 2.039886 2.039237 constants ((Angs): -0.887783 0.392873 0.836909 -0.279254 0.338922 -0.547667 -1.279956 -1.692773 1.493856 1.472336 1.472336 1.471424 -0.904675 -0.903978 -2.236095 1.102198 2.130695 2.13065 (GHz): 4.629750	-0.000195 -0.000243 0.000509 0.000809 -0.000566 0.000127 0.000239 -0.000459 0.872425 -0.873521 -0.889847 0.881323 0.000007 -0.000860 0.877666 -0.878364 0.0.8525500	0.7297200
C C C C C U U U U U U U U U U U U U U U	<pre>coordinates 1.497402 1.149149 -0.286555 -1.302947 -2.608087 -3.554154 2.808980 0.772529 2.167038 -0.464979 -0.464979 -0.464223 -1.241502 2.863827 -1.241502 2.863827 3.180058 2.039836 2.039237 constants (l harmonic f </pre>	(Angs): -0.887783 0.392873 0.836909 -0.279254 0.338922 -0.547667 -1.279956 -1.692773 1.493856 1.472336 1.471424 -0.904675 -0.903978 -2.236095 1.102198 2.130865 (GH2): 4.629750 trequencies (cm-1)	-0.000195 -0.000243 0.000509 0.000809 -0.000566 0.000127 0.000239 -0.000459 0.872425 -0.873521 -0.889847 0.891323 0.000007 -0.000860 0.877666 -0.878364 0.0.8525500 :	
C C C C C O O H H H H H H H H H H H H H	coordinates 1.497402 1.149149 -0.286555 -1.302947 -2.608087 -3.554154 2.808980 0.772529 2.167038 -0.464979 -0.465223 -1.241502 2.863827 3.180058 2.039886 2.039886 2.039886 1.40985 1.180058 1.180555 1.180555 1.18055	(Angs): -0.887783 0.392873 0.836909 -0.279254 0.338922 -0.547667 -1.279956 -1.692773 1.493856 1.471424 -0.904675 -0.903978 -2.236095 1.102198 2.130695 2.130865 (GHz): 4.6297500 :requencies (cm-1) 98.7033	-0.000195 -0.000243 0.000509 0.000509 -0.000566 0.000127 0.000239 -0.000459 0.873521 -0.883847 0.889847 0.889847 0.891323 0.000007 -0.000860 0.877666 -0.878364 0 0.8525500 5	106.0269
C C C C C O O H H H H H H H H H H H H H	coordinates 1.497402 1.149149 -0.286555 -1.302947 -2.608087 -3.554154 2.808980 0.772529 2.167038 -0.464979 -0.465223 -1.242507 -1.241502 2.863827 3.180058 2.039287 constants (1 harmonic f 1190 7515	(Angs): -0.887783 0.392873 0.836909 -0.279254 0.338922 -0.547667 -1.279956 -1.692773 1.493856 1.472336 1.472336 1.471424 -0.904675 -0.903978 -2.236095 1.102198 2.130865 2.130865 (GHz): 4.6297500 requencies (cm-1) 98.7033 124.904	-0.000195 -0.000243 0.000509 0.000809 -0.000566 0.000127 0.000239 -0.000459 0.872425 -0.873521 -0.889847 0.891323 0.000007 -0.000860 0.877666 -0.8778364 0.0.8525500 55	106.0269 216.6812
C C C C C C C C H H H H H H H H H H H H	<pre>coordinates 1.497402 1.149149 -0.286555 -1.302947 -2.608087 -3.554154 2.808980 0.772529 2.167038 -0.464979 -0.464979 -0.464979 -1.241502 2.863827 3.180058 2.039886 2.039886 2.039887 constants (1 harmonic f 1190 T615 09003</pre>	(Angs): -0.887783 0.392873 0.836909 -0.279254 0.338922 -0.547667 -1.279956 -1.692773 1.493856 1.472336 1.472336 1.471424 -0.904675 -0.903978 -2.236095 1.102198 2.130895 2.130865 (GH2): 4.6297500 requencies (cm-1) 98.703 124.904 301.9855	-0.000195 -0.000243 0.000509 0.000809 -0.000566 0.000127 0.000239 -0.000459 0.872425 -0.873521 -0.889847 0.891323 0.000007 -0.000860 0.877666 -0.878364 0.0.8525500 : 5 6	106.0269 216.6812 333.7557
C C C C C C C C H H H H H H H H H H H H	coordinates 1.497402 1.149149 -0.286555 -1.302947 -2.608087 -3.554154 2.808980 0.772529 2.167038 -0.464979 -0.465223 -1.241502 2.863827 -1.241502 2.863827 3.180058 2.039286 2.039287 constants (1 harmonic f 1190 7515 0903 6867	(Angs): -0.887783 0.392873 0.836909 -0.279254 0.338922 -0.547667 -1.279956 -1.692773 1.493856 1.471424 -0.904675 -0.903978 -2.236095 1.102198 2.130865 (GHz): 4.6297500 irequencies (cm-1) 98.7033 124.904 301.865 461.9467	-0.000195 -0.000243 0.000509 0.000809 -0.000566 0.000127 0.000239 -0.000459 0.873521 -0.883847 0.883847 0.883847 0.800007 -0.000860 0.877666 -0.878364 0 0.8525500 5 5 6 8	106.0269 216.6812 333.7557 551.4865
C C C C C C C C C H H H H H H H H H H H	coordinates 1.497402 1.149149 -0.286555 -1.302947 -2.608087 -3.554154 2.808980 0.772529 2.167038 -0.464979 -0.465223 -1.242267 -1.241502 2.863827 3.180058 2.039287 constants (1 harmonic fi 1900 7515 9003 8667 3932	(Angs): -0.887783 0.392873 0.836909 -0.279254 0.338922 -0.547667 -1.279956 -1.692773 1.493856 1.472336 1.472336 1.472336 1.471424 -0.904675 -0.903978 -2.236095 1.102198 2.130695 2.130695 2.130655 (GHz): 4.629750 requencies (cm-1) 98.703 124.904 301.885 461.946 777.723	-0.000195 -0.000243 0.000509 0.000809 -0.000566 0.000127 0.000239 -0.000459 0.872425 -0.873521 -0.889847 0.891323 0.000007 -0.000860 0.877666 -0.877864 00.8525500 55	106.0269 216.6812 333.7557 551.4865 851.1881
C C C C C C C C C C H H H H H H H H H H	coordinates 1.497402 1.149149 -0.286555 -1.302947 -2.608087 -3.554154 2.808980 0.772529 2.167038 -0.464979 -0.464979 -0.464293 -1.242267 -1.241502 2.863827 3.180058 2.039286 2.039286 (1 harmonic f 1190 1190 57515 0903 8867 39322 7542	(Angs): -0.887783 0.392873 0.836909 -0.279254 0.338922 -0.547667 -1.279956 -1.692773 1.493856 1.472336 1.472336 1.471424 -0.904675 -0.903978 -2.236095 1.102198 2.130655 2.130655 (GHz): 4.6297500 Frequencies (cm-1) 98.703 124.9044 301.9855 461.946 777.7233 1005.598	-0.000195 -0.000243 0.000509 0.000809 -0.000566 0.000127 0.000239 -0.000459 0.872425 -0.873521 -0.889847 0.891323 0.000007 -0.000860 0.877666 -0.877866 0.877864 0 0.8525500 :	106.0269 216.6812 333.7557 551.4865 851.1881 1027.6191
C C C C C C C C C H H H H H H H H H H H	coordinates 1.497402 1.149149 -0.286555 -1.302947 -2.608087 -3.554154 2.808980 0.772529 2.167038 -0.464979 -0.465223 -1.242267 -1.241502 2.863827 3.180058 2.039287 constants (1 harmonic f 1190 7515 50903 6867 39322 7542 6477	(Angs): -0.887783 0.392873 0.836909 -0.279254 0.338922 -0.547667 -1.279956 -1.692773 1.493856 1.472336 1.471424 -0.904675 -0.903978 -2.236095 1.102198 2.130865 (GHz): 4.6297500 :requencies (cm-1) 98.703 124.904 301.9855 461.946; 777.723 1005.598 1105.6255	-0.000195 -0.000243 0.000509 0.000509 -0.000566 0.000127 0.000239 -0.000459 0.873521 -0.873521 -0.889847 0.893847 0.800007 -0.000860 0.877666 -0.878364 0 0.8525500 5 5 6 8	106.0269 216.6812 333.7557 551.4865 851.1881 1027.6191 1112.9235
C C C C C C C C C C H H H H H H H H H H	coordinates 1.497402 1.149149 -0.286555 -1.302947 -2.608087 -3.554154 2.808980 0.772529 2.167038 -0.464979 -0.465223 -1.242267 -1.241502 2.863827 3.180058 2.039287 constants (1 harmonic f 1harmonic f 1harmonic f 1900 7515 9003 8667 3932 7542 6477 1821	(Angs): -0.887783 0.392873 0.836909 -0.279254 0.338922 -0.547667 -1.279956 -1.692773 1.493856 1.472336 1.472336 1.471424 -0.904675 -0.903978 -2.236095 1.102198 2.130695 2.130695 2.130655 (GHz): 4.629750 requencies (cm-1) 98.703 124.904 301.985 461.946 777.723 1005.598 1105.658 1201.684	-0.000195 -0.000243 0.000509 0.000809 -0.000566 0.000127 0.000239 -0.000459 0.872425 -0.873521 -0.889847 0.891323 0.000007 -0.000860 0.877666 -0.8778364 00.8525500 : 55	$\begin{array}{c} 106.0269\\ 216.6812\\ 333.7557\\ 551.4865\\ 851.1881\\ 1027.6191\\ 1112.9235\\ 1231.4127\end{array}$
C C C C C C C C C C H H H H H H H H H H	coordinates 1.497402 1.149149 -0.286555 -1.302947 -2.608087 -3.554154 2.808980 0.772529 2.167038 -0.464979 -0.465223 -1.242267 -1.241502 2.863827 3.180058 2.039287 constants (1 harmonic f 1190 1190 1190 1190 1190 1192 119	(Angs): -0.887783 0.392873 0.836909 -0.279254 0.338922 -0.547667 -1.279956 -1.692773 1.493856 1.472336 1.472336 1.471424 -0.904675 -0.903978 -2.236095 1.102198 2.130655 2.130655 (GH2): 4.6297500 Frequencies (cm-1) 98.703 124.904 301.9855 461.946 777.723 1005.5888 1105.6255 1201.684 1297.705	-0.000195 -0.000243 0.000509 0.000809 -0.000566 0.000127 0.000239 -0.000459 0.872425 -0.873521 -0.889847 0.891323 0.000007 -0.000860 0.877666 -0.877866 0.877866 0.878364 0 0.8525500 : 5 6 8 2 2 4	$\begin{array}{c} 106.0269\\ 216.6812\\ 333.7557\\ 551.4865\\ 851.1881\\ 1027.6191\\ 1112.9235\\ 1231.4127\\ 1308.7258 \end{array}$
C C C C C C C C C C H H H H H H H H H H	coordinates 1.497402 1.149149 -0.286555 -1.302947 -2.608087 -3.554154 2.808980 0.772529 2.167038 -0.464979 -0.465223 -1.242267 -1.241502 2.863827 3.180058 2.039287 constants (1 harmonic f 1190 7515 50903 6867 3932 7542 6477 1821 4491 6335	(Angs): -0.887783 0.392873 0.836909 -0.279254 0.338922 -0.547667 -1.279956 -1.692773 1.493856 1.472336 1.4713424 -0.904675 -0.903978 -2.236095 1.102198 2.130865 (Hz): 4.6297500 irequencies (cm-1) 98.703 124.904 301.9855 461.946 777.723 1005.5988 1105.6255 1201.684 1297.705 1393.403	-0.000195 -0.000243 0.000509 0.000509 -0.000566 0.000127 0.000239 -0.000459 0.873521 -0.873521 -0.889847 0.893847 0.800007 -0.000860 0.877666 -0.878364 0 0.8525500 5 5 6 8 8 2 2 0	106.0269 216.6812 333.7557 551.4865 851.1881 1027.6191 1112.9235 1231.4127 1308.7258 1420.2363
C C C C C C C C C C H H H H H H H H H H	coordinates 1.497402 1.149149 -0.286555 -1.302947 -2.608087 -3.554154 2.808980 0.772529 2.167038 -0.464979 -0.465223 -1.242267 -1.241502 2.863827 3.180058 2.039287 constants 1 harmonic fi 1harmonic fi 1900 7515 50903 8667 3932 7542 6477 1821 4491 6335 5771	(Angs): -0.887783 0.392873 0.836909 -0.279254 0.338922 -0.547667 -1.279956 -1.692773 1.493856 1.472336 1.472336 1.472336 1.471424 -0.904675 -0.903978 -2.236095 1.102198 2.130695 2.130695 2.130655 2.130865 (GHz): 4.629750 requencies (cm-1) 98.703 124.904 301.985 461.946 777.723 1005.598 1105.658 1201.684 1297.705 1393.403 1489.3922	-0.000195 -0.000243 0.000509 0.000809 -0.000566 0.000127 0.000239 -0.000459 0.872425 -0.873521 -0.889847 0.891323 0.000007 -0.000860 0.877666 -0.8778364 0.0.8525500 5 5 6 8 2 2 4 5 5	$\begin{array}{c} 106.0269\\ 216.6812\\ 333.7557\\ 551.4865\\ 851.1881\\ 1027.6191\\ 1112.9235\\ 1231.4127\\ 1308.7258\\ 1420.2363\\ 1494.3233\end{array}$
C C C C C C C C C C H H H H H H H H H H	coordinates 1.497402 1.149149 -0.286555 -1.302947 -2.608087 -3.554154 2.808980 0.772529 2.167038 -0.464979 -0.465203 -1.242267 -1.241502 2.863827 3.180058 2.039886 2.039836 2.039237 constants (1 harmonic f 1190 1190 7515 0903 8867 7542 6477 7515 0903 8867 7542 5472 5	(Angs): -0.887783 0.392873 0.836909 -0.279254 0.338922 -0.547667 -1.279956 -1.692773 1.493856 1.472336 1.471424 -0.904675 -0.903978 -2.236095 1.102198 2.130655 2.130655 (GHz): 4.6297500 Prequencies (cm-1) 98.703 124.904 301.9855 461.946 777.7233 1005.598 1105.625 1201.6644 1297.705- 1393.403 1498.3922 1512.292 1512.292 1512.292 1512.292 1512.292 1512.292 1512.292 1512.292 1512.292 1512.292 1512.2	-0.000195 -0.000243 0.000509 0.000809 -0.000566 0.000127 0.000239 -0.000459 0.872425 -0.873521 -0.889847 0.891323 0.000007 -0.000860 0.877666 -0.878364 0.0.8525500 5 5 6 8 8 2 2 0 6 5 5 5	106.0269 216.6812 333.7557 551.4865 851.1881 1027.6191 1112.9235 1231.4127 1308.7258 1420.2363 1494.3233 1796.4653
C C C C C C C C C C H H H H H H H H H H	coordinates 1.497402 1.149149 -0.286555 -1.302947 -2.608087 -3.554154 2.808980 0.772529 2.167038 -0.464979 -0.464979 -0.464293 -1.242267 -1.241502 2.863827 -1.241502 2.863827 -1.241502 2.039237 -1.241502	(Angs): -0.887783 0.392873 0.836909 -0.279254 0.338922 -0.547667 -1.279956 -1.692773 1.493856 1.472336 1.472336 1.472336 1.471424 -0.904675 -0.903978 -2.236095 1.102198 2.130695 2.130695 2.130655 2.130865 (GHz): 4.629750 requencies (cm-1) 98.703 124.904 301.985 461.946 777.723 1005.598 1105.658 1201.684 1297.705 1393.403 1489.3922	-0.000195 -0.000243 0.000509 0.000809 -0.000566 0.000127 0.000239 -0.000459 0.873521 -0.873521 -0.889847 0.893847 0.800007 -0.000860 0.877666 -0.878364 0 0.8525500 5 5 6 8 8 2 2 0 6 8 8 5 9	$\begin{array}{c} 106.0269\\ 216.6812\\ 333.7557\\ 551.4865\\ 851.1881\\ 1027.6191\\ 1112.9235\\ 1231.4127\\ 1308.7258\\ 1420.2363\\ 1494.3233\end{array}$

3139.7630 3923.5816

HOCHCCH3CH2CH2O0.Egmpc E(UM062X/Aug-CC-pVT2) (Hartree): -421.45079312 Electronic state: 2-A

 3082.2130
 3100.2050

 3170.4924
 3194.7409

 Zero-point correction (Hartree): 0.139248

Cartesian	coordinates	(Angs):	
С	-1.828722	0.593462	-0.318153
С	-0.749123	0.228923	0.366273
С	0.356813	1.221157	0.592489
С	1.588782	1.000573	-0.274274
0	2.226603	-0.254941	0.045546
0	1.867639	-1.208950	-0.758884
0	-2.888998	-0.203964	-0.611804
Н	-1.967069	1.592998	-0.708991

C -0.625813 H 0.001192 H 0.665992 H 1.340216 H 2.348091 H -2.717138 H -0.74526 H 0.226614 Rotational constants (Vibrational harmonic f 39.9458 167.4782 308.0215 471.1996 609.5298 923.9655 1031.4899 1179.3530 1251.0525 1378.4174 1421.3944 1496.5170 3040.3305 3093.0150 3158.5547 Zero-point correction	1.211051 0.972306 1.756234 -1.099473 -1.911017 -1.442277 -1.241311 (GHz): 3.5834100 irequencies (cm-1): 73.1485 175.8704 339.6564 520.2774 795.0616 937.1037 1050.5768 1227.8926 1320.3644 1391.6522 1470.4582 1502.0666 3053.9698 3102.2243 3212.6987		1.0713800 128.2640 263.8396 396.1107 540.9332 861.5924 1016.3156 1093.6730 1241.8213 1328.3232 1405.0569 1481.4939 1765.0900 3088.4239 3146.0031 3861.4501
HOCHCCH3CH2CH2OO.Elmmc			
		040450	
E(UM062X/Aug-CC-pVTZ) Electronic state : 2-A		242156	
Cartesian coordinates			
C 2.013050 C 0.822405	-0.583300 -0.037761	0.048600 0.280218	
C -0.330897		0.665404	
C -1.401168		-0.407538	
0 -2.022990 0 -2.717012		-0.691483 0.318701	
0 3.144830		-0.333535	
Н 2.192013	-1.644901	0.158839	
C 0.576416		0.170143	
H 0.025312 H -0.813437	-1.930256 -0.547858	0.878572 1.572093	
Н -0.979016		-1.363281	
Н -2.195381	-1.728309	-0.105657	
H 2.954627	0.995628	-0.481461	
H 0.217636 H 1.471402	1.728786 2.028463	-0.820826 0.390908	
Н -0.190622	1.752218	0.880397	
Rotational constants (0.9487100
Vibrational harmonic f			
38.6505	77.3705		130.5209
169.8811 311.8036	176.6163 328.6012		264.7294 402.1490
459.2398	517.9373		551.3201
617.6214	797.0893		847.4594
928.4938	943.3898		996.1643
1036.3604 1176.3255	1052.8646 1219.7146		1106.3434 1234.3742
1269.0028	1305.5852		1318.0439
1378.3035	1395.9793		1409.7986
1426.5379 1489.3419	1469.6655 1505.1048		1485.0410 1769.2464
3047.6348	3061.1003		3088.9961
3104.5789	3110.0293		3124.2378
3153.5715	3211.4230		3868.8059
Zero-point correction	(Hartree): 0.13982	7	
HOCHCCH3CH2CH2OD.Elmmt			
E(UM062X/Aug-CC-pVTZ)		107126	
Electronic state : 2-A		10/120	
Cartesian coordinates			
C -2.045545		-0.080610 -0.231501	
C -0.840502 C 0.320886		-0.231501	
C 1.398805		0.489546	
0 2.113025		0.616461	
0 2.827360 0 -3.140708		-0.437538 0.252576	
Н -2.218904		-0.211558	
C -0.596830	1.451270	-0.071279	
Н -0.024704		-0.758613	
H 0.802291 H 0.977864		-1.501394 1.479792	
Н 2.140528		0.258152	
Н -3.929223		0.223254	
Н -0.062021		0.855983	
H -1.533593		-0.061156	
H 0.029452 Rotational constants (-0.884911 1.0140300	0.9163200
Vibrational harmonic f			

36.	7960	71.9341		147.3537
166.4	4145	200.7384		220.6476
267.		297.9678		374.2763
433.4		506.7578		553.2612
611.		806.4659		851.1981
888.0		946.0686		989.6621 1110.1534
1041. 1180.		1058.7229 1210.4322		1229.0814
1272.		1305.5993		1308.5329
1380.		1394.8994		1397.4725
1430.8	8916	1468.7159		1487.8996
1493.0	0969	1493.7255		1791.2177
3056.		3057.7261		3087.8331
3106.0		3107.8842		3152.1624
3161.8		3175.6031		3920.5807
Zero-point	correction	(Hartree): 0.139544	±	
носиссизси	2CH2OO.Elmto			
E(UM062X/A	ug-CC-pVTZ)	(Hartree): -421.45	103902	
	state : 2-A			
Cartesian	coordinates	(Angs):		
С	2.057130		-0.201725	
С	0.932723		0.315439	
с	-0.172671		0.687609	
С	-1.412079		-0.180575	
0	-2.063491		0.123070 -0.632015	
0	-3.099629 3.138556		-0.620488	
Н	2.215710		-0.333222	
C	0.710421		0.540609	
H	0.181427		0.604398	
н	-0.471987		1.728956	
Н	-1.171835		-1.243110	
Н	-2.133812	-1.706963	0.029789	
Н	2.960188	1.080858	-0.554230	
Н	0.152950		-0.276981	
Н	1.646002	1.936518	0.665775	
Н	0.124727	1.546901	1.445953	
		(GHz): 4.5600900	0.9613500	0.8826200
		frequencies (cm-1):		00 0500
149.4	2861	60.1466 179.0129		98.9528 256.2755
302.3		334.3240		390.1704
410.9		501.4042		575.1685
600.		797.4821		840.6084
925.9		961.2699		1025.1453
1044.0		1059.1274		1093.6388
1180.0		1218.9880		1237.1159
1276.0	0249	1295.5166		1318.5902
1380.	5161	1398.0782		1412.0442
1428.3		1467.6952		1485.1955
1498.0		1503.1657		1769.5168
3049.		3050.6693		3082.3847
3107.0		3108.5436		3125.5393 3871.6575
3142.4 Zoro-point		3209.4681 (Hartree): 0.13955	1	30/1.05/5
Zero-point	COLLECTION	(hartree): 0.13935.	L	
носиссизси	2CH2OO.Elmtt			
E(UM062X/A	ug-CC-pVTZ)	(Hartree): -421.449	993064	
	state : 2-A			
Cartesian	coordinates	(Angs):		
С	-2.102942	0.538206	-0.143436	
С	-0.937721	0.060986	0.276054	
с	0.166425	1.019365	0.624421	
С	1.406567	0.886346	-0.241243	
0	2.135432	-0.287980	0.187571	
0 0	3.181418	-0.493893 -0.277302	-0.550088 -0.488645	
Н	-3.144905 -2.283931	1.603643	-0.234672	
C	-0.681508	-1.410118	0.417318	
н	-0.189171	2.046483	0.528509	
Н	0.472598	0.885162	1.666565	
Н	1.166525	0.752649	-1.295559	
н	2.081468	1.733116	-0.121316	
Н	-3.916446	0.249339	-0.700408	
Н	0.027256	-1.761330	-0.335032	
н	-1.602277	-1.977775	0.312444	
H	-0.236502	-1.626603	1.390083	0.0500500
	constants (0.9345000	0.8533500
		frequencies (cm-1):		119 7000
167.	2223 5998	60.7487 208.7623		118.7998 239.9630
253.9		208.7623		369.6034
380.1		471.5233		579.6108
597.9		807.2849		841.7321
891.		958.9019		1021.9535
1049.8		1064.5119		1098.2331
1185.3		1209.9780		1231.6886
1279.3		1296.1262		1305.4640
1382.0		1397.4037		1398.7941
1432.0	0567	1465.6511		1490.4287

1496.	2937	1500.028	37	1794.8727
3047.		3058.833		3081.9629
3106. 3163.		3109.175 3177.934		3141.2796 3921.3390
		lartree): 0.1394		002110000
-				
	2CH2OO.Elpmc			
	 Аид-СС-рVTZ) ((Hartree): -420	84408640	
		tree): -420.773		
T1 di	agnostic: 0.0	20724		
E(MP2/Aug- E(MP3/Aug-	CC-pVTZ) (Hart CC-pVTZ) (Hart	ree): -420.7210 ree): -420.7604)2249 10125	
		tree): -420.700		
E(PMP3/Aug	-CC-pVTZ) (Har	rtree): -420.762 rtree): -419.180	254263	
		ree): -419.1754 Martree): -421.4		
Electronic	state : 2-A			
	coordinates (A		0.750004	
c c	-1.517607 -0.688102	-0.283437 0.550324	-0.753321 -0.133217	
C	0.538745	1.038517	-0.843823	
С	1.838957	0.611526 -0.818500	-0.173038	
0	1.985009 1.354129	-0.818500 -1.396059	-0.218460 0.761167	
0	-2.645530	-0.839962	-0.241593	
Н	-1.353689	-0.601333	-1.774347	
C H	-0.894450 0.547096	1.005527 0.688579	1.283658 -1.876849	
Н	0.549588	2.133239	-0.871075	
Н	2.704278	0.996970	-0.709256	
Н	1.882456	0.910749	0.873250	
H H	-2.716026 -0.360153	-0.636878 0.364472	0.695306 1.988530	
Н				
Н	-0.519904	1.023448 2.022190		
	constants (GF	Hz): 3.080680 equencies (cm-1)		1.2131600
	9862	104.702		108.6729
122.		201.426		273.4201
300. 458.		361.778 513.319		395.4514 555.9277
598.		800.006		863.5417
918.		962.508		1003.3209
1035.		1053.79		1078.6200
1184. 1246.		1224.930 1314.799		1237.2872 1323.2196
1372.	5476	1393.553	32	1406.8474
1425.		1469.28		1484.0931
1495. 3040.		1505.261 3046.727		1772.5644 3093.4939
3107.		3108.799		3113.8965
3154.		3216.343		3873.0163
Zero-point	correction (F	lartree): 0.1398	345	
носнсснзсн	2CH2OO.Elpmt			
	ug-CC-pVTZ) (H state : 2-A	lartree): -421.4	15177275	
	coordinates (A	ings):		
С	-1.510210	-0.336826	-0.690902	
c c	-0.683259 0.539959	0.546226 0.977063	-0.145920 -0.898706	
c	1.847651	0.597746	-0.214740	
0	2.000095	-0.831905	-0.179810	
0	1.380285 -2.640887	-1.354796 -0.764850	0.837605 -0.055396	
H	-1.323918	-0.761340	-1.671016	
C	-0.911633	1.122466	1.218494	
H	0.541037	0.556366	-1.905497	
H H	0.548957 2.705532	2.066978 0.954743	-1.003651 -0.781869	
Н	1.899584	0.958318	0.811076	
Н	-3.092511	-1.415167	-0.594411	
H H	-0.205936 -1.917224	0.698501 0.908862	1.936264 1.570994	
Н	-0.766517	2.205095	1.209553	
	constants (GH			1.1980700
	l harmonic fre 1189	equencies (cm-1) 93.447		104.6185
131.		219.116		232.0021
276.		311.224	16	387.5974
438. 600.		494.000 807.212		557.1893 858.7543
894.		961.846		999.8902
1036.	6439	1062.575	51	1080.2574
1193. 1248.		1210.061 1303.849		1235.1229 1319.1174
1246.		1390.014		1319.1174
1430.	4524	1469.659	91	1486.2454
1489. 3041.		1504.921 3050.809		1796.2725 3095.6879
JU41.	0201	3030.805		3033.0019

 $\mathbf{201}$

	3104.9275		3157.8622
3102.2293 3162.0273	3180.0152		3922.6773
Zero-point correcti	ion (Hartree): 0.13959	4	
HOCHCCH3CH2CH2OD.E1			
	TZ) (Hartree): -421.45 2-4	195093	
Electronic state : Cartesian coordinat			
C 1.4597		0.420568	
C 0.8094		0.306445	
C -0.4821 C -1.6661		1.045944 0.124995	
0 -1.8505		-0.795413	
0 -2.1876		-0.172854	
0 2.6170 H 1.0981		-0.198308 1.054509	
C 1.2806		-0.571500	
Н -0.7036		1.667310	
H -0.4147 H -2.5931		1.707674 0.684486	
Н -1.5139		-0.522449	
H 2.8814 H 0.8150		-0.818407	
H 0.8150 H 2.3623		-1.560068 -0.714819	
Н 1.0278		-0.124337	
	s (GHz): 3.1403500		1.0636500
36.8765	ic frequencies (cm-1): 52.5879		118.8400
127.2007	205.7481		263.7766
302.9698	348.2542		391.2698
454.1732 615.8995	509.8571 799.6879		554.3828 843.0226
929.9481	956.6517		993.0827
1035.7560	1052.2483		1089.8522
1182.5724 1265.2094	1223.8758 1299.6920		1230.1082 1317.9795
1377.4525	1396.8678		1410.5049
1426.5641	1472.3962		1486.1949
1496.9209 3041.6380	1505.0832 3043.2119		1778.0527 3093.3491
3098.9139	3114.6308		3121.5831
3151.6504	3215.2843		3874.0553
Zero-point correcti	ion (Hartree): 0.13966	5	
HOCHCCH3CH2CH2OO.E1			
E(CCCD(T)/Aug-CC-D		1205120	
	/TZ) (Hartree): -420.8		
E(CCSD/Aug-CC-pVTZ)			
E(CCSD/Aug-CC-pVTZ) T1 diagnostic:	(Hartree): -420.7737		
T1 diagnostic: E(MP2/Aug-CC-pVTZ)	(Hartree): -420.7737 0.020573 (Hartree): -420.72095	2382 663	
T1 diagnostic: E(MP2/Aug-CC-pVTZ) E(MP3/Aug-CC-pVTZ)	(Hartree): -420.7737 0.020573 (Hartree): -420.72095 (Hartree): -420.76066	2382 663 693	
T1 diagnostic: E(MP2/Aug-CC-pVTZ) E(MP3/Aug-CC-pVTZ) E(PMP2/Aug-CC-pVTZ) E(PMP3/Aug-CC-pVTZ)	(Hartree): -420.7737 0.020573 (Hartree): -420.72095 (Hartree): -420.76066 (Hartree): -420.7241 (Hartree): -420.7625	2382 663 693 1407 3098	
T1 diagnostic: E(MP2/Aug-CC-pVTZ) E(MP3/Aug-CC-pVTZ) E(PMP2/Aug-CC-pVTZ) E(PMP3/Aug-CC-pVTZ) E(PUHF/Aug-CC-pVTZ)	(Hartree): -420.7737 0.020573 (Hartree): -420.72095 (Hartree): -420.76066 (Hartree): -420.7241 (Hartree): -420.7625 (Hartree): -420.7625	2382 663 693 1407 3098 5719	
T1 diagnostic: E(MP2/Aug-CC-pVT2) E(MP3/Aug-CC-pVT2) E(PMP2/Aug-CC-pVT2) E(PMP3/Aug-CC-pVT2) E(UHF/Aug-CC-pVT2) E(UHF/Aug-CC-pVT2)	<pre>(Hartree): -420.7737 0.020573 (Hartree): -420.72095 (Hartree): -420.76066 (Hartree): -420.7625 (Hartree): -420.7625 (Hartree): -419.1820 (Hartree): -419.17690</pre>	2382 663 693 1407 3098 5719 718	
T1 diagnostic: E(MP2/Aug-CC-pVT2) E(MP3/Aug-CC-pVT2) E(PMP3/Aug-CC-PVT2) E(PMP3/Aug-CC-PVT2) E(UMF/Aug-CC-PVT2) E(UMF2X/Aug-CC-PVT2) E(UM62X/Aug-CC-pVT2) Electronic state :	(Hartree): -420.7737 0.020573 (Hartree): -420.72095 (Hartree): -420.76066 (Hartree): -420.7625 (Hartree): -420.7625 (Hartree): -419.1820 (Hartree): -419.17690 (Z) (Hartree): -421.45 2-A	2382 663 693 1407 3098 5719 718	
T1 diagnostic: E(MP2/Aug-CC-pVT2) E(MP3/Aug-CC-pVT2) E(PMP3/Aug-CC-pVT2) E(PMP3/Aug-CC-pVT2) E(UHF/Aug-CC-pVT2) E(UHF/Aug-CC-pVT2) E(UHF/Aug-CC-pVT2) Electronic state : Cartesian coordinat	(Hartree): -420.7737 0.020573 (Hartree): -420.72095 (Hartree): -420.76066 (Hartree): -420.7626 (Hartree): -420.7625 (Hartree): -419.1820 (Hartree): -419.17690 (Z) (Hartree): -421.45 2-A ues (Angs):	2382 663 693 1407 3098 5719 718 188619	
T1 diagnostic: E(MP2/Aug-CC-pVT2) E(MP3/Aug-CC-pVT2) E(PMP3/Aug-CC-PVT2) E(PMP3/Aug-CC-PVT2) E(UMF/Aug-CC-PVT2) E(UMF2X/Aug-CC-PVT2) E(UM62X/Aug-CC-pVT2) Electronic state :	<pre>(Hartree): -420.7737 0.020573 (Hartree): -420.72095 (Hartree): -420.76066 (Hartree): -420.7626 (Hartree): -420.7626 (Hartree): -419.17690 (Z) (Hartree): -419.17690 (Z) (Hartree): -421.45 2-A 2-a (Angs): 009 -0.761649</pre>	2382 663 693 1407 3098 5719 718	
T1 diagnostic: E(MP2/Aug-CC-pVT2) E(MP3/Aug-CC-pVT2) E(PMP3/Aug-CC-pVT2) E(PMP3/Aug-CC-pVT2) E(UHF/Aug-CC-pVT2) E(UHF/Aug-CC-pVT2) E(UHF/Aug-CC-pVT2) E(UHF62X/Aug-CC-pVT2) Electronic state : Cartesian coordinat C 1.4286 C 0.8062 C -0.4892	<pre>(Hartree): -420.7737 0.020573 (Hartree): -420.72095 (Hartree): -420.76066 (Hartree): -420.7626 (Hartree): -420.7625 (Hartree): -419.1820 (Hartree): -419.17690 72) (Hartree): -419.17690 72) (Hartree): -421.45 2-A ces (Angs): 09 -0.761649 286 0.406145 208 0.617197</pre>	2382 663 693 1407 3098 5719 718 188619 0.387917 0.287379 1.011743	
T1 diagnostic: E(MP2/Aug-CC-pVT2) E(MP3/Aug-CC-pVT2) E(PMP3/Aug-CC-pVT2) E(PMP3/Aug-CC-pVT2) E(PUHF/Aug-CC-pVT2) E(UHF/Aug-CC-pVT2) E(UH62X/Aug-CC-pVT2) E(UM62X/Aug-CC-pVT2) C(M062X/Aug-CC-pVT2) C(M062X/Aug-CC-pVT2) E(C) E(M062X/Aug-CC-pVT2) E(C) E(M062X/Aug-CC-pVT2) E(C) E(M062X/Aug-CC-pVT2) E(C) E(M062X/Aug-CC-pVT2) E(C) E(M062X/Aug-CC-pVT2) E(C) E(M062X/Aug-CC-pVT2) E(C) E(C) E(C) E(C) E(C) E(C) E(C) E(C	<pre>(Hartree): -420.7737 0.020573 (Hartree): -420.72095 (Hartree): -420.72045 (Hartree): -420.7241 (Hartree): -420.7241 (Hartree): -419.17690 (Z) (Hartree): -419.17690 (Z) (Hartree): -419.17690 (Hartree): -419.17690 (Ha</pre>	2382 663 693 1407 3098 5719 718 188619 0.387917 0.287379 1.011743 0.080720	
T1 diagnostic: E(MP2/Aug-CC-pVT2) E(MP3/Aug-CC-pVT2) E(PMP3/Aug-CC-pVT2) E(PMP3/Aug-CC-pVT2) E(UHF/Aug-CC-pVT2) E(UHF/Aug-CC-pVT2) E(UHF/Aug-CC-pVT2) E(UHF62X/Aug-CC-pVT2) Electronic state : Cartesian coordinat C 1.4286 C 0.8062 C 0.8062 C -0.4892	<pre>(Hartree): -420.7737 0.020573 (Hartree): -420.72095 (Hartree): -420.72095 (Hartree): -420.7625 (Hartree): -420.7625 (Hartree): -419.17690 (Hartree): -419.17690 (Z) (Hartree): -419.17690 Z) (Hartree): -419.17690 2) (Hartree): -421.45 2-A 2-A 2-A 2-A 2-A 2-A 2-A 2-A 2-A 2-A</pre>	2382 663 693 1407 3098 5719 718 188619 0.387917 0.287379 1.011743	
T1 diagnostic: E(MP2/Aug-CC-pVT2) E(MP3/Aug-CC-pVT2) E(PMP3/Aug-CC-pVT2) E(PUHF/Aug-CC-pVT2) E(UHF/Aug-CC-pVT2) E(UH62X/Aug-CC-pVT2) E(UM62X/Aug-CC-pVT2) E(UM62X/Aug-CC-pVT2) C(M062X/Aug-CC-pVT2) C(<pre>(Hartree): -420.7737 0.020573 (Hartree): -420.72095 (Hartree): -420.72095 (Hartree): -420.76066 0 (Hartree): -420.7625 (Hartree): -419.17690 (Hartree): -420.7241 (Hartree): -</pre>	2382 663 693 1407 3098 5719 718 188619 0.387917 0.287379 1.011743 0.080720 -0.786966 -0.113317 -0.254484	
T1 diagnostic: E(MP2/Aug-CC-pVT2) E(MP3/Aug-CC-pVT2) E(PMP3/Aug-CC-pVT2) E(PMP3/Aug-CC-pVT2) E(UHF/Aug-CC-pVT2) E(UM62X/Aug-CC-pVT2) E(UM62X/Aug-CC-pVT2) E(UM62X/Aug-CC-pVT2) E(UM62X/Aug-CC-pVT2) E(UM62X/Aug-CC-PVT2) E(<pre>(Hartree): -420.7737 0.020573 (Hartree): -420.72095 (Hartree): -420.72095 (Hartree): -420.7625 (Hartree): -420.7625 (Hartree): -419.17690 (Hartree): -419.17690 (Z) (Hartree): -419.17690 (Z) (Hartree): -419.17690 (Z) (Hartree): -419.17690 (Antree): -419.17690 (Hartree): -419.17690 (Hartree): -419.17690 (Hartree): -419.17690 (Hartree): -419.17690 (Hartree): -420.762 (Hartree): -42</pre>	2382 663 693 1407 3098 5719 718 188619 0.387917 0.287379 1.011743 0.080720 -0.786966 -0.113317 -0.254484 0.984909	
T1 diagnostic: E(MP2/Aug-CC-pVT2) E(MP3/Aug-CC-pVT2) E(PMP3/Aug-CC-pVT2) E(PUHF/Aug-CC-pVT2) E(UHF/Aug-CC-pVT2) E(UH62X/Aug-CC-pVT2) E(UM62X/Aug-CC-pVT2) E(UM62X/Aug-CC-pVT2) C(M062X/Aug-CC-pVT2) C(<pre>(Hartree): -420.7737 0.020573 (Hartree): -420.72095 (Hartree): -420.72095 (Hartree): -420.76066 (Hartree): -420.7625 (Hartree): -419.17690 (Thertree): -419.17690 (Thertree): -419.17690 (Hartree): -419.17690 (Hartree</pre>	2382 663 693 1407 3098 5719 718 188619 0.387917 0.287379 1.011743 0.080720 -0.786966 -0.113317 -0.254484	
Tl diagnostic: E(MP2/Aug-CC-pVT2) E(MP3/Aug-CC-pVT2) E(PMP3/Aug-CC-pVT2) E(PMP3/Aug-CC-pVT2) E(UHF/Aug-CC-pVT2) E(UH6/Aug-CC-pVT2) E(UM62X/Aug-CC-pVT2) E(UM62X/Aug-CC-pVT2) E(UM62X/Aug-CC-pVT2) C 0.8082 C 0.808	(Hartree): -420.7737 0.020573 (Hartree): -420.72095 (Hartree): -420.72095 (Hartree): -420.7626 (Hartree): -420.7625 (Hartree): -419.17690 (Hartree): -421.45 2-A Hartree): -421.45 2-A Hartree): -421.45 2-A Hartree): -421.45 2-A Hartree): -421.45 2-A Hartree): -421.45 2-A Hartree): -421.45 2-A Hartree): -420.762 (Hartree): -	2382 663 693 1407 3098 5719 718 188619 0.387917 0.287379 1.011743 0.080720 -0.786966 -0.113317 -0.254484 0.984909 -0.552156 1.658873 1.647335	
T1 diagnostic: E(MP2/Aug-CC-pVT2) E(MP3/Aug-CC-pVT2) E(PMP3/Aug-CC-pVT2) E(PMP3/Aug-CC-pVT2) E(UHF/Aug-CC-pVT2) E(UHF/Aug-CC-pVT2) E(UHF6/Aug-CC-PVT2) E(UHF6/Aug-CC-PVT2) E(UHF62X/Aug-CC-PVT2) E(UHF	<pre>(Hartree): -420.7737 0.020573 (Hartree): -420.72095 (Hartree): -420.72095 (Hartree): -420.7625 (Hartree): -420.7625 (Hartree): -419.17690 (Hartree): -419.17690 (Z) (Hartree): -419.17690 (Z) (Hartree): -419.17690 (Z) (Hartree): -419.17690 (Z) (Hartree): -419.17690 (Hartree): -419.17690 (Hartree): -419.17690 (Hartree): -419.17690 (Hartree): -421.45 2-A res (Angs): 009 -0.761649 286 0.406145 008 0.617197 006 0.827860 134 -0.311367 1365 -1.369017 110 -1.019542 1522 -1.570406 1555 1.528230 032 -0.230656 1506181 217 0.971458</pre>	2382 663 693 1407 3098 5719 718 188619 0.387917 0.287379 1.011743 0.080720 -0.786966 -0.113317 -0.254484 0.984909 -0.552156 1.658873 1.647335 0.635324	
Tl diagnostic: E(MP2/Aug-CC-pVT2) E(MP3/Aug-CC-pVT2) E(PMP3/Aug-CC-pVT2) E(PMP3/Aug-CC-pVT2) E(UHF/Aug-CC-pVT2) E(UH6/Aug-CC-pVT2) E(UM62X/Aug-CC-pVT2) E(UM62X/Aug-CC-pVT2) E(UM62X/Aug-CC-pVT2) C 0.8082 C 0.808	<pre>(Hartree): -420.7737 0.020573 (Hartree): -420.72095 (Hartree): -420.76066 (Hartree): -420.76056 (Hartree): -420.7625 (Hartree): -419.1820 (Hartree): -419.17690 72) (Hartree): -419.17690 72) (Hartree): -419.17690 72) (Hartree): -421.45 2-A res (Angs): 09 -0.761649 286 0.406145 208 0.617197 006 0.827860 134 -0.311367 385 -1.369017 110 -1.019542 322 -1.570406 335 1.528230 322 -0.230656 1966 1.506181 217 0.971458 359 1.658184</pre>	2382 663 693 1407 3098 5719 718 188619 0.387917 0.287379 1.011743 0.080720 -0.786966 -0.113317 -0.254484 0.984909 -0.552156 1.658873 1.647335	
T1 diagnostic: E(MP2/Aug-CC-pVT2) E(MP2/Aug-CC-pVT2) E(MP3/Aug-CC-pVT2) E(PMP3/Aug-CC-pVT2) E(UHF/Aug-CC-pVT2) E(UHF/Aug-CC-pVT2) E(UHF/Aug-CC-pVT2) E(UHF62X/Aug-CC-PVT2) E(UHF	<pre>(Hartree): -420.7737 0.020573 (Hartree): -420.72095 (Hartree): -420.72095 (Hartree): -420.7626 (Hartree): -420.7625 (Hartree): -421.7620 (Hartree): -419.17690 72) (Hartree): -419.17690 72) (Hartree): -421.45 2-A res (Angs): 009 -0.761649 286 0.406145 088 0.617197 006 0.827860 134 -0.311367 1855 -1.369017 110 -1.019542 1522 -1.570406 1535 1.528230 1322 -0.230656 1.506181 217 0.971458 1.658184 243 -1.912333 260 1.673752</pre>	2382 663 693 1407 3098 5719 718 188619 0.387917 0.287379 1.011743 0.080720 -0.786966 -0.113317 -0.254484 0.984909 -0.552156 1.658873 1.647335 0.635324 -0.605961 -0.60599 -1.449666	
T1 diagnostic: E(MP2/Aug-CC-pVT2) E(MP3/Aug-CC-pVT2) E(PMP3/Aug-CC-pVT2) E(PMP3/Aug-CC-pVT2) E(UHF/Aug-CC-PVT2) C - 0.4892 C - 0.4992 C - 0.	(Hartree): -420.7737 0.020573 (Hartree): -420.72095 (Hartree): -420.76066 (Hartree): -420.7626 (Hartree): -420.7626 (Hartree): -420.7626 (Hartree): -419.17690 (Hartree): -419.17690 (T) (Hartree): -419.17690 (Angs): (09) -0.761649 (20) 0.0527860 (34) -0.311367 (35) 1.528230 (32) -1.570406 (35) 1.528230 (32) -0.230656 (35) 1.528230 (35) 1.528230 (35) 1.506181 (36) 1.658184 (42) -1.9752 (36) 1.673752 (36) 1.329288	2382 663 693 1407 3098 5719 718 188619 0.387917 0.287379 1.011743 0.080720 -0.786966 -0.113317 -0.254484 0.984909 -0.552156 1.658873 1.647335 0.635324 -0.605961 -0.605961 -0.605999 -1.449666 -0.871014	
T1 diagnostic: E(MP2/Aug-CC-pVT2) E(MP2/Aug-CC-pVT2) E(MP3/Aug-CC-pVT2) E(PMP3/Aug-CC-pVT2) E(UHF/Aug-CC-pVT	(Hartree): -420.7737 0.020573 (Hartree): -420.72095 (Hartree): -420.72095 (Hartree): -420.7626 (Hartree): -420.7626 (Hartree): -420.7626 (Hartree): -420.7626 (Hartree): -419.17690 (Z) (Hartree): -419.17690 (Z) (Hartree): -419.17690 22.4 res (Angs): 009 -0.761649 286 0.406145 008 0.617197 006 0.827860 134 -0.311367 135 1.528230 132 -0.230656 196 1.506181 217 0.971458 159 1.658184 423 -1.912333 1260 1.673752 133 1.329288 139 2.467235	2382 663 693 1407 3098 5719 718 188619 0.387917 0.287379 1.011743 0.080720 -0.786966 -0.113317 -0.254484 0.984909 -0.552156 1.658873 1.647335 0.635324 -0.605961 -0.0605961 -0.605961 -0.605961 -0.605961 -0.605961 -0.605961 -0.605961 -0.605961 -0.605961 -0.605961 -0.605961 -0.605961 -0.605961 -0.605961 -0.605961 -0.6059707 1.2674200	1.0540300
T1 diagnostic: E(MP2/Aug-CC-pVT2) E(MP3/Aug-CC-pVT2) E(PMP3/Aug-CC-pVT2) E(PMP3/Aug-CC-pVT2) E(UHF/Aug-CC-pVT2) E(UHF/Aug-CC-PVT2) E(UHF/Aug-CC-PVT2) E(UHF/Aug-CC-PVT2) E(UHF/Aug-CC-pVT2) E(UHF/Aug-CC-pVT2) Electronic state: C 1.4285 C 0.4892 C -0.4892 C -1.6722 C -0.4892 C -1.6722 C -0.4892 C -1.6722 C -	<pre>(Hartree): -420.7737 0.020573 (Hartree): -420.72095 (Hartree): -420.72095 (Hartree): -420.76066 (Hartree): -420.7626 (Hartree): -420.7625 (Hartree): -419.17690 (T) (Hartree): -419.17690 (Hartree): -419.17690 (Hartre</pre>	2382 663 693 1407 3098 5719 718 188619 0.387917 0.287379 1.011743 0.080720 -0.786966 -0.113317 -0.254484 0.984909 -0.552156 1.658873 1.647335 0.635324 -0.605961 -0.605961 -0.60599 -1.449666 -0.871014 0.005707 1.2674200	
T1 diagnostic: E(MP2/Aug-CC-pVT2) E(MP2/Aug-CC-pVT2) E(MP3/Aug-CC-pVT2) E(PMP3/Aug-CC-pVT2) E(UHF/Aug-CC-pVT	(Hartree): -420.7737 0.020573 (Hartree): -420.72095 (Hartree): -420.72095 (Hartree): -420.7626 (Hartree): -420.7626 (Hartree): -420.7626 (Hartree): -420.7626 (Hartree): -419.17690 (Z) (Hartree): -419.17690 (Z) (Hartree): -419.17690 22.4 res (Angs): 009 -0.761649 286 0.406145 008 0.617197 006 0.827860 134 -0.311367 135 1.528230 132 -0.230656 196 1.506181 217 0.971458 159 1.658184 423 -1.912333 1260 1.673752 133 1.329288 139 2.467235	2382 663 693 1407 3098 5719 718 188619 0.387917 0.287379 1.011743 0.080720 -0.786966 -0.113317 -0.254484 0.984909 -0.552156 1.658873 1.647335 0.635324 -0.605961 -0.605989 -1.449666 -0.871014 0.005707 1.2674200	1.0540300 108.2875 233.3374
T1 diagnostic: E(MP2/Aug-CC-pVT2) E(MP3/Aug-CC-pVT2) E(PMP3/Aug-CC-pVT2) E(PMP3/Aug-CC-pVT2) E(UHF/Aug-CC-pVT2) E(UHF/Aug-CC-pVT2) E(UH662X/Aug-CC-PVT2) E(UH662X/Aug-CC-PVT2) Electronic state : C 1.4286 C 0.8080 C -0.4892 C -1.6720 0 -1.8624 0 -2.1933 0 2.6071 H 1.0226 C 1.341E H -0.7125 H -0.7125 H 0.35170 275.5859	<pre>(Hartree): -420.7737 0.020573 (Hartree): -420.72095 (Hartree): -420.72095 (Hartree): -420.72095 (Hartree): -420.7625 (Hartree): -420.7625 (Hartree): -421.7630 (Hartree): -421.45 2-A res (Angs): 009 -0.761649 286 0.406145 208 0.617197 006 0.827860 134 -0.311367 385 -1.369017 110 -1.019542 322 -1.570406 335 1.528230 332 -0.230656 336 1.506181 117 0.971458 359 1.658184 243 -1.912333 260 1.673752 263 1.329288 389 2.467235 15 (GHz): 3.1486200 15 frequencies (cm-1): 45.7261 299.0623</pre>	2382 663 693 1407 3098 5719 718 188619 0.387917 0.287379 1.011743 0.080720 -0.786966 -0.113317 -0.254484 0.984909 -0.552156 1.658873 1.647335 0.635324 -0.605961 -0.605961 -0.871014 0.005707 1.2674200	108.2875 233.3374 385.1109
Tl diagnostic: E(MP2/Aug-CC-pVT2) E(MP3/Aug-CC-pVT2) E(PMP3/Aug-CC-pVT2) E(PMP3/Aug-CC-pVT2) E(UHF/Aug-CC-PVT2) E(UHF/Aug-CC-PVT2) E(UHF/Aug-CC-PVT2) E(UHF/Aug-CC-PVT2) E(UHF/Aug-CC-PVT2) Electronic state : C 1.4286 C 0.4892 C -0.4892 C -0.4892 C -0.4892 C -0.4892 C -1.6722 D -2.1933 D 2.6071 H 1.0226 C 1.341E H -0.7125 H -0.4266 H -2.5862 H 0.7352 H 0.7352 H 0.7352 H 2.36170 Z 5.5859 433.3619	<pre>(Hartree): -420.7737 0.020573 (Hartree): -420.72095 (Hartree): -420.72095 (Hartree): -420.72016 (Hartree): -420.76216 (Hartree): -420.76216 (Hartree): -419.17690 (Hartree): -421.45 (Hartree): -421.45 (Hartr</pre>	2382 663 693 1407 3098 5719 718 188619 0.387917 0.287379 1.011743 0.080720 -0.786966 -0.113317 -0.254484 0.984909 -0.552156 1.658873 1.647335 0.635324 -0.605961 -0.60989 -1.449666 -0.871014 0.005707 1.2674200	108.2875 233.3374 385.1109 557.0090
T1 diagnostic: E(MP2/Aug-CC-pVT2) E(MP3/Aug-CC-pVT2) E(PMP3/Aug-CC-pVT2) E(PMP3/Aug-CC-pVT2) E(UHF/Aug-CC-pVT2) E(UHF/Aug-CC-pVT2) E(UH662X/Aug-CC-PVT2) E(UH662X/Aug-CC-PVT2) Electronic state : C 1.4286 C 0.8080 C -0.4892 C -1.6720 0 -1.8624 0 -2.1933 0 2.6071 H 1.0226 C 1.341E H -0.7125 H -0.7125 H 0.35170 275.5859	<pre>(Hartree): -420.7737 0.020573 (Hartree): -420.72095 (Hartree): -420.72095 (Hartree): -420.72095 (Hartree): -420.7625 (Hartree): -420.7625 (Hartree): -421.7630 (Hartree): -421.45 2-A res (Angs): 009 -0.761649 286 0.406145 208 0.617197 006 0.827860 134 -0.311367 385 -1.369017 110 -1.019542 322 -1.570406 335 1.528230 332 -0.230656 336 1.506181 117 0.971458 359 1.658184 243 -1.912333 260 1.673752 263 1.329288 389 2.467235 15 (GHz): 3.1486200 15 frequencies (cm-1): 45.7261 299.0623</pre>	2382 663 693 1407 3098 5719 718 188619 0.387917 0.287379 1.011743 0.080720 -0.786966 -0.113317 -0.254484 0.984909 -0.552156 1.658873 1.647335 0.635324 -0.605961 -0.605961 -0.605961 -0.605961 -0.605961 -0.605961 -0.871014 0.087707 1.2674200	108.2875 233.3374 385.1109
T1 diagnostic: E(MP2/Aug-CC-pVT2) E(MP2/Aug-CC-pVT2) E(MP3/Aug-CC-pVT2) E(PMP3/Aug-CC-pVT2) E(PUH7/Aug-CC-pVT2) E(UH6/Aug-CC-pVT2) E(UM662X/Aug-CC-PVT2) E(UM662X/Aug-CC-PVT2) Electronic state : Cartesian coordinat C 1.4286 C 0.6082 C -0.4892 C -1.6622 0 -2.1933 0 2.6071 H 1.0222 C 1.3415 H -0.7125 H -0.4266 H -2.5982 H -1.5176 H 0.7355 H 0.7355 Kotational constant Vibrational harmoni 26.7941 130.5170 275.5859 433.3619 615.4538 902.1129 1035.1859	<pre>(Hartree): -420.7737 0.020573 (Hartree): -420.72095 (Hartree): -420.72095 (Hartree): -420.72015 (Hartree): -420.72015 (Hartree): -420.7625 (Hartree): -419.17690 (Hartree): -421.45 (Hartree): -421.45 (Hartre</pre>	2382 663 693 1407 3098 5719 718 188619 0.387917 0.287379 1.011743 0.080720 -0.786966 -0.113317 -0.254484 0.984909 -0.552156 1.658873 1.647335 0.635324 -0.605961 -0.60989 -1.449666 -0.871014 0.005707 1.2674200	108.2875 233.3374 385.1109 557.0090 840.0362 984.3953 1089.2179
T1 diagnostic: E(MP2/Aug-CC-pVT2) E(MP3/Aug-CC-pVT2) E(MP3/Aug-CC-pVT2) E(PMP3/Aug-CC-pVT2) E(UNF/Aug-CC-pVT2) E(UNF/Aug-CC-pVT2) E(UN602X/Aug-CC-pVT2) E(UN602X/Aug-CC-pVT2) Electronic state : Cartesian coordinat C 1.4285 C 0.8062 C -0.4892 C -1.6720 0 -2.1933 0 2.6071 H 1.0222 C 1.3415 H -0.7125 H -0.4265 H -1.5177 H 2.8952 H 0.7352 H 0.755859 H 0.757 S859 H 0.5159 H 0.129 L 0.51859 H 0.129 L 0.51859 H 0.21129 L 0.51859 H 0.24548	<pre>(Hartree): -420.7737 0.020573 (Hartree): -420.7205 (Hartree): -420.7205 (Hartree): -420.7205 (Hartree): -420.7625 (Hartree): -420.7625 (Hartree): -419.17690 (Hartree): -421.45 (Hartree): -421.45 (Hartree</pre>	2382 663 693 1407 3098 5719 718 188619 0.387917 0.287379 1.011743 0.080720 -0.786966 -0.113317 -0.254484 0.984909 -0.552156 1.658873 1.647335 0.635324 -0.605961 -0.060989 -1.449666 -0.871014 0.005707 1.2674200	$108.2875 \\ 233.3374 \\ 385.1109 \\ 557.0090 \\ 840.0362 \\ 984.3953 \\ 1089.2179 \\ 1233.7179 \\$
T1 diagnostic: E(MP2/Aug-CC-pVT2) E(MP2/Aug-CC-pVT2) E(MP3/Aug-CC-pVT2) E(PMP3/Aug-CC-pVT2) E(PUH7/Aug-CC-pVT2) E(UH6/Aug-CC-pVT2) E(UM662X/Aug-CC-PVT2) E(UM662X/Aug-CC-PVT2) Electronic state : Cartesian coordinat C 1.4286 C 0.6082 C -0.4892 C -1.6622 0 -2.1933 0 2.6071 H 1.0222 C 1.3415 H -0.7125 H -0.4266 H -2.5982 H -1.5176 H 0.7355 H 0.7355 Kotational constant Vibrational harmoni 26.7941 130.5170 275.5859 433.3619 615.4538 902.1129 1035.1859	<pre>(Hartree): -420.7737 0.020573 (Hartree): -420.72095 (Hartree): -420.72095 (Hartree): -420.72015 (Hartree): -420.72015 (Hartree): -420.7625 (Hartree): -419.17690 (Hartree): -421.45 (Hartree): -421.45 (Hartre</pre>	2382 663 693 1407 3098 5719 718 188619 0.387917 0.287379 1.011743 0.080720 -0.786966 -0.113317 -0.254484 0.984909 -0.552156 1.658873 1.647335 0.635324 -0.605961 -0.605961 -0.60599 -1.449666 -0.871014 0.005707 1.2674200	108.2875 233.3374 385.1109 557.0090 840.0362 984.3953 1089.2179
T1 diagnostic: E(MP2/Aug-CC-pVT2) E(MP2/Aug-CC-pVT2) E(MP3/Aug-CC-pVT2) E(PMP3/Aug-CC-pVT2) E(UFMF/Aug-CC-pVT2) E(UFMF/Aug-CC-pVT2) E(UM62X/Aug-CC-pVT2) E(UM62X/Aug-CC-pVT2) Electronic state : Cartesian coordinat C 1.4286 C 0.8062 C -0.4892 C -1.6720 0 -2.1933 0 2.6071 H 1.0222 C 1.3416 H -0.7125 H -0.4266 H -2.5982 H -1.5177 H 2.8952 H 0.7352 H 0.7352 H 0.7352 H 0.7352 H 1.305170 275.5859 433.3619 615.4538 902.1129 1035.1859 1192.4548 1266.7941 1381.0377 1430.7164	<pre>(Hartree): -420.7737 0.020573 (Hartree): -420.72085 (Hartree): -420.72085 (Hartree): -420.72085 (Hartree): -420.7625 (Hartree): -420.7625 (Hartree): -419.17690 (Hartree): -421.45 (Hartree): -421.45 (Hartree</pre>	2382 663 693 1407 3098 5719 718 188619 0.387917 0.287379 1.011743 0.080720 -0.786966 -0.113317 -0.254484 0.984909 -0.552156 1.658873 1.647335 0.635324 -0.605961 -0.060989 -1.449666 -0.871014 0.005707 1.2674200	$108.2875 \\ 233.3374 \\ 385.1109 \\ 557.0090 \\ 840.0362 \\ 984.3953 \\ 1089.2179 \\ 1233.7179 \\ 1305.5584 \\ 1401.8280 \\ 1487.7331 \\ \end{cases}$
Tl diagnostic: E(MP2/Aug-CC-pVTZ) E(MP3/Aug-CC-pVTZ) E(MP3/Aug-CC-pVTZ) E(PMP3/Aug-CC-pVTZ) E(UHF/Aug-CC-pVTZ) E(UHF/Aug-CC-pVTZ) E(UHF/Aug-CC-pVTZ) E(UHF/Aug-CC-pVTZ) E(UHF/Aug-CC-pVTZ) E(UHF/Aug-CC-pVTZ) E(DHF/Au	<pre>(Hartree): -420.7737 0.020573 (Hartree): -420.72095 (Hartree): -420.72095 (Hartree): -420.72095 (Hartree): -420.7626 (Hartree): -420.7626 (Hartree): -421.45 2-4 res (Angs): 009 -0.761649 286 0.406145 086 0.406145 086 0.406145 088 0.617197 006 0.827860 134 -0.311367 185 -1.369017 110 -1.019542 122 -1.570406 135 1.528230 132 -0.230656 1.506181 217 0.971458 159 1.658184 423 -1.912333 260 1.673752 263 1.329288 189 2.467235 15 (GHz): 3.1486200 15 frequencies (cm-1): 45.7261 215.3615 299.0633 493.0776 807.4477 957.7869 1063.0966 1208.3106 1301.9615 1389.3788 1471.4674 1502.7339</pre>	2382 663 693 1407 3098 5719 718 188619 0.387917 0.287379 1.011743 0.080720 -0.786966 -0.113317 -0.254484 0.984909 -0.552156 1.658873 1.647335 0.635324 -0.605961 -0.605961 -0.605961 -0.60599 -1.449666 -0.871014 0.005707 1.2674200	$\begin{array}{c} 108.2875\\ 233.3374\\ 385.1109\\ 557.0090\\ 840.0362\\ 984.3953\\ 1089.2179\\ 1233.7179\\ 1305.5584\\ 1401.8280\\ 1487.7331\\ 1800.3064 \end{array}$
T1 diagnostic: E(MP2/Aug-CC-pVT2) E(MP2/Aug-CC-pVT2) E(MP3/Aug-CC-pVT2) E(PMP3/Aug-CC-pVT2) E(UFMF/Aug-CC-pVT2) E(UFMF/Aug-CC-pVT2) E(UM62X/Aug-CC-pVT2) E(UM62X/Aug-CC-pVT2) Electronic state : Cartesian coordinat C 1.4286 C 0.8062 C -0.4892 C -1.6720 0 -2.1933 0 2.6071 H 1.0222 C 1.3416 H -0.7125 H -0.4266 H -2.5982 H -1.5177 H 2.8952 H 0.7352 H 0.7352 H 0.7352 H 0.7352 H 1.305170 275.5859 433.3619 615.4538 902.1129 1035.1859 1192.4548 1266.7941 1381.0377 1430.7164	<pre>(Hartree): -420.7737 0.020573 (Hartree): -420.72085 (Hartree): -420.72085 (Hartree): -420.72085 (Hartree): -420.7625 (Hartree): -420.7625 (Hartree): -419.17690 (Hartree): -421.45 (Hartree): -421.45 (Hartree</pre>	2382 663 693 1407 3098 5719 718 188619 0.387917 0.287379 1.011743 0.080720 -0.786966 -0.113317 -0.254484 0.984909 -0.552156 1.65873 1.647335 0.635324 -0.605961 -0.60989 -1.449666 -0.871014 0.005707 1.2674200	$108.2875 \\ 233.3374 \\ 385.1109 \\ 557.0090 \\ 840.0362 \\ 984.3953 \\ 1089.2179 \\ 1233.7179 \\ 1305.5584 \\ 1401.8280 \\ 1487.7331 \\ \end{cases}$
T1 diagnostic: E(MP2/Aug-CC-pVTZ) E(MP2/Aug-CC-pVTZ) E(MP3/Aug-CC-pVTZ) E(PMP3/Aug-CC-pVTZ) E(PUH7/Aug-CC-pVTZ) E(UH6/Aug-CC-pVTZ) E(UH6/Aug-CC-pVTZ) E(UM062X/Aug-CC-PVTZ) Electronic state : Cartesian coordinat C 1.4285 C 0.6082 C -0.4892 C -1.6720 0 -2.1933 0 2.6071 H 1.0222 C 1.3415 H -0.4266 H -2.5982 H -1.5175 H 0.7352 H -1.5175 H 0.7352 H 1.3255 Rotational constant Vibrational harmoni 26.7941 130.5170 275.5859 433.3619 615.4538 902.1129 1035.1859 1192.4548 1266.7916 1381.0377 1430.7164 1490.5883 3046.1368	<pre>(Hartree): -420.7737 0.020573 (Hartree): -420.72085 (Hartree): -420.72085 (Hartree): -420.72085 (Hartree): -420.72045 (Hartree): -420.7625 (Hartree): -419.17690 (Hartree): -419.17690 (Hartree): -419.17690 (Hartree): -419.17690 (Hartree): -419.17690 (Hartree): -419.17690 (Hartree): -421.45 2-A (Hartree): -421.45 2-A 2-A (Hartree): -421.45 2-A 2-A 2-A 2-A 2-A 2-A 2-A 2-A 2-A 2-A</pre>	2382 663 693 1407 3098 5719 718 188619 0.387917 0.287379 1.011743 0.080720 -0.786966 -0.113317 -0.254484 0.984909 -0.552156 1.658873 1.647335 0.635324 -0.605961 -0.060989 -1.449666 -0.871014 0.005707 1.2674200	$\begin{array}{c} 108.2875\\ 233.3374\\ 385.1109\\ 557.0090\\ 840.0362\\ 984.3953\\ 1089.2179\\ 1233.7179\\ 1305.5584\\ 1401.8280\\ 1487.7331\\ 1800.3064\\ 3093.5697 \end{array}$

Zero-point correction (Hartree): 0.139390

	H2CH2OO.Elpto			
E(UM062X/		(Hartree): -421.48	5093535	
	state : 2-A			
Cartesian	coordinates		-0.547802	
c	-0.916644	-0.587870 0.407847	-0.192202	
c	0.248419		-1.068863	
c	1.585035		-0.362510	
Ō	1.784646		-0.010541	
0	2.857524		0.700195	
0	-2.797669		0.136247	
Н	-1.576378	-1.138501	-1.467638	
С	-1.090617	1.192064	1.078120	
Н	0.263101	0.147565	-1.962174	
Н	0.157778		-1.403676	
Н	2.415615		-1.002489	
н	1.620835		0.561719	
н	-2.868588		0.985637	
н	-0.462934		1.885350	
н	-2.122091	1.195651	1.433353	
Н	-0.812046		0.922256	
		GHz): 3.4451300		0.9883000
		requencies (cm-1)		
	6818	55.678		95.2414
	1272	225.6290		255.4193
	.1443	341.1793		386.6297
	.9443	500.712		568.1586
	1119	800.128		838.2699
	.8089	959.6360		1024.2254
	.3828	1067.127		1077.5407
	.2537	1223.490		1231.4619
	1074	1297.0730 1394.1162		1318.4225
	. 2345 . 6500	1470.736		1412.8135 1488.4428
	7162	1508.9518		1777.2567
	4882	3044.8136		3085.8243
	1926	3108.8349		3116.2341
	.7489	3215.3730		3874.7341
		(Hartree): 0.13957		001111011
			-	
HOCHCCH3CH	H2CH2OO.Elptt			
	H2CH2OO.Elptt			
~~~~~~			5062207	
E(UM062X/		(Hartree): -421.48	5062207	
E(UM062X/A Electronic	Aug-CC-pVTZ)	(Hartree): -421.4	5062207	
E(UM062X/ Electronic Cartesian C	Aug-CC-pVTZ) c state : 2-A coordinates 1.687998	(Hartree): -421.4 (Angs): -0.618795	5062207 0.492881	
E(UMO62X/A Electronic Cartesian C C	Aug-CC-pVTZ) c state : 2-A coordinates	(Hartree): -421.44 (Angs): -0.618795 0.416456		
E(UM062X/J Electronic Cartesian C C C C	Aug-CC-pVTZ) c state : 2-A coordinates 1.687998 0.915542 -0.259700	(Hartree): -421.48 (Angs): -0.618795 0.416456 0.749108	0.492881 0.192925 1.067999	
E(UM062X/A Electronic Cartesian C C C C C	Aug-CC-pVTZ) c state : 2-A coordinates 1.687998 0.915542 -0.259700 -1.591353	(Hartree): -421.44 (Angs): -0.618795 0.416456 0.749108 0.659142	0.492881 0.192925 1.067999 0.349459	
E(UM062X/A Electronic Cartesian C C C C C C C C C O	Aug-CC-pVTZ) c state : 2-A coordinates 1.687998 0.915542 -0.259700 -1.591353 -1.802077	(Hartree): -421.44 (Angs): -0.618795 0.416456 0.749108 0.659142 -0.723348	0.492881 0.192925 1.067999 0.349459 -0.011109	
E(UM062X/ Electronic Cartesian C C C C C C C C O 0 0	Aug-CC-pVTZ) : state : 2-A coordinates 1.687998 0.915542 -0.259700 -1.591353 -1.802077 -2.887151	(Hartree): -421.44 (Angs): -0.618795 0.416456 0.749108 0.659142 -0.723348 -0.874508	0.492881 0.192925 1.067999 0.349459 -0.011109 -0.704725	
E(UMO62X/J Electronic Cartesian C C C C C C C O 0 0	<pre>lug-CC-pVTZ) state : 2-A coordinates 1.687998 0.915542 -0.259700 -1.591353 -1.802077 -2.887151 2.769767</pre>	(Hartree): -421.44 (Angs): -0.618795 0.416456 0.749108 0.659142 -0.723348 -0.874508 -0.965716	0.492881 0.192925 1.067999 0.349459 -0.011109 -0.704725 -0.266504	
E(UM062X// Electronic Cartesian C C C C C C C 0 0 0 H	Lug-CC-pVTZ) state : 2-A coordinates 1.687998 0.915542 -0.259700 -1.591353 -1.802077 -2.887151 2.769767 1.492458	(Hartree): -421.44 (Angs): -0.618795 0.416456 0.749108 0.659142 -0.723348 -0.874508 -0.965716 -1.242616	0.492881 0.192925 1.067999 0.349459 -0.011109 -0.704725 -0.266504 1.357736	
E(UM062X/J Electronic Cartesian C C C C C 0 0 0 H C	Lug-CC-pVTZ) c state : 2-A coordinates 1.687998 0.915542 -0.259700 -1.591353 -1.802077 -2.887151 2.769767 1.492458 1.163201	(Hartree): -421.44 (Angs): -0.618795 0.416456 0.749108 0.659142 -0.72348 -0.874508 -0.965716 -1.242616 1.278087	0.492881 0.192925 1.067999 0.349459 -0.011109 -0.704725 -0.266504 1.357736 -1.009050	
E(UM062X/J Electronic Cartesian C C C C C C 0 0 0 H C H	Aug-CC-pVTZ) c state : 2-A coordinates 1.687998 0.915542 0.259700 -1.591353 -1.802077 -2.887151 2.769767 1.492458 1.63201 -0.285528	(Hartree): -421.44 (Angs): -0.618795 0.416456 0.749108 0.659142 -0.723348 -0.874508 -0.965716 -1.242616 1.278087 0.095656	0.492881 0.192925 1.067999 0.349459 -0.011109 -0.704725 -0.266504 1.357736 -1.009050 1.941473	
E(UM062X/I Electronic Cartesian C C C C C C 0 0 0 H H C H H	Aug-CC-PVT2) c state : 2-A coordinates 1.687998 0.915542 -0.259700 -1.591353 -1.802077 -2.887151 2.769767 1.492458 1.163201 -0.285528 -0.170140	(Hartree): -421.44 (Angs): -0.618795 0.416456 0.749108 0.659142 -0.723348 -0.874508 -0.965716 -1.242616 1.278087 0.095656 1.775429	0.492881 0.192925 1.067999 0.349459 -0.011109 -0.704725 -0.266504 1.357736 -1.009050 1.941473 1.437329	
E(UM062X/J Electronic Cartesian C C C C C O O O H H C H H H	lug-CC-pVTZ) 2 state : 2-A coordinates 1.687998 0.915542 -0.259700 -1.591353 1.802077 -2.887151 2.769767 1.492458 1.163201 -0.285528 -0.170140 -2.423692	(Hartree): -421.44 (Angs): -0.618795 0.416456 0.749108 0.659142 -0.723348 -0.874508 -0.965716 1.242616 1.278087 0.095656 1.775429 0.566840	0.492881 0.192925 1.067999 0.349459 -0.011109 -0.704725 -0.266504 1.357736 -1.009050 1.941473 1.437329 0.985921	
E (UM062X/J Electronic Cartesian C C C C C 0 0 0 H C H H H H H H	Aug-CC-pVTZ) c state : 2-A coordinates 1.687998 0.915542 -0.259700 -1.591353 -1.802077 -2.887151 2.769767 1.492458 1.163201 -0.285528 -0.170140 -2.423692 -1.613993	(Hartree): -421.44 (Angs): -0.618795 0.416456 0.749108 0.659142 -0.72348 -0.874508 -0.965716 -1.242616 1.278087 0.095656 1.775429 0.956840 1.241844	0.492881 0.192925 1.067999 0.349459 -0.011109 -0.704725 -0.266504 1.357736 -1.009050 1.941473 1.437329 0.985921 -0.570464	
E(UM062X/J Electronic Cartesian C C C C C C O O O H H C H H H H H	Aug-CC-PVT2) s state : 2-A coordinates 1.687998 0.915542 -0.259700 -1.591353 -1.802077 -2.887151 2.769767 1.492458 1.163201 -0.285528 -0.170140 -2.422692 -1.613993 3.198522	(Hartree): -421.44 (Angs): -0.618795 0.416456 0.749108 0.659142 -0.723348 -0.874508 -0.965716 -1.242616 1.278087 0.095656 1.775429 0.956840 1.241844 -1.736052	0.492881 0.192925 1.067999 0.349459 -0.011109 -0.704725 -0.266504 1.357736 -1.009050 1.941473 1.437329 0.985921 -0.570464 0.107991	
E(UM062X// Electronic Cartesian C C C C C O O O U H C H H H H H H H	lug-CC-pVTZ) 2 state : 2-A coordinates 1.687998 0.915542 -0.259700 -1.591353 1.802077 -2.887151 2.769767 1.492458 1.163201 -0.285528 -0.170140 -2.423692 -1.613993 3.198522 2.139415	(Hartree): -421.44 (Angs): -0.618795 0.416456 0.749108 0.659142 -0.723348 -0.965716 -1.242616 1.278087 0.095656 1.775429 0.956840 1.241844 -1.736052 1.075352	0.492881 0.192925 1.067999 0.349459 -0.011109 -0.704725 -0.266504 1.357736 -1.009050 1.941473 1.437329 0.985921 -0.570464 0.107991 -1.441349	
E (UM062X/J Electronic Cartesian C C C C C O O O H C H H H H H H H H H	lug-CC-pVTZ) 2 state : 2-A coordinates 1.687998 0.915542 -0.259700 -1.591353 1.802077 -2.887151 2.769767 1.492458 1.163201 -0.285528 -0.170140 -2.423692 -1.613993 3.198522 2.139415	(Hartree): -421.44 (Angs): -0.618795 0.416456 0.749108 0.659142 -0.723348 -0.965716 -1.242616 1.278087 0.095656 1.775429 0.956840 1.241844 -1.736052 1.075352	0.492881 0.192925 1.067999 0.349459 -0.011109 -0.704725 -0.266504 1.357736 -1.009050 1.941473 1.437329 0.985921 -0.570464 0.107991 -1.441349	
E (UM062X/J Electronic Cartesian C C C C C O O O H H H H H H H H H H H	Aug-CC-pVTZ) c state : 2-A coordinates 1.687998 0.915542 -0.259700 -1.591353 -1.802077 -2.887151 2.769767 1.492458 1.63201 -0.285528 -0.170140 -2.423692 -1.613993 3.198522 2.139415 1.111298 0.413215	(Hartree): -421.44 (Angs): -0.618795 0.416456 0.749108 0.659142 -0.723348 -0.874508 -0.965716 -1.242616 1.278087 0.095656 1.775429 0.956840 1.241844 -1.736052 1.075352 2.335820 1.102318	0.492881 0.192925 1.067999 0.349459 -0.011109 -0.704725 -0.266504 1.357736 -1.009050 1.941473 1.437329 0.985921 -0.570464 0.107991 -1.441349 -0.741319 -1.783897	0 9739700
E (UM062X// Electronic Cartesian C C C C C O O O O H C H H H H H H H H H	lug-CC-pVTZ) state: 2-A coordinates 1.687998 0.915542 -0.259700 -1.591353 1.802077 -2.887151 2.769767 1.492458 1.163201 -0.285528 -0.170140 -2.423692 -1.613993 3.198522 2.139415 1.111298 0.413215 constants (	(Hartree): -421.44 (Angs): -0.618795 0.416456 0.749108 0.659142 -0.72348 -0.965716 -1.2242616 1.278087 0.095656 1.775429 0.956840 1.241844 -1.736052 1.075352 2.335820 1.102318 (GHz): 3.4577100	0.492881 0.192925 1.067999 0.349459 -0.011109 -0.704725 -0.266504 1.357736 -1.009050 1.941473 1.437329 0.985921 -0.570464 0.107991 -1.441349 -0.741319 -1.783897 0.10502500	0.9739700
E (UM062X// Electronic Cartesian C C C C C C O O O H H H H H H H H H H H	lug-CC-pVTZ) state: 2-A coordinates 1.687998 0.915542 -0.259700 -1.591353 1.802077 -2.887151 2.769767 1.492458 1.163201 -0.285528 -0.170140 -2.423692 -1.613993 3.198522 2.139415 1.111298 0.413215 constants (	(Hartree): -421.44 (Angs): -0.618795 0.416456 0.749108 0.659142 -0.723348 -0.874508 -0.965716 -1.242616 1.278087 0.095656 1.775429 0.956840 1.241844 -1.736052 1.075352 2.335820 1.102318	0.492881 0.192925 1.067999 0.349459 -0.011109 -0.704725 -0.266504 1.357736 -1.009050 1.941473 1.437329 0.985921 -0.570464 0.107991 -1.441349 -0.741319 -1.783887 0 1.0502500	
E (UM062X/J Electronic Cartesian C C C C C C O O O H H H H H H H H H H H	Aug-CC-pVTZ) c state : 2-A coordinates 1.687998 0.915542 -0.259700 -1.591353 -1.802077 -2.887151 2.769767 1.492458 1.163201 -0.285528 -0.170140 -2.423692 2.139415 1.111298 0.413215 1.constants ( 1.harmonic f 8590	(Hartree): -421.44 (Angs): -0.618795 0.416456 0.749108 0.659142 -0.72348 -0.874508 -0.965716 -1.242616 1.278087 0.095656 1.775429 0.956840 1.241844 -1.736052 1.075352 2.335820 1.102318 (GHz): 3.4577100 (requencies (cm-1) 56.3094	0.492881 0.192925 1.067999 0.349459 -0.011109 -0.704725 -0.266504 1.357736 -1.009050 1.941473 1.437329 0.985921 -0.570464 0.107991 -1.441349 -0.741319 -1.783897 0 1.0502500	95.1152
E(UM062X/ Electronic Cartesian C C C C C C O O O O H C H H H H H H H H	Aug-CC-PVTZ) 2 state : 2-A coordinates 1.687998 0.915542 -0.259700 -1.591353 -1.802077 -2.887151 2.769767 1.492458 1.163201 -0.285528 -0.170140 -2.423692 -1.613993 3.198522 2.139415 1.111298 0.413215 1.constants ( al harmonic f	(Hartree): -421.44 (Angs): -0.618795 0.416456 0.749108 0.659142 -0.723348 -0.874508 -0.965716 -1.242616 1.278087 0.095656 1.775429 0.0956840 1.241844 -1.736052 2.335820 1.102318 (GHz): 3.4577100 requencies (cm-1)	0.492881 0.192925 1.067999 0.349459 -0.011109 -0.704725 -0.266504 1.367736 -1.009050 1.941473 1.437329 0.985921 -0.570464 0.107991 -1.441349 -0.741319 -1.783897 1.0502500	
E (UM062X// Electronic Cartesian C C C C C C O O O H H H H H H H H H H H	lug-CC-pVTZ) state: 2-A coordinates 1.687998 0.915542 -0.259700 -1.591353 1.802077 -2.887151 2.769767 1.492458 1.163201 -0.285528 0.170140 -2.423692 -1.613993 3.198522 2.139415 1.111298 0.413215 1.011215 1.111298 0.413215 1.011215 1.011215 1.011215 1.011215 1.011215 1.011215 1.011215 1.011215 1.011215 1.011215 1.011215 1.011215 1.011215 1.011215 1.011215 1.011215 1.011215 1.011215 1.011215 1.011215 1.011215 1.011215 1.011215 1.011215 1.011215 1.011215 1.011215 1.011215 1.011215 1.011215 1.011215 1.011215 1.011215 1.011215 1.011215 1.011215 1.011215 1.011215 1.011215 1.011215 1.011215 1.011215 1.011215 1.011215 1.011215 1.011215 1.011215 1.011215 1.011215 1.011215 1.011215 1.011215 1.011215 1.011215 1.011215 1.011215 1.011215 1.011215 1.011215 1.011215 1.011215 1.011215 1.011215 1.011215 1.01125 1.01125 1.01125 1.01125 1.01125 1.01125 1.01125 1.01125 1.01125 1.01125 1.01125 1.01125 1.01125 1.01125 1.01125 1.01125 1.01125 1.01125 1.01125 1.01125 1.01125 1.01125 1.01125 1.01125 1.01125 1.01125 1.01125 1.01125 1.01125 1.01125 1.01125 1.01125 1.01125 1.01125 1.01125 1.01125 1.01125 1.01125 1.01125 1.01125 1.01125 1.01125 1.01125 1.01125 1.01125 1.01125 1.01125 1.01125 1.01125 1.01125 1.01125 1.01125 1.01125 1.01125 1.01125 1.01125 1.01125 1.01125 1.01125 1.01125 1.01125 1.01125 1.01125 1.01125 1.01125 1.01125 1.01125 1.01125 1.01125 1.01125 1.01125 1.01125 1.01125 1.01125 1.01125 1.01125 1.01125 1.01125 1.01125 1.01125 1.01125 1.01125 1.01125 1.01125 1.01125 1.01125 1.01125 1.01125 1.01125 1.01125 1.01125 1.01125 1.01125 1.01125 1.01125 1.01125 1.01125 1.01125 1.01125 1.01125 1.01125 1.01125 1.01125 1.01125 1.01125 1.01125 1.01125 1.01125 1.01125 1.01125 1.01125 1.01125 1.01125 1.01125 1.01125 1.01125 1.01125 1.01125 1.01125 1.01125 1.01125 1.01125 1.01125 1.01125 1.01125 1.01125 1.01125 1.01125 1.01125	(Hartree): -421.44 (Angs): -0.618795 0.416456 0.749108 0.659142 -0.72348 -0.965716 -1.222616 1.278087 0.095656 1.775429 0.956840 1.241844 -1.736052 2.335820 1.102318 (GHz): 3.4577100 (requencies (cm-1) 56.3094 229.9982	0.492881 0.192925 1.067999 0.349459 -0.011109 -0.704725 -0.266504 1.357736 -1.009050 1.941473 1.437329 0.985921 -0.570464 0.107991 -1.441349 -0.741319 -1.783897 0 1.0502500	95.1152 233.0775
E(UM062X/I Electronic Cartesian C C C C C C C O O O H H H H H H H H H H	Aug-CC-pVTZ) 2 state : 2-A coordinates 1.687998 0.915542 -0.259700 -1.591353 1.802077 -2.887151 2.769767 1.492458 1.163201 -0.285528 -0.170140 -2.423692 -1.613993 3.198522 2.139415 1.111298 0.413215 1.011298 1.11298 0.413215 1.011298 0.413215 1.011298 0.413215 1.011298 0.413215 1.011298 0.413215 1.011298 0.413215 1.011298 0.413215 1.011298 0.413215 1.011298 0.413215 1.011298 0.413215 1.011298 0.413215 1.011298 0.413215 1.011298 0.413215 1.011298 0.413215 1.011298 0.413215 1.011298 0.413215 1.011298 0.413215 1.011298 0.413215 1.011298 0.413215 1.011298 0.413215 1.011298 0.413215 1.011298 0.413215 1.011298 0.413215 1.011298 0.413215 1.011298 0.413215 1.011298 0.413215 1.011298 0.413215 1.011298 0.413215 1.011298 0.413215 1.011298 0.413215 1.011298 0.413215 1.011298 0.413215 1.011298 0.413215 1.011298 0.413215 1.011298 0.413215 1.011298 0.413215 1.011298 0.413215 1.011298 0.413215 1.011298 0.413215 1.011298 0.413215 1.011298 0.413215 1.011298 0.413215 1.011298 0.413215 1.011298 0.413215 1.011298 0.413215 1.011298 0.413215 1.011298 0.413215 1.011298 0.413215 1.011298 0.413215 1.011298 0.413215 1.011298 0.413215 1.011298 0.413215 1.011298 0.413215 1.011298 0.413215 1.011298 0.413215 1.011298 0.413215 1.011298 0.413215 1.011298 0.413215 1.011298 0.413215 1.011298 1.011298 1.011298 1.011298 1.011298 1.011298 1.011298 1.011298 1.011298 1.011298 1.011298 1.011298 1.011298 1.011298 1.011298 1.011298 1.011298 1.011298 1.011298 1.011298 1.011298 1.011298 1.011298 1.011298 1.011298 1.011298 1.011298 1.011298 1.011298 1.011298 1.011298 1.011298 1.011298 1.011298 1.011298 1.011298 1.011298 1.011298 1.011298 1.011298 1.011298 1.011298 1.011298 1.011298 1.011298 1.011298 1.011298 1.011298 1.011298 1.011298 1.011298 1.011298 1.011298 1.011298 1.011298 1.011298 1.011298 1.011298 1.011298 1.011298 1.011298 1.011298 1.011298 1.011298	(Hartree): -421.44 (Angs): -0.618795 0.416456 0.749108 0.659142 -0.723348 -0.874508 -0.965716 -1.242616 1.278087 0.095656 1.775429 0.956840 1.241844 -1.736052 1.075352 2.335820 1.102318 (GHz): 3.4577100 requencies (cm-1) 56.3091 229.9982 281.8680	0.492881 0.192925 1.067999 0.349459 -0.011109 -0.704725 -0.266504 1.357736 -1.009050 1.941473 1.437329 0.985921 0.985921 -0.570464 0.107991 -1.441349 -0.741319 -1.783897 0.1.0502500	95.1152 233.0775 379.0604
E(UM062X/I Electronic Cartesian C C C C C C 0 0 0 0 H C C H H H H H H H	<pre>lug-CC-pVTZ) c state : 2-A coordinates 1.687998 0.915542 -0.259700 -1.591353 -1.802077 -2.887151 2.769767 1.492458 1.163201 -0.285528 -0.170140 -2.423692 -1.613993 3.198522 2.139415 2.139415 constants ( 1.harmonic f 8590 4504 8611 0224</pre>	(Hartree): -421.44 (Angs): -0.618795 0.416456 0.749108 0.659142 -0.72348 -0.874508 -0.965716 -1.242616 1.278087 0.095656 1.775429 0.956840 1.241844 -1.736052 1.075352 2.335820 1.102318 (GHz): 3.4577100 (requencies (cm-1) 56.3094 229.998 2281.8684 473.3075	0.492881 0.192925 1.067999 0.349459 -0.011109 -0.704725 -0.266504 1.357736 -1.009050 1.941473 1.437329 0.985921 -0.570464 0.107991 -1.441349 -0.741319 -1.78387 0.1.0502500 55	95.1152 233.0775 379.0604 569.5506 835.2397
E(UM062X/I Electronic Cartesian C C C C C C 0 0 0 0 H C C H H H H H H H	<pre>lug-CC-pVTZ) c state : 2-A coordinates 1.687998 0.915542 -0.259700 -1.591353 1.802077 -2.887151 2.769767 1.492458 1.163201 -0.285528 -0.170140 -2.423692 -1.613993 3.198522 2.139415 1.111298 0.413215 1.011298 0.413215 1.011298 0.413215 1.011298 0.413215 1.011298 0.413215 1.011298 0.413215 1.011298 0.413215 1.011298 0.413215 1.011298 0.413215 1.011298 0.413215 1.011298 0.413215 1.011298 0.413215 1.011298 0.413215 1.011298 0.413215 1.011298 0.413215 1.011298 0.413215 1.011298 0.413215 1.011298 0.413215 1.011298 0.413215 1.011298 1.011298 0.413215 1.011298 0.413215 1.011298 0.413215 1.011298 0.413215 1.011298 0.413215 1.011298 0.413215 1.011298 0.413215 1.011298 0.413215 1.011298 0.413215 1.011298 0.413215 1.011298 0.413215 1.011298 0.413215 1.011298 0.413215 1.011298 0.413215 1.011298 0.413215 1.011298 0.413215 1.011298 0.413215 1.011298 0.413215 1.011298 0.413215 1.011298 0.413215 1.011298 0.413215 1.011298 0.413215 1.011298 0.413215 1.011298 0.413215 1.011298 0.413215 1.011298 0.413215 1.011298 0.413215 1.011298 0.413215 1.011298 0.413215 1.011298 0.413215 1.011298 0.413215 1.011298 0.413215 1.01298 1.01298 1.01298 1.01298 1.01298 1.01298 1.01298 1.01298 1.01298 1.01298 1.01298 1.01298 1.01298 1.01298 1.01298 1.01298 1.01298 1.01298 1.01298 1.01298 1.01298 1.01298 1.01298 1.01298 1.01298 1.01298 1.01298 1.01298 1.01298 1.01298 1.01298 1.01298 1.01298 1.01298 1.01298 1.01298 1.01298 1.01298 1.01298 1.01298 1.01298 1.01298 1.01298 1.01298 1.01298 1.01298 1.01298 1.01298 1.01298 1.01298 1.01298 1.01298 1.01298 1.01298 1.01298 1.01298 1.01298 1.01298 1.01298 1.01298 1.01298 1.01298 1.01298 1.01298 1.01298 1.01298 1.01298 1.01298 1.01298 1.01298 1.01298 1.01298 1.01298 1.01298 1.01298 1.01298 1.01298 1.01298 1.01298 1.01298 1.01298 1.01298 1.01298 1.01298 1.01298 1.01298 1.01298 1.01298 1.01298 1.01298 1.</pre>	(Hartree): -421.44 (Angs): -0.618795 0.416456 0.749108 0.659142 -0.7234& -0.965716 -1.222616 1.278087 0.095656 1.775429 0.956840 1.241844 -1.736052 2.335820 1.102318 (GHz): 3.4577100 (requencies (cm-1) 56.309( 229.998) 221.868( 473.3074 808.7274	0.492881 0.192925 1.067999 0.349459 -0.011109 -0.704725 -0.266504 1.357736 -1.009050 1.941473 1.437329 0.985921 -0.570464 0.107991 -1.441349 -0.741319 -1.783897 0 1.0502500 5 2	95.1152 233.0775 379.0604 569.5506
E(UM062X// Electronic Cartesian C C C C C C C 0 0 0 H H H H H H H H H H	<pre>lug-CC-pVTZ) c state : 2-A coordinates 1.687998 0.915542 -0.259700 -1.591353 -1.802077 -2.887151 2.769767 1.492458 1.163201 -0.285528 -0.170140 -2.423692 -1.613993 3.198522 2.139415 1.111298 0.413215 1.111298 0.413215 constants ( 1 harmonic f 8590 4504 8611 0224 1604 .7905 1236</pre>	(Hartree): -421.44 (Angs): -0.618795 0.416456 0.749108 0.659142 -0.723348 -0.874508 -0.965716 -1.242616 1.278087 0.095656 1.775429 0.956840 1.241844 -1.736052 1.075352 2.335820 1.102318 (GHz): 3.4577100 requencies (cm-1) 56.309 229.998 281.8680 473.307 808.7277 959.891	0.492881 0.192925 1.067999 0.349459 -0.011109 -0.704725 -0.266504 1.357736 -1.009050 1.941473 1.437329 0.985921 0.985921 -0.570464 0.107991 -1.441349 -0.741319 -1.783897 0.1.0502500	95.1152 233.0775 379.0604 569.5506 835.2397 1022.4905
E(UM062X/J Electronic Cartesian C C C C C C C C C C C C C C C C C C C	<pre>lug-CC-pVT2) state: 2-# coordinates 1.687998 0.915542 -0.259700 -1.591353 1.802077 -2.887151 2.769767 -2.887151 2.769767 1.492458 1.163201 -0.285528 0.170140 -2.423692 -1.613993 3.198522 2.139415 1.111298 0.413215 1.01214 lammonic f 8590 4504 8611 0224 1604 7905 1236 3981</pre>	(Hartree): -421.44 (Angs): -0.618795 0.416456 0.749108 0.659142 -0.72348 -0.874508 -0.965716 -1.242616 1.278087 0.095656 1.775429 0.095656 1.775429 0.0956840 1.241844 -1.736052 1.075352 2.335820 1.102318 (GHz): 3.4577100 (requencies (cm-1) 56.309 229.9983 221.8684 473.3074 808.7274 959.8911 1073.0370	0.492881 0.192925 1.067999 0.349459 -0.011109 -0.704725 -0.266504 1.357736 -1.009050 1.941473 1.437329 0.985921 -0.570464 0.107991 -1.441349 -0.741319 -1.783897 0.1.0502500 -1.0502500 -1.0502500 -1.0502500 -1.0502500 -1.0502500 -1.0502500 -1.0502500 -1.0502500 -1.0502500 -1.0502500 -1.0502500 -1.0502500 -1.0502500 -1.0502500 -1.0502500 -1.0502500 -1.0502500 -1.0502500 -1.0502500 -1.0502500 -1.0502500 -1.0502500 -1.0502500 -1.0502500 -1.0502500 -1.0502500 -1.0502500 -1.0502500 -1.0502500 -1.0502500 -1.0502500 -1.0502500 -1.0502500 -1.0502500 -1.0502500 -1.0502500 -1.0502500 -1.0502500 -1.0502500 -1.0502500 -1.0502500 -1.0502500 -1.0502500 -1.0502500 -1.0502500 -1.0502500 -1.0502500 -1.0502500 -1.0502500 -1.0502500 -1.0502500 -1.0502500 -1.0502500 -1.0502500 -1.0502500 -1.0502500 -1.0502500 -1.0502500 -1.0502500 -1.0502500 -1.0502500 -1.0502500 -1.0502500 -1.0502500 -1.0502500 -1.0502500 -1.0502500 -1.0502500 -1.0502500 -1.0502500 -1.0502500 -1.0502500 -1.0502500 -1.0502500 -1.0502500 -1.0502500 -1.0502500 -1.0502500 -1.0502500 -1.0502500 -1.0502500 -1.0502500 -1.0502500 -1.0502500 -1.0502500 -1.0502500 -1.0502500 -1.0502500 -1.0502500 -1.0502500 -1.0502500 -1.0502500 -1.0502500 -1.0502500 -1.0502500 -1.0502500 -1.0502500 -1.0502500 -1.0502500 -1.0502500 -1.0502500 -1.0502500 -1.0502500 -1.0502500 -1.0502500 -1.0502500 -1.0502500 -1.0502500 -1.0502500 -1.0502500 -1.0502500 -1.0502500 -1.0502500 -1.0502500 -1.0502500 -1.0502500 -1.0502500 -1.0502500 -1.0502500 -1.0502500 -1.0502500 -1.0502500 -1.0502500 -1.0502500 -1.0502500 -1.0502500 -1.0502500 -1.0502500 -1.0502500 -1.0502500 -1.0502500 -1.0502500 -1.0502500 -1.0502500 -1.0502500 -1.0502500 -1.0502500 -1.0502500 -1.0502500 -1.0502500 -1.0502500 -1.0502500 -1.0502500 -1.0502500 -1.0502500 -1.0502500 -1.0502500 -1.0502500 -1.0502500 -1.0502500 -1.0502500 -1.0502500 -1.0502500 -1.0502500 -1.0502	95.1152 233.0775 379.0604 569.5506 835.2397 1022.4905 1076.6099
E(UM062X/ Electronic Cartesian C C C C C C C C C C C C C C C C C C C	<pre>lug-CC-pVTZ) cstate : 2-A coordinates 1.687998 0.915542 -0.259700 -1.591353 1.802077 -2.887151 2.769767 1.492458 1.163201 -0.285528 -0.170140 -2.423692 -1.613993 3.198522 2.139415 1.111298 0.413215 1.0413215 1.0413215 1.0413215 1.0413215 1.0413215 1.0413215 1.0413215 1.0413215 1.0413215 1.0413215 1.0413215 1.0413215 1.0413215 1.0413215 1.0413215 1.0413215 1.0413215 1.0413215 1.0413215 1.0413215 1.0413215 1.0413215 1.0413215 1.0413215 1.0413215 1.0413215 1.0413215 1.0413215 1.0413215 1.0413215 1.0413215 1.0413215 1.0413215 1.0413215 1.0413215 1.0413215 1.0413215 1.0413215 1.0413215 1.0413215 1.0413215 1.0413215 1.0413215 1.0413215 1.0413215 1.0413215 1.0413215 1.0413215 1.0413215 1.0413215 1.0413215 1.0413215 1.0413215 1.0413215 1.0413215 1.0413215 1.0413215 1.0413215 1.0413215 1.0413215 1.0413215 1.0413215 1.0413215 1.0413215 1.0413215 1.0413215 1.0413215 1.0413215 1.0413215 1.0413215 1.0413215 1.0413215 1.0413215 1.0413215 1.0413215 1.0413215 1.0413215 1.0413215 1.0413215 1.0413215 1.0413215 1.0413215 1.0413215 1.0413215 1.0413215 1.0413215 1.0413215 1.0413215 1.0413215 1.0413215 1.0413215 1.0413215 1.0413215 1.0413215 1.0413215 1.0413215 1.0413215 1.0413215 1.0413215 1.0413215 1.0413215 1.0413215 1.0413215 1.0413215 1.0413215 1.0413215 1.0413215 1.0413215 1.0413215 1.0413215 1.0413215 1.0413215 1.0413215 1.0413215 1.0413215 1.0413215 1.0413215 1.0413215 1.0413215 1.0413215 1.0413215 1.0413215 1.0413215 1.0413215 1.0413215 1.0413215 1.0413215 1.0413215 1.0413215 1.0413215 1.0413215 1.0413215 1.0413215 1.0413215 1.0413215 1.0413215 1.0413215 1.0413215 1.0413215 1.0413215 1.0413215 1.0413215 1.0413215 1.0413215 1.0413215 1.0413215 1.0413215 1.0413215 1.0413215 1.0413215 1.0413215 1.0413215 1.0413215 1.0413215 1.0413215 1.0413215 1.0413215 1.0413215 1.0415215 1.0415215 1.0415215 1.0415215 1.0415215 1.0415215 1.0415215 1.0415215 1.0415215 1.0415215 1.0415215 1.0415215 1.0415215 1.0415215 1.0415215 1.0415215 1.0415215 1.0415215 1.0415215 1.0415215 1.0415215 1.0415215 1.0415215 1.0415215 1.0415215 1.0415215 1.0</pre>	(Hartree): -421.44 (Angs): -0.618795 0.416456 0.749108 0.659142 -0.723348 -0.965716 -1.242616 1.278087 0.095656 1.775429 0.956840 1.241844 -1.736052 1.075352 2.335820 0.1.102318 (GHz): 3.4577100 (requencies (cm-1) 56.3099 229.998 281.868( 473.3077) 808.7274 959.891 1073.0370	0.492881 0.192925 1.067999 0.349459 -0.011109 -0.704725 -0.266504 1.357736 -1.009050 1.941473 1.437329 0.985921 -0.570464 0.107991 -1.441349 -0.741319 -1.783897 0 1.0502500 -2.200 -3.400 -3.400 -3.400 -3.400 -3.400 -3.400 -3.400 -3.400 -3.400 -3.400 -3.400 -3.400 -3.400 -3.400 -3.400 -3.400 -3.400 -3.400 -3.400 -3.400 -3.400 -3.400 -3.400 -3.400 -3.400 -3.400 -3.400 -3.400 -3.400 -3.400 -3.400 -3.400 -3.400 -3.400 -3.400 -3.400 -3.400 -3.400 -3.400 -3.400 -3.400 -3.400 -3.400 -3.400 -3.400 -3.400 -3.400 -3.400 -3.400 -3.400 -3.400 -3.400 -3.400 -3.400 -3.400 -3.400 -3.400 -3.400 -3.400 -3.400 -3.400 -3.400 -3.400 -3.400 -3.400 -3.400 -3.400 -3.400 -3.400 -3.400 -3.400 -3.400 -3.400 -3.400 -3.400 -3.400 -3.400 -3.400 -3.400 -3.400 -3.400 -3.400 -3.400 -3.400 -3.400 -3.400 -3.400 -3.400 -3.400 -3.400 -3.400 -3.400 -3.400 -3.400 -3.400 -3.400 -3.400 -3.400 -3.400 -3.400 -3.400 -3.400 -3.400 -3.400 -3.400 -3.400 -3.400 -3.400 -3.400 -3.400 -3.400 -3.400 -3.400 -3.400 -3.400 -3.400 -3.400 -3.4000 -3.4000 -3.4000 -3.4000 -3.4000 -3.4000 -3.4000 -3.4000 -3.4000 -3.4000 -3.4000 -3.4000 -3.4000 -3.4000 -3.4000 -3.4000 -3.4000 -3.4000 -3.4000 -3.4000 -3.4000 -3.4000 -3.4000 -3.4000 -3.4000 -3.4000 -3.4000 -3.4000 -3.4000 -3.4000 -3.4000 -3.4000 -3.4000 -3.4000 -3.4000 -3.4000 -3.4000 -3.4000 -3.4000 -3.4000 -3.4000 -3.4000 -3.4000 -3.4000 -3.4000 -3.4000 -3.4000 -3.4000 -3.4000 -3.4000 -3.4000 -3.4000 -3.4000 -3.4000 -3.4000 -3.4000 -3.4000 -3.4000 -3.4000 -3.4000 -3.4000 -3.4000 -3.4000 -3.4000 -3.4000 -3.4000 -3.4000 -3.4000 -3.4000 -3.4000 -3.4000 -3.4000 -3.4000 -3.4000 -3.4000 -3.4000 -3.4000 -3.4000 -3.4000 -3.4000 -3.4000 -3.4000 -3.4000 -3.4000 -3.4000 -3.4000 -3.4000 -3.4000 -3.4000 -3.4000 -3.4000 -3.4000 -3.4000 -3.4000 -3.40000 -3.40000 -3.40000 -3.400000 -3.40000 -3.40000 -3.4	$\begin{array}{r} 95.1152\\ 233.0775\\ 379.0604\\ 569.5506\\ 835.2397\\ 1022.4905\\ 1076.6099\\ 1234.9150\end{array}$
E(UM062X/ Electronic Cartesian C C C C C C C C C C C C C C C C C C C	<pre>lug-CC-pVTZ) c state : 2-A coordinates 1.687998 0.915542 -0.259700 -1.591353 -1.802077 -2.887151 2.769767 1.492458 1.163201 -0.285528 -0.170140 -2.423692 -1.613993 3.198522 2.139415 1.111298 0.413215 1.111298 0.413215 1.011298 0.413215 1.011298 0.413215 1.01294 1604 19224 1604 1905 1236 3981 3578 6717</pre>	(Hartree): -421.44 (Angs): -0.618795 0.416456 0.749108 0.659142 -0.723348 -0.874508 -0.965716 1.242616 1.278087 0.095656 1.775429 0.956840 1.241844 -1.736052 1.075352 2.335820 1.102318 (GHz): 3.4577100 requencies (cm-1) 56.309 229.9982 281.8680 473.3074 808.7277 959.8911 1073.0370 1207.279 1297.3685	0.492881 0.192925 1.067999 0.349459 -0.011109 -0.704725 -0.266504 1.357736 -1.009050 1.941473 1.437329 0.985921 0.985921 -0.570464 0.107991 -1.441349 -0.741319 -1.783897 0.1.0502500	95.1152 233.0775 379.0604 569.5506 835.2397 1022.4905 1076.6099 1234.9150 1306.2990
E(UM062X/I Electronic Cartesian C C C C C C C C C C C C C C C C C C C	<pre>lug-CC-pVT2) state: 2-# coordinates 1.687998 0.915542 -0.259700 -1.591353 -1.802077 -2.887151 2.769767 -1.492458 1.163201 -0.285528 0.413215 1.11298 0.413215 1.11298 0.413215 1.00224 11 harmonic f 85590 4504 8611 0224 1604 7905 1236 3981 3578 6717 2372</pre>	(Hartree): -421.44 (Angs): -0.618795 0.416456 0.749108 0.659142 -0.72348 -0.874508 -0.965716 -1.242616 1.278087 0.095656 1.775429 0.956540 1.241844 -1.736052 2.335820 1.102318 (GHz): 3.4577100 (requencies (cm-1)) 56.3099 229.9983 281.8684 473.3077 808.7274 959.8911 1073.0370 1207.2799 1297.3688 1387.5144	0.492881 0.192925 1.067999 0.349459 -0.011109 -0.704725 -0.266504 1.357736 -1.009050 1.941473 1.437329 0.985921 -0.570464 0.107991 -1.441349 -0.741319 -1.783897 1.0502500 5 2 0 5 3 4 9 5 3 4 9 5 3 4 9 5 5 5 5 5 5 5 5 5 5 5 5 5	95.1152 233.0775 379.0604 569.5506 835.2397 1022.4905 1076.6099 1234.9150 1306.2990 1402.9185
E(UM062X/ Electronic Cartesian C C C C C C C C C C C C C C C C C C C	<pre>lug-CC-pVTZ) cstate: 2-A coordinates 1.687998 0.915542 -0.259700 -1.591353 1.802077 -2.887151 2.769767 1.492458 1.163201 -0.285528 -0.170140 -2.422692 -1.613993 3.198522 2.139415 1.111298 0.413215 constants ( lh harmonic f 8590 8611 0224 1604 7905 1236 3981 3578 6717 2372 0623</pre>	(Hartree): -421.44 (Angs): -0.618795 0.416456 0.749108 0.659142 -0.72348 -0.965716 -1.242616 1.278087 0.095656 1.775429 0.956840 1.241844 -1.736052 1.075352 2.335820 0.1.102318 (GHz): 3.4577100 (requencies (cm-1) 56.309 229.998 281.668 473.3077 808.7274 959.891 1073.0377 1207.2794 1297.368 1387.5144 1469.4856	0.492881 0.192925 1.067999 0.349459 -0.011109 -0.704725 -0.266504 1.357736 -1.009050 1.941473 1.437329 0.985921 -0.570464 0.107991 -1.441349 -0.741319 -1.783897 1.0502500 5 3 1 4 5 5 5 5 5 5 5 5 5 5 5 5 5	95.1152 233.0775 379.0604 569.5506 835.2397 1022.4905 1076.6099 1234.9150 1306.2990 1402.9185 1490.7696
E(UM062X/ Electronic Cartesian C C C C C C C C C C C C C C C C C C C	<pre>lug-CC-pVT2) state: 2-# coordinates 1.687998 0.915542 -0.259700 -1.591353 1.802077 -2.887151 2.769767 1.492458 1.163201 -0.285528 0.413215 1.01298 0.413215 1.01298 0.413215 1.01298 8611 0.0224 1604 7905 1236 3981 3578 6717 2372 0.623 6909 1553</pre>	(Hartree): -421.44 (Angs): -0.618795 0.416456 0.749108 0.659142 -0.72348 -0.965716 -1.242616 1.278087 0.095656 1.775429 0.956840 1.241844 -1.736052 1.075352 2.335820 0.1.102318 (GHz): 3.4577100 (requencies (cm-1) 56.309 229.998 281.868 473.30771 808.7274 959.891 1073.0377 1207.2794 1297.368 1387.5144 1469.4855 1509.591 3013.7455	0.492881 0.192925 1.067999 0.349459 -0.011109 -0.704725 -0.266504 1.357736 -1.009050 1.94173 1.437329 0.985921 -0.570464 0.107991 -1.441349 -0.741319 -1.783897 1.0502500 5 2 2 3 4 9 5 3 4 9 5 3 4 9 5 5 5 5 5 5 5 5 5 5 5 5 5	95.1152 233.0775 379.0604 569.5506 833.2397 1022.4905 1076.6099 1234.9150 1306.2990 1402.9185 1490.7696 1800.9719 3088.0839 3144.0555
E(UM062X/ Electronic Cartesian C C C C C C C C C C C C C C C C C C C	<pre>lug-CC-pVT2) state: 2-A coordinates 1.687998 0.915542 -0.259700 -1.591353 1.802077 -2.887151 2.769767 1.492458 1.163201 -0.285528 -0.170140 -2.423692 -1.613993 3.198522 2.139415 1.111298 0.413215 1.0143215 1.0143215 1.0143215 1.0143215 1.0143215 1.0143215 1.0143215 1.0143215 1.0143215 1.0143215 1.0143215 1.0143215 1.0143215 1.0143215 1.0143215 1.0143215 1.0143215 1.0143215 1.0143215 1.0143215 1.0143215 1.0143215 1.0143215 1.0143215 1.0143215 1.0143215 1.0143215 1.0143215 1.0143215 1.0143215 1.0143215 1.0143215 1.0143215 1.0143215 1.0143215 1.0143215 1.0143215 1.0143215 1.0143215 1.0143215 1.0143215 1.0143215 1.0143215 1.0143215 1.0143215 1.0143215 1.0143215 1.0143215 1.0143215 1.0143215 1.0143215 1.0143215 1.0143215 1.0143215 1.0143215 1.0143215 1.004 8510 3578 6717 2.372 0.023 6909 1.853 8549</pre>	(Hartree): -421.44 (Angs): -0.618795 0.416456 0.749108 0.659142 -0.72348 -0.965716 1.226016 1.2278087 0.095656 1.775429 0.0956840 1.241844 -1.736052 1.075352 2.335820 1.102318 (GHz): 3.4577100 requencies (cm-1) 56.3092 229.9982 281.8684 473.3073 808.7277 1207.3794 1207.3794 1207.3794 1207.3794 1207.3794 1207.3794 1207.3794 1207.3794 1207.3794 1207.3794 1207.3794 1207.3794 1207.3794 1207.3794 1207.3794 1207.3794 1207.3794 1207.3794 1207.3794 1207.3794 1207.3794 1207.3794 1207.3794 1207.3794 1207.3794 1207.3685 1303.7455 3103.7455 3103.7455 3103.7455 3103.7455 3103.7455 3103.7455 3103.7455 3103.7455 3103.7455 3103.7455 3103.7455 3103.7455 3103.7455 3103.7455 3103.7455 3103.7455 3103.7455 3103.7455 3103.7455 3103.7455 3103.7455 3103.7455 3103.7455 3103.7455 3103.7455 3103.7455 3103.7455 3103.7455 3103.7455 3103.7455 3103.7455 3103.7455 3103.7455 3103.7455 3103.7455 3103.7455 3103.7455 3103.7455 3103.7455 3103.7455 3103.7455 3103.7455 3103.7455 3103.7455 3103.7455 3103.7455 3103.7455 3103.7455 3103.7455 3103.7455 3103.7455 3103.7455 3103.7455 3103.7455 3103.7455 3103.7455 3103.7455 3103.7455 3103.7455 3103.7455 3103.7455 3103.7455 3103.7455 3103.7455 3103.7455 3103.7455 3103.7455 3103.7455 3103.7455 3103.7455 3103.7455 3103.7455 3103.7455 3103.7455 3103.7455 3103.7455 3103.7455 3103.7455 3103.7455 3103.7455 3103.7455 3103.7455 3103.7455 3103.7455 3103.7455 3103.7455 3103.7455 3103.7455 3103.7455 3103.7455 3103.7455 3103.7455 3103.7455 3103.7455 3103.7455 3103.7455 3103.7455 3103.7455 3103.74555 3103.74555 3103.74555 3103.74555 3103.74555 3103.74555 3103.74555 3103.74555 3103.74555 3103.74555 3103.74555 3103.74555 3103.74555 3103.745555 3103.745555 3103.7455555 3103.74555555555555555555555555555555555555	0.492881 0.192925 1.067999 0.349459 -0.011109 -0.704725 -0.266504 1.357736 -1.009050 1.941473 1.437329 0.985921 -0.570464 0.107991 -1.441349 -0.741319 -1.783897 1.0502500 5 2 3 4 4 5 5 3 4 5 5 5 5 5 5 5 5 5 5 5 5 5	95.1152 233.0775 379.0604 569.5506 835.2397 1022.4905 1076.6099 1234.9150 1306.2990 1402.9185 1490.7696 1800.9719 3088.0839
E(UM062X/ Electronic Cartesian C C C C C C C C C C C C C C C C C C C	<pre>lug-CC-pVT2) state: 2-A coordinates 1.687998 0.915542 -0.259700 -1.591353 1.802077 -2.887151 2.769767 1.492458 1.163201 -0.285528 -0.170140 -2.423692 -1.613993 3.198522 2.139415 1.111298 0.413215 1.0143215 1.0143215 1.0143215 1.0143215 1.0143215 1.0143215 1.0143215 1.0143215 1.0143215 1.0143215 1.0143215 1.0143215 1.0143215 1.0143215 1.0143215 1.0143215 1.0143215 1.0143215 1.0143215 1.0143215 1.0143215 1.0143215 1.0143215 1.0143215 1.0143215 1.0143215 1.0143215 1.0143215 1.0143215 1.0143215 1.0143215 1.0143215 1.0143215 1.0143215 1.0143215 1.0143215 1.0143215 1.0143215 1.0143215 1.0143215 1.0143215 1.0143215 1.0143215 1.0143215 1.0143215 1.0143215 1.0143215 1.0143215 1.0143215 1.0143215 1.0143215 1.0143215 1.0143215 1.0143215 1.0143215 1.0143215 1.004 8510 3578 6717 2.372 0.023 6909 1.853 8549</pre>	(Hartree): -421.44 (Angs): -0.618795 0.416456 0.749108 0.659142 -0.72348 -0.965716 -1.242616 1.278087 0.095656 1.775429 0.956840 1.241844 -1.736052 1.075352 2.335820 0.1.102318 (GHz): 3.4577100 (requencies (cm-1) 56.309 229.998 281.868 473.30771 808.7274 959.891 1073.0377 1207.2794 1297.368 1387.5144 1469.4855 1509.591 3013.7455	0.492881 0.192925 1.067999 0.349459 -0.011109 -0.704725 -0.266504 1.357736 -1.009050 1.941473 1.437329 0.985921 -0.570464 0.107991 -1.441349 -0.741319 -1.783897 1.0502500 5 2 3 4 4 5 5 3 4 5 5 5 5 5 5 5 5 5 5 5 5 5	95.1152 233.0775 379.0604 569.5506 833.2397 1022.4905 1076.6099 1234.9150 1306.2990 1402.9185 1490.7696 1800.9719 3088.0839 3144.0555

HOCHCCH3CH2CH2OD.Eltmc E(UM062X/Aug-CC-pVTZ) (Hartree): -421.45164869 Electronic state : 2-A Cartesian coordinates (Angs): c 1 811925 -0.907621 0.071

С	1.811935	-0.907621	0.071422
С	1.027333	0.151265	0.247118
С	-0.414545	-0.040563	0.622740
С	-1.339242	0.420047	-0.492300

	-2.719465 -3.113306	0.331750	-0.081247	
0	3.119974	-0.903396 -0.898855	-0.014655 -0.294994	
Н	1.454965	-1.917711	0.221781	
C	1.516665	1.562881	0.063181	
H	-0.625008		0.831386	
H H	-0.651596 -1.198815	0.533489 1.472892	1.523087 -0.733562	
Н	-1.219188		-1.387452	
н	3.407718		-0.472667	
н	1.385050	1.918785	-0.961790	
н	2.571892	1.675366	0.319359	
H	0.964490		0.714062	0 7007500
	constants (	GHz): 4.796460 requencies (cm-1)		0.7807500
	7285	71.714		89.4977
	3588	155.150	4	271.1468
	8924	327.976		383.8881
	1160	510.914		539.2368
	5248 8506	795.496 968.307		837.0464 1016.5065
1043.		1069.775		1010.5005
1183.		1220.749		1236.2731
1280.		1307.877		1322.0944
1335.	7953	1400.074	2	1409.7012
1425.		1482.079		1491.9171
1499.		1505.385		1772.0821
3043.		3050.734		3091.7159 3121.3765
3098. 3154.		3117.593 3218.432		3871.8645
		(Hartree): 0.1395		0011.0040
	I2CH200.Eltmt			
		(Hamtman), _401 4	E146100	
	state : 2-A	(Hartree): -421.4	5146190	
	coordinates	(Angs):		
С	1.808449		0.073997	
С	1.022126	0.185896	0.234148	
C	-0.415721	-0.007658	0.623098	
C	-1.359154	0.443369	-0.480086 -0.063681	
0	-2.733501 -3.085753	0.297045 -0.951642	-0.027514	
0	3.119356		-0.294526	
Н	1.443150	-1.880050	0.228246	
С	1.518328		0.035525	
н	-0.622997	-1.056074	0.837927	
H H	-0.642754	0.569183	1.524220	
H H H	-0.642754 -1.258428	0.569183 1.504409	1.524220 -0.700972	
H H H	-0.642754 -1.258428 -1.223508	0.569183 1.504409 -0.143918	1.524220 -0.700972 -1.387232	
H H H H	-0.642754 -1.258428 -1.223508 3.537838	0.569183 1.504409 -0.143918 -1.616751	1.524220 -0.700972 -1.387232 -0.290378	
H H H	-0.642754 -1.258428 -1.223508	0.569183 1.504409 -0.143918 -1.616751 2.031524	1.524220 -0.700972 -1.387232	
H H H H H	-0.642754 -1.258428 -1.223508 3.537838 1.112418	0.569183 1.504409 -0.143918 -1.616751 2.031524 1.614041 2.222439	1.524220 -0.700972 -1.387232 -0.290378 -0.876723 -0.037457 0.868047	
H H H H H H H Rotational	-0.642754 -1.258428 -1.223508 3.537838 1.112418 2.602370 1.206935 constants (0	0.569183 1.504409 -0.143918 -1.616751 2.031524 1.614041 2.222439 SHz): 4.787660	1.524220 -0.700972 -1.387232 -0.290378 -0.876723 -0.037457 0.868047 0 0.8777500	0.7801800
H H H H H H H Rotational Vibrationa	-0.642754 -1.258428 -1.223508 3.537838 1.112418 2.602370 1.206935 constants (0 1 harmonic fr	0.569183 1.504409 -0.143918 -1.616751 2.031524 1.614041 2.222439 SHz): 4.787660 requencies (cm-1)	1.524220 -0.700972 -1.387232 -0.290378 -0.876723 -0.037457 0.868047 0 0.8777500 :	
H H H H H H Rotational Vibrationa 56.	-0.642754 -1.258428 -1.223508 3.537838 1.112418 2.602370 1.206935 constants (0 1 harmonic fr 3337	0.569183 1.504409 -0.143918 -1.616751 2.031524 1.614041 2.222439 GHz): 4.787660 requencies (cm-1) 61.539	1.524220 -0.700972 -1.387232 -0.290378 -0.876723 -0.037457 0.888047 0 0.8777500 :	111.1569
H H H H H H Rotational Vibrationa 56. 118.	-0.642754 -1.258428 -1.223508 3.537838 1.112418 2.602370 1.206935 constants (0 1 harmonic fr	0.569183 1.504409 -0.143918 -1.616751 2.031524 1.614041 2.222439 SHz): 4.787660 requencies (cm-1) 61.539 170.462	1.524220 -0.700972 -1.387232 -0.290378 -0.876723 -0.037457 0.886047 0 0.8777500 : 8 5	111.1569 240.0409
H H H H H Rotational Vibrationa 566. 118. 267.	-0.642754 -1.258428 -1.223508 3.537838 1.112418 2.602370 1.206935 constants (( 1) harmonic f: 3337 4974	0.569183 1.504409 -0.143918 -1.616751 2.031524 1.614041 2.222439 GHz): 4.787660 requencies (cm-1) 61.539	1.524220 -0.700972 -1.387232 -0.290378 -0.876723 -0.037457 0.868047 0.868047 0.8777500 : 8 5 5	111.1569
H H H H H Rotational Vibrational 56. 118. 267. 385. 660.	-0.642754 -1.258428 -1.22548 3.537838 1.112418 2.602370 1.206935 . constants (( 1) harmonic f: 3337 4974 4307 4376 2330	0.569183 1.504409 -0.143918 -1.616751 2.031524 1.614041 2.222439 3Hz): 4.787660 crequencies (cm-1) 61.533 170.462 321.240 485.341 793.092	1.524220 -0.700972 -1.387232 -0.290378 -0.876723 -0.037457 0.868047 0 0.8777500 : 8 5 6 6 4	111.1569 240.0409 359.2031 538.0905 844.5286
H H H H H Rotational Vibrational 566. 118. 267. 385. 660. 900.	-0.642754 -1.258428 -1.223508 3.537838 1.112418 2.602370 1.206935 constants (1 1 harmonic f: 3337 4974 4307 4776 2330 1542	0.569183 1.504409 -0.143918 -1.616751 2.031524 1.614041 2.222439 SHz): 4.787660 requencies (cm-1) 61.539 170.462 321.240 485.341 793.092 966.800	1.524220 -0.700972 -1.387232 -0.290378 -0.876723 -0.037457 0.868047 0 0.8777500 : 8 5 5 6 6 6 6 4 0	111.1569 240.0409 359.2031 538.0905 844.5286 1014.9355
H H H H H H Rotational Vibrational Vibrational 56. 118. 267. 385. 660. 900. 1050.	-0.642754 -1.256428 3.537838 1.112418 2.60237 1.206935 .constants (r) 1.barmonic f: 3337 4974 4307 4307 4776 2330 1542 6590	0.569183 1.504409 -0.143918 -1.616751 2.031524 1.614041 2.222439 SHz): 4.787660 requencies (cm-1) 61.539 170.462 321.240 485.341 793.092 966.800 1070.562	1.524220 -0.700972 -1.387232 -0.290378 -0.876723 -0.876723 0.868047 0 0.8777500 : 5 5 6 6 6 4 0 0	$111.1569 \\ 240.0409 \\ 359.2031 \\ 538.0905 \\ 844.5286 \\ 1014.9355 \\ 1086.7521$
H H H H H Rotational Vibrational 56. 118. 267. 385. 660. 900. 1050. 1194.	-0.642754 -1.258428 -1.22540 -1.22540 -1.22540 -1.20545 -0.00545 -0.00545 -0.00545 -0.00545 -0.00545 -0.00545 -0.00545 -0.00545 -0.00545 -0.00545 -0.00545 -0.00545 -0.00545 -0.00545 -0.00545 -0.00545 -0.00545 -0.00545 -0.00545 -0.00545 -0.00545 -0.00545 -0.00545 -0.00545 -0.00545 -0.00545 -0.00545 -0.00545 -0.00545 -0.00545 -0.00545 -0.00545 -0.00545 -0.00545 -0.00545 -0.00545 -0.00545 -0.00545 -0.00545 -0.00545 -0.00545 -0.00545 -0.00545 -0.00545 -0.00545 -0.00545 -0.00545 -0.00545 -0.00545 -0.00545 -0.00545 -0.00545 -0.00545 -0.00545 -0.00545 -0.00545 -0.00545 -0.00545 -0.00545 -0.00545 -0.00545 -0.00545 -0.00545 -0.00545 -0.00545 -0.00545 -0.00545 -0.00545 -0.00545 -0.00545 -0.00545 -0.00545 -0.00545 -0.00545 -0.00545 -0.00545 -0.00545 -0.00545 -0.00545 -0.00545 -0.00545 -0.00545 -0.00545 -0.00545 -0.00545 -0.00545 -0.00545 -0.00545 -0.00545 -0.00545 -0.00545 -0.00545 -0.00545 -0.00545 -0.00545 -0.00545 -0.00545 -0.00545 -0.00545 -0.00545 -0.00545 -0.00545 -0.00545 -0.00545 -0.00545 -0.00545 -0.00545 -0.00545 -0.00545 -0.00545 -0.00545 -0.00545 -0.00545 -0.00545 -0.00545 -0.00545 -0.00545 -0.00545 -0.00545 -0.00545 -0.00545 -0.00545 -0.00545 -0.00545 -0.00545 -0.00545 -0.00545 -0.00545 -0.00545 -0.00545 -0.00545 -0.00545 -0.00545 -0.00545 -0.00545 -0.00545 -0.00545 -0.00545 -0.00545 -0.00545 -0.00545 -0.00545 -0.00545 -0.00545 -0.00545 -0.00545 -0.00545 -0.00545 -0.00545 -0.00545 -0.00545 -0.00545 -0.00545 -0.00545 -0.00545 -0.00545 -0.00545 -0.00545 -0.00545 -0.00545 -0.00545 -0.00545 -0.00545 -0.00545 -0.00545 -0.00545 -0.00545 -0.00545 -0.00545 -0.00545 -0.00545 -0.00545 -0.00545 -0.00545 -0.00545 -0.00545 -0.00545 -0.00545 -0.00545 -0.00545 -0.00545 -0.00545 -0.00545 -0.00545 -0.00545 -0.00545 -0.00545 -0.00545 -0.00545 -0.00545 -0.00545 -0.00545 -0.00545 -0.00545 -0.00545 -0.00545 -0.00545 -0.005455 -0.00555 -0.00555 -0.005555 -0.0055555 -0.00555555 -0.005555555555	0.569183 1.504409 -0.143918 -1.616751 2.031524 1.614041 2.222439 SH2): 4.787660 requencies (cm-1) 61.539 170.462 321.240 485.341 793.092 966.800 1070.562 1209.817	1.524220 -0.700972 -1.387232 -0.290378 -0.876723 -0.037457 0.868047 0 0.8777500 : 8 5 6 6 6 4 0 0 0	$111.1569 \\ 240.0409 \\ 359.2031 \\ 538.0905 \\ 844.5286 \\ 1014.9355 \\ 1086.7521 \\ 1236.0224 \\$
H H H H H Rotational Vibrational Vibrational Vibrational S66. 118. 267. 385. 660. 900. 1050. 1194. 1283.	-0.642754 -1.258428 -1.223508 3.537838 1.112418 2.602370 1.206935 . constants (f 1.8337 4974 4307 4974 4307 4776 2330 1542 6590 8091 4324	0.569183 1.504409 -0.143918 -1.616751 2.031524 1.614041 2.222439 3Hz): 4.787660 requencies (cm-1) 61.539 170.462 321.240 485.341 793.092 966.800 1070.562 1209.817 1293.569	1.524220 -0.700972 -1.387232 -0.290378 -0.876723 -0.037457 0.868047 0 0.8777500 : 8 5 6 6 6 4 0 0 0 9	111.1569 240.0409 359.2031 538.0905 844.5286 1014.9355 1086.7521 1236.0224 1325.9942
H H H H H Rotational Vibrational 56. 118. 267. 385. 660. 900. 1050. 1194.	-0.642754 -1.256428 3.537838 1.112418 2.60237 1.206935 .constants (f) 1.3337 4974 4307 4776 2330 1542 6590 8091 4324 2963	0.569183 1.504409 -0.143918 -1.616751 2.031524 1.614041 2.222439 SH2): 4.787660 requencies (cm-1) 61.539 170.462 321.240 485.341 793.092 966.800 1070.562 1209.817	1.524220 -0.700972 -1.387232 -0.290378 -0.876723 -0.876723 0.868047 0 0.8777500 8 5 6 6 6 6 4 0 0 0 9 8 8	$111.1569 \\ 240.0409 \\ 359.2031 \\ 538.0905 \\ 844.5286 \\ 1014.9355 \\ 1086.7521 \\ 1236.0224 \\$
H H H H H H Rotational Vibrational Vibrational 56. 118. 267. 385. 660. 900. 1050. 1194. 1283. 1339.	-0.642754 -1.258428 -1.225428 3.537838 1.112418 2.60237 1.206935 constants (( 1) harmonic f: 3337 4974 4307 4776 2330 1542 6590 8091 4324 2963 5021	0.569183 1.504409 -0.143918 -1.616751 2.031524 1.614041 2.222439 SHz): 4.787660 requencies (cm-1) 61.539 170.462 321.240 485.341 793.092 966.800 1070.562 1209.817 1293.569 1393.471	1.524220 -0.700972 -1.387232 -0.290378 -0.876723 -0.037457 0.868047 0 0.8777500 : 8 5 6 6 6 6 4 0 0 0 9 9 8 8 0	111.1569 240.0409 359.2031 538.0905 844.5286 1014.9355 1086.7521 1236.0224 1325.9942 1406.7887
H H H H H H Rotational Vibrational Vibrational Vibrational Vibrational Vibrational S66 () 900. 1050. 1194. 1283. 1339. 1430. 1497. 3049.	-0.642754 -1.256428 3.537838 1.112418 2.60237 1.206935 .constants (f) 1.3337 4974 4307 44776 2330 1542 6590 8091 4324 2963 5021 0516 6415	0.569183 1.504409 -0.143918 -1.616751 2.031524 1.614041 2.222439 SHz): 4.787660 requencies (cm-1) 61.539 170.462 321.240 485.341 793.092 966.800 1070.562 1209.817 123.569 1393.471 1480.041 1499.633 3051.316	1.524220 -0.700972 -1.387232 -0.290378 -0.876723 -0.876723 0.868047 0 0.8777500 : 8 5 6 6 6 4 0 0 0 9 8 8 0 3 2	$\begin{array}{c} 111.1569\\ 240.0409\\ 359.2031\\ 538.0905\\ 844.5226\\ 1014.9355\\ 1086.7521\\ 1236.0224\\ 1325.9942\\ 1406.7887\\ 1492.3605\end{array}$
H H H H H H Rotational Vibrational 56. 118. 267. 385. 660. 900. 1050. 1194. 1283. 1339. 1430. 1497. 3049. 3099.	-0.642754 -1.258428 -1.228428 3.537838 1.112418 2.60237 1.206935 constants (( 1 harmonic f: 3337 4974 4307 4776 2330 1542 6590 8091 4324 2963 5021 0516 6415 0336	0.569183 1.504409 -0.143918 -1.616751 2.031524 1.614041 2.222439 3Hz): 4.7876600 requencies (cm-1) 61.539 170.462 321.240 485.341 793.092 966.800 1070.562 1209.817 1293.569 1393.471 1480.041 1499.633 3051.316 3116.974	1.524220 -0.700972 -1.387232 -0.290378 -0.876723 -0.037457 0.886047 0 0.8777500 : 8 5 5 6 6 6 6 4 0 0 9 9 8 8 0 3 3 2 2	111.1569 240.0409 359.2031 538.0905 844.5286 1014.3355 1086.7521 1236.0224 1325.9942 1406.7887 1492.3605 1795.6914 3094.9246 3159.8308
H H H H H H Rotational Vibrational Vibrational Vibrational Vibrational Vibrational Vibrational Nass 660. 900. 1050. 1050. 1050. 1050. 1050. 1050. 1050. 1050. 1050. 1050. 1050. 1050. 1050. 1050. 1050. 1050. 1050. 1050. 1050. 1050. 1050. 1050. 1050. 1050. 1050. 1050. 1050. 1050. 1050. 1050. 1050. 1050. 1050. 1050. 1050. 1050. 1050. 1050. 1050. 1050. 1050. 1050. 1050. 1050. 1050. 1050. 1050. 1050. 1050. 1050. 1050. 1050. 1050. 1050. 1050. 1050. 1050. 1050. 1050. 1050. 1050. 1050. 1050. 1050. 1050. 1050. 1050. 1050. 1050. 1050. 1050. 1050. 1050. 1050. 1050. 1050. 1050. 1050. 1050. 1050. 1050. 1050. 1050. 1050. 1050. 1050. 1050. 1050. 1050. 1050. 1050. 1050. 1050. 1050. 1050. 1050. 1050. 1050. 1050. 1050. 1050. 1050. 1050. 1050. 1050. 1050. 1050. 1050. 1050. 1050. 1050. 1050. 1050. 1050. 1050. 1050. 1050. 1050. 1050. 1050. 1050. 1050. 1050. 1050. 1050. 1050. 1050. 1050. 1050. 1050. 1050. 1050. 1050. 1050. 1050. 1050. 1050. 1050. 1050. 1050. 1050. 1050. 1050. 1050. 1050. 1050. 1050. 1050. 1050. 1050. 1050. 1050. 1050. 1050. 1050. 1050. 1050. 1050. 1050. 1050. 1050. 1050. 1050. 1050. 1050. 1050. 1050. 1050. 1050. 1050. 1050. 1050. 1050. 1050. 1050. 1050. 1050. 1050. 1050. 1050. 1050. 1050. 1050. 1050. 1050. 1050. 1050. 1050. 1050. 1050. 1050. 1050. 1050. 1050. 1050. 1050. 1050. 1050. 1050. 1050. 1050. 1050. 1050. 1050. 1050. 1050. 1050. 1050. 1050. 1050. 1050. 1050. 1050. 1050. 1050. 1050. 1050. 1050. 1050. 1050. 1050. 1050. 1050. 1050. 1050. 1050. 1050. 1050. 1050. 1050. 1050. 1050. 1050. 1050. 1050. 1050. 1050. 1050. 1050. 1050. 1050. 1050. 1050. 1050. 1050. 1050. 1050. 1050. 1050. 1050. 1050. 1050. 1050. 1050. 1050. 1050. 1050. 1050. 1050. 1050. 1050. 1050. 1050. 1050. 1050. 1050. 1050. 1050. 1050. 1050. 1050. 1050. 1050. 1050. 1050. 1050. 1050. 1050. 1050. 1050. 1050. 1050. 1050. 1050. 1050. 1050. 1050. 1050. 1050. 1050. 1050. 1050. 1050. 1050. 1050. 1050. 1050. 1050. 1050. 1050. 1050. 1050. 1050. 1050. 1050. 1050. 1050. 1050. 1050. 1050. 1050. 1050. 1050. 1050. 1050. 1050. 1050. 1050. 1050. 1050. 1050. 1050. 1050	-0.642754 -1.258428 -1.225428 3.537838 1.112418 2.602370 1.206935 . constants (( 1) harmonic f: 3337 4974 4307 4776 2330 1542 6590 8091 4324 2963 5021 0516 6415 0336 0614	0.569183 1.504409 -0.143918 -1.616751 2.031524 1.614041 2.222439 3Hz): 4.787660 crequencies (cm-1) 61.539 170.462 321.240 485.341 793.092 966.800 1070.562 1209.817 1293.569 1393.471 1480.041 1499.633 3051.316 3116.974 3183.444	1,524220 -0.700972 -1.387232 -0.290378 -0.876723 -0.037457 0.868047 0 0.8777500 : 8 5 6 6 6 4 0 0 9 9 8 8 0 3 2 2	111.1569 240.0409 359.2031 538.0905 844.5286 1014.3355 1086.7521 1236.0224 1406.7887 1492.3605 1795.6914 3094.9246
H H H H H H Rotational Vibrational Vibrational Vibrational Vibrational Vibrational Vibrational Nass 660. 900. 1050. 1050. 1050. 1050. 1050. 1050. 1050. 1050. 1050. 1050. 1050. 1050. 1050. 1050. 1050. 1050. 1050. 1050. 1050. 1050. 1050. 1050. 1050. 1050. 1050. 1050. 1050. 1050. 1050. 1050. 1050. 1050. 1050. 1050. 1050. 1050. 1050. 1050. 1050. 1050. 1050. 1050. 1050. 1050. 1050. 1050. 1050. 1050. 1050. 1050. 1050. 1050. 1050. 1050. 1050. 1050. 1050. 1050. 1050. 1050. 1050. 1050. 1050. 1050. 1050. 1050. 1050. 1050. 1050. 1050. 1050. 1050. 1050. 1050. 1050. 1050. 1050. 1050. 1050. 1050. 1050. 1050. 1050. 1050. 1050. 1050. 1050. 1050. 1050. 1050. 1050. 1050. 1050. 1050. 1050. 1050. 1050. 1050. 1050. 1050. 1050. 1050. 1050. 1050. 1050. 1050. 1050. 1050. 1050. 1050. 1050. 1050. 1050. 1050. 1050. 1050. 1050. 1050. 1050. 1050. 1050. 1050. 1050. 1050. 1050. 1050. 1050. 1050. 1050. 1050. 1050. 1050. 1050. 1050. 1050. 1050. 1050. 1050. 1050. 1050. 1050. 1050. 1050. 1050. 1050. 1050. 1050. 1050. 1050. 1050. 1050. 1050. 1050. 1050. 1050. 1050. 1050. 1050. 1050. 1050. 1050. 1050. 1050. 1050. 1050. 1050. 1050. 1050. 1050. 1050. 1050. 1050. 1050. 1050. 1050. 1050. 1050. 1050. 1050. 1050. 1050. 1050. 1050. 1050. 1050. 1050. 1050. 1050. 1050. 1050. 1050. 1050. 1050. 1050. 1050. 1050. 1050. 1050. 1050. 1050. 1050. 1050. 1050. 1050. 1050. 1050. 1050. 1050. 1050. 1050. 1050. 1050. 1050. 1050. 1050. 1050. 1050. 1050. 1050. 1050. 1050. 1050. 1050. 1050. 1050. 1050. 1050. 1050. 1050. 1050. 1050. 1050. 1050. 1050. 1050. 1050. 1050. 1050. 1050. 1050. 1050. 1050. 1050. 1050. 1050. 1050. 1050. 1050. 1050. 1050. 1050. 1050. 1050. 1050. 1050. 1050. 1050. 1050. 1050. 1050. 1050. 1050. 1050. 1050. 1050. 1050. 1050. 1050. 1050. 1050. 1050. 1050. 1050. 1050. 1050. 1050. 1050. 1050. 1050. 1050. 1050. 1050. 1050. 1050. 1050. 1050. 1050. 1050. 1050. 1050. 1050. 1050. 1050. 1050. 1050. 1050. 1050. 1050. 1050. 1050. 1050. 1050. 1050. 1050. 1050. 1050. 1050. 1050. 1050. 1050. 1050. 1050. 1050. 1050. 1050. 1050. 1050. 1050. 1050. 1050. 1050. 1050. 1050	-0.642754 -1.258428 -1.225428 3.537838 1.112418 2.602370 1.206935 . constants (( 1) harmonic f: 3337 4974 4307 4776 2330 1542 6590 8091 4324 2963 5021 0516 6415 0336 0614	0.569183 1.504409 -0.143918 -1.616751 2.031524 1.614041 2.222439 3Hz): 4.7876600 requencies (cm-1) 61.539 170.462 321.240 485.341 793.092 966.800 1070.562 1209.817 1293.569 1393.471 1480.041 1499.633 3051.316 3116.974	1,524220 -0.700972 -1.387232 -0.290378 -0.876723 -0.037457 0.868047 0 0.8777500 : 8 5 6 6 6 4 0 0 9 9 8 8 0 3 2 2	111.1569 240.0409 359.2031 538.0905 844.5286 1014.3355 1086.7521 1236.0224 1325.9942 1406.7887 1492.3605 1795.6914 3094.9246 3159.8308
H H H H H H Rotational Vibrational Vibrational 56 118. 267. 385. 660. 900. 900. 1050. 1194. 1283. 1339. 1430. 1497. 3049. 3099. 3162. Zero-point	-0.642754 -1.258428 -1.225428 3.537838 1.112418 2.602370 1.206935 . constants (( 1) harmonic f: 3337 4974 4307 4776 2330 1542 6590 8091 4324 2963 5021 0516 6415 0336 0614	0.569183 1.504409 -0.143918 -1.616751 2.031524 1.614041 2.222439 3Hz): 4.787660 crequencies (cm-1) 61.539 170.462 321.240 485.341 793.092 966.800 1070.562 1209.817 1293.569 1393.471 1480.041 1499.633 3051.316 3116.974 3183.444	1,524220 -0.700972 -1.387232 -0.290378 -0.876723 -0.037457 0.868047 0 0.8777500 : 8 5 6 6 6 4 0 0 9 9 8 8 0 3 2 2	111.1569 240.0409 359.2031 538.0905 844.5286 1014.3355 1086.7521 1236.0224 1325.9942 1406.7887 1492.3605 1795.6914 3094.9246 3159.8308
H H H H H H Rotational Vibrational Vibrational 56. 1184. 267. 385. 660. 900. 1050. 1050. 1050. 1050. 1194. 2283. 1339. 1430. 1437. 3049. 3099. 3162. Zero-point	-0.642754 -1.256428 3.537838 1.112418 2.60237 1.206935 .constants (f) 1.3337 4974 4307 4776 2330 1542 6590 8091 4324 2963 5021 0516 6415 0336 0614 correction 22H200.Eltpc	0.569183 1.504409 -0.143918 -1.616751 2.031524 1.614041 2.222439 SHz): 4.787660 requencies (cm-1) 61.539 170.462 321.240 485.341 793.092 966.800 1070.562 1209.817 123.569 1393.471 1480.041 1499.633 3051.316 3116.974 3183.444 (Hartree): 0.1394	1.524220 -0.700972 -1.387232 -0.290378 -0.876723 -0.876723 0.868047 0.868047 0.8777500 8 5 6 6 6 6 6 4 0 0 0 9 8 8 0 3 2 2 2 4 6 3	111.1569 240.0409 359.2031 538.0905 844.5286 1014.3355 1086.7521 1236.0224 1325.9942 1406.7887 1492.3605 1795.6914 3094.9246 3159.8308
H H H H H H H Rotational Vibrational Vibrational Vibrational S6 118. 267. 385. 660. 900. 1050. 1194. 1283. 1339. 1430. 1497. 3049. 3049. 3049. 3049. 3049. 3049. 2ero-point HOCHCCH3CH	-0.642754 -1.258428 -1.225428 3.537838 1.112418 2.60237 1.206935 constants (f) 3337 4974 4307 4776 2330 1542 6590 8091 4324 2963 5021 0516 6415 0336 0614 correction 12CH200.Eltpc ug-CC-pVTZ)	0.569183 1.504409 -0.143918 -1.616751 2.031524 1.614041 2.222439 3Hz): 4.787660 crequencies (cm-1) 61.539 170.462 321.240 485.341 793.092 966.800 1070.562 1209.817 1293.569 1393.471 1480.041 1499.633 3051.316 3116.974 3183.444	1.524220 -0.700972 -1.387232 -0.290378 -0.876723 -0.876723 0.868047 0.868047 0.8777500 8 5 6 6 6 6 4 0 0 0 9 8 8 0 3 2 2 2 4 6 3	111.1569 240.0409 359.2031 538.0905 844.5286 1014.3355 1086.7521 1236.0224 1325.9942 1406.7887 1492.3605 1795.6914 3094.9246 3159.8308
H H H H H H Rotational Vibrational Vibrational Vibrational Vibrational Vibrational Vibrational Vibrational Vibrational Vibrational Vibrational Vibrational Vibrational Vibrational Vibrational Vibrational Vibrational Vibrational Vibrational Vibrational Vibrational Vibrational Vibrational Vibrational Vibrational Vibrational Vibrational Vibrational Vibrational Vibrational Vibrational Vibrational Vibrational Vibrational Vibrational Vibrational Vibrational Vibrational Vibrational Vibrational Vibrational Vibrational Vibrational Vibrational Vibrational Vibrational Vibrational Vibrational Vibrational Vibrational Vibrational Vibrational Vibrational Vibrational Vibrational Vibrational Vibrational Vibrational Vibrational Vibrational Vibrational Vibrational Vibrational Vibrational Vibrational Vibrational Vibrational Vibrational Vibrational Vibrational Vibrational Vibrational Vibrational Vibrational Vibrational Vibrational Vibrational Vibrational Vibrational Vibrational Vibrational Vibrational Vibrational Vibrational Vibrational Vibrational Vibrational Vibrational Vibrational Vibrational Vibrational Vibrational Vibrational Vibrational Vibrational Vibrational Vibrational Vibrational Vibrational Vibrational Vibrational Vibrational Vibrational Vibrational Vibrational Vibrational Vibrational Vibrational Vibrational Vibrational Vibrational Vibrational Vibrational Vibrational Vibrational Vibrational Vibrational Vibrational Vibrational Vibrational Vibrational Vibrational Vibrational Vibrational Vibrational Vibrational Vibrational Vibrational Vibrational Vibrational Vibrational Vibrational Vibrational Vibrational Vibrational Vibrational Vibrational Vibrational Vibrational Vibrational Vibrational Vibrational Vibrational Vibrational Vibrational Vibrational Vibrational Vibrational Vibrational Vibrational Vibrational Vibrational Vibrational Vibrational Vibrational Vibrational Vibrational Vibrational Vibrational Vibrational Vibrational Vibrational Vibrational Vibrational Vibrational Vibrational Vibrational Vibrational Vibrational Vibrati	-0.642754 -1.258428 -1.225408 -1.225408 -1.225408 -1.225408 -1.205935 .constants (( 1.206935 .constants (( 1.3337 4974 4307 4974 4307 4776 2330 1542 2330 1542 2963 5021 0516 6415 0336 0614 .correction (2CH200.Eltpc 	0.569183 1.504409 -0.143918 -1.616751 2.031524 1.614041 2.222439 UHz): 4.787660 requencies (cm-1) 61.533 170.462 321.240 485.341 793.092 966.800 1070.562 1209.817 1293.566 1393.471 1480.041 1499.633 3051.316 3116.974 3183.444 (Hartree): -421.4	1.524220 -0.700972 -1.387232 -0.290378 -0.876723 -0.876723 0.868047 0.868047 0.8777500 8 5 6 6 6 6 4 0 0 0 9 8 8 0 3 2 2 2 4 6 3	111.1569 240.0409 359.2031 538.0905 844.5286 1014.3355 1086.7521 1236.0224 1325.9942 1406.7887 1492.3605 1795.6914 3094.9246 3159.8308
H H H H H H Rotational Vibrational Vibrational Vibrational 56. 1184. 267. 385. 660. 900. 1050. 1194. 1283. 1339. 1430. 1430. 1437. 3049. 3059. 3162. Zero-point HOCHCCH3CH Electronic Cartesian	-0.642754 -1.256428 3.537838 1.112418 2.60237 1.206935 .constants (f) 1.3337 4974 4307 44776 2330 1542 6590 8091 4324 2963 5021 0516 6415 0336 0614 correction (2CH200.Eltpc .correction (2CH200.Eltpc .correction (2CH200.Eltpc .correction)	0.569183 1.504409 -0.143918 -1.616751 2.031524 1.614041 2.222439 SHz): 4.787660 frequencies (cm-1) 61.539 170.462 321.240 485.341 793.092 966.800 1070.562 1209.817 1293.569 1393.471 1480.041 1499.633 3051.316 3116.974 3183.444 (Hartree): -421.4 (Angs):	1.524220 -0.700972 -1.387232 -0.290378 -0.876723 -0.876723 0.868047 0.868047 0.8777500 : 5 5 6 6 6 4 4 0 0 9 8 8 0 0 9 8 8 0 3 2 2 2 4 6 3	111.1569 240.0409 359.2031 538.0905 844.5286 1014.3355 1086.7521 1236.0224 1325.9942 1406.7887 1492.3605 1795.6914 3094.9246 3159.8308
H H H H H H Rotational Vibrational Vibrational Vibrational Vibrational Vibrational Vibrational Vibrational Vibrational Vibrational Vibrational Vibrational Vibrational Vibrational Vibrational Vibrational Vibrational Vibrational Vibrational Vibrational Vibrational Vibrational Vibrational Vibrational Vibrational Vibrational Vibrational Vibrational Vibrational Vibrational Vibrational Vibrational Vibrational Vibrational Vibrational Vibrational Vibrational Vibrational Vibrational Vibrational Vibrational Vibrational Vibrational Vibrational Vibrational Vibrational Vibrational Vibrational Vibrational Vibrational Vibrational Vibrational Vibrational Vibrational Vibrational Vibrational Vibrational Vibrational Vibrational Vibrational Vibrational Vibrational Vibrational Vibrational Vibrational Vibrational Vibrational Vibrational Vibrational Vibrational Vibrational Vibrational Vibrational Vibrational Vibrational Vibrational Vibrational Vibrational Vibrational Vibrational Vibrational Vibrational Vibrational Vibrational Vibrational Vibrational Vibrational Vibrational Vibrational Vibrational Vibrational Vibrational Vibrational Vibrational Vibrational Vibrational Vibrational Vibrational Vibrational Vibrational Vibrational Vibrational Vibrational Vibrational Vibrational Vibrational Vibrational Vibrational Vibrational Vibrational Vibrational Vibrational Vibrational Vibrational Vibrational Vibrational Vibrational Vibrational Vibrational Vibrational Vibrational Vibrational Vibrational Vibrational Vibrational Vibrational Vibrational Vibrational Vibrational Vibrational Vibrational Vibrational Vibrational Vibrational Vibrational Vibrational Vibrational Vibrational Vibrational Vibrational Vibrational Vibrational Vibrational Vibrational Vibrational Vibrational Vibrational Vibrational Vibrational Vibrational Vibrational Vibrational Vibrational Vibrational Vibrational Vibrational Vibrational Vibrational Vibrational Vibrational Vibrational Vibrational Vibrational Vibrational Vibrational Vibrational Vibrational Vibrational Vibrational Vibrati	-0.642754 -1.258428 -1.225408 -1.225408 -1.225408 -1.225408 -1.205935 .constants (( 1.206935 .constants (( 1.3337 4974 4307 4974 4307 4776 2330 1542 2330 1542 2963 5021 0516 6415 0336 0614 .correction (2CH200.Eltpc 	0.569183 1.504409 -0.143918 -1.616751 2.031524 1.614041 2.222439 SH2): 4.787660 requencies (cm-1) 61.539 170.462 321.240 485.341 793.092 966.800 1070.552 1209.817 1293.569 1393.471 1480.041 1499.633 3051.316 3116.974 3183.444 (Hartree): 0.1394 (Hartree): -421.4 (Angs): -0.766543	1.524220 -0.700972 -1.387232 -0.290378 -0.876723 -0.876723 0.868047 0.868047 0.8777500 8 5 6 6 6 6 4 0 0 0 9 8 8 0 3 2 2 2 4 6 3	111.1569 240.0409 359.2031 538.0905 844.5286 1014.3355 1086.7521 1236.0224 1325.9942 1406.7887 1492.3605 1795.6914 3094.9246 3159.8308
H H H H H H Rotational Vibrational Vibrational Vibrational S6. 1184. 267. 385. 660. 900. 1050. 1194. 1283. 1339. 1430. 1430. 1437. 3049. 3059. 3162. Zero-point HOCHCCH3CH Electronic Cartesian C C	-0.642754 -1.256428 3.537838 1.112418 2.60237 1.206935 .constants (U 1.armonic f: 3337 4974 4307 4376 2330 1542 6590 8091 4324 2963 5021 0516 6415 0336 0614 .correction (2CH200.Eltpc .correction (2CH200.Eltpc .correction 2.5426 2.007490 0.103670 0.386922	0.569183 1.504409 -0.143918 -1.616751 2.031524 1.614041 2.222439 SH2): 4.787660 frequencies (cm-1) 61.539 170.462 321.240 485.341 793.092 966.800 1070.562 1209.817 1293.569 1393.471 1480.041 1499.633 3051.316 3116.974 3183.444 (Hartree): -421.4 (Angs): -0.766543 0.103506 -0.388660	1.524220 -0.700972 -1.387232 -0.290378 -0.876723 -0.876723 0.868047 0.868047 0.8777500 : 5 5 6 6 6 4 4 0 0 9 8 0 0 9 8 5 5 5 6 6 6 4 4 6 3 2 2 2 4 63 5 5 5 5 5 5 5 5 5 5 5 5 5	111.1569 240.0409 359.2031 538.0905 844.5286 1014.3355 1086.7521 1236.0224 1325.9942 1406.7887 1492.3605 1795.6914 3094.9246 3159.8308
H H H H H H H Rotational Vibrational Vibrational 56. 118. 267. 385. 660. 900. 1050. 1194. 1283. 1339. 1430. 1497. 3049. 3099. 3162. Zero-point HOCHCCH3CH Electronic Cartesian C C C C	-0.642754 -1.258428 -1.22508 3.537838 1.112418 2.60237 1.206935 .constants (f) 3337 4974 4307 4776 2330 1542 6590 8091 4324 2963 5021 0516 66415 0336 0614 :correction 12CH200.Eltpc 	0.569183 1.504409 -0.143918 -1.616751 2.031524 1.614041 2.222439 SH2): 4.787660 requencies (cm-1) 61.539 170.462 321.240 485.341 793.092 966.800 1070.552 1209.817 1293.569 1393.471 1480.041 1499.633 3051.316 3116.974 3183.444 (Hartree): 0.1394 (Hartree): -421.4 (Angs): -0.766543 0.103506 -0.38660 -0.192810	1.524220 -0.700972 -1.387232 -0.290378 -0.876723 -0.876723 -0.037457 0.868047 0 0.8777500 : 5 5 6 6 4 4 0 0 9 9 8 8 0 0 3 2 2 4 6 3 5 5 5 5 6 6 4 4 0 0 0 1 8 5 5 5 5 5 5 5 5 6 6 6 4 4 0 0 0 1 8 1 1 1 1 1 1 1 1 1 1 1 1 1	111.1569 240.0409 359.2031 538.0905 844.5286 1014.3355 1086.7521 1236.0224 1325.9942 1406.7887 1492.3605 1795.6914 3094.9246 3159.8308
H H H H H H H Rotational Vibrational Vibrational Vibrational Vibrational Vibrational Vibrational Vibrational Vibrational Vibrational Vibrational Vibrational Vibrational Vibrational Vibrational Vibrational Vibrational Vibrational Vibrational Vibrational Vibrational Vibrational Vibrational Vibrational Vibrational Vibrational Vibrational Vibrational Vibrational Vibrational Vibrational Vibrational Vibrational Vibrational Vibrational Vibrational Vibrational Vibrational Vibrational Vibrational Vibrational Vibrational Vibrational Vibrational Vibrational Vibrational Vibrational Vibrational Vibrational Vibrational Vibrational Vibrational Vibrational Vibrational Vibrational Vibrational Vibrational Vibrational Vibrational Vibrational Vibrational Vibrational Vibrational Vibrational Vibrational Vibrational Vibrational Vibrational Vibrational Vibrational Vibrational Vibrational Vibrational Vibrational Vibrational Vibrational Vibrational Vibrational Vibrational Vibrational Vibrational Vibrational Vibrational Vibrational Vibrational Vibrational Vibrational Vibrational Vibrational Vibrational Vibrational Vibrational Vibrational Vibrational Vibrational Vibrational Vibrational Vibrational Vibrational Vibrational Vibrational Vibrational Vibrational Vibrational Vibrational Vibrational Vibrational Vibrational Vibrational Vibrational Vibrational Vibrational Vibrational Vibrational Vibrational Vibrational Vibrational Vibrational Vibrational Vibrational Vibrational Vibrational Vibrational Vibrational Vibrational Vibrational Vibrational Vibrational Vibrational Vibrational Vibrational Vibrational Vibrational Vibrational Vibrational Vibrational Vibrational Vibrational Vibrational Vibrational Vibrational Vibrational Vibrational Vibrational Vibrational Vibrational Vibrational Vibrational Vibrational Vibrational Vibrational Vibrational Vibrational Vibrational Vibrational Vibrational Vibrational Vibrational Vibrational Vibrational Vibrational Vibrational Vibrational Vibrational Vibrational Vibrational Vibrational Vibrational Vibrational Vibra	-0.642754 -1.258428 -1.225428 3.537838 1.112418 2.60237 1.206935 constants (1) harmonic f: 3337 4974 4307 4776 2330 1542 2653 5021 0516 6415 0336 0614 correction 12CH200.Eltpc -ug=CC-pVTZ) : state : 2-A coordinates -2.00749 -1.003670 0.386922 1.307082 2.663592	0.569183 1.504409 -0.143918 -1.616751 2.031524 1.614041 2.222439 3.222439 3.170.462 3.21.240 4.85.341 793.092 9.966.800 1070.562 1209.817 1293.566 1393.471 1480.041 1499.633 3.051.316 3.116.974 3.183.444 (Hartree): -421.4 (Hartree): -421.4 (Angs): -0.766543 0.103506 -0.388660 -0.388660 -0.388600 -0.192810 -0.544892	1.524220 -0.700972 -1.387232 -0.290378 -0.876723 -0.037457 0.868047 0 0.8777500 : 5 5 6 6 4 4 0 0 9 9 9 8 8 0 3 2 2 4 6 3 5 5 5 5 6 6 6 4 4 0 0 5 5 5 5 6 6 6 4 4 0 0 5 5 5 5 5 5 6 6 6 6 6 6 6 7 7 7 8 8 5 5 5 5 5 5 6 6 6 6 6 6 7 7 7 8 8 7 7 8 7 7 8 7 7 8 7 7 8 7 7 7 8 7 7 7 8 7 7 7 8 7 7 7 7 7 7 7 7 7 7 7 7 7	111.1569 240.0409 359.2031 538.0905 844.5286 1014.3355 1086.7521 1236.0224 1325.9942 1406.7887 1492.3605 1795.6914 3094.9246 3159.8308
H H H H H H Rotational Vibrational Vibrational 56. 1184. 267. 385. 6600. 900. 1050. 1194. 1283. 1339. 1430. 1430. 1430. 1437. 3049. 3059. 3162. Zero-point HOCHCCH3CH Electronic Cartesian C C C C 0 0	-0.642754 -1.256428 3.537838 1.112418 2.60237 1.206935 .constants (U 1.armonic f: 3337 4974 4307 4776 2330 1542 6590 8091 4334 2963 5021 5021 6415 0336 0614 correction 12CH200.Eltpc .correction 12CH200.Eltpc .correction 25420.Eltpc .correction 25420.Eltpc .correction 1.003670 -1.003670 0.386922 1.307087	0.569183 1.504409 -0.143918 -1.616751 2.031524 1.614041 2.222439 SH2): 4.787660 161.539 170.462 321.240 485.341 793.092 966.800 1070.562 1209.817 1293.569 1393.471 1480.041 1499.633 3051.316 3116.974 3183.444 (Hartree): -421.4 (Mags): -0.766543 0.103566 -0.368660 -0.192810 -0.5484922 0.359872	1.524220 -0.700972 -1.387232 -0.290378 -0.876723 -0.876723 0.868047 0.868047 0.8777500 : 8 5 5 6 6 6 4 4 0 0 9 8 8 5 5 5 5 6 6 6 6 4 4 5 5 5 5 5 6 6 6 6 5 5 5 5 5 5 5 5 5 5 5 5 5	111.1569 240.0409 359.2031 538.0905 844.5286 1014.3355 1086.7521 1236.0224 1325.9942 1406.7887 1492.3605 1795.6914 3094.9246 3159.8308
H H H H H H H Rotational Vibrational Vibrational 56. 118. 267. 385. 660. 900. 1050. 1194. 283. 1339. 1430. 1497. 3049. 3099. 3162. Zero-point HOCHCCH3CH Electronic Cartesian C C C C C 0 0	-0.642754 -1.258428 -1.2258428 3.537838 1.112418 2.60237 1.206935 .constants (1) 1.armonic f: 3337 4974 4307 4974 4307 4974 2330 1542 6550 8091 4324 2963 5021 0516 66415 0336 0614 :correction 12CH200.Eltpc :state: 2-A coordinate: 2-A coor	0.569183 1.504409 -0.143918 -1.616751 2.031524 1.614041 2.222439 3Hz): 4.787660 requencies (cm-1) 61.539 170.462 321.240 485.341 793.092 966.800 1070.562 1209.817 1293.569 1393.471 1480.041 1499.633 3051.316 3116.974 3183.444 (Hartree): -421.4 (Martree): -421.4 (Angs): -0.766543 0.103506 -0.38660 -0.38660 -0.38660 -0.38860	1.524220 -0.700972 -1.387232 -0.290378 -0.876723 -0.876723 -0.037457 0.868047 0 0.8777500 : 8 5 5 6 6 6 4 4 0 0 9 9 8 8 0 0 9 9 8 8 0 0 3 2 2 2 4 4 6 3 5 5 5 5 5 6 6 6 7 8 8 5 6 6 6 6 7 8 8 7 7 7 9 9 8 8 7 7 9 9 9 8 8 7 7 9 9 9 9	111.1569 240.0409 359.2031 538.0905 844.5286 1014.3355 1086.7521 1236.0224 1325.9942 1406.7887 1492.3605 1795.6914 3094.9246 3159.8308
H H H H H H Rotational Vibrational Vibrational 56. 1184. 267. 385. 6600. 900. 1050. 1194. 1283. 1339. 1430. 1430. 1430. 1437. 3049. 3059. 3162. Zero-point HOCHCCH3CH Electronic Cartesian C C C C 0 0	-0.642754 -1.258428 -1.225428 3.537838 1.112418 2.60237 1.206935 constants (1 1 harmonic f: 3337 4974 4307 4776 2330 1542 6590 8091 4324 2963 5021 0516 6415 0336 0614 correction 12CH200.Eltpc cordinates cordinates -2.07490 -1.003670 0.386922 3.209099 -3.304263 -1.870260	0.569183 1.504409 -0.143918 -1.616751 2.031524 1.614041 2.222439 HH2): 4.787660 requencies (cm-1) 61.533 170.462 321.240 485.341 793.092 966.800 1070.562 1209.817 1293.565 1393.471 1480.041 1499.633 3051.316 3116.974 3183.444 (Hartree): -421.4 (Martree): -421.4 (Angs): -0.766543 0.103506 -0.388660 -0.388660 -0.389210 -0.544892 0.359872 -0.48022 -1.819530	1.524220 -0.700972 -1.387232 -0.290378 -0.876723 -0.037457 0.868047 0 0.8777500 : 5 5 6 6 4 4 0 0 9 9 8 8 0 0 3 2 2 4 63 5 5 5 5 5 5 5 5 6 6 6 7 7 7 8 8 5 5 5 5 5 6 6 6 6 7 7 7 8 8 5 5 5 6 6 6 7 7 7 8 8 7 7 7 8 8 7 7 7 8 8 7 7 7 8 8 7 7 7 8 8 7 7 7 8 8 7 7 7 8 8 7 7 7 8 8 7 8 7 8 7 7 7 8 8 7 7 7 8 8 7 7 7 8 8 7 7 7 8 8 7 7 7 8 8 7 7 8 8 7 8 8 8 7 7 8 8 7 7 7 7 8 8 8 8 8 7 7 7 8 8 8 8 8 7 7 7 8 8 8 7 7 7 7 8 8 8 7 7 7 7 8 8 7 7 7 8 8 7 7 7 7 7 8 7 7 7 7 7 8 7 7 7 7 8 7 7 7 7 7 7 7 7 7 7 7 7 7	111.1569 240.0409 359.2031 538.0905 844.5286 1014.3355 1086.7521 1236.0224 1325.9942 1406.7887 1492.3605 1795.6914 3094.9246 3159.8308
H H H H H H Rotational Vibrational Vibrational Vibrational Vibrational Vibrational Vibrational Vibrational Vibrational Vibrational Vibrational Vibrational Vibrational Vibrational Vibrational Vibrational Vibrational Vibrational Vibrational Vibrational Vibrational Vibrational Vibrational Vibrational Vibrational Vibrational Vibrational Vibrational Vibrational Vibrational Vibrational Vibrational Vibrational Vibrational Vibrational Vibrational Vibrational Vibrational Vibrational Vibrational Vibrational Vibrational Vibrational Vibrational Vibrational Vibrational Vibrational Vibrational Vibrational Vibrational Vibrational Vibrational Vibrational Vibrational Vibrational Vibrational Vibrational Vibrational Vibrational Vibrational Vibrational Vibrational Vibrational Vibrational Vibrational Vibrational Vibrational Vibrational Vibrational Vibrational Vibrational Vibrational Vibrational Vibrational Vibrational Vibrational Vibrational Vibrational C C C C C C O O O N H	-0.642754 -1.258428 -1.2258428 3.537838 1.112418 2.60237 1.206935 .constants (1) 1.armonic f: 3337 4974 4307 4974 4307 4974 2330 1542 6550 8091 4324 2963 5021 0516 66415 0336 0614 :correction 12CH200.Eltpc :state: 2-A coordinate: 2-A coor	0.569183 1.504409 -0.143918 -1.616751 2.031524 1.614041 2.222439 SH2): 4.787660 requencies (cm-1) 61.539 170.462 321.240 485.341 793.092 966.800 1070.562 1209.817 1293.569 1393.471 1480.041 1499.633 3051.316 3116.974 3183.444 (Hartree): -421.4 (Margs): -0.766543 0.103506 -0.388660 -0.388672 -0.488022 -0.488022 -1.819530 1.573372	1.524220 -0.700972 -1.387232 -0.290378 -0.876723 -0.876723 -0.037457 0.868047 0 0.8777500 : 8 5 5 6 6 6 4 4 0 0 9 9 8 8 0 0 9 9 8 8 0 0 3 2 2 2 4 4 6 3 5 5 5 5 5 6 6 6 6 7 8 8 5 6 6 6 6 7 8 8 7 7 7 9 9 8 8 7 7 7 1 8 7 7 7 8 7 7 7 8 7 7 7 8 7 7 7 8 7 7 7 7 8 7 7 7 7 8 7 7 7 8 7 7 7 7 8 7 7 7 7 7 7 7 7 8 7 7 7 7 7 7 7 7 7 7 7 7 7 7 7 7 7 7 7 7	111.1569 240.0409 359.2031 538.0905 844.5286 1014.3355 1086.7521 1236.0224 1325.9942 1406.7887 1492.3605 1795.6914 3094.9246 3159.8308
H H H H H H Rotational Vibrational Vibrational 56. 1184. 267. 385. 6600. 1050. 1050. 1194. 1283. 1339. 1430. 1430. 1430. 1430. 1430. 1430. 1430. 2ero-point HOCHCCH3CH Electronic Cartesian C C C C C 0 0 0 H C	-0.642754 -1.256428 3.537838 1.112418 2.60237 1.206935 .constants (U 1.306935 .constants (U 1.3337 4974 4307 4376 2330 1542 6590 8091 4324 2963 5021 1542 26590 8091 4324 2963 5021 5021 6415 0336 0616 6415 0336 0616 6415 0336 0614 correction (2CH200.Eltpc correction 2.207490 -1.003670 0.386922 1.307083 2.663592 3.209099 -3.304263 -1.870264	0.569183 1.504409 -0.143918 -1.616751 2.031524 1.614041 2.222439 SH2): 4.787660 requencies (cm-1) 61.539 170.462 321.240 485.341 793.092 966.800 1070.562 1209.817 1293.569 1393.471 1480.041 1499.633 3051.316 3116.974 3183.444 (Hartree): -421.4 (Margs): -0.766543 0.103506 -0.388660 -0.388672 -0.488022 -0.488022 -1.819530 1.573372	1.524220 -0.700972 -1.387232 -0.290378 -0.876723 -0.876723 0.868047 0.868047 0.8777500 : 8 5 5 6 6 6 6 6 4 4 0 0 0 9 9 8 8 0 0 3 2 2 2 4 6 3 5 5 5 201182 -0.158771 -0.211088 -0.524399 0.672840 0.329285 -0.424121 0.135709 -0.366650 0.052831	111.1569 240.0409 359.2031 538.0905 844.5286 1014.3355 1086.7521 1236.0224 1325.9942 1406.7887 1492.3605 1795.6914 3094.9246 3159.8308
H H H H H H Rotational Vibrational Vibrational S6. 1184. 267. 385. 660. 900. 1050. 1194. 1283. 1339. 1430. 1430. 1430. 1430. 1430. 1430. 1430. 1430. 1430. 1430. 1430. 1430. 1430. 1430. 1430. 1430. 1430. 1430. 1430. 1430. 1430. 1430. 1430. 1430. 1430. 1430. 1430. 1430. 1430. 1430. 1430. 1430. 1430. 1430. 1430. 1430. 1430. 1430. 1430. 1430. 1430. 1430. 1430. 1430. 1430. 1430. 1430. 1430. 1430. 1430. 1430. 1430. 1430. 1430. 1430. 1430. 1430. 1430. 1430. 1430. 1430. 1430. 1430. 1430. 1430. 1430. 1430. 1430. 1430. 1430. 1430. 1430. 1430. 1430. 1430. 1430. 1430. 1430. 1430. 1430. 1430. 1430. 1430. 1430. 1430. 1430. 1430. 1430. 1430. 1430. 1430. 1430. 1430. 1430. 1430. 1430. 1430. 1430. 1430. 1430. 1430. 1430. 1430. 1430. 1430. 1430. 1430. 1430. 1430. 1430. 1430. 1430. 1430. 1430. 1430. 1430. 1430. 1430. 1430. 1430. 1430. 1430. 1430. 1430. 1430. 1430. 1430. 1430. 1430. 1430. 1430. 1430. 1430. 1430. 1430. 1430. 1430. 1430. 1430. 1430. 1430. 1440. 1450. 1450. 1450. 1450. 1450. 1450. 1450. 1450. 1450. 1450. 1450. 1450. 1450. 1450. 1450. 1450. 1450. 1450. 1450. 1450. 1450. 1450. 1450. 1450. 1450. 1450. 1450. 1450. 1450. 1450. 1450. 1450. 1450. 1450. 1450. 1450. 1450. 1450. 1450. 1450. 1450. 1450. 1450. 1450. 1450. 1450. 1450. 1450. 1450. 1450. 1450. 1450. 1450. 1450. 1450. 1450. 1450. 1450. 1450. 1450. 1450. 1450. 1450. 1450. 1450. 1450. 1450. 1450. 1450. 1450. 1450. 1450. 1450. 1450. 1450. 1450. 1450. 1450. 1450. 1450. 1450. 1450. 1450. 1450. 1450. 1450. 1450. 1450. 1450. 1450. 1450. 1450. 1450. 1450. 1450. 1450. 1450. 1450. 1450. 1450. 1450. 1450. 1450. 1450. 1450. 1450. 1450. 1450. 1450. 1450. 1450. 1450. 1450. 1450. 1450. 1450. 1450. 1450. 1450. 1450. 1450. 1450. 1450. 1450. 1450. 1450. 1450. 1450. 1450. 1450. 1450. 1450. 1450. 1450. 1450. 1450. 1450. 1450. 1450. 1450. 1450. 1450. 1450. 1450. 1450. 1450. 1450. 1450. 1450. 1450. 1450. 1450. 1450. 1450. 1450. 1450. 1450. 1450. 1450. 1450. 1450. 1450. 1450. 1450. 1450. 1450. 1450. 1450. 1450. 1450. 1450. 1450. 1450. 1450. 1450. 1450. 1450. 1450. 1450. 1450. 1450. 1450. 1	-0.642754 -1.256428 3.537838 1.112418 2.60237 1.206935 .constants (U 1.ac6935 .constants (U 1.barmonic f: 3337 4974 4307 4776 2330 1542 6590 8091 4324 2963 5021 5021 0516 6415 0336 00614 .correction 12CH200.Eltpc .state: 2.007490 .036692 1.003670 0.386922 1.30763 2.663592 3.20909 -3.304263 2.663592 3.20909 -3.304263 -1.199234 0.380775 0.807641 1.321144	0.569183 1.504409 -0.143918 -1.616751 2.031524 1.614041 2.222439 SH2): 4.787660 requencies (cm-1) 61.539 170.462 321.240 485.341 793.092 966.800 1070.562 1209.817 1293.569 1393.471 1480.041 1499.633 3051.316 3116.974 3183.444 (Hartree): 0.1394 (Hartree): 0.1394 (Hartree): -421.4 (Angs): -0.766543 0.103506 -0.368660 -0.192810 -0.544892 0.359872 -0.488022 -1.819530 1.573372 -1.418458 0.209533 0.836694	1.524220 -0.700972 -1.387232 -0.290378 -0.876723 -0.876723 -0.037457 0.868047 0.8777500 : 8 5 5 6 6 6 6 6 7 7 7 8 8 9 9 8 8 0 0 9 9 8 8 0 0 9 9 8 8 0 0 9 9 8 8 0 0 9 9 8 8 0 0 0 9 9 8 8 0 0 0 9 9 8 8 0 0 7 7 1 0 0 8 8 7 7 1 0 0 8 8 8 9 7 8 8 9 8 8 9 8 8 9 8 8 9 8 8 9 8 8 9 8 8 9 8 8 9 8 8 9 8 8 9 8 8 9 8 8 9 8 9 8 8 9 8 8 9 8 8 9 8 8 9 8 8 9 8 8 9 8 8 9 8 8 9 8 8 9 8 8 8 9 8 8 9 8 8 9 8 8 8 9 8 8 9 8 8 9 8 8 8 9 8 8 8 9 8 8 8 9 8 8 9 8 8 8 9 8 8 8 9 8 8 8 8 9 8 8 8 8 8 8 9 8 8 8 8 8 8 8 8 9 8 8 8 8 9 9 8 8 9 8 8 8 8 8 8 8 8 8 8 8 8 8 8 8 8 8 8 8 8	111.1569 240.0409 359.2031 538.0905 844.5286 1014.3355 1086.7521 1236.0224 1325.9942 1406.7887 1492.3605 1795.6914 3094.9246 3159.8308
H H H H H H H Rotational Vibrational 56. 118. 267. 385. 660. 9000. 1050. 1194. 1283. 1339. 1430. 1430. 1497. 3049. 3099. 3162. Zero-point HOCHCCH3CH Electronic Cartesian C C C C C C C C C C C C C C C C C C C	-0.642754 -1.256428 -1.22502 3.537838 1.112418 2.60237 1.206935 .constants (U 1.barmonic f: 3337 4974 4307 44776 2330 1542 6590 8091 4324 2963 5021 0516 6415 0336 0614 :correction 12CH200.Eltpc .correction 12CH200.Eltpc .correction 0.386922 1.307083 2.663592 3.209099 -3.304263 -1.870260 -1.199234 0.380775 0.807641 1.32144 1.32147	0.569183 1.504409 -0.143918 -1.616751 2.031524 1.614041 2.222439 3Hz): 4.787660 requencies (cm-1) 61.539 170.462 321.240 485.341 793.092 966.800 1070.562 1209.817 1293.569 1393.471 1480.041 1499.633 3051.316 3116.974 3183.444 (Hartree): -421.4 (Margs): -0.766543 0.103506 -0.368600 -0.192810 -0.544892 -0.544892 -0.544892 -0.544892 -0.544892 -0.488022 -1.819530 1.573372 -1.418458 0.209533 0.836644 -0.866617	1.524220 -0.700972 -1.387232 -0.290378 -0.876723 -0.876723 -0.037457 0.868047 0 0.8777500 : 8 5 5 6 6 6 6 6 4 4 0 0 0 9 9 8 8 0 0 0 9 9 8 8 0 0 9 9 8 8 0 0 9 9 8 8 0 0 0 9 9 8 8 0 0 0 9 9 8 8 0 0 0 1 8 8 0 0 1 8 7 7 1 0 0 8 8 1 0 1 8 7 7 1 0 0 8 7 7 7 0 0 8 8 7 7 1 0 0 8 8 1 7 7 1 0 0 8 7 7 7 0 0 8 8 1 7 7 1 0 0 8 8 1 7 7 1 0 0 8 8 1 7 7 1 0 0 8 8 1 7 7 1 0 0 8 7 7 7 0 0 8 8 1 7 7 1 0 0 8 7 7 7 0 1 8 8 1 7 7 1 0 1 8 7 7 1 0 1 8 8 1 7 7 1 0 1 8 1 7 1 1 9 9 8 8 0 0 0 0 9 9 8 8 0 0 0 0 0 0 0 0	111.1569 240.0409 359.2031 538.0905 844.5286 1014.3355 1086.7521 1236.0224 1325.9942 1406.7887 1492.3605 1795.6914 3094.9246 3159.8308
H H H H H H Rotational Vibrational Vibrational S6. 1184. 267. 385. 660. 900. 1050. 1194. 1283. 1339. 1430. 1430. 1430. 1430. 1430. 1430. 1430. 1430. 1430. 1430. 1430. 1430. 1430. 1430. 1430. 1430. 1430. 1430. 1430. 1430. 1430. 1430. 1430. 1430. 1430. 1430. 1430. 1430. 1430. 1430. 1430. 1430. 1430. 1430. 1430. 1430. 1430. 1430. 1430. 1430. 1430. 1430. 1430. 1430. 1430. 1430. 1430. 1430. 1430. 1430. 1430. 1430. 1430. 1430. 1430. 1430. 1430. 1430. 1430. 1430. 1430. 1430. 1430. 1430. 1430. 1430. 1430. 1430. 1430. 1430. 1430. 1430. 1430. 1430. 1430. 1430. 1430. 1430. 1430. 1430. 1430. 1430. 1430. 1430. 1430. 1430. 1430. 1430. 1430. 1430. 1430. 1430. 1430. 1430. 1430. 1430. 1430. 1430. 1430. 1430. 1430. 1430. 1430. 1430. 1430. 1430. 1430. 1430. 1430. 1430. 1430. 1430. 1430. 1430. 1430. 1430. 1430. 1430. 1430. 1430. 1430. 1430. 1430. 1430. 1430. 1430. 1430. 1430. 1430. 1430. 1430. 1430. 1430. 1430. 1430. 1430. 1430. 1430. 1430. 1430. 1430. 1440. 1450. 1450. 1450. 1450. 1450. 1450. 1450. 1450. 1450. 1450. 1450. 1450. 1450. 1450. 1450. 1450. 1450. 1450. 1450. 1450. 1450. 1450. 1450. 1450. 1450. 1450. 1450. 1450. 1450. 1450. 1450. 1450. 1450. 1450. 1450. 1450. 1450. 1450. 1450. 1450. 1450. 1450. 1450. 1450. 1450. 1450. 1450. 1450. 1450. 1450. 1450. 1450. 1450. 1450. 1450. 1450. 1450. 1450. 1450. 1450. 1450. 1450. 1450. 1450. 1450. 1450. 1450. 1450. 1450. 1450. 1450. 1450. 1450. 1450. 1450. 1450. 1450. 1450. 1450. 1450. 1450. 1450. 1450. 1450. 1450. 1450. 1450. 1450. 1450. 1450. 1450. 1450. 1450. 1450. 1450. 1450. 1450. 1450. 1450. 1450. 1450. 1450. 1450. 1450. 1450. 1450. 1450. 1450. 1450. 1450. 1450. 1450. 1450. 1450. 1450. 1450. 1450. 1450. 1450. 1450. 1450. 1450. 1450. 1450. 1450. 1450. 1450. 1450. 1450. 1450. 1450. 1450. 1450. 1450. 1450. 1450. 1450. 1450. 1450. 1450. 1450. 1450. 1450. 1450. 1450. 1450. 1450. 1450. 1450. 1450. 1450. 1450. 1450. 1450. 1450. 1450. 1450. 1450. 1450. 1450. 1450. 1450. 1450. 1450. 1450. 1450. 1450. 1450. 1450. 1450. 1450. 1450. 1450. 1450. 1450. 1450. 1450. 1450. 1450. 1450. 1450. 1450. 1	-0.642754 -1.256428 3.537838 1.112418 2.60237 1.206935 .constants (U 1.ac6935 .constants (U 1.barmonic f: 3337 4974 4307 4776 2330 1542 6590 8091 4324 2963 5021 5021 0516 6415 0336 00614 .correction 12CH200.Eltpc .state: 2.007490 .036692 1.003670 0.386922 1.30763 2.663592 3.20909 -3.304263 2.663592 3.20909 -3.304263 -1.199234 0.380775 0.807641 1.321144	0.569183 1.504409 -0.143918 -1.616751 2.031524 1.614041 2.222439 HH2): 4.787660 requencies (cm-1) 61.539 170.462 321.200,817 1293.569 1393.471 1480.041 1499.633 3061.316 3116.974 3183.444 (Hartree): -421.4 (Angs): -0.766543 0.103506 -0.368660 -0.368660 -0.368672 0.488022 -1.819530 1.573372 -1.418458 0.209533 0.836694 -0.866617 0.442897	1.524220 -0.700972 -1.387232 -0.290378 -0.876723 -0.876723 -0.037457 0.868047 0.8777500 : 8 5 5 6 6 6 6 6 7 7 7 8 8 9 9 8 8 0 0 9 9 8 8 0 0 9 9 8 8 0 0 9 9 8 8 0 0 9 9 8 8 0 0 0 9 9 8 8 0 0 0 9 9 8 8 0 0 7 7 1 0 0 8 8 7 7 1 0 0 8 8 8 9 7 8 8 9 8 8 9 8 8 9 8 8 9 8 8 9 8 8 9 8 8 9 8 8 9 8 8 9 8 8 9 8 8 9 8 8 9 8 9 8 8 9 8 8 9 8 8 9 8 8 9 8 8 9 8 8 9 8 8 9 8 8 9 8 8 9 8 8 8 9 8 8 9 8 8 9 8 8 8 9 8 8 9 8 8 9 8 8 8 9 8 8 8 9 8 8 8 9 8 8 9 8 8 8 9 8 8 8 9 8 8 8 8 9 8 8 8 8 8 8 9 8 8 8 8 8 8 8 8 9 8 8 8 8 9 9 8 8 9 8 8 8 8 8 8 8 8 8 8 8 8 8 8 8 8 8 8 8 8	111.1569 240.0409 359.2031 538.0905 844.5286 1014.3355 1086.7521 1236.0224 1325.9942 1406.7887 1492.3605 1795.6914 3094.9246 3159.8308

-2.719465

0.331750

-0.081247

Н	-2.155303	1.937117	-0.329843	
Н	-0.421692	2.153930	-0.443958	
Rotational	constants (GHz)	): 5.5881300	0.8426200	0.7822800
Vibrational	harmonic frequ	uencies (cm-1):		
53.0	781	68.9128		92.6832
134.5	309	153.8551		269.6361
308.6	222	336.0594		387.3273
408.3	134	514.1855		543.1282
658.1	054	792.9716		836.2138
926.7	746	973.8020		1018.9343
1043.2	789	1062.5763		1082.5295
1183.7	005	1225.6114		1233.7287
1283.3	615	1305.6221		1327.7582
1335.9	956	1398.4848		1407.9966
1424.1	372	1481.3396		1492.3829
1498.2	498	1507.0122		1770.7074
3041.9	336	3058.3081		3092.2916
3095.3	268	3114.2838		3122.0515
3156.0	048	3216.5067		3868.2763
Zero-point	correction (Ha	rtree): 0.139667	7	

HOCHCCH3CH2CH2O0.Eltpt

E(UM062X/Aug-CC-pVTZ) (Hartree): -421.45145415 Electronic state : 2-A Cartesian coordinates (Angs):

Cartesian	coordinates	(Angs):		
C	-2.001604	-0.742327	-0.143488	
С	-1.003878	0.131352	-0.193096	
С	0.388943	-0.341258	-0.495733	
C	1.325429	-0.112698	0.679639	
0	2.660431	-0.553504	0.354349	
0	3.240376	0.263637	-0.470784	
0	-3.284177	-0.367272	0.143806	
н	-1.843266	-1.799209	-0.327038	
С	-1.215763	1.598121	0.043935	
Н	0.390938	-1.403170	-0.745496	
Н	0.796207	0.204117	-1.351080	
Н	1.390356	0.938782	0.954426	
Н	1.039528	-0.710211	1.543648	
Н	-3.874869	-1.114517	0.041352	
Н	-0.835668	1.906024	1.020700	
Н	-2.271803	1.852258	0.004772	
Н	-0.683224	2.183896	-0.707787	
	l constants			0.7774800
		frequencies (cm-1)		
	.7688	62.1260		111.8830
	.3880	172.9634		210.4648
	.2065	320.600		362.4027
	.3184	485.940		542.2492
657	.6454	793.181		842.6844
892	.9237	971.7160	0	1015.6927
1050	.5671	1064.3973	3	1088.9214
1195	.4017	1206.0764	4	1235.3924
1278	.4451	1296.7273	3	1326.6436
	.9397	1392.0899		1404.1120
1429	.8617	1479.4113	3	1492.5962
	. 1967	1499.517:		1794.2645
	.0717	3056.509		3095.4248
	.9954	3108.820		3158.4228
3161	.4501	3179.2350	0	3920.3404
Zoro-poin	t commontion	(Hamtman), 0 12020	= 1	

Zero-point correction (Hartree): 0.139351

HOCHCCH3CH2CH2OD.Elttc

E(UM062X/Aug-CC-pVTZ) (Hartree): -421.45091885

Electronic	state : 2-	A		
	coordinates			
С		-0.817672	0.008327	
С	1.098313	0.106194	0.263784	
С	-0.265828	-0.308594	0.739631	
С	-1.331637	0.046086	-0.278635	
0	-2.612365	-0.306310	0.287546	
0	-3.586183	-0.017001	-0.518699	
0	3.280374	-0.604705	-0.449534	
Н	1.832634	-1.872400	0.160319	
С	1.352064	1.578443	0.081059	
Н	-0.294439	-1.382104	0.927499	
Н	-0.506575	0.195948	1.679682	
Н	-1.359513	1.112952	-0.500090	
Н	-1.213321	-0.513727	-1.205893	
Н	3.413792	0.330153	-0.629580	
Н	1.084613	1.925417	-0.920047	
Н	2.395599	1.846085	0.257166	
Н	0.758393	2.155065	0.791451	
		(GHz): 5.6123100		0.7367300
Vibrationa	l harmonic :	frequencies (cm-1):		
	8263	72.5390		95.9165
114.	0774	128.2612		270.0024
	2909	331.3963		381.0101
	4593	495.6250		548.1192
637.	7717	787.1260		832.2222
	2207	1006.1629		1023.5025
1047.	5933	1065.7010		1104.9684

1179.5446	1217.2770	1228.0802
1292.8911	1306.1027	1310.3396
1333.4085	1402.8581	1413.8348
1426.4010	1485.5788	1492.6064
1504.5213	1508.5126	1772.3846
3044.6967	3051.5936	3084.0365
3099.7247	3110.5957	3118.4691
3143.5100	3214.7052	3871.4970
Zero-point correction	(Hartree): 0.139435	
HOCHCCH3CH2CH2OO.Elttt	5	
E(UM062X/Aug-CC-pVTZ)	(Hartree): -421.45055503	
Electronic state : 2-4		
Cartesian coordinates		
	•	
C 2.019747		
C 1.092870		
C -0.268522		
C -1.347484	0.078620 -0.271565	
0 -2.613552		
0 -3.600278 0 3.268503	-0.055760 -0.507019 -0.461379 -0.437772	
0 3.268503	-0.461379 -0.437772 -1.842387 0.164177	
H 1.826796	-1.842387 0.164177	
C 1.353458		
Н -0.298640		
Н -0.498650		
Н -1.411543		
Н -1.217059		
Н 3.818674		
Н 0.843713		
Н 2.415948	1.794482 -0.062124 2.166359 0.910953	
Н 0.982964	2.166359 0.910953	
Rotational constants (	(GHz): 5.7031700 0.779680	0 0.7330400
Vibrational harmonic f		
49.4497	85.7927	94.1556
109.3073	155.9037	223.1140
264.6973	296.5680	353.0401
371.2835	465.2999	545.6444
640.9286	785.9895	840.5879
895.2056	1002.6418	1021.9917
1055.0963	1069.6735	1106.7878
1189.2775	1208.1309	1226.7501
1292.2113	1296.0405	1310.2441
1338.0122	1392.7459	1413.1792
1430.7267	1482.9877	1493.2188
1498.6237	1508.4037	1795.6003
3050.3658	3052 0386	3087 7339
3050.3658	3052.0386	3087.7339
3100.1541	3106.2284	3147.3929
3100.1541 3162.0558	3106.2284 3180.1953	
3100.1541	3106.2284 3180.1953	3147.3929
3100.1541 3162.0558	3106.2284 3180.1953	3147.3929
3100.1541 3162.0558 Zero-point correction	3106.2284 3180.1953 (Hartree): 0.139230	3147.3929
3100.1541 3162.0558 Zero-point correction TS.HOCHCCH3CH2CH2OO.cy	3106.2284 3180.1953 (Hartree): 0.139230 rcHOCHCCH3CH2CH2OD.Ec	3147.3929
3100.1541 3162.0558 Zero-point correction TS.HOCHCCH3CH2CH2OD.cy	3106.2284 3180.1953 (Hartree): 0.139230	3147.3929
3100.1541 3162.0558 Zero-point correction TS.HOCHCCH3CH2CH2OD.cy	3106.2284 3180.1953 (Hartree): 0.139230 rcHOCHCCH3CH2CH2OD.Ec	3147.3929
3100.1541 3162.0558 Zero-point correction TS.HOCHCCH3CH2CH2OO.cy E(CCSD(T)/Aug-CC-pVTZ)	3106.2284 3180.1953 (Hartree): 0.139230	3147.3929
3100.1541 3162.0558 Zero-point correction TS.HOCHCCH3CH2CH2OO.cy E(CCSD(T)/Aug-CC-pVTZ)	3106.2284 3180.1953 (Hartree): 0.139230 (Hertree): 0.139230 (Hertree): -420.82495066 Hartree): -420.74993036	3147.3929
3100.1541 3162.0558 Zero-point correction TS.HOCHCCH3CH2CH2OD.cy E(CCSD(T)/Aug-CC-pVTZ) (f T1 diagnostic: C E(MP2/Aug-CC-pVTZ) (He	3106.2284 3180.1953 (Hartree): 0.139230 (Hartree): -420.82495066 lartree): -420.74993036 0.027178 urtree): -420.69194733	3147.3929
3100.1541 3162.0558 Zero-point correction TS.HOCHCCH3CH2CH2OD.cy E(CCSD(T)/Aug-CC-pVTZ) (f T1 diagnostic: C E(MP2/Aug-CC-pVTZ) (He	3106.2284 3180.1953 (Hartree): 0.139230 (Hartree): -420.82495066 lartree): -420.74993036 0.027178 urtree): -420.69194733	3147.3929
3100.1541 3162.0558 Zero-point correction TS.HOCHCCH3CH2CH2OD.cy 	3106.2284 3180.1953 (Hartree): 0.139230 (Hartree): 0.139230 ((Hartree): -420.82495066 lartree): -420.74993036 0.027178 urtree): -420.69194733 urtree): -420.73018644	3147.3929
3100.1541 3162.0558 Zero-point correction TS.HOCHCCH3CH2CH2OO.cy E(CCSD(T)/Aug-CC-pVT2) E(CCSD/Aug-CC-pVT2) (He E(MP2/Aug-CC-pVT2) (He E(MP2/Aug-CC-pVT2) (He E(MP2/Aug-CC-pVT2) (He	3106.2284 3180.1953 (Hartree): 0.139230 /cHOCHCCH3CH2CH200.Ec /Hartree): -420.82495066 lartree): -420.74993036 0.027178 /rtree): -420.69194733 rtree): -420.73018644 lartree): -420.73018644	3147.3929
3100.1541 3162.0558 Zero-point correction TS.HOCHCCH3CH2CH2OO.cy 	3106.2284 3180.1953 (Hartree): 0.139230 (Hartree): 0.139230 (Hartree): -420.82495066 lartree): -420.74993036 ).027178 artree): -420.73018644 lartree): -420.70966304 lartree): -420.70966304 lartree): -420.74344876	3147.3929
3100.1541 3162.0558 Zero-point correction TS.HOCHCCH3CH2CH2OO.cy E(CCSD/Aug-CC-pVT2) E(CCSD/Aug-CC-PVT2) T1 diagnostic: C E(MP2/Aug-CC-PVT2) (He E(MP3/Aug-CC-PVT2) (He E(PMP3/Aug-CC-PVT2) (F E(PUP3/Aug-CC-PVT2) (F	3106.2284 3180.1953 (Hartree): 0.139230 (Hartree): 0.139230 (Hartree): -420.82495066 lartree): -420.74993036 ).027178 urtree): -420.69194733 urtree): -420.73018644 lartree): -420.70366304 lartree): -420.70366304 lartree): -420.70364876 lartree): -420.15893222	3147.3929
3100.1541 3162.0558 Zero-point correction TS.HOCHCCH3CH2CH2OO.cy E(CCSD(T)/Aug-CC-pVTZ) (H T1 diagnostic: C E(MP2/Aug-CC-pVTZ) (H E(MP3/Aug-CC-pVTZ) (H E(PMP2/Aug-CC-pVTZ) (H E(PUHF/Aug-CC-pVTZ) (H E(UHF/Aug-CC-pVTZ) (H	3106.2284 3180.1953 (Hartree): 0.139230 cHOCHCCH3CH2CH200.Ec (Hartree): -420.82495066 lartree): -420.7493036 0.027178 rrtree): -420.73018644 lartree): -420.70966304 lartree): -420.70966304 lartree): -420.74344876 lartree): -419.1389322	3147.3929
3100.1541 3162.0558 Zero-point correction TS.HOCHCCH3CH2CH2OO.cy E(CCSD(T)/Aug-CC-pVT2) E(CCSD/Aug-CC-pVT2) (H E(MP2/Aug-CC-pVT2) (H E(MP2/Aug-CC-pVT2) (H E(PMP2/Aug-CC-pVT2) (F E(PMP2/Aug-CC-pVT2) (F E(UMF/Aug-CC-pVT2) (F E(UMF/Aug-CC-pVT2) (H E(UMF/Aug-CC-pVT2) (H E(UMF/Aug-CC-pVT2) (H	3106.2284 3180.1953 (Hartree): 0.139230 rcHOCHCCH3CH2CH200.Ec 	3147.3929
3100.1541 3162.0558 Zero-point correction TS.HOCHCCH3CH2CH2OO.cy E(CCSD/Aug-CC-pVTZ) E(CCSD/Aug-CC-pVTZ) T1 diagnostic: C E(MP2/Aug-CC-pVTZ) (Ha E(MP2/Aug-CC-pVTZ) (Ha E(PMP2/Aug-CC-pVTZ) (F E(PMP3/Aug-CC-pVTZ) (F E(PMP3/Aug-CC-pVTZ) (F E(PMP4/Aug-CC-pVTZ) (F E(UMF/Aug-CC-pVTZ) (F E(UMF/Aug-CC-pVTZ) (F E(UMF6ZX/Aug-CC-PVTZ) (F E(UMA) (F) (Aug-CC-PVTZ) (F E(UMA) (F) (Aug-CC-PVTZ) (F E(UMA) (F) (F) (F) (F) (F) (F) (F) (F) (F) (F	3106.2284 3180.1953 (Hartree): 0.139230 (rcHOCHCCH3CH2CH200.Ec (Hartree): -420.82495066 Hartree): -420.74993036 ).027178 Hartree): -420.69194733 Hartree): -420.73018644 Hartree): -420.73018644 Hartree): -420.70966304 Hartree): -420.70966304 Hartree): -419.15893222 Hartree): -419.13843132 (Hartree): -421.43069294 A	3147.3929
3100.1541 3162.0558 Zero-point correction TS.HOCHCCH3CH2CH2OO.cy E(CCSD(T)/Aug-CC-pVTZ) (t T1 diagnostic: C E(MP2/Aug-CC-pVTZ) (t E(MP3/Aug-CC-pVTZ) (t E(MP3/Aug-CC-pVTZ) (t E(PMP3/Aug-CC-pVTZ) (t E(UHF/Aug-CC-pVTZ) (t) (t) (t) (t) (t) (t) (t) (t) (t) (t	3106.2284 3180.1953 (Hartree): 0.139230 ccHOCHCCH3CH2CH200.Ec (Hartree): -420.82495066 lartree): -420.7493036 0.027178 mrtree): -420.769194733 mrtree): -420.70966304 lartree): -420.70966304 lartree): -420.74344876 lartree): -420.74344876 lartree): -419.13843132 (Hartree): -419.13843132 (Hartree): -421.43069294 (Angs):	3147.3929
3100.1541 3162.0558 Zero-point correction TS.HOCHCCH3CH2CH200.cy E(CCSD/T)/Aug-CC-PVT2) E(CCSD/Aug-CC-PVT2) (HE E(MP2/Aug-CC-PVT2) (HE E(MP2/Aug-CC-PVT2) (HE E(PMP2/Aug-CC-PVT2) (F E(PMP3/Aug-CC-PVT2) (F E(UHF/Aug-CC-PVT2) (F E(UHF)(F)(F)(F)(F)(F)(F)(F)(F)(F)(F)(F)(F)(F	3106.2284 3180.1953 (Hartree): 0.139230 rcHOCHCCH3CH2CH200.Ec (Hartree): -420.82495066 Hartree): -420.74993036 .0.227178 Hrtree): -420.69194733 Hrtree): -420.73018644 Hartree): -420.73018644 Hartree): -420.73048644 Hartree): -420.74344876 Hartree): -419.13843132 (Hartree): -419.13843132 (Hartree): -421.43069294 (Angs): -0.546190 0.623516	3147.3929
3100.1541 3162.0558 Zero-point correction TS.HOCHCCH3CH2CH2OO.cy 	3106.2284 3180.1953 (Hartree): 0.139230 rcHOCHCCH3CH2CH2DO.Ec (Hartree): -420.82495066 Hartree): -420.74993036 ).027178 hrtree): -420.73018644 Hartree): -420.73018644 Hartree): -420.73046304 Hartree): -420.74344876 Hartree): -419.15893222 hrtree): -419.15893222 hrtree): -419.13843132 (Hartree): -421.43069294 (Angs): -0.546190 0.623516 0.751999 0.364265	3147.3929
3100.1541 3162.0558 Zero-point correction TS.HOCHCCH3CH2CH2OO.cg E(CCSD(T)/Aug-CC-pVTZ) (F T1 diagnostic: C E(MP2/Aug-CC-pVTZ) (F E(MP3/Aug-CC-pVTZ) (F E(MP3/Aug-CC-pVTZ) (F E(MP4/Aug-CC-pVTZ) (F E(UHF/Aug-CC-PVTZ) (F E(UHF/Aug-CC-PVTZ) (F E(UHF/Aug-CC-PVTZ) (F E(UHF/Aug-CC-PVTZ) (F E(UHF/Aug-CC-PVTZ) (F E(UHF/Aug-CC-PVTZ) (F E(UHF/Aug-CC-PVTZ) (F C)(DH62X/Aug-CC-PVTZ) (F)(DH62X/Aug-CC-PVTZ) (F)(F)(DH62X/AUg-CC-PVTZ)	3106.2284 3180.1953 (Hartree): 0.139230 ccHOCHCCH3CH2CH200.Ec (Hartree): -420.82495066 lartree): -420.74993036 0.027178 mrtree): -420.70966304 lartree): -420.70966304 lartree): -420.70966304 lartree): -420.70966304 lartree): -420.74344876 lartree): -419.15893222 mrtree): -419.13843132 (Hartree): -419.13843132 (Hartree): -421.43069294 4 (Angs): -0.546190 0.623516 0.751999 0.364265 1.100331 0.734933	3147.3929
3100.1541 3162.0558 Zero-point correction TS.HOCHCCH3CH2CH200.cy E(CCSD)/Aug-CC-pVT2) E(CCSD/Aug-CC-pVT2) (H E(MP3/Aug-CC-pVT2) (H E(MP3/Aug-CC-pVT2) (H E(PMP3/Aug-CC-pVT2) (H E(PMP3/Aug-CC-pVT2) (H E(UHF/Aug-CC-pVT2) (H	3106.2284 3180.1953 (Hartree): 0.139230 ccHOCHCCH3CH2CH200.Ec (Hartree): -420.82495066 lartree): -420.74993036 0.027178 mrtree): -420.70966304 lartree): -420.70966304 lartree): -420.70966304 lartree): -420.70966304 lartree): -420.74344876 lartree): -419.15893222 mrtree): -419.13843132 (Hartree): -419.13843132 (Hartree): -421.43069294 4 (Angs): -0.546190 0.623516 0.751999 0.364265 1.100331 0.734933	3147.3929
3100.1541 3162.0558 Zero-point correction TS.HOCHCCH3CH2CH2OO.cg E(CCSD(T)/Aug-CC-pVTZ) (F T1 diagnostic: C E(MP2/Aug-CC-pVTZ) (F E(MP3/Aug-CC-pVTZ) (F E(MP3/Aug-CC-pVTZ) (F E(MP4/Aug-CC-pVTZ) (F E(UHF/Aug-CC-PVTZ) (F E(UHF/Aug-CC-PVTZ) (F E(UHF/Aug-CC-PVTZ) (F E(UHF/Aug-CC-PVTZ) (F E(UHF/Aug-CC-PVTZ) (F E(UHF/Aug-CC-PVTZ) (F E(UHF/Aug-CC-PVTZ) (F C)(DH62X/Aug-CC-PVTZ) (F)(DH62X/Aug-CC-PVTZ) (F)(F)(DH62X/AUg-CC-PVTZ)	3106.2284 3180.1953 (Hartree): 0.139230 ccHOCHCCH3CH2CH200.Ec (Hartree): -420.82495066 lartree): -420.74993036 0.027178 mrtree): -420.70966304 lartree): -420.70966304 lartree): -420.70966304 lartree): -420.70966304 lartree): -420.74344876 lartree): -419.15893222 mrtree): -419.13843132 (Hartree): -419.13843132 (Hartree): -421.43069294 4 (Angs): -0.546190 0.623516 0.751999 0.364265 1.100331 0.734933	3147.3929
3100.1541 3162.0558 Zero-point correction TS.HOCHCCH3CH2CH200.cy E(CCSD)/Aug-CC-pVT2) E(CCSD/Aug-CC-pVT2) (He E(MP2/Aug-CC-pVT2) (He E(MP2/Aug-CC-pVT2) (He E(MP3/Aug-CC-pVT2) (He E(MP4/Aug-CC-pVT2) (F E(PMP3/Aug-CC-pVT2) (F E(UHF/Aug-CC-pVT2) (F E(UHF/Aug-CC-pVT2) (E E(UHF/Aug-CC-pVT2) (E E(UHF/Aug-CC-pVT2) (E E(UHF/Aug-CC-pVT2) (E Cartesian coordinates C 0.897061 C 0.499806 C -0.899828 C -1.862983	3106.2284 3180.1953 (Hartree): 0.139230 rcHOCHCCH3CH2CH2DO.Ec (Hartree): -420.82495066 Hartree): -420.74993036 ).027178 hrtree): -420.73018644 Hartree): -420.73018644 Hartree): -420.73018644 Hartree): -420.74344876 Hartree): -420.74344876 Hartree): -419.13843132 (Hartree): -421.43069294 (Angs): -0.546190 0.623516 0.751999 0.364265 1.100331 0.734933 0.349260 -0.214481 -1.029261 -0.103469	3147.3929
3100.1541 3162.0558 Zero-point correction TS.HOCHCCH3CH2CH200.cy 	3106.2284 3180.1953 (Hartree): 0.139230 ccHOCHCCH3CH2CH2DO.Ec (Hartree): -420.82495066 lartree): -420.7493036 0.027178 mrtree): -420.70966304 lartree): -420.70966304 lartree): -420.70966304 lartree): -420.70966304 lartree): -420.70966304 lartree): -420.70966304 lartree): -420.70966304 lartree): -420.7344876 lartree): -419.13843132 (Hartree): -419.13843132 (Hartree): -419.13843132 (Hartree): -419.13843132 (Angs): -0.546190 0.623516 0.751999 0.364265 1.100331 0.734933 0.349260 -0.214481 -1.029261 -0.103469 -1.295814 -0.660220	3147.3929
3100.1541 3162.0558 Zero-point correction TS.HOCHCCH3CH2CH2OO.cg E(CCSD(T)/Aug-CC-pVTZ) (H T1 diagnostic: C E(MP2/Aug-CC-pVTZ) (H E(MP3/Aug-CC-pVTZ) (H E(MP3/Aug-CC-pVTZ) (H E(MP3/Aug-CC-pVTZ) (H E(UHF/Aug-CC-PVTZ) (H E(	3106.2284 3180.1953 (Hartree): 0.139230 rcHOCHCCH3CH2CH200.Ec (Hartree): -420.82495066 lartree): -420.74993036 .0.27178 hrtree): -420.73018644 lartree): -420.73018644 lartree): -420.7304844 lartree): -420.74344876 lartree): -419.13843132 (Hartree): -419.13843132 (Hartree): -419.13843132 (Hartree): -419.13843132 (Hartree): -419.13843132 (Hartree): -419.13843132 (Iartree): -419.13843132 (Iartree): -419.13843132 (Iartree): -419.13843132 (Iartree): -0.546190 0.623516 0.751999 0.364265 1.100331 0.734933 0.349260 -0.214481 -1.029261 -0.103469 -1.295814 -0.660220 -1.066021 0.210856	3147.3929
3100.1541 3162.0558 Zero-point correction TS.H0CHCCH3CH2CH200.cy E(CCSD)/Aug-CC-pVT2) E(CCSD)/Aug-CC-pVT2) E(CCSD)/Aug-CC-pVT2) (He E(MP2/Aug-CC-pVT2) (He E(MP2/Aug-CC-pVT2) (He E(PMP2/Aug-CC-pVT2) (Fe E(UHF/Aug-CC-pVT2) (Fe E(UH	3106.2284 3180.1953 (Hartree): 0.139230 rcHOCHCCH3CH2CH200.Ec 	3147.3929
3100.1541 3162.0558 Zero-point correction TS.HOCHCCH3CH2CH2OO.cg E(CCSD(T)/Aug-CC-pVTZ) (H T1 diagnostic: C E(MP2/Aug-CC-pVTZ) (H E(MP3/Aug-CC-pVTZ) (H E(MP3/Aug-CC-pVTZ) (H E(MP4/Aug-CC-PVTZ) (H E(UHF/Aug-CC-PVTZ) (H	3106.2284 3180.1953 (Hartree): 0.139230 ccHOCHCCH3CH2CH2DO.Ec (Hartree): -420.82495066 lartree): -420.74993036 0.027178 mrtree): -420.70966304 lartree): -420.70966304 lartree): -420.70966304 lartree): -420.70966304 lartree): -420.70966304 lartree): -420.70966304 lartree): -420.73046644 lartree): -420.73046644 lartree): -420.73046644 lartree): -419.15893222 mrtree): -419.13843132 (Hartree): -419.13843132 (Hartree): -419.13843132 (Hartree): -419.13843132 (Angs): -0.546190 0.623516 0.751999 0.364265 1.100331 0.734933 0.349260 -0.214481 -1.029261 -0.103469 -1.295814 -0.660220 -1.066021 0.210856 -1.110783 1.437486 1.567402 -0.659583	3147.3929
3100.1541 3162.0558 Zero-point correction TS.HOCHCCH3CH2CH200.cy E(CCSD/T)/Aug-CC-pVT2) E(CCSD/Aug-CC-pVT2) (He E(MP3/Aug-CC-pVT2) (He E(MP3/Aug-CC-pVT2) (He E(MP3/Aug-CC-pVT2) (He E(MP3/Aug-CC-pVT2) (F E(DUFF/Aug-CC-PVT2) (E E(UHF/Aug-CC-PVT2) (He E(UH62X/Aug-CC-PVT2) (E E(UH62X/Aug-CC-PVT2) (E E(UH62X/Aug-CC-PVT2) (He E(UH62X/Aug-CC-PVT2) (He E(UH62X/Aug-CC-PVT2	3106.2284 3180.1953 (Hartree): 0.139230 rcHOCHCCH3CH2CH200.Ec (Hartree): -420.82495066 lartree): -420.74993036 .027178 Irtree): -420.73018644 lartree): -420.73018644 lartree): -420.73018644 lartree): -420.73048476 lartree): -420.74344876 lartree): -419.13843132 (Hartree): -419.13843132 (Hartree): -419.13843132 (Hartree): -421.43069294 (Angs): -0.546190 0.623516 0.751999 0.623516 0.751999 0.6248645 1.100331 0.734933 0.349260 -0.214481 -1.029261 -0.103469 -1.295814 -0.660220 -1.066021 0.210856 -1.110783 1.437486 1.567402 -0.6595833 0.784748 1.752116	3147.3929
3100.1541 3162.0558 Zero-point correction TS.HOCHCCH3CH2CH200.cy E(CCSD(T)/Aug-CC-pVT2) E(CCSD/Aug-CC-pVT2) (H E(MP2/Aug-CC-pVT2) (H E(MP2/Aug-CC-pVT2) (H E(PMP2/Aug-CC-PVT2) (H E(PMP2/Aug-CC-PVT2) (H E(UHF/Aug-CC-PVT2) (H E(UHF/Aug-CC-PVT2) (H E(UHF/Aug-CC-PVT2) (H E(UHF/Aug-CC-PVT2) (H E(UHF/Aug-CC-PVT2) (H E(UHF/Aug-CC-PVT2) (H E(UHF/Aug-CC-PVT2) (H C) (Aug-CC-PVT2) (H C) (Aug-CC-PVT2	3106.2284 3180.1953 (Hartree): 0.139230 rcHOCHCCH3CH2CH200.Ec 	3147.3929
3100.1541 3162.0558 Zero-point correction TS.HOCHCCH3CH2CH2OO.cg E(CCSD(T)/Aug-CC-pVTZ) (H T1 diagnostic: C E(MP2/Aug-CC-pVTZ) (H E(MP3/Aug-CC-pVTZ) (H E(MP3/Aug-CC-pVTZ) (H E(MP3/Aug-CC-pVTZ) (H E(UHF/Aug-CC-PVTZ) (H E(UHF/AUG-C) (H	3106.2284 3180.1953 (Hartree): 0.139230 cHOCHCCH3CH2CH2DO.Ec (Hartree): -420.82495066 lartree): -420.7493036 0.027178 mrtree): -420.70966304 lartree): -419.15893222 artree): -419.13843132 (Hartree): -419.13843132 (Hartree): -419.13843132 (Hartree): -0.546190 0.623516 0.751999 0.364265 1.100331 0.734933 0.349260 -0.214481 -1.029261 -0.103469 -1.295814 -0.660220 -1.066021 0.210856 -1.110783 1.437486 1.567402 -0.6595833 0.784748 1.752116 2.173656 0.656888 0.490788 0.082090	3147.3929
3100.1541 3162.0558 Zero-point correction TS.HOCHCCH3CH2CH200.cy E(CCSD/1)/Aug-CC-pVT2) E(CCSD/Aug-CC-pVT2) (He E(MP2/Aug-CC-PVT2) (He E(MP3/Aug-CC-PVT2) (He E(MP3/Aug-CC-PVT2) (He E(MP4/Aug-CC-PVT2) (He E(UHF/Aug-CC-PVT2) (He E(UHF/Aug-CC-PVT2) (He E(UM62X/Aug-CC-PVT2) (E E(UM62X/Aug-CC-PVT2) (E E(UM62X/Aug-CC-PVT2) (He E(UM62X/Aug-CC-PVT2) (He E(UM62X/Aug-CC-PVT	3106.2284 3180.1953 (Hartree): 0.139230 rcHOCHCCH3CH2CH200.Ec (Hartree): -420.82495066 lartree): -420.74993036 .027178 Irtree): -420.73018644 lartree): -420.73018644 lartree): -420.73018644 lartree): -420.73048476 lartree): -420.74344876 lartree): -420.74344876 lartree): -419.13843132 (Hartree): -419.13843132 (Hartree): -419.13843132 (Hartree): -421.43069294 (Angs): -0.546190 0.623516 0.751999 0.623516 0.751999 0.624265 1.100331 0.734933 0.349260 -0.214481 -1.029261 -0.103469 -1.295814 -0.660220 -1.066021 0.210856 -1.110783 1.437486 1.567402 -0.659853 0.784748 1.752116 2.173656 0.656888 0.490788 0.082090 0.671026 -1.248151	3147.3929
3100.1541 3162.0558 Zero-point correction TS.HOCHCCH3CH2CH200.cy E(CCSD)(T)/Aug-CC-pVT2) E(CCSD)/Aug-CC-pVT2) (He E(MP2/Aug-CC-pVT2) (He E(MP3/Aug-CC-PVT2) (He E(MP3/Aug-CC-PVT2) (He E(MP3/Aug-CC-PVT2) (He E(UMF/Aug-CC-PVT2) (He E(UMF/Aug-CC-PVT2) (He E(UMF/Aug-CC-PVT2) (He E(UMF/Aug-CC-PVT2) (He E(UMF/Aug-CC-PVT2) (He E(UM62X/Aug-CC-PVT2) (He)	3106.2284 3180.1953 (Hartree): 0.139230 rcHOCHCCH3CH2CH200.Ec 	3147.3929
3100.1541 3162.0558 Zero-point correction TS.HOCHCCH3CH2CU200.cg E(CCSD(T)/Aug-CC-PVTZ) (H T1 diagnostic: C E(MP2/Aug-CC-PVTZ) (H E(MP3/Aug-CC-PVTZ) (H E(MP3/Aug-CC-PVTZ) (H E(MP3/Aug-CC-PVTZ) (H E(UHF/Aug-CC-PVTZ) (H E(UHF/Aug-CC-PVTZ) (H E(UHF/Aug-CC-PVTZ) (H E(UHF/Aug-CC-PVTZ) (H E(UHF/Aug-CC-PVTZ) (H E(UHF/Aug-CC-PVTZ) (H E(UHF/Aug-CC-PVTZ) (H C) (Aug-CC-PVTZ) (H	3106.2284 3180.1953 (Hartree): 0.139230 cHOCHCCH3CH2CH2DO.Ec (Hartree): -420.82495066 lartree): -420.7493036 0.027178 mrtree): -420.70966304 lartree): -419.15893222 artree): -419.13843132 (Hartree): -419.13843132 (Hartree): -419.13843132 (Hartree): -0.546190 0.623516 0.751999 0.364265 1.100331 0.734933 0.349260 -0.214481 -1.029261 -0.103469 -1.295814 -0.660220 -1.066021 0.210856 -1.110783 1.437486 1.567402 -0.6595833 0.784748 1.752116 2.173656 0.6566888 0.490788 0.082090 0.671026 -1.248151 -0.574510 -0.546055 2.199817 -1.672535	3147.3929
3100.1541 3162.0558 Zero-point correction TS.HOCHCCH3CH2CH200.cy E(CCSD/T)/Aug-CC-PVT2) E(CCSD/Aug-CC-PVT2) (H E(MP3/Aug-CC-PVT2) (H E(MP3/Aug-CC-PVT2) (H E(MP3/Aug-CC-PVT2) (H E(MP4/Aug-CC-PVT2) (H E(UHF/Aug-CC-PVT2) (H E(UHF/Aug-CC-PVT2) (H E(UH62X/Aug-CC-PVT2) (H E(UH62X/Aug-CC-PVT2) (H E(UH62X/Aug-CC-PVT2) (H C) (H E(UH62X/Aug-CC-PVT2) (H E(UH62X/Aug-CC-PVT2) (H C) (H	3106.2284 3180.1953 (Hartree): 0.139230 rcHOCHCCH3CH2CH200.Ec 	3147.3929
3100.1541 3162.0558 Zero-point correction TS.HDCHCCH3CH2CH200.cy E(CCSD)/Aug-CC-pVT2) E(CCSD)/Aug-CC-pVT2) (He E(MP2/Aug-CC-pVT2) (He E(MP3/Aug-CC-PVT2) (He E(MP3/Aug-CC-PVT2) (He E(MP3/Aug-CC-PVT2) (He E(UMF/Aug-CC-PVT2) (E E(UMF/Aug-CC-PVT2) (E E(UMF/AUg-CC-PVT	3106.2284 3180.1953 (Hartree): 0.139230 rcHOCHCCH3CH2CH200.Ec 	3147.3929 3919.4495
3100.1541 3162.0558 Zero-point correction TS.HOCHCCH3CH2CH2OO.cg E(CCSD(T)/Aug-CC-PVTZ) (F T1 diagnostic: C E(MP2/Aug-CC-PVTZ) (F E(MP3/Aug-CC-PVTZ) (F E(MP3/Aug-CC-PVTZ) (F E(MP3/Aug-CC-PVTZ) (F E(UHF/Aug-CC-PVTZ) (F	3106.2284 3180.1953 (Hartree): 0.139230 /cHOCHCCH3CH2CH2DO.Ec 	3147.3929 3919.4495
3100.1541 3162.0558 Zero-point correction TS.HOCHCCH3CH2CH200.cy E(CCSD/1)/Aug-CC-PVT2) E(CCSD/C)/Aug-CC-PVT2) E(CCSD/Aug-CC-PVT2) (H E(MP3/Aug-CC-PVT2) (H E(MP3/Aug-CC-PVT2) (H E(MP4)/Aug-CC-PVT2) (H E(UMF/Aug-CC-PVT2) (H E(UMF/Aug-CC-PVT2) (H E(UMF/Aug-CC-PVT2) (H E(UMF/Aug-CC-PVT2) (H E(UMF/Aug-CC-PVT2) (H E(UMF/Aug-CC-PVT2) (H C)/Aug-CC-PVT2) (	3106.2284 3180.1953 (Hartree): 0.139230 /cHOCHCCH3CH2CH2DO.Ec 	3147.3929 3919.4495
3100.1541 3162.0558 Zero-point correction TS.HOCHCCH3CH2CH2OO.cg E(CCSD(T)/Aug-CC-PVTZ) (F T1 diagnostic: C E(MP2/Aug-CC-PVTZ) (F E(MP3/Aug-CC-PVTZ) (F E(MP3/Aug-CC-PVTZ) (F E(MP3/Aug-CC-PVTZ) (F E(UHF/Aug-CC-PVTZ) (F	3106.2284 3180.1953 (Hartree): 0.139230 /cHOCHCCH3CH2CH2DO.Ec 	3147.3929 3919.4495
3100.1541 3162.0558 Zero-point correction TS.HOCHCCH3CH2CH200.cy E(CCSD/1)/Aug-CC-PVT2) E(CCSD/C)/Aug-CC-PVT2) E(CCSD/Aug-CC-PVT2) (H E(MP3/Aug-CC-PVT2) (H E(MP3/Aug-CC-PVT2) (H E(MP4)/Aug-CC-PVT2) (H E(UMF/Aug-CC-PVT2) (H E(UMF/Aug-CC-PVT2) (H E(UMF/Aug-CC-PVT2) (H E(UMF/Aug-CC-PVT2) (H E(UMF/Aug-CC-PVT2) (H E(UMF/Aug-CC-PVT2) (H C)/Aug-CC-PVT2) (	3106.2284 3180.1953 (Hartree): 0.139230 /cHOCHCCH3CH2CH200.Ec 	3147.3929 3919.4495 0 1.4160100
3100.1541 3162.0558 Zero-point correction TS.HOCHCCH3CH2CH200.cy E(CCSD/Aug-CC-PVTZ) E(CCSD/Aug-CC-PVTZ) (H E(MP3/Aug-CC-PVTZ) (H E(MP3/Aug-CC-PVTZ) (H E(MP3/Aug-CC-PVTZ) (H E(MP4/Aug-CC-PVTZ) (H E(MP4/Aug-CC-PVTZ) (H E(UMF/Aug-CC-PVTZ) (H E(UM62X/Aug-CC-PVTZ) (H E(UM62X/Aug-CC-PVTZ) (H E(UM62X/Aug-CC-PVTZ) (H E(UM62X/Aug-CC-PVTZ) (H E(UM62X/Aug-CC-PVTZ) (H C 0.499806 C 0.397646 C 0.399628 C -1.862983 0 -1.608941 0 -0.379546 0 2.063821 H 0.465226 C 1.22207 H -1.133763 H -1.076472 H -2.901957 H -1.719342 H 2.398259 H 1.015811 H 2.304179 H 0.907815 Rotational constants (V Vibrational harmonic f 1584.5270	3106.2284 3180.1953 (Hartree): 0.139230 rcHOCHCCH3CH2CH200.Ec 	3147.3929 3919.4495 0 1.4160100 131.1446
3100.1541 3162.0558 Zero-point correction TS.HOCHCCH3CH2CH2OO.cy E(CCSD(T)/Aug-CC-PVT2)(E T1 diagnostic: C E(MP2/Aug-CC-PVT2)(E E(MP2/Aug-CC-PVT2)(E E(MP3/Aug-CC-PVT2)(E E(MP3/Aug-CC-PVT2)(E E(MP4/Aug-CC-PVT2)(E E(MP4/Aug-CC-PVT2)(E E(UHF/Aug-CC-PVT2)(E E(UHF/Aug-CC-PVT2)(E E(UHF/Aug-CC-PVT2)(E E(UHF/Aug-CC-PVT2)(E E(UHF/Aug-CC-PVT2)(E E(UHF/Aug-CC-PVT2)(E E(UHF/Aug-CC-PVT2)(E E(UHF/Aug-CC-PVT2)(E E(UHF/Aug-CC-PVT2)(E E(UHF/Aug-CC-PVT2)(E E(UHF/Aug-CC-PVT2)(E E(UHF/Aug-CC-PVT2)(E E(UHF/Aug-CC-PVT2)(E E(UHF/Aug-CC-PVT2)(E E(UHF/Aug-CC-PVT2)(E E(UHF/Aug-CC-PVT2)(E E(UHF/Aug-CC-PVT2)(E E(UHF/Aug-CC-PVT2)(E E(UHF/Aug-CC-PVT2)(E E(UHF/Aug-CC-PVT2)(E E(UHF/Aug-CC-PVT2)(E E(UHF/Aug-CC-PVT2)(E E(UHF/Aug-CC-PVT2)(E E(UHF/Aug-CC-PVT2)(E E(UHF/Aug-CC-PVT2)(E E(UHF/Aug-CC-PVT2)(E E(UHF/Aug-CC-PVT2)(E E(UHF/Aug-CC-PVT2)(E E(UHF/Aug-CC-PVT2)(E E(UHF/Aug-CC-PVT2)(E E(UHF/Aug-CC-PVT2)(E E(UHF/Aug-CC-PVT2)(E E(UHF/Aug-CC-PVT2)(E E(UHF/Aug-CC-PVT2)(E E(UHF/Aug-CC-PVT2)(E E(UHF/Aug-CC-PVT2)(E E(UHF/Aug-CC-PVT2)(E E(UHF/Aug-CC-PVT2)(E E(UHF/Aug-CC-PVT2)(E E(UHF/Aug-CC-PVT2)(E E(UHF/Aug-CC-PVT2)(E E(UHF/Aug-CC-PVT2)(E E(UHF/Aug-CC-PVT2)(E E(UHF/Aug-CC-PVT2)(E E(UHF/Aug-CC-PVT2)(E E(UHF/Aug-CC-PVT2)(E E(UHF/Aug-CC-PVT2)(E E(UHF/Aug-CC-PVT2)(E E(UHF/Aug-CC-PVT2)(E E(UHF/Aug-CC-PVT2)(E E(UHF/Aug-CC-PVT2)(E E(UHF/Aug-CC-PVT2)(E E(UHF/Aug-CC-PVT2)(E E(UHF/Aug-CC-PVT2)(E E(UHF/Aug-CC-PVT2)(E E(UHF/Aug-CC-PVT2)(E E(UHF/Aug-CC-PVT2)(E E(UHF/Aug-CC-PVT2)(E E(UHF/Aug-CC-PVT2)(E E(UHF/Aug-CC-PVT2)(E E(UHF/Aug-CC-PVT2)(E E(UHF/Aug-CC-PVT2)(E E(UHF/Aug-CC-PVT2)(E E(UHF/Aug-CC-PVT2)(E E(UHF/Aug-CC-PVT2)(E E(UHF/Aug-CC-PVT2)(E E(UHF/Aug-CC-PVT2)(E E(UHF/Aug-CC-PVT2)(E E(UHF/Aug-CC-PVT2)(E E(UHF/Aug-CC-PVT2)(E E(UHF/Aug-CC-PVT2)(E E(UHF/Aug-CC-PVT2)(E E(UHF/Aug-CC-PVT2)(E E(UHF/Aug-CC-PVT2)(E E(UHF/Aug-CC-PVT2)(E E(UHF/Aug-CC-PVT2)(E E(UHF/Aug-CC-PVT2)(E E(UHF/Aug-CC-PVT2)(E E(UHF/Aug-CC-PVT2)(E E(UHF/AUg-CC-PVT2)(E E(UHF/AUg-CC-PVT2)(E E(UHF/AUg-CC-PVT2)(	3106.2284 3180.1953 (Hartree): 0.139230 /cHOCHCCH3CH2CH200.Ec 	3147.3929 3919.4495 0 1.4160100 131.1446 301.1201 405.1223
3100.1541 3162.0558 Zero-point correction TS.HDCHCCH3CH2CH200.cy E(CCSD/Aug-CC-pVT2) E(CCSD/Aug-CC-pVT2) (He E(MP2/Aug-CC-pVT2) (He E(MP3/Aug-CC-pVT2) (He E(MP3/Aug-CC-pVT2) (He E(MP4/Aug-CC-pVT2) (He E(MP4/Aug-CC-pVT2) (He E(UMF/Aug-CC-pVT2) (He E(UM62X/Aug-CC-pVT2) (E E(UM62X/Aug-CC-pVT2) (E E(UM62X/Aug-CC-pVT2) (He E(UM62X/Aug-CC-PVT2)	3106.2284 3180.1953 (Hartree): 0.139230 rcHOCHCCH3CH2CH200.Ec 	0 1.4160100 131.1446 301.1201 405.1223 585.3565
3100.1541 3162.0558 Zero-point correction TS.HOCHCCH3CH2CH2OO.cg E(CCSD(T)/Aug-CC-pVTZ) (F E(CCSD/Aug-CC-PVTZ) (F E(MP3/Aug-CC-PVTZ) (F E(MP3/Aug-CC-PVTZ) (F E(MP3/Aug-CC-PVTZ) (F E(MP3/Aug-CC-PVTZ) (F E(UHF/Aug-CC-PVTZ) (F E(UHF/AUg-CC-PVTZ	3106.2284 3180.1953 (Hartree): 0.139230 cHOCHCCH3CH2CH2DO.Ec 	0 1.4160100 131.1446 301 1201 405.1223 585.3565 876.8799
3100.1541 3162.0558 Zero-point correction TS.HOCHCCH3CH2CH2OO.cy E(CCSD(T)/Aug-CC-PVT2)( T1 diagnostic: C E(MP2/Aug-CC-PVT2)(E E(MP3/Aug-CC-PVT2)(E E(MP3/Aug-CC-PVT2)(E E(MP3/Aug-CC-PVT2)(E E(MP4/Aug-CC-PVT2)(E E(MP4/Aug-CC-PVT2)(E E(UHF/Aug-CC-PVT2)(E E(UHF/Aug-CC-PVT2)(E E(UHF/Aug-CC-PVT2)(E E(UHF/Aug-CC-PVT2)(E E(UHF/Aug-CC-PVT2)(E E(UHF/Aug-CC-PVT2)(E E(UHF/Aug-CC-PVT2)(E E(UHF/Aug-CC-PVT2)(E E(UHF/Aug-CC-PVT2)(E E(UHF/Aug-CC-PVT2)(E E(UHF/Aug-CC-PVT2)(E E(UHF/Aug-CC-PVT2)(E E(UHF/Aug-CC-PVT2)(E E(UHF/Aug-CC-PVT2)(E E(UHF/Aug-CC-PVT2)(E E(UHF/Aug-CC-PVT2)(E E(UHF/Aug-CC-PVT2)(E E(UHF/Aug-CC-PVT2)(E E(UHF/Aug-CC-PVT2)(E E(UHF/Aug-CC-PVT2)(E E(UHF/Aug-CC-PVT2)(E E(UHF/Aug-CC-PVT2)(E E(UHF/Aug-CC-PVT2)(E E(UHF/Aug-CC-PVT2)(E E(UHF/Aug-CC-PVT2)(E E(UHF/Aug-CC-PVT2)(E E(UHF/Aug-CC-PVT2)(E E(UHF/Aug-CC-PVT2)(E E(UHF/Aug-CC-PVT2)(E E(UHF/Aug-CC-PVT2)(E E(UHF/Aug-CC-PVT2)(E E(UHF/Aug-CC-PVT2)(E E(UHF/Aug-CC-PVT2)(E E(UHF/Aug-CC-PVT2)(E E(UHF/Aug-CC-PVT2)(E E(UHF/Aug-CC-PVT2)(E E(UHF/Aug-CC-PVT2)(E E(UHF/Aug-CC-PVT2)(E E(UHF/Aug-CC-PVT2)(E E(UHF/Aug-CC-PVT2)(E E(UHF/Aug-CC-PVT2)(E E(UHF/Aug-CC-PVT2)(E E(UHF/Aug-CC-PVT2)(E E(UHF/Aug-CC-PVT2)(E E(UHF/Aug-CC-PVT2)(E E(UHF/Aug-CC-PVT2)(E E(UHF/Aug-CC-PVT2)(E E(UHF/Aug-CC-PVT2)(E E(UHF/Aug-CC-PVT2)(E E(UHF/Aug-CC-PVT2)(E E(UHF/Aug-CC-PVT2)(E E(UHF/Aug-CC-PVT2)(E E(UHF/Aug-CC-PVT2)(E E(UHF/Aug-CC-PVT2)(E E(UHF/Aug-CC-PVT2)(E E(UHF/Aug-CC-PVT2)(E E(UHF/Aug-CC-PVT2)(E E(UHF/Aug-CC-PVT2)(E E(UHF/Aug-CC-PVT2)(E E(UHF/Aug-CC-PVT2)(E E(UHF/Aug-CC-PVT2)(E E(UHF/Aug-CC-PVT2)(E E(UHF/Aug-CC-PVT2)(E E(UHF/Aug-CC-PVT2)(E E(UHF/Aug-CC-PVT2)(E E(UHF/Aug-CC-PVT2)(E E(UHF/Aug-CC-PVT2)(E E(UHF/Aug-CC-PVT2)(E E(UHF/Aug-CC-PVT2)(E E(UHF/Aug-CC-PVT2)(E E(UHF/Aug-CC-PVT2)(E E(UHF/Aug-CC-PVT2)(E E(UHF/Aug-CC-PVT2)(E E(UHF/Aug-CC-PVT2)(E E(UHF/Aug-CC-PVT2)(E E(UHF/Aug-CC-PVT2)(E E(UHF/Aug-CC-PVT2)(E E(UHF/Aug-CC-PVT2)(E E(UHF/Aug-CC-PVT2)(E E(UHF/Aug-CC-PVT2)(E E(UHF/Aug-CC-PVT2)(E E(UHF/AUg-CC-PVT2)(E	3106.2284 3180.1953 (Hartree): 0.139230 /cHOCHCCH3CH2CH2DO.Ec 	0 1.4160100 1.14160100 1.11.1446 301.1201 405.1223 585.3565 876.8799 987.6522
3100.1541 3162.0558 Zero-point correction TS.HDCHCCH3CH2CH200.cy E(CCSD/Aug-CC-pVT2) E(CCSD/Aug-CC-pVT2) (He E(MP2/Aug-CC-PVT2) (He E(MP3/Aug-CC-PVT2) (He E(MP3/Aug-CC-PVT2) (He E(MP3/Aug-CC-PVT2) (He E(MP3/Aug-CC-PVT2) (E E(UHF/Aug-CC-PVT2) (He E(UM062X/Aug-CC-PVT2) (E E(UM062X/Aug-CC-PVT2) (E E(UM062X/Aug-CC-PVT2) (E E(UM062X/Aug-CC-PVT2) (He E(UM062X/Aug-CC-PVT2) (He E(UM062X/	3106.2284 3180.1953 (Hartree): 0.139230 rcHOCHCCH3CH2CH200.Ec 	0 1.4160100 131.1446 301.1201 405.1223 585.3565 876.8799 987.6532 1074.4238
3100.1541 3162.0558 Zero-point correction TS.HOCHCCH3CH2CH2OO.cy E(CCSD(T)/Aug-CC-PVT2)( T1 diagnostic: C E(MP2/Aug-CC-PVT2)(E E(MP3/Aug-CC-PVT2)(E E(MP3/Aug-CC-PVT2)(E E(MP3/Aug-CC-PVT2)(E E(MP4/Aug-CC-PVT2)(E E(MP4/Aug-CC-PVT2)(E E(UHF/Aug-CC-PVT2)(E E(UHF/Aug-CC-PVT2)(E E(UHF/Aug-CC-PVT2)(E E(UHF/Aug-CC-PVT2)(E E(UHF/Aug-CC-PVT2)(E E(UHF/Aug-CC-PVT2)(E E(UHF/Aug-CC-PVT2)(E E(UHF/Aug-CC-PVT2)(E E(UHF/Aug-CC-PVT2)(E E(UHF/Aug-CC-PVT2)(E E(UHF/Aug-CC-PVT2)(E E(UHF/Aug-CC-PVT2)(E E(UHF/Aug-CC-PVT2)(E E(UHF/Aug-CC-PVT2)(E E(UHF/Aug-CC-PVT2)(E E(UHF/Aug-CC-PVT2)(E E(UHF/Aug-CC-PVT2)(E E(UHF/Aug-CC-PVT2)(E E(UHF/Aug-CC-PVT2)(E E(UHF/Aug-CC-PVT2)(E E(UHF/Aug-CC-PVT2)(E E(UHF/Aug-CC-PVT2)(E E(UHF/Aug-CC-PVT2)(E E(UHF/Aug-CC-PVT2)(E E(UHF/Aug-CC-PVT2)(E E(UHF/Aug-CC-PVT2)(E E(UHF/Aug-CC-PVT2)(E E(UHF/Aug-CC-PVT2)(E E(UHF/Aug-CC-PVT2)(E E(UHF/Aug-CC-PVT2)(E E(UHF/Aug-CC-PVT2)(E E(UHF/Aug-CC-PVT2)(E E(UHF/Aug-CC-PVT2)(E E(UHF/Aug-CC-PVT2)(E E(UHF/Aug-CC-PVT2)(E E(UHF/Aug-CC-PVT2)(E E(UHF/Aug-CC-PVT2)(E E(UHF/Aug-CC-PVT2)(E E(UHF/Aug-CC-PVT2)(E E(UHF/Aug-CC-PVT2)(E E(UHF/Aug-CC-PVT2)(E E(UHF/Aug-CC-PVT2)(E E(UHF/Aug-CC-PVT2)(E E(UHF/Aug-CC-PVT2)(E E(UHF/Aug-CC-PVT2)(E E(UHF/Aug-CC-PVT2)(E E(UHF/Aug-CC-PVT2)(E E(UHF/Aug-CC-PVT2)(E E(UHF/Aug-CC-PVT2)(E E(UHF/Aug-CC-PVT2)(E E(UHF/Aug-CC-PVT2)(E E(UHF/Aug-CC-PVT2)(E E(UHF/Aug-CC-PVT2)(E E(UHF/Aug-CC-PVT2)(E E(UHF/Aug-CC-PVT2)(E E(UHF/Aug-CC-PVT2)(E E(UHF/Aug-CC-PVT2)(E E(UHF/Aug-CC-PVT2)(E E(UHF/Aug-CC-PVT2)(E E(UHF/Aug-CC-PVT2)(E E(UHF/Aug-CC-PVT2)(E E(UHF/Aug-CC-PVT2)(E E(UHF/Aug-CC-PVT2)(E E(UHF/Aug-CC-PVT2)(E E(UHF/Aug-CC-PVT2)(E E(UHF/Aug-CC-PVT2)(E E(UHF/Aug-CC-PVT2)(E E(UHF/Aug-CC-PVT2)(E E(UHF/Aug-CC-PVT2)(E E(UHF/Aug-CC-PVT2)(E E(UHF/Aug-CC-PVT2)(E E(UHF/Aug-CC-PVT2)(E E(UHF/Aug-CC-PVT2)(E E(UHF/Aug-CC-PVT2)(E E(UHF/Aug-CC-PVT2)(E E(UHF/Aug-CC-PVT2)(E E(UHF/Aug-CC-PVT2)(E E(UHF/Aug-CC-PVT2)(E E(UHF/Aug-CC-PVT2)(E E(UHF/Aug-CC-PVT2)(E E(UHF/Aug-CC-PVT2)(E E(UHF/AUg-CC-PVT2)(E	3106.2284 3180.1953 (Hartree): 0.139230 /cHOCHCCH3CH2CH2DO.Ec 	0 1.4160100 131.1446 301.1201 405.1223 585.3565 876.8799 987.6522

1246.1206	1264.0096	1324.3687
1343.1694	1375.3321	1386.2243
1413.1340	1480.3285	1482.9774
1490.9019	1502.0566	1565.9389
3013.5153	3063.7344	3073.1651
3083.0540	3122.8568	3133.5583
3139.1511	3225.4811	3857.2312
Zero-point correction	(Hartree): 0.138990	

TS.HOCHCCH3CH2CH2OO.cycHOCHCCH3CH2CH2OO.Et

```
TS.HOCHCCH3CH2CH2OD.cycHOCHCCH3CH2CH2OD.Et

E(CCSD(T)/Aug-CC-pVTZ) (Hartree): -420.82644110

E(CCSD/Aug-CC-pVTZ) (Hartree): -420.75168260

T1 diagnostic: 0.027377

E(MP2/Aug-CC-pVTZ) (Hartree): -420.73169845

E(MP3/Aug-CC-pVTZ) (Hartree): -420.73169845

E(PMP3/Aug-CC-pVTZ) (Hartree): -420.71075959

E(UMF2/Aug-CC-pVTZ) (Hartree): -419.16124987

E(UHF/Aug-CC-pVTZ) (Hartree): -419.16124987

E(UM62X/Aug-CC-pVTZ) (Hartree): -421.43224778

Electronic state : 2-A

Cartesian coordinates (Angs):

C 0.901440 -0.521479 0.58684

C 0.502829 0.769096 0.33307
                                                                                                                                                                                                                                                                                                                                                                                                                                                                                                                                     0.586849
```

U	0.901440	=0.521479	0.566649	
С	0.502829	0.769096	0.333071	
С	-0.894366	1.109763	0.725147	
С	-1.864531	0.326386	-0.190794	
0	-1.591884	-1.049777	-0.073455	
0	-0.384427	-1.307941	-0.683039	
0	2.095071	-0.960328	0.136906	
н	0.439773	-1.087856	1.386068	
С	1.212414	1.628625	-0.655606	
Н	-1.109120	0.822969	1.754911	
Н	-1.083272	2.178781	0.618222	
Н	-2.898699	0.457600	0.126698	
Н	-1.748306	0.635648	-1.231358	
н	2.156168	-1.910354	0.265310	
Н	1.301757	2.650040	-0.281367	
Н	0.641760	1.676875	-1.589447	
Н	2.203139	1.246316	-0.884335	
Rotationa	l constants (GH	lz): 2.878750	0 1.9716900	1.3999900
Vibration	al harmonic fre	equencies (cm-1)	:	
i553	.2027	109.927	2	129.4570
161	.2925	272.919	0	293.9918
335	.0045	356.899	1	383.6058
430	.7677	499.568	6	584.3038
625	.0749	816.102	4	874.9959
937	.0347	964.976	3	987.8429
1010	.4461	1035.310	6	1075.9675
1087	.1538	1189.397	7	1224.8218
1245	.0144	1264.300	1	1303.5546
1334	.5962	1374.354	0	1390.3968
1422	.9022	1477.884	9	1482.0055
1488	.2023	1492.033	0	1602.7358
3031	.4077	3066.641	2	3072.5900
3092	.3654	3121.757	5	3134.3623
3168	.0763	3189.755	2	3887.1174

Zero-point correction (Hartree): 0.139034

TS.HOCHCCH3CH2CH2OO.1-6Hshift.a.Ec

	~~~~~~~~~~~~		
E(CCSD(T)/	Aug-CC-pVTZ)	(Hartree): -420	.80543099
		rtree): -420.73	
	agnostic: 0.0		
E(MP2/Aug-	·CC-pVTZ) (Hart	ree): -420.677	33307
E(MP3/Aug-	-CC-pVTZ) (Hart	tree): -420.713	33383
E(PMP2/Aug	-CC-pVTZ) (Hai	rtree): -420.69	231131
E(PMP3/Aug	-CC-pVTZ) (Hai	rtree): -420.72	403263
E(PUHF/Aug	g-CC-pVTZ) (Hai	rtree): -419.12	957042
E(UHF/Aug-	-CC-pVTZ) (Hart	tree): -419.111	64555
		Hartree): -421.	41459562
	: state : 2-A		
	coordinates (A		
0		-1.284114	-0.619711
Н		-1.436504	0.047100
С		-1.100677	0.836472
0		-0.228477	0.005948
С		0.240864	0.373594
С	1.585033	0.992460	-0.352959
С		1.279457	0.506288
Н	0.156254	-1.138816	1.772511
Н		-1.878237	
С	-1.881294	0.561876	-0.234616
0	-2.930091	-0.252592	-0.482316
Н	-2.076507	1.567403	-0.583044
Н		1.759914	
Н		0.944954	
Н		2.261609	
Н		1.342327	
Н	-2.740806	-1.145064	-0.177763

H -2.740806 -1.145064 Rotational constants (GHz): 3.7713900 Vibrational harmonic frequencies (cm-1):

-0.177763 0 1.2756300 1.0917400

i2187.2165	79.1229		145.5697
202.8478	290.9588		295.2709
344.0117 495.2855	403.4398 550.5102		455.9409 563.2053
629.2395	656.4428		815.4285
873.4114	917.9509		956.2470
990.7497 1081.7357	1016.8466 1118.5491		1060.0645 1190.0307
1204.8801	1238.1535		1253.3422
1299.2440	1329.1686		1375.6154
1396.7598 1478.7994	1416.0353 1485.3532		1465.7503 1530.7273
1702.6711	3050.4029		3069.6122
3098.1448	3102.9731		3128.3971
3176.8308 Zero-point correction	3215.6662 (Hartree): 0.13445	1	3865.5866
-			
TS.HOCHCCH3CH2CH2OD.1-			
E(UM062X/Aug-CC-pVTZ)		378992	
Electronic state : 2-A			
Cartesian coordinates 0 1.601501	(Angs): -1.290271	-0.618535	
Н 0.561291		0.056889	
C -0.401768		0.847814	
0 2.232270 C -0.713173		0.001025 0.381248	
C 1.594707		-0.362118	
C 0.371862		0.498634	
H 0.154954 H -1.189898	-1.145404 -1.835589	1.781839 0.756039	
C -1.868947		-0.223165	
0 -2.847699	-0.382535	-0.401426	
H -2.078130 H 2.358378		-0.589924 -0.211240	
н 2.356576 Н 1.332110		-1.420313	
Н -0.010168	2.268012	0.206377	
H 0.697337 H -3.610527	1.359552 0.016269	1.540003	
H -3.610527 Rotational constants (-0.822647 1.2856200	1.0982000
Vibrational harmonic f	requencies (cm-1):		
i2126.1464 213.6238	82.8438 269.8116		145.7752 277.2568
325.9406	373.3494		448.8572
472.1455	554.2206		568.7976
633.4221 875.3510	661.9724 878.8346		823.5970 957.0137
1001.7419	1015.9198		1062.1319
1082.5804	1119.0508		1198.9166
1199.9316	1231.2216		1252.2669
1295.3559 1397.1068	1318.6255 1404.6352		1377.5621 1462.3339
1478.6047	1479.7281		1516.7170
1730.1079	3050.1858		3067.5503
3099.5063 3182.5087	3107.3536 3211.7110		3126.1656 3914.6619
Zero-point correction		1	001110010
ma 110 atta atto atto atto o 1			
TS.HOCHCCH3CH2CH2OD.1-			
E(UM062X/Aug-CC-pVTZ)	(Hartree): -421.413	342897	
Electronic state : 2-A	<i>·</i> · · ·		
Cartesian coordinates 0 -1.809153		-0.280637	
Н -0.693200	1.491482	0.191782	
C 0.459690 D -1.506597	1.311138 0.067604	0.776573 -1.009623	
C 0.653638	-0.107794	0.532762	
C -1.543084	-1.075315	-0.157669	
C -0.494299	-0.994585	0.960701	
H 0.164990 H 1.170044	1.569807 2.019741	1.791662 0.358664	
C 1.682250	-0.631587	-0.156204	
0 2.736439	0.031551	-0.672135	
H 1.754807 H -2.553466	-1.694854 -1.197939	-0.345186 0.236613	
Н -1.317258	-1.896094	-0.838222	
Н -0.152773	-2.001917	1.198934	
H -0.942200 H 2.654362	-0.582073 0.974213	1.864560 -0.496627	
Rotational constants (GHz): 3.3187200		1.2662400
Vibrational harmonic f			102 0007
i2094.4757 232.6307	79.0026 277.1059		123.8287 301.8495
371.7860	378.3727		434.8235
486.2273	537.4493		568.2219
625.1325 858.3569	708.2326 921.8416		807.3081 954.5784
1018.9063	1030.5444		1058.5716
1082.5619	1126.5080		1200.3832
1219.9226 1287.5495	1253.2084 1327.3345		1266.0461 1364.0460
1396.2710	1414.5928		1482.8872

1488.	3685	1498.01	81	1501.1903
1689.		3068.23		3082.1468
3098.		3116.46		3135.8086
3174.		3212.35		3857.4644
		(Hartree): 0.134		0001.1011
Zero point	, correction	(Hartree). 0.134	000	
		-6Hshift.b.Et		
E(UM062X/A	ug-CC-pVTZ)	(Hartree): -421.	41202505	
	: state : 2-4			
Cartesian	coordinates	(Angs):		
0	-1.801016	1.194880	-0.292037	
Н	-0.680972	1.494659	0.182105	
С	0.458122	1.309432	0.788425	
0	-1.505795	0.067479	-1.018020	
С	0.640213		0.546060	
С	-1.555137	-1.071067	-0.163841	
С	-0.505830	-1.004294	0.957098	
Н	0.137967		1.795354	
Н	1.204489	1.976818	0.373802	
С	1.677405	-0.607886	-0.141367	
0	2.680110	0.183750	-0.600182	
Н	1.766000	-1.668997	-0.347278	
Н	-2.566519		0.231818	
Н	-1.340686	-1.896938	-0.842239	
Н	-0.165710	-2.015214	1.183006	
Н	-0.955428	-0.603189	1.865159	
Н	3.325829	-0.339119	-1.078065	
Rotational	constants ((GHz): 3.32646	1.4097200	1.2706800
		requencies (cm-1		
i2051.		80.89		118.0649
	7208	253.77		296.7965
327.	8990	367.32	283	412,4711
	3578	542.05		565.4153
	6163	708.52		808.9682
	5643	886.72		954.9900
1018.		1030.57		1064.8990
1082.		1127.61		1207.4368
1210.		1252.49		1264.9906
1289.		1309.74		1357.9237
1397.		1405.88		1478.3326
1482.		1488.62		1499.8821
1402.		3066.00		3080.8514
3108.		3113.83		3133.5914
3180.		3210.13		3913.5482
		(Hartree): 0.134		0010.0402
2010 Pollic	, correction	(1101 01 00 0 . 134		

HOCHCCH3CH2CH2OO.Zcpmm E(UM062X/Aug-CC-pVTZ) (Hartree): -421.44926728 Electronic state : 2-A Cartesian coordinates (Angs): 1.189643 -0.132009 -1.204350 0.118372 С 1.130828 1.238603 -0.010035 С 0.298823 С C O -1.174937 -0.855596 0.776147 -2.076071 -0.621963-0.3373990 -1.939195 0.550472 -0.866455 -0.866455 0.470619 -0.055894 -0.455973 -0.565394 1.933320 1.806843 -0.707592 0 H C H 0.048799 2.005167 2.555327 0.121413 -1.869420 0.663012 -1.830250 1.083227 H H H -1.627782 -1.712607 0.009725 1.269338 Н -0.745437 1.559668 0.057560 3.299289 2.443891 2.945669 -0.610861 Н 0.071191 -1.393007 0.283331 H -1.258622 n 2.94569 -1.25062 H 2.94569 -1.411728 Rotational constants (GHz): 2.8902200 Vibrational harmonic frequencies (cm-1): 24.0365 77.657 198.5005 212.4232 1.5369100 1.1689500 189.7251 301.1457 319.7088 433.3245 342.3071 555.5785 426.8330 612.1342 683.9066 915.0358 774.3618 972.8046 863.0769 1009.5127 1050.9749 1181.8355 1071.7262 1220.7331 1096.5676 1247.8945 1277.4254 1407.6980 1332.8511 1409.2349 1356.0380 1419.2418 1438.9876 1501.8632 1461.5529 1507.0806 1484.0105 1769.4280 3030.3042 3088.3897 3041.7617 3055.8862 3111.8810 3143.4802 3168.9225 3179.4980 3648.0915 Zero-point correction (Hartree): 0.140370

носнсснзо	H2CH2OO.Zcppc	:		
E(UM062X/	Aug-CC-pVTZ)	(Hartree): -421.4	4991842	
	c state : 2-A			
	coordinates			
C	1.302368	1.134243	-0.052999	
C	1.292066	-0.197500	-0.038492	
C	0.113401		0.187562	
С	-1.101218		0.907252	
0	-1.906118		0.035929	
0	-2.522093		-0.870935	
0	0.278841		0.086638	
Н	2.242014	1.657752	-0.178460	
С	2.581383		-0.282837	
Н	-0.224491		-0.754835	
Н	0.469624	-1.953295	0.789785	
Н	-1.753771	-1.364950	1.247106	
H	-0.836395	0.090558	1.735721	
Н	-0.571467	1.619975	-0.129949	
Н	3.407289	-0.247262	-0.461502	
Н	2.495186	-1.588545	-1.153039	
н	2.838972	-1.566692	0.569206	
	l constants (GHz): 3.087620	0 1.3938000	1.0892800
		requencies (cm-1)		110002000
	.4157	88.895		158.4002
	5270	214.926		267.4457
	.5270	349.474		426.3144
	.9643	540.333		555.0457
	.7284	783.588		848.6957
	.2684	977.446		1010.4465
1023	.8451	1070.558	57	1118.5778
1177	.7980	1205.342	10	1226.1172
1285	.3179	1308.750	9	1328.8084
1396	.5434	1402.038	5	1419.5250
1434	. 5639	1466.798	3	1484.7455
1489	.9621	1503.077	3	1770.8431
3041	.0376	3043.776	5	3071.5466
3088	. 6966	3103.768	7	3142.8778
	. 1479	3197.660		3816.3222
		(Hartree): 0.1402		
E(UM062X/	H2CH2OO.Zcptt Aug-CC-pVTZ) c state : 2-A	(Hartree): -421.4	4798473	
E(UM062X/ Electroni	Aug-CC-pVTZ) c state : 2-A c coordinates	(Hartree): -421.4 (Angs):	4798473	
E(UM062X/ Electroni	Aug-CC-pVTZ) c state : 2-A	(Hartree): -421.4 (Angs):	-0.048985	
E(UM062X/ Electroni Cartesiar	Aug-CC-pVTZ) c state : 2-A c coordinates	(Hartree): -421.4 (Angs): 1.202708		
E(UM062X/ Electroni Cartesian C C	Aug-CC-pVTZ) c state : 2-A c coordinates 1.111782 1.321607	(Hartree): -421.4 (Angs): 1.202708 -0.106468	-0.048985 0.000181	
E(UM062X/ Electroni Cartesiar C C C C	Aug-CC-pVTZ) c state : 2-A coordinates 1.111782 1.321607 0.372817	(Hartree): -421.4 (Angs): 1.202708 -0.106468 -1.143483	-0.048985 0.000181 0.544186	
E(UM062X/ Electroni Cartesian C C C C C	Aug-CC-pVTZ) c state : 2-A coordinates 1.111782 1.321607 0.372817 -1.082610	(Hartree): -421.4 (Angs): 1.202708 -0.106468 -1.143483 -0.764033	-0.048985 0.000181 0.544186 0.699462	
E(UM062X/ Electroni Cartesian C C C C C C C O	Aug-CC-pVTZ) c state : 2-A c coordinates 1.111782 1.321607 0.372817 -1.082610 -1.584852	(Hartree): -421.4 (Angs): 1.202708 -0.106468 -1.143483 -0.764033 -0.416972	-0.048985 0.000181 0.544186 0.699462 -0.610449	
E(UM062X/ Electroni Cartesiar C C C C C C O 0	Aug-CC-pVTZ) c state : 2-A c coordinates 1.111782 1.321607 0.372817 -1.082610 -1.584852 -2.785048	(Hartree): -421.4 (Angs): 1.202708 -0.106468 -1.143483 -0.764033 -0.416972 0.066786	-0.048985 0.000181 0.544186 0.699462 -0.610449 -0.547755	
E(UM062X/ Electroni Cartesian C C C C C C O 0 0 0	Aug-CC-pVTZ) c state : 2-A c coordinates 1.111782 1.321607 0.372817 -1.082610 -1.584852 -2.785048 -0.001108	(Hartree): -421.4 (Angs): -0.106468 -1.143483 -0.764033 -0.416972 0.066786 1.821837	-0.048985 0.000181 0.544186 0.699462 -0.610449 -0.547755 0.451410	
E(UM062X/ Electroni Cartesian C C C C C C O 0 0 H	Aug-CC-pVTZ) c state : 2-A c coordinates 1.111782 1.321607 0.372817 -1.082610 -1.584852 -2.785048 -0.001108 1.860828	(Hartree): -421.4 (Angs): 1.202708 -0.106468 -1.143483 -0.764033 -0.416972 0.066786 1.821837 1.861847	-0.048985 0.000181 0.544186 0.699462 -0.610449 -0.547755 0.451410 -0.473951	
E(UM062X/ Electroni Cartesiar C C C C C C 0 0 0 H C	Aug-CC-pVTZ) c state : 2-4 coordinates 1.321607 -1.082610 -1.584852 -2.785048 -0.001108 1.860828 2.623586	(Hartree): -421.4 (Angs): 1.202708 -0.106468 -1.143483 -0.764033 -0.416972 0.066786 1.821837 1.861847 -0.662260	-0.048985 0.000181 0.544186 0.699462 -0.610449 -0.547755 0.451410 -0.451410 -0.473951 -0.501470	
E(UM062X/ Electroni Cartesiar C C C C C O 0 0 H C H	Aug-CC-pVT2) (aug-CC-pVT2) (c state : 2-A coordinates 1.111782 1.321607 -1.082610 -1.584852 -2.785048 -0.001108 1.860828 2.623586 0.429102	(Hartree): -421.4 (Angs): 1.202708 -0.106468 -1.143483 -0.764033 -0.416972 0.066786 1.821837 1.861847 -0.662260 -2.020392	-0.048985 0.000181 0.544186 0.699462 -0.610449 -0.547755 0.451410 -0.473951 -0.501470 -0.107435	
E(UM062X/ Electroni Cartesian C C C C C C 0 0 0 0 H C C H H	Aug-CC-pVT2) c state : 2-A coordinates 1.111782 1.321607 0.372817 -1.082610 -1.584852 -2.785048 0.001108 1.860828 2.623886 0.429102 0.730553	(Hartree): -421.4 (Angs): 1.202708 -0.106468 -1.143483 -0.764033 -0.416972 0.066786 1.821837 1.861847 -0.662260 -2.020392 -1.483099	-0.048985 0.000181 0.544186 0.699462 -0.610449 -0.547755 0.451410 -0.473951 -0.501470 -0.107435 1.521683	
E(UM062X/ Electroni Cartesiar C C C C C 0 0 0 H C C H H H	Aug-CC-pVTZ) (z state : 2-J coordinates 1.31607 0.372817 -1.082610 1.584852 -2.785048 -0.001108 1.660828 2.623586 0.429102 0.730553 -1.670436	(Hartree): -421.4 (Angs): 1.202708 -0.106468 -1.143483 -0.764033 -0.416972 0.066786 1.821837 1.861847 -0.662260 -2.020392 -1.43099 -1.612639	-0.048985 0.000181 0.544186 0.699462 -0.610449 -0.547755 0.451410 -0.473951 -0.501470 -0.107435 1.521683 1.049149	
E(UMO62X) Electroni Cartesiar C C C C C C C C U U U U U H H H H	Aug-CC-pVT2) (a state : 2-J coordinates 1.111782 1.321607 0.372817 -1.082610 -1.584852 -2.785048 -0.001108 1.860828 2.623586 0.429102 0.730553 -1.670436 -1.242637	(Hartree): -421.4 (Angs): 1.202708 -0.106468 -1.143483 -0.764033 -0.416972 0.066786 1.821837 1.861847 -0.662260 -2.020392 -1.483099 -1.612639 0.091413	-0.048985 0.000181 0.544186 0.699462 -0.610449 -0.547755 0.451410 -0.451410 -0.451410 -0.501470 -0.107435 1.521683 1.049149 1.346309	
E(UMO62X) Electroni Cartesian C C C C C C C C U U U H H H H H H H	Aug-CC-PVT2) c state : 2-A coordinates 1.111782 1.321607 0.372817 -1.082610 -1.584852 -2.785048 -0.001108 1.860828 2.623586 0.429102 0.730553 -1.670436 -1.242637 -0.106376	(Hartree): -421.4 (Angs): 1.202708 -0.106468 -1.143483 -0.764033 -0.416972 0.066786 1.821837 1.861847 -0.662260 -2.020392 -1.483099 -1.612639 0.091413 2.684059	-0.048985 0.000181 0.544186 0.699462 -0.610449 -0.547755 0.451410 -0.473951 -0.501470 -0.107435 1.521683 1.049149 1.346309 0.045726	
E(UMO62X/ Electroni Cartesiar C C C C C C O O H H H H H H H H H	Aug-CC-pVTZ) (z state : 2-J coordinates 1.31607 0.372817 -1.082610 -1.584852 -2.785048 -0.001108 1.660828 2.623586 0.429102 0.730553 -1.670436 -1.242837 -0.106376 3.140249	(Hartree): -421.4 (Angs): 1.202708 -0.106468 -1.143483 -0.764033 -0.416972 0.066786 1.821837 1.861847 -0.662260 -2.020392 -1.43099 -1.612639 0.091413 2.684059 -1.213026	-0.048985 0.000181 0.544186 0.699462 -0.610449 -0.547755 0.451410 -0.473951 -0.501470 -0.107435 1.521683 1.049149 1.346309 0.045726 0.288487	
E(UMO62X) E(telectronia Cartesian C C C C C C O O O H H H H H H H H H H	Aug-CC-pVT2) (aug-CC-pVT2) (c state : 2-J coordinates 1.111782 1.321607 0.372817 -1.082610 -1.584852 -2.785048 -0.001108 1.860828 2.623586 0.429102 0.730553 -1.670436 -1.242637 -0.106376 3.140249 3.289287	(Hartree): -421.4 (Angs): 1.202708 -0.106468 -1.143483 -0.764033 -0.416972 0.066786 1.821837 1.861847 -0.662260 -2.020392 -1.483099 -1.612639 0.091413 2.664059 -1.213026 0.123328	-0.048985 0.000181 0.544186 0.699462 -0.610449 -0.547755 0.451410 -0.473951 -0.501470 -0.107435 1.521683 1.049149 1.346309 0.045726 0.288487 -0.854380	
E(UMO62X) Electroni Cartesian C C C C C C C O O O H H H H H H H H H H	Aug-CC-PVT2) c state : 2-A coordinates 1.111782 1.321607 -1.082610 -1.584852 -2.785048 -0.001108 1.860828 2.623586 0.429102 0.730553 -1.670436 -1.242637 -0.106376 3.140249 3.289287 2.454407	(Hartree): -421.4 (Angs): 1.202708 -0.106468 -1.143483 -0.764033 -0.416972 0.066786 1.821837 1.861847 -0.662260 -2.020392 -1.483099 -1.612639 0.091413 2.684059 -1.213026 0.123328 -1.363486	-0.048985 0.000181 0.544186 0.699462 -0.610449 -0.547755 0.451410 -0.473951 -0.501470 -0.107435 1.521683 1.049149 1.346309 0.045726 0.288487 -0.854380 -1.321472	
E(UMO62X/ Electroni Cartesiar C C C C C C O O H H H H H H H H H H H H	Aug-CC-pVTZ) (Aug-CC-pVTZ) (c state : 2-1 coordinates 1.111782 1.321607 0.372817 -1.082610 1.584852 -2.785048 -0.001108 1.680828 2.623586 0.429102 0.730553 -1.670436 -1.242637 -0.106376 3.140249 3.289287 2.454407 1. constants ((Hartree): -421.4 (Angs): 1.202708 -0.106468 -1.143483 -0.764033 -0.416972 0.066786 1.821837 1.861847 -0.662260 -2.020392 -1.483099 -1.612639 0.091413 2.684059 -1.213026 0.123328 -1.363486 (GHz): 3.184620	-0.048985 0.000181 0.544186 0.699462 -0.610449 -0.547755 0.451410 -0.473951 -0.501470 -0.107435 1.521683 1.049149 1.346309 0.045726 0.288487 -0.854380 -1.321472 0 1.3743500	1.1036000
E(UMO62X/ Electroni Cartesian C C C C C C O O H H H H H H H H H H H H	Aug-CC-pVTZ) (a state : 2-J coordinates 1.111782 1.321607 0.372817 -1.082610 -1.584852 -2.785048 -0.001108 1.860828 2.623586 0.429102 0.730553 -1.670436 -1.242637 -0.106376 3.140249 3.289287 2.454407 1. constants (1. constants (1	(Hartree): -421.4 (Angs): 1.202708 -0.106468 -1.143483 -0.764033 -0.416972 0.066786 1.821837 1.861847 -0.662260 -2.020392 -1.483099 -1.612639 0.091413 2.684059 -1.213026 0.123328 -1.363486	-0.048985 0.000181 0.544186 0.699462 -0.610449 -0.547755 0.451410 -0.473951 -0.501470 -0.107435 1.521683 1.049149 1.346309 0.045726 0.288487 -0.854380 -1.321472 0 1.3743500	1.1036000
E(UMO62X/ Electroni Cartesian C C C C C C O O H H H H H H H H H H H H	Aug-CC-pVTZ) (Aug-CC-pVTZ) (c state : 2-1 coordinates 1.111782 1.321607 0.372817 -1.082610 1.584852 -2.785048 -0.001108 1.680828 2.623586 0.429102 0.730553 -1.670436 -1.242637 -0.106376 3.140249 3.289287 2.454407 1. constants ((Hartree): -421.4 (Angs): 1.202708 -0.106468 -1.143483 -0.764033 -0.416972 0.066786 1.821837 1.861847 -0.662260 -2.020392 -1.483099 -1.612639 0.091413 2.684059 -1.213026 0.123328 -1.363486 (GHz): 3.184620	-0.048985 0.000181 0.544186 0.699462 -0.610449 -0.547755 0.451410 -0.473951 -0.501470 -0.107435 1.521683 1.049149 1.346309 0.045726 0.288487 -0.854380 -1.321472 0 1.3743500 :	1.1036000 136.9906
E(UMO62X/ Electroni Cartesian C C C C C C C O O H H H H H H H H H H H	Aug-CC-pVTZ) (a state : 2-J coordinates 1.111782 1.321607 0.372817 -1.082610 -1.584852 -2.785048 -0.001108 1.860828 2.623586 0.429102 0.730553 -1.670436 -1.242637 -0.106376 3.140249 3.289287 2.454407 1. constants (1. constants (1	(Hartree): -421.4 (Angs): 1.202708 -0.106468 -1.143483 -0.764033 -0.416972 0.066786 1.821837 1.861847 -0.662260 -2.020392 -1.483099 -1.612639 0.091413 2.664059 -1.213026 0.123328 -1.363486 (GHz): 3.184620 (GHz): 3.184620	-0.048985 0.000181 0.544186 0.699462 -0.610449 -0.547755 0.451410 -0.473951 -0.501470 -0.107435 1.521683 1.049149 1.346309 0.045726 0.288487 -0.854380 -1.321472 0 1.3743500 : 1	
E(UMO62X/ Electroni Cartesiar C C C C C C C C O O H H H H H H H H H H	Aug-CC-PVT2) (aug-CC-PVT2) (c state : 2-A c cordinates 1.111782 1.321607 -1.082610 -1.584852 -2.785048 -0.001108 1.860828 2.623586 0.429102 0.730553 -1.670436 -1.242637 -0.106376 3.140249 3.289287 2.454407 11 constants (al harmonic f .7350	(Hartree): -421.4 (Angs): 1.202708 -0.106468 -1.143483 -0.764033 -0.416972 0.066786 1.821837 1.861847 -0.662260 -2.020392 -1.483099 -1.612639 0.091413 2.684059 -1.213026 0.123328 -1.363486 (GHz): 3.184620 requencies (cm-1) 54.676	-0.048985 0.000181 0.544186 0.699462 -0.610449 -0.547755 0.451410 -0.473951 -0.501470 -0.107435 1.521683 1.049149 1.346309 0.045726 0.288487 -0.854380 -1.321472 0 1.3743500 : 13	136.9906
E(UMO62X/ Electroni Cartesiar C C C C C C C C O O U H H H H H H H H H H H H H H H H H	Aug-CC-pVTZ) Aug-CC-pVTZ) c state : 2-J coordinates 1.111782 1.321607 0.372817 -1.082610 -1.58482 -2.785048 -0.001108 1.660828 2.623586 0.429102 0.73053 -1.670436 -1.242837 -0.106376 3.140249 3.289287 2.454407 1.constants (al harmonic f .7350 .3076	(Hartree): -421.4 (Angs): 1.202708 -0.106468 -1.143483 -0.764033 -0.416972 0.066786 1.821837 1.861847 -0.662260 -2.020392 -1.483099 -1.612639 0.091413 2.684059 -1.213026 0.123328 -1.363486 (GHz): 3.184620 requencies (cm-1) 54.676 224.877 309.196	-0.048985 0.000181 0.544186 0.699462 -0.610449 -0.547755 0.451410 -0.473951 -0.501470 -0.107435 1.521683 1.049149 1.346309 0.045726 0.288487 -0.854380 -1.321472 00 1.3743500 : :	136.9906 256.5599 342.1811
E(UM062X/ Electroni Cartesian C C C C C C C C C C C C C C C C C C C	Aug-CC-PVTZ) Aug-CC-PVTZ) c cstate : 2-A coordinates 1.111782 1.321607 -1.082610 -1.584852 -2.785048 -0.001108 1.660828 2.623586 0.429102 0.730553 -1.670436 0.429102 0.730553 -1.670436 0.429102 0.730553 -1.670436 1.4024937 -0.106376 3.289287 2.454407 1.constants (al harmonic f .7350 .3076 2.2639 .1014	(Hartree): -421.4 (Angs): 1.202708 -0.106468 -1.143483 -0.764033 -0.416972 0.066786 1.821837 1.861847 -0.662260 -2.020392 -1.483099 -1.612639 0.091413 2.684059 -1.213026 0.123328 -1.363486 (GHz): 3.184620 requencies (cm-1) 54.676 224.872 309.196 449.486	-0.048985 0.000181 0.544186 0.699462 -0.610449 -0.547755 0.451410 -0.473951 -0.501470 -0.107435 1.521683 1.049149 1.346309 0.045726 0.288487 -0.854380 -1.321472 0 1.3743500 : 1.3743500 : 88	136.9906 256.5599 342.1811 541.9392
E(UMO62X/ Electroni Cartesiar C C C C C C C C C C C C C C C C C C C	Aug-CC-pVTZ) Aug-CC-pVTZ) c state : 2-J coordinates 1.111782 1.321607 0.372817 -1.082610 -1.58482 -2.785048 -0.001108 1.660828 2.623586 0.429102 0.73053 -1.670436 -1.242637 -0.106376 3.140249 3.289287 2.454407 1.constants (al harmonic f .7350 .3076 .2639 .1014 .2976	(Hartree): -421.4 (Angs): 1.202708 -0.106468 -1.143483 -0.764033 -0.416972 0.066786 1.821837 1.861847 -0.662260 -2.020392 -1.43099 -1.612639 0.091413 2.684059 -1.213026 0.123328 -1.363486 GHz): 3.184620 requencies (cm-1) 54.676 224.872 309.196 449.486 783.369	-0.048985 0.000181 0.544186 0.699462 -0.610449 -0.547755 0.451410 -0.473951 -0.501470 -0.107435 1.521683 1.049149 1.346309 0.045726 0.288487 -0.854380 -1.321472 0 1.3743500 : : : : : : : : : : : : :	136.9906 256.5599 342.1811 541.9392 838.9369
E(UMO62X/ E(UMO62X/ Cartesian C C C C C C O O O H H H H H H H H H H H H H H H H	Aug-CC-pVTZ) Aug-CC-pVTZ) c state : 2-J coordinates 1.111782 1.321607 0.372817 -1.082610 -1.584852 -2.785048 -0.001108 1.860828 2.623586 0.429102 0.730553 -1.670436 -1.242637 -0.106376 3.140249 3.289287 2.454407 -1.3076 1.3076 2.2639 .1014 .29276 .2290	<pre>(Hartree): -421.4 (Angs): 1.202708 -0.106468 -1.143483 -0.764033 -0.416972 0.066786 1.821837 1.861847 -0.662260 -2.020392 -1.483099 -1.612639 0.091413 2.684059 -1.213026 0.123328 -1.363486 GHz): 3.184620 requencies (cm-1) 54.676 224.877 309.196 449.486 783.365 1005.298</pre>	-0.048985 0.000181 0.544186 0.699462 -0.610449 -0.547755 0.451410 -0.473951 -0.501470 -0.107435 1.521683 1.049149 1.346309 0.045726 0.288487 -0.854380 -1.321472 00 1.3743500 : 1.3743500 : 1.3743500 : 1.3743500 : 1.3743500 : 1.3743500 : 1.3743500 :	136.9906 256.5599 342.1811 541.9392 838.9369 1008.2993
E(UM062X) E(UM062X) Cartesian C C C C C C C C C C C C C C C C C U D U H H H H H H H H H H H H H H H H H	Aug-CC-PVTZ) Aug-CC-PVTZ) c state : 2-J coordinates 1.111782 1.321607 -1.082610 -1.584852 -2.785048 -0.001108 1.860828 2.623586 0.429102 0.730553 -1.670436 -1.242637 -0.106376 3.140249 3.289287 2.454407 11 constants (1.3750 .3076 .2639 1.014 .2296 .2290 .55282	(Hartree): -421.4 (Angs): 1.202708 -0.106468 -1.143483 -0.764033 -0.416972 0.066786 1.821837 1.861847 -0.662260 -2.020392 -1.483099 -1.612639 0.091413 2.684059 -1.213026 0.123328 -1.363486 (GHz): 3.184620 requencies (cm-1) 54.676 224.872 309.196 (449.486 783.365 1007.396	-0.048985 0.000181 0.544186 0.699462 -0.610449 -0.547755 0.451410 -0.473951 -0.501470 -0.107435 1.521683 1.049149 1.346309 0.045726 0.288487 -1.321472 0 1.3743500 : 1.321472 0 1.3743500 : 8 8 14 5 5	136.9906 256.5599 342.1811 541.9392 838.9369 1008.2993 1102.6649
E(UMO62X/ Electroni Cartesiar C C C C C C C C C C C C C C C C C C C	Aug-CC-pVTZ) Aug-CC-pVTZ) c state : 2-J coordinates 1.111782 1.321607 0.372817 -1.082610 -1.58482 -2.785048 -0.001108 1.660828 2.623586 0.429102 0.73053 -1.670436 -1.242637 -0.106376 3.140249 3.289287 2.454407 1.constants (al harmonic f .7350 .3076 .2639 1.0114 .2976 .2929 .5282 .8265	(Hartree): -421.4 (Angs): 1.202708 -0.106468 -1.143483 -0.764033 -0.416972 0.066786 1.821837 1.861847 -0.662260 -2.020392 -1.43099 -1.612639 0.091413 2.684059 -1.213026 0.123328 -1.363486 (GHz): 3.184620 requencies (cm-1) 54.676 224.872 309.196 449.445 (783.369 1005.298 1005.298 1007.396 1204.117	-0.048985 0.000181 0.544186 0.699462 -0.610449 -0.547755 0.451410 -0.473951 -0.501470 -0.107435 1.521683 1.049149 1.346309 0.045726 0.288487 -0.854380 -1.321472 0 1.3743500 : 1.3743500 : 1.3743500 : : : : : : : : : : : : :	$\begin{array}{c} 136.9906\\ 256.5599\\ 342.1811\\ 541.9392\\ 838.9369\\ 1008.2993\\ 1102.6649\\ 1242.1809\end{array}$
E(UM062X/ E(UM062X/ Cartesian Cartesian C C C C C C C C C C C C C C C C C C C	Aug-CC-PVTZ) Aug-CC-PVTZ) c state : 2-J coordinates 1.111782 1.321607 0.372817 -1.082610 -1.584852 -2.785048 -0.001108 1.860828 8.2623586 0.429102 0.730553 -1.670436 -1.242637 -0.106376 3.140249 3.289287 2.454407 -1.245637 -0.106376 3.140249 3.289287 2.454407 -1.3076 2.454407 -2.45467 -2.2566 -2.2576 -2.25	<pre>(Hartree): -421.4 (Angs): 1.202708 -0.106468 -1.143483 -0.764033 -0.416972 0.066786 1.821837 1.861847 -0.662260 -2.020392 -1.483099 -1.612639 0.091413 2.684059 -1.213026 0.123328 -1.363486 GHz): 3.184620 requencies (cm-1) 54.676 224.877 309.196 449.486 783.366 1005.298 1005.298 1005.298 1007.396 1204.117 1294.333</pre>	-0.048985 0.000181 0.544186 0.699462 -0.610449 -0.547755 0.451410 -0.473951 -0.501470 -0.107435 1.521683 1.049149 1.346309 0.045726 0.288487 -0.854380 -1.321472 0 1.3743500 : 1.3743500 : 1.52 : : : : : : : : : : : : :	136.9906 256.5599 342.1811 541.9392 838.9369 1008.2993 1102.6649 1242.1809 1304.8379
E(UM062X/ E(UM062X/ Cartesian Cartesian C C C C C C C C 0 0 0 H H H H H H H H H H	Aug-CC-PVTZ) Aug-CC-PVTZ) c state : 2-J coordinates 1.111782 1.321607 -1.082610 -1.584852 -2.785048 -0.001108 1.860828 2.623586 0.429102 0.730553 -1.670436 -1.242637 -0.106376 3.140249 3.289287 2.454407 11 constants (1.3750 .3076 .2639 1.014 .2976 .2290 .5282 .8265 .9776 .4248	(Hartree): -421.4 (Angs): 1.202708 -0.106468 -1.143483 -0.764033 -0.416972 0.066786 1.821837 1.861847 -0.662260 -2.020392 -1.483099 -1.612639 0.091413 2.684059 -1.213026 0.123328 -1.363486 (GHz): 3.184620 requencies (cm-1) 54.676 224.872 309.196 449.486 783.366 1005.298 1077.396 1204.117 1294.333 1413.381	-0.048985 0.000181 0.544186 0.699462 -0.610449 -0.547755 0.451410 -0.473951 -0.501470 -0.107435 1.521683 1.049149 1.346309 0.045726 0.288487 -1.321472 0 1.3743500 :1 38 88 11 44 55 55 57 7	$\begin{array}{c} 136.9906\\ 256.5599\\ 342.1811\\ 541.9392\\ 838.9369\\ 1008.2993\\ 1102.6649\\ 1242.1809\\ 1304.8379\\ 1421.5673\end{array}$
E(UM062X/ Electroni Cartesiar C C C C C C C C C C C C C C C C C C C	Aug-CC-PVTZ) Aug-CC-PVTZ) C state : 2-J coordinates 1.111782 1.321607 0.372817 -1.082610 -1.58452 -2.785048 -0.001108 1.660828 2.623586 0.429102 0.73053 -1.670436 -1.242637 -0.106376 3.140249 3.289287 2.454407 1.constants (3076 2.2639 1.1014 .2976 .2976 .2290 .5282 .8265 .9776 .4248 .4221	(Hartree): -421.4 (Angs): 1.202708 -0.106468 -1.143483 -0.764033 -0.416972 0.066786 1.821837 1.861847 -0.662260 -2.020392 -1.433099 -1.612639 0.091413 2.684059 -1.213026 0.123328 -1.363486 GHz): 3.184620 requencies (cm-1) 54.676 224.872 309.196 449.446 783.369 1005.298 1077.396 1204.117 1294.333 1413.361 1466.775	-0.048985 0.000181 0.544186 0.699462 -0.610449 -0.547755 0.451410 -0.473951 -0.501470 -0.107435 1.521683 1.049149 1.346309 0.045726 0.288487 -0.854380 -1.321472 0 1.3743500 : 1.3743500 : 1.57	136.9906 256.5599 342.1811 541.9392 838.9369 1008.2993 1102.6649 1242.1809 1304.8379 1421.5673 1483.4140
E(UM062X/ E(UM062X/ Electroni) Cartesiar C C C C C C C C C C C C C C C C C C C	Aug-CC-pVTZ) Aug-CC-pVTZ) c state : 2-J coordinates 1.111782 1.321607 0.372817 -1.082610 -1.584852 -2.785048 -0.001108 1.860828 2.623886 0.429102 0.730553 1.670436 -1.242637 -0.106376 3.245407 1. constants (al harmonic f .7355 2.2539 .1014 .29276 .2290 .5282 .29776 .4248 .4271 .1768	<pre>(Hartree): -421.4 (Angs): 1.202708 -0.106468 -1.143483 -0.764033 -0.416972 0.066786 1.821837 1.861847 -0.662260 -2.020392 -1.483099 -1.612639 0.091413 2.684059 -1.213026 0.123328 -1.363486 GHz): 3.184620 requencies (cm-1) 54.676 224.877 309.196 449.466 783.366 1005.298</pre>	-0.048985 0.000181 0.544186 0.699462 -0.610449 -0.547755 0.451410 -0.473951 -0.501470 -0.107435 1.521683 1.049149 1.346309 0.045726 0.288487 -0.854380 -1.321472 00 1.3743500 : 1.3743500 : 1.3743500 :	136.9906 256.5599 342.1811 541.9392 838.9369 1008.2993 1102.6649 1242.1809 1304.8379 1421.5673 1483.4140 1800.8913
E(UM062X/ E(UM062X/ Cartesian Cartesian C C C C C C C C 0 0 H H H H H H H H H H	Aug-CC-PVTZ) Aug-CC-PVTZ) c state : 2-J coordinates 1.111782 1.321607 0.372817 -1.082610 -1.584852 -2.785048 -0.001108 1.860828 2.623586 0.429102 0.730553 -1.670436 -1.242637 -0.106376 -1.242637 -0.106376 -1.242637 -0.106376 3.289287 2.454407 1. constants (.3076 .2639 1.0114 .2976 .2290 .5282 .8265 .9776 .4248 .4271 1.1768 .9819	<pre>(Hartree): -421.4 (Angs): 1.202708 -0.106468 -1.143483 -0.764033 -0.416972 0.066786 1.821837 1.861847 -0.662260 -2.020392 -1.483099 -1.612639 0.091413 2.664059 -1.213026 0.123328 -1.363486 (GHz): 3.184620 (GHz): 3.184620 (GHZ): 3.184620 (GHZ): 3.184620 (GHZ): 3.184620 (GHZ): 3.184620 (GHZ): 3.184620 (GHZ): 3.184620 (GHZ): 3.184620 (GHZ): 3.184620 (GHZ): 3.184620 (GHZ): 3.184620 (GHZ): 3.184620 (GHZ): 3.184620 (GHZ):</pre>	-0.048985 0.000181 0.544186 0.699462 -0.610449 -0.547755 0.451410 -0.473951 -0.501470 -0.107435 1.521683 1.049149 1.346309 0.045726 0.288487 -1.321472 0 1.3743500 1.3743500 1.3743500 1.3743500 1.3743500 1.3743500	136.9906 256.5599 342.1811 541.9392 838.9369 1008.2993 1102.6649 1242.1809 1304.8379 1421.5673 1483.4140 1800.8913 3070.2552
E(UM062X/ Electroni Cartesiar C C C C C C C C C C C C C C C C C C C	Aug-CC-PVTZ) Aug-CC-PVTZ) C state : 2-J coordinates 1.111782 1.321607 0.372817 -1.082610 -1.58452 -2.785048 -0.001108 1.660828 2.623586 0.429102 0.73053 -1.670436 -1.242637 -0.106376 3.140249 3.289287 -0.46407 1.constants (.2639 -1.014 .2976 .2976 .2976 .2976 .2976 .2976 .2290 .5282 .8265 .9776 .4248 .4271 .1768 .9819 .2460	(Hartree): -421.4 (Angs): 1.202708 -0.106468 -1.143483 -0.764033 -0.416972 0.066786 1.821837 1.861847 -0.662260 -2.020392 -1.433099 -1.612639 0.091413 2.684059 -1.213026 0.123328 -1.363486 (GHz): 3.184620 requencies (cm-1) 54.676 224.872 309.196 449.446 783.369 1005.298 1007.396 1204.117 1294.333 1413.361 1466.775 1504.690 3045.717 3095.306	-0.048985 0.000181 0.544186 0.699462 -0.610449 -0.547755 0.451410 -0.473951 -0.501470 -0.107435 1.521683 1.049149 1.346309 0.045726 0.288487 -0.854380 -1.321472 0 1.3743500 : 1.3743500 : 88 1.5 77 77 78 84 40 00	136.9906 256.5599 342.1811 541.9392 838.9369 1008.2993 1102.6649 1242.1809 1304.8379 1421.5673 1483.4140 1800.8813 3070.2552 3140.4667
E(UM062X/ E(CM062X/ Cartesian Cartesian C C C C C C C C C C C C C C C C C C C	Aug-CC-pVTZ) Aug-CC-pVTZ) c state : 2-J coordinates 1.111782 1.32167 0.372817 -1.082610 -1.584845 -2.785048 -0.001108 8.2623886 0.429102 0.730553 1.670436 -1.242637 -0.106376 3.245407 1. constants (al harmonic f .7350 2.2539 .1014 .29276 .2290 .5282 .29776 .4248 .4271 .1768 .9819 .2460 .4881	<pre>(Hartree): -421.4 (Angs): 1.202708 -0.106468 -1.143483 -0.764033 -0.416972 0.066786 1.821837 1.861847 -0.662260 -2.020392 -1.483099 -1.612639 0.091413 2.684059 -1.213026 0.123328 -1.363486 GHz): 3.184620 requencies (cm-1) 54.676 224.872 309.196 449.486 783.366 1005.298</pre>	-0.048985 0.000181 0.544186 0.699462 -0.610449 -0.547755 0.451410 -0.473951 -0.501470 -0.107435 1.521683 1.049149 1.346309 0.045726 0.288487 -0.854380 -1.321472 0 1.3743500 : 38 88 14 45 55 57 77 78 88 44 45 45 45 45 45 45 45 45 45	136.9906 256.5599 342.1811 541.9392 838.9369 1008.2993 1102.6649 1242.1809 1304.8379 1421.5673 1483.4140 1800.8913 3070.2552
E(UM062X/ E(ctonia) Cartesian C C C C C C C C C C C C C C C C C C C	Aug-CC-pVTZ) Aug-CC-pVTZ) c state : 2-J coordinates 1.111782 1.32167 0.372817 -1.082610 -1.584845 -2.785048 -0.001108 8.2623886 0.429102 0.730553 1.670436 -1.242637 -0.106376 3.245407 1. constants (al harmonic f .7350 2.2539 .1014 .29276 .2290 .5282 .29776 .4248 .4271 .1768 .9819 .2460 .4881	(Hartree): -421.4 (Angs): 1.202708 -0.106468 -1.143483 -0.764033 -0.416972 0.066786 1.821837 1.861847 -0.662260 -2.020392 -1.433099 -1.612639 0.091413 2.684059 -1.213026 0.123328 -1.363486 (GHz): 3.184620 requencies (cm-1) 54.676 224.872 309.196 449.446 783.369 1005.298 1007.396 1204.117 1294.333 1413.361 1466.775 1504.690 3045.717 3095.306	-0.048985 0.000181 0.544186 0.699462 -0.610449 -0.547755 0.451410 -0.473951 -0.501470 -0.107435 1.521683 1.049149 1.346309 0.045726 0.288487 -0.854380 -1.321472 0 1.3743500 : 38 88 14 45 55 57 77 78 88 44 45 45 45 45 45 45 45 45 45	136.9906 256.5599 342.1811 541.9392 838.9369 1008.2993 1102.6649 1242.1809 1304.8379 1421.5673 1483.4140 1800.8813 3070.2552 3140.4667

HOCHCCH3CH2CH2OD.Zctpc E(UM062X/Aug-CC-pVTZ) (Hartree): -421.44515262 Electronic state : 2-A Cartesian coordinates (Angs): C -1 06/727 - 2000

rtesian	coordinates	(Angs):	
С	-1.954737	0.702111	-0.066637
С	-1.292319	-0.449834	-0.007600
С	0.197765	-0.675928	0.038772
С	1.099300	0.522071	0.262716
0	2.448422	0.069257	0.503280
0	3.004518	-0.353378	-0.590800

0	-1.493168	1.984059	-0.122603	
Н	-3.036633	0.701284	-0.068602	
С	-2.079754	-1.732002 -1.381335	0.012289	
Н	0.399791	-1.381335	0.850752	
Н	0.521164	=1.1/6/00	-0.878264	
Н	1.155607	1.183685	-0.603865	
Н	1.155607 0.836007 -0.546872 -3.150674	1.076985 2.014117 -1.546910 -2.301120 -2.368020	1.162625	
H	-0.546872	2.014117	-0.268205	
H	-3.150674	-1.546910	-0.040197	
H	-1.874075	-2.301120	0.921577	
H	-1.804015	-2.368020	-0.832066	
	constants (G	Hz): 3.21700	00 1.1150700	0.8728000
		equencies (cm-1		
	4172	78.36		123.7774
170.		196.92		227.9818
287.		320.17		343.9952
406.		474.03	16	574.1455
604.		791.24		883.9768
921.	8576	975.57		1005.4773
1051.		1083.79		1123.9663
1173.		1183.59		1246.7477
1278.		1303.15		1346.0534
1355.		1411.88		1419.2780
1434.		1483.01		1487.6386
1504.		1515.77		1779.0413
3042.		3047.00		3065.3448
3076.		3095.31		3140.2386
3146.		3213.11		3925.5280
Zero-point	correction (Hartree): 0.139	759	
	2CH2OO.Zctpt			
			44004074	
		Hartree): -421.	44961874	
	state : 2-A	• `		
Cartesian	coordinates (Angs):	0 120560	
C	-1.910461	0.687968 -0.468402 -0.658194	-0.132568	
C	-1.2/9210	-0.466402	0.020212	
c	1.080153		0.265105 0.189292	
0	2.452055	0.569106 0.165698	0.189292	
0	2.935128	-0.475134	-0.603425	
0	-1.293149	1.911294	-0.076811	
Н	-2.980286		-0.304352	
C	-2.063894	0.712591 -1.748177	-0.033569	
н	0.327699	-1.125570	1.246155	
н	0.572150 1.037631 0.876641 -1.926284 -3.124880	-1 379256	-0.464639	
н	1.037631	-1.379256 1.055505	-0.781581	
н	0.876641	1.290249	0.974713	
н	-1.926284	2.602984	-0.272360	
Н	-3.124880	-1.566021	-0 105353	
н	-1.952764	-2.308170 -2.390990	0.897707	
Н	-1.699699	-2.390990	-0.837673	
Rotational	constants (G	Hz): 3.18922	00 1.1588400	0.8959600
		equencies (cm-1		
	7291	- 89.35		133.3168
169.	8388	185.66		216.9190
265.	2060	311.71	55	345.4390
397.	6089	456.97	92	567.6594
604.	5898	790.82	03	878.8482
888.	6487	966.65	99	1004.5028
1046.	3952	1088.07	18	1117.8057
1174.		1201.12		1238.9297
1268.		1294.47		1332.8919
1353.		1407.43		1422.2608
1431.		1481.96		1483.7375
1493.		1504.67		1803.5656
3037.		3048.17		3074.2592
3098.		3123.77		3140.1703
3183.		3189.76		3920.7129
∠ero-point	correction (Hartree): 0.139	584	
unquaguaatu	201200 7			
	2CH200.Zgmmc			
		Hartree) - 421	45072057	

E(UM062X/Aug-CC-pVTZ) (Hartree): -421.45072057 Electronic state : 2-A Cartesian coordinates (Angs):

coordinates	(Angs):	
1.989804	0.208706	-0.313793
0.826097	0.596713	0.196926
-0.065618	-0.359934	0.947609
-0.945036	-1.198469	0.032037
-1.823393	-0.354934	-0.746128
-2.718326	0.210818	0.003761
2.543784	-1.034946	-0.234980
2.629282	0.883352	-0.866545
0.339780	2.005975	0.026131
0.509180	-1.048789	1.575217
-0.716760	0.191344	1.626975
-0.361834	-1.730557	-0.718451
-1.574360	-1.891379	0.589167
2.003592	-1.606928	0.316729
-0.624440	2.029662	-0.484220
1.047187	2.600169	-0.550200
0.201475	2.487689	0.996649
	$\begin{array}{c} 1.989804\\ 0.826097\\ -0.065618\\ -0.945036\\ -1.823393\\ -2.718326\\ 2.543784\\ 2.629282\\ 0.339780\\ 0.509180\\ -0.716760\\ -0.361834\\ -1.574360\\ 2.003592\\ -0.624440\\ 1.047187\end{array}$	$\begin{array}{ccccc} 1.989804 & 0.208706 \\ 0.826097 & 0.5596713 \\ -0.065618 & -0.359934 \\ -0.945036 & -1.198469 \\ -1.823393 & -0.554934 \\ -2.718326 & 0.210818 \\ 2.543784 & -1.034946 \\ 2.629282 & 0.883352 \\ 0.339780 & 2.005975 \\ 0.509180 & -1.048789 \\ -0.716760 & 0.191344 \\ -0.361834 & -1.730557 \\ -1.574360 & -1.891379 \\ 2.003592 & -1.606928 \\ -0.624440 & 2.029662 \\ 1.047187 & 2.600169 \end{array}$

Rotational const	ants (GI	lz): 3.35596	00 1.2984200	1.0556100
Vibrational harm	onic fre	equencies (cm-1):	
40.9393		66.72		142.3623
169.4739		193.38	83	289.2887
302.5363		332.51	90	387.9733
421,2621		534.27	35	570,9138
613.4048		790.21		848.8792
917.2383		948.13		1009.7677
1031.0112		1071.83		1097.2237
1177.1280		1189.86		1239.8074
1266.6471		1299.35		1313.3219
1364.8695		1399.95		1410.5359
1423.9707		1481.65		1410.3339
1423.9707		1504.02		1772.4866
3041.5945		3051.18		3087.2260
3106.0248		3108.30		3140.4678
3149.7913		3219.94		3871.8849
Zero-point corre	ction (I	Hartree): 0.139	837	
HOCHCCH3CH2CH2OO				
E(UM062X/Aug-CC-		Hartree): -421.	45252662	
Electronic state				
Cartesian coordi				
	37512	-0.188903	-0.323205	
	05674		0.203909	
	70602	0.296764	1.002205	
C -0.9	12154	1.199539	0.117663	
0 -1.7	70587	0.420154	-0.748972	
0 -2.6	92514	-0.194761	-0.074327	
0 2.3	32130	1.115667	-0.158502	
Н 2.5	92745	-0.818658	-0.913257	
C 0.3	45735	-2.044789	0.001752	
Н -0.7	36259	-0.273491	1.650451	
	40127	0.946490	1.631171	
	56161	1.858637	0.698149	
	90957	1.773311	-0.566664	
	07424	1.243071	-0.526465	
	36027	-2.554879	0.961179	
	48398	-2.611123	-0.608111	
	40390 30563	-2.066941	-0.485989	
Rotational const				1 0000000
Vibrational harm				1.0009000
	onic iit			140 7200
42.8964		65.61		142.7389
167.1418		189.31		227.3757
288.6729		320.22		354.3743
391.2909		531.70		574.5252
617.5566		798.67		848.1971
878.3959		950.09		1009.2751
1028.4883		1072.75		1100.3847
1182.1118		1197.75		1226.2701
1262.8379		1299.13		1318.7714
1362.3503		1390.75	42	1407.4201
1423.0941		1474.47	08	1481.9141
1491.8754		1503.01	81	1794.6668
3050.6164		3075.44	55	3095.1329
3105.4278		3124.12		3136.8179
3163.0238		3188.83		3919.8657
Zero-point corre	ction (H			

HOCHCCH3CH2CH2OO.Zgmpc

E(UM062X/Aug-CC-pVTZ) (Hartree): -421.44933493 Electronic state : 2-A

coordinates	(Angs):		
1.782933	0.110969	-0.461481	
0.787914	0.564110	0.293452	
-0.004858	-0.353506	1.188551	
-1.119576	-1.100004	0.464262	
-2.097280	-0.166343	-0.034011	
-1.863617	0.176104	-1.265665	
2.230116	-1.173930	-0.541764	
2.351128	0.759979	-1.113582	
0.402348	2.013945	0.272419	
0.633315	-1.104711	1.666413	
-0.447622	0.220846	2.003959	
-0.752162	-1.663208	-0.392318	
-1.670244	-1.749300	1.143820	
1.742706	-1.737215	0.064959	
1.019339	2.575114	-0.427427	
0.518723	2.460585	1.262732	
-0.641492	2.138175	-0.020258	
constants ((GHz): 2.7294700	1.4523500	1.2564800
l harmonic f	frequencies (cm-1):		
7034	88.8848		105.7465
7326	194.4482		263.3324
1944	342.2144		378.2690
1903	528.8116		569.2579
0069	779.9811		872.6524
2761	938.0512		1019.9914
1814	1069.0318		1087.0051
5739	1191.8773		1236.3051
3935	1300.3856		1329.8438
	coordinates 1.782933 0.787914 -0.004858 -1.119576 -2.09726 -2.09726 0.402348 0.633315 -0.447622 -0.752162 -0.752162 -1.670244 1.742706 1.019339 0.518723 -0.641492 constants 1 harmonic 1 7034 7034 7034 7326 1903 0069 2761 1814 5739	0.787914 0.564110 -0.004858 -0.353506 -1.119576 -1.100004 -2.097280 -0.166343 -1.863617 0.176104 2.230116 -1.173930 2.351128 0.759979 0.402348 2.013945 0.633315 -1.104711 -0.447622 0.220846 -0.752162 -1.663208 -1.670244 -1.73920 1.742706 -1.737215 1.019339 2.575114 0.518723 2.460585 -0.641492 2.138175 constants (GHz): 2.7294700 1 harmonic frequencies (cm-1): 7034 88.8846 7326 194.4482 1944 342.2144 1903 528.8116 0069 779.9811 2761 938.0512 1814 1069.0318 5739 1191.8773	coordinates (Angs): 1.782933 0.110969 -0.461481 0.787914 0.564110 0.293452 -0.004858 -0.353506 1.188551 -1.119576 -1.10004 0.464262 -2.097280 -0.166343 -0.034011 -1.863617 0.176104 -1.265665 2.30116 -1.173930 -0.541764 2.351128 0.759979 -1.113582 0.402348 2.013945 0.272419 0.633315 -1.104711 1.666413 -0.447622 0.203859 -0.392318 -1.670244 -1.749300 1.143820 1.742706 -1.737215 0.664959 1.019339 2.575114 -0.427427 0.518723 2.460585 1.262732 -0.641492 2.138175 -0.020258 constants (GHz): 2.7294700 1.4523500 1 harmonic frequencies (cm-1): 7034 88.8848 7326 194.4482 1944 903 528.8116 00699

1370.3998				
	3	1391.7892		1410.7006
1423.2240		1481.1253		1483.1346
1491.9566		1502.5607		1774.5235
3036.026:		3048.8346		3086.6194
3098.1440		3104.4574		3141.0885
		3221.7205		
3151.2493		(Hartree): 0.13969		3877.9113
Dero point co	110001011	(10101000). 0.10000	0	
HOCHCCH3CH2CH2	200 Zampt			
		(Hartree): -421.45	1/130/10	
Electronic sta			143242	
Cartesian coor			-0.456171	
		0.063987		
	0.779185 0.011417	0.601911	0.284741	
C -0	5.011417	-0.262962	1.230502	
	1.095726		0.528296	
	2.080353		-0.047689	
	1.816170		-1.286838	
	2.025882		-0.377320	
	2.322426		-1.160931	
C (0.431283	2.055253	0.184803	
H (0.645789	-0.982963	1.721704	
Н -0	0.471362		2.006168	
Н -0	0.687958	-1.672298	-0.278096	
Н -:	1.653186		1.232423	
	2.762741		-0.951833	
Н :	1.056551	2.565317	-0.546653	
Н	0.559200	2.551269	1.149607	
Н -0	0.611754	2.551269 2.182851	-0.110643	
		(GHz): 2.6594900		1.2947300
		requencies (cm-1):		
45.6868		87.5472		103.4694
176.4799		193.2789		234.0679
281.1618		330.6672		348.3348
397.9300		526,6332		570.6983
607.373		787.0443		870.6459
876.5100		939.9320		1016.1217
		1070.4997		1088.9494
1035.2074		1198.2857		1234.1057
1242.893		1310.5007		1325.2313
1366.377		1382.6238		1408.4118
1421.3718		1472.8623		1481.4155
1485.982		1501.6823		1796.0196
3048.6422		3067.6456		3095.2545
3103.2459		3114.5449		3137.1026
3164.9746		3192.3371		3920.0508
Zero-point com	rrection	(Hartree): 0.13952	1	
waawaawaawaaw				
HOCHCCH3CH2CH2				
			065 000	
E(UM062X/Aug-0	CC-pVTZ)	(Hartree): -421.44	965828	
E(UM062X/Aug-(Electronic sta	CC-pVTZ) ate : 2-4	(Hartree): -421.44	965828	
E(UM062X/Aug-(Electronic sta Cartesian coor	CC-pVTZ) ate : 2-4 rdinates	(Hartree): -421.44 (Angs):		
E(UM062X/Aug-C Electronic sta Cartesian coor C	CC-pVTZ) ate : 2-A rdinates 1.939070	(Hartree): -421.44 (Angs): -0.129593	-0.510460	
E(UM062X/Aug-C Electronic sta Cartesian coor C C	CC-pVTZ) ate : 2-4 rdinates 1.939070 1.011908	(Hartree): -421.44 (Angs): -0.129593 0.552033	-0.510460 0.154141	
E(UM062X/Aug-C Electronic sta Cartesian coor C : C : C :	CC-pVTZ) ate : 2- <i>H</i> rdinates 1.939070 1.011908 0.089828	(Hartree): -421.44 (Angs): -0.129593 0.552033 -0.124896	-0.510460 0.154141 1.137626	
E(UM062X/Aug-C Electronic sta Cartesian coor C : C : C : C : C : C : C : C :	CC-pVTZ) ate : 2-A rdinates 1.939070 1.011908 0.089828 1.102311	(Hartree): -421.44 (Angs): -0.129593 0.552033 -0.124896 -0.796531	-0.510460 0.154141 1.137626 0.478876	
E(UM062X/Aug-C Electronic sta Cartesian coor C : C : C : C : C : C : C : C : C : C :	CC-pVTZ) ate : 2-A rdinates 1.939070 1.011908 0.089828 1.102311 1.901160	(Hartree): -421.44 (Angs): -0.129593 0.552033 -0.124896 -0.796531 0.241346	-0.510460 0.154141 1.137626 0.478876 -0.129589	
E(UM062X/Aug- Electronic star Cartesian coor C : C : C : C : C : C : C : C : C : C :	CC-pVTZ) ate : 2-A rdinates 1.939070 1.011908 0.089828 1.102311 1.901160 2.928763	(Hartree): -421.44 (Angs): -0.129593 0.552033 -0.124896 -0.796531 0.241346 -0.251629	-0.510460 0.154141 1.137626 0.478876 -0.129589 -0.747865	
E(UM062X/Aug-(Electronic sta Cartesian coor C C C C C C C - D - O - C C	CC-pVTZ) ate : 2-A rdinates 1.939070 1.011908 0.089828 1.102311 1.901160 2.928763 2.204870	(Hartree): -421.44 (Angs): -0.129593 0.552033 -0.124896 -0.796531 0.241346 -0.251629 -1.462661	-0.510460 0.154141 1.137626 0.478876 -0.129589 -0.747865 -0.411107	
E(UM062X/Aug-(Electronic sta Cartesian coor C C C C C C C O O O H 2	CC-pVTZ) ate : 2-A rdinates 1.939070 1.011908 0.089828 1.102311 1.901160 2.928763 2.204870 2.596994	(Hartree): -421.44 (Angs): -0.129593 0.552033 -0.124896 -0.796531 0.241346 -0.251629 -1.462661 0.343679	-0.510460 0.154141 1.137626 0.478876 -0.129589 -0.747865 -0.411107 -1.226528	
E(UMO62X/Aug-C Electronic sta Cartesian coor C 2 C 2 C 2 C 2 C 2 C 2 C 2 C 2 C 2 C 2	CC-pVTZ) ate : 2-A rdinates 1.939070 1.011908 0.089828 1.102311 1.901160 2.928763 2.204870 2.596994 0.832012	(Hartree): -421.44 (Angs): -0.129593 0.552033 -0.124896 -0.796531 0.241346 -0.251629 -1.462661 0.343679 2.025207	-0.510460 0.154141 1.137626 0.478876 -0.129589 -0.747865 -0.411107 -1.226528 -0.065783	
E(UM062X/Aug-(Electronic sta Cartesian coor C : C : C : C : C : C : C : C : C : C :	CC-pVTZ) ate : 2- <i>I</i> rdinates 1.939070 1.011908 0.089828 1.102311 1.901160 2.928763 2.204870 2.204870 2.596994 0.832012 0.613282	(Hartree): -421.44 (Angs): -0.129593 0.552033 -0.124896 -0.796531 0.241346 -0.251629 -1.462661 0.343679 2.025207 -0.886342	$\begin{array}{c} -0.510460\\ 0.154141\\ 1.137626\\ 0.478876\\ -0.129589\\ -0.747865\\ -0.411107\\ -1.226528\\ -0.065783\\ 1.724394 \end{array}$	
E(UM062X/Aug-(Electronic sta Cartesian coor C C C C C C C C - O - O - C C H C C C H C C H - C C	CC-pVTZ) ate : 2-J rdinates 1.939070 1.011908 0.089828 1.102311 1.901160 2.928763 2.204870 2.596994 0.832012 0.613282 0.277367	(Hartree): -421.44 (Angs): -0.129593 0.552033 -0.124896 -0.796531 0.241346 -0.251629 -1.462661 0.343679 2.025207 -0.886342 0.604850	-0.510460 0.154141 1.137626 0.478876 -0.129589 -0.747865 -0.411107 -1.226528 -0.065783 1.724394 1.861275	
E(UM062X/Aug-(Electronic sta Cartesian coor C 2 C 2 C 2 C 2 C 2 C 2 C 2 C 2 C 2 C 2	CC-pVTZ) ate : 2-J rdinates 1.930070 1.011908 0.088828 1.102311 1.901160 2.928763 2.204870 2.596994 0.832012 0.613282 0.277367 0.277367	(Hartree): -421.44 (Angs): -0.129593 0.552033 -0.124896 -0.796531 0.241346 -0.251629 -1.462661 0.343679 2.025207 -0.886342 0.604850 -1.479880	-0.510460 0.154141 1.137626 0.478876 -0.129589 -0.747865 -0.411107 -1.226528 -0.065783 1.724394 1.861275 -0.317169	
E(UM062X/Aug-(Electronic sta Cartesian coor C : C : C : C : C : C : C : C : C : C :	CC-pVTZ) ate: 2-4 dinates 1.939070 1.011908 0.089828 1.102311 1.901160 2.928763 2.204870 2.556994 0.832012 0.613282 0.277367 0.805748 1.739491	(Hartree): -421.44 (Angs): -0.129593 0.552033 -0.124896 -0.796531 0.241346 -0.251629 -1.462661 0.343679 2.025207 -0.886342 0.604850 -1.479880 -1.315071	$\begin{array}{c} -0.510460\\ 0.154141\\ 1.137626\\ 0.478876\\ -0.129589\\ -0.747865\\ -0.411107\\ -1.226528\\ -0.065783\\ 1.724394\\ 1.861275\\ -0.317169\\ 1.194778 \end{array}$	
E(UM062X/Aug-(Electronic sta Cartesian coor C : C : C : C : C : C : C : C : C : C :	CC-pVTZ) ate : 2-J rdinates 1.930070 1.011908 0.088828 1.102311 1.901160 2.928763 2.204870 2.596994 0.832012 0.613282 0.277367 0.277367	(Hartree): -421.44 (Angs): -0.129593 0.552033 -0.124896 -0.796531 0.241346 -0.251629 -1.462661 0.343679 2.025207 -0.886342 0.604850 -1.479880	-0.510460 0.154141 1.137626 0.478876 -0.129589 -0.747865 -0.411107 -1.226528 -0.065783 1.724394 1.861275 -0.317169	
E(UM062X/Aug-(Electronic sta Cartesian coor C C C C C C C C C C C C C C C C C C C	CC-pVTZ) ate: 2-4 dinates 1.939070 1.011908 0.089828 1.102311 1.901160 2.928763 2.204870 2.556994 0.832012 0.613282 0.277367 0.805748 1.739491	(Hartree): -421.44 (Angs): -0.129593 0.552033 -0.124896 -0.796531 0.241346 -0.251629 -1.462661 0.343679 2.025207 -0.886342 0.604850 -1.479880 -1.315071	$\begin{array}{c} -0.510460\\ 0.154141\\ 1.137626\\ 0.478876\\ -0.129589\\ -0.747865\\ -0.411107\\ -1.226528\\ -0.065783\\ 1.724394\\ 1.861275\\ -0.317169\\ 1.194778 \end{array}$	
E(UM062X/Aug-(Electronic sta Cartesian coor C 2 C 2 C 2 C 2 C 2 C 2 C 2 C 2 C 2 C 2	CC-pVT2) ate : 2-4 dinates 1.939070 1.011908 0.089828 1.102311 1.901160 2.928763 2.204870 2.596994 0.832012 0.613282 0.277367 0.805748 1.739491 1.645233	(Hartree): -421.44 (Angs): -0.129593 0.552033 -0.124896 -0.796531 0.241346 -0.251629 -1.462661 0.343679 2.025207 -0.886342 0.604850 -1.479880 -1.315071 -1.868477 2.248067 2.401156	-0.510460 0.154141 1.137626 0.478876 -0.129589 -0.747865 -0.411107 -1.226528 -0.065783 1.724394 1.861275 -0.317169 1.194778 0.256231	
E(UM062X/Aug-(Electronic st Cartesian coor C : C : C : C : C : C : C : C : C : C :	CC-pVTZ) ate : 2-J dinates 1.939070 1.011908 0.088828 1.102311 1.901160 2.928763 2.204870 2.596994 0.832012 0.613282 0.277367 0.805748 1.739491 1.645233 0.181116	(Hartree): -421.44 (Angs): -0.129593 0.552033 -0.124896 -0.796531 0.241846 -0.251629 -1.462661 0.343679 2.025207 -0.886342 0.60450 -1.479880 -1.315071 -1.868477 2.248067	-0.510460 0.154141 1.137626 0.478876 -0.129589 -0.747865 -0.411107 -1.226528 -0.065783 1.724394 1.861275 -0.317169 1.194778 0.256231 -0.403871	
E(UM062X/Aug-(Electronic st Cartesian coor C : C : C : C : C : C : C : C : C : C :	CC-pVTZ) ate : 2-J dinates 1.939070 1.011908 0.088628 1.102311 1.901160 2.928763 2.204870 2.596994 0.832012 0.932012 0.93200000000000000000000000000000000000	(Hartree): -421.44 (Angs): -0.129593 0.552033 -0.124896 -0.796531 0.241346 -0.251629 -1.462661 0.343679 2.025207 -0.886342 0.604850 -1.479880 -1.315071 -1.868477 2.248067 2.4401156 2.578250	$\begin{array}{c} -0.510460\\ 0.154141\\ 1.137626\\ 0.478876\\ -0.129589\\ -0.747885\\ -0.41107\\ -1.226528\\ -0.065783\\ 1.724394\\ 1.861275\\ -0.317169\\ 1.194778\\ 0.256231\\ -0.403871\\ -0.809499\\ 0.862484 \end{array}$	1.0238900
E(UM062X/Aug-C Electronic sta Cartesian coor C : C : C : C : C : C : C : C : C : C :	CC-pVTZ) atte : 2-1/ rdinates 1.939070 1.011908 0.089828 1.102311 1.901160 2.928763 2.204870 2.596994 0.832012 0.613282 0.613282 0.277367 0.277367 1.645233 0.181116 1.645233 0.181116 1.532750 0.592846 0.532750	(Hartree): -421.44 (Angs): -0.129593 0.552033 -0.124896 -0.796531 0.241346 -0.251629 -1.462661 0.343679 2.025207 -0.886342 0.604850 -1.479880 -1.315071 -1.868477 2.248067 2.4401156 2.578250	-0.510460 0.154141 1.137626 0.478876 -0.129589 -0.747865 -0.411107 -1.226528 -0.065783 1.724394 1.861275 -0.317169 1.194778 0.256231 -0.403871 -0.809499 0.862484 1.2180800	1.0238900
E(UM062X/Aug-C Electronic sta Cartesian coor C : C : C : C : C : C : C : C : C : C :	CC-pVTZ) atte : 2-2- rdinates 1.939070 1.011908 0.089828 1.102311 1.901160 2.928763 2.204870 2.596994 0.832012 0.613282 0.277367 0.805748 1.739491 1.645233 0.181116 1.532750 0.92846 astants ((Hartree): -421.44 (Angs): -0.129593 0.552033 -0.124896 -0.796531 0.241346 -0.251629 -1.462661 0.343679 2.025207 -0.886342 0.60450 -1.479880 -1.315071 -1.868477 2.248067 2.401156 2.578250 (GHz): 3.0103600	$\begin{array}{c} -0.510460\\ 0.154141\\ 1.137626\\ 0.478876\\ -0.129589\\ -0.747865\\ -0.411107\\ -1.226528\\ -0.065783\\ 1.724394\\ 1.861275\\ -0.317169\\ 1.194778\\ 0.256231\\ -0.403871\\ -0.403871\\ -0.809499\\ 0.862484\\ 1.2180800\end{array}$	1.0238900 119.9922
E(UM062X/Aug-(Electronic st Cartesian coor C : C : C : C : C : C : C : C : C : C :	CC-pVTZ) ate : 2-4 dinates 1.939070 1.011908 0.088628 1.102311 1.901160 2.928763 2.204870 2.596894 0.832012 0.9328012 0.9328000000000000000000000000000000000000	(Hartree): -421.44 (Angs): -0.129593 0.552033 -0.124896 -0.796531 0.241346 -0.251629 -1.462661 0.343679 2.025207 -0.886342 0.604850 -1.479880 -1.315071 -1.868477 2.248067 2.401156 2.578250 (GHz): 3.01036001 (Fequencies (cm-1):	-0.510460 0.154141 1.137626 0.478876 -0.129589 -0.747865 -0.411107 -1.226528 -0.065783 1.724394 1.861275 -0.317169 1.194778 0.256231 -0.403871 -0.809499 0.862484 1.2180800	
E(UM062X/Aug-(Electronic sta Cartesian coor C : C : C : C : C : C : C : C : C : C :	CC-pVTZ) atte : 2-2- rdinates 1.933070 1.011908 0.089828 1.102311 1.901160 2.928763 2.204870 2.596994 0.832012 0.613282 0.613282 0.613282 0.277367 0.277367 1.645233 0.181116 1.532750 0.992846 0.333846 0.334846 0.334846 0.334846 0.334846 0.334846 0.334846 0.334846 0.334846 0.334846 0.334846 0.334846 0.334846 0.3348466 0.334846666666666666666666666666666666666	(Hartree): -421.44 (Angs): -0.129593 0.552033 -0.124896 -0.796531 0.241346 -0.251629 -1.462661 0.343679 2.025207 -0.886342 0.604850 -1.315071 -1.868477 2.248067 2.401156 2.578250 (GHz): 3.0103600 'requencies (cm-1): 75.5142	-0.510460 0.154141 1.137626 0.478876 -0.129589 -0.747865 -0.411107 -1.226528 -0.065783 1.724394 1.861275 -0.317169 1.194778 0.256231 -0.403871 -0.809499 0.862484 1.2180800	119.9922
E(UM062X/Aug-C Electronic st Cartesian coor C 2 C 2 C 2 C 2 C 2 C 2 C 2 C 2 C 2 C 2	CC-pVTZ) atte : 2-2- rdinates 1.939070 1.011908 0.089828 1.102311 1.901160 02.928763 2.204870 2.204870 2.204870 2.3685748 1.739491 1.645233 0.181116 1.532750 0.992846 armonic 1 2 3	(Hartree): -421.44 (Angs): -0.129593 0.552033 -0.124896 -0.796531 0.241346 -0.251629 -1.462661 0.343679 2.025207 -0.886342 0.60450 -1.479880 -1.315071 -1.868477 2.248067 2.401156 2.578250 GHz): 3.0103600 requencies (cm-1): 75.5142 195.7565	-0.510460 0.154141 1.137626 0.478876 -0.129589 -0.747865 -0.411107 -1.226528 -0.065783 1.724394 1.861275 -0.317169 1.194778 0.256231 -0.403871 -0.403871 -0.809499 0.862484 1.2180800	119.9922 273.3382
E(UM062X/Aug-C Electronic sta Cartesian coor C 2 C 2 C 2 C 2 C 2 C 2 C 2 C 2 C 2 C 2	CC-pVTZ) ate: 2-f rdinates 1.939070 1.011908 2.088928 1.102311 1.901160 2.928763 2.204870 2.596994 0.832012 0.832012 0.832012 0.832012 0.832012 0.832012 0.832012 0.832012 0.832012 0.83211 1.645233 0.181116 1.532750 0.992846 nstants (armonic f 2 3 3	(Hartree): -421.44 (Angs): -0.129593 0.552033 -0.124896 -0.796531 0.241346 -0.251629 -1.462661 0.343679 2.025207 -0.886342 0.604850 -1.315071 -1.868477 2.24067 2.578250 (GHz): 3.0103600 requencies (cm-1): 75.5142 195.7565 314.9211	-0.510460 0.154141 1.137626 0.478876 -0.129589 -0.747865 -0.411107 -1.226528 -0.065783 1.724394 1.861275 -0.317169 1.194778 0.256231 -0.403871 -0.809499 0.862484 1.2180800	119.9922 273.3382 381.6568
E(UM062X/Aug-C Electronic sta Cartesian coor C : C : C : C : C : C : C : C : C : C :	CC-pVTZ) atte : 2-2- rdinates 1.938070 1.011908 0.089828 1.102311 1.901160 2.928763 2.204870 2.596994 0.832012 0.613282	(Hartree): -421.44 (Angs): -0.129593 0.552033 -0.124896 -0.796531 0.241346 -0.251629 -1.462661 0.343679 2.025207 -0.886342 0.604850 -1.315071 -1.868477 2.248067 2.401156 2.578250 (GHz): 3.0103600 requencies (cm-1): 75.5142 195.7565 314.9211 489.2844	-0.510460 0.154141 1.137626 0.478876 -0.129589 -0.747865 -0.411107 -1.226528 -0.065783 1.724394 1.861275 -0.317169 1.194778 0.256231 -0.403871 -0.809499 0.862484 1.2180800	119.9922 273.3382 381.6568 577.5848
E(UM062X/Aug-C Electronic st Cartesian coor C 2 C 2 C 2 C 2 C 2 C 2 C 2 C 2 C 2 C 2	CC-pVTZ) atte : 2-2- rdinates 1.939070 1.011908 0.089828 1.102311 1.901160 02.928763 2.204870 2.204870 2.204870 2.3080748 1.932940 1.645233 0.181116 1.532750 0.992846 armonic 1 2 3 4 9 9	(Hartree): -421.44 (Angs): -0.129593 0.552033 -0.124896 -0.796531 0.241846 -0.251629 -1.462661 0.343679 2.025207 -0.886342 0.60450 -1.479880 -1.315071 -1.868477 2.248067 2.401156 2.578250 GHz): 3.0103600 requencies (cm-1): 75.5142 195.7565 314.9211 489.2844 786.1280	-0.510460 0.154141 1.137626 0.478876 -0.129589 -0.747865 -0.411107 -1.226528 -0.065783 1.724394 1.861275 -0.317169 1.194778 0.256231 -0.403871 -0.809499 0.862484 1.2180800	119.9922 273.3382 381.6568 577.5848 841.5853
E(UM062X/Aug-C Electronic sta Cartesian coor C : C : C : C : C : C : C : C : C : C :	CC-pVTZ) ate: 2-/ rdinates 1.939070 1.011908 2.088828 1.102311 1.901160 2.928763 2.204870 2.596994 0.832012 0.832012 0.832012 0.832012 0.832012 0.832745 1.739491 1.645233 0.181116 0.181116 0.181116 2.592750 0.992846 sstants (armonic f 2 3 4 9 9	(Hartree): -421.44 (Angs): -0.129593 0.552033 -0.124896 -0.796531 0.241346 -0.251629 -1.462661 0.343679 2.025207 -0.886342 0.604850 -1.479880 -1.315071 -1.868477 2.24067 2.578250 (GHz): 3.0103600 requencies (cm-1): 75.5142 195.7565 314.9211 489.2844 786.1280 977.9475	-0.510460 0.154141 1.137626 0.478876 -0.129589 -0.747865 -0.411107 -1.226528 -0.065783 1.724394 1.861275 -0.317169 1.194778 0.256231 -0.403871 -0.809499 0.862484 1.2180800	119.9922 273.3382 381.6568 577.5848 841.5853 1025.9881
E(UM062X/Aug-C Electronic sta Cartesian coor C : C : C : C : C : C : C : C : C : C :	CC-pVTZ) atte : 2-2- rdinates 1.938070 1.011908 0.089828 1.102311 1.901160 2.928763 2.204870 2.596994 0.832012 0.613282 0.613282 0.613282 0.613282 0.613282 0.613282 0.613283 0.181116 1.532750 0.992846 0.875750 0.992846 0.875750 0.992846 0.875750 0.992846 0.875750 0.992846 0.875750 0.992846 0.875750 0.992846 0.875750 0.992846 0.875750 0.992846 0.875750 0.992846 0.875750 0.992846 0.9999 0.99940 0.99940000000000	(Hartree): -421.44 (Angs): -0.129593 0.552033 -0.124896 -0.796531 0.241346 -0.251629 -1.462661 0.343679 2.025207 -0.886342 0.604850 -1.315071 -1.868477 2.248067 2.401156 2.578250 (GHz): 3.0103600 (requencies (cm-1): 75.5142 195.7565 314.9211 489.2844 786.1280 977.9475 1070.3287	-0.510460 0.154141 1.137626 0.478876 -0.129589 -0.747865 -0.411107 -1.226528 -0.065783 1.724394 1.861275 -0.317169 1.194778 0.256231 -0.403871 -0.809499 0.862484 1.2180800	119.9922 273.3382 381.6568 577.5848 841.5853 1025.9881 1087.9050
E(UM062X/Aug-C Electronic st Cartesian coor C : C : C : C : C : C : C : C : C : C :	CC-pVTZ) atte : 2-2- rdinates 1.939070 1.011908 0.089828 1.102311 1.901160 0.2928763 2.204870 2.5596994 0.832012 0.613282 0.277367 0.805748 1.739491 1.645233 0.181116 1.532750 0.992846 nartants 1.63282 0.992846 nartants 1.63282 0.992846 nartants 1.63282 0.992846 nartants 1.63282 0.992846 nartants 1.63282 0.992846 nartants 1.63282 0.992846 nartants 1.63282 0.992846 0.83282 0.992846 0.83382 0.992846 0.83382 0.992846 0.83382 0.992846	(Hartree): -421.44 (Angs): -0.129593 0.552033 -0.124896 -0.796531 0.241846 -0.251629 -1.462661 0.343679 2.025207 -0.886342 0.604850 -1.479880 -1.315071 -1.868477 2.248067 2.401156 2.578250 GHz): 3.0103600 requencies (cm-1): 75.5142 195.7565 314.9211 489.2844 786.1280 977.9475 1070.3287 1196.4185	-0.510460 0.154141 1.137626 0.478876 -0.129589 -0.747865 -0.411107 -1.226528 -0.065783 1.724394 1.861275 -0.317169 1.194778 0.256231 -0.403871 -0.809499 0.862484 1.2180800	119.9922 273.3382 381.6568 577.5848 841.5853 1025.9881 1087.9050 1244.8787
E(UM062X/Aug-C Electronic sta Cartesian coor C : C : C : C : C : C : C : C : C : C :	CC-pVTZ) atte : 2-2- rdinates 1.939070 1.011908 2.08828 1.102311 1.901160 2.928763 2.204870 2.596994 0.832012 0.832012 0.832012 0.83274 0.83274 0.805748 1.739491 1.645233 0.181116 1.532750 0.992846 nstants (armonic f 2 3 3 4 9 9 4	(Hartree): -421.44 (Angs): -0.129593 0.552033 -0.124896 -0.796531 0.241346 -0.251629 -1.462661 0.343679 2.025207 -0.886342 0.604850 -1.479880 -1.315071 -1.868477 2.248067 2.401156 2.578250 (GHz): 3.0103600 requencies (cm-1): 75.5142 195.7565 314.9211 489.2844 786.1280 977.9475 1070.3287 1196.4185 1294.6012 1402.7677	-0.510460 0.154141 1.137626 0.478876 -0.129589 -0.747885 -0.411107 -1.226528 -0.065783 1.724394 1.861275 -0.317169 1.194778 0.256231 -0.403871 -0.809499 0.862484 1.2180800	119.9922 273.3382 381.6568 577.5848 841.5853 1025.9881 1087.9050 1244.8787 1306.7742 1410.5180
E(UM062X/Aug-C Electronic st Cartesian coor C 2 C 2 C 2 C 2 C 2 C 2 C 2 C 2 C 2 C 2	CC-pVTZ) atte : 2-2- rdinates 1.938070 1.011908 0.089828 1.102311 1.901160 2.928763 2.204870 2.596994 0.832012 0.613282 0.613282 0.613282 0.613282 0.613282 0.613282 0.613282 0.77367 0.27757 0.277577 0.277577 0.277577 0.277577 0.277577 0.277577 0.277577 0.277577 0.277577 0.277577 0.277577 0.2775777 0.27757777777777777777777777777777777777	(Hartree): -421.44 (Angs): -0.129593 0.552033 -0.124896 -0.796531 0.241346 -0.251629 -1.462661 0.343679 2.025207 -0.886342 0.604850 -1.479880 -1.315071 -1.868477 2.248067 2.401156 2.578250 3.0103600 requencies (cm-1): 75.5142 195.7565 314.9211 489.2844 786.1280 977.9475 1070.3287 1196.4185 1294.6012 1402.7677 1481.9338	-0.510460 0.154141 1.137626 0.478876 -0.129589 -0.747885 -0.411107 -1.226528 -0.065783 1.724394 1.861275 -0.317169 1.194778 0.256231 -0.403871 -0.809499 0.862484 1.2180800	119.9922 273.3382 381.6568 577.5848 841.5853 1025.9881 1087.9050 1244.8787 1306.7742 1410.5180 1491.9293
E (UM062X/Aug-C Electronic sta Cartesian coor C : C : C : C : C : C : C : C : C : C :	CC-pVTZ) atte : 2-2- rdinates 1.939070 1.011908 2.089828 1.102311 1.901160 2.928763 2.204870 2.5596994 0.832012 2.5596994 0.832012 2.5596994 0.832012 0.613282 0.277367 0.277367 0.277367 0.2805748 1.739491 1.645233 0.181116 1.532750 0.992846 nstants (armonic 1 2 3 4 4 9 9 4 4 5 5 5	(Hartree): -421.44 (Angs): -0.129593 0.552033 -0.124896 -0.796531 0.241346 -0.251629 -1.462661 0.343679 2.025207 -0.886342 0.604850 -1.479880 -1.315071 -1.868477 2.240677 2.401156 2.578250 (GHz): 3.0103600 requencies (cm-1): 75.5142 195.7565 314.9211 489.2844 786.1280 977.9475 1070.3287 1196.4185 1294.6012 1402.7677 1481.9338 1505.2994	-0.510460 0.154141 1.137626 0.478876 -0.129589 -0.747885 -0.411107 -1.226528 -0.065783 1.724394 1.861275 -0.317169 1.194778 0.256231 -0.403871 -0.809499 0.862484 1.2180800	119.9922 273.3382 381.6568 577.5848 841.5853 1025.9881 1087.9050 1244.8787 1306.7742 1410.5180 1491.9293 1775.1273
E(UM062X/Aug-C Electronic sta Cartesian coor C : C : C : C : C : C : C : C : C : C :	CC-pVTZ) atte : 2-2- rdinates 1.939070 1.011908 2.08828 1.102311 1.901160 2.928763 2.204870 2.596994 0.832012 0.832012 0.832012 0.832012 0.832748 1.739491 1.645233 0.181116 1.532750 0.992846 astants (astants (astan	(Hartree): -421.44 (Angs): -0.129593 0.552033 -0.124896 -0.796531 0.241346 -0.251629 -1.462661 0.343679 2.025207 -0.886342 0.604850 -1.479880 -1.315071 -1.868477 2.248067 2.401156 2.578250 (GHz): 3.0103600 (GHz): 3.010000 (GHZ): 3.010000 (GHZ): 3.0100000 (GHZ):	-0.510460 0.154141 1.137626 0.478876 -0.129589 -0.747885 -0.411107 -1.226528 -0.065783 1.724394 1.861275 -0.317169 1.194778 0.256231 -0.403871 -0.809499 0.862484 1.2180800	119.9922 273.3382 381.6568 577.5848 841.5853 1025.9881 1087.9050 1244.8787 1306.7742 1410.5180 1491.9293 1775.1273 3078.3368
E(UM062X/Aug-C Electronic st Cartesian coor C : C : C : C : C : C : C : C : C : C :	CC-pVTZ) atte : 2-2- rdinates 1.938070 1.011908 0.089828 1.102311 1.901160 2.928763 2.204870 2.596994 0.832012 0.613282 0.613282 0.613282 0.613282 0.613282 0.613282 0.613282 0.77367 0.27757 0.2922467 0.27757 0.2922467 0.27757 0.2922467 0.27757 0.2922467 0.27757 0.2922467 0.277577 0.277577 0.277577 0.277577 0.2775777 0.27757777777777777777777777777777777777	(Hartree): -421.44 (Angs): -0.129593 0.552033 -0.124896 -0.796531 0.24896 -0.251629 -1.462661 0.343679 2.025207 -0.886342 0.604850 -1.479880 -1.315071 -1.868477 2.248067 2.401156 2.578250 3.0103600 requencies (cm-1): 75.5142 195.7565 314.9211 489.2844 786.1280 977.9475 1070.3287 1196.4185 1294.6012 1402.7677 1481.9338 1505.2994 3050.1255 3105.7877	-0.510460 0.154141 1.137626 0.478876 -0.129589 -0.747885 -0.411107 -1.226528 -0.065783 1.724394 1.861275 -0.317169 1.194778 0.256231 -0.403871 -0.809499 0.862484 1.2180800	119.9922 273.3382 381.6568 577.5848 841.5853 1025.9881 1087.9050 1244.8787 1306.7742 1410.5180 1491.9293 1775.1273 3078.3368 3137.3926
E (UM062X/Aug-C Electronic st Cartesian coor C : C : C : C : C : C : C : C : C : C :	CC-pVTZ) atte : 2-2- rdinates 1.939070 1.011908 2.089828 1.102311 1.901160 2.928763 2.204870 2.5596994 0.832012 2.5596994 0.832012 2.5596994 0.277367 0.277367 0.277367 0.277367 0.2805748 1.739491 1.645233 0.181116 1.532750 0.992846 nstants 0 armonic 1 2 3 4 4 9 9 4 4 5 5 5 5 5 5	(Hartree): -421.44 (Angs): -0.129593 0.552033 -0.124896 -0.796531 0.241346 -0.251629 -1.462661 0.343679 2.025207 -0.886342 0.604850 -1.479880 -1.315071 -1.868477 2.2401156 2.578250 (GHz): 3.0103600 requencies (cm-1): 75.5142 195.7565 314.9211 489.2844 786.1280 977.9475 1070.3287 1196.4165 1294.6012 1402.7677 1481.9338 1505.2994 3050.1255 3105.7877 3219.1818	-0.510460 0.154141 1.137626 0.478876 -0.129589 -0.747865 -0.411107 -1.226528 -0.065783 1.724394 1.861275 -0.317169 1.194778 0.256231 -0.403871 -0.809499 0.862484 1.2180800	119.9922 273.3382 381.6568 577.5848 841.5853 1025.9881 1087.9050 1244.8787 1306.7742 1410.5180 1491.9293 1775.1273 3078.3368
E (UM062X/Aug-C Electronic st Cartesian coor C : C : C : C : C : C : C : C : C : C :	CC-pVTZ) atte : 2-2- rdinates 1.939070 1.011908 2.089828 1.102311 1.901160 2.928763 2.204870 2.5596994 0.832012 2.5596994 0.832012 2.5596994 0.277367 0.277367 0.277367 0.277367 0.2805748 1.739491 1.645233 0.181116 1.532750 0.992846 nstants 0 armonic 1 2 3 4 4 9 9 4 4 5 5 5 5 5 5	(Hartree): -421.44 (Angs): -0.129593 0.552033 -0.124896 -0.796531 0.24896 -0.251629 -1.462661 0.343679 2.025207 -0.886342 0.604850 -1.479880 -1.315071 -1.868477 2.248067 2.401156 2.578250 3.0103600 requencies (cm-1): 75.5142 195.7565 314.9211 489.2844 786.1280 977.9475 1070.3287 1196.4185 1294.6012 1402.7677 1481.9388 1505.2994 3050.1255 3105.7877	-0.510460 0.154141 1.137626 0.478876 -0.129589 -0.747865 -0.411107 -1.226528 -0.065783 1.724394 1.861275 -0.317169 1.194778 0.256231 -0.403871 -0.809499 0.862484 1.2180800	119.9922 273.3382 381.6568 577.5848 841.5853 1025.9881 1087.9050 1244.8787 1306.7742 1410.5180 1491.9293 1775.1273 3078.3368 3137.3926

HOCHCCH3CH2CH2O0.Zgmtt

E(UM062X/Aug-CC-pVTZ) (Hartree): -421.45153725

 $\mathbf{213}$

	state : 2-A			
	coordinates			
C	1.880460		-0.506354	
C	1.011983	0.572220	0.144584	
С	0.096187		1.170887	
С	-1.088956		0.542855	
0	-1.874325 -2.889016		-0.150741	
0	1.966358		-0.759924 -0.260800	
Н	2.549319		-1.261521	
C	0.889736		-0.135028	
н	0.635776		1.756667	
н	-0.265876		1.859021	
н	-0.775125	-1.488032	-0.193238	
н	-1.741217		1.282420	
н	2.681224		-0.771152	
Н	-0.121915		-0.462218	
н	1.588769		-0.907021	
н	1.088445		0.767096	
Rotational		(GHz): 2.9146800		1.0549900
		requencies (cm-1):		
	.7504	72.7486		117.7732
178.	.3161	198.3964		245.1979
285	.7025	300.6185		347.4777
	. 8057	479.9849		582.0684
623	.8398	794.2295		840.9293
	.0195	983.2028		1025.2759
	4252	1075.1355		1088.8214
	.7763	1199.4183		1228.8308
1269	. 4839	1298.6573		1317.1769
1362	. 1365	1396.8202		1406.5667
1421	. 5974	1473.6656		1482.2938
1502	. 4534	1505.0698		1794.8735
3050	.0418	3071.5608		3089.2414
3105	. 2245	3118.0648		3137.4365
	. 1171	3190.2015		3919.1491
Zero-point	correction	(Hartree): 0.13954	1	
	H2CH2OO.Zgpmc			
		(Hartree): -421.45	240759	
Electronic	state : 2-A	L	240759	
Electronio Cartesian	c state : 2-A coordinates	(Angs):		
Electronic Cartesian C	coordinates 1.224405	(Angs): 1.071636	0.115225	
Electronic Cartesian C C	c state : 2-A coordinates 1.224405 1.093779	(Angs): 1.071636 -0.235051	0.115225 -0.098039	
Electronic Cartesian C C C	c state : 2-A coordinates 1.224405 1.093779 0.100153	(Angs): 1.071636 -0.235051 -0.780139	0.115225 -0.098039 -1.085588	
Electronic Cartesian C C C C C	c state : 2-A coordinates 1.224405 1.093779 0.100153 -1.252678	(Angs): 1.071636 -0.235051 -0.780139 -1.100586	0.115225 -0.098039 -1.085588 -0.463721	
Electronic Cartesian C C C C C C O	c state : 2-A coordinates 1.224405 1.093779 0.100153 -1.252678 -1.846708	(Angs): 1.071636 -0.235051 -0.780139 -1.100586 0.122595	0.115225 -0.098039 -1.085588 -0.463721 0.018775	
Electronic Cartesian C C C C C C O O O	c state : 2-A coordinates 1.224405 1.093779 0.100153 -1.252678 -1.846708 -1.626316	(Angs): 1.071636 -0.235051 -0.780139 -1.100586 0.122595 0.305916	0.115225 -0.098039 -1.085588 -0.463721 0.018775 1.289588	
Electronic Cartesian C C C C C C O O O O	<pre>c state : 2-A coordinates 1.224405 1.093779 0.100153 -1.252678 -1.846708 -1.626316 0.501693</pre>	(Angs): 1.071636 -0.235051 -0.780139 -1.100586 0.122595 0.305916 2.068096	0.115225 -0.098039 -1.085588 -0.463721 0.018775 1.289588 -0.462038	
Electronic Cartesian C C C C C O O O H	<pre>c state : 2-A coordinates 1.224405 1.093779 0.100153 -1.252678 -1.846708 -1.626316 0.501693 1.972419</pre>	(Angs): 1.071636 -0.235051 -0.780139 -1.100586 0.122595 0.305916 2.068096 1.462813	0.115225 -0.098039 -1.085588 -0.463721 0.018775 1.289588 -0.462038 0.792974	
Electronic Cartesian C C C C C O O H C	<pre>c state : 2-A coordinates 1.224405 1.093779 0.100153 -1.252678 -1.846708 -1.626316 0.501693 1.972419 1.914167</pre>	(Angs): 1.071636 -0.235051 -0.780139 -1.100586 0.122595 0.305916 2.068096 1.462813 -1.228647	0.115225 -0.098039 -1.085588 -0.463721 0.018775 1.289588 -0.462038 0.792974 0.668231	
Electronic Cartesian C C C C C O O O H	<pre>state : 2-A coordinates 1.224405 1.093779 0.100153 -1.252678 -1.846708 -1.626316 0.501693 1.972419 1.914167 -0.054263</pre>	(Angs): 1.071636 -0.235051 -0.780139 -1.100586 0.122595 0.305916 2.068096 1.462813 -1.228647 -0.084383	0.115225 -0.098039 -1.085588 -0.463721 0.018775 1.289588 -0.462038 0.792974 0.668231 -1.913673	
Electronic Cartesian C C C C C O O O H C H C H	<pre>c state : 2-A coordinates 1.224405 1.093779 0.100153 -1.252678 -1.846708 -1.626316 0.501693 1.972419 1.914167</pre>	(Angs): 1.071636 -0.235051 -0.780139 -1.100586 0.122595 0.305916 2.068096 1.462813 -1.228647 -0.084383 -1.704024	0.115225 -0.098039 -1.085588 -0.463721 0.018775 1.289588 -0.462038 0.792974 0.668231	
Electronic Cartesian C C C C C O O O H H C H H	<pre>c state : 2-A coordinates 1.224405 1.093779 0.100153 -1.252678 -1.846708 -1.626316 0.501693 1.972419 1.914167 -0.054263 0.486521</pre>	(Angs): 1.071636 -0.235051 -0.780139 -1.100586 0.122595 0.305916 2.068096 1.462813 -1.228647 -0.084383 -1.704024 -1.490637	$\begin{array}{c} 0.115225\\ -0.098039\\ -1.08588\\ -0.463721\\ 0.018775\\ 1.289588\\ -0.462038\\ 0.792974\\ 0.668231\\ -1.913673\\ -1.522661 \end{array}$	
Electronic Cartesian C C C C C O O O H H C H H H	<pre>cordinates 1.224405 1.093779 0.100153 -1.252678 -1.846708 -1.626316 0.501693 1.972419 1.914167 -0.054263 0.486521 -1.953299</pre>	(Angs): 1.071636 -0.235051 -0.780139 -1.100586 0.122595 0.305916 2.068096 1.462813 -1.228647 -0.084383 -1.704024 -1.490637 -1.775711	0.115225 -0.098039 -1.085588 -0.463721 0.018775 1.289588 -0.462038 0.792974 0.668231 -1.913673 -1.522661 -1.200553	
Electronic Cartesian C C C C C C O O O H C H H H H H	<pre>cordinates 1.224405 1.093779 0.100153 -1.252678 -1.846708 -1.626316 0.501693 1.972419 1.914167 -0.054263 0.486521 -1.953299 -1.174329</pre>	(Angs): 1.071636 -0.235051 -0.780139 -1.100586 0.122595 0.305916 2.068096 1.462813 -1.228647 -0.084383 -1.704024 -1.490637 -1.775711 1.738532	0.115225 -0.098039 -1.085588 -0.463721 0.018775 1.289588 -0.462038 0.792974 0.668231 -1.913673 -1.522661 -1.200553 0.385619	
Electronic Cartesian C C C C C O O O H C C H H H H H H H H	<pre>cordinates 1.224405 1.093779 0.100153 -1.252678 -1.846708 -1.626316 0.501693 1.972419 1.914167 -0.054263 0.486521 -1.953299 -1.174329 -0.359671 1.276658 2.507277</pre>	(Angs): 1.071636 -0.235051 -0.780139 -1.100586 0.122595 0.305916 2.068096 1.462813 -1.228647 -0.084383 -1.704024 -1.490637 -1.775711 1.778512 -1.891783 -0.729282	0.115225 -0.098039 -1.08588 -0.463721 0.018775 1.289588 -0.462038 0.792974 0.668231 -1.913673 -1.522661 -1.200553 0.385619 -0.737933 1.259108 1.259108	
Electronic Cartesian C C C C C O O O H C C H H H H H H H H H	<pre>c state : 2-A coordinates 1.224405 1.093779 0.100153 -1.252678 -1.846708 -1.626316 0.501693 1.972419 1.914167 -0.054263 0.486521 -1.953299 -1.174329 -0.359671 1.276658 2.597727 2.499926</pre>	(Angs): 1.071636 -0.235051 -0.780139 -1.100586 0.122595 0.305916 2.068096 1.462813 -1.228647 -0.084383 -1.704024 -1.490637 -1.775711 1.738532 -1.891783 -0.732283 -1.858654	0.115225 -0.098039 -1.085588 -0.463721 0.018775 1.289588 -0.462038 0.792974 0.668231 -1.913673 -1.522661 -1.200553 0.385619 -0.737933 1.259108 1.354866 -0.004990	
Electronic Cartesian C C C C C O O O H C C H H H H H H H H H	<pre>cordinates 1.224405 1.093779 0.100153 -1.252678 -1.846708 -1.626316 0.501693 1.972419 1.914167 -0.054263 0.486521 -1.953299 -1.174329 -0.359671 1.276658 2.597727 2.499926 L constants (0</pre>	(Angs): 1.071636 -0.235051 -0.780139 -1.100586 0.122595 0.305916 2.068096 1.462813 -1.228647 -0.084383 -1.704024 -1.490637 -1.775711 1.738532 -1.891783 -0.732283 -1.858654 (GHz): 2.4124700	0.115225 -0.098039 -1.08588 -0.463721 0.018775 1.289588 -0.462038 0.792974 0.668231 -1.913673 -1.522661 -1.200553 0.385619 -0.737933 1.259108 1.354866 -0.004990 1.7738900	1.3808600
Electronic Cartesian C C C C C O O O H C H H H H H H H H H H	<pre>cordinates 1.224405 1.093779 0.100153 -1.252678 -1.846708 -1.626316 0.501693 1.972419 1.914167 -0.054263 0.486521 -1.953299 -1.174329 -0.359671 1.276658 2.597727 2.499926 constants (al constants (al constants</pre>	(Angs): 1.071636 -0.235051 -0.780139 -1.100586 0.122595 0.305916 2.068096 1.462813 -1.228647 -0.084383 -1.228647 -0.084383 -1.704024 -1.490637 -1.775711 1.778512 -1.891783 -0.732283 -1.891783 -0.732283 -1.858654 (GHz): 2.4124700 irequencies (cm-1):	0.115225 -0.098039 -1.085588 -0.463721 0.018775 1.289588 -0.462038 0.792974 0.668231 -1.913673 -1.522661 -1.200553 0.385619 -0.737933 1.259108 1.354866 -0.004990 1.7738900	
Electronic Cartesian C C C C C O O O H H C H H H H H H H H H	<pre>c state : 2-A coordinates 1.224405 1.093779 0.100153 -1.252678 -1.846708 -1.626316 0.501693 1.972419 1.914167 -0.054263 0.486521 -1.953299 -1.174329 -0.359671 1.276658 2.597727 2.499926 L constants (1.1 harmonic f 2250</pre>	(Angs): 1.071636 -0.235051 -0.780139 -1.100586 0.122595 0.305916 2.068096 1.462813 -1.228647 -0.084383 -1.704024 -1.490637 -1.775711 1.738532 -1.891783 -0.32283 -1.858654 (GHz): 2.4124700 irequencies (cm-1): 92.8312	0.115225 -0.098039 -1.085588 -0.463721 0.018775 1.289588 -0.462038 0.792974 0.668231 -1.913673 -1.522661 -1.200553 0.385619 -0.737933 1.259108 1.354866 -0.004990 1.7738900	110.8594
Electronic Cartesian C C C C C O O O H C C H H H H H H H H H	<pre>c state : 2-A coordinates 1.224405 1.093779 0.100153 -1.252678 -1.846708 -1.626316 0.501693 1.972419 1.914167 -0.054263 0.486521 -1.953299 -1.174329 -0.359671 1.276658 2.597727 2.499926 L constants (11 harmonic f .2250 .7603</pre>	(Angs): 1.071636 -0.235051 -0.780139 -1.100586 0.122595 0.305916 2.068096 1.462813 -1.228647 -0.084383 -1.704024 -1.490637 -1.775711 1.738532 -1.891783 -0.732283 -1.858654 (GHz): 2.4124700 requencies (cm-1): 92.8312 202.6129	0.115225 -0.098039 -1.08588 -0.463721 0.018775 1.289588 -0.462038 0.792974 0.668231 -1.913673 -1.522661 -1.200553 0.385619 -0.737933 1.259108 1.354866 -0.004990 1.7738900	110.8594 259.5484
Electronic Cartesian C C C C C C O O O H C C H H H H H H H H	<pre>: state : 2-A coordinates 1.224405 1.093779 0.100153 -1.252678 -1.846708 -1.626316 0.501693 1.972419 1.914167 -0.054263 0.486521 -1.953299 -1.174329 -0.359671 1.276658 2.597727 2.499926 L constants (al harmonic f 2250 3685</pre>	(Angs): 1.071636 -0.235051 -0.780139 -1.100586 0.122595 0.305916 2.068096 1.462813 -1.228647 -0.084383 -1.704024 -1.490637 -1.775711 1.738532 -1.891783 -0.732283 -1.858654 -1.85865	0.115225 -0.098039 -1.085588 -0.463721 0.018775 1.289588 -0.462038 0.792974 0.668231 -1.913673 -1.522661 -1.200553 0.385619 -0.737933 1.259108 1.354866 -0.004990 1.7738900	110.8594 259.5484 378.7662
Electronic Cartesian C C C C C C O O O H H C C H H H H H H H	<pre>c state : 2-A coordinates 1.224405 1.093779 0.100153 -1.252678 -1.846708 -1.626316 0.501693 1.972419 1.914167 -0.054263 0.486521 -1.953299 -1.174329 -0.359671 1.276658 2.597727 2.499926 L constants (1.1 harmonic f 2250 7603 3685 9692</pre>	(Angs): 1.071636 -0.235051 -0.780139 -1.100586 0.122595 0.305916 2.068096 1.462813 -1.228647 -0.084383 -1.704024 -1.490637 -1.775711 1.738532 -1.891783 -0.732283 -1.858654 (GHz): 2.4124700 requencies (cm-1): 92.8312 202.6129 344.1491 526.9002	0.115225 -0.098039 -1.085588 -0.463721 0.018775 1.289588 -0.462038 0.792974 0.668231 -1.913673 -1.522661 -1.200553 0.385619 -0.737933 1.259108 1.354866 -0.004990 1.7738900	110.8594 259.5484 378.7662 582.3746
Electronic Cartesian C C C C C C O O O H C C H H H H H H H H	<pre>c state : 2-A coordinates 1.224405 1.093779 0.100153 -1.252678 -1.846708 -1.626316 0.501693 1.972419 1.914167 -0.054263 0.486521 -1.953299 -1.174329 -0.359671 1.276658 2.597727 2.499926 L constants (11 harmonic f 2250 .7603 .3685 .7992</pre>	(Angs): 1.071636 -0.235051 -0.780139 -1.100586 0.122595 0.305916 2.068096 1.462813 -1.228647 -0.084383 -1.728647 -0.084383 -1.704024 -1.490637 -1.775711 1.738532 -1.891783 -0.732283 -1.88654 (GHz): 2.4124700 irequencies (cm-1): 92.8312 202.6129 344.1491 526.9002 774.7668	0.115225 -0.098039 -1.08588 -0.463721 0.018775 1.289588 -0.462038 0.792974 0.668231 -1.913673 -1.522661 -1.200553 0.385619 -0.737933 1.259108 1.354866 -0.004990 1.7738900	110.8594 259.5484 378.7662 582.3746 862.8993
Electronic Cartesian C C C C C C C O O O H C C H H H H H H H	<pre>c state : 2-A coordinates 1.224405 1.093779 0.100153 -1.252678 -1.846708 -1.626316 0.501693 1.972419 1.914167 -0.054263 0.486521 -1.953299 -1.174329 -0.359671 1.276658 2.597727 2.499926 1 constants (al harmonic fl 2250 1 harmonic fl 2250 -77603 36855 96692 -7792 0.243</pre>	(Angs): 1.071636 -0.235051 -0.780139 -1.100586 0.122595 0.305916 2.068096 1.462813 -1.228647 -0.084383 -1.704024 -1.490637 -1.775711 1.738532 -1.891783 -0.732283 -1.858654 (GHz): 2.4124700 requencies (cm=1): 92.8312 20.6129 344.1491 526.9002 774.7668 979.9982	0.115225 -0.098039 -1.085588 -0.463721 0.018775 1.289588 -0.462038 0.792974 0.668231 -1.913673 -1.522661 -1.200553 0.385619 -0.737933 1.259108 1.354866 -0.004990 1.7738900	110.8594 259.5484 378.7662 582.3746 862.8993 993.6932
Electronic Cartesian C C C C C C C O O O H H C H H H H H H H	<pre>state : 2-A coordinates 1.224405 1.093779 0.100153 -1.252678 -1.846708 -1.626316 0.501693 1.972419 1.914167 -0.054263 0.486521 -1.953299 -0.359671 1.276658 2.597727 2.499926 L constants (1 harmonic f 22500 7603 36685 9692 7792 0243 2.6599</pre>	(Angs): 1.071636 -0.235051 -0.780139 -1.100586 0.122595 0.305916 2.068096 1.462813 -1.228647 -0.084383 -1.704024 -1.490637 -1.775711 1.738532 -1.891783 -0.732283 -1.858654 (GHz): 2.4124700 irequencies (cm-1): 92.8312 202.6129 344.1491 526.9002 774.7668 979.9982 1066.0743	0.115225 -0.098039 -1.085588 -0.463721 0.018775 1.289588 -0.462038 0.792974 0.668231 -1.913673 -1.522661 -1.200553 0.385619 -0.737933 1.259108 1.354866 -0.004990 1.7738900	110.8594 259.5484 378.7662 582.3746 862.8993 993.6932 1084.6708
Electronic Cartesian C C C C C C O O O H C C O O H H C H H H H	<pre>c state : 2-A coordinates 1.224405 1.093779 0.100153 -1.252678 -1.846708 -1.626316 0.501693 1.972419 1.914167 -0.054263 0.486521 -1.953299 -1.174329 -0.359671 1.276658 2.597727 2.499926 Constants (1 harmonic f 2250 7603 3.6855 7.792 0.243 2.6699 8.261</pre>	(Angs): 1.071636 -0.235051 -0.780139 -1.100586 0.122595 0.305916 2.068096 1.462813 -1.228647 -0.084383 -1.724024 -1.490637 -1.775711 1.738532 -1.891783 -0.732283 -1.891783 -0.732283 -1.88654 (GHz): 2.4124700 irequencies (cm-1): 92.8312 202.6129 344.1491 526.9002 774.7668 979.9982 106.0743 1199.6995	0.115225 -0.098039 -1.08588 -0.463721 0.018775 1.289588 -0.462038 0.792974 0.668231 -1.913673 -1.522661 -1.200553 0.385619 -0.737933 1.259108 1.354866 -0.004990 1.7738900	110.8594 259.5484 378.7662 582.3746 862.8993 993.6932 1084.6708 1224.5053
Electronic Cartesian C C C C C C O O O H C C H H H H H H H H H H H H H	<pre>c state : 2-A coordinates 1.224405 1.093779 0.100153 -1.252678 -1.846708 -1.626316 0.501693 1.972419 1.914167 -0.054263 0.486521 -1.953299 -1.174329 -0.359671 1.276658 2.597727 2.499926 1 constants (all harmonic fl 2250 1 constants (all harmonic fl 2250 2.699 </pre>	(Angs): 1.071636 -0.235051 -0.780139 -1.100586 0.122595 0.305916 2.068096 1.462813 -1.228647 -0.084383 -1.704024 -1.490637 -1.775711 1.738532 -1.891783 -0.732283 -1.858654 (GHz): 2.4124700 requencies (cm-1): 92.8312 202.6129 344.1491 526.9002 774.7668 979.9982 1066.0743 1199.6995 1306.9516	0.115225 -0.098039 -1.08588 -0.463721 0.018775 1.289588 -0.462038 0.792974 0.668231 -1.913673 -1.522661 -1.200553 0.385619 -0.737933 1.259108 1.354866 -0.004990 1.7738900	$\begin{array}{c} 110.8594\\ 259.5484\\ 378.7662\\ 582.3746\\ 862.8993\\ 993.6322\\ 1084.6708\\ 1224.5053\\ 1323.5696\end{array}$
Electronic Cartesian C C C C C C C C C C C C C C C C C C C	<pre>state : 2-A coordinates 1.224405 1.093779 0.100153 -1.252678 -1.846708 -1.626316 0.501693 1.972419 1.914167 -0.054263 0.486521 -1.953299 -0.359671 1.276658 2.597727 2.499926 1 constants (1 harmonic fl 2250 7603 36685 9692 77792 0.2433 2.699 8.261 9.523 7.961</pre>	(Angs): 1.071636 -0.235051 -0.780139 -1.100586 0.122595 0.305916 2.068096 1.462813 -1.228647 -0.084383 -1.704024 -1.490637 -1.775711 1.738532 -1.891783 -0.732283 -1.858654 (GHz): 2.4124700 irequencies (cm-1): 92.8312 202.6129 344.1491 526.9002 774.7668 979.9982 1066.0743 1199.6995 1366.9514 (384.1554	0.115225 -0.098039 -1.085588 -0.463721 0.018775 1.289588 -0.462038 0.792974 0.668231 -1.913673 -1.522661 -1.200553 0.385619 -0.737933 1.259108 1.354866 -0.004990 1.7738900	$\begin{array}{c} 110.8594\\ 259.5484\\ 378.7662\\ 582.3746\\ 862.8993\\ 993.6932\\ 1084.6708\\ 1224.5053\\ 1323.5696\\ 1411.7458\end{array}$
Electronic Cartesian C C C C C C C C C C C C C C C C C C C	<pre>c state : 2-A coordinates 1.224405 1.093779 0.100153 -1.252678 -1.846708 -1.626316 0.501693 1.972419 1.914167 -0.054263 0.486521 -1.953299 -1.174329 -0.359671 1.276658 2.597727 2.499926 L constants (all harmonic f 2250 .7603 .3685 .7792 .22609 .8692 .7792 .2699 .8261 .9523 .7961 .4428</pre>	(Angs): 1.071636 -0.235051 -0.780139 -1.100586 0.122595 0.305916 2.068096 1.462813 -1.228647 -0.084383 -1.728647 -0.084383 -1.775711 1.738532 -1.490637 -1.775711 1.738552 -1.891783 -0.732283 -1.88654 (GHz): 2.4124700 irequencies (cm-1): 92.8312 202.6129 344.1491 526.9002 774.7668 979.9982 1066.0743 1199.6995 1306.9516 1384.1554 1479.2083	0.115225 -0.098039 -1.08588 -0.463721 0.018775 1.289588 -0.462038 0.792974 0.668231 -1.913673 -1.522661 -1.200553 0.385619 -0.737933 1.259108 1.354866 -0.004990 1.7738900	$\begin{array}{c} 110.8594\\ 259.5484\\ 378.7662\\ 582.3746\\ 862.8993\\ 993.6932\\ 1084.6708\\ 1224.5053\\ 1323.5666\\ 1411.7458\\ 1487.6470\end{array}$
Electronic Cartesian C C C C C C O O O H C C H H H H H H H H H H H H H	<pre>c state : 2-A coordinates 1.224405 1.093779 0.100153 -1.252678 -1.846708 -1.626316 0.501693 1.972419 1.914167 -0.054263 0.486521 -1.953299 -1.174329 -0.359671 1.276658 2.597727 2.499926 1 constants (1) 1.449926 1 constants (1) 1.449926 2250 77603 3.6655 9692 7.7792 0.243 2.6699 8.2611 9523 7.961 4.428 9.137</pre>	(Angs): 1.071636 -0.235051 -0.780139 -1.100586 0.122595 0.305916 2.068096 1.462813 -1.228647 -0.084383 -1.704024 -1.490637 -1.775711 1.738532 -1.891783 -0.732283 -1.858654 (GHz): 2.4124700 irequencies (cm-1): 92.8312 202.6129 344.1491 526.9002 774.7668 979.9982 1066.0743 1138.1554 1384.1554 1479.2083 1500.8396	0.115225 -0.098039 -1.085588 -0.463721 0.018775 1.289588 -0.462038 0.792974 0.668231 -1.913673 -1.522661 -1.200553 0.385619 -0.737933 1.259108 1.354866 -0.004990 1.7738900	$\begin{array}{c} 110.8594\\ 259.5484\\ 378.7662\\ 582.3746\\ 862.8993\\ 993.6932\\ 1084.6708\\ 1224.5053\\ 1323.5696\\ 1411.7458\\ 1487.6470\\ 1764.8020 \end{array}$
Electronic Cartesian C C C C C C C C C C C C C C C C C C C	<pre>c state : 2-A coordinates 1.224405 1.093779 0.100153 -1.252678 -1.846708 -1.626316 0.501693 1.972419 1.914167 -0.054263 0.486521 -1.953299 -0.359671 1.276658 2.597727 2.499926 1 constants (1 harmonic fl 2250 7.603 3.6685 9.692 7.7792 0.2433 2.699 8.261 9.9523 7.7961 4.428 9.9137 9.9682</pre>	(Angs): 1.071636 -0.235051 -0.780139 -1.100586 0.122595 0.305916 2.068096 1.462813 -1.228647 -0.084383 -1.704024 -1.490637 -1.775711 1.738532 -1.891783 -0.732283 -1.858654 (GHz): 2.4124700 irequencies (cm-1): 92.8312 202.6129 344.1491 526.9002 774.7668 979.9982 1066.0743 1199.6995 1306.9514 1479.2083 1508.8544	0.115225 -0.098039 -1.085588 -0.463721 0.018775 1.289588 -0.462038 0.792974 0.668231 -1.913673 -1.522661 -1.200553 0.385619 -0.737933 1.259108 1.354866 -0.004990 1.7738900	$\begin{array}{c} 110.8594\\ 259.5484\\ 378.7662\\ 582.3746\\ 862.8993\\ 993.6932\\ 1084.6708\\ 1224.5053\\ 1323.5696\\ 1411.7458\\ 1487.6470\\ 1764.8020\\ 3088.9997 \end{array}$
Electronic Cartesian C C C C C C C C C C C C C C C C C C C	<pre>c state : 2-A coordinates 1.224405 1.093779 0.100153 -1.252678 -1.846708 -1.626316 0.501693 1.972419 1.914167 -0.054263 0.486521 -1.953299 -0.359671 1.276658 2.597727 2.499926 L constants (all harmonic f 2250 .7603 .3685 .7792 .22609 .8261 .9692 .7792 .24999 .8261 .9523 .7961 .4428 .9137 .9682 .9236</pre>	(Angs): 1.071636 -0.235051 -0.780139 -1.100586 0.122595 0.305916 2.068096 1.462813 -1.228647 -0.084383 -1.728647 -0.084383 -1.775711 1.778532 -1.490637 -1.775711 1.778532 -1.891783 -0.732283 -1.858654 (GHz): 2.4124700 irequencies (cm-1): 92.8312 202.6129 344.1491 526.9002 774.7668 979.9982 1066.0743 1199.6995 1306.9516 1384.1554 1479.2083 1500.8396 3056.5544 3100.8731	0.115225 -0.098039 -1.085588 -0.463721 0.018775 1.289588 -0.462038 0.792974 0.668231 -1.913673 -1.522661 -1.200553 0.385619 -0.737933 1.259108 1.354866 -0.004990 1.7738900	$\begin{array}{c} 110.8594\\ 259.5484\\ 378.7662\\ 582.3746\\ 862.8993\\ 993.6932\\ 1084.6708\\ 1224.5053\\ 1323.5696\\ 1411.7458\\ 1487.6470\\ 1764.8020\\ 3088.9997\\ 3138.8295 \end{array}$
Electronic Cartesian C C C C C C C C C C C C C C C C C C C	<pre>c state : 2-A coordinates 1.224405 1.093779 0.100153 -1.252678 -1.846708 -1.626316 0.501693 1.972419 1.914167 -0.054263 0.486521 -1.953299 -1.174329 -0.359671 1.276658 2.597727 2.499926 C constants (1 harmonic f 2250 77603 36855 9692 77792 0.243 2699 82261 9523 7.961 4428 9137 9682 9137 9652 9236 6501</pre>	(Angs): 1.071636 -0.235051 -0.780139 -1.100586 0.122595 0.305916 2.068096 1.462813 -1.228647 -0.084383 -1.704024 -1.490637 -1.775711 1.738532 -1.891783 -0.732283 -1.858654 (GHz): 2.4124700 (requencies (cm-1): 92.8312 202.6129 344.1491 526.9002 774.7668 979.9982 1066.0743 1199.6995 1336.5544 345.1554 3206.5544 3006.5544 3006.5544 3006.5544 300.8396	0.115225 -0.098039 -1.08588 -0.463721 0.018775 1.289588 -0.462038 0.792974 0.668231 -1.913673 -1.522661 -1.200553 0.385619 -0.737933 1.259108 1.354866 -0.004990 1.7738900	$\begin{array}{c} 110.8594\\ 259.5484\\ 378.7662\\ 582.3746\\ 862.8993\\ 993.6932\\ 1084.6708\\ 1224.5053\\ 1323.5696\\ 1411.7458\\ 1487.6470\\ 1764.8020\\ 3088.9997 \end{array}$
Electronic Cartesian C C C C C C C C C C C C C C C C C C C	<pre>c state : 2-A coordinates 1.224405 1.093779 0.100153 -1.252678 -1.846708 -1.626316 0.501693 1.972419 1.914167 -0.054263 0.486521 -1.953299 -1.174329 -0.359671 1.276658 2.597727 2.499926 C constants (1 harmonic f 2250 77603 36855 9692 77792 0.243 2699 82261 9523 7.961 4428 9137 9682 9137 9652 9236 6501</pre>	(Angs): 1.071636 -0.235051 -0.780139 -1.100586 0.122595 0.305916 2.068096 1.462813 -1.228647 -0.084383 -1.728647 -0.084383 -1.775711 1.778532 -1.490637 -1.775711 1.778532 -1.891783 -0.732283 -1.858654 (GHz): 2.4124700 irequencies (cm-1): 92.8312 202.6129 344.1491 526.9002 774.7668 979.9982 1066.0743 1199.6995 1306.9516 1384.1554 1479.2083 1500.8396 3056.5544 3100.8731	0.115225 -0.098039 -1.08588 -0.463721 0.018775 1.289588 -0.462038 0.792974 0.668231 -1.913673 -1.522661 -1.200553 0.385619 -0.737933 1.259108 1.354866 -0.004990 1.7738900	$\begin{array}{c} 110.8594\\ 259.5484\\ 378.7662\\ 582.3746\\ 862.8993\\ 993.6932\\ 1084.6708\\ 1224.5053\\ 1323.5696\\ 1411.7458\\ 1487.6470\\ 1764.8020\\ 3088.9997\\ 3138.8295 \end{array}$
Electronic Cartesian C C C C C C C C C C C C C C C C C C C	<pre>c state : 2-A coordinates 1.224405 1.093779 0.100153 -1.252678 -1.846708 -1.626316 0.50163 1.972419 1.914167 -0.054263 0.486521 -1.953299 -1.174329 -0.359671 1.276658 2.597727 2.499926 L constants (al harmonic f 2250 .7792 .2250 .7792 .22699 .8261 .9652 .7792 .22699 .8261 .9428 .22699 .8261 .9428 .9428 .9428 .9428 .9428 .2269 .2269 .22699 .2269</pre>	(Angs): 1.071636 -0.235051 -0.780139 -1.100586 0.122595 0.305916 2.068096 1.462813 -1.228647 -0.084383 -1.704024 -1.490637 -1.775711 1.738532 -1.891783 -0.732283 -1.858654 (GHz): 2.4124700 irequencies (cm-1): 92.8312 202.6129 344.1491 526.9002 774.7668 979.9822 1066.0743 1199.6995 1306.9516 1334.1554 1479.2083 1500.8396 3066.5544 3100.8731 3206.2195 (Hartree): 0.13976	0.115225 -0.098039 -1.08588 -0.463721 0.018775 1.289588 -0.462038 0.792974 0.668231 -1.913673 -1.522661 -1.200553 0.385619 -0.737933 1.259108 1.354866 -0.004990 1.7738900	$\begin{array}{c} 110.8594\\ 259.5484\\ 378.7662\\ 582.3746\\ 862.8993\\ 993.6932\\ 1084.6708\\ 1224.5053\\ 1323.5696\\ 1411.7458\\ 1487.6470\\ 1764.8020\\ 3088.9997\\ 3138.8295 \end{array}$
Electronic Cartesian C C C C C C C C C C C C C C C C C C C	<pre>c state : 2-A coordinates 1.224405 1.093779 0.100153 -1.252678 -1.846708 -1.626316 0.501693 1.972419 1.914167 -0.054263 0.486521 -1.953299 -1.174329 -0.359671 1.276658 2.597727 2.499926 C constants (1 harmonic f 2250 77603 36855 9692 77792 0.243 2699 82261 9523 7.961 4428 9137 9682 9137 9652 9236 6501</pre>	(Angs): 1.071636 -0.235051 -0.780139 -1.100586 0.122595 0.305916 2.068096 1.462813 -1.228647 -0.084383 -1.704024 -1.490637 -1.775711 1.738532 -1.891783 -0.732283 -1.858654 (GHz): 2.4124700 irequencies (cm-1): 92.8312 202.6129 344.1491 526.9002 774.7668 979.9822 1066.0743 1199.6995 1306.9516 1384.1554 1479.2083 1500.8396 3066.5544 3100.8731 3206.2195 (Hartree): 0.13976	0.115225 -0.098039 -1.08588 -0.463721 0.018775 1.289588 -0.462038 0.792974 0.668231 -1.913673 -1.522661 -1.200553 0.385619 -0.737933 1.259108 1.354866 -0.004990 1.7738900	$\begin{array}{c} 110.8594\\ 259.5484\\ 378.7662\\ 582.3746\\ 862.8993\\ 993.6932\\ 1084.6708\\ 1224.5053\\ 1323.5696\\ 1411.7458\\ 1487.6470\\ 1764.8020\\ 3088.9997\\ 3138.8295 \end{array}$

E(CCSD(T)/Aug-CC-pVTZ) (Hartree): -420.84631979 E(CCSD/Aug-CC-pVTZ) (Hartree): -420.77536686 T1 diagnostic: 0.021002 E(MP2/Aug-CC-pVTZ) (Hartree): -420.72348730 E(MP2/Aug-CC-pVTZ) (Hartree): -420.72673339 E(PMP2/Aug-CC-pVTZ) (Hartree): -420.72673339 E(PMP3/Aug-CC-pVTZ) (Hartree): -420.76408756 E(PUHF/Aug-CC-pVTZ) (Hartree): -419.18016550 E(UHF/Aug-CC-pVTZ) (Hartree): -419.18016550 E(UMF/Aug-CC-pVTZ) (Hartree): -421.45480404 Electronic state : 2-A Cartesian coordinates (Angs):

С	-1.212494	1.178878	-0.172259	
C	-1.161420		0.111263	
С	-0.063202	-0.717029	0.948967	
C	1.038780	-1.369346	0.134278	
0	1.696511		-0.746504	
0	2.167644	0.596960	-0.102567	
0	-0.325313	2.138965	0.186655	
Н	-2.036973	1.595904	-0.737046	
С	-2.216824	-1.058983	-0.394807	
Н	0.382627		1.615150	
Н	-0.480267	-1.497923	1.590496	
Н	1.813810	-1.800446	0.767521	
Н	0.656562	-2.124151	-0.549973	
н	0.523487	1.748654	0.428011	
Н	-2.961550	-0.533786	-0.990435	
н	-2.729056		0.433194	
Н	-1.788407		-1.022259	
Rotational	constants		0 1.7509900	1.2063500
		frequencies (cm-1)		
	7648	126.192		134.7356
191.		199.396		275.1822
313.		352.873		395.9432
453.		531.089		580.7217
633.		769.475		848.0543
928.		971.310		982.7232
1032.		1072.350		1091.7482
1189.		1205.056		1249.2238
1274.		1304.479		1327.1191
1372.		1403.211		1416.6370
1424.		1480.589		1492.7890
1495.		1502.529		1770.9465
3040.		3062.287		3085.6176
3092.		3115.391		3138.1233
3155.		3201.696		3806.0569
		(Hartree): 0.1401		0000.0000
E(UM062X/A		(Hartree): -421.4	5053934	
	state : 2-1			
	coordinates			
С	-1.451259		-0.222332	
С	-1.140884		0.103488	
С	0.033012		0.992191	
С	1.204235		0.235921	
0	1.720483		-0.742162	
0	2.350518		-0.172919	
0	-0.750905		0.251475	
Н	-2.292076	1.204611	-0.869038	
C	-1.948873		-0.410435	
H	0.381536		1.491996	
H H	-0.260136		1.763415	
	2.025859		0.902989	
Н	0.917013		-0.351916	
H	-1.030789		-0.193360	
H	-2.767359		-1.044064	
Н	-2.374184		0.415019	
H	-1.338005			1 1570000
Vibrationa		frequencies (cm-1)	:	
23. 164.	6969	58.410 199.082		132.3345 216.6921
280.		320.526		381.6193
386.		528.866		572.3737
614.		776.297		854.9305
893. 1030.		973.287		992.2028
		1072.259		1095.1143
1184.		1200.486		1231.9331
1262.		1303.402		1328.5719
1356.		1397.489		1415.4413
1423.		1472.929		1483.7819
1495.				
3044.		1502.258		1800.5278
	4417	3056.464	9	3090.8389
3096.	4417 1945	3056.464 3134.426	9 64	3090.8389 3134.7851
3096. 3154.	4417 1945 8935	3056.464	19 64 20	3090.8389

3154.8935 3177.6820 Zero-point correction (Hartree): 0.139516

HOCHCCH3C	H2CH2OO.Zgptc		
~~~~~~~			
E(UM062X/	Aug-CC-pVTZ) (H	Hartree): -421.	45306200
Electroni	c state : 2-A		
Cartesian	coordinates (A	Angs):	
С	-1.371459	1.110287	-0.212460
C	-1.279054	-0.192751	0.039897
С	-0.238619	-0.760398	0.970525
C	1.076458	-1.083310	0.289359
0	1.692400	0.187561	-0.031864
0	2.794303	0.047624	-0.699848
0	-0.565969	2.095075	0.262908
Н	-2.159874	1.507199	-0.839848
C	-2.218373	-1.170693	-0.601847
Н	-0.038244	-0.078086	1.801032
Н	-0.616913	-1.684079	1.412400

Vibrationa 57. 196. 312. 419. 621. 924. 1044. 1187. 1288. 1375. 1424. 1499. 3038. 3086. 3146.	3231 3217 0548 9506 0146 1319 5439 7336 0289 5354 0857 6902 1369 1355 6525	1.738926 -0.670727 -1.717126 -1.914337		$\begin{array}{c} 1.0897600\\ 130.1165\\ 249.4889\\ 379.1148\\ 589.0586\\ 853.3318\\ 1023.9317\\ 1089.5633\\ 1242.6615\\ 1324.7652\\ 1414.3787\\ 1485.3804\\ 1768.9913\\ 3085.6433\\ 3138.6926\\ 3835.2996 \end{array}$
НОСНССНЗСН	2CH200.Zgtmt	;		
~~~~~~~~				
	ug-CC-pVTZ) state : 2-A	(Hartree): -421.45	141848	
	coordinates	(Angs):		
C C	1.910795		0.121764 -0.163657	
c	1.289882 -0.151579		-0.595839	
C	-1.058966	-0.353502	0.623931	
0	-2.443031 -2.891044		0.240163 -0.330829	
0	1.269773	1.963812	0.025290	
Н	2.943778		0.449125	
C H	1.978439 -0.376871	-1.700807 0.502971	-0.021869 -1.201488	
Н	-0.368963	-1.266471	-1.184824	
H H	-0.873423 -0.959773	-1.199722 0.582450	1.283912 1.170849	
н	1.885295		0.181772	
Н	2.995821		0.349828	
H	2.019433 1.437702	-2.220512 -2.352289	-0.981357 0.669216	
		(GHz): 3.1249400		0.9183300
Vibrationa	l harmonic f	requencies (cm-1):		
Vibrationa 43.	l harmonic f 1009	58.2287		115.8739
Vibrationa 43. 165.	l harmonic f 1009 0305	58.2287 197.0364		238.2868
Vibrationa 43. 165. 252.	l harmonic f 1009	58.2287		
Vibrationa 43. 165. 252. 401. 594.	l harmonic f 1009 0305 7400 3085 5100	58.2287 197.0364 310.3572 536.1713 790.6777		238.2868 332.7529 573.7785 875.4494
Vibrationa 43. 165. 252. 401. 594. 885.	1 harmonic f 1009 0305 7400 3085 5100 5576	58.2287 197.0364 310.3572 536.1713 790.6777 963.3209		238.2868 332.7529 573.7785 875.4494 1008.2226
Vibrationa 43. 165. 252. 401. 594.	1 harmonic f 1009 0305 7400 3085 5100 5576 7709	58.2287 197.0364 310.3572 536.1713 790.6777		238.2868 332.7529 573.7785 875.4494
Vibrationa 43. 165. 252. 401. 594. 885. 1055. 1192. 1271.	1 harmonic f 1009 0305 7400 3085 5100 5576 7709 6253 0156	58.2287 197.0364 310.3572 536.1713 790.6777 963.3209 1071.9139 1201.1349 1303.6814		$\begin{array}{c} 238.2868\\ 332.7529\\ 573.7785\\ 875.4494\\ 1008.2226\\ 1084.4082\\ 1234.1893\\ 1323.4556\end{array}$
Vibrationa 43. 165. 252. 401. 594. 885. 1055. 1192. 1271. 1342.	l harmonic f 1009 0305 7400 3085 5100 5576 7709 6253 0156 5573	58.2287 197.0364 310.3572 536.1713 790.6777 963.3209 1071.9139 1201.1349 1303.6814 1394.4848		$\begin{array}{r} 238.2868\\ 332.7529\\ 573.7785\\ 875.4494\\ 1008.2226\\ 1084.4082\\ 1234.1893\\ 1323.4556\\ 1404.8444\end{array}$
Vibrationa 43. 165. 252. 401. 594. 885. 1055. 1192. 1271.	l harmonic f 1009 0305 7400 3085 5100 5576 7709 6253 0156 5573 0094	58.2287 197.0364 310.3572 536.1713 790.6777 963.3209 1071.9139 1201.1349 1303.6814		$\begin{array}{c} 238.2868\\ 332.7529\\ 573.7785\\ 875.4494\\ 1008.2226\\ 1084.4082\\ 1234.1893\\ 1323.4556\end{array}$
Vibrationa 43. 1655. 252. 401. 594. 8855. 1055. 1192. 1271. 1342. 1422. 1422. 1496. 3045.	1 harmonic 1 1009 0305 7400 3085 5100 5576 7709 6253 0156 5573 0094 6169 1051	58.2287 197.0364 310.3572 536.1713 790.6777 963.3209 1071.9139 1201.1349 1303.6814 1394.4848 1481.0544 1504.6700 3073.9297		$\begin{array}{c} 238.2868\\ 332.7529\\ 573.7785\\ 875.4494\\ 1008.2226\\ 1084.4082\\ 1234.1893\\ 1323.4556\\ 1404.8444\\ 1484.2054\\ 1794.8701\\ 3094.3677 \end{array}$
Vibrationa 43. 165. 252. 401. 594. 885. 1055. 1192. 1271. 1342. 1422. 1426. 3045. 3096.	l harmonic f 1009 0305 7400 3085 5100 5576 7709 6253 0156 5573 0094 6169 6169 1051 8570	58.2287 197.0364 310.3572 536.1713 790.6777 963.3209 1071.9139 1201.1349 1303.6814 1394.4848 1481.0544 1504.6700 3073.9297 3130.5898		$\begin{array}{c} 238.2868\\ 332.7529\\ 573.7785\\ 875.4494\\ 1008.2226\\ 1084.4082\\ 1234.1893\\ 1323.4556\\ 1404.8444\\ 1484.2054\\ 1794.8701\\ 3094.3677\\ 3137.3229 \end{array}$
Vibrationa 43. 165. 252. 401. 594. 885. 1055. 1192. 1271. 1342. 1422. 1422. 1496. 3045. 3096. 3160.	l harmonic 1 1009 0305 7400 3085 5100 5576 7709 6253 0156 5573 0094 6169 1051 8570 9014	58.2287 197.0364 310.3572 536.1713 790.6777 963.3209 1071.9139 1201.1349 1303.6814 1394.4848 1481.0544 1504.6700 3073.9297	7	$\begin{array}{c} 238.2868\\ 332.7529\\ 573.7785\\ 875.4494\\ 1008.2226\\ 1084.4082\\ 1234.1893\\ 1323.4556\\ 1404.8444\\ 1484.2054\\ 1794.8701\\ 3094.3677 \end{array}$
Vibrationa 43. 165. 252. 401. 594. 885. 1055. 1192. 1271. 1342. 1422. 1426. 3045. 3096. 3160. Zero-point	l harmonic f 1009 0305 7400 3085 5100 5576 7709 6253 0156 5573 0094 6169 1051 8570 9014 correction	58.2287 197.064 310.3572 536.1713 790.6777 963.3209 1071.9139 1201.1349 1303.6814 1394.4848 1481.0544 1504.6700 3073.9297 3130.5898 3185.7677 (Hartree): 0.13953'	7	$\begin{array}{c} 238.2868\\ 332.7529\\ 573.7785\\ 875.4494\\ 1008.2226\\ 1084.4082\\ 1234.1893\\ 1323.4556\\ 1404.8444\\ 1484.2054\\ 1794.8701\\ 3094.3677\\ 3137.3229 \end{array}$
Vibrationa 43. 165. 252. 401. 594. 885. 1055. 1192. 1271. 1342. 1422. 1422. 1496. 3045. 3096. 3160. Zero-point	l harmonic f 1009 0305 7400 3085 5100 5576 7709 6253 0156 5573 0094 6169 1051 8570 9014 correction 2CH200.Zgtpc	58.2287 197.0364 310.3572 536.1713 790.6777 963.3209 1071.9139 1201.1349 1303.6814 1394.4848 1481.0544 1504.6700 3073.9297 3130.5898 3185.7677 (Hartree): 0.13953		$\begin{array}{c} 238.2868\\ 332.7529\\ 573.7785\\ 875.4494\\ 1008.2226\\ 1084.4082\\ 1234.1893\\ 1323.4556\\ 1404.8444\\ 1484.2054\\ 1794.8701\\ 3094.3677\\ 3137.3229 \end{array}$
Vibrationa 43. 165. 252. 401. 594. 885. 1055. 1192. 1271. 1342. 1496. 3045. 3096. 3160. Zero-point HOCHCCH3CH 	l harmonic f 1009 0305 7400 3085 5100 5576 7709 6253 0156 5573 0094 6169 1051 8570 9014 correction 2CH200.Zgtpc 	58.2287 197.0364 310.3572 536.1713 790.6777 963.3209 1071.9139 1201.1349 1303.6814 1394.4848 1481.0544 1504.6700 3073.9297 3130.5898 3185.7677 (Hartree): 0.13953		$\begin{array}{c} 238.2868\\ 332.7529\\ 573.7785\\ 875.4494\\ 1008.2226\\ 1084.4082\\ 1234.1893\\ 1323.4556\\ 1404.8444\\ 1484.2054\\ 1794.8701\\ 3094.3677\\ 3137.3229 \end{array}$
Vibrationa 43. 165. 252. 401. 594. 885. 1055. 1192. 1271. 1342. 1422. 1422. 1422. 3046. 3046. 3160. Zero-point HOCHCCH3CH 	l harmonic f 1009 0305 7400 3085 5100 5576 7709 6253 0156 5573 0094 6169 1051 8570 9014 correction 2CH200.Zgtpc 	58.2287 197.0364 310.3572 536.1713 790.6777 963.3209 1071.9139 1201.1349 1303.6814 1394.4848 1481.0544 1504.6700 3073.9297 3130.5898 3185.7677 (Hartree): -421.45 (Angs):	153269	$\begin{array}{c} 238.2868\\ 332.7529\\ 573.7785\\ 875.4494\\ 1008.2226\\ 1084.4082\\ 1234.1893\\ 1323.4556\\ 1404.8444\\ 1484.2054\\ 1794.8701\\ 3094.3677\\ 3137.3229 \end{array}$
Vibrationa 43. 165. 252. 401. 594. 885. 1055. 1192. 1271. 1342. 1496. 3045. 3096. 3160. Zero-point HOCHCCH3CH 	l harmonic f 1009 0305 7400 3085 5100 5576 7709 6253 0156 5573 0094 6169 1051 8570 9014 correction 2CH200.Zgtpc 	58.2287 197.0364 310.3572 536.1713 790.6777 963.3209 1071.9139 1201.1349 1303.6814 1394.4848 1481.0544 1504.6700 3073.9297 3130.5898 3185.7677 (Hartree): -421.45 (Angs):	0.095284 -0.127722	$\begin{array}{c} 238.2868\\ 332.7529\\ 573.7785\\ 875.4494\\ 1008.2226\\ 1084.4082\\ 1234.1893\\ 1323.4556\\ 1404.8444\\ 1484.2054\\ 1794.8701\\ 3094.3677\\ 3137.3229 \end{array}$
Vibrationa 43. 165. 252. 401. 594. 885. 1055. 1192. 1271. 1342. 1422. 1422. 1422. 3046. 3046. 3160. Zero-point HOCHCCH3CH 	l harmonic f 1009 0305 7400 3085 5100 5576 7709 6253 0156 5573 0094 6169 1051 8570 9014 correction 2CH200.Zgtpc 	58.2287 197.0364 310.3572 536.1713 790.6777 963.3209 1071.9139 1201.1349 1303.6814 1394.4848 1481.0544 1504.6700 3073.9297 3130.5898 3185.7677 (Hartree): -421.45 (Angs):	0.095284 -0.127722 -0.584998	$\begin{array}{c} 238.2868\\ 332.7529\\ 573.7785\\ 875.4494\\ 1008.2226\\ 1084.4082\\ 1234.1893\\ 1323.4556\\ 1404.8444\\ 1484.2054\\ 1794.8701\\ 3094.3677\\ 3137.3229 \end{array}$
Vibrationa 43. 165. 252. 401. 594. 885. 1055. 1192. 1271. 1342. 1496. 3045. 3096. 3160. Zero-point HOCHCCH3CH Electronic Cartesian C	l harmonic f 1009 0305 7400 3085 5100 5576 7709 6253 0156 5573 0094 6169 1051 8570 9014 correction 2CH200.Zgtpc 	58.2287 197.0364 310.3572 536.1713 790.6777 963.3209 1071.9139 1201.1349 1303.6814 1394.4848 1481.0544 1504.6700 3073.9297 3130.5898 3185.7677 (Hartree): -421.45 (Angs): -0.321246 0.518131 0.041686 -0.279022 -0.687092	0.095284 -0.127722	$\begin{array}{c} 238.2868\\ 332.7529\\ 573.7785\\ 875.4494\\ 1008.2226\\ 1084.4082\\ 1234.1893\\ 1323.4556\\ 1404.8444\\ 1484.2054\\ 1794.8701\\ 3094.3677\\ 3137.3229 \end{array}$
Vibrationa 43. 165. 252. 401. 594. 885. 1055. 1192. 1271. 1342. 1422. 1422. 1422. 3096. 3160. Zero-point HOCHCCH3CH 	l harmonic f 1009 0305 7400 3085 5100 5576 7709 6253 0156 5573 0094 6169 1051 8570 9014 correction 2CH200.Zgtpc 	58.2287 197.0364 310.3572 536.1713 790.6777 963.3209 1071.9139 1201.1349 1303.6814 1394.4848 1481.0544 1504.6700 3073.9297 3130.5898 3185.7677 (Hartree): -421.45 (Angs): -0.321246 0.518131 0.041686 -0.279022 -0.687092	0.095284 -0.127722 -0.584998 0.612972 0.189328 -0.272783	$\begin{array}{c} 238.2868\\ 332.7529\\ 573.7785\\ 875.4494\\ 1008.2226\\ 1084.4082\\ 1234.1893\\ 1323.4556\\ 1404.8444\\ 1484.2054\\ 1794.8701\\ 3094.3677\\ 3137.3229 \end{array}$
Vibrationa 43. 165. 252. 401. 594. 885. 1055. 1192. 1271. 1342. 1492. 3045. 3096. Zero-point HOCHCCH3CH Electronic Cartesian C C C 0 0	l harmonic f 1009 0305 7400 3085 5100 5576 7709 6253 0156 5573 0094 6169 1051 8570 9014 correction 2CH200.Zgtpc 	58.2287 197.0364 310.3572 536.1713 790.6777 963.3209 1071.9139 1201.1349 1303.6814 1394.4848 1481.0544 1504.6700 3073.9297 3130.5898 3185.7677 (Hartree): -421.45 (Angs): -0.321246 0.518131 0.041686 -0.279022 -0.687092	0.095284 -0.127722 -0.584998 0.612972 0.189328 -0.272783 -0.26668	$\begin{array}{c} 238.2868\\ 332.7529\\ 573.7785\\ 875.4494\\ 1008.2226\\ 1084.4082\\ 1234.1893\\ 1323.4556\\ 1404.8444\\ 1484.2054\\ 1794.8701\\ 3094.3677\\ 3137.3229 \end{array}$
Vibrationa 43. 165. 252. 401. 594. 885. 1055. 1192. 1271. 1342. 1422. 1422. 1422. 3096. 3160. Zero-point HOCHCCH3CH 	l harmonic f 1009 0305 7400 3085 5100 5576 7709 6253 0156 5573 0094 6169 1051 8570 9014 correction 2CH200.Zgtpc 	58.2287 197.0364 310.3572 536.1713 790.6777 963.3209 1071.9139 1201.1349 1303.6814 1394.4848 1481.0544 1504.6700 3073.9297 3130.5898 3185.7677 (Hartree): -421.45 (Angs): -0.321246 0.518131 0.041686 -0.279022 -0.687092	0.095284 -0.127722 -0.584998 0.612972 0.189328 -0.272783	$\begin{array}{c} 238.2868\\ 332.7529\\ 573.7785\\ 875.4494\\ 1008.2226\\ 1084.4082\\ 1234.1893\\ 1323.4556\\ 1404.8444\\ 1484.2054\\ 1794.8701\\ 3094.3677\\ 3137.3229 \end{array}$
Vibrationa 43. 165. 252. 401. 594. 885. 1055. 1192. 1271. 1342. 1422. 1422. 1496. 3045. 3096. 3160. Zero-point HOCHCCH3CH Electronic Cartesian C C C C C 0 0 H H C	<pre>1 harmonic f 1009 3085 7400 3085 5100 5576 7709 6253 0056 5573 0094 correction 2CH200.Zgtpc correction 2CH200.Zgtpc</pre>	58.2287 197.0364 310.3572 536.1713 790.6777 963.3209 1071.9139 1201.1349 1303.6814 1394.4848 1481.0544 1504.6700 3073.9297 3130.5898 3185.7677 (Hartree): -421.45 (Angs): -0.321246 0.518131 0.0416866 -0.279022 -0.687902 0.317159 -1.672241 0.022345 1.991198 -0.83889	0.095284 -0.127722 -0.584998 0.612972 0.189328 -0.272783 -0.066668 0.441649 0.109069 -1.230495	$\begin{array}{c} 238.2868\\ 332.7529\\ 573.7785\\ 875.4494\\ 1008.2226\\ 1084.4082\\ 1234.1893\\ 1323.4556\\ 1404.8444\\ 1484.2054\\ 1794.8701\\ 3094.3677\\ 3137.3229 \end{array}$
Vibrationa 43. 165. 252. 401. 594. 885. 1055. 1192. 1271. 1342. 1496. 3045. 3096. 3160. Zero-point HOCHCCH3CH 	l harmonic f 1009 0305 7400 3085 5576 7709 6253 0156 5573 0094 6169 1051 8570 9014 correction 2CH200.Zgtp0 	58.2287 197.0364 310.3572 536.1713 790.6777 963.3209 1071.9139 1201.1349 1303.6814 1394.4848 1481.0544 1504.6700 3073.9297 3130.5898 3185.7677 (Hartree): -421.45 (Angs): -0.321246 0.518131 0.041686 -0.279022 -0.687902 0.317159 -1.672241 0.022345 1.991198 -0.838889 0.818419	0.095284 -0.127722 -0.584998 0.612972 0.189328 -0.272783 -0.066668 0.441649 0.109069 -1.230495 -1.230495	$\begin{array}{c} 238.2868\\ 332.7529\\ 573.7785\\ 875.4494\\ 1008.2226\\ 1084.4082\\ 1234.1893\\ 1323.4556\\ 1404.8444\\ 1484.2054\\ 1794.8701\\ 3094.3677\\ 3137.3229 \end{array}$
Vibrationa 43. 165. 252. 401. 594. 885. 1055. 1192. 1271. 1342. 1422. 1422. 1496. 3045. 3096. 3160. Zero-point HOCHCCH3CH Electronic Cartesian C C C C 0 0 H H C	l harmonic f 1009 0305 7400 3085 5576 7709 6253 0156 5573 0094 6169 1051 8570 9014 correction 2CH200.Zgtp0 	58.2287 197.0364 310.3572 536.1713 790.6777 963.3209 1071.9139 1201.1349 1303.6814 1394.4848 1481.0544 1504.6700 3073.9297 3130.5898 3185.7677 (Hartree): -421.45 (Angs): -0.321246 0.518131 0.041686 -0.279022 -0.687902 0.317159 -1.672241 0.022345 1.991198 -0.838889 0.818419	0.095284 -0.127722 -0.584998 0.612972 0.189328 -0.272783 -0.066668 0.441649 0.109069 -1.230495 -1.169329 1.265590 1.183673	$\begin{array}{c} 238.2868\\ 332.7529\\ 573.7785\\ 875.4494\\ 1008.2226\\ 1084.4082\\ 1234.1893\\ 1323.4556\\ 1404.8444\\ 1484.2054\\ 1794.8701\\ 3094.3677\\ 3137.3229 \end{array}$
Vibrationa 43. 165. 252. 401. 594. 885. 1055. 1192. 1271. 1342. 1496. 3045. 3046. 3160. Zero-point HOCHCCH3CH 	l harmonic f 1009 0305 7400 3085 5576 7709 6253 0156 5573 0094 6169 1051 8570 9014 correction 2CH200.Zgtp0 	58.2287 197.0364 310.3572 536.1713 790.6777 963.3209 1071.9139 1201.1349 1303.6814 1394.4848 1481.0544 1504.6700 3073.9297 3130.5898 3185.7677 (Hartree): -421.45 (Angs): -0.321246 0.518131 0.041686 -0.279022 -0.687902 0.317159 -1.672241 0.022345 1.991198 -0.838889 0.818419	0.095284 -0.127722 -0.584998 0.612972 0.189328 -0.272783 -0.066668 0.441649 0.109069 -1.230495 -1.169329 1.265590 1.183673 -0.423113	$\begin{array}{c} 238.2868\\ 332.7529\\ 573.7785\\ 875.4494\\ 1008.2226\\ 1084.4082\\ 1234.1893\\ 1323.4556\\ 1404.8444\\ 1484.2054\\ 1794.8701\\ 3094.3677\\ 3137.3229 \end{array}$
Vibrationa 43. 165. 252. 401. 594. 885. 1055. 1192. 1271. 1342. 1422. 1422. 1422. 1422. 1422. 1426. 3096. 3160. Zero-point HOCHCCH3CH 	l harmonic f 1009 0305 7400 3085 5576 7709 6253 0156 5573 0094 6169 1051 8570 9014 correction 2CH200.Zgtpc correction 2CH200.Zgtpc state : 2-f coordinates -2.172461 -1.1668171 2.385520 0.187291 1.068171 2.385520 0.126622 0.126622 0.680113 1.185360 0.686718 -1.320539 2.308195	58.2287 197.0364 310.3572 536.1713 790.6777 963.3209 1071.9139 1201.1349 1303.6814 1394.4848 1481.0544 1504.6700 3073.9297 3130.5898 3185.76777 (Hartree): -421.45 (Angs): -0.321246 0.518131 0.041686 -0.279022 -0.687902 0.317159 -1.672241 0.022345 1.991198 -0.838889 0.819819 0.584699 -1.124351 -1.962562 2.227326	0.095284 -0.127722 -0.584998 0.612972 0.189328 -0.272783 -0.066668 0.441649 0.109069 -1.230495 -1.169329 1.265590 1.183673 -0.423113 0.506967	$\begin{array}{c} 238.2868\\ 332.7529\\ 573.7785\\ 875.4494\\ 1008.2226\\ 1084.4082\\ 1234.1893\\ 1323.4556\\ 1404.8444\\ 1484.2054\\ 1794.8701\\ 3094.3677\\ 3137.3229 \end{array}$
Vibrationa 43. 165. 252. 401. 594. 885. 1055. 1192. 1271. 1342. 1496. 3045. 3046. 3160. Zero-point HOCHCCH3CH 	l harmonic f 1009 0305 7400 3085 5576 7709 6253 0156 5573 0094 6169 1051 8570 9014 correction 2CH200.Zgtpc correction 2CH200.Zgtpc state : 2-f coordinates -2.172461 -1.1668171 2.385520 0.187291 1.068171 2.385520 0.126622 0.126622 0.680113 1.185360 0.686718 -1.320539 2.308195	58.2287 197.0364 310.3572 536.1713 790.6777 963.3209 1071.9139 1201.1349 1303.6814 1394.4848 1481.0544 1504.6700 3073.9297 3130.5898 3185.76777 (Hartree): -421.45 (Angs): -0.321246 0.518131 0.041686 -0.279022 -0.687902 0.317159 -1.672241 0.022345 1.991198 -0.838889 0.819819 0.584699 -1.124351 -1.962562 2.227326	0.095284 -0.127722 -0.584998 0.612972 0.189328 -0.272783 -0.066668 0.441649 0.109069 -1.230495 -1.169329 1.265590 1.183673 -0.423113 0.506967	$\begin{array}{c} 238.2868\\ 332.7529\\ 573.7785\\ 875.4494\\ 1008.2226\\ 1084.4082\\ 1234.1893\\ 1323.4556\\ 1404.8444\\ 1484.2054\\ 1794.8701\\ 3094.3677\\ 3137.3229 \end{array}$
Vibrationa 43. 165. 252. 401. 594. 885. 1055. 1192. 1271. 1342. 1422. 1422. 1422. 1422. 1422. 1426. 3096. 3160. Zero-point HOCHCCH3CH 	l harmonic f 1009 0305 7400 3085 5576 7709 6253 0156 5573 0054 6169 1051 8570 9014 correction 2CH200.Zgtp0 	58.2287 197.0364 310.3572 536.1713 790.6777 963.3209 1071.9139 1201.1349 1303.6814 1394.4848 1481.0544 1504.6700 3073.9297 3130.5898 3185.7677 (Hartree): -421.45 (Angs): -0.321246 0.518131 0.041686 -0.279022 -0.687902 0.317159 -1.672241 0.022345 1.991198 -0.83889 0.819819 0.584699 -1.124351 -1.962562 2.227326 2.550868 2.360131 (GHz): 3.3818200	153269 0.095284 -0.127722 0.584998 0.612972 0.189328 -0.272783 -0.066668 0.441649 0.109069 -1.230495 -1.169329 1.265590 1.183673 -0.423113 0.506967 -0.818376 0.816786 1.0889300	238.2868 332.7529 573.7785 875.4494 1008.2226 1084.4082 1234.1893 1323.4556 1404.8444 1484.2054 1794.8701 3094.3677 3137.3229 3918.9888
Vibrationa 43. 165. 252. 401. 594. 885. 1055. 1192. 1271. 1342. 1422. 1422. 1422. 1496. 3046. 3160. Zero-point HOCHCCH3CH 	l harmonic f 1009 0305 7400 3085 5576 7709 6253 0156 5573 0094 6169 1051 8570 9014 correction 2CH200.Zgtpc correction 2CH200.Zgtpc state : 2-J coordinates -2.172461 -1.165917 1.068171 2.385520 0.187291 1.068171 2.385520 0.126622 0.680113 1.185360 0.686718 -1.322705 0.126622 0.680113 1.185360 0.686718 -1.320539 -2.308195 -1.184559 -0.576415 -2.0576415	58.2287 197.0364 310.3572 536.1713 790.6777 963.3209 1071.9139 1201.1349 1303.6814 1394.4848 1481.0544 1504.6700 3073.9297 3130.5898 3185.7677 (Hartree): -421.45 (Angs): -0.321246 0.518131 0.041686 -0.279022 -0.687902 0.317159 -1.672241 0.022345 1.991198 -0.838889 0.819819 0.584699 -1.124351 -1.962562 2.227326 2.350131 (GHz): 3.3818200 irequencies (cm-1):	0.095284 -0.127722 -0.584998 0.612972 0.189328 -0.066668 0.441649 0.109069 -1.230495 -1.169329 1.265590 1.183673 -0.423113 0.506967 -0.818376 0.816786 1.0889300	238.2868 332.7529 573.7785 875.4494 1008.2226 1084.4082 1234.1893 1323.4556 1404.8444 1484.2054 1794.8701 3094.3677 3137.3229 3918.9888
Vibrationa 43. 165. 252. 401. 594. 885. 1055. 1192. 1271. 1342. 1496. 3045. 3046. 3045. 3046. 3160. Zero-point HOCHCCH3CH 	l harmonic f 1009 0305 7400 3085 5576 7709 6253 0156 5573 0054 6169 1051 8570 9014 correction 2CH200.Zgtp0 	58.2287 197.0364 310.3572 536.1713 790.6777 963.3209 1071.9139 1201.1349 1303.6814 1394.4848 1481.0544 1504.6700 3073.9297 3130.5898 3185.7677 (Hartree): -421.45 (Angs): -0.321246 0.518131 0.041686 -0.279022 -0.687902 0.317159 -1.672241 0.022345 1.991198 -0.83889 0.819819 0.584699 -1.124351 -1.962562 2.227326 2.550868 2.360131 (GHz): 3.3818200	0.095284 -0.127722 -0.584998 0.612972 0.189328 -0.066668 0.441649 0.109069 -1.230495 -1.169329 1.265590 1.183673 -0.423113 0.506967 -0.818376 0.816786 1.0889300	238.2868 332.7529 573.7785 875.4494 1008.2226 1084.4082 1234.1893 1323.4556 1404.8444 1484.2054 1794.8701 3094.3677 3137.3229 3918.9888
Vibrationa 43. 165. 252. 401. 594. 885. 1055. 1192. 1271. 1342. 1422. 1422. 1422. 1422. 1422. 1426. 3096. 3160. Zero-point HOCHCCH3CH 	l harmonic f 1009 0305 7400 3085 5100 5576 7709 6253 0156 5573 0094 6169 1051 8570 9014 correction 2CH200.Zgtpc 	58.227 197.0364 310.3572 536.1713 790.6777 963.3209 1071.9139 1201.1349 1303.6814 1394.4848 1481.0544 1504.6700 3073.9297 3130.5898 3185.7677 (Hartree): -421.45: (Angs): -0.321246 0.518131 0.041686 -0.279022 -0.687902 0.317159 -1.672241 0.022345 1.991198 -0.83889 0.819819 0.584699 -1.124351 -1.962562 2.227326 2.50668 2.360131 (GHz): 3.3818200 requencies (cm-1): 59.3591	0.095284 -0.127722 -0.584998 0.612972 0.189328 -0.066668 0.441649 0.109069 -1.230495 -1.169329 1.265590 1.183673 -0.423113 0.506967 -0.818376 0.816786 1.0889300	238.2868 332.7529 573.7785 875.4494 1008.2226 1084.4082 1234.1893 1323.4556 1404.8444 1484.2054 1794.8701 3094.3677 3137.3229 3918.9888 0.8774500 123.6889

1181.	8975	1203.12	36	1241.7774
1275.	1277	1291.21	27	1326.6449
1338.	6892	1396.85	76	1407.5070
1424.	5132	1482.07	98	1488.2826
1500.	1410	1517.07	05	1774.5180
3046.		3051.19		3094.0154
3095.		3107.20		3139.8687
3155.		3215.61		3868.0294
		lartree): 0.139		0000.0204
Zero-point	, correction (i	lartree): 0.135	021	
иосиссизси	I2CH200.Zgtpt			
		Hartree): -421.4	45212613	
	state : 2-A		10212010	
	coordinates (A	(ngs):		
C		-0.341528	-0.095140	
c	1.165326	0.542943	0.129471	
	-0.187364		0.611583	
c			-0 571457	
0	-1.043209 -2.372897	-0.328801	-0.141944	
			-0.141944	
	-3.062456	0.351967	0.198994	
0	1.924794 3.108102	-1.681023	0.107142	
Н		-0.051935	-0.454980	
C	1.367680		-0.131708	
Н	-0.093737	-0.750153 0.907621	1.295365 1.130262	
Н	-0.694026	0.907621	1.130262	
H	-1.146821	0.470655	-1.304120	
H	-0.647740	-1.226149	-1.042759	
Н	2.747212	-2.160115	-0.002551	
Н	2.358161	2.207788	-0.536103	
Н	1.245541	2.581101	0.787141	
Н	0.627563	2.581101 2.379937	-0.842295	
Rotational	constants (GH			0.8913600
Vibrationa	l harmonic fre	equencies (cm-1):	
44.	5717	- 62.78	76	124.9787
165.	7322	198.63	36	247.3023
251.	3303	323.52	66	341.8888
388.	0639	534.28	79	585.8553
590.	3510	792.74	93	869.2410
883.	3122	966.91	06	1011.3992
1053.	3917	1076.69	41	1081.4453
1191.	2637	1199.18	09	1233.0549
1281.	3985	1292.15	12	1332.3943
1337.		1393.42		1403.6697
1422.		1480.70		1484.0234
4405	7050	100.70		1704 0700

1503.7741 3078.2855

3128.8474

3187.1175

0.440597

0.082160

-0.051830

-0.181256

-1.896168

1.861328

-0.666473

1.063845

0.961918

-0.802550

1.914321 2.428605

200.9508 327.8353

482.9092 785.2912

1001.1203 1069.2113

1189.0477 1294.3287

1401.1275

1483.4063

1519.3107 3053.4774

3098.8228

-0.240010

0.107703 0.760028

-0.291915

0.392218

-0.444657

-0.060880

-0.170639 1.402354

1.407142

-0.931327

-0.913781 0.393316

-0.699395 0.757942

-0.780328 1.0160900

542.5799

790.7431

969.4043 1070.7385

1203.1236

582.9100

859.8135

1012.0313

1241.7774

1794.3768 3095.8321

3136.0435

3917.9089

0.8374500 94.8878

250.4780 372.3155

583.9397 855.9910

1021.6723 1106.8713

1240.3022 1310.4366

1410.1341

1498.2418

1774.2744 3085.9181

3140.5612

401.8149

584.9880 922.9408 1055.9308

1181.8975

1495.7953 3046.1018 3096.8492

3162.9429

HOCHCCH3CH2CH2OD.Zgttc

С

C

C O

0 0 H C H

H

H H

H H

Н

139.8178 290.2145

417.0661 592.0907

925.0215 1060.4102

1179.7885 1286.7704

1338.5068 1425.0838

1503.4465 3045.0797

3093.3019

Zero-point correction (Hartree): 0.139628

Cartesian coordinates (Angs): C 2.104641 -0.568463

1.312290

-0.027993 -1.112626 -2.377396 -3.360089

1.870417

3.059988 1.705336 -0.036159

-0.266928

-0.976950

2.655471 1.798883

H 1.798883 2.428005 H 0.953749 2.368736 Rotational constants (GHz): 3.3294000 Vibrational harmonic frequencies (cm-1): 38.7932 77.6442

E(UM062X/Aug-CC-pVTZ) (Hartree): -421.45042784 Electronic state : 2-A 217

	5005	2017 0071		2060 0260
	.5995 t correction	3217.9271 (Hartree): 0.13964		3868.9362
	H2CH2OO.Zgttt			
	Aug-CC-pVTZ)	(Hartree): -421.45	104760	
	c state : 2-A		101100	
	coordinates			
C	-2.053189	0.599099	-0.225343	
c c	-1.317933 0.021659		0.106343 0.769411	
c	1.093315		-0.283016	
0	2.369121	0.010541	0.392306	
0	3.344002		-0.447333	
0	-1.626086		0.028101	
H C	-3.014937 -1.764448		-0.715376 -0.202493	
Н	0.006837		1.432625	
Н	0.267704		1.363568	
Н	1.148329	-0.892628	-0.988741	
Н	0.949566		-0.824176	
H H	-2.309986 -2.716664		-0.202678 -0.730790	
Н	-1.874359		0.714363	
Н	-1.029221		-0.822790	
Rotationa		(GHz): 3.3026200		0.8528300
		requencies (cm-1):		
	.2380	76.3247		96.6421
	.4576 .3380	191.2049 307.2442		232.7439 337.3690
	.6337	476.7409		587.3282
	.6222	784.7065		865.6428
	.6411	1000.0943		1019.4168
	.7149	1066.9938		1109.0101
	. 1855	1197.6959 1296.4355		1224.3470 1313.5955
	.9015 .5135	1394.3958		1409.3311
	.4374	1481.1256		1490.5724
1501	.6101	1505.9176		1795.8774
	.8563	3073.8538		3087.7664
	.3978	3123.9218		3137.3848
	.5048 t correction	3187.7628 (Hartree): 0.13933		3918.4496
	H2CH2OO.Zlpmt			
~~~~~~~				
E(UM062X/		(Hartree): -421.45		
E(UM062X/ Electroni	Aug-CC-pVTZ)	(Hartree): -421.45		
E(UM062X/ Electroni Cartesian C	Aug-CC-pVTZ) c state : 2-A coordinates 1.709130	(Hartree): -421.45 (Angs): -0.226743	-0.323255	
E(UM062X/ Electroni Cartesian C C	Aug-CC-pVTZ) c state : 2-A coordinates 1.709130 0.795301	(Hartree): -421.45 (Angs): -0.226743 0.611124	151641 -0.323255 0.149026	
E(UM062X/ Electroni Cartesian C C C C	Aug-CC-pVTZ) c state : 2-A coordinates 1.709130 0.795301 -0.135776	(Hartree): -421.45 (Angs): -0.226743 0.611124 0.198069	-0.323255 0.149026 1.251049	
E(UM062X/ Electroni Cartesian C C C C C	Aug-CC-pVTZ) c state : 2-A coordinates 1.709130 0.795301 -0.135776 -1.593007	(Hartree): -421.45 (Angs): -0.226743 0.611124 0.198069 0.117408	-0.323255 0.149026 1.251049 0.813127	
E(UM062X/ Electroni Cartesian C C C C	Aug-CC-pVTZ) c state : 2-A coordinates 1.709130 0.795301 -0.135776	(Hartree): -421.45 (Angs): -0.226743 0.611124 0.198069 0.117408 -0.884811	-0.323255 0.149026 1.251049	
E(UM062X/ Electroni Cartesian C C C C C C C 0 0 0	Aug-CC-pVTZ) c state : 2-H coordinates 1.709130 0.795301 -0.135776 -1.593007 -1.758911 -1.500924 1.864615	(Hartree): -421.45 (Angs): -0.226743 0.611124 0.198069 0.117408 -0.884811 -0.409033 -1.493909	-0.323255 0.149026 1.251049 0.813127 -0.205799 -1.388435 0.166624	
E(UM062X/ Electroni Cartesian C C C C C C 0 0 0 0 0 H	Aug-CC-pVTZ) c state : 2-A coordinates 1.709130 0.795301 -0.135776 -1.593007 -1.758911 -1.500924 1.864615 2.384572	(Hartree): -421.45 (Angs): -0.226743 0.611124 0.198069 0.117408 -0.884811 -0.409033 -1.493099 0.062005	-0.323255 0.149026 1.251049 0.813127 -0.205799 -1.388435 0.166624 -1.120454	
E(UM062X/ Electroni Cartesian C C C C C C C C 0 0 0 0 H C	Aug-CC-pVTZ) c state : 2-4 coordinates 1.709130 0.795301 -0.135776 -1.593007 -1.758911 -1.500924 1.864615 2.384572 0.651378	(Hartree): -421.45 (Angs): -0.226743 0.611124 0.198069 0.117408 -0.884811 -0.409033 -1.493909 0.062005 1.990819	-0.323255 0.149026 1.251049 0.813127 -0.205799 -1.388435 0.166624 -1.120454 -0.417397	
E(UMO62X/ Electroni Cartesian C C C C C C C O O O H C H	Aug-CC-pVTZ) c state : 2-A coordinates 1.709130 0.795301 0.135776 -1.593007 -1.758911 1.500924 1.864615 2.384572 0.651378 0.163263	(Hartree): -421.45 (Angs): -0.226743 0.611124 0.198069 0.117408 -0.884811 -0.409033 -1.493909 0.062005 1.990819 -0.765875	-0.323255 0.149026 1.251049 0.813127 -0.205799 -1.388435 0.166624 -1.120454 -0.417397 1.658631	
E(UM062X/ Electroni Cartesian C C C C C C C C 0 0 0 0 H C	Aug-CC-pVTZ) c state : 2-4 coordinates 1.709130 0.795301 -0.135776 -1.593007 -1.758911 -1.500924 1.864615 2.384572 0.651378	(Hartree): -421.45 (Angs): -0.226743 0.611124 0.198069 0.117408 -0.884811 -0.409033 -1.493909 0.062005 1.990819 -0.765875 0.929779	-0.323255 0.149026 1.251049 0.813127 -0.205799 -1.388435 0.166624 -1.120454 -0.417397	
E(UM062X/ Electroni Cartesian C C C C C C C 0 0 0 H H C H H H H	Aug-CC-pVTZ) c state : 2-A coordinates 1.709130 0.795301 0.135776 -1.593007 -1.758911 1.500924 1.864615 2.384572 0.651378 0.163263 -0.093554 -2.229950 -1.960679	(Hartree): -421.45 (Angs): -0.226743 0.611124 0.198069 0.117408 -0.884811 -0.409033 -1.493909 0.062005 1.990819 -0.765875 0.929779 -0.209878 1.057390	-0.323255 0.149026 1.251049 0.813127 -0.205799 -1.388435 0.166624 -1.120454 -0.417397 1.658631 2.064129 1.632958 0.405589	
E(UM062X/ Electroni Cartesian C C C C C C O O O H H C H H H H H	Aug-CC-PVT2) Aug-CC-PVT2) c oordinates 1.709130 0.795301 -1.593007 -1.593007 -1.593007 -1.758911 -1.500924 1.864615 2.384572 0.651378 0.651378 0.651378 0.65323 -0.93554 -2.229950 -1.960679 2.506297	(Hartree): -421.45 (Angs): -0.226743 0.611124 0.198069 0.117408 -0.884811 -0.409033 -1.493909 0.062005 1.990819 -0.765875 0.929779 -0.209878 1.057390 -1.971295	151641 -0.323255 0.149026 1.251049 0.813127 -0.205799 -1.388435 0.166624 -1.120454 -0.417397 1.658631 2.064129 1.632958 0.405589 -0.360311	
E(UMO62X/ Electroni Cartesian C C C C C O O O H C H H H H H H H	Aug-CC-pVTZ) c state : 2-J coordinates 1.709130 0.795301 -0.135776 -1.558011 -1.500924 1.864615 2.864572 0.651378 0.651378 0.651378 0.65328 -2.229950 -1.960679 2.506297 -0.318260	(Hartree): -421.45 (Angs): -0.226743 0.611124 0.198069 0.117408 -0.884811 -0.409033 -1.493909 0.062005 1.990819 -0.765875 0.929779 -0.209878 1.057390 -1.971295 2.112806	151641 -0.323255 0.149026 1.251049 0.813127 -0.205799 -1.388435 0.166624 -1.120454 -0.417397 1.658631 2.064129 1.632958 0.405589 -0.360311 -0.904269 4.40772	
E(UMO62X/ Electroni Cartesian C C C C C C O O O H C H H H H H H H	Aug-CC-pVT2) Aug-CC-pVT2) c state : 2-A coordinates 1.709130 0.795301 0.135776 -1.593007 -1.593007 -1.758911 -1.500924 1.864615 2.384572 0.651378 0.651378 0.651378 0.65323 -0.093554 -2.229950 -1.960679 2.506297 -0.318260 1.422064	(Hartree): -421.45 (Angs): -0.226743 0.611124 0.198069 0.117408 -0.884811 -0.409033 -1.493909 0.062005 1.990819 -0.765875 0.929779 -0.209878 1.057390 -1.971295 2.112806	151641 -0.323255 0.149026 1.251049 0.813127 -0.205799 -1.388435 0.166624 -1.120454 -0.417397 1.658631 2.064129 1.632958 0.405589 -0.360311 -0.904269 4.40772	
E(UM062X/ Electroni Cartesian C C C C C C O O O H H C H H H H H H H	Aug-CC-pVT2) Aug-CC-pVT2) coordinates 1.709130 0.795301 0.135776 -1.593007 -1.758911 -1.500924 1.864615 2.384572 0.651378 0.651378 0.651378 0.651378 0.093554 -2.229950 0.1960679 2.506297 -0.318260 1.422064 0.725858	(Hartree): -421.45 (Angs): -0.226743 0.611124 0.198069 0.117408 -0.884811 -0.409033 -1.493909 0.062005 1.990819 -0.765875 0.929779 -0.209878 1.057390 -1.971295 2.112806 2.196291 2.746742	151641 -0.323255 0.149026 1.251049 0.813127 -0.205799 -1.388435 0.166624 -1.120454 -0.417397 1.658631 2.064129 1.632589 -0.360311 -0.304269 -1.158778 0.368080	1,3619900
E(UM062X/ Electroni Cartesian C C C C C O O O H C H H H H H H H H H H	Aug-CC-pVTZ) c state : 2-J coordinates 1.709130 0.795301 -0.135776 -1.558011 -1.500924 1.684615 2.384572 0.651378 0.651378 0.651378 0.651378 0.65263 -0.93554 -2.229950 -1.960679 2.506297 -0.318260 1.422064 0.725858 1 constants (	(Hartree): -421.45 (Angs): -0.226743 0.611124 0.198069 0.117408 -0.884811 -0.409033 -1.493909 0.062005 1.990819 -0.765875 0.929779 -0.209878 1.057390 -1.971295 2.112806 2.196291 2.746742	151641 -0.323255 0.149026 1.251049 0.813127 -0.205799 -1.388435 0.166624 -1.120454 -0.417397 1.658631 2.064129 1.632958 0.405589 -0.360311 -0.904269 -1.158778 0.368080 1.5844300	1.3619900
E(UM062X/ Electroni Cartesian C C C C C O O O H C C H H H H H H H H H	Aug-CC-pVTZ) c state : 2-J coordinates 1.709130 0.795301 -0.135776 -1.558011 -1.500924 1.684615 2.384572 0.651378 0.651378 0.651378 0.651378 0.65263 -0.93554 -2.229950 -1.960679 2.506297 -0.318260 1.422064 0.725858 1 constants (	(Hartree): -421.45 (Angs): -0.226743 0.611124 0.198069 0.117408 -0.884811 -0.409033 -1.493909 0.062005 1.990819 -0.765875 0.929779 -0.209878 1.057390 -1.971295 2.112806 2.196291 2.746742 (GHz): 2.4927700 requencies (cm-1): 95.0414	151641 -0.323255 0.149026 1.251049 0.813127 -0.205799 -1.388435 0.166624 -1.120454 -0.417397 1.658631 2.064129 1.632958 0.405589 -0.360311 -0.904269 -1.158778 0.368080 1.5844300	105.8187
E(UM062X/ Electroni Cartesian C C C C C O O O H C H H H H H H H H H H	Aug-CC-PVTZ) Aug-CC-PVTZ) c state : 2-J coordinates 1.709130 0.795301 -0.135776 -1.589017 -1.758911 -1.500924 1.864615 2.384652 0.651378 0.651378 0.651378 0.63263 -0.93554 -2.229950 -1.960679 2.506297 -0.318260 1.422064 0.7258588 1 constants ( al harmonic f .5354 .9951	(Hartree): -421.45 (Angs): -0.226743 0.611124 0.198069 0.117408 -0.884811 -0.409033 -1.493009 0.062005 1.990819 -0.765875 0.929779 -0.209878 1.057390 -1.971295 2.112806 2.196291 2.746742 (GHz): 2.4927700 (requencies (cm-1): 95.0414 201.3511 201.3511	151641 -0.323255 0.149026 1.251049 0.813127 -0.205799 -1.388435 0.166624 -1.120454 -0.417397 1.658631 2.064129 1.632958 0.405589 -0.360311 -0.904269 -1.158778 0.386800 1.5844300	105.8187 235.2032
E(UM062X/ Electroni Cartesian C C C C C O O O H C C H H H H H H H H H	Aug-CC-pVTZ) c state : 2-J coordinates 1.709130 0.795301 -0.135776 -1.593007 -1.758911 -1.500924 1.864615 2.384572 0.651378 0.163263 -0.093554 -2.229950 -1.960679 2.506297 -0.318260 1.422064 0.725858 1 constants ( al harmonic f 5354 .9951 .7503	(Hartree): -421.45 (Angs): -0.226743 0.611124 0.198069 0.117408 -0.884811 -0.409033 -1.493909 0.062005 1.990819 -0.765875 0.929779 -0.209878 1.057390 -1.971295 2.112806 2.196291 2.746742 (GHz): 2.4927700 requencies (cm-1): 95.0414 201.3511 319.9738	151641 -0.323255 0.149026 1.251049 0.813127 -0.205799 -1.388435 0.166624 -1.120454 -1.120454 -0.417397 1.658631 2.064129 1.632958 0.405589 -0.360311 -0.904269 -1.158778 0.368080 1.5844300	105.8187 235.2032 379.0078
E(UM062X/ Electroni Cartesian C C C C C C C C C C C C C C C C C U O O O H H H H H H H H H H H H H H H H	Aug-CC-PVT2) Aug-CC-PVT2) c state : 2-A coordinates 1.709130 0.795301 0.135776 -1.593007 -1.758911 1.500924 1.864615 2.384572 0.651378 0.163263 -0.093554 -2.229950 0.1422064 0.725858 1 constants ( al harmonic f .5354 .9951 .7503 .2898	(Hartree): -421.45 (Angs): -0.226743 0.611124 0.198069 0.117408 -0.884811 -0.409033 -1.493909 0.062005 1.990819 -0.765875 0.929779 -0.209878 1.057390 -1.971295 2.112806 2.196291 2.746742 (GHz): 2.4927700 irequencies (cm-1): 95.0414 201.3511 319.9738 530.7926	151641 -0.323255 0.149026 1.251049 0.813127 -0.205799 -1.388435 0.166624 -1.120454 -0.417397 1.658631 2.064129 1.632958 0.405589 -0.360311 -0.904269 -1.158778 0.368080 1.5844300	105.8187 235.2032 379.0078 560.7205
E(UM062X/ Electroni Cartesian C C C C C O O O H C C H H H H H H H H H	Aug-CC-pVTZ) c state : 2-J coordinates 1.709130 0.795301 -0.135776 -1.593007 -1.758911 -1.500924 1.864615 2.384572 0.651378 0.163263 -0.093554 -2.229950 -1.960679 2.506297 -0.318260 1.422064 0.725858 1 constants ( al harmonic f 5354 .9951 .7503	(Hartree): -421.45 (Angs): -0.226743 0.611124 0.198069 0.117408 -0.884811 -0.409033 -1.493909 0.062005 1.990819 -0.765875 0.929779 -0.209878 1.057390 -1.971295 2.112806 2.196291 2.746742 (GHz): 2.4927700 requencies (cm-1): 95.0414 201.3511 319.9738	151641 -0.323255 0.149026 1.251049 0.813127 -0.205799 -1.388435 0.166624 -1.120454 -0.417397 1.658631 2.064129 1.632958 0.405589 -0.360311 -0.904269 -1.158778 0.368080 1.5844300	105.8187 235.2032 379.0078
E(UM062X/ Electroni Cartesian C C C C C 0 0 H H C H H H H H H H H H H	Aug-CC-PVTZ) Aug-CC-PVTZ) c state : 2-J coordinates 1.709130 0.795301 -0.135776 -1.558011 -1.500924 1.664615 2.384652 0.651378 0.651378 0.651378 0.63263 -2.229950 -1.960679 2.506297 -0.318260 1.422064 0.725858 1 constants 6.3554 .9951 .7503 .2898 0.331	(Hartree): -421.45 (Angs): -0.226743 0.611124 0.198069 0.117408 -0.884811 -0.409033 -1.493909 0.062005 1.990819 -0.765875 0.929779 -0.209878 1.057390 -1.971295 2.112806 2.196291 2.746742 (GHz): 2.4927700 rrequencies (cm-1): 95.0414 201.3511 319.9738 530.7926 778.5857	151641 -0.323255 0.149026 1.251049 0.813127 -0.205799 -1.388435 0.166624 -1.120454 -0.417397 1.658631 2.064129 1.632958 0.405589 -0.360311 -0.904269 -1.158778 0.368080 1.5844300	105.8187 235.2032 379.0078 560.7205 863.2415
E(UM062X/ Electroni Cartesian C C C C C O O O H C C H H H H H H H H H	Aug-CC-PVTZ) Aug-CC-PVTZ) c state : 2-J coordinates 1.709130 0.795301 -0.135776 -1.558011 -1.500924 1.664615 2.384652 0.651378 0.163263 -0.093554 -2.229950 -1.960679 2.506297 -0.318260 1.422064 0.725658 1 constants 2.5354 1.5354 2.5354 2.5354 2.5354 2.5354 2.5354 2.5354 2.5354 2.5354 2.5354 2.5354 2.5354 2.5354 2.5354 2.5354 2.5354 2.5354 2.5354 2.5354 2.5354 2.5354 2.5354 2.5354 2.5354 2.5354 2.5354 2.5354 2.5354 2.5354 2.5354 2.5354 2.5354 2.5354 2.5354 2.5354 2.5354 2.5354 2.5354 2.5354 2.5354 2.5354 2.5354 2.5354 2.5354 2.5354 2.5354 2.5354 2.5354 2.5354 2.5354 2.5354 2.5354 2.5354 2.5354 2.5354 2.5354 2.5354 2.5354 2.5354 2.5354 2.5354 2.5354 2.5354 2.5354 2.5354 2.5354 2.5354 2.5354 2.5354 2.5354 2.5354 2.5354 2.5354 2.5354 2.5354 2.5354 2.5354 2.5354 2.5354 2.5354 2.5354 2.5354 2.5354 2.5354 2.5354 2.5354 2.5354 2.5354 2.5354 2.5354 2.5354 2.5354 2.5354 2.5354 2.5354 2.5354 2.5354 2.5354 2.5354 2.5354 2.5354 2.5354 2.5354 2.5354 2.5354 2.5354 2.5354 2.5354 2.5354 2.5354 2.5354 2.5354 2.5354 2.5354 2.5354 2.5354 2.5354 2.5354 2.5354 2.5354 2.5354 2.5354 2.5354 2.5354 2.5354 2.5354 2.5354 2.5354 2.5354 2.5354 2.5354 2.5354 2.5354 2.5354 2.5354 2.5354 2.5354 2.5354 2.5354 2.5354 2.5354 2.5354 2.5354 2.5354 2.5354 2.5354 2.5354 2.5354 2.5354 2.5354 2.5354 2.5354 2.5354 2.5354 2.5354 2.5354 2.5354 2.5354 2.5354 2.5354 2.5354 2.5354 2.5354 2.5354 2.5354 2.5354 2.5354 2.5354 2.5354 2.5354 2.5354 2.5354 2.5354 2.5354 2.5354 2.5354 2.5354 2.5354 2.5354 2.5354 2.5354 2.5354 2.5354 2.5354 2.5354 2.5354 2.5354 2.5354 2.5354 2.5354 2.5354 2.5354 2.5354 2.5354 2.5354 2.5354 2.5354 2.5354 2.5354 2.5354 2.5354 2.5354 2.5354 2.5354 2.5354 2.5354 2.5354 2.5354 2.5354 2.5354 2.5354 2.5354 2.5354 2.5354 2.5354 2.5354 2.5354 2.5354 2.5354 2.5354 2.5354 2.5354 2.5354 2.5354 2.5354 2.	(Hartree): -421.45 (Angs): -0.226743 0.611124 0.198069 0.117408 -0.884811 -0.409033 -1.493909 0.062005 1.990819 -0.765875 0.929779 -0.209878 1.057390 -1.971295 2.112806 2.196291 2.746742 (GHz): 2.4927700 (requencies (cm-1): 95.0414 201.3511 319.9738 530.7926 778.5857 973.1139 1072.5724 1204.4895	151641 -0.323255 0.149026 1.251049 0.813127 -0.205799 -1.388435 0.166624 -1.120454 -0.417397 1.658631 2.064129 1.632958 0.405589 -0.360311 -0.904269 -1.158778 0.368080 1.5844300	105.8187 235.2032 379.0078 560.7205 863.2415 999.1345 1078.9874 1233.3178
E(UM062X/ Electroni Cartesian C C C C C C 0 0 H H H H H H H H H H H H	Aug-CC-PVTZ) c state : 2-J coordinates 1.709130 0.795301 -0.135776 -1.593007 -1.758911 -1.500924 1.864615 2.384572 0.651378 0.163263 -0.093554 -2.229950 -1.960679 2.506297 -0.318260 1.422064 0.725658 1 constants ( al harmonic f .5354 .99951 .7503 .2898 .03311 .8703 .8970 .7482	(Hartree): -421.45 (Angs): -0.226743 0.611124 0.198069 0.117408 -0.884811 -0.409033 -1.493909 0.062005 1.990819 -0.765875 0.929779 -0.209878 1.057390 -1.971295 2.112806 2.196291 2.746742 (GHz): 2.4927700 requencies (cm-1): 95.0414 201.3511 319.9738 530.7926 778.5887 973.1139 1072.5724 1204.4895 1315.2524	151641 -0.323255 0.149026 1.251049 0.813127 -0.205799 -1.388435 0.166624 -1.120454 -0.417397 1.658631 2.064129 1.632958 0.405589 -0.360311 -0.904269 -1.158778 0.368080 1.5844300	$\begin{array}{c} 105.8187\\ 235.2032\\ 379.0078\\ 560.7205\\ 863.2415\\ 999.1345\\ 1078.9874\\ 1233.3178\\ 1326.5390 \end{array}$
E(UM062X/ Electroni Cartesian C C C C C C C C O O O H H H H H H H H H H H H H H H H	Aug-CC-PVTZ) Aug-CC-PVTZ) c state : 2-J coordinates 1.709130 0.795301 0.135776 -1.593007 -1.593007 -1.593017 -1.500924 1.864615 2.384572 0.651378 0.163263 -0.093554 -2.229950 -1.960679 2.506297 -0.318260 1.422064 0.725858 1 constants ( 1.5354 .2554 .2598 .2598 .2598 .2598 .2598 .2598 .2598 .2598 .2598 .2598 .2598 .2598 .2598 .2598 .2598 .2598 .2598 .2598 .2598 .2598 .2598 .2598 .2598 .2598 .2598 .2598 .2598 .2598 .2598 .2598 .2598 .2598 .2598 .2598 .2598 .2598 .2598 .2598 .2598 .2598 .2598 .2598 .2598 .2598 .2598 .2598 .2598 .2598 .2598 .2598 .2598 .2598 .2598 .2598 .2598 .2598 .2598 .2598 .2598 .2598 .2598 .2598 .2598 .2598 .2598 .2598 .2598 .2598 .2598 .2598 .2598 .2598 .2598 .2598 .2598 .2598 .2598 .2598 .2598 .2598 .2598 .2598 .2598 .2598 .2598 .2598 .2598 .2598 .2598 .2598 .2598 .2598 .2598 .2598 .2598 .2598 .2598 .2598 .2598 .2598 .2598 .2598 .2598 .2598 .2598 .2598 .2598 .2598 .2598 .2598 .2598 .2598 .2598 .2598 .2598 .2598 .2598 .2598 .2598 .2598 .2598 .2598 .2598 .2598 .2598 .2598 .2598 .2598 .2598 .2598 .2598 .2598 .2598 .2598 .2598 .2598 .2598 .2598 .2598 .2598 .2598 .2598 .2598 .2598 .2598 .2598 .2598 .2598 .2598 .2598 .2598 .2598 .2598 .2598 .2598 .2598 .2598 .2598 .2598 .2598 .2598 .2598 .2598 .2598 .2598 .2598 .2598 .2598 .2598 .2598 .2598 .2598 .2598 .2598 .2598 .2598 .2598 .2598 .2598 .2598 .2598 .2598 .2598 .2598 .2598 .2598 .2598 .2598 .2598 .2598 .2598 .2598 .2598 .2598 .2598 .2598 .2598 .2598 .2598 .2598 .2598 .2598 .2598 .2598 .2598 .2598 .2598 .2598 .2598 .2598 .2598 .2598 .2598 .2598 .2598 .2598 .2598 .2598 .2598 .2598 .2598 .2598 .2598 .2598 .2598 .2598 .2598 .2598 .2598 .2598 .2598 .2598 .2598 .2598 .2598 .2598 .2598 .2598 .2598 .2598 .2598 .2598 .2598 .2598 .2598 .2598 .2598 .25988 .25988 .25988 .25988 .25988 .25	(Hartree): -421.45 (Angs): -0.226743 0.611124 0.198069 0.117408 -0.884811 -0.409033 -1.493909 0.062005 1.990819 -0.765875 0.929779 -0.209878 1.057390 -1.971295 2.112806 2.196291 2.746742 (GHz): 2.4927700 irequencies (cm-1): 95.0414 201.3511 319.9738 530.7926 778.5887 973.1139 1072.5724 1204.4895 1315.2524 1393.7535	151641 -0.323255 0.149026 1.251049 0.813127 -0.205799 -1.388435 0.166624 -1.120454 -0.417397 1.658631 2.064129 1.632958 0.405589 -0.360311 -0.904269 -1.158778 0.368080 1.5844300	$\begin{array}{c} 105.8187\\ 235.2032\\ 379.0078\\ 560.7205\\ 863.2415\\ 999.1345\\ 1078.9874\\ 1233.3178\\ 1326.5390\\ 1416.5175 \end{array}$
E(UM062X/ Electroni Cartesian C C C C C O O O H C C H H H H H H H H H	Aug-CC-PVTZ) Aug-CC-PVTZ) c state : 2-J coordinates 1.709130 0.795301 -0.135776 -1.558017 -1.758911 -1.500924 1.864615 2.384615 2.384615 2.03517 0.093554 -2.229950 -1.960679 2.506297 -0.318260 1.422064 0.725858 1 constants ( al harmonic f 5.354 1.5354 2.8396 1.7503 2.89951 .7503 2.89951 .7503 2.89951 .7482 8.870 7.7482 8.8367 1.6355 5.8559	(Hartree): -421.45 (Angs): -0.226743 0.611124 0.198069 0.117408 -0.884811 -0.409033 -1.493909 0.062005 1.990819 -0.765875 0.929779 -0.209878 1.057390 -1.971295 2.112806 2.196291 2.746742 (GHz): 2.4927700 (requencies (cm-1): 95.0414 201.3511 319.9738 530.7926 778.5857 973.1139 1072.5724 1204.4885 1315.2524 1393.7535 1471.0735	151641 -0.323255 0.149026 1.251049 0.813127 -0.205799 -1.388435 0.166624 -1.120454 -0.417397 1.658631 2.064129 1.632958 0.405589 -0.360311 -0.904269 -1.158778 0.368080 1.5844300	$\begin{array}{c} 105.8187\\ 235.2032\\ 379.0078\\ 560.7205\\ 863.2415\\ 999.1345\\ 1078.9874\\ 1233.3178\\ 1326.5390\\ 1416.5175\\ 1483.8980 \end{array}$
E(UM062X/ Electroni Cartesian C C C C C C C C O O O H H H H H H H H H	Aug-CC-PVTZ) c state : 2-J coordinates 1.709130 0.795301 -0.135776 -1.58301 -1.500924 1.864615 2.384572 0.651378 0.163263 -0.093554 -2.229950 -1.960679 2.560297 -0.318260 1.422064 0.725858 1 constants ( al harmonic f 5354 1.8703 .2898 0.3331 .8703 .8970 .7482 .8367 .1635 .5533	(Hartree): -421.45 (Angs): -0.226743 0.611124 0.198069 0.117408 -0.884811 -0.409033 -1.493909 0.062005 1.990819 -0.765875 0.929779 -0.209878 1.057390 -1.971295 2.112806 2.196291 2.746742 (GH2): 2.4927700 Frequencies (cm-1): 95.0414 201.3511 319.9738 530.7926 778.5887 973.1139 1072.5724 1204.4895 1315.2524 1393.7535 1471.0735 1450.6414	151641 -0.323255 0.149026 1.251049 0.813127 -0.205799 -1.388435 0.166624 -1.120454 -0.417397 1.658631 2.064129 1.632958 0.405589 -0.360311 -0.904269 -1.158778 0.368080 1.5844300	$\begin{array}{c} 105.8187\\ 235.2032\\ 379.0078\\ 560.7205\\ 863.2415\\ 999.1345\\ 1078.9874\\ 1233.3178\\ 1326.5390\\ 1416.5175\\ 1483.8980\\ 1794.0954 \end{array}$
E(UM062X/ Electroni Cartesian C C C C C C C C C C C C C C C C C C C	Aug-CC-PVTZ) Aug-CC-PVTZ) c state : 2-J coordinates 1.709130 0.795301 -0.135776 -1.558017 -1.758911 -1.500924 1.864615 2.384615 2.384615 2.03517 0.093554 -2.229950 -1.960679 2.506297 -0.318260 1.422064 0.725858 1 constants ( al harmonic f 5.354 1.5354 2.8396 1.7503 2.89951 .7503 2.89951 .7503 2.89951 .7482 8.870 7.7482 8.8367 1.6355 5.8559	(Hartree): -421.45 (Angs): -0.226743 0.611124 0.198069 0.117408 -0.884811 -0.409033 -1.493909 0.062005 1.990819 -0.765875 0.929779 -0.209878 1.057390 -1.971295 2.112806 2.196291 2.746742 (GHz): 2.4927700 (requencies (cm-1): 95.0414 201.3511 319.9738 530.7926 778.5857 973.1139 1072.5724 1204.4885 1315.2524 1393.7535 1471.0735	151641 -0.323255 0.149026 1.251049 0.813127 -0.205799 -1.388435 0.166624 -1.120454 -0.417397 1.658631 2.064129 1.632958 0.405589 -0.360311 -0.904269 -1.158778 0.368080 1.5844300	$\begin{array}{c} 105.8187\\ 235.2032\\ 379.0078\\ 560.7205\\ 863.2415\\ 999.1345\\ 1078.9874\\ 1233.3178\\ 1326.5390\\ 1416.5175\\ 1483.8980 \end{array}$
E(UM062X/ Electroni Cartesian C C C C C C C C C C C C C C C C C C C	Aug-CC-PVTZ) Aug-CC-PVTZ) c state : 2-J coordinates 1.709130 0.795301 -0.135776 -1.589017 1.560924 1.864615 2.384572 0.651378 0.163263 -0.093554 -2.229950 -1.960679 2.506297 -0.318260 1.422064 0.725858 1 constants ( al harmonic f 5354 1.5354 2.8985 0.3331 .8703 .8970 .7482 .8367 .1635 .5859 .5533 .5267 .3892 .4578	(Hartree): -421.45 (Angs): -0.226743 0.611124 0.198069 0.117408 -0.884811 -0.409033 -1.493909 0.662005 1.990819 -0.765875 0.929779 -0.209878 1.057390 -1.971295 2.112806 2.196291 2.746742 (GHz): 2.4927700 Frequencies (cm-1): 95.0414 201.3511 319.9738 530.7926 778.5857 973.1139 1072.5724 1393.7535 1471.0735 1505.6461 3048.6438 3132.5227 3183.7466	151641 -0.323255 0.149026 1.251049 0.813127 -0.205799 -1.388435 0.166624 -1.120454 -0.417397 1.658631 2.064129 1.632958 0.405589 -0.360311 -0.904269 -1.158778 0.368080 1.5844300	$\begin{array}{c} 105.8187\\ 235.2032\\ 379.0078\\ 560.7205\\ 863.2415\\ 999.1345\\ 1078.9874\\ 1233.3178\\ 1326.5390\\ 1416.5175\\ 1483.8980\\ 1794.0954\\ 3096.0378 \end{array}$
E(UM062X/ Electroni Cartesian C C C C C C C C C C C C C C C C C C C	Aug-CC-PVTZ) Aug-CC-PVTZ) c state : 2-J coordinates 1.709130 0.795301 -0.135776 -1.589017 1.560924 1.864615 2.384572 0.651378 0.163263 -0.093554 -2.229950 -1.960679 2.506297 -0.318260 1.422064 0.725858 1 constants ( al harmonic f 5354 1.5354 2.8985 0.3331 .8703 .8970 .7482 .8367 .1635 .5859 .5533 .5267 .3892 .4578	(Hartree): -421.45 (Angs): -0.226743 0.611124 0.198069 0.117408 -0.884811 -0.409033 -1.493909 0.062005 1.990819 -0.765875 0.929779 -0.209878 1.057390 -1.971295 2.112806 2.196291 2.746742 (GHz): 2.4927700 (requencies (cm-1): 95.0414 201.3511 319.9738 530.7926 778.5857 973.1139 1072.5724 1204.4895 1315.2524 1393.7535 1471.0735 1505.6461 3048.6438 3132.5287	151641 -0.323255 0.149026 1.251049 0.813127 -0.205799 -1.388435 0.166624 -1.120454 -0.417397 1.658631 2.064129 1.632958 0.405589 -0.360311 -0.904269 -1.158778 0.368080 1.5844300	$\begin{array}{c} 105.8187\\ 235.2032\\ 379.0078\\ 560.7205\\ 863.2415\\ 999.1345\\ 1078.9874\\ 1233.3178\\ 1326.5390\\ 1416.5175\\ 1483.8980\\ 1794.0954\\ 3096.0378\\ 3136.3074 \end{array}$

HOCHCCH3CH2CH2O0.Zlppt

поспосност	1206200.21000		
~~~~~~~		-	
E(UM062X/A	ug-CC-pVTZ)	(Hartree): -421.	45063142
Electronic	state : 2-A	1	
Cartesian	coordinates	(Angs):	
С	1.819552	-0.330908	-0.295792
С	0.907450	0.556593	0.077349
С	-0.151373	0.204237	1.084539

С	-1.554601	0.556428	0.624112	
0	-1.857585	-0.056339	-0.648478	
0	-1.921103	-1.348537	-0.548453	
0	1.866143	-1.596525	0.219269	
Н	2.588540	-0.082635	-1.018835	
С	0.908945	1.941423	-0.497872	
Н	-0.110448	-0.857348	1.317768	
Н	0.020190	0.753581	2.016356	
Н	-2.305341	0.217826	1.336218	
н	-1.677583	1.621621	0.436252	
н	2.486993	-2.129793	-0.278425	
Н	1.785546	2.109178	-1.121442	
Н	0.908141	2.695031	0.293948	
Н	0.024480	2.117110	-1.114549	
Rotational	. constants (GH	lz): 2.58754	00 1.5287200	1.1667400
Vibrationa	l harmonic fre	equencies (cm-1):	
25.	7644	49.28	00	143.5286
	0971	194.18		236.4249
	4320	313.87		362.1245
	1788	512.51		567.3335
	1476	775.25		848.2362
891.	7903	976.01	22	984.2137
1030.	8415	1070.14	23	1099.5314
1187.	0526	1205.53	19	1235.7481
1259.	3822	1295.74	44	1330.1128
1357.		1401.95		1418.2209
1421.		1472.16		1484.9152
1492.		1509.27		1800.8498
3041.	9735	3043.39	68	3091.0038
3098.	1414	3136.72	52	3141.4738
3157.	9596	3179.46	53	3920.8526
		Hartree): 0.139		
F				
unquaquaq	00000 71-++			
	I2CH2OO.Zlptt			
		Hartree): -421.	45028605	
Electronic	: state : 2-A			
Cartesian	coordinates (A	Angs):		
С	-1.999039	0.048185	-0.452034	
С	-0.949007	-0.534742	0.109762	
c	-0.098358	0.197613	1.112093	
С	1.387094	0.049875	0.860514	
0	1.669237	0.580826	-0.453851	
0	2.902767	0.373239	-0.795236	
0	-2.371765	1.330853	-0.154412	
Н	-2.623033	-0.474901	-1.167680	
С	-0.587990	-1.950106	-0.229491	
н	-0.365097	1.252916	1.129000	
		-0.197648		
Н	-0.285842		2.115933	
Н	1.981323	0.618614	1.574282	
Н	1.718042	-0.987696	0.863734	
Н	-3.072826	1.612212	-0.743375	
Н	-1.339358	-2.404120	-0.873313	
н	-0.502860	-2.560579	0.673214	
н	0.371533	-2.003091	-0.748869	
	constants (GH			1.0333300
		equencies (cm-1		1.0000000
				400 7004
	1387	57.48		108.7861
193.	6568	213.32		241.8764
280.	4807	312.91	97	337.6982
395.	8865	470.84	39	561.6418
628.	8962	777.31	26	841.8577
886.	3631	973.25	80	1014.9300
1045.		1075.90		1095.4822
1182.		1204.60		1236.3738
1270.		1204.00		1322.9877
1356.		1401.36		1418.2395
1424.		1470.82		1485.0320
1497.	3576	1514.28	76	1801.0893
3043.	5390	3045.91	27	3091.0014
3095.	0292	3129.73	64	3138.1720
3148.		3183.16		3920.9824
		Hartree): 0.139		
Tore bound		01 00, . 0.100		
nuchconsor	100H000 7mm+ -			
	I2CH200.Zpmtc			
		Hartree): -421.	44892315	
Electronic	state : 2-A			
	coordinates (A	Angs):		
С	1.225893		0.077346	

Н				
	3.551357	0.153489	0.021877	
Н	3.006202	-1.197355	-0.971065	
н	2.980993		0.779600	
	. constants (GH			0.9796100
		equencies (cm-1)		445 0005
	6519 5452	76.298		145.2685 267.3857
	9970	220.548 345.493		349.8160
	9702	518.064		563.8675
	1732	787.765		832.0384
	1017	1004.346		1016.8289
1036.		1075.044		1108.9520
1184.	7616	1207.407	7	1234.1039
1280.	7706	1305.738	34	1323.5230
1391.		1412.276		1419.7006
1431.		1463.864		1485.3120
1500.		1503.726		1772.1061
3039. 3087.		3041.939 3096.280		3077.8754 3142.7642
3155.		3200.503		3814.3305
		Hartree): 0.1399		0014.0000
1				
НОСНССНЗСН	12CH2OO.Zptpc			
~~~~~~~~				
E(UM062X/A	ug-CC-pVTZ) (H	Hartree): -421.4	5311898	
	state : 2-A			
	coordinates (A		0 444000	
C	-1.337776	1.167113	0.144008	
C C	-1.356078	-0.137348	-0.121298	
c	-0.086233 0.933326	-0.827402 -0.932568	-0.549217 0.592911	
0 0	2.279812	-0.698882	0.113257	
0	2.414009	0.523274	-0.297511	
0	-0.265061	1.992419	0.069056	
н	-2.225219	1.700550	0.458868	
С	-2.610523	-0.947993	0.004703	
н	-0.305186	-1.817407	-0.945692	
Н	0.390244	-0.264818	-1.356330	
Н	0.747120	-0.187308	1.364677	
Н	0.975110	-1.922479	1.039906	
H	0.546981 -2.881161	1.524914 -1.403777	-0.173442 -0.950454	
Н	-3.446566	-0.332927	0.334061	
	-2.487689	-1.762045	0.723351	
н		11102010		1 0400200
H Rotational		Iz): 3.229080		1.0409300
Rotational	constants (GH	Hz): 3.229080 equencies (cm-1)		1.0409300
Rotational Vibrationa	constants (GH	Hz): 3.229080 equencies (cm-1) 75.403	:	181.5667
Rotational Vibrationa 70.	. constants (GH 1 harmonic fre	equencies (cm-1)	:	
Rotational Vibrationa 70. 196. 296.	. constants (GH 11 harmonic fre 9878 5113 6820	equencies (cm-1) 75.403 214.070 349.585	: 34 93 54	181.5667 295.3972 401.9228
Rotational Vibrationa 70. 196. 296. 527.	constants (GH l harmonic fre 9878 5113 6820 4069	equencies (cm-1) 75.403 214.070 349.585 567.364	: 34 33 34 44	181.5667 295.3972 401.9228 592.9057
Rotational Vibrationa 70. 196. 296. 527. 606.	constants (GH l harmonic fre 9878 5113 6820 4069 8148	equencies (cm-1) 75.403 214.070 349.585 567.364 804.710	: 34 33 54 44 00	181.5667 295.3972 401.9228 592.9057 871.8093
Rotational Vibrationa 70. 196. 296. 527. 606. 930.	constants (GH l harmonic fre 9878 5113 6820 4069 8148 0972	equencies (cm-1) 75.403 214.070 349.585 567.364 804.710 964.897	: 34 33 34 44 90 6	181.5667 295.3972 401.9228 592.9057 871.8093 1014.9382
Rotational Vibrationa 70. 196. 296. 527. 606. 930. 1033.	constants (GH l harmonic fre 9878 5113 6820 4069 8148 0972 8493	equencies (cm-1) 75.403 214.070 349.585 567.364 804.711 964.897 1073.472	: :4 :4 :6 :1 :1 :1 :1 :1 :1 :1 :1 :1 :1	181.5667 295.3972 401.9228 592.9057 871.8093 1014.9382 1075.2889
Rotational Vibrationa 70. 196. 296. 527. 606. 930. 1033. 1200.	constants (GH l harmonic fre 9878 5113 6820 4069 8148 0972 8493 6918	equencies (cm-1) 75.403 214.070 349.585 567.364 804.710 964.897 1073.472 1213.196	: :4 :4 :4 :4 :4 :4 :6 :1 :9	181.5667 295.3972 401.9228 592.9057 871.8093 1014.9382 1075.2889 1246.7772
Rotational Vibrationa 70. 196. 296. 527. 606. 930. 1033. 1200. 1288.	constants (GH l harmonic fre 9878 5113 6820 4069 8148 0972 8493 6918 4881	equencies (cm-1) 75.403 214.070 349.588 567.364 804.710 964.897 1073.472 1213.196 1302.610	: :44 :44 :44 :46 :66 :21 :99 :88	181.5667 295.3972 401.9228 592.9057 871.8093 1014.9382 1075.2889 1246.7772 1325.8487
Rotational Vibrationa 70. 196. 296. 527. 606. 930. 1033. 1200.	constants (GH l harmonic fre 9878 5113 6820 4069 8148 0972 8493 6918 4881 4861	equencies (cm-1) 75.403 214.070 349.585 567.364 804.710 964.897 1073.472 1213.196	:: :4 :4 :4 :4 :4 :6 :1 :9 :9 :8 :4 :4	181.5667 295.3972 401.9228 592.9057 871.8093 1014.9382 1075.2889 1246.7772
Rotational Vibrationa 70. 1966. 296. 527. 606. 930. 1033. 1200. 1288. 1368.	constants (GH l harmonic fre 9878 5113 6820 4069 8148 0972 8493 6918 4881 4561 7255	equencies (cm-1) 75.403 214.07( 349.585 567.364 804.71( 964.897 1073.472 1213.196 1302.61( 1398.804	:: :4 :4 :4 :4 :4 :6 :1 :9 :8 :8 :8 :4 :3 :3	181.5667 295.3972 401.9228 592.9057 871.8093 1014.9382 1075.2889 1246.7772 1325.8487 1406.8098
Rotational Vibrationa 70. 1966. 2966. 527. 6066. 9300. 1033. 12000. 1288. 1368. 1423.	constants (GH l harmonic fre 9878 5113 6820 4069 8148 0972 8493 6918 4881 4881 4561 7255 4373	equencies (cm-1) 75.403 214.070 349.588 567.364 804.710 964.897 1073.472 1213.196 1302.610 1398.804 1482.515	:: 94 94 94 94 96 76 76 76 76 76 76 99 98 88 88 88 88 80 80	181.5667 295.3972 401.9228 592.9057 871.8093 1014.9382 1075.2889 1246.7772 1325.8487 1406.8098 1494.0460
Rotational Vibrationa 70. 196. 296. 527. 606. 930. 1033. 1200. 1288. 1368. 1423. 1503. 3042. 3100.	constants (GH l harmonic fre 9878 5113 6820 4069 8148 0972 8493 6918 4881 4561 7255 4373 6950 2097	equencies (cm-1) 75.403 214.070 349.588 567.364 804.710 964.897 1073.472 1213.196 1302.610 1398.804 1482.511 1508.803 3059.088 3121.806	:: 44 33 54 44 45 76 66 21 59 88 84 44 33 30 00 66 52	$181.5667 \\ 295.3972 \\ 401.9228 \\ 592.9057 \\ 871.8093 \\ 1014.9382 \\ 1075.2889 \\ 1246.7772 \\ 1325.8487 \\ 1406.8098 \\ 1494.0460 \\ 1762.0564 \\ 3090.0887 \\ 3137.0446 \\ \end{cases}$
Rotational Vibrationa 70, 196. 296. 527. 606. 930. 1033. 1200. 1288. 1368. 1368. 1423. 1503. 3042. 3100. 3166.	constants (GH l harmonic fre 9878 5113 6820 4069 8148 0972 8493 6918 4881 4881 4561 7255 4373 6950 2097 2918	equencies (cm-1) 75.403 214.070 349.585 567.364 804.710 964.897 1073.472 1213.196 1302.610 1398.804 1482.515 1508.803 3059.085 3121.806 3210.151	:: 44 54 54 54 54 56 76 76 77 75 77 75 75 75 75 75 75 75	$\begin{array}{c} 181.5667\\ 295.3972\\ 401.9228\\ 592.9057\\ 871.8093\\ 1014.9382\\ 1075.2889\\ 1246.7772\\ 1325.8487\\ 1406.8098\\ 1494.0460\\ 1762.0564\\ 3090.0887\end{array}$
Rotational Vibrationa 70, 196. 296. 527. 606. 930. 1033. 1200. 1288. 1368. 1368. 1423. 1503. 3042. 3100. 3166.	constants (GH l harmonic fre 9878 5113 6820 4069 8148 0972 8493 6918 4881 4881 4561 7255 4373 6950 2097 2918	equencies (cm-1) 75.403 214.070 349.588 567.364 804.710 964.897 1073.472 1213.196 1302.610 1398.804 1482.511 1508.803 3059.088 3121.806	:: 44 54 54 54 54 56 76 76 77 75 77 75 75 75 75 75 75 75	$181.5667 \\ 295.3972 \\ 401.9228 \\ 592.9057 \\ 871.8093 \\ 1014.9382 \\ 1075.2889 \\ 1246.7772 \\ 1325.8487 \\ 1406.8098 \\ 1494.0460 \\ 1762.0564 \\ 3090.0887 \\ 3137.0446 \\ \end{cases}$
Rotational Vibrationa 70, 196. 296. 527. 606. 930. 1033. 1200. 1288. 1368. 1368. 1423. 1503. 3042. 3100. 3166.	constants (GH l harmonic fre 9878 5113 6820 4069 8148 0972 8493 6918 4881 4881 4561 7255 4373 6950 2097 2918	equencies (cm-1) 75.403 214.070 349.585 567.364 804.710 964.897 1073.472 1213.196 1302.610 1398.804 1482.515 1508.803 3059.085 3121.806 3210.151	:: 44 54 54 54 54 56 76 76 77 75 77 75 75 75 75 75 75 75	$181.5667 \\ 295.3972 \\ 401.9228 \\ 592.9057 \\ 871.8093 \\ 1014.9382 \\ 1075.2889 \\ 1246.7772 \\ 1325.8487 \\ 1406.8098 \\ 1494.0460 \\ 1762.0564 \\ 3090.0887 \\ 3137.0446 \\ \end{cases}$
Rotational Vibrationa 70, 196. 296. 527. 606. 930. 1033. 1200. 1288. 1423. 1503. 3042. 3100. 3166. Zero-point	constants (GH l harmonic fre 9878 5113 6820 4069 8148 0972 8493 6918 4881 4881 4561 7255 4373 6950 2097 2918 correction (H	equencies (cm-1) 75.403 214.070 349.585 567.364 804.710 964.897 1073.472 1213.196 1302.610 1398.800 3059.085 3121.806 3210.1551 Hartree): 0.1406	:: 94 94 94 94 96 96 98 98 98 98 98 98 99 98 98 99 98 99 98 99 98 99 98 99 98 98	$181.5667 \\ 295.3972 \\ 401.9228 \\ 592.9057 \\ 871.8093 \\ 1014.9382 \\ 1075.2889 \\ 1246.7772 \\ 1325.8487 \\ 1406.8098 \\ 1494.0460 \\ 1762.0564 \\ 3090.0887 \\ 3137.0446 \\ \end{cases}$
Rotational Vibrationa 70, 196. 296. 527. 606. 930. 1033. 1200. 1288. 1368. 1423. 1503. 3042. 3100. 3166. Zero-point	. constants (GH 1 harmonic fre 9878 5113 6820 4069 8148 0972 8493 6918 4881 4581 7255 4373 6950 2097 2918 : correction (H 33CH2CH200.cycf	equencies (cm-1) 75.403 214.07( 349.585 567.364 804.71( 964.897 1073.472 1213.196 1302.61( 1398.804 1482.515 1508.803 3059.085 3121.806 3210.155 Hartree): 0.1406	:: 44 33 34 44 45 46 47 39 38 44 45 33 30 56 52 77 571 0. Zh	$181.5667 \\ 295.3972 \\ 401.9228 \\ 592.9057 \\ 871.8093 \\ 1014.9382 \\ 1075.2889 \\ 1246.7772 \\ 1325.8487 \\ 1406.8098 \\ 1494.0460 \\ 1762.0564 \\ 3090.0887 \\ 3137.0446 \\ \end{cases}$
Rotational Vibrationa 70. 196. 296. 527. 606. 930. 1033. 1200. 1288. 1368. 1423. 1503. 3042. 3100. 3166. Zero-point	. constants (GH 1 harmonic fre 9878 5113 6820 4069 8148 0972 8493 6918 4881 4561 7255 4373 6950 2097 2918 : correction (H 3CH2CH200.cych	equencies (cm-1) 75.403 214.07( 349.585 567.364 804.71( 964.897 1073.477 1213.196 1302.61( 1398.804 1482.515 1508.803 3059.085 3121.806 3210.151 Hartree): 0.1406	:: 44 33 54 44 45 46 59 59 59 58 66 52 57 77 1 2 2 2 7 7 1 	$181.5667 \\ 295.3972 \\ 401.9228 \\ 592.9057 \\ 871.8093 \\ 1014.9382 \\ 1075.2889 \\ 1246.7772 \\ 1325.8487 \\ 1406.8098 \\ 1494.0460 \\ 1762.0564 \\ 3090.0887 \\ 3137.0446 \\ \end{cases}$
Rotational Vibrationa 296. 527. 606. 930. 1033. 1200. 1288. 1368. 1423. 1503. 3042. 3100. 3166. Zero-point TS.HOCHCCE E(CCSD(T)/	. constants (GH 1 harmonic fre 9878 5113 6820 4069 8148 0972 8493 6918 4881 4561 7255 4373 6950 2097 2918 correction (H 3CH2CH200.cycf Aug-CC-pVT2)	equencies (cm-1) 75.403 214.070 349.588 567.364 804.710 964.897 1073.472 1213.196 1302.610 1398.800 3059.088 3121.806 3210.1551 Hartree): 0.1406	::	$181.5667 \\ 295.3972 \\ 401.9228 \\ 592.9057 \\ 871.8093 \\ 1014.9382 \\ 1075.2889 \\ 1246.7772 \\ 1325.8487 \\ 1406.8098 \\ 1494.0460 \\ 1762.0564 \\ 3090.0887 \\ 3137.0446 \\ \end{cases}$
Rotational Vibrationa 70. 196. 296. 527. 606. 930. 1033. 1200. 1288. 1368. 1368. 1423. 1503. 3042. 3100. 3166. Zero-point TS.HOCHCCE E(CCSD(T)/ E(CCSD/Aug T1 di	. constants (GH l harmonic fre 9878 5113 6820 4069 8148 0972 8493 6918 4881 45561 7255 4373 6950 2097 2918 : correction (H 3CH2CH200.cycf -cC-pVTZ) (Har agnostic: 0.(	equencies (cm-1) 75.403 214.070 349.588 567.364 804.710 964.897 1073.472 1213.196 1302.610 1398.804 1482.515 1508.800 3059.085 3121.806 3210.155 Hartree): 0.1406 HOCHCCH3CH2CH200 Chartree): -420.747 227632	:: 54 54 53 54 54 54 54 56 56 52 7 7 571 52 571 52 571 52 571 52 571 52 571 52 571 52 571 52 57 57 57 57 57 57 57 57 57 57	$181.5667 \\ 295.3972 \\ 401.9228 \\ 592.9057 \\ 871.8093 \\ 1014.9382 \\ 1075.2889 \\ 1246.7772 \\ 1325.8487 \\ 1406.8098 \\ 1494.0460 \\ 1762.0564 \\ 3090.0887 \\ 3137.0446 \\ \end{cases}$
Rotational Vibrationa 70. 196. 296. 527. 606. 930. 1033. 1200. 1288. 1368. 1368. 1423. 1503. 3042. 3100. 3166. Zero-point TS.HOCHCCE E(CCSD(T)/ E(CCSD/Aug T1 di	. constants (GH l harmonic fre 9878 5113 6820 4069 8148 0972 8493 6918 4881 45561 7255 4373 6950 2097 2918 : correction (H 3CH2CH200.cycf -cC-pVTZ) (Har agnostic: 0.(	equencies (cm-1) 75.403 214.070 349.588 567.364 804.710 964.897 1073.472 1213.196 1302.610 1398.804 1482.515 1508.800 3059.085 3121.806 3210.155 Hartree): 0.1406 HOCHCCH3CH2CH200 Chartree): -420.747 227632	:: 54 54 53 54 54 54 54 56 56 52 7 7 571 52 571 52 571 52 571 52 571 52 571 52 571 52 571 52 57 57 57 57 57 57 57 57 57 57	$181.5667 \\ 295.3972 \\ 401.9228 \\ 592.9057 \\ 871.8093 \\ 1014.9382 \\ 1075.2889 \\ 1246.7772 \\ 1325.8487 \\ 1406.8098 \\ 1494.0460 \\ 1762.0564 \\ 3090.0887 \\ 3137.0446 \\ \end{cases}$
Rotational Vibrationa 70, 196. 296. 527. 606. 930. 1033. 1200. 1288. 1368. 1423. 1503. 3042. 3100. 3166. Zero-point TS.HOCHCCH E(CCSD/Aug E(MP2/Aug= E(MP3/Aug= E(MP3/Aug=	Constants (GH l harmonic fre 9878 5113 6820 4069 8148 0972 8493 6918 4881 4881 4561 7255 4373 6950 2097 2918 correction (H 3CH2CH200.cycH Aug-CC-pVTZ) (Hart cC-pVTZ) (Hart CC-pVTZ) (Hart	equencies (cm-1) 75,403 214,077 349,585 567,364 804,711 964,897 1073,472 1213,196 1302,610 1398,804 1482,516 1508,803 3059,085 3121,806 3210,155 14artree): 0.1406 HOCHCCH3CH2CH2OC CHartree): -420,747 227632 tree): -420,6895 tree): -420,7275	:: 44 43 44 44 46 47 47 48 48 48 48 48 48 48 49 48 48 49 48 49 48 49 49 49 49 49 49 49 49 49 49	$181.5667 \\ 295.3972 \\ 401.9228 \\ 592.9057 \\ 871.8093 \\ 1014.9382 \\ 1075.2889 \\ 1246.7772 \\ 1325.8487 \\ 1406.8098 \\ 1494.0460 \\ 1762.0564 \\ 3090.0887 \\ 3137.0446 \\ \end{cases}$
Rotational Vibrationa 70. 196. 296. 527. 606. 930. 1033. 1200. 1288. 1368. 1368. 1368. 1423. 1503. 3042. 3100. 3166. Zero-point TS.HOCHCCE E(CCSD/Aug E(CCSD/Aug E(MP2/Aug E(MP2/Aug E(MP2/Aug	. constants (GH 1 harmonic fre 9878 5113 6820 4069 8148 0972 8493 6918 4881 4561 7255 4373 6950 2097 2918 : correction (H 3CH2CH200.cycf -CC-pVTZ) (Hart (C-pVTZ) (Hart -CC-pVTZ) (Hart	equencies (cm-1) 75.403 214.070 349.588 567.364 804.710 964.897 1073.472 1213.196 1302.610 1398.804 1482.515 1508.803 3059.003 3059.003 3121.806 3210.155 Hartree): 0.1406 HOCHCCH3CH2CH200 (Hartree): -420.747 27632 tree): -420.727	:: 44 43 44 44 44 46 47 48 48 48 48 48 48 48 48 48 48	$181.5667 \\ 295.3972 \\ 401.9228 \\ 592.9057 \\ 871.8093 \\ 1014.9382 \\ 1075.2889 \\ 1246.7772 \\ 1325.8487 \\ 1406.8098 \\ 1494.0460 \\ 1762.0564 \\ 3090.0887 \\ 3137.0446 \\ \end{cases}$
Rotational Vibrationa 70. 196. 296. 527. 606. 930. 1033. 1200. 1288. 1368. 1368. 1368. 1423. 1503. 3042. 3100. 3166. Zero-point TS.HOCHCCE E(CCSD/Aug E(CCSD/Aug E(MP2/Aug E(MP2/Aug E(MP2/Aug	. constants (GH 1 harmonic fre 9878 5113 6820 4069 8148 0972 8493 6918 4881 4561 7255 4373 6950 2097 2918 : correction (H 3CH2CH200.cycf -CC-pVTZ) (Hart (C-pVTZ) (Hart -CC-pVTZ) (Hart	equencies (cm-1) 75.403 214.070 349.588 567.364 804.710 964.897 1073.472 1213.196 1302.610 1398.804 1482.515 1508.803 3059.003 3059.003 3121.806 3210.155 Hartree): 0.1406 HOCHCCH3CH2CH200 (Hartree): -420.747 27632 tree): -420.727	:: 44 43 44 44 44 46 47 48 48 48 48 48 48 48 48 48 48	$181.5667 \\ 295.3972 \\ 401.9228 \\ 592.9057 \\ 871.8093 \\ 1014.9382 \\ 1075.2889 \\ 1246.7772 \\ 1325.8487 \\ 1406.8098 \\ 1494.0460 \\ 1762.0564 \\ 3090.0887 \\ 3137.0446 \\ \end{cases}$
Rotational Vibrationa 70, 196. 296. 527. 606. 930. 1033. 1200. 1288. 1368. 1423. 1503. 3042. 3100. 3166. Zero-point TS.HOCHCCH E(CCSD/Aug E(CCSD/Aug E(MP2/Aug E(PMP2/Aug E(PMP2/Aug E(PMP2/Aug	. constants (GH 1 harmonic fre 9878 5113 6820 4069 8148 0972 8493 6918 4881 4881 4561 7255 4373 6950 2097 2918 : correction (H 3CH2CH200.cycl -CC-pVTZ) (Hart -CC-pVTZ) (Har	equencies (cm-1) 75.403 214.07( 349.585 567.364 804.71( 964.897 1073.472 1213.196 1302.61( 1398.804 1482.515 1508.803 3059.085 3121.806 3210.155 1artree): 0.1406 HOCHCCH3CH2CH2OC Ctree): -420.747 227632 tree): -420.747 tree): -420.747 tree): -420.747	:: 44 43 44 44 40 76 61 11 99 98 98 98 98 98 98 98 98 98	$181.5667 \\ 295.3972 \\ 401.9228 \\ 592.9057 \\ 871.8093 \\ 1014.9382 \\ 1075.2889 \\ 1246.7772 \\ 1325.8487 \\ 1406.8098 \\ 1494.0460 \\ 1762.0564 \\ 3090.0887 \\ 3137.0446 \\ \end{cases}$
Rotational Vibrationa 70. 196. 296. 527. 606. 930. 1033. 1200. 1288. 1368. 1423. 1503. 3042. 3100. 3166. Zero-point TS.HOCHCCH E(CCSD/Aug E(CCSD/Aug E(MP3/Aug E(PMF3/Aug E(PMF3/Aug E(PMF/Aug E(UHF/Aug E(UHF/Aug	. constants (GH 1 harmonic fre 9878 5113 6820 4069 8148 0972 8493 6918 4861 7255 4373 6950 2097 2918 : correction (H 3CH2CH200.cycH 	equencies (cm-1) 75.403 214.07( 349.585 567.364 804.71( 964.897 1073.472 1213.196 1302.610 1398.804 1482.515 1508.800 3059.085 3121.806 3210.155 Hartree): 0.1406 HOCHCCH3CH2CH2OD (Hartree): -420.747 927632 tree): -420.747 927632 tree): -420.727 tree): -420.727 tree): -420.727 tree): -420.727	:: :44 :33 :44 :44 :40 :66 :11 :99 :88 :44 :33 :00 :66 :22 :77 :71 :221 :222 :82290136 :80200 :89699 :7334 :32238 :89315 :69713 :22223	$181.5667 \\ 295.3972 \\ 401.9228 \\ 592.9057 \\ 871.8093 \\ 1014.9382 \\ 1075.2889 \\ 1246.7772 \\ 1325.8487 \\ 1406.8098 \\ 1494.0460 \\ 1762.0564 \\ 3090.0887 \\ 3137.0446 \\ \end{cases}$
Rotational Vibrational Vibrational 296. 527. 606. 9300. 1033. 1200. 1288. 1368. 1423. 1503. 3042. 3100. 3166. Zero-point TS.HOCHCCH CCSD/Aug E(CCSD/Aug E(MP2/Aug E(PMP3/Aug E(PMP3/Aug E(PMP3/Aug E(PMP3/Aug E(PMP3/Aug E(PMP3/Aug E(PMP3/Aug E(PMP3/Aug E(PMP3/Aug E(PMP3/Aug E(PMP3/Aug E(PMP3/Aug E(PMP3/Aug E(PMP3/Aug E(PMP3/Aug E(PMP3/Aug E(PMP3/Aug E(PMP3/Aug E(PMP3/Aug E(PMP3/Aug E(PMP3/Aug E(PMP3/Aug E(PMP3/Aug E(PMP3/Aug E(PMP3/Aug E(PMP3/Aug	. constants (GH 1 harmonic fre 9878 5113 6820 4069 8148 0972 8493 6918 4881 4561 7255 4373 6950 2097 2918 . correction (H 3CH2CH200.cycf -CC-pVTZ) (Hart . CC-pVTZ) (Hart	equencies (cm-1) 75.403 214.07( 349.585 567.364 804.71( 964.897 1073.472 1213.196 1302.61( 1398.804 1482.515 1508.803 3059.085 3121.806 3210.155 1artree): 0.1406 HOCHCCH3CH2CH2OC Ctree): -420.747 227632 tree): -420.747 tree): -420.747 tree): -420.747	:: :44 :33 :44 :44 :40 :66 :11 :99 :88 :44 :33 :00 :66 :22 :77 :71 :221 :222 :82290136 :80200 :89699 :7334 :32238 :89315 :69713 :22223	$181.5667 \\ 295.3972 \\ 401.9228 \\ 592.9057 \\ 871.8093 \\ 1014.9382 \\ 1075.2889 \\ 1246.7772 \\ 1325.8487 \\ 1406.8098 \\ 1494.0460 \\ 1762.0564 \\ 3090.0887 \\ 3137.0446 \\ \end{cases}$
Rotational Vibrational 70, 196. 296. 527. 606. 9300. 1033. 1200. 1288. 1368. 1423. 1503. 3042. 3100. 3166. Zero-point TS.HOCHCCH E(CCSD/Aug E(CCSD/Aug E(MP2/Aug E(PMP2/Aug E(PMF/Aug E(PMF/Aug E(PMF/Aug E(PMF/Aug E(PMF/Aug E(PMF/Aug E(PMF/Aug E(PMF/Aug E(PMF/Aug E(PMF/Aug E(PMF/Aug E(PMF/Aug E(PMF/Aug E(PMF/Aug E(PMF/Aug E(PMF/Aug E(PMF/Aug E(PMF/Aug E(PMF/Aug E(PMF/Aug E(PMF/Aug E(PMF/Aug E(PMF/Aug E(PMF/Aug E(PMF/Aug E(PMF/Aug E(PMF/Aug E(PMF/Aug	Constants (GH l harmonic fre 9878 5113 6820 4069 8148 0972 8493 6918 4881 4881 4561 7255 4373 6950 2097 2918 correction (f 3CH2CH200.cycf 43CH2CH200.cycf (factor) (factor) (factor) (factor) (factor) (factor) (factor) (factor) (factor) (factor) (factor) (factor) (factor) (factor) (factor) (factor) (factor) (factor) (factor) (factor) (factor) (factor) (factor) (factor) (factor) (factor) (factor) (factor) (factor) (factor) (factor) (factor) (factor) (factor) (factor) (factor) (factor) (factor) (factor) (factor) (factor) (factor) (factor) (factor) (factor) (factor) (factor) (factor) (factor) (factor) (factor) (factor) (factor) (factor) (factor) (factor) (factor) (factor) (factor) (factor) (factor) (factor) (factor) (factor) (factor) (factor) (factor) (factor) (factor) (factor) (factor) (factor) (factor) (factor) (factor) (factor) (factor) (factor) (factor) (factor) (factor) (factor) (factor) (factor) (factor) (factor) (factor) (factor) (factor) (factor) (factor) (factor) (factor) (factor) (factor) (factor) (factor) (factor) (factor) (factor) (factor) (factor) (factor) (factor) (factor) (factor) (factor) (factor) (factor) (factor) (factor) (factor) (factor) (factor) (factor) (factor) (factor) (factor) (factor) (factor) (factor) (factor) (factor) (factor) (factor) (factor) (factor) (factor) (factor) (factor) (factor) (factor) (factor) (factor) (factor) (factor) (factor) (factor) (factor) (factor) (factor) (factor) (factor) (factor) (factor) (factor) (factor) (factor) (factor) (factor) (factor) (factor) (factor) (factor) (factor) (factor) (factor) (factor) (factor) (factor) (factor) (factor) (factor) (factor) (factor) (factor) (factor) (factor) (factor) (factor) (factor) (factor) (factor) (factor) (factor) (factor) (factor) (factor) (factor) (factor) (factor) (factor) (factor) (factor) (factor) (factor) (factor) (	<pre>equencies (cm-1) 75.403 214.07( 349.585 567.364 804.71( 964.897 1073.472 1213.196 1302.61( 1398.804 342.515 1508.803 3059.085 3121.806 3210.155 Hartree): 0.1406 HOCHCCH3CH2CH200 Ctree): -420.747 12732 tree): -420.747 tree): -419.1355 Hartree): -419.1355 Hartree): -419.1355</pre>	:: :44 :33 :44 :44 :40 :66 :11 :99 :88 :44 :33 :00 :66 :22 :77 :71 :221 :222 :82290136 :80200 :89699 :7334 :32238 :89315 :69713 :22223	$181.5667 \\ 295.3972 \\ 401.9228 \\ 592.9057 \\ 871.8093 \\ 1014.9382 \\ 1075.2889 \\ 1246.7772 \\ 1325.8487 \\ 1406.8098 \\ 1494.0460 \\ 1762.0564 \\ 3090.0887 \\ 3137.0446 \\ \end{cases}$
Rotational Vibrational 70, 196. 296. 527. 606. 9300. 1033. 1200. 1288. 1368. 1423. 1503. 3042. 3100. 3166. Zero-point TS.HOCHCCH E(CCSD/Aug E(CCSD/Aug E(MP2/Aug E(PMP2/Aug E(PMF/Aug E(PMF/Aug E(PMF/Aug E(PMF/Aug E(PMF/Aug E(PMF/Aug E(PMF/Aug E(PMF/Aug E(PMF/Aug E(PMF/Aug E(PMF/Aug E(PMF/Aug E(PMF/Aug E(PMF/Aug E(PMF/Aug E(PMF/Aug E(PMF/Aug E(PMF/Aug E(PMF/Aug E(PMF/Aug E(PMF/Aug E(PMF/Aug E(PMF/Aug E(PMF/Aug E(PMF/Aug E(PMF/Aug E(PMF/Aug E(PMF/Aug	. constants (GH 1 harmonic fre 9878 5113 6820 4069 8148 0972 8493 6918 4881 4561 7255 4373 6950 2097 2918 . correction (H 3CH2CH200.cycf -CC-pVTZ) (Hart . CC-pVTZ) (Hart	equencies (cm-1) 75.403 214.07( 349.585 567.364 804.71( 964.897 1073.472 1213.196 1302.61( 1398.804 1482.515 1508.803 3059.085 3121.806 3210.155 Hartree): 0.1406 HOCHCCH3CH2CH2OC (Hartree): -420.747 227632 tree): -420.747 227632 tree): -420.747 tree): -421.748	:: :44 :33 :44 :44 :40 :66 :11 :99 :88 :44 :33 :00 :66 :22 :77 :71 :221 :222 :82290136 :80200 :89699 :7334 :32238 :89315 :69713 :22223	$181.5667 \\ 295.3972 \\ 401.9228 \\ 592.9057 \\ 871.8093 \\ 1014.9382 \\ 1075.2889 \\ 1246.7772 \\ 1325.8487 \\ 1406.8098 \\ 1494.0460 \\ 1762.0564 \\ 3090.0887 \\ 3137.0446 \\ \end{cases}$
Rotational Vibrationa 70. 196. 296. 527. 606. 930. 1033. 1200. 1288. 1368. 1423. 1503. 3042. 3100. 3166. Zero-point TS.HOCHCCR TS.HOCHCCR TCCSD(T)/ E(CCSD/Aug E(CCSD/Aug E(PMP3/Aug E(PMP3/Aug E(PMF/Aug E(UHF/Aug E(UHF/Aug E(UHF/Aug E(UHF/Aug E(UHF/Aug E(UHF/Aug E(UHF/Aug E(UHF/Aug E(UHF/Aug E(UHF/Aug E(UHF/Aug E(UHF/Aug E(UHF/Aug E(UHF/Aug E(UHF/Aug E(UHF/Aug E(UHF/Aug E(UHF/Aug E(UHF/Aug E(UHF/Aug E(UHF/Aug E(UHF/Aug E(UHF/Aug E(UHF/Aug E(UHF/Aug E(UHF/Aug E(UHF/Aug E(UHF/Aug E(UHF/Aug E(UHF/Aug E(UHF/Aug E(UHF/Aug E(UHF/Aug E(UHF/Aug E(UHF/Aug E(UHF/Aug E(UHF/Aug) E(UHF/Aug E(UHF/Aug E(UHF/Aug) E(UHF/Aug E(UHF/Aug) E(UHF/Aug E(UHF/Aug) E(UHF/Aug) E(UHF/Aug E(UHF/Aug) E(UHF/Aug) E(UHF/Aug) E(UHF/Aug) E(UHF/Aug) E(UHF/Aug) E(UHF/Aug) E(UHF/Aug) E(UHF/Aug) E(UHF/Aug) E(UHF/Aug) E(UHF/Aug) E(UHF/Aug) E(UHF/Aug) E(UHF/Aug) E(UHF/Aug) E(UHF/Aug) E(UHF/Aug) E(UHF/Aug) E(UHF/Aug) E(UHF/Aug) E(UHF/Aug) E(UHF/Aug) E(UHF/Aug) E(UHF/Aug) E(UHF/Aug) E(UHF/Aug) E(UHF/Aug) E(UHF/Aug) E(UHF/Aug) E(UHF/Aug) E(UHF/Aug) E(UHF/Aug) E(UHF/Aug) E(UHF/Aug) E(UHF/Aug) E(UHF/Aug) E(UHF/Aug) E(UHF/Aug) E(UHF/Aug) E(UHF/Aug) E(UHF/Aug) E(UHF/Aug) E(UHF/Aug) E(UHF/Aug) E(UHF/Aug) E(UHF/Aug) E(UHF/Aug) E(UHF/Aug) E(UHF/Aug) E(UHF/Aug) E(UHF/Aug) E(UHF/Aug) E(UHF/Aug) E(UHF/Aug) E(UHF/Aug) E(UHF/Aug) E(UHF/Aug) E(UHF/Aug) E(UHF/Aug) E(UHF/Aug) E(UHF/Aug) E(UHF/Aug) E(UHF/Aug) E(UHF/Aug) E(UHF/Aug) E(UHF/Aug) E(UHF/Aug) E(UHF/Aug) E(UHF/Aug) E(UHF/Aug) E(UHF/Aug) E(UHF/Aug) E(UHF/Aug) E(UHF/Aug) E(UHF/Aug) E(UHF/Aug) E(UHF/Aug) E(UHF/Aug) E(UHF/Aug) E(UHF/Aug) E(UHF/Aug) E(UHF/Aug) E(UHF/Aug) E(UHF/Aug) E(UHF/Aug) E(UHF/Aug) E(UHF/Aug) E(UHF/Aug) E(UHF/Aug) E(UHF/Aug) E(UHF/Aug) E(UHF/Aug) E(UHF/Aug) E(UHF/Aug) E(UHF/Aug) E(UHF/Aug) E(UHF/Aug) E(UHF/Aug) E(UHF/Aug) E(UHF/Aug) E(UHF/Aug) E(UHF/Aug) E(UHF/Aug) E(UHF/Aug) E(UHF/Aug) E(UHF/Aug) E(UHF/Aug) E(UHF/Aug) E(UHF/Aug) E(UHF/Aug) E(UHF/Aug) E(UHF/Aug) E(UHF/Aug) E(UHF/Aug) E(UHF/Aug) E(UHF/Aug) E(UHF/Aug) E(UHF/Aug) E(UHF/Aug) E(UHF/Aug) E(UHF/Aug) E(UHF/Aug) E(UHF/Aug) E(UHF/Aug) E(UH	. constants (GH l harmonic fre 9878 5113 6820 4069 8148 0972 8493 6918 4861 7255 4373 6950 2097 2918 : correction (H 3CH2CH200.cycH 	<pre>equencies (cm-1) 75.403 214.07( 349.585 567.364 804.71( 964.897 1073.472 1213.196 1302.61( 1398.804 342.515 1508.803 3059.085 3121.806 3210.155 Hartree): 0.1406 HOCHCCH3CH2CH200 Ctree): -420.747 12732 tree): -420.747 tree): -419.1355 Hartree): -419.1355 Hartree): -419.1355</pre>	:: 44 43 44 44 40 66 61 13 99 88 44 43 30 66 52 77 571 0. Zh 522 501 56 502 500 59 59 50 50 50 50 50 50 50 50 50 50	$181.5667 \\ 295.3972 \\ 401.9228 \\ 592.9057 \\ 871.8093 \\ 1014.9382 \\ 1075.2889 \\ 1246.7772 \\ 1325.8487 \\ 1406.8098 \\ 1494.0460 \\ 1762.0564 \\ 3090.0887 \\ 3137.0446 \\ \end{cases}$

С	-1.014997	0.183361	0.288575
С	-0.363531	-0.892676	1.084760
С	0.671914	-1.572693	0.150479
0	1.553838	-0.605444	-0.371589
0	0.868505	0.186239	-1.267089
0	0.726247	1.683063	0.817033
Н	-0.561307	1.977356	-0.789752
С	-2.230068	-0.138468	-0.510283
Н	0.163980	-0.494518	1.949035
Н	-1.084801	-1.640822	1.415571
Н	1.293669	-2.278879	0.700038
Н	0.165493	-2.081734	-0.672729
Н	1.456220	2.067705	0.320778
Н	-2.071248	-1.044599	-1.103181

	0 402172	0 660007	1 100020	
н	-3.084554	0.669297 -0.328926	-1.190938 0.142964	
Rotational	constants (	(GHz): 2.527470 Frequencies (cm-1)	0 2.1855300	1.6981700
Vibrational	harmonic f	requencies (cm-1)	:	
i607.78	365	138.566	2	158.4735
173.2 323.6		238.621 378.717		275.5832 434.5920
442.6		493.616		434.3920 596.9295
629.7		804.221		874.7583
916.7	996	979.407		996.0024
1008.2		1035.347		1071.6900
1083.2		1187.935		1218.4413
1238.74 1321.9		1263.304 1364.107		1313.8985 1396.5419
1416.4		1474.056		1476.2740
1485.8		1494.481		1580.6759
3035.20		3061.862		3082.5547
3086.4		3128.038		3140.5013
3146.2		3165.692	-	3852.5523
Zero-point	correction	(Hartree): 0.1389	36	
		CHOCHCCH3CH2CH2OO		
		(11 ) 100		
E(CCSD(T)/A	ig-CC-pVTZ) CC-pVTZ) (H	(Hartree): -420. Hartree): -420.749	82459295 01814	
T1 dia	gnostic: (	0.026545		
E(MP2/Aug-C	C-pVTZ) (Ha	artree): -420.6931	4458	
E(MP3/Aug-Co	C-pVTZ) (Ha	artree): -420.7300	6351	
E(PMP2/Aug-	C-pVTZ) (F	Hartree): -420.710 Hartree): -420.742 Hartree): -419.153 Artree): -419.1341	10883	
E(PMPS/Aug=	C-pVIZ) (F	lartree): -420.742	79977 79494	
E(UHF/Aug-C	C-pVTZ) (Ha	artree): -419.1341	0207	
E(UM062X/Au	g-CC-pVTZ)	(Hartree): -421.4	2980062	
Electronic :	state : 2-A	1		
Cartesian c	pordinates	(Angs):		
C C	0.264881	1.272855 0.142348 -0.947264 -1.543270 -0.494526 0.238666	-0.006594 -0.318909	
C	0.312532	0.142348	-0.318909	
c	-0.752520	-1.543270	-0.111180	
Ō	-1.543094	-0.494526	0.416411	
0	-0.761392	0.238666	1.298738	
0	-0.752451	1.742482 2.032966	-0.753384	
Н	0.698749	2.032966	0.632045	
C H	2.234549	-0.182764	0.460105	
н	1 007489	-0.500200	-1.954660	
н	-1.439278	1.742482 2.032966 -0.182764 -0.568288 -1.731098 -2.204613 -2.076997 1.040369 -1.019782 0.664760 -0.481714 (GH2): 2.547440	-0.639172	
Н	-0.278491	-2.076997	0.713862	
Н	-1.414245	1.040369	-0.847075	
н	2.049751	-1.019782	1.140764	
H H	2.570915	0.664760	1.054642	
п Rotational и	3.040541	(GHz): 2.547440	0.206128	1.7088700
no ou o ronar	oono ounoo	requencies (cm-1)	212010000	1.7000700
1589.24		148.469		166.7360
186.3		244.154		319.1700
376.0		425.606		442.8246
467.70		500.023		595.2845
636.0 903.5		795.436 973.498		881.5022 995.5179
1005.8		1031.342		1069.6499
1073.5		1184.286		1214.3732
1262.1	394	1269.661	6	1312.8932
1340.3		1369.425		1395.9655
1416.7		1475.883		1481.4894
1487.0 3035.0		1499.071 3069.279		1554.8259 3071.9588
3088.6		3120.422		3135.5229
3141.8		3197.318		3731.1289
		(Hartree): 0.1391		
TO UDOUDOUD		fushift 5 7-		
		-6Hshift.a.Zc		

E(UM062X/Aug-CC-pVTZ) (Hartree): -421.41388538 Electronic state : 2-A Cartesian coordinates (Angs):

rtesian	coordinates	(Angs):	
0	-1.953200	0.709729	-0.843874
Н	-1.081665	1.382104	-0.240421
С	-0.088042	1.598713	0.548536
Ō	-2.176009	-0.349107	0.009137
С	0.726041	0.401034	0.371658
С	-1.110227	-1.286587	-0.097239
С	0.083660	-0.903718	0.775320
Н	-0.639485	1.655303	1.485836
Н	0.370484	2.537415	0.253653
С	1.930202	0.489202	-0.211689
Ō	2.779922	-0.520931	-0.504577
Н	2.344672	1.445286	-0.502068
Н	-1.537182	-2.229748	0.245099
Н	-0.827718	-1.372330	-1.147986
Н	0.790085	-1.738092	0.760909
Н	-0.266085	-0.821483	1.807747

Н	2.391381	-1.367842	-0.267779	
	constants (			1.1269500
		requencies (cm-1):		444 0450
i2089.6		73.3864		144.2458
252.2 348.6		254.3888 402.9211		295.2603 446.4342
498.5		580.1781		589.5122
631.7		644.0132		781.6250
877.4		914.9174		957.1782
1014.4	4730	1019.6854		1050.7670
1089.3		1119.6484		1187.5560
1205.4		1238.3923		1283.2037
1302.1		1329.7816		1360.7501
1395.0 1480.4		1421.0353 1489.5087		1461.2732 1522.7000
1708.9		3049.8736		3067.4395
3089.1		3096.8584		3127.0348
3191.0		3217.8402		3869.7027
Zero-point	correction	(Hartree): 0.13460	0	
		6Hshift.a.Zt		
		(11	0534605	
		(Hartree): -420.8 [artree): -420.7302]		
	agnostic: 0		2000	
			734	
E(MP3/Aug-0	CC-pVTZ) (Ha	rtree): -420.67701 rtree): -420.71328	940	
E(PMP2/Aug-	-CC-pVTZ) (H	lartree): -420.6925	0327	
E(PMP3/Aug-	-CC-pVTZ) (H	lartree): -420.7244	4558	
		lartree): -419.1311		
		rtree): -419.11271		
	ug-CC-pVTZ) state : 2-A	(Hartree): -421.41	444056	
	state : 2-A coordinates			
	-1.958174		-0.852131	
Н	-1.100700		-0.255314	
С	-0.107906		0.537761	
0	-2.173687		0.004806	
C	0.708535		0.378459	
C	-1.093869		-0.088837	
C	0.092307		0.784797	
H H	-0.666306 0.342921	1.675348 2.551728	1.470149 0.231718	
C	1.910845		-0.203602	
Ő	2.663257		-0.435099	
н	2.336862		-0.517010	
н	-1.514879	-2.238742	0.254936	
		4 000070	-1.137196	
Н	-0.805100	-1.382272		
Н	0.835255	-1.693932	0.735464	
H H	0.835255 -0.255891	-1.693932	0.735464	
H H H	0.835255 -0.255891 3.517194	-1.693932 -0.826943 -0.379830	0.735464 1.818525 -0.793344	1 1376500
H H H Rotational	0.835255 -0.255891 3.517194 constants (	-1.693932 -0.826943 -0.379830 (GHz): 3.5570000	0.735464 1.818525 -0.793344	1.1376500
H H H Rotational	0.835255 -0.255891 3.517194 constants ( l harmonic f	-1.693932 -0.826943 -0.379830	0.735464 1.818525 -0.793344	
H H H Rotational Vibrational	0.835255 -0.255891 3.517194 constants ( 1 harmonic f 9030	-1.693932 -0.826943 -0.379830 GHz): 3.5570000 requencies (cm-1):	0.735464 1.818525 -0.793344	1.1376500 144.8234 277.2143
H H Rotational Vibrational i2125.5	0.835255 -0.255891 3.517194 constants ( 1 harmonic f 9030 5021	-1.693932 -0.826943 -0.379830 (GHz): 3.5570000 requencies (cm-1): 73.8258	0.735464 1.818525 -0.793344	144.8234
H H Rotational i2125.9 242.9 327.3 488.7	0.835255 -0.255891 3.517194 constants ( 1 harmonic f 9030 5021 3942 7135	-1.693932 -0.826943 -0.379830 GHz): 3.5570000 requencies (cm-1): 73.8258 249.7489 345.9792 585.1494	0.735464 1.818525 -0.793344 1.3494100	144.8234 277.2143 434.1601 591.6852
H H Rotational Vibrational i2125.5 242.5 327.5 488.7 631.5	0.835255 -0.255891 3.517194 constants ( 1 harmonic f 9030 5021 3942 7135 5893	-1.693932 -0.826943 -0.379830 GHz): 3.5570000 requencies (cm-1): 73.8258 249.7489 345.9792 585.1494 647.1744	0.735464 1.818525 -0.793344 1.3494100	144.8234 277.2143 434.1601 591.6852 787.8479
H H H Rotational i2125.5 2422.6 327.6 488.7 631.5 874.5	0.835255 -0.255891 3.517194 constants ( 1 harmonic f 9030 5021 3942 7135 56893 9232	-1.693932 -0.826943 -0.379830 GHz): 3.5570000 requencies (cm-1): 73.8258 249.7489 345.9792 585.1494 647.1744 885.4648	0.735464 1.818525 -0.793344 1.3494100	144.8234 277.2143 434.1601 591.6852 787.8479 959.9891
H H Notational Vibrational i2125. 242. 327. 327. 631. 631. 874. 1010.0	0.835255 -0.255891 3.517194 constants ( 1 harmonic f 9030 5021 3942 7135 5893 9232 0703	-1.693932 -0.826943 -0.379830 (GHz): 3.5570000 requencies (cm-1): 73.8258 249.7489 345.9792 585.1494 647.1744 885.4648 1018.8154	0.735464 1.818525 -0.793344 1.3494100	$144.8234 \\ 277.2143 \\ 434.1601 \\ 591.6852 \\ 787.8479 \\ 959.9891 \\ 1048.2654$
H H H Rotational 12125.9 242.8 327.3 488.7 631.9 874.5 1010.0 1086.8	0.835255 -0.255891 3.517194 constants ( l harmonic f 9030 5021 3942 7135 5893 9232 90703 5471	-1.693932 -0.826943 -0.379830 GHz): 3.5570000 requencies (cm-1): 73.8258 249.7489 345.9792 585.1494 647.1744 885.4648 1018.8154 1119.0282	0.735464 1.818525 -0.793344 1.3494100	144.8234 277.2143 434.1601 591.6852 787.8479 959.9891 1048.2654 1196.7306
H H H Rotational i2125.9 242.1 327.3 488.7 631.9 874.9 1010.0 1086.9 1207.3	0.835255 -0.255891 3.517194 constants ( 1 harmonic f 9030 5021 3942 7135 5893 9232 0703 5471 3084	-1.693932 -0.826943 -0.379830 GHz): 3.5570000 requencies (cm-1): 73.8258 249.7489 345.9792 585.1494 647.1744 885.4648 1018.8154 1119.0282 1240.5505	0.735464 1.818525 -0.793344 1.3494100	$144.8234\\277.2143\\434.1601\\591.6852\\787.8479\\959.9891\\1048.2654\\1196.7306\\1248.2845$
H H H Rotational 12125.9 242.8 327.3 488.7 631.9 874.5 1010.0 1086.8	0.835255 -0.255891 3.517194 constants ( l harmonic f 9030 5021 3942 7135 5883 9232 9703 5471 3084 1116	-1.693932 -0.826943 -0.379830 GHz): 3.5570000 requencies (cm-1): 73.8258 249.7489 345.9792 585.1494 647.1744 885.4648 1018.8154 1119.0282	0.735464 1.818525 -0.793344 1.3494100	144.8234 277.2143 434.1601 591.6852 787.8479 959.9891 1048.2654 1196.7306
H H H Rotational Vibrational 242.5 327.3 488.7 631.5 874.5 1010.0 1086.5 1207.3	0.835255 -0.255891 3.517194 constants (1 harmonic f 9030 5021 3942 7135 5893 9232 9232 97703 5471 3084 1116 9385	-1.693932 -0.826943 -0.379830 (GHz): 3.5570000 requencies (cm-1): 73.8258 249.7489 345.9792 585.1494 647.1744 885.4648 1018.8154 1119.0282 1240.5505 1342.5440	0.735464 1.818525 -0.793344 1.3494100	$144.8234\\277.2143\\434.1601\\591.6852\\787.8479\\959.9891\\1048.2654\\1196.7306\\1248.2845\\1356.1230$
H H H Rotational Vibrationa' 2422. 327. 488. 631. 631. 631. 1086. 1007. 1086. 1207. 1297. 1297. 1297. 1297. 1297. 1297.	0.835255 -0.255891 3.517194 constants ( 1 harmonic f 9030 5021 3942 7135 5893 9232 0703 5471 3084 1116 9385 4794 6236	-1.693932 -0.826943 -0.379830 GHz): 3.5570000 requencies (cm-1): 73.8258 249.7489 345.9792 585.1494 647.1744 885.4648 1018.8154 1018.8154 1119.0282 1240.5505 1342.5440 1421.1517 1483.1757 3059.4946	0.735464 1.818525 -0.793344 1.3494100	$\begin{array}{c} 144.8234\\ 277.2143\\ 434.1601\\ 591.6852\\ 787.8479\\ 959.9891\\ 1048.2654\\ 1196.7306\\ 1248.2845\\ 1356.1230\\ 1460.2205\\ 1522.4986\\ 3072.5546\end{array}$
H H H Rotational Vibrational 242.5 242.5 242.5 327.5 488.7 631.5 631.5 1010.0 1086.5 1207.5 1297.7 1389.5 1479.4 1730.6 3098.4	0.835255 -0.255891 3.517194 constants (1 harmonic f 9030 5021 3942 7135 5893 9232 9232 9703 5471 3084 1116 9385 4779 48236 4729	-1.693932 -0.826943 -0.379830 GHz): 3.5570000 requencies (cm-1): 73.8258 249.7489 345.9792 585.1494 647.1744 885.4648 1018.8154 1119.0282 1240.5505 1342.5440 1421.1517 1483.1757 3059.4946 3125.9796	0.735464 1.818525 -0.793344 1.3494100	144.8234 277.2143 434.1601 591.6852 787.8479 959.9891 1048.2654 1196.7306 1248.2845 1356.1230 1460.2205 1522.4986 3072.5546 3131.2908
H H H Rotational Vibrational i2125.9 242.9 327.1 488.7 631.1 874.9 1010.0 1086.1 1207.2 1297.1 1389.9 1479.4 1730.6 3098.4 3185.5	0.835255 -0.255891 3.517194 constants ( 1 harmonic f 9030 5021 3942 7135 5893 9232 0703 5471 3084 1116 9385 4794 6236 4729 5875	-1.693932 -0.826943 -0.379830 GHz): 3.5570000 requencies (cm-1): 73.8258 249.7489 345.9792 585.1494 647.1744 885.4648 1018.8154 1119.0282 1240.5505 1342.5440 1421.1517 1483.1757 3059.4946 3125.9796 3190.1089	0.735464 1.818525 -0.793344 1.3494100	$\begin{array}{c} 144.8234\\ 277.2143\\ 434.1601\\ 591.6852\\ 787.8479\\ 959.9891\\ 1048.2654\\ 1196.7306\\ 1248.2845\\ 1356.1230\\ 1460.2205\\ 1522.4986\\ 3072.5546\end{array}$
H H H Rotational Vibrational i2125.9 242.9 327.1 488.7 631.1 874.9 1010.0 1086.1 1207.2 1297.1 1389.9 1479.4 1730.6 3098.4 33185.5	0.835255 -0.255891 3.517194 constants ( 1 harmonic f 9030 5021 3942 7135 5893 9232 0703 5471 3084 1116 9385 4794 6236 4729 5875	-1.693932 -0.826943 -0.379830 GHz): 3.5570000 requencies (cm-1): 73.8258 249.7489 345.9792 585.1494 647.1744 885.4648 1018.8154 1119.0282 1240.5505 1342.5440 1421.1517 1483.1757 3059.4946 3125.9796	0.735464 1.818525 -0.793344 1.3494100	144.8234 277.2143 434.1601 591.6852 787.8479 959.9891 1048.2654 1196.7306 1248.2845 1356.1230 1460.2205 1522.4986 3072.5546 3131.2908
H H H Rotational Vibrational 242.8 327.5 488.7 631.8 874.6 1010.0 1086.8 1207.5 1297.7 1389.9 1479.4 3098.4 3098.4 3185.8 Zero-point	0.835255 -0.255891 3.517194 constants (1 harmonic f 9030 5021 3942 7135 5893 9232 9232 9703 5471 3084 1116 9385 4779 8385 4729 8375 correction	-1.693932 -0.826943 -0.379830 GHz): 3.5570000 requencies (cm-1): 73.8258 249.7489 345.9792 585.1494 647.1744 885.4648 1018.8154 1119.0282 1240.5505 1342.5440 1421.1517 1483.1757 3059.4946 3125.9796 3190.1089 (Hartree): 0.13437.	0.735464 1.818525 -0.793344 1.3494100	144.8234 277.2143 434.1601 591.6852 787.8479 959.9891 1048.2654 1196.7306 1248.2845 1356.1230 1460.2205 1522.4986 3072.5546 3131.2908
H H H Rotational Vibrational i2125.9 242.9 327.3 488.5 631.9 874.9 1010.0 1086.9 1207.3 1297.3 1389.9 1479.4 1730.6 3098.4 3185.9 Zero-point TS.HOCHCCH3	0.835255 -0.255891 3.517194 constants ( 1 harmonic f 9030 5021 3942 7135 5893 9232 0703 5471 3084 4794 5236 4794 5236 4729 5875 correction 3CH2CH200.1-	-1.693932 -0.826943 -0.379830 GHz): 3.5570000 requencies (cm-1): 73.8258 249.7489 345.9792 585.1494 647.1744 885.4648 1018.8154 1119.0282 1240.5505 1342.5440 1421.1517 1483.1757 3059.4946 3125.9796 3190.1089	0.735464 1.818525 -0.793344 1.3494100	144.8234 277.2143 434.1601 591.6852 787.8479 959.9891 1048.2654 1196.7306 1248.2845 1356.1230 1460.2205 1522.4986 3072.5546 3131.2908
H H H Rotational Vibrational 2425. 327. 327. 327. 631. 874. 1010. 1086. 1020. 1086. 1207. 1297. 1297. 1297. 1297. 3098. 3098. 240. 1730. 3098. 240. 1730. 1730. 1730. 1730. 1730. 1730. 1730. 1730. 1730. 1730. 1730. 1730. 1730. 1730. 1730. 1730. 1730. 1730. 1730. 1730. 1730. 1730. 1730. 1730. 1730. 1730. 1730. 1730. 1730. 1730. 1730. 1730. 1730. 1730. 1730. 1730. 1730. 1730. 1730. 1730. 1730. 1730. 1730. 1730. 1730. 1730. 1730. 1730. 1730. 1730. 1730. 1730. 1730. 1730. 1730. 1730. 1730. 1730. 1730. 1730. 1730. 1730. 1730. 1730. 1730. 1730. 1730. 1730. 1730. 1730. 1730. 1730. 1730. 1730. 1730. 1730. 1730. 1730. 1730. 1730. 1730. 1730. 1730. 1730. 1730. 1730. 1730. 1730. 1730. 1730. 1730. 1730. 1730. 1730. 1730. 1730. 1730. 1730. 1730. 1730. 1730. 1730. 1730. 1730. 1730. 1730. 1730. 1730. 1730. 1730. 1730. 1730. 1730. 1730. 1730. 1730. 1730. 1730. 1730. 1730. 1730. 1730. 1730. 1730. 1730. 1730. 1730. 1730. 1730. 1730. 1730. 1730. 1730. 1730. 1730. 1730. 1730. 1730. 1730. 1730. 1730. 1730. 1730. 1730. 1730. 1730. 1730. 1730. 1730. 1730. 1730. 1730. 1730. 1730. 1730. 1730. 1730. 1730. 1730. 1730. 1730. 1730. 1730. 1730. 1730. 1730. 1730. 1730. 1730. 1730. 1730. 1730. 1730. 1730. 1730. 1730. 1730. 1730. 1730. 1730. 1730. 1730. 1730. 1730. 1730. 1730. 1730. 1730. 1730. 1730. 1730. 1730. 1730. 1730. 1730. 1730. 1730. 1730. 1730. 1730. 1730. 1730. 1730. 1730. 1730. 1730. 1730. 1730. 1730. 1730. 1730. 1730. 1730. 1730. 1730. 1730. 1730. 1730. 1730. 1730. 1730. 1730. 1730. 1730. 1730. 1730. 1730. 1730. 1730. 1730. 1730. 1730. 1730. 1730. 1730. 1730. 1730. 1730. 1730. 1730. 1730. 1730. 1730. 1730. 1730. 1730. 1730. 1730. 1730. 1730. 1730. 1730. 1730. 1730. 1730. 1730. 1730. 1730. 1730. 1730. 1730. 1730. 1730. 1730. 1730. 1730. 1730. 1730. 1730. 1730. 1730. 1730. 1730. 1730. 1730. 1730. 1730. 1730. 1730. 1730. 1730. 1730. 1730. 1730. 1730. 1730. 1730. 1730. 1730. 1730. 1730. 1730. 1730. 1730. 1730. 1730. 1730. 1730. 1730. 1730. 1730. 1730. 1730. 1730. 1730. 1730. 1730. 1730. 1730. 1730. 1730. 1730. 1730. 1730. 1730. 1730. 17	0.835255 -0.255891 3.517194 constants ( harmonic f 9030 9030 9030 9032 9032 9033 9032 9033 9033	-1.693932 -0.826943 -0.379830 GHz): 3.5570000 requencies (cm-1): 73.8258 249.7489 345.9792 585.1494 647.1744 885.4648 1018.8154 1119.0282 1240.5505 1342.5400 1421.1517 1483.1757 3059.4946 3190.1089 (Hartree): 0.13437	0.735464 1.818525 -0.793344 1.3494100	144.8234 277.2143 434.1601 591.6852 787.8479 959.9891 1048.2654 1196.7306 1248.2845 1356.1230 1460.2205 1522.4986 3072.5546 3131.2908
H H H Rotational Vibrational i2125.6 242.5 327.5 488.5 631.5 874.5 1010.0 1086.5 1207.5 1297.5 1389.5 1479.4 1730.6 3098.4 3185.5 Zero-point TS.HOCHCCH3 CEUM062X/AK	0.835255 -0.255891 3.517194 constants ( 1 harmonic f 9030 5021 3942 7135 5693 9232 0703 5471 3084 1116 5385 4794 5236 4794 5236 4729 5875 correction 3CH2CH200.1- 	-1.693932 -0.826943 -0.379830 GHz): 3.5570000 requencies (cm-1): 73.8258 249.7489 345.9792 585.1494 647.1744 885.4648 1018.8154 1119.0282 1240.5505 1342.5440 1421.1517 1483.1757 3059.4946 3190.1089 (Hartree): 0.13437 6Hshift.b.Zc	0.735464 1.818525 -0.793344 1.3494100	144.8234 277.2143 434.1601 591.6852 787.8479 959.9891 1048.2654 1196.7306 1248.2845 1356.1230 1460.2205 1522.4986 3072.5546 3131.2908
H H H Rotational Vibrational i2125.6 242.1 327.3 488.7 631.1 874.9 1010.0 1086.1 1207.3 1399.9 1479.4 1730.6 3098.4 3185.1 Zero-point TS.HOCHCCH3 Electronic Cartesian of	0.835255 -0.255891 3.517194 constants (1 9030 9030 9030 9030 9030 9030 9030 903	-1.693932 -0.826943 -0.379830 GHz): 3.5570000 requencies (cm-1): 73.8258 249.7489 345.9792 585.1494 647.1744 885.4648 1018.8154 1018.8154 119.0282 1240.5505 1342.5440 1421.1517 1483.1757 3059.4946 3190.1089 (Hartree): 0.13437 6Hshift.b.Zc	0.735464 1.818525 -0.793344 1.3494100	144.8234 277.2143 434.1601 591.6852 787.8479 959.9891 1048.2654 1196.7306 1248.2845 1356.1230 1460.2205 1522.4986 3072.5546 3131.2908
H H H Rotational Vibrational 242.5 327.5 488.7 631.5 874.5 1010.0 1086.5 1207.5 1297.5 1389.5 1479.4 3098.4 3185.5 Zero-point TS.HOCHCCHS Electronic Cartesian G 0	0.835255 -0.255891 3.517194 constants ( 1 harmonic f 9030 5021 3942 7135 5893 9232 9232 9703 5471 3084 1116 9385 4779 8385 correction 3CH2CH200.1- 	-1.693932 -0.826943 -0.379830 GHz): 3.5570000 requencies (cm-1): 73.8258 249.7489 345.9792 585.1494 647.1744 885.4648 1018.8154 1119.0282 1240.5505 1342.5440 1421.1517 1483.1757 3059.4946 3125.9796 3190.1089 (Hartree): 0.13437 6Hshift.b.Zc 	0.735464 1.818525 -0.793344 1.3494100 5 5 379943 -0.380920	$\begin{array}{c} 144.8234\\ 277.2143\\ 434.1601\\ 591.6852\\ 787.8479\\ 959.9891\\ 1048.2654\\ 1196.7306\\ 1248.2845\\ 1356.1230\\ 1460.2205\\ 1522.4986\\ 3072.5546\\ 3131.2908 \end{array}$
H H H Rotational Vibrational i2125.5 242.5 327.5 488.5 1010.0 1086.5 1207.5 1297.5 1297.5 1297.5 1297.5 1297.5 1389.5 1479.4 1730.6 3098.4 3098.4 3185.5 Zero-point TS.HOCHCCH3 Cartesian o 0 H	0.835255 -0.255891 3.517194 constants ( 1 harmonic f 9030 5021 3942 7135 5893 9232 9232 9703 5471 3084 1116 9385 4794 6236 4729 5875 correction 3CH2CH200.1- 	-1.693932 -0.826943 -0.379830 GHz): 3.5570000 requencies (cm-1): 73.8258 249.7489 345.9792 585.1494 647.1744 885.4648 1018.8154 1119.0282 1240.5505 1342.5440 1421.1517 1483.1757 3059.4946 3125.9796 3190.1089 (Hartree): 0.13437 6Hshift.b.Zc 	0.735464 1.818525 -0.793344 1.3494100 5 5 379943 -0.380920 -0.178889	144.8234 277.2143 434.1601 591.6852 787.8479 959.9891 1048.2654 1196.7306 1248.2845 1356.1230 1460.2205 1522.4986 3072.5546 3131.2908
H H H Rotational Vibrational 242.8 327.3 488.7 631.5 874.9 1010.0 1086.5 1207.3 1297.3 1297.3 1297.3 1389.9 1479.4 1730.6 3098.4 3185.5 Zero-point TS.HOCHCCH3 TS.HOCHCCH3 Cartesian O H C	0.835255 -0.255891 3.517194 constants ( 1 harmonic f 9030 5021 3942 7135 5593 9232 0703 56471 3084 4714 5236 4794 6236 4729 5875 correction 3CH2CH200.1- 	-1.693932 -0.826943 -0.379830 GHz): 3.5570000 requencies (cm-1): 73.8258 249.7489 345.9792 585.1494 647.1744 885.4648 1018.8154 119.0282 1240.5505 1342.540 1421.1517 1483.1757 3059.4946 3129.0796 3190.1089 (Hartree): 0.13437 6Hshift.b.Zc 	0.735464 1.818525 -0.793344 1.3494100 5 5 379943 -0.380920 -0.178889 0.262017	$\begin{array}{c} 144.8234\\ 277.2143\\ 434.1601\\ 591.6852\\ 787.8479\\ 959.9891\\ 1048.2654\\ 1196.7306\\ 1248.2845\\ 1356.1230\\ 1460.2205\\ 1522.4986\\ 3072.5546\\ 3131.2908 \end{array}$
H H H Rotational Vibrational 2125.5 242.5 327.5 488.7 631.5 874.5 1010.5 1006.5 1207.5 1207.5 1207.5 1207.5 1207.5 1207.5 1207.5 1207.5 1207.5 1207.5 1207.5 1207.5 1207.5 1207.5 1207.5 1207.5 1207.5 1207.5 1207.5 1207.5 1207.5 1207.5 1207.5 1207.5 1207.5 1207.5 1207.5 1207.5 1207.5 1207.5 1207.5 1207.5 1207.5 1207.5 1207.5 1207.5 1207.5 1207.5 1207.5 1207.5 1207.5 1207.5 1207.5 1207.5 1207.5 1207.5 1207.5 1207.5 1207.5 1207.5 1207.5 1207.5 1207.5 1207.5 1207.5 1207.5 1207.5 1207.5 1207.5 1207.5 1207.5 1207.5 1207.5 1207.5 1207.5 1207.5 1207.5 1207.5 1207.5 1207.5 1207.5 1207.5 1207.5 1207.5 1207.5 1207.5 1207.5 1207.5 1207.5 1207.5 1207.5 1207.5 1207.5 1207.5 1207.5 1207.5 1207.5 1207.5 1207.5 1207.5 1207.5 1207.5 1207.5 1207.5 1207.5 1207.5 1207.5 1207.5 1207.5 1207.5 1207.5 1207.5 1207.5 1207.5 1207.5 1207.5 1207.5 1207.5 1207.5 1207.5 1207.5 1207.5 1207.5 1207.5 1207.5 1207.5 1207.5 1207.5 1207.5 1207.5 1207.5 1207.5 1207.5 1207.5 1207.5 1207.5 1207.5 1007.5 1007.5 1007.5 1007.5 1007.5 1007.5 1007.5 1007.5 1007.5 1007.5 1007.5 1007.5 1007.5 1007.5 1007.5 1007.5 1007.5 1007.5 1007.5 1007.5 1007.5 1007.5 1007.5 1007.5 1007.5 1007.5 1007.5 1007.5 1007.5 1007.5 1007.5 1007.5 1007.5 1007.5 1007.5 1007.5 1007.5 1007.5 1007.5 1007.5 1007.5 1007.5 1007.5 1007.5 1007.5 1007.5 1007.5 1007.5 1007.5 1007.5 1007.5 1007.5 1007.5 1007.5 1007.5 1007.5 1007.5 1007.5 1007.5 1007.5 1007.5 1007.5 1007.5 1007.5 1007.5 1007.5 1007.5 1007.5 1007.5 1007.5 1007.5 1007.5 1007.5 1007.5 1007.5 1007.5 1007.5 1007.5 1007.5 1007.5 1007.5 1007.5 1007.5 1007.5 1007.5 1007.5 1007.5 1007.5 1007.5 1007.5 1007.5 1007.5 1007.5 1007.5 1007.5 1007.5 1007.5 1007.5 1007.5 1007.5 1007.5 1007.5 1007.5 1007.5 1007.5 1007.5 1007.5 1007.5 1007.5 1007.5 1007.5 1007.5 1007.5 1007.5 1007.5 1007.5 1007.5 1007.5 1007.5 1007.5 1007.5 1007.5 1007.5 1007.5 1007.5 1007.5 1007.5 1007.5 1007.5 1007.5 1007.5 1007.5 1007.5 1007.5 1007.5 1007.5 1007.5 1007.5 1007.5 1007.5 1007.5 1007.5 1007.5 1007.5 1007.5 1007.5 1007.5 1007.5 1007.5 1007.5 1007.5 1007.5 1007.5 100000	0.835255 -0.255891 3.517194 constants ( 1 harmonic f 9030 5021 3942 7135 5893 9232 9232 9703 5471 3084 1116 9385 4779 8385 4779 8385 correction 3CH2CH200.1- state : 2-A coordinates -2.172289 -1.317307 -0.206735 -1.31242	-1.693932 -0.826943 -0.379830 GHz): 3.5570000 requencies (cm-1): 73.8258 249.7489 345.9792 585.1494 647.1744 885.4648 1018.8154 1119.0282 1240.5505 1342.5440 1421.1517 1483.1757 3059.4946 3125.9796 3190.1089 (Hartree): 0.13437 6Hshift.b.Zc 	0.735464 1.818525 -0.793344 1.3494100 5 5 379943 -0.380920 -0.178889 0.262017 -0.865925	$\begin{array}{c} 144.8234\\ 277.2143\\ 434.1601\\ 591.6852\\ 787.8479\\ 959.9891\\ 1048.2654\\ 1196.7306\\ 1248.2845\\ 1356.1230\\ 1460.2205\\ 1522.4986\\ 3072.5546\\ 3131.2908 \end{array}$
H H H Rotational Vibrational 242.8 327.3 488.7 631.5 874.9 1010.0 1086.5 1207.3 1297.3 1297.3 1297.3 1389.9 1479.4 1730.6 3098.4 3185.5 Zero-point TS.HOCHCCH3 TS.HOCHCCH3 Cartesian O H C	0.835255 -0.255891 3.517194 constants ( 1 harmonic f 9030 5021 3942 7135 5893 9232 9232 9703 5471 3084 1116 9385 4794 6236 4729 5875 correction 3CH2CH200.1- 5475 correction 3CH2CH200.1- 5475 correction 3CH2CH200.1- 5475 correction 3CH2CH200.1- 5475 correction 3CH2CH200.1- 5475 correction 3CH2CH200.1- 5475 correction 3CH2CH200.1- 5475 correction 3CH2CH200.1- 5475 correction 3CH2CH200.1- 5475 correction 3CH2CH200.1- 5475 correction 3CH2CH200.1- 5475 correction 3CH2CH200.1- 5475 correction 3CH2CH200.1- 5475 correction 3CH2CH200.1- 5475 correction 3CH2CH200.1- 5475 correction 3CH2CH200.1- 5475 correction 3CH2CH200.1- 5475 correction 3CH2CH200.1- 5475 correction 3CH2CH200.1- 5475 correction 3CH2CH200.1- 5475 correction 3CH2CH200.1- 5475 correction 3CH2CH200.1- 5475 correction 3CH2CH200.1- 5475 correction 3CH2CH200.1- 5475 correction 3CH2CH200.1- 5475 correction 3CH2CH200.1- 5475 correction 3CH2CH200.1- 5475 correction 3CH2CH200.1- 5475 correction 3CH2CH200.1- 5475 correction 3CH2CH200.1- 5475 correction 3CH2CH200.1- 5475 correction 3CH2CH200.1- 5475 correction 3CH2CH200.1- 5475 correction 3CH2CH200.1- 5475 correction 3CH2CH200.1- 5475 correction 3CH2CH200.1- 5475 correction 3CH2CH200.1- 5475 correction 3CH2CH200.1- 5475 correction 3CH2CH200.1- 5475 correction 3CH2CH200.1- 5475 correction 3CH2CH200.1- 5475 correction 3CH2CH200.1- 5475 correction 3CH2CH200.1- 5475 correction 3CH2CH200.1- 5475 correction 3CH201.1- 5475 correction 3CH201.1- 5475 correction 3CH201.1- 5475 correction 3CH201.1- 5475 correction 3CH201.1- 5475 correction 3CH201.1- 5475 correction 3CH201.1- 5475 correction 3CH201.1- 5475 correction 3CH201.1- 5475 correction 3CH201.1- 5475 correction 3CH201.1- 5475 correction 3CH201.1- 5475 correction 3CH201.1- 5475 correction 3CH201.1- 5475 correction 3CH201.1- 5475 correction 3CH201.1- 5475 correction 3CH201.1- 5475 correction 3CH201.1- 5475 correction 3CH201.1- 5475 correction 3CH201.1- 5475 correction 3CH201.1- 5475 correction 3CH201.1- 5475 correction 3CH201.1- 5475 correction 3CH201.1- 5475 correction 3C	-1.693932 -0.826943 -0.379830 GHz): 3.5570000 requencies (cm-1): 73.8258 249.7489 345.9792 585.1494 647.1744 885.4648 1018.8154 1119.0282 1240.5505 1342.5440 1421.1517 1483.1757 3059.4946 3190.1089 (Hartree): 0.13437 6Hshift.b.Zc 	0.735464 1.818525 -0.793344 1.3494100 5 5 379943 -0.380920 -0.17889 0.262017 -0.865925 0.350430	$\begin{array}{c} 144.8234\\ 277.2143\\ 434.1601\\ 591.6852\\ 787.8479\\ 959.9891\\ 1048.2654\\ 1196.7306\\ 1248.2845\\ 1356.1230\\ 1460.2205\\ 1522.4986\\ 3072.5546\\ 3131.2908 \end{array}$
H H H Rotational Vibrational i2125.5 242.5 327.1 488.7 1010.0 1086.5 1207.1 1389.5 1297.1 1389.5 1479.4 1730.6 3098.4 3185.5 Zero-point TS.HOCHCCH3 Cartesian o H C O C	0.835255 -0.255891 3.517194 constants ( 1 harmonic f 9030 5021 3942 7135 5893 9232 9232 9703 5471 3084 1116 9385 4779 8385 4779 8385 correction 3CH2CH200.1- state : 2-A coordinates -2.172289 -1.317307 -0.206735 -1.31242	-1.693932 -0.826943 -0.379830 GHz): 3.5570000 requencies (cm-1): 73.8258 249.7489 345.9792 585.1494 647.1744 885.4648 1018.8154 1119.0282 1240.5505 1342.540 1421.1517 1483.1757 3059.4946 3129.0796 3190.1089 (Hartree): 0.13437 6Hshift.b.Zc 	0.735464 1.818525 -0.793344 1.3494100 5 5 379943 -0.380920 -0.178889 0.262017 -0.865925	$\begin{array}{c} 144.8234\\ 277.2143\\ 434.1601\\ 591.6852\\ 787.8479\\ 959.9891\\ 1048.2654\\ 1196.7306\\ 1248.2845\\ 1356.1230\\ 1460.2205\\ 1522.4986\\ 3072.5546\\ 3131.2908 \end{array}$
H H H Rotational Vibrational i2125.6 242.1 327.3 488.5 631.5 874.5 1010.0 1086.5 1207.3 1297.3 1389.5 1479.4 1730.6 3098.5 2ero-point TS.HOCHCCH3 Electronic Cartesian o C C C	0.835255 -0.255891 3.517194 constants ( 1 harmonic f 9030 5021 3942 7135 5593 9232 0703 56471 3084 4714 5236 4794 6236 4729 5875 correction 3CH2CH200.1- 	-1.693932 -0.826943 -0.379830 GHz): 3.5570000 requencies (cm-1): 73.8258 249.7489 345.9792 585.1494 647.1744 885.4648 1018.8154 1119.0282 1240.5505 1342.5440 1421.1517 1483.1757 3059.4946 3125.9796 3190.1089 (Hartree): 0.13437 6Hshift.b.Zc 	0.735464 1.818525 -0.793344 1.3494100 5 5 379943 -0.380920 -0.178889 0.262017 -0.865925 0.360430 0.221721	$\begin{array}{c} 144.8234\\ 277.2143\\ 434.1601\\ 591.6852\\ 787.8479\\ 959.9891\\ 1048.2654\\ 1196.7306\\ 1248.2845\\ 1356.1230\\ 1460.2205\\ 1522.4986\\ 3072.5546\\ 3131.2908 \end{array}$
H H H Rotational Vibrational i2125.6 242.1 327.3 488.5 631.5 874.5 1010.0 1086.5 1207.3 1297.3 1389.5 1479.4 1730.6 3098.4 3098.4 3185.5 Zero-point TS.HOCHCCH3 Cartesian of C C C C H H	0.835255 -0.255891 3.517194 constants ( 1 harmonic f 9030 5021 3942 77135 5693 9232 0703 56471 3084 4794 5236 4794 5236 4799 5875 correction 3CH2CH200.1- 	-1.693932 -0.826943 -0.379830 GHz): 3.5570000 requencies (cm-1): 73.8258 249.7489 345.9792 585.1494 647.1744 885.4648 1018.8154 1119.0282 1240.5505 1342.5440 1421.1517 1483.1757 3059.4946 3190.1089 (Hartree): 0.13437 6Hshift.b.Zc 	0.735464 1.818525 -0.793344 1.3494100 5 5 379943 -0.380920 -0.178889 0.262017 -0.865925 0.350430 0.221721 1.144415 1.210717 -0.419221	$\begin{array}{c} 144.8234\\ 277.2143\\ 434.1601\\ 591.6852\\ 787.8479\\ 959.9891\\ 1048.2654\\ 1196.7306\\ 1248.2845\\ 1356.1230\\ 1460.2205\\ 1522.4986\\ 3072.5546\\ 3131.2908 \end{array}$
H H H Rotational Vibrational 2125.5 242.5 327.5 488.7 631.5 874.5 1010.5 1086.5 1207.5 1297.5 1389.5 1479.4 3098.4 3098.4 3098.4 3185.5 Zero-point TS.HOCHCCK Electronic Cartesian G C C C C C H H C C	0.835255 -0.255891 3.517194 constants ( 1 harmonic f 9030 5021 3942 7135 5893 9232 9232 9703 5471 3084 4719 3084 4729 5875 correction 3CH2CH200.1- 5236 4729 state : 2-A coordinates -2.172289 -1.317307 0.206735 -1.391242 0.611405 -0.866227 0.006509 -0.575528 0.132768 0.132768 1.731349	-1.693932 -0.826943 -0.379830 GHz): 3.5570000 requencies (cm-1): 73.8258 249.7489 345.9792 585.1494 647.1744 885.4648 1018.8154 1119.0282 1240.5505 1342.5440 1421.1517 1483.1757 3059.4946 3125.9796 3190.1089 (Hartree): 0.13437 6Hshift.b.Zc 	0.735464 1.818525 -0.793344 1.3494100 1.3494100 1.3494100 -0.75344 -0.380920 -0.178889 0.262017 -0.865925 0.350430 0.221721 1.144415 1.210717 -0.419221 -0.376591	$\begin{array}{c} 144.8234\\ 277.2143\\ 434.1601\\ 591.6852\\ 787.8479\\ 959.9891\\ 1048.2654\\ 1196.7306\\ 1248.2845\\ 1356.1230\\ 1460.2205\\ 1522.4986\\ 3072.5546\\ 3131.2908 \end{array}$
H H H Rotational Vibrational i2125.5 242.5 327.5 488.7 488.7 631.5 874.5 1010.0 1086.5 1207.5 1297.5 1389.5 1277.5 1389.5 1479.4 3088.4 3185.5 Zero-point TS.HOCHCCH CC Cartesian o H C C C C C C H H H H C O O	0.835255 -0.255891 3.517194 constants ( 1 harmonic f 9030 5021 3942 7135 5693 39232 20703 55471 3084 1116 39385 4794 6236 4729 5875 correction 3CH2CH200.1- 	-1.693932 -0.826943 -0.379830 GHz): 3.5570000 requencies (cm-1): 73.8258 249.7489 345.9792 585.1494 647.1744 885.4648 1018.8154 1119.0282 1240.5505 1342.5440 1421.1517 1483.1757 3059.4946 3125.9796 3190.1089 (Hartree): 0.13437 GHshift.b.Zc 	0.735464 1.818525 -0.793344 1.3494100	$\begin{array}{c} 144.8234\\ 277.2143\\ 434.1601\\ 591.6852\\ 787.8479\\ 959.9891\\ 1048.2654\\ 1196.7306\\ 1248.2845\\ 1356.1230\\ 1460.2205\\ 1522.4986\\ 3072.5546\\ 3131.2908 \end{array}$
H H H Rotational Vibrational i2125.5 242.5 327.5 488.5 1010.0 1086.5 1207.5 1297.5 1389.5 1479.4 1730.6 3098.4 3185.5 Zero-point TS.HOCHCCH3 Cartesian o C C C C H H H C O H	0.835255 -0.255891 3.517194 constants ( 1 harmonic f 9030 5021 3942 7135 5893 9232 9703 56471 3084 1116 9385 5471 3084 1116 9385 6236 4729 6236 4729 6375 correction 3CH2CH200.1- 	-1.693932 -0.826943 -0.379830 GHz): 3.5570000 requencies (cm-1): 73.8258 249.7489 345.9792 585.1494 647.1744 885.4648 1018.8154 1119.0282 1240.5505 1342.5440 1421.1517 1483.1757 3059.4946 3125.9796 3190.1089 (Hartree): 0.13437 6Hshift.b.Zc 	0.735464 1.818525 -0.793344 1.3494100	$\begin{array}{c} 144.8234\\ 277.2143\\ 434.1601\\ 591.6852\\ 787.8479\\ 959.9891\\ 1048.2654\\ 1196.7306\\ 1248.2845\\ 1356.1230\\ 1460.2205\\ 1522.4986\\ 3072.5546\\ 3131.2908 \end{array}$
H H H Rotational Vibrational 222: 327: 488: 631: 874: 1010: 1086: 1207: 1297: 1389: 1479: 3098: 3185: Zero-point TS.HOCHCCK Electronic Cartesian G C C C C C H H H	0.835255 -0.255891 3.517194 constants ( 1 harmonic f 9030 5021 3942 7135 5893 9232 9232 9703 5471 3084 4719 3084 4729 5626 6236 4729 5875 correction 3CH2CH200.1- 5272289 -1.317307 -0.206735 -1.391242 0.611405 -0.866227 0.006509 -0.575528 0.132768 0.132768 0.132768 0.132768 0.132768 0.132768 0.132768 0.132768 0.132768 0.132768 0.132768 0.132768 0.132768 0.132768 0.132768 0.132768 0.132768 0.132768 0.132768 0.132768 0.132768 0.132768 0.132768 0.132768 0.132768 0.132768 0.132768 0.132768 0.132768 0.132768 0.132768 0.132768 0.132768 0.132768 0.132768 0.132768 0.132768 0.132768 0.132768 0.132768 0.132768 0.132768 0.132768 0.132768 0.132768 0.132768 0.132768 0.132768 0.132768 0.132768 0.132768 0.132768 0.132768 0.132768 0.132768 0.132768 0.132768 0.132768 0.132768 0.132768 0.132768 0.132768 0.132768 0.132768 0.132768 0.132768 0.132768 0.132768 0.132768 0.132768 0.132768 0.132768 0.132768 0.132768 0.132768 0.132768 0.132768 0.132768 0.132768 0.132768 0.132768 0.132768 0.132768 0.132768 0.132768 0.132768 0.132768 0.132768 0.132768 0.132768 0.132768 0.132768 0.132768 0.132768 0.132768 0.132768 0.132768 0.132768 0.132768 0.132768 0.132768 0.132768 0.132768 0.132768 0.132768 0.132768 0.132768 0.132768 0.132768 0.132768 0.132768 0.132768 0.132768 0.132768 0.132768 0.132768 0.132768 0.132768 0.132768 0.132768 0.132768 0.132768 0.132768 0.132768 0.132768 0.132768 0.132768 0.132768 0.132768 0.132768 0.132768 0.132768 0.132768 0.132768 0.132768 0.132768 0.132768 0.132768 0.132768 0.132768 0.132768 0.132768 0.132768 0.132768 0.132768 0.132768 0.132768 0.132768 0.132768 0.132768 0.132768 0.132768 0.132768 0.132768 0.132768 0.132768 0.132768 0.132768 0.132768 0.132768 0.132768 0.132768 0.132768 0.132768 0.132768 0.132768 0.132768 0.132768 0.132768 0.132768 0.132768 0.132768 0.132768 0.132768 0.132768 0.132768 0.132768 0.132768 0.132768 0.132768 0.132768 0.132768 0.132768 0.132768 0.132768 0.132768 0.132768 0.132768 0.132768 0.132768 0.132768 0.132768 0.132768 0.132768 0.132768 0.132768 0.132768 0.132768 0.132768 0.132768 0.132768	-1.693932 -0.826943 -0.379830 GHz): 3.5570000 requencies (cm-1): 73.8258 249.7489 345.9792 585.1494 647.1744 885.4648 1018.8154 1119.0282 1240.5505 1342.5440 1421.1517 1483.1757 3059.4946 3125.9796 (Hartree): 0.13437 GHshift.b.Zc 	0.735464 1.818525 -0.793344 1.3494100 1.3494100 1.3494100 -0.75344 -0.380920 -0.178889 0.262017 -0.865925 0.350430 0.221721 1.144415 1.210717 -0.430998 -0.376591 -0.430998 -0.997117 0.769799	$\begin{array}{c} 144.8234\\ 277.2143\\ 434.1601\\ 591.6852\\ 787.8479\\ 959.9891\\ 1048.2654\\ 1196.7306\\ 1248.2845\\ 1356.1230\\ 1460.2205\\ 1522.4986\\ 3072.5546\\ 3131.2908 \end{array}$
H H H Rotational Vibrational i2125.5 242.5 327.5 488.7 631.5 874.5 1010.0 1086.5 1207.5 1297.5 1389.5 1207.5 1389.5 1277.5 3088.4 3185.5 Zero-point TS.HOCHCCH CCCCATASIAN CCCCATASIAN CCCCATASIAN CCCCCATASIAN CCCCCATASIAN CCCCCCATASIAN CCCCCCCCCCCATASIAN CCCCCCCCCCCCCCCCCCCCCCCCCCCCCCCCCCCC	0.835255 -0.255891 3.517194 constants ( 1 harmonic f 9030 5021 3942 7135 5893 9232 9232 9703 5471 3084 4719 56236 4729 5875 correction 3CH2CH200.1 	-1.693932 -0.826943 -0.379830 GHz): 3.5570000 requencies (cm-1): 73.8258 249.7489 345.9792 585.1494 647.1744 885.4648 1018.8154 1119.0282 1240.5505 1342.5440 1421.1517 1483.1757 3059.4946 3125.9796 (Hartree): 0.13437 GHshift.b.Zc 	0.735464 1.818525 -0.793344 1.3494100	144.8234 277.2143 434.1601 591.6852 787.8479 959.9891 1048.2654 1196.7306 1248.2845 1356.1230 1460.2205 1522.4986 3072.5546 3131.2908
H H H Rotational Vibrational 222: 327: 488: 631: 874: 1010: 1086: 1207: 1297: 1389: 1479: 3098: 3185: Zero-point TS.HOCHCCK Electronic Cartesian G C C C C C H H H	0.835255 -0.255891 3.517194 constants ( 1 harmonic f 9030 5021 3942 7135 5893 9232 9232 9703 5471 3084 1116 3385 4794 6236 4729 5875 correction 3CH2CH200.1- 	-1.693932 -0.826943 -0.379830 GHz): 3.5570000 requencies (cm-1): 73.8258 249.7489 345.9792 585.1494 647.1714 885.4648 1018.8154 1119.0282 1240.5505 1342.5440 1421.1517 1483.1757 3059.4946 3190.1089 (Hartree): 0.13437 6Hshift.b.Zc 	0.735464 1.818525 -0.793344 1.3494100	$\begin{array}{c} 144.8234\\ 277.2143\\ 434.1601\\ 591.6852\\ 787.8479\\ 959.9891\\ 1048.2654\\ 1196.7306\\ 1248.2845\\ 1356.1230\\ 1460.2205\\ 1522.4986\\ 3072.5546\\ 3131.2908 \end{array}$
H H H Rotational Vibrational i2125.5 242.5 327.5 488.5 1010.0 1086.5 1207.5 1297.5 1297.5 1297.5 1389.5 1479.4 1730.6 3098.4 3185.5 Zero-point TS.HOCHCCH3 CCCCCCCCCCCCCCCCCCCCCCCCCCCCCCC	0.835255 -0.255891 3.517194 constants ( 1 harmonic f 9030 5021 3942 7135 5893 9232 9232 9703 5471 3084 4719 56236 4729 5875 correction 3CH2CH200.1 	-1.693932 -0.826943 -0.379830 GHz): 3.5570000 requencies (cm-1): 73.8258 249.7489 345.9792 585.1494 647.1744 885.4648 1018.8154 1119.0282 1240.5505 1342.5440 1421.1517 1483.1757 3059.4946 3125.9796 3190.1089 (Hartree): 0.13437 6Hshift.b.Zc 	0.735464 1.818525 -0.793344 1.3494100	144.8234 277.2143 434.1601 591.6852 787.8479 959.9891 1048.2654 1196.7306 1248.2845 1356.1230 1460.2205 1522.4986 3072.5546 3131.2908
H H H Rotational Vibrational i2125.5 242.5 327.5 488.7 631.5 874.5 1010.0 1086.5 1207.5 1297.5 1389.5 1277.5 1389.5 1277.5 3088.4 3185.5 Zero-point TS.HOCHCCH CCCCCCCCCCCCCCCCCCCCCCCCCCCCCCC	0.835255 -0.255891 3.517194 constants ( 1 harmonic f 9030 5021 3942 7135 5893 9232 9232 9703 5471 3084 4794 6236 4729 5875 correction 3CH2CH200.1 	-1.693932 -0.826943 -0.379830 GHz): 3.5570000 requencies (cm-1): 73.8258 249.7489 345.9792 585.1494 647.1744 885.4648 1018.8154 1119.0282 1240.5505 1342.5440 1421.1517 1483.1757 3059.4946 3125.9796 3190.1089 (Hartree): 0.13437 6Hshift.b.Zc 	0.735464 1.818525 -0.793344 1.3494100	144.8234 277.2143 434.1601 591.6852 787.8479 959.9891 1048.2654 1196.7306 1248.2845 1356.1230 1460.2205 1522.4986 3072.5546 3131.2908 3913.8734

******
E-HOCH=CHCH2CH2OO ring closure
*****

HOCHCHCH2CH2OO.Ecpmc

Vibrational harmonic frequencies (cm-1):

Zero-point correction (Hartree): 0.134853 TS.HOCHCCH3CH2CH2O0.1-6Hshift.b.Zt

Cartesian coordinates (Angs): 0 -2.168964 0.339083

-1.346566 -0.251609 -1.354748

0.581625

-0.820534

0.004495

-0.642849

0.078148

2.402750 2.081282

-1.633378 -0.184189

0.785654

-0.630097

3.189563

n 5.109505 -0.617176 Rotational constants (GHz): 3.1095600 Vibrational harmonic frequencies (cm-1): i2067.2203 80.7269

Zero-point correction (Hartree): 0.134619

E(UM062X/Aug-CC-pVTZ) (Hartree): -421.41432079 Electronic state : 2-A

i2020.1929 255.4016 358.5807

500.3482

625.1512

858.9725 1018.3961

1080.3392 1219.6511

1294.0000 1385.3673

1489.2252 1696.0246

3098.0780

3190.4441

н

C O

C C C

H H C O

Н

H H

H

н

н

250.6726 356.4600

485.5641 623.0864

863.2249 1018.4655

1082,7047

1225.5901

1282.8936 1380.6641

1485.7310 1716.2163

3101 5952

3189.2682

84.2323

284.1316 390.2188

540.9057

680.8618

915.1989

1026.9489

1124.4093 1273.1274

1322.8966 1413.3022

1497.7021 3056.3752

3108.6079

3221.2841

1.264500

1.827108

-0.671518

0.646906

-1.388581

-0.482768

2.226174 2.591364

0.483597

-0.677734

-1.880493 -2.137160

-1.075760

-0.067457

-0.617176

266.1617 362.9145

539.6044 686.1959

869.4587 1026.5592

1121.8113 1247.1964

1324.1650 1412.3404

1494.0201 3068.8958

3126 8974

3192.6181

-0.413326

-0.213022 0.230581

-0.861320

0.357829

0.250952

1.174198 1.164337 -0.466420 -0.364566

-0.310386

0.788119

1.647731

1.955818

-0.854909

1.6159400

122.3046

331.6035 436.0733

592.0663

806.0707

955.7221

1073.6031

1184.5750 1280.3392

1362.4060 1475.8292

1511.2492 3066.6361 3127.2132 3857.8356

1.3292500

300.6704 392.0901

596.8966 811.2804

959.7051 1065.5672

1197.6638

1275.1394

1362.3878 1475.0907

1503.3449 3089.5693

3144.1488

3910.7707

HOCHCHCH2C	H200.Ecpmc			
	ug-CC-pVTZ) state : 2-4	(Hartree): -382.13	875016	
	coordinates			
		-0.422977		
		0.847892		
	0.132747	1.506700	-0.092726	
C	1.242428	0.655855	0.476854	
0	1.542377	-0.394003	-0.472187	
0	2.422013	-1.221736	-0.000305	
0	-2.679471	-1.027466	0.067432	
Н	-0.700741	-1.127820	0.419328	
Н	-2.038291	1.479660	-0.483204	
Н	0.436862	1.853511	-1.084376	
Н	0.067173	2.402931	0.529284	
Н	2.158746	1.227493	0.615094	
Н	0.967614	0.177698	1.416724	
Н	-3.347513	-0.392658	-0.208613	
Rotational	constants (	(GHz): 4.5202800	1.4779300	1.1717900
Vibrationa	l harmonic f	frequencies (cm-1):		
48.	1026	124.2428		131.8012
214.	6629	263.0421		302.0468
395.	1256	448.3625		524.2222
619.	2420	798.5684		872.2430
939.	1204	992.9402		1001.4340
1064.	1514	1112.3987		1161.7700
1229.	2525	1254.3525		1293.3706
1297.	0187	1350.5167		1387.6863

223

1403.				
	8246	1421.8062		1476.3599
1506.		1767.7863		3052.5511
3078.		3092.3963		3144.1966
3156.		3222.3314		3857.5254
Zero-point	correction	(Hartree): 0.111644	ŧ	
HOCHCHCH2C	H200.Ecomt			
~~~~~~~~				
E(UM062X/A	ug-CC-pVTZ)	(Hartree): -382.137	55268	
	state : 2-A			
	coordinates			
c c	-1.459720 -1.195673	-0.380138 0.890109	0.100018	
c	0.160351		-0.087119	
C	1.259783	0.656818	0.472133	
0	1.538632		-0.482336	
0	2.331305	-1.292747	0.015563	
0	-2.730887	-0.869703	0.027081	
H	-0.695940		0.379060 -0.459245	
H H	-2.021999 0.465324		-1.076448	
н	0.109175		0.542606	
Н	2.186733		0.607498	
Н	0.982718	0.178054	1.410801	
Н	-2.726850		0.170634	
		(GHz): 4.4196600	1.5059900	1.1816000
		requencies (cm-1):		125 7040
206.	0257 3338	126.7007 235.5286		135.7249 286.2958
312.		394.5795		519.4377
621.		802.1858		879.4116
933.	8539	972.8706		994.0134
1062.		1111.2065		1185.9560
1215.		1235.8830		1286.2828
1299. 1389.		1353.5418 1417.4445		1387.9902 1475.1009
1509.		1790.0874		3052.1121
3078.		3091.5871		3143.5744
3188.	7776	3190.6990		3917.2498
Zero-point	correction	(Hartree): 0.111267	7	
HOCHCHCH2C				
		(Hartree): -382.139	947030	
	state : 2-4			
Cartesian	coordinates	(Angs):		
С	-1.529484		0.170987	
C	-1.034845		-0.349991	
c c	0.374698 1.232616		-0.188853 0.773581	
0	1.481866		0.290517	
Ō	2.258116		-0.748450	
0	-2.804690	-0.750430	0.033491	
Н	-0.945277	-0.991818	0.765712	
Н	-1.686990	1.431986	-0.958476	
H	0.886349			
11	0 36/612		-1.154593	
н	0.364612	2.334302	-1.154593 0.167739	
H H	0.364612 2.203798 0.745164	2.334302 0.980548	-1.154593 0.167739 0.914588	
	2.203798	2.334302 0.980548 0.362278	-1.154593 0.167739	
H H Rotational	2.203798 0.745164 -3.307907 constants	2.334302 0.980548 0.362278 -0.136598 (GHz): 4.9983100	-1.154593 0.167739 0.914588 1.736279 -0.510058	1.2663800
H H Rotational Vibrationa	2.203798 0.745164 -3.307907 constants 1 harmonic f	2.334302 0.980548 0.362278 -0.136598 (GHz): 4.9983100 frequencies (cm-1):	-1.154593 0.167739 0.914588 1.736279 -0.510058	
H H Rotational Vibrationa 67.	2.203798 0.745164 -3.307907 constants (1 harmonic 1 8308	2.334302 0.980548 0.362278 -0.136598 GHz): 4.9983100 requencies (cm-1): 117.8662	-1.154593 0.167739 0.914588 1.736279 -0.510058	148.3515
H H Rotational Vibrationa	2.203798 0.745164 -3.307907 constants (1 harmonic 1 8308 1084	2.334302 0.980548 0.362278 -0.136598 GHz): 4.9983100 irequencies (cm-1): 117.8662 269.3890	-1.154593 0.167739 0.914588 1.736279 -0.510058	
H H Rotational Vibrationa 67. 204.	2.203798 0.745164 -3.307907 constants 0 1 harmonic 1 8308 1084 1025	2.334302 0.980548 0.362278 -0.136598 GHz): 4.9983100 requencies (cm-1): 117.8662	-1.154593 0.167739 0.914588 1.736279 -0.510058	148.3515 314.1250
H H Rotational Vibrationa 67. 204. 431.	2.203798 0.745164 -3.307907 constants 0 1 harmonic 1 8308 1084 1025 5700	2.334302 0.980548 0.362278 -0.136598 (GHz): 4.9983100 requencies (cm-1): 117.8662 269.3890 446.1421	-1.154593 0.167739 0.914588 1.736279 -0.510058	148.3515 314.1250 535.4174 862.5680 995.4913
H H Rotational Vibrationa 67. 204. 431. 625. 928. 1037.	2.203798 0.745164 -3.307907 constants 0 1 harmonic 1 8308 1084 1025 5700 0912 2588	2.334302 0.980548 0.362278 -0.136598 (GHz): 4.9983100 irequencies (cm-1): 117.8662 260.3890 446.1421 811.4498 984.7397 1118.6221	-1.154593 0.167739 0.914588 1.736279 -0.510058	148.3515 314.1250 535.4174 862.5680 995.4913 1160.2299
H H Rotational Vibrationa 67. 204. 431. 625. 928. 1037. 1227.	2.203798 0.745164 -3.307907 constants (1 harmonic f 8308 1084 1025 5700 0912 2588 7424	2.334302 0.980548 0.362278 -0.136598 (GHz): 4.9983100 irequencies (cm-1): 117.8662 269.3890 446.1421 811.4498 984.7397 1118.6221 1248.8181	-1.154593 0.167739 0.914588 1.736279 -0.510058	$148.3515 \\ 314.1250 \\ 535.4174 \\ 862.5680 \\ 995.4913 \\ 1160.2299 \\ 1283.3823$
H H Rotational Vibrationa 67. 204. 431. 625. 928. 1037. 1227. 1316.	2.203798 0.745164 -3.307907 constants 1 harmonic 1 8308 1084 1025 5700 0912 2588 7424 4783	2.334302 0.980548 0.362278 -0.136598 (GHz): 4.9983100 requencies (cm-1): 117.8662 269.3890 446.1421 811.4498 984.7397 1118.6221 1248.8181 1350.1384	-1.154593 0.167739 0.914588 1.736279 -0.510058	$\begin{array}{c} 148.3515\\ 314.1250\\ 535.4174\\ 862.5680\\ 995.4913\\ 1160.2299\\ 1283.3823\\ 1390.1106\end{array}$
H H Rotational Vibrationa 67. 204. 431. 625. 928. 1037. 1227. 1316. 1399.	2.203798 0.745164 -3.307907 constants 0 1 harmonic 1 8308 1084 1025 5700 0912 2588 7424 7423 1873	2.334302 0.980548 0.362278 -0.136598 (GHz): 4.9983100 irequencies (cm-1): 117.8662 269.3890 446.1421 811.4498 984.7397 1118.6221 1248.1811 1350.1384 1413.6909	-1.154593 0.167739 0.914588 1.736279 -0.510058	$\begin{array}{c} 148.3515\\ 314.1250\\ 535.4174\\ 862.5680\\ 995.4913\\ 1160.2299\\ 1283.3823\\ 1390.1106\\ 1474.9318 \end{array}$
H H Rotational Vibrationa 67. 204. 431. 625. 928. 1037. 1227. 1316.	2.203798 0.745164 -3.307907 constants 0 1 harmonic 1 8308 1084 1025 5700 0912 2588 7424 4783 7424 4783 1873 2587	2.334302 0.980548 0.362278 -0.136598 (GHz): 4.9983100 requencies (cm-1): 117.8662 269.3890 446.1421 811.4498 984.7397 1118.6221 1248.8181 1350.1384	-1.154593 0.167739 0.914588 1.736279 -0.510058	$\begin{array}{c} 148.3515\\ 314.1250\\ 535.4174\\ 862.5680\\ 995.4913\\ 1160.2299\\ 1283.3823\\ 1390.1106\end{array}$
H H Rotational Vibrationa 67. 204. 431. 625. 928. 1037. 1227. 1316. 1399. 1494. 3083. 3155.	2.203798 0.745164 -3.307907 constants 0 1 harmonic 1 8308 1084 1025 5700 0912 2588 7424 4783 1873 2587 2992 0453	2.334302 0.980548 0.362278 -0.136598 (GHz): 4.9983100 irequencies (cm-1): 117.8662 269.3890 446.1421 811.4498 984.7397 1118.6221 1248.8181 1350.1384 1413.6909 1766.1610 3099.4234 3223.1537	-1.154593 0.167739 0.914588 1.736279 -0.510058 1.4387300	$\begin{array}{c} 148.3515\\ 314.1250\\ 535.4174\\ 862.5680\\ 995.4913\\ 1160.2299\\ 1283.3823\\ 1390.1106\\ 1474.9318\\ 3055.8556 \end{array}$
H H Rotational Vibrationa 67. 204. 431. 625. 928. 1037. 1227. 1316. 1399. 1494. 3083. 3155.	2.203798 0.745164 -3.307907 constants 0 1 harmonic 1 8308 1084 1025 5700 0912 2588 7424 4783 1873 2587 2992 0453	2.334302 0.980548 0.362278 -0.136598 (GHz): 4.9983100 requencies (cm-1): 117.8662 269.3890 446.1421 811.4498 984.7397 1118.6221 1248.8181 1350.1384 1413.6909 1766.1610 3099.4234	-1.154593 0.167739 0.914588 1.736279 -0.510058 1.4387300	$\begin{array}{c} 148.3515\\ 314.1250\\ 535.4174\\ 862.5680\\ 995.4913\\ 1160.2299\\ 1283.3823\\ 1390.1106\\ 1474.9318\\ 3055.8856\\ 3154.0351 \end{array}$
H H Rotational Vibrationa 67. 204. 431. 625. 928. 1037. 1227. 1316. 1399. 1494. 3083. 3155. Zero-point HOCHCCH22C	2.203798 0.745164 -3.307907 constants 0 1 harmonic 1 8308 1084 1025 5700 0912 2588 7424 4783 1873 2587 2292 0453 correction H200.Ecppt	2.334302 0.980548 0.362278 -0.136598 (GHz): 4.9983100 irequencies (cm-1): 117.8662 269.3890 446.1421 811.4498 984.7397 1118.6221 1248.8181 1350.1384 1413.6909 1766.1610 3099.4234 3223.1537	-1.154593 0.167739 0.914588 1.736279 -0.510058 1.4387300	$\begin{array}{c} 148.3515\\ 314.1250\\ 535.4174\\ 862.5680\\ 995.4913\\ 1160.2299\\ 1283.3823\\ 1390.1106\\ 1474.9318\\ 3055.8856\\ 3154.0351 \end{array}$
H H Rotational Vibrationa 67. 204. 431. 625. 928. 1037. 1227. 1316. 1399. 1494. 3083. 3155. Zero-point HOCHCHCH2C	2.203798 0.745164 -3.307907 constants 1 harmonic 1 8308 1084 1025 5700 0912 2588 7424 4783 1873 2587 2992 0453 correction H200.Ecppt	2.334302 0.980548 0.362278 -0.136598 (GHz): 4.9983100 requencies (cm-1): 117.8662 269.3890 446.1421 811.4498 984.7397 1118.6221 1248.8181 1350.1384 1413.6909 1766.1610 3099.4234 3223.1537 (Hartree): 0.111753	-1.154593 0.167739 0.914588 1.736279 -0.510058 1.4387300	$\begin{array}{c} 148.3515\\ 314.1250\\ 535.4174\\ 862.5680\\ 995.4913\\ 1160.2299\\ 1283.3823\\ 1390.1106\\ 1474.9318\\ 3055.8856\\ 3154.0351 \end{array}$
H H Rotational Vibrationa 67. 204. 431. 625. 928. 1037. 1227. 1316. 1399. 1494. 3083. 3155. Zero-point HOCHCH2CC ELUMO62X/A Electronic	2.203798 0.745164 -3.307907 constants 0 1 harmonic 1 8308 1084 1025 5700 0912 2588 7424 4783 1873 2587 2292 0453 correction H200.Ecppt 	2.334302 0.980548 0.362278 -0.136598 (GHz): 4.9983100 frequencies (cm-1): 117.8662 269.3890 446.1421 811.4498 984.7397 1118.6221 1248.8181 1350.1384 41413.6909 1766.1610 309.4234 (Hartree): -382.136	-1.154593 0.167739 0.914588 1.736279 -0.510058 1.4387300	$\begin{array}{c} 148.3515\\ 314.1250\\ 535.4174\\ 862.5680\\ 995.4913\\ 1160.2299\\ 1283.3823\\ 1390.1106\\ 1474.9318\\ 3055.8856\\ 3154.0351 \end{array}$
H H Rotational Vibrationa 67. 204. 431. 625. 928. 1037. 1227. 1316. 1399. 1494. 3083. 3155. Zero-point HOCHCHCH2C Electronic Cartesian	2.203798 0.745164 -3.307907 constants 0 1 harmonic 1 8308 1084 1025 5700 0912 2588 7424 4783 1873 2587 2992 0453 correction H200.Ecppt 	2.334302 0.980548 0.362278 -0.136598 (GHz): 4.9983100 requencies (cm-1): 117.8662 269.3890 446.1421 811.4498 984.7397 1118.6221 1248.8181 1350.1384 1413.6909 1766.1610 3099.4234 3223.1537 (Hartree): -382.138 (Angs):	-1.154593 0.167739 0.914588 1.736279 -0.510058 1.4387300	$\begin{array}{c} 148.3515\\ 314.1250\\ 535.4174\\ 862.5680\\ 995.4913\\ 1160.2299\\ 1283.3823\\ 1390.1106\\ 1474.9318\\ 3055.8856\\ 3154.0351 \end{array}$
H H Rotational Vibrational 67. 204. 431. 625. 928. 1037. 1227. 1316. 1399. 1494. 3083. 3155. Zero-point HOCHCHCH2C Cartesian C	2.203798 0.745164 -3.307907 constants 1 harmonic f 8308 1084 1025 5700 0912 2588 7424 4783 1873 2587 2992 0453 correction H200_Ecppt state : 2-J coordinates -1.529449	2.334302 0.980548 0.362278 -0.136598 (GHz): 4.9983100 Frequencies (cm-1): 117.8662 269.3890 446.1421 811.4498 984.7397 1118.6221 1248.8181 1350.1384 1413.6099 1766.1610 3099.4234 3223.1537 (Hartree): -382.138 (Angs): -0.270471	-1.154593 0.167739 0.914588 1.736279 -0.510058 1.4387300	$\begin{array}{c} 148.3515\\ 314.1250\\ 535.4174\\ 862.5680\\ 995.4913\\ 1160.2299\\ 1283.3823\\ 1390.1106\\ 1474.9318\\ 3055.8856\\ 3154.0351 \end{array}$
H H Rotational Vibrationa 67. 204. 431. 625. 928. 1037. 1227. 13166. 1399. 1494. 3083. 3155. Zero-point HOCHCHCH2C Cutto62X/A Electronic Cartesian C	2.203798 0.745164 -3.307907 constants 1 harmonic 1 8308 1084 1025 5700 0912 2588 7424 4783 1873 2587 2292 0453 correction H200.Ecppt -ug-CC-pVTZ) state : 2-J coordinates -1.529449 -1.022385	2.334302 0.980548 0.362278 -0.136598 (GHz): 4.9983100 irequencies (cm-1): 117.8662 269.3890 446.1421 811.4498 984.7397 1118.6221 1248.8181 1350.1384 1413.6909 1766.1610 3099.4234 (Hartree): -382.138 (Hartree): -382.138 (Angs): -0.270471 0.847727	-1.154593 0.167739 0.914588 1.736279 -0.510058 1.4387300 302000 0.138609 -0.355323	$\begin{array}{c} 148.3515\\ 314.1250\\ 535.4174\\ 862.5680\\ 995.4913\\ 1160.2299\\ 1283.3823\\ 1390.1106\\ 1474.9318\\ 3055.8856\\ 3154.0351 \end{array}$
H H Rotational Vibrational 67. 204. 431. 625. 928. 1037. 1227. 1316. 1399. 1494. 3083. 3155. Zero-point HOCHCHCH2C Cartesian C	2.203798 0.745164 -3.307907 constants 1 harmonic f 8308 1084 1025 5700 0912 2588 7424 4783 1873 2587 2992 0453 correction H200_Ecppt state : 2-J coordinates -1.529449	2.334302 0.980548 0.362278 -0.136598 (GHz): 4.9983100 irequencies (cm-1): 117.8662 269.3890 446.1421 811.4498 984.7397 1118.6221 1248.8181 1350.1384 413.6909 1766.1610 3099.4234 3223.1537 (Hartree): -382.136 (Angs): -0.270471 0.847727 1.310374	-1.154593 0.167739 0.914588 1.736279 -0.510058 1.4387300	$\begin{array}{c} 148.3515\\ 314.1250\\ 535.4174\\ 862.5680\\ 995.4913\\ 1160.2299\\ 1283.3823\\ 1390.1106\\ 1474.9318\\ 3055.8856\\ 3154.0351 \end{array}$
H H Rotational Vibrationa 67. 204. 431. 625. 928. 1037. 1227. 1316. 1399. 1494. 3083. 3155. Zero-point HOCHCHCH2C Cartesian C C	2.203798 0.745164 -3.307907 constants 1 1 harmonic 1 8308 1084 1025 5700 0912 2588 7424 4783 1873 2587 22992 0453 correction H200.Ecppt 	2.334302 0.980548 0.362278 -0.136598 (GHz): 4.9983100 irequencies (cm-1): 117.8662 269.3890 446.1421 811.4498 984.7397 1118.6221 1248.8181 1350.1384 1413.6909 1766.1610 3099.4234 3223.1537 (Hartree): -382.138 (Angs): -0.270471 0.847727 1.310374 0.507328	-1.154593 0.167739 0.914588 1.736279 -0.510058 1.4387300 302000 0.138609 -0.355323 -0.189437	$\begin{array}{c} 148.3515\\ 314.1250\\ 535.4174\\ 862.5680\\ 995.4913\\ 1160.2299\\ 1283.3823\\ 1390.1106\\ 1474.9318\\ 3055.8856\\ 3154.0351 \end{array}$

С	1.239116	0.507328	0.773733
0	1.461834	-0.842237	0.299354
0	2.237854	-0.857438	-0.739800
0	-2.840301	-0.599535	-0.051762
Н	-0.944052	-0.982245	0.709316
Н	-1.680273	1.480772	-0.939231
Н	0.906484	1.324864	-1.154913
Н	0.399687	2.343160	0.169092
Н	2.219956	0.958170	0.911539

н	0.749641	0.373436	1.737641	
Н	-3.013743	0.373436 -1.474224	0.298727	
		GHz): 4.9691000		1.2654800
	l harmonic fi 3447	requencies (cm-1): 120.3136		150.1679
197.		232.0141		293.8005
317.		440.0979	1	534.0222
625.		814.0036		865.5497
925. 1035.		971.6286 1118.1520		985.4511 1185.3130
1218.		1229.5988		1278.3390
1313.	1957	1355.4120		1387.3704
1392. 1491.		1407.0145 1788.7664		1473.1566
3082.		3098.1625		3055.7378 3153.7357
3187.		3189.4940		3917.0116
Zero-point	correction	(Hartree): 0.11140	0	
HOCHCHCH2C	H200.Ectpc			
~~~~~~~~~				
		(Hartree): -382.13	938546	
	state : 2-A coordinates	(Angs):		
C	1.936312	-0.344147	-0.048058	
С	1.221437	-0.344147 0.766858 0.828034	0.066513	
C			0.220496	
C D	-0.935101 -2.358621		0.227231 0.409864	
0	-2.926371		-0.659898	
0	3.285433	-0.418540	-0.190501	
н	1.502893 1.740157	-1.335730	-0.039989	
H H	1.740157 -0.526798		0.048268 1.148427	
Н	-0.706390	1.411545	-0.592537	
Н	-0.780617	-1.069171	-0.707047	
Н	-0.617071 3.661109	-1.141356	1.070902	
H	3.661109 constants ((		-0.200841 0.9944200	0 9536900
		requencies (cm-1):		0.3330300
	9008	110.5973		147.6182
162.		271.1103		322.2673
376. 669.		438.7931 774.6993		543.6010 854.3725
955.		987.5271		994.7808
1101.		1108.4992		1158.9623
1238.		1253.1820		1285.9201
1320. 1403.		1340.1831 1422.6524		1350.9176 1492.0627
1503.		1766.7069		3055.1602
3089.		3090.7007		3150.9597
3159.		3214.6008		3858.0659
Zero-point	correction	(Hartree): 0.11172	8	
HOCHCHCH2C				
		(77		
	ug-CC-pVTZ) state : 2-A	(Hartree): -382.13	741398	
	coordinates	(Angs):		
С	1.939941	-0.306288	-0.043998	
С	1.212318		0.054537	
c c	-0.277420 -0.931955	0.841180 -0.522116	0.204218 0.240755	
Ō	-2.357334	-0.384119	0.418383	
0	-2.929968		-0.665264	
0	3.297206		-0.178406	
H H	1.511880 1.733897		-0.024448 0.023800	
н	-0.541629		1.119589	
Н	-0.719151		-0.621714	
Н	-0.772293		-0.681255	
H H	-0.609342 3.660101		1.098530 -0.245271	
	constants ((	GHz): 9.8556000		0.9518100
Vibrationa	l harmonic fi	requencies (cm-1):		
	2076	106.6733		144.7125
160. 323.		191.3743 370.0179		296.9736 543.0483
668.		773.9917		862.0336
949.		970.6268		991.1841
1100.		1106.9279		1182.2731
1219. 1318.		1238.4636 1339.1135		1285.5997 1355.0051
		1008.1135		1355.0051 1490.5967
1384.		1421.4667		1430.3301
1501.	0531 8193	1787.9223		3055.0370
1501. 3087.	0531 8193 8865	1787.9223 3089.4569		3055.0370 3148.9799
1501. 3087. 3179.	0531 8193 8865 5770	1787.9223 3089.4569 3191.1718		3055.0370
1501. 3087. 3179.	0531 8193 8865 5770	1787.9223 3089.4569		3055.0370 3148.9799

HOCHCHCH2CH2OO.Ecttc E(UM062X/Aug-CC-pVTZ) (Hartree): -382.13876938 Point group : CS Electronic state : 2-A"

225

Cartesian coordinates	(Angs):	
C -0.771975		
C 0.515982		
C 1.065624		
C -0.000000 D 0.681606		
0 0.681606 0 -0.157836		
0 -1.288633		
Н -1.565508		
H 1.246994	-2.288398 0.000000	
H 1.705699		
Н 1.705699		
H -0.628043 H -0.628043		
H -0.628043 H -0.575674	0.945712 0.890070 -3.703771 0.000000	
Rotational constants		0.8918700
Vibrational harmonic		
73.9734 ( A")	103.8979 ( A")	122.8267 ( A')
131.4241 ( A")		288.7826 ( A')
369.1405 ( A')		526.8094 ( A')
646.7481 ( A')		849.9082 ( A") 1031.1827 ( A')
979.3574 ( A') 1082.6697 ( A")		1031.1827 ( A') 1161.8411 ( A')
1227.6135 ( A")		1296.4638 ( A')
1307.5496 ( A")		1351.7050 ( A')
1404.0158 ( A')	1431.0892 ( A')	1498.7546 ( A')
1512.6102 ( A')		3055.2827 ( A')
3083.1958 ( A')		3140.6048 ( A")
3162.7702 ( A')		3860.5767 ( A')
Zero-point correction	(Hartree): 0.111476	
HOCHCHCH2CH2OD.Ecttt		
~~~~~~~~~~~		
E(UM062X/Aug-CC-pVTZ)	(Hartree): -382.13700871	
Point group : CS		
Electronic state : 2-		
Cartesian coordinates C -0.730667		
C 0.550123		
C 1.078835		
C -0.000000		
0 0.661347	2.258959 0.000000	
0 -0.193057		
0 -1.122947		
Н -1.532954	-1.087177 0.000000	
H 1.278914		
Н 1.278914 Н 1.717525	0.073764 0.873326	
H 1.278914 H 1.717525 H 1.717525	0.073764 0.873326 0.073764 -0.873326	
H 1.278914 H 1.717525 H 1.717525 H -0.627193 H -0.627193	0.073764 0.873326 0.073764 -0.873326 0.934602 -0.890543 0.934602 0.890543	
H 1.278914 H 1.717525 H 1.717525 H -0.627193 H -0.627193	0.073764 0.873326 0.073764 -0.873326 0.934602 -0.890543	
H 1.278914 H 1.717525 H 1.717525 H -0.627193 H -0.627193 H -2.079119 Rotational constants	0.073764 0.873326 0.073764 -0.873326 0.934602 -0.890543 0.934602 0.890543 -3.183081 0.00000 (GHz): 9.0451300 0.9756500	0.8903900
H 1.278914 H 1.717525 H -0.627193 H -0.627193 H -0.627193 H -2.079119 Rotational constants Vibrational harmonic	0.073764 0.873326 0.073764 -0.873326 0.934602 -0.890543 0.934602 0.890543 -3.183081 0.00000 (GHz): 9.0451300 0.9756500 frequencies (cm-1):	
H 1.278914 H 1.717525 H -0.627193 H -0.627193 H -2.079119 Rotational constants Vibrational harmonic 78.1147 (A")	0.073764 0.873326 0.073764 -0.873326 0.934602 -0.890543 0.934602 0.890543 -3.183081 0.000000 (GHz): 9.0451300 0.9756500 frequencies (cm-1): 105.6336 (A")	123.3877 (A')
H 1.278914 H 1.717525 H 1.717525 H -0.627193 H -0.627193 H -2.079119 Rotational constants Vibrational harmonic 78.1147 (A") 141.6512 (A")	0.073764 0.873326 0.073764 -0.873326 0.934602 -0.890543 -3.183081 0.00000 (GHz): 9.0451300 0.9756500 frequencies (cm-1): 105.6336 (A") 214.4010 (A")	123.3877 (A') 288.1418 (A')
H 1.278914 H 1.717525 H -0.627193 H -0.627193 H -2.079119 Rotational constants Vibrational harmonic 78.1147 (A")	0.073764 0.873326 0.073764 -0.873326 0.934602 -0.890543 0.934602 0.890543 -3.183081 0.000000 (GH2): 9.0451300 0.9756500 frequencies (cm-1): 105.6336 (A") 214.4010 (A") 364.9563 (A')	123.3877 (A') 288.1418 (A') 524.9464 (A')
H 1.278914 H 1.717525 H -0.627193 H -0.627193 H -2.079119 Rotational constants Vibrational harmonic 78.1147 (A") 141.6512 (A")	0.073764 0.873326 0.073764 -0.873326 0.934602 -0.890543 -3.183081 0.00000 (GHz): 9.0451300 0.9756500 frequencies (cm-1): 105.6336 (A") 214.4010 (A") 364.9563 (A') 765.6786 (A")	123.3877 (A') 288.1418 (A') 524.9464 (A')
H 1.278914 H 1.717525 H -0.627193 H -0.627193 H -2.079119 Rotational constants Vibrational harmonic 78.1147 (A") 141.6512 (A") 304.9511 (A") 646.4276 (A') 969.0092 (A") 1082.5480 (A")	0.073764 0.873326 0.073764 -0.873326 0.934602 -0.890543 0.934602 0.890543 -3.183081 0.00000 (GH2): 9.0451300 0.9756500 frequencies (cm-1): 105.6336 (A") 214.4010 (A") 364.9563 (A') 765.6786 (A") 971.9698 (A') 1124.5327 (A')	123.3877 (A') 288.1418 (A') 524.9464 (A') 858.0770 (A") 1029.4277 (A') 1184.5187 (A')
H 1.278914 H 1.717525 H -0.627193 H -0.627193 H -2.079119 Rotational constants Vibrational harmonic 78.1147 (A") 141.6512 (A") 646.4276 (A') 969.0092 (A") 1022.5480 (A")	0.073764 0.873326 0.073764 -0.873326 0.934602 -0.890543 0.934602 0.890543 -3.183081 0.00000 (GHz): 9.0451300 0.9756500 frequencies (cm-1): 105.6336 (A") 214.4010 (A") 364.9563 (A') 765.6786 (A") 971.9698 (A') 1124.5227 (A') 1228.0631 (A")	123.3877 (A') 288.1418 (A') 524.9464 (A') 858.0770 (A") 1029.4277 (A') 1184.5187 (A') 1296.3103 (A')
H 1.278914 H 1.717525 H -0.627193 H -0.627193 H -0.627193 H -2.079119 Rotational constants Vibrational harmonic 78.1147 (A") 141.6512 (A") 304.9511 (A") 646.4276 (A") 1082.5480 (A") 1224.9998 (A') 1306.9655 (A")	0.073764 0.873326 0.073764 -0.873326 0.934602 -0.890543 0.934602 0.890543 -3.183081 0.00000 (GHz): 9.0451300 0.9756500 frequencies (cm-1): 105.6336 (A") 214.4010 (A") 364.9563 (A') 765.6786 (A") 971.9698 (A') 1124.5327 (A') 1228.0631 (A") 1329.6117 (A')	123.3877 (A') 288.1418 (A') 524.9464 (A') 858.0770 (A") 1029.4277 (A') 1184.5187 (A') 1296.3103 (A') 1356.7021 (A')
H 1.278914 H 1.717525 H -0.627193 H -0.627193 H -0.627193 H -2.079119 Rotational constants Vibrational harmonic 78.1147 (A") 141.6512 (A") 304.9511 (A") 646.4276 (A') 1082.5480 (A") 1224.9998 (A') 1384.6632 (A')	0.073764 0.873326 0.073764 -0.873326 0.934602 0.890543 0.934602 0.890543 -3.183081 0.000000 (GH2): 9.0451300 0.9756500 frequencies (cm-1): 105.6336 (A") 214.4010 (A") 364.9563 (A') 765.6786 (A") 971.9698 (A') 1124.5327 (A') 1228.0631 (A") 1329.6117 (A') 1429.1669 (A')	123.3877 (Å') 288.1418 (Å') 524.9464 (Å') 858.0770 (Å") 1029.4277 (Å') 1184.5187 (Å') 1296.3103 (Å') 1356.7021 (Å')
H 1.278914 H 1.717525 H -0.627193 H -0.627193 H -2.079119 Rotational constants Vibrational harmonic 78.1147 (A") 141.6512 (A") 304.9511 (A") 646.4276 (A') 969.0092 (A") 1224.9998 (A') 1306.9655 (A") 1384.6632 (A') 1511.9850 (A')	0.073764 0.873326 0.073764 -0.873326 0.934602 -0.890543 0.934602 0.890543 -3.183081 0.00000 (GHz): 9.0451300 0.9756500 frequencies (cm-1): 105.6336 (A") 214.4010 (A") 364.9563 (A') 765.6786 (A") 971.9698 (A') 1124.5327 (A') 1228.0631 (A") 1329.6117 (A') 1429.1669 (A') 1787.3630 (A')	123.3877 (Å') 288.1418 (Å') 524.9464 (Å') 858.0770 (Å") 1029.4277 (Å') 1184.5187 (Å') 1296.3103 (Å') 1366.7021 (Å') 3054.9617 (Å')
H 1.278914 H 1.717525 H -0.627193 H -0.627193 H -0.627193 H -2.079119 Rotational constants Vibrational harmonic 78.1147 (A") 141.6512 (A") 304.9511 (A") 969.0092 (A") 1082.5480 (A") 1224.9998 (A') 1384.6632 (A') 1511.9850 (A') 3080.6423 (A')	0.073764 0.873326 0.073764 -0.873326 0.934602 -0.890543 0.934602 0.890543 -3.183081 0.00000 (GHz): 9.0451300 0.9756500 frequencies (cm-1): 105.6336 (A") 214.4010 (A") 364.9563 (A') 765.6786 (A") 971.9698 (A') 1124.5327 (A') 1228.0631 (A") 1329.6117 (A') 1329.6117 (A') 1429.1669 (A') 1787.3630 (A') 3083.6770 (A")	123.3877 (Å') 288.1418 (Å') 524.9464 (Å') 858.0770 (Å") 1029.4277 (Å') 1266.3103 (Å') 1366.7021 (Å') 1365.7021 (Å') 3054.9617 (Å') 3137.9846 (Å")
H 1.278914 H 1.717525 H -0.627193 H -0.627193 H -0.627193 H -2.079119 Rotational constants Vibrational harmonic 78.1147 (A") 141.6512 (A") 304.9511 (A") 646.4276 (A') 1082.5480 (A") 1082.5480 (A") 1384.6632 (A') 308.6423 (A') 308.6423 (A')	0.073764 0.873326 0.073764 -0.873326 0.934602 0.890543 0.934602 0.890543 -3.183081 0.00000 (GH2): 9.0451300 0.9756500 frequencies (cm-1): 105.6336 (A") 214.4010 (A") 364.9563 (A') 765.6786 (A") 971.9698 (A') 1124.5327 (A') 1228.0631 (A") 1329.6117 (A') 1429.1669 (A') 1429.1669 (A') 1787.3630 (A') 3083.6770 (A") 3193.1579 (A')	123.3877 (Å') 288.1418 (Å') 524.9464 (Å') 858.0770 (Å") 1029.4277 (Å') 1184.5187 (Å') 1296.3103 (Å') 1366.7021 (Å') 3054.9617 (Å')
H 1.278914 H 1.717525 H -0.627193 H -0.627193 H -0.627193 H -2.079119 Rotational constants Vibrational harmonic 78.1147 (A") 141.6512 (A") 304.9511 (A") 646.4276 (A'') 1682.5480 (A") 1224.9998 (A') 1306.9655 (A") 1384.6632 (A') 1511.9850 (A') 3080.6423 (A') 3181.5268 (A') Zero-point correction	0.073764 0.873326 0.073764 -0.873326 0.934602 0.890543 0.934602 0.890543 -3.183081 0.00000 (GH2): 9.0451300 0.9756500 frequencies (cm-1): 105.6336 (A") 214.4010 (A") 364.9563 (A') 765.6786 (A") 971.9698 (A') 1124.5327 (A') 1228.0631 (A") 1329.6117 (A') 1429.1669 (A') 1429.1669 (A') 1787.3630 (A') 3083.6770 (A") 3193.1579 (A')	123.3877 (Å') 288.1418 (Å') 524.9464 (Å') 858.0770 (Å") 1029.4277 (Å') 1266.3103 (Å') 1366.7021 (Å') 1365.7021 (Å') 3054.9617 (Å') 3137.9846 (Å")
H 1.278914 H 1.717525 H -0.627193 H -0.627193 H -0.627193 H -2.079119 Rotational constants Vibrational harmonic 78.1147 (A") 141.6512 (A") 304.9511 (A") 646.4276 (A') 1082.5480 (A") 1082.5480 (A") 1384.6632 (A') 308.6423 (A') 308.6423 (A')	0.073764 0.873326 0.073764 -0.873326 0.934602 0.890543 0.934602 0.890543 -3.183081 0.00000 (GH2): 9.0451300 0.9756500 frequencies (cm-1): 105.6336 (A") 214.4010 (A") 364.9563 (A') 765.6786 (A") 971.9698 (A') 1124.5327 (A') 1228.0631 (A") 1329.6117 (A') 1429.1669 (A') 1429.1669 (A') 1787.3630 (A') 3083.6770 (A") 3193.1579 (A')	123.3877 (Å') 288.1418 (Å') 524.9464 (Å') 858.0770 (Å") 1029.4277 (Å') 1266.3103 (Å') 1366.7021 (Å') 1365.7021 (Å') 3054.9617 (Å') 3137.9846 (Å")
H 1.278914 H 1.717525 H -0.627193 H -0.627193 H -0.627193 H -2.079119 Rotational constants Vibrational harmonic 78.1147 (A") 141.6512 (A") 304.9511 (A") 646.4276 (A') 1082.5480 (A") 1224.9998 (A') 1306.9655 (A") 1308.6632 (A') 3080.6423 (A') 3181.5268 (A') 2ero-point correction HOCHCHCH2CH2OD.Egppc	0.073764 0.873326 0.073764 -0.873326 0.934602 0.830543 -3.183081 0.00000 (GHz): 9.0451300 0.9756500 frequencies (cm-1): 105.6336 (A") 214.4010 (A") 364.9563 (A') 765.6786 (A") 971.9698 (A') 1124.5327 (A') 1228.0631 (A") 1329.6117 (A') 1429.1669 (A') 1787.3630 (A') 3083.6770 (A") 3083.6770 (A") 3193.1579 (A') (Hartree): 0.111136	123.3877 (Å') 288.1418 (Å') 524.9464 (Å') 858.0770 (Å") 1029.4277 (Å') 1266.3103 (Å') 1366.7021 (Å') 1365.7021 (Å') 3054.9617 (Å') 3137.9846 (Å")
H 1.278914 H 1.717525 H -0.627193 H -0.627193 H -0.627193 H -2.079119 Rotational constants Vibrational harmonic 78.1147 (A") 141.6512 (A") 304.9511 (A") 969.0092 (A") 1082.5480 (A") 1224.9998 (A') 1384.6632 (A') 3080.6423 (A') 3181.5268 (A') Zero-point correction HOCHCCH2CH2OD.Egppc E(CCSD(T)/Aug-CC-PVTZ	0.073764 0.873326 0.073764 -0.873326 0.934602 -0.890543 0.934602 0.890543 -3.183081 0.00000 (GHz): 9.0451300 0.9756500 frequencies (cm ⁻¹): 105.6336 (A") 214.4010 (A") 364.9563 (A') 765.6786 (A") 971.9698 (A') 1124.5327 (A') 1228.0631 (A") 1329.6117 (A') 1429.1669 (A') 1787.3630 (A') 3083.6770 (A") 3193.1579 (A') (Hartree): -381.59741321	123.3877 (Å') 288.1418 (Å') 524.9464 (Å') 858.0770 (Å") 1029.4277 (Å') 1266.3103 (Å') 1366.7021 (Å') 1365.7021 (Å') 3054.9617 (Å') 3137.9846 (Å")
H 1.278914 H 1.717525 H -0.627193 H -0.627193 H -0.627193 H -0.627193 H -2.079119 Rotational constants Vibrational harmonic 78.1147 (A") 646.4276 (A') 1082.5480 (A") 1082.5480 (A") 1082.5480 (A") 1384.6632 (A') 1384.6632 (A') 3181.5268 (A') 2ero-point correction HOCHCHCH2CH200.Egppc 	0.073764 0.873326 0.073764 -0.873326 0.934602 -0.890543 -3.183081 0.000000 (GHz): 9.0451300 0.9756500 frequencies (cm-1): 105.6336 (A") 214.4010 (A") 364.9563 (A') 765.6786 (A') 1124.5327 (A') 1122.0631 (A") 1329.6117 (A') 1429.1669 (A') 1787.3630 (A') 3083.6770 (A") 3193.1579 (A') (Hartree): -381.59741321 Hartree): -381.53562656	123.3877 (Å') 288.1418 (Å') 524.9464 (Å') 858.0770 (Å") 1029.4277 (Å') 1266.3103 (Å') 1366.7021 (Å') 1365.7021 (Å') 3054.9617 (Å') 3137.9846 (Å")
H 1.278914 H 1.717525 H -0.627193 H -0.627193 H -0.627193 H -2.079119 Rotational constants Vibrational harmonic 78.1147 (A") 141.6512 (A") 304.9511 (A") 646.4276 (A') 304.9511 (A"') 1306.9655 (A") 1306.9655 (A'') 3080.6423 (A') 3181.5268 (A') 2ero-point correction HOCHCHCH2CH20D.Egppc E(CCSD/Aug-CC-PVTZ) (T1 diagnostic:	0.073764 0.873326 0.073764 -0.873326 0.934602 0.830543 -3.183081 0.00000 (GHz): 9.045130 0.9756500 frequencies (cm-1): 105.6336 (A") 214.4010 (A") 364.9563 (A') 765.6786 (A"') 971.9698 (A') 1124.5327 (A') 1228.0631 (A"') 1329.6117 (A') 1429.1669 (A') 1787.3630 (A') 3083.6770 (A"') 3193.1579 (A') (Hartree): -381.59741321 Hartree): -381.59741321 Hartree): -381.53562656 0.021635	123.3877 (Å') 288.1418 (Å') 524.9464 (Å') 858.0770 (Å") 1029.4277 (Å') 1266.3103 (Å') 1366.7021 (Å') 1365.7021 (Å') 3054.9617 (Å') 3137.9846 (Å")
H 1.278914 H 1.717525 H -0.627193 H -0.627193 H -0.627193 H -2.079119 Rotational constants Vibrational harmonic 78.1147 (A") 141.6512 (A") 304.9511 (A") 646.4276 (A') 1082.5480 (A") 1082.5480 (A") 1224.9998 (A') 1384.6632 (A') 1384.6632 (A') 1384.6632 (A') 3080.6423 (A') 3181.5268 (A') Zero-point correction HOCHCHCH2CH200.Egppc 	0.073764 0.873326 0.073764 -0.873326 0.934602 0.890543 0.934602 0.890543 -3.183081 0.000000 (GH2): 9.0451300 0.9756500 frequencies (cm-1): 105.6336 (A") 214.4010 (A") 364.9563 (A') 765.6786 (A") 971.9698 (A') 1124.5327 (A') 1228.0631 (A") 1329.6117 (A') 1429.1669 (A') 1787.3630 (A') 3083.6770 (A") 3193.1579 (A') (Hartree): -381.59741321 Hartree): -381.59741321 Hartree): -381.59741321	123.3877 (Å') 288.1418 (Å') 524.9464 (Å') 858.0770 (Å") 1029.4277 (Å') 1266.3103 (Å') 1366.7021 (Å') 1365.7021 (Å') 3054.9617 (Å') 3137.9846 (Å")
H 1.278914 H 1.717525 H -0.627193 H -0.627193 H -0.627193 H -2.079119 Rotational constants Vibrational harmonic 78.1147 (A") 141.6512 (A") 304.9511 (A") 646.4276 (A') 1082.5480 (A") 1082.5480 (A") 1224.9998 (A') 1384.6632 (A') 1384.6632 (A') 1384.6632 (A') 3080.6423 (A') 3181.5268 (A') Zero-point correction HOCHCHCH2CH200.Egppc 	0.073764 0.873326 0.073764 -0.873326 0.934602 0.890543 0.934602 0.890543 -3.183081 0.000000 (GH2): 9.0451300 0.9756500 frequencies (cm-1): 105.6336 (A") 214.4010 (A") 364.9563 (A') 765.6786 (A") 971.9698 (A') 1124.5327 (A') 1228.0631 (A") 1329.6117 (A') 1429.1669 (A') 1787.3630 (A') 3083.6770 (A") 3193.1579 (A') (Hartree): -381.59741321 Hartree): -381.59741321 Hartree): -381.59741321	123.3877 (Å') 288.1418 (Å') 524.9464 (Å') 858.0770 (Å") 1029.4277 (Å') 1266.3103 (Å') 1366.7021 (Å') 1365.7021 (Å') 3054.9617 (Å') 3137.9846 (Å")
H 1.278914 H 1.717525 H -0.627193 H -0.627193 H -0.627193 H -0.627193 H -2.079119 Rotational constants Vibrational harmonic 78.1147 (A") 141.6512 (A") 304.9511 (A") 969.0092 (A") 1082.5480 (A") 1224.9998 (A') 1384.6632 (A') 1384.6632 (A') 3080.6423 (A') 3080.6423 (A') 3181.5268 (A') 2ero-point correction HOCHCHCH2CH200.Egppc CCCSD/Aug-CC-pVT2) (H E(MP2/Aug-CC-pVT2) (H E(MP2/Aug-CC-pVT2) (H E(MP2/Aug-CC-pVT2) (H	0.073764 0.873326 0.073764 -0.873326 0.934602 -0.890543 0.934602 0.890543 -3.183081 0.00000 (GHz): 9.0451300 0.9756500 frequencies (cm-1): 105.6336 (A") 214.4010 (A") 364.9563 (A') 765.6786 (A") 971.9698 (A') 1124.5327 (A') 1228.0631 (A") 1329.6117 (A') 1429.1669 (A') 1787.3630 (A') 3083.6770 (A") 3193.1579 (A') (Hartree): -381.59741321 Hartree): -381.49135115 artree): -381.49450832 Hartree): -381.52284012 Hartree): -381.522470252	123.3877 (Å') 288.1418 (Å') 524.9464 (Å') 858.0770 (Å") 1029.4277 (Å') 1266.3103 (Å') 1366.7021 (Å') 1365.7021 (Å') 3054.9617 (Å') 3137.9846 (Å")
H 1.278914 H 1.717525 H -0.627193 H -0.627193 H -0.627193 H -0.627193 H -2.079119 Rotational constants Vibrational harmonic 78.1147 (A") 646.4276 (A') 141.6512 (A") 646.4276 (A') 1082.5480 (A") 1082.5480 (A") 1082.5480 (A") 1306.9655 (A") 1384.6632 (A') 1384.6632 (A') 3181.5268 (A') Zero-point correction HOCHCHCH2CH200.Egppc 	0.073764 0.873326 0.073764 -0.873326 0.934602 0.890543 0.934602 0.890543 -3.183081 0.00000 (frequencies (cm-1): 105.6336 (A") 214.4010 (A") 364.9563 (A') 765.6786 (A') 971.9698 (A') 1124.5327 (A') 1228.0631 (A") 1329.6117 (A') 1429.1669 (A') 1787.3630 (A') 3083.6770 (A") 3193.1579 (A') (Hartree): -381.59741321 Hartree): -381.52741321 Hartree): -381.52284012 Hartree): -381.52284012 Hartree): -381.545082 Hartree): -381.527052 Hartree): -380.13366994	123.3877 (Å') 288.1418 (Å') 524.9464 (Å') 858.0770 (Å") 1029.4277 (Å') 1266.3103 (Å') 1366.7021 (Å') 1365.7021 (Å') 3054.9617 (Å') 3137.9846 (Å")
H 1.278914 H 1.717525 H -0.627193 H -0.627193 H -0.627193 H -0.627193 H -2.079119 Rotational constants Vibrational harmonic 78.1147 (A") 141.6512 (A") 646.4276 (A') 1082.5480 (A") 1224.9998 (A') 1384.6632 (A') 1384.6632 (A') 1384.6632 (A') 1384.6632 (A') 3381.5268 (A') 2ero-point correction HOCHCHCH2CH20D.Egppc 	0.073764 0.873326 0.073764 -0.873326 0.934602 0.830543 -3.183081 0.00000 (ftz): 9.045130 0.9756500 frequencies (cm-1): 105.6336 (A") 214.4010 (A") 364.9563 (A') 765.6786 (A") 971.9698 (A') 1124.5327 (A') 1228.0631 (A") 1329.6117 (A') 1429.1669 (A') 1787.3630 (A') 3083.6770 (A") 3193.1579 (A') (Hartree): -381.59741321 Hartree): -381.5562656 0.021635 artree): -381.49135115 artree): -381.52470252 Hartree): -380.1386994 artree): -380.12852112	123.3877 (Å') 288.1418 (Å') 524.9464 (Å') 858.0770 (Å") 1029.4277 (Å') 1266.3103 (Å') 1366.7021 (Å') 1365.7021 (Å') 3054.9617 (Å') 3137.9846 (Å")
H 1.278914 H 1.717525 H -0.627193 H -0.627193 H -0.627193 H -0.627193 H -2.079119 Rotational constants Vibrational harmonic 78.1147 (A") 141.6512 (A") 304.9511 (A"') 969.0092 (A") 1082.5480 (A") 1224.9998 (A') 1306.9655 (A") 1384.6632 (A') 3080.6423 (A') 3080.6423 (A') 3080.6423 (A') 3181.5268 (A') 2ero-point correction HOCHCHCH2CH2OD.Egppc CCSD(T)/Aug-CC-pVT2) (H E(MP2/Aug-CC-pVT2) (H E(MP2/Aug-CC-pVT2) (E E(MP2/Aug-CC-pVT2) (E E(MP2/Aug-CC-pVT2) (E E(MP2/Aug-CC-pVT2) (C E(UMF/Aug-CC-pVT2) (C E(UMF/Aug-	0.073764 0.873326 0.073764 -0.873326 0.934602 0.890543 -3.183081 0.00000 (GHz): 9.0451300 0.9756500 frequencies (cm-1): 105.6336 (A") 214.4010 (A") 364.9563 (A') 765.6786 (A") 971.9698 (A') 1124.5327 (A') 1228.0631 (A") 1329.6117 (A') 1429.1669 (A') 1787.3630 (A') 3083.6770 (A') 3193.1579 (A') (Hartree): -381.59741321 Hartree): -381.59741321 Hartree): -381.52284012 Hartree): -381.49450832 Hartree): -381.326694 artree): -380.13366994 artree): -380.12852112 (Hartree): -382.14077322	123.3877 (Å') 288.1418 (Å') 524.9464 (Å') 858.0770 (Å") 1029.4277 (Å') 1266.3103 (Å') 1366.7021 (Å') 1365.7021 (Å') 3054.9617 (Å') 3137.9846 (Å")
H 1.278914 H 1.717525 H -0.627193 H -0.627193 H -0.627193 H -0.627193 H -2.079119 Rotational constants Vibrational harmonic 78.1147 (A") 141.6512 (A") 646.4276 (A') 1082.5480 (A") 1224.9998 (A') 1384.6632 (A') 1384.6632 (A') 1384.6632 (A') 1384.6632 (A') 3381.5268 (A') 2ero-point correction HOCHCHCH2CH20D.Egppc 	0.073764 0.873326 0.073764 -0.873326 0.934602 0.890543 -3.183081 0.000000 (fHz): 9.0451300 0.9756500 frequencies (cm-1): 105.6336 (A") 214.4010 (A") 364.9563 (A') 765.6786 (A') 1124.5327 (A') 1228.0631 (A") 1329.6117 (A') 1429.1669 (A') 1787.3630 (A') 3083.6770 (A") 3193.1579 (A') (Hartree): -381.59741321 Hartree): -381.5224012 Hartree): -381.5224012 Hartree): -381.5224012 Hartree): -381.5224012 Hartree): -381.5224012 Hartree): -381.5224012 Hartree): -381.5224012 Hartree): -381.5227 Hartree): -381.5224012 Hartree): -381.522112 (Hartree): -380.12852112 (Hartree): -382.14077322 A	123.3877 (Å') 288.1418 (Å') 524.9464 (Å') 858.0770 (Å") 1029.4277 (Å') 1266.3103 (Å') 1366.7021 (Å') 1365.7021 (Å') 3054.9617 (Å') 3137.9846 (Å")
H 1.278914 H 1.717525 H -0.627193 H -0.627193 H -0.627193 H -0.627193 H -2.079119 Rotational constants Vibrational harmonic 78.1147 (A") 141.6512 (A") 304.9511 (A") 304.9511 (A") 141.6512 (A") 141.6512 (A") 141.6512 (A") 141.6512 (A") 141.6512 (A") 141.6512 (A") 164.4276 (A') 969.0092 (A") 1082.5480 (A") 1384.6632 (A') 1384.6632 (A') 3080.6423 (A') 3080.6423 (A') 3080.6423 (A') 3080.6423 (A') 3181.5268 (A') 3080.6423 (A') 3181.5268 (A') 2ero-point correction HOCHCHCH2CH200.Egppc CCSD(T)/Aug-CC-pVT2) (E(CMP2/Aug-CC-pVT2) (0.073764 0.873326 0.073764 -0.873326 0.934602 0.890543 -3.183081 0.00000 (GH2): 9.045130 0.9756500 frequencies (cm-1): 105.6336 (A") 214.4010 (A") 364.9563 (A') 765.6786 (A") 971.9698 (A') 1124.5327 (A') 1228.0631 (A") 1329.6117 (A') 1429.1669 (A') 1787.3630 (A') 3083.6770 (A") 3193.1579 (A') 3083.6770 (A") 3193.1579 (A') (Hartree): -381.5562656 0.021635 artree): -381.52470252 Hartree): -381.52470252 Hartree): -380.12852112 (Hartree): -380.12852112 (Hartree): -382.14077322 A (Angs):	123.3877 (Å') 288.1418 (Å') 524.9464 (Å') 858.0770 (Å") 1029.4277 (Å') 1266.3103 (Å') 1366.7021 (Å') 1365.7021 (Å') 3054.9617 (Å') 3137.9846 (Å")
H 1.278914 H 1.717525 H -0.627193 H -0.627193 H -0.627193 H -0.627193 H -2.079119 Rotational constants Vibrational harmonic 7.8.1147 (A") 141.6512 (A") 304.9511 (A") 646.4276 (A') 1682.5480 (A") 1224.9998 (A') 1306.9655 (A") 1306.9655 (A") 1308.6423 (A') 3181.5268 (A') 2ero-point correction HOCHCHCH2CH200.Egpc 	0.073764 0.873326 0.073764 -0.873326 0.934602 0.890543 -3.183081 0.000000 (fHz): 9.0451300 0.9756500 frequencies (cm-1): 105.6336 (A") 214.4010 (A") 364.9563 (A') 765.6786 (A") 971.9698 (A') 1124.5327 (A') 1228.0631 (A") 1329.6117 (A') 1429.1669 (A') 1787.3630 (A') 3083.6770 (A") 3193.1579 (A') (Hartree): -381.59741321 Hartree): -381.5526405 0.021635 artree): -381.52284012 Hartree): -381.52284012 Hartree): -381.52284012 Hartree): -381.5224012 Hartree): -381.2284012 Hartree): -381.49450832 Hartree): -381.2284012 Hartree): -381.2282112 (Hartree): -380.12852112 (Hartree): -380.12852112 (Hartree): -382.14077322 A (Angs): -0.236631 0.326987 0.767676 -0.075868	123.3877 (Å') 288.1418 (Å') 524.9464 (Å') 858.0770 (Å") 1029.4277 (Å') 1266.3103 (Å') 1366.7021 (Å') 1365.7021 (Å') 3054.9617 (Å') 3137.9846 (Å")
H 1.278914 H 1.717525 H -0.627193 H -0.627193 H -0.627193 H -0.627193 H -2.079119 Rotational constants Vibrational harmonic 78.1147 (A") 646.4276 (A') 1646.4276 (A') 1082.5480 (A") 1082.5480 (A") 1082.5480 (A") 1384.6632 (A') 1384.6632 (A') 1384.6632 (A') 3181.5268 (A') 2ero-point correction HOCHCHCH2CH200.Egppc 	0.073764 0.873326 0.073764 -0.873326 0.934602 0.890543 -3.183081 0.000000 (GH2): 9.0451300 0.9756500 frequencies (cm-1): 105.6336 (A") 214.4010 (A") 364.9563 (A') 765.6786 (A") 971.9698 (A') 1124.5327 (A') 1228.0631 (A") 1329.6117 (A') 1429.1669 (A') 1787.3630 (A') 3083.6770 (A") 3193.1579 (A') (Hartree): -381.59741321 Hartree): -381.55562656 0.021635 artree): -381.5284012 Hartree): -380.12852112 (Hartree): -380.128586 (Hartree): -380.128586 (Hartree): -380.128586 (Hartree): -380.128586 (Hartree): -380.128586 (Hartree): -380.128586 (Hartree): -380.12858 (Hartree): -380.128586 (Hartree): -380.12858 (123.3877 (Å') 288.1418 (Å') 524.9464 (Å') 858.0770 (Å") 1029.4277 (Å') 1266.3103 (Å') 1366.7021 (Å') 1365.7021 (Å') 3054.9617 (Å') 3137.9846 (Å")
H 1.278914 H 1.717525 H -0.627193 H -0.627193 H -0.627193 H -0.627193 H -2.079119 Rotational constants Vibrational harmonic 78.1147 (A") 141.6512 (A") 304.9511 (A") 969.0092 (A") 1082.5480 (A") 1224.9998 (A') 1306.9655 (A") 1384.6632 (A') 3080.6423 (A') 3080.6423 (A') 3080.6423 (A') 3080.6423 (A') 3080.6423 (A') 3181.5268 (A') 2ero-point correction HOCHCHCH2CH200.Egppc 	0.073764 0.873326 0.073764 -0.873326 0.934602 0.890543 -3.183081 0.00000 (GHz): 9.0451300 0.9756500 frequencies (cm-1): 105.6336 (A") 214.4010 (A") 364.9563 (A') 765.6786 (A") 971.9698 (A') 1124.5327 (A') 1228.0631 (A") 1329.6117 (A') 1429.1669 (A') 1787.3630 (A') 3083.6770 (A") 3083.6770 (A") 3193.1579 (A') (Hartree): -381.59741321 Hartree): -381.59741321 Hartree): -381.52284012 Hartree): -381.52284012 Hartree): -381.52284012 Hartree): -381.5224012 Hartree): -381.5224022 Hartree): -380.12852112 (Hartree): -380.12852112 (Hartree): -380.12852112 (Hartree): -380.2852112 (Hartree): -380.1285212 (Hartree): -380.1285212 (Hartree): -380.1285212 (Hartree): -380.285212 (Hartree): -380.285212 (Hartree): -380.1285212 (Hartree): -380.2407732 A (Angs):	123.3877 (Å') 288.1418 (Å') 524.9464 (Å') 858.0770 (Å") 1029.4277 (Å') 1266.3103 (Å') 1366.7021 (Å') 1365.7021 (Å') 3054.9617 (Å') 3137.9846 (Å")
H 1.278914 H 1.717525 H -0.627193 H -0.627193 H -0.627193 H -0.627193 H -2.079119 Rotational constants Vibrational harmonic 7.8.1147 (A") 646.4276 (A') 141.6512 (A") 646.4276 (A') 1682.5480 (A") 1082.5480 (A") 1306.9655 (A") 1306.9655 (A") 1308.6423 (A') 131.9850 (A') 131.9850 (A') 131.9850 (A') 3080.6423 (A') 3181.5268 (A') Zero-point correction HOCHCHCH2CH200.Egpc 	0.073764 0.873326 0.073764 -0.873326 0.934602 0.890543 -3.183081 0.000000 (fHz): 9.0451300 0.9756500 frequencies (cm-1): 105.6336 (A") 214.4010 (A") 364.9563 (A') 765.6786 (A') 1124.5327 (A') 1228.0631 (A") 1329.6117 (A') 1429.1669 (A') 1429.1669 (A') 1787.3630 (A') 3083.6770 (A") 3193.1579 (A') (Hartree): -381.59741321 Hartree): -381.52562656 0.021635 artree): -381.52284012 Hartree): -381.52284012 Hartree): -381.52284012 Hartree): -381.5224012 Hartree): -381.5224012 Hartree): -381.2224012 Hartree): -381.2224012 Hartree): -381.49450832 Hartree): -381.2224012 Hartree): -381.2224012 Hartree): -381.22470252 Hartree): -381.22470252 Hartree): -380.12852112 (Hartree): -382.14077322 A (Angs): -0.236631 0.326987 0.76767 -0.075868 1.093381 0.572448 0.810304 -0.322689 -0.595790 -0.641420	123.3877 (Å') 288.1418 (Å') 524.9464 (Å') 858.0770 (Å") 1029.4277 (Å') 1266.3103 (Å') 1366.7021 (Å') 1365.7021 (Å') 3054.9617 (Å') 3137.9846 (Å")
H 1.278914 H 1.717525 H -0.627193 H -0.627193 H -0.627193 H -0.627193 H -2.079119 Rotational constants Vibrational harmonic 7.8.1147 (A") 646.4276 (A') 646.4276 (A') 969.0092 (A") 1082.5480 (A") 1082.5480 (A") 1306.9655 (A") 1306.9655 (A") 1308.6632 (A') 1311.9850 (A') 1511.9850 (A') 3080.6423 (A') 3181.5268 (A') 2ero-point correction HOCHCHCH2CH20D.Egppc E(CCSD/7)/Aug-CC-PVT2) (E(CCSD/7)/Aug-CC-PVT2) (E(CCSD/7)/Aug-CC-PVT2) (E(MP2/Aug-CC-PVT2) (E(MP2/Aug-CC-PVT2) (E(MP2/Aug-CC-PVT2) (E(MP3/Aug-CC-PVT2) (E(MP3/Aug-C	0.073764 0.873326 0.073764 -0.873326 0.934602 0.890543 -3.183081 0.000000 (GH2): 9.0451300 0.9756500 frequencies (cm-1): 105.6336 (A") 214.4010 (A") 364.9563 (A') 7755.6786 (A") 971.9698 (A') 1124.5327 (A') 1228.0631 (A") 1329.6117 (A') 1429.1669 (A') 1787.3630 (A') 3083.6770 (A") 3193.1579 (A') (Hartree): -381.59741321 Hartree): -381.52562656 0.021635 artree): -381.52470252 Hartree): -381.52470252 Hartree): -381.52470252 Hartree): -381.52470252 Hartree): -381.52470252 Hartree): -381.52470252 Hartree): -381.52470252 Hartree): -380.12852112 (Hartree): -380.12852112 (Hartree): -380.12852112 (Hartree): -380.12852112 (Hartree): -380.12852112 (Hartree): -380.12852112 (Hartree): -380.12852112 (Hartree): -380.12852112 (Hartree): -380.1326894 artree): -380.1326894 artree): -380.1326897 0.76767 -0.075868 1.093381 0.572448 0.810304 -0.322689 -0.595790 -0.641420 -1.302412 0.413399	123.3877 (Å') 288.1418 (Å') 524.9464 (Å') 858.0770 (Å") 1029.4277 (Å') 1266.3103 (Å') 1366.7021 (Å') 1365.7021 (Å') 3054.9617 (Å') 3137.9846 (Å")
H 1.278914 H 1.717525 H -0.627193 H -0.627193 H -0.627193 H -0.627193 H -2.079119 Rotational constants Vibrational harmonic 7.8.1147 (A") 646.4276 (A') 141.6512 (A") 646.4276 (A') 1082.5480 (A") 1306.9655 (A") 1308.6623 (A') 131.9850 (A') 131.9850 (A') 131.5268 (A') 2ero-point correction HOCHCHCH2CH200.Egpc 	0.073764 0.873326 0.073764 -0.873326 0.934602 0.890543 -3.183081 0.000000 (fHz): 9.0451300 0.9756500 frequencies (cm-1): 105.6336 (A") 214.4010 (A") 364.9563 (A') 765.6786 (A') 1124.5327 (A') 1228.0631 (A") 1329.6117 (A') 1429.1669 (A') 1787.3630 (A') 3083.6770 (A") 3193.1579 (A') (Hartree): -381.59741321 Hartree): -381.55741321 Hartree): -381.52284012 Hartree): -381.52284012 Hartree): -381.52284012 Hartree): -381.52284012 Hartree): -381.52284012 Hartree): -381.52284012 Hartree): -381.49450832 Hartree): -381.2284012 Hartree): -381.2284012 Hartree): -381.49450832 Hartree): -381.49450832 Hartree): -381.49450832 Hartree): -381.7222 (Hartree): -382.14077322 A (Angs): -0.236631 0.326987 0.767676 -0.075868 1.093381 0.572448 0.810304 -0.322689 -0.595790 -0.641420 -1.302412 0.413399 -0.615656 -0.206873 -0.870144 1.161279	123.3877 (Å') 288.1418 (Å') 524.9464 (Å') 858.0770 (Å") 1029.4277 (Å') 1266.3103 (Å') 1366.7021 (Å') 1365.7021 (Å') 3054.9617 (Å') 3137.9846 (Å")
H 1.278914 H 1.717525 H -0.627193 H -0.627193 H -0.627193 H -0.627193 H -2.079119 Rotational constants Vibrational harmonic 78.1147 (A") 646.4276 (A') 1082.5480 (A") 1082.5480 (A") 1082.5480 (A") 1082.5480 (A") 1384.6632 (A') 1384.6632 (A') 1384.6632 (A') 3181.5268 (A') Zero-point correction HOCHCHCH2CH200.Egppc 	0.073764 0.873326 0.073764 -0.873326 0.934602 0.890543 -3.183081 0.00000 (frequencies (cm-1): 105.6336 (A") 214.4010 (A") 364.9563 (A') 765.6786 (A") 1124.5327 (A') 1228.0631 (A") 1228.0631 (A") 1329.6117 (A') 1429.1669 (A') 1429.1669 (A') 1429.1669 (A') 1308.6770 (A") 3083.6770 (A") 3083.6770 (A") 3193.1579 (A') (Hartree): -381.53562656 0.021635 artree): -381.52284012 Hartree): -381.5284012 Hartree): -380.12852112 (Hartree): -380.128528 (Hartree): -380.128588 (Hartree): -380.12858 (Hartree):	123.3877 (Å') 288.1418 (Å') 524.9464 (Å') 858.0770 (Å") 1029.4277 (Å') 1266.3103 (Å') 1366.7021 (Å') 1365.7021 (Å') 3054.9617 (Å') 3137.9846 (Å")
H 1.278914 H 1.717525 H -0.627193 H -0.627193 H -0.627193 H -2.079119 Rotational constants Vibrational harmonic 78.1147 (A") 141.6512 (A") 304.9511 (A") 969.0092 (A") 1082.5480 (A") 1224.9998 (A') 1306.9655 (A") 1384.6632 (A') 3080.6423 (A') 2ero-point correction HOCHCHCH2CH200.Egppc 	0.073764 0.873326 0.073764 -0.873326 0.934602 0.890543 -3.183081 0.00000 (frequencies (cm-1): 105.6336 (A") 214.4010 (A") 364.5563 (A') 765.6786 (A") 971.9698 (A') 1124.5327 (A') 1228.0631 (A") 1329.6117 (A') 1429.1669 (A') 1787.3630 (A') 3083.6770 (A") 3193.1579 (A') 3083.6770 (A") 3193.1579 (A') (Hartree): -381.59741321 Hartree): -381.53562656 0.021635 artree): -381.53562656 0.021635 artree): -381.52470252 Hartree): -381.52470252 Hartree): -381.52470252 Hartree): -380.12852112 ((Hartree): -382.14077322 A (Angs): -0.236631 0.326987 0.767676 -0.075868 1.093381 0.572448 0.810304 -0.322689 -0.595790 -0.641420 -1.302412 0.413399 -0.615656 -0.206873 -0.870144 1.161279 1.369726 -0.925861 0.518270 1.490682	123.3877 (Å') 288.1418 (Å') 524.9464 (Å') 858.0770 (Å") 1029.4277 (Å') 1266.3103 (Å') 1366.7021 (Å') 1365.7021 (Å') 3054.9617 (Å') 3137.9846 (Å")
H 1.278914 H 1.717525 H -0.627193 H -0.627193 H -0.627193 H -0.627193 H -2.079119 Rotational constants Vibrational harmonic 78.1147 (A") 646.4276 (A') 1082.5480 (A") 1082.5480 (A") 1082.5480 (A") 1082.5480 (A") 1384.6632 (A') 1384.6632 (A') 1384.6632 (A') 3181.5268 (A') Zero-point correction HOCHCHCH2CH200.Egppc 	0.073764 0.873326 0.073764 -0.873326 0.934602 0.890543 -3.183081 0.00000 (GHz): 9.0451300 0.9756500 frequencies (cm-1): 105.6336 (A") 214.4010 (A") 364.9563 (A') 7755.6786 (A') 971.9698 (A') 1124.5327 (A') 1228.0631 (A") 1329.6117 (A') 1429.1669 (A') 1787.3630 (A') 3033.6770 (A") 3193.1579 (A') (Hartree): -381.59741321 Hartree): -381.55562656 0.021635 artree): -381.52284012 Hartree): -381.62284012 Hartree): -381.52284012 Hartree): -381.52284012 Hartree): -381.52284012 Hartree): -381.62284012 Hartree): -381.62284012 Hartree): -381.62284012 Hartree): -381.62284012 Hartree): -381.62284012 Hartree): -381.62284012 Hartree): -381.62284012 Hartree): -380.12852112 (Hartree): -380.1285212 (Hartree): -380.1285212 (Hartree): -380.1285212 (Hartree): -380.1285212 (Hartree): -380.1285212 (Hartree): -380.12852 (Hartree): -380.12852 (Hartree): -380.1285 (Hartree): -380.1285 (Hartree): -380.1285 (Hartre	123.3877 (Å') 288.1418 (Å') 524.9464 (Å') 858.0770 (Å") 1029.4277 (Å') 1266.3103 (Å') 1366.7021 (Å') 1365.7021 (Å') 3054.9617 (Å') 3137.9846 (Å")

Н	3.111038	1.294969	-1.293789 -0.958204	
Rotational	. constants (0	GHz): 4.894200	0 1.4051200	1.2198500
		requencies (cm-1)		
	4327	73.946		138.6868
	0000	282.069		338.0806
	5349	464.740		534.2373
	6960 7207	817.768 978.576		871.9379 989.2948
1056.		1130.600		1160.8082
1215.		1261.816		1278.7131
1308.		1341.098		1362.0063
1399.	2443	1409.421	2	1476.6644
1490.	7193	1764.678		3063.6467
3091.		3117.673		3151.0787
3153.		3205.863		3858.7646
Zero-point	correction	(Hartree): 0.1115	51	
носисисизо	H200.Egppt			
		(Hartree): -382.1	3943708	
	state : 2-A			
Cartesian	coordinates			
С	1.687236	-0.201097	0.290896	
C	0.928303		-0.079823	
C	-0.388725 -1.573046	1.111221	0.566132	
С			-0.329917	
0	-1.625150		-0.632210	
0	-1.858347	-1.327385	0.431741	
U H	2.875457 1.391623	-0.478173 -0.864289	-0.312634 1.097960	
Н	1.258737		-0.902645	
Н	-0.499833		1.488258	
Н	-0.463606		0.832364	
Н	-2.520100		0.139199	
Н	-1.491630			
Н	3.266520	1.262981 -1.263601	0.072556	
Rotational	. constants ((GHz): 4.840090	0 1.4303100	1.2324500
		requencies (cm-1)		
	9251	75.156		145.3360
	4227	255.214		299.2435
	1138	454.666		532.7269
	7199	824.738		880.4943
	9683	965.111		979.4742
1051.		1134.638		1179.6874
1207.		1246.913		1270.9962
1304. 1395.		1339.527 1399.399		1365.6406 1477.7779
1395.		1787.222		3065.8359
3092.		3116.929		3153.6702
3169.		3183.690		3915.4862
		(Hartree): 0.1112		
-				
	H200.Egptt			
		·		
		(Hartree): -382.1	3810416	
	: state : 2-A			
	coordinates		0 200000	
С	1.871289	-0.153176	0.329989	
C C	1.871289	-0.153176	-0.348775	
C C C	1.871289 1.054218 -0.127526 -1.450685	-0.153176 0.635267 1.310639 0.761239	-0.348775 0.274269	
с с с	1.871289 1.054218 -0.127526 -1.450685	-0.153176 0.635267 1.310639 0.761239	-0.348775 0.274269 -0.222213	
C C C	1.871289 1.054218 -0.127526 -1.450685	-0.153176 0.635267 1.310639 0.761239	-0.348775 0.274269 -0.222213 0.295585	
С С С О	1.871289 1.054218 -0.127526 -1.450685	-0.153176 0.635267 1.310639 0.761239 -0.580829 -1.158544	-0.348775 0.274269 -0.222213	
с с с о о	1.871289 1.054218 -0.127526 -1.450685 -1.582532 -2.656826 2.936654	-0.153176 0.635267 1.310639 0.761239 -0.580829 -1.158544 -0.767166	-0.348775 0.274269 -0.222213 0.295585 -0.143306 -0.254017	
С С С О О	1.871289 1.054218 -0.127526 -1.450685 -1.582532 -2.656826	-0.153176 0.635267 1.310639 0.761239 -0.580829 -1.158544 -0.767166 -0.344927	-0.348775 0.274269 -0.222213 0.295585 -0.143306 -0.254017 1.388712	
С С С О О Н	1.871289 1.054218 -0.127526 -1.450685 -1.582532 -2.656826 2.936654 1.728227	-0.153176 0.635267 1.310639 0.761239 -0.580829 -1.158544 -0.767166 -0.344927 0.780890	-0.348775 0.274269 -0.222213 0.295585 -0.143306 -0.254017	
С С С О И Н Н	$\begin{array}{c} 1.871289\\ 1.054218\\ -0.127526\\ -1.450685\\ -1.582532\\ -2.656826\\ 2.936654\\ 1.728227\\ 1.232642 \end{array}$	-0.153176 0.635267 1.310639 0.761239 -0.580829 -1.158544 -0.767166 -0.344927 0.780890 1.210822	-0.348775 0.274269 -0.222213 0.295585 -0.143306 -0.254017 1.388712 -1.408353	
С С С О О Н Н Н	$\begin{array}{c} 1.871289\\ 1.054218\\ -0.127526\\ -1.450685\\ -1.582532\\ -2.656826\\ 2.936654\\ 1.728227\\ 1.232642\\ -0.094393 \end{array}$	-0.153176 0.635267 1.310639 0.761239 -0.580829 -1.158544 -0.767166 -0.344927 0.780890 1.210822	-0.348775 0.274269 -0.222213 0.295585 -0.143306 -0.254017 1.388712 -1.408353 1.360925	
С С С О И Н Н Н Н	1.871289 1.054218 -0.127526 -1.450685 -1.582532 -2.656826 2.936654 1.728227 1.232642 -0.094393 -0.117389	-0.153176 0.635267 1.310639 0.761239 -0.580829 -1.158544 -0.767166 -0.344927 0.780890 1.210822 2.380612 1.331426	-0.348775 0.274269 -0.222213 0.295585 -0.143306 -0.254017 1.388712 -1.408353 1.360925 0.054960	
С С С С С С С С О О И Н Н Н Н Н Н Н Н Н Н Н Н	1.871289 1.054218 -0.127526 -1.450685 -1.582532 -2.656826 2.93664 1.728227 1.232642 -0.094393 -0.117389 -2.303019 -1.494215 3.386003	-0.153176 0.635267 1.310639 0.761239 -0.580829 -1.158544 -0.767166 -0.344927 0.780890 1.210822 2.380612 1.331426 0.695959 -1.326284	-0.348775 0.274269 -0.222213 0.295585 -0.143306 -0.254017 1.388712 -1.408353 1.360925 0.054960 0.145625 -1.308917 0.381331	
C C C C O U H H H H H H H H H H Rotational	1.871289 1.054218 -0.127526 -1.450685 -1.582532 -2.656826 2.936654 1.728227 1.232642 -0.094393 -0.117389 -2.303019 -1.494215 3.386003 constants ((-0.153176 0.635267 1.310639 0.761239 -0.580829 -1.158544 -0.767166 -0.344927 0.780890 1.210822 2.380612 1.331426 0.695959 -1.326284 GHz): 5.308880	-0.348775 0.274269 -0.22213 0.295585 -0.143306 -0.254017 1.388712 -1.408353 1.360925 0.054960 0.145625 -1.308917 0.381331 0 1.2317300	1.0613900
C C C C O O H H H H H H H H H H H Sotational Vibrationa	1.871289 1.054218 -0.127526 -1.450685 -1.582532 -2.656826 2.936654 1.728227 1.232642 -0.094393 -0.117389 -2.303019 -1.494215 3.386003 .constants ((l harmonic fi	-0.153176 0.635267 1.310639 0.761239 -0.580829 -1.158544 -0.767166 -0.344927 0.780890 1.210822 2.380612 1.331426 0.695959 -1.326284 SHz): 5.308880 requencies (cm-1)	-0.348775 0.274269 -0.22213 0.295585 -0.143306 -0.254017 1.388712 -1.408353 1.360925 0.054960 0.145625 -1.308917 0.381331 0 1.2317300 :	
C C C C O O H H H H H H H H H H H 44.	1.871289 1.054218 -0.127526 -1.450685 -1.582532 -2.656826 2.93654 1.728227 1.232642 -0.094393 -0.117389 -2.303019 -1.494215 3.386003 . constants (full harmonic full 585	-0.153176 0.635267 1.310639 0.761239 -0.580829 -1.158544 -0.767166 -0.344927 0.780890 1.210822 2.380612 1.331426 0.695959 -1.326284 SHz): 5.308880 requencies (cm-1) 72.596	-0.348775 0.274269 -0.22213 0.295585 -0.143306 -0.254017 1.388712 -1.408353 1.360925 0.054960 0.145625 -1.308917 0.381331 0 1.2317300 : 2	110.5274
C C C C C O O H H H H H H H H H Stational Vibrationa 44. 488.	1.871289 1.054218 -0.127526 -1.450685 -1.582532 -2.656826 2.936654 1.728227 1.232642 -0.094393 -0.117389 -2.303019 -1.494215 3.386003 . constants ((1) harmonic fi 1885 9176	-0.153176 0.635267 1.310639 0.761239 -0.580829 -1.158544 -0.767166 -0.344927 0.780890 1.210822 2.380612 1.331426 0.695959 -1.326284 GHz): 5.308880 requencies (cm-1) 72.596 240.828	-0.348775 0.274269 -0.22213 0.295585 -0.143306 -0.254017 1.388712 -1.408353 1.360925 0.054960 0.145625 -1.308917 0.381331 0 1.2317300 : 2	110.5274 278.9011
C C C C C C O O H H H H H H H H H H H H	1.871289 1.054218 -0.127526 -1.450685 -1.582532 -2.656826 2.936654 1.728227 1.232642 -0.094393 -0.117389 -2.30309 -1.494215 3.386003 .constants ((l harmonic f) 1585 9176 8114	-0.153176 0.635267 1.310639 0.761239 -0.580829 -1.158544 -0.767166 -0.344927 0.780890 1.210822 2.380612 1.331426 0.695959 -1.326284 SHz): 5.308880 crequencies (cm-1) 72.596 240.828 396.693	-0.348775 0.274269 -0.22213 0.295585 -0.143306 -0.254017 1.388712 -1.408353 1.360925 0.054960 0.145625 -1.308917 0.381331 0 1.2317300 : 2 3 8	110.5274 278.9011 537.4121
C C C C C O O H H H H H H H H H H H H H	1.871289 1.054218 -0.127526 -1.450685 -1.582532 -2.656826 2.936654 1.728227 1.232642 -0.094393 -0.117389 -2.303019 -1.494215 3.386003 constants (C 1 harmonic fr) 1585 9176 8114 3702	-0.153176 0.635267 1.310639 0.761239 -0.580829 -1.158544 -0.767166 -0.344927 0.780890 1.210822 2.380612 1.331426 0.695959 -1.326284 GHz): 5.308880 requencies (cm-1) 72.596 240.828 396.693 818.653	-0.348775 0.274269 -0.22213 0.295585 -0.143306 -0.254017 1.388712 -1.408353 1.360925 0.054960 0.145625 -1.308917 0.381331 0 1.2317300 : 2 3 8 8	110.5274 278.9011 537.4121 871.5105
C C C C O O H H H H H H H H H H H H Sotational Vibrational 332. 566. 917.	1.871289 1.054218 -0.127526 -1.450685 -1.582532 -2.656826 2.93664 1.728227 1.232642 -0.094393 -0.117389 -2.303019 -1.494215 3.386003 . constants ((1) harmonic fi 1585 9176 8114 3702 0749	-0.153176 0.635267 1.310639 0.761239 -0.580829 -1.158544 -0.767166 -0.344927 0.7807800 1.210822 2.380612 1.331426 0.69559 -1.326284 SHz): 5.308880 requencies (cm-1) 72.596 240.828 336.693 818.653 963.896	-0.348775 0.274269 -0.22213 0.295585 -0.143306 -0.254017 1.388712 -1.408353 1.360925 0.054960 0.145625 -1.308917 0.381331 0 1.2317300 : 2 3 8 8 8	110.5274 278.9011 537.4121 871.5105 1031.6287
C C C C C C C C C C C C C C C C C C C	1.871289 1.054218 -0.127526 -1.450685 -1.582532 -2.656826 2.936654 1.728227 1.232642 -0.094393 -0.117389 -2.30309 -1.494215 3.386003 .constants ((lharmonic fi 1585 9176 8114 3702 0749 3404	-0.153176 0.635267 1.310639 0.761239 -0.580829 -1.158544 -0.767166 -0.344927 0.780890 1.210822 2.380612 1.331426 0.695959 -1.326284 GHz): 5.308880 Crequencies (cm-1) 72.596 240.828 386.693 818.653 963.896 1123.076	-0.348775 0.274269 -0.22213 0.295585 -0.143306 -0.254017 1.388712 -1.408353 1.360925 0.064960 0.145625 -1.308917 0.381331 0 1.2317300 : 2 3 8 1	110.5274 278.9011 537.4121 871.5105 1031.6287 1179.5649
C C C C C C O O H H H H H H H H H H H H	1.871289 1.054218 -0.127526 -1.450685 -1.582532 -2.656826 2.936654 1.728227 1.232642 -0.04333 -0.117389 -2.303019 -1.494215 3.386003 -0.001415 (II harmonic fr) 1585 9176 8114 3702 0749 3404 2590	-0.153176 0.635267 1.310639 0.761239 -0.580829 -1.158544 -0.767166 -0.344927 0.780890 1.210822 2.380612 1.331426 0.695959 -1.326284 GHz): 5.308880 requencies (cm-1) 72.596 240.828 386.693 818.653 963.896 1123.076 1250.264	-0.348775 0.274269 -0.22213 0.295585 -0.143306 -0.254017 1.388712 -1.408353 1.360925 0.054960 0.145625 -1.308917 0.381331 0 1.2317300 :2 3 8 8 3 8 4	110.5274 278.9011 537.4121 871.5105 1031.6287 1179.5649 1276.6812
C C C C C C C C C C C C C C C C C C C	1.871289 1.054218 -0.127526 -1.450685 -1.582532 -2.656826 2.93654 1.728227 1.232642 -0.094393 -0.117389 -2.303019 -1.494215 3.386003 constants ((1) harmonic fri 1585 9176 8114 3702 0749 3404 2550 0977	-0.153176 0.635267 1.510639 0.761239 -0.580829 -1.158544 -0.767166 -0.344927 0.780890 1.210822 2.380612 1.331426 0.695959 -1.326284 SHz): 5.308880 requencies (cm-1) 72.596 240.828 396.693 818.653 963.896 1123.076 1250.264 1337.787	-0.348775 0.274269 -0.222213 0.295585 -0.143306 -0.254017 1.388712 -1.408353 1.360925 0.054960 0.145625 -1.308917 0.381331 0 1.2317300 : 2 3 8 8 1 4	110.5274 278.9011 537.4121 871.5105 1031.6287 1179.5649 1276.6812 1364.5492
C C C C C C C C C C C C C C C C C C C	1.871289 1.054218 -0.127526 -1.450685 -1.582532 -2.656826 2.936654 1.728227 1.232642 -0.094393 -0.117389 -2.30309 -1.494215 3.386003 .constants ((1 harmonic fi 1585 8114 3702 9176 8114 2590 0977 9945	-0.153176 0.635267 1.310639 0.761239 -0.580829 -1.158544 -0.767166 -0.344927 0.780890 1.210822 2.380612 1.331426 0.695959 -1.326284 SH2): 5.308880 requencies (cm-1) 72.596 240.828 396.693 818.653 963.896 1123.076 1250.264 1337.787 1406.046	-0.348775 0.274269 -0.22213 0.295585 -0.143306 -0.254017 1.386712 -1.408353 1.360925 0.054960 0.145625 -1.308917 0.381331 0 1.2317300 : 2 3 8 1 4 4 4 8	$\begin{array}{c} 110.5274\\ 278.9011\\ 537.4121\\ 871.5105\\ 1031.6287\\ 1179.5649\\ 1276.6812\\ 1364.5492\\ 1473.0211 \end{array}$
C C C C C C C C C C C C C C C C C C C	1.871289 1.054218 -0.127526 -1.450685 -1.582532 -2.656826 2.936654 1.7282274 1.232642 -0.094393 -0.117389 -2.303019 -1.494215 3.386003 :constants (C 1 harmonic fr) 1685 9176 8114 3702 0749 3404 2590 0977 3404	-0.153176 0.635267 1.310639 0.761239 -0.580829 -1.158544 -0.767166 -0.344927 0.780890 1.210822 2.380612 1.331426 0.665959 -1.326284 GHz): 5.308880 requencies (cm-1) 72.596 240.828 3818.653 963.896 1123.076 1250.264 1337.787 1406.046 1790.172	-0.348775 0.274269 -0.22213 0.295585 -0.143306 -0.254017 1.388712 -1.408353 1.360925 0.054960 0.145625 -1.308917 0.381331 0 1.2317300 2 3 8 8 3 8 1 4 1 8 0	$\begin{array}{c} 110.5274\\ 278.9011\\ 537.4121\\ 871.5105\\ 1031.6287\\ 1179.5649\\ 1276.6812\\ 1364.5492\\ 1473.0211\\ 3062.0313 \end{array}$
C C C C C C C C C C C C C C C C C C C	1.871289 1.054218 1.054218 -0.127526 -1.450685 -1.582532 -2.656826 2.936654 1.728227 1.232642 -0.094393 -0.117389 -2.303019 -1.494215 3.386003 . constants (f) 1.barmonic f) 1585 9176 8114 3702 0749 3404 2550 0977 9945 3771	-0.153176 0.635267 1.310639 0.761239 -0.580829 -1.158544 -0.767166 -0.344927 0.780890 1.210822 2.380612 1.331426 0.695959 -1.326284 SHz): 5.308880 requencies (cm-1) 72.596 240.828 396.693 818.653 963.896 1123.076 1250.264 1337.787 1406.046 1790.172 3105.370	-0.348775 0.274269 -0.22213 0.295585 -0.143306 -0.254017 1.388712 -1.408353 1.360925 0.054960 0.145625 -1.308917 0.381331 0 1.2317300 : 2 3 8 8 1 4 1 8 0 8	$\begin{array}{c} 110.5274\\ 278.9011\\ 537.4121\\ 871.5105\\ 1031.6287\\ 1179.5649\\ 1276.6812\\ 1364.5492\\ 1473.0211\\ 3062.0313\\ 3142.0309 \end{array}$
C C C C C C C C C C C C C C C C C C C	1.871289 1.054218 -0.127526 -1.450685 -1.582532 -2.656826 2.936654 1.728227 1.232642 -0.094393 -0.117389 -1.494215 3.386003 -0.117389 -1.494215 3.386003 114 3702 9176 8114 3702 9476 9474 9451 3771 9850 7630	-0.153176 0.635267 1.310639 0.761239 -0.580829 -1.158544 -0.767166 -0.344927 0.780890 1.210822 2.380612 1.331426 0.695959 -1.326284 SH2): 5.308800 requencies (cm-1) 72.596 240.828 396.693 818.653 963.896 1123.076 1250.264 1337.787 1406.046 1790.172 3105.370 3183.300	-0.348775 0.274269 -0.22213 0.295585 -0.143306 -0.254017 1.388712 -1.408353 1.360925 0.054960 0.145625 -1.308917 0.381331 0 1.2317300 : 2 3 8 1 4 4 4 5 7	$\begin{array}{c} 110.5274\\ 278.9011\\ 537.4121\\ 871.5105\\ 1031.6287\\ 1179.5649\\ 1276.6812\\ 1364.5492\\ 1473.0211\\ 3062.0313 \end{array}$
C C C C C C C C C C C C C C C C C C C	1.871289 1.054218 -0.127526 -1.450685 -1.582532 -2.656826 2.936654 1.728227 1.232642 -0.094393 -0.117389 -1.494215 3.386003 -0.117389 -1.494215 3.386003 114 3702 9176 8114 3702 9476 9474 9451 3771 9850 7630	-0.153176 0.635267 1.310639 0.761239 -0.580829 -1.158544 -0.767166 -0.344927 0.780890 1.210822 2.380612 1.331426 0.695959 -1.326284 SHz): 5.308880 requencies (cm-1) 72.596 240.828 396.693 818.653 963.896 1123.076 1250.264 1337.787 1406.046 1790.172 3105.370	-0.348775 0.274269 -0.22213 0.295585 -0.143306 -0.254017 1.388712 -1.408353 1.360925 0.054960 0.145625 -1.308917 0.381331 0 1.2317300 : 2 3 8 1 4 4 4 5 7	$\begin{array}{c} 110.5274\\ 278.9011\\ 537.4121\\ 871.5105\\ 1031.6287\\ 1179.5649\\ 1276.6812\\ 1364.5492\\ 1473.0211\\ 3062.0313\\ 3142.0309 \end{array}$
C C C C C C C C C C C C C C C C C C C	1.871289 1.054218 -0.127526 -1.450685 -1.582532 -2.656826 2.936654 1.728227 1.232642 -0.094393 -0.117389 -2.303019 -1.494215 3.386003 .constants (C 11 harmonic fr 1585 9176 8114 3702 0749 3404 2590 0977 9945 3771 9850 7630 .correction fr	-0.153176 0.635267 1.310639 0.761239 -0.580829 -1.158544 -0.767166 -0.344927 0.780890 1.210822 2.380612 1.331426 0.695959 -1.326284 SH2): 5.308800 requencies (cm-1) 72.596 240.828 396.693 818.653 963.896 1123.076 1250.264 1337.787 1406.046 1790.172 3105.370 3183.300	-0.348775 0.274269 -0.22213 0.295585 -0.143306 -0.254017 1.388712 -1.408353 1.360925 0.054960 0.145625 -1.308917 0.381331 0 1.2317300 : 2 3 8 1 4 4 4 5 7	$\begin{array}{c} 110.5274\\ 278.9011\\ 537.4121\\ 871.5105\\ 1031.6287\\ 1179.5649\\ 1276.6812\\ 1364.5492\\ 1473.0211\\ 3062.0313\\ 3142.0309 \end{array}$
C C C C C C C C C C C C C C C C C C C	1.871289 1.054218 -0.127526 -1.450685 -1.582532 -2.656826 2.936654 1.728227 1.232642 -0.094393 -0.117389 -1.494215 3.386003 -0.117389 -1.494215 3.386003 114 3702 9176 8114 3702 9476 9474 9451 3771 9850 7630	-0.153176 0.635267 1.310639 0.761239 -0.580829 -1.158544 -0.767166 -0.344927 0.780890 1.210822 2.380612 1.331426 0.695959 -1.326284 SH2): 5.308800 requencies (cm-1) 72.596 240.828 396.693 818.653 963.896 1123.076 1250.264 1337.787 1406.046 1790.172 3105.370 3183.300	-0.348775 0.274269 -0.22213 0.295585 -0.143306 -0.254017 1.388712 -1.408353 1.360925 0.054960 0.145625 -1.308917 0.381331 0 1.2317300 : 2 3 8 1 4 4 4 5 7	$\begin{array}{c} 110.5274\\ 278.9011\\ 537.4121\\ 871.5105\\ 1031.6287\\ 1179.5649\\ 1276.6812\\ 1364.5492\\ 1473.0211\\ 3062.0313\\ 3142.0309 \end{array}$
C C C C C C C C C C C C C C C C C C C	1.871289 1.054218 -0.127526 -1.450685 -1.582532 -2.656826 2.936654 1.728227 1.23264 -0.094393 -0.117389 -2.30309 -1.494215 3.386003 .constants (C 1 harmonic fi 1585 9176 8114 3702 0749 3404 2590 0977 9945 3771 9850 7630 : correction fi 12200.Elmmc	-0.153176 0.635267 1.310639 0.761239 -0.580829 -1.158544 -0.767166 -0.344927 0.780890 1.210822 2.380612 1.331426 0.695959 -1.326284 GHz): 5.308880 requencies (cm ⁻¹) 72.596 240.828 386.693 818.653 963.896 1123.076 1250.264 1337.787 1406.046 1790.172 3105.370 3183.300 (Hartree): 0.1109	-0.348775 0.274269 -0.22213 0.295585 -0.143306 -0.254017 1.388712 -1.408353 1.360925 0.054960 0.145625 -1.308917 0.381331 0 1.2317300 2 3 8 8 3 8 1 4 1 5 4	$\begin{array}{c} 110.5274\\ 278.9011\\ 537.4121\\ 871.5105\\ 1031.6287\\ 1179.5649\\ 1276.6812\\ 1364.5492\\ 1473.0211\\ 3062.0313\\ 3142.0309 \end{array}$
C C C C C C C C C C C C C C C C C C C	1.871289 1.054218 -0.127526 -1.450685 -1.582532 -2.656826 2.936654 1.728227 1.232642 -0.094393 -0.117389 -2.303019 -1.494215 3.386003 -0.117389 -2.303019 -1.494215 3.386003 -0.117389 -2.303019 -1.494215 3.386003 -0.117389 -2.303019 -1.494215 3.386003 -0.117389 -2.303019 -1.494215 3.386003 -0.117389 -2.303019 -1.494215 3.386003 -0.117389 -2.303019 -1.494215 3.386003 -0.117389 -2.303019 -1.494215 3.386003 -0.117389 -2.303019 -1.494215 3.386003 -0.117389 -2.303019 -1.494215 3.386003 -0.117389 -2.303019 -1.494215 3.386003 -0.117389 -2.303019 -1.494215 3.386003 -0.117389 -2.303019 -1.494215 3.386003 -0.117389 -2.303019 -1.494215 3.386003 -0.117389 -2.303019 -1.494215 3.386003 -0.117389 -2.303019 -1.494215 3.386003 -0.117389 -2.303019 -1.494215 3.386003 -0.117389 -2.303019 -1.494215 -3.386003 -0.117389 -2.303019 -1.494215 -3.386003 -0.117389 -2.303019 -1.494215 -3.386003 -0.117389 -2.303019 -1.494215 -3.386003 -0.117389 -1.494215 -3.386003 -0.117389 -2.303019 -1.494215 -3.386003 -0.117389 -2.303019 -1.494215 -3.386003 -0.117389	-0.153176 0.635267 1.310639 0.761239 -0.580829 -1.158544 -0.767166 -0.344927 0.780890 1.210822 2.380612 1.331426 0.695959 -1.326284 SH2): 5.308880 requencies (cm-1) 72.596 240.828 396.693 818.653 963.896 1123.076 1250.264 1337.787 1406.046 1790.172 3105.370 3183.300 (Hartree): -381.536	-0.348775 0.274269 -0.22213 0.295585 -0.143306 -0.254017 1.388712 -1.408353 1.360925 0.054960 0.145625 -1.308917 0.381331 0 1.2317300 : 2 3 8 8 1 4 1 8 8 7 54	$\begin{array}{c} 110.5274\\ 278.9011\\ 537.4121\\ 871.5105\\ 1031.6287\\ 1179.5649\\ 1276.6812\\ 1364.5492\\ 1473.0211\\ 3062.0313\\ 3142.0309 \end{array}$
C C C C C C C C C C C C C C C C C C C	1.871289 1.054218 -0.127526 -1.450685 -1.582532 -2.656826 2.936654 1.728227 1.232642 -0.094393 -0.117389 -2.303019 -1.494215 3.386003 .constants ((1) harmonic fr 1585 9176 8114 3702 0749 3404 2590 0977 9945 3771 9850 7630 ; correction (2420C-pVTZ)	-0.153176 0.635267 1.310639 0.761239 -0.580829 -1.158544 -0.767166 -0.344927 0.780890 1.210822 2.380612 1.331426 0.695959 -1.326284 SH2): 5.308880 requencies (cm-1) 72.596 240.828 396.693 818.653 963.896 1123.076 1250.264 1337.787 1406.046 1790.172 3105.370 3183.300 (Hartree): -381.536	-0.348775 0.274269 -0.22213 0.295585 -0.143306 -0.254017 1.388712 -1.408353 1.360925 0.054960 0.145625 -1.308917 0.381331 0 1.2317300 : 2 3 8 8 1 4 1 8 8 7 54	$\begin{array}{c} 110.5274\\ 278.9011\\ 537.4121\\ 871.5105\\ 1031.6287\\ 1179.5649\\ 1276.6812\\ 1364.5492\\ 1473.0211\\ 3062.0313\\ 3142.0309 \end{array}$
C C C C C C C C C C C C C C C C C C C	1.871289 1.054218 -0.127526 -1.450685 -1.582532 -2.656826 2.936654 1.728227 1.232642 -0.094393 -0.117389 -2.303019 -1.494215 3.386003 -0.117389 -2.303019 -1.494215 3.386003 -0.117389 -2.303019 -1.494215 3.386003 -0.117389 -2.303019 -1.494215 3.386003 -0.117389 -2.303019 -1.494215 3.386003 -0.117389 -2.303019 -1.494215 3.386003 -0.117389 -2.303019 -1.494215 3.386003 -0.117389 -2.303019 -1.494215 3.386003 -0.117389 -2.303019 -1.494215 3.386003 -0.117389 -2.303019 -1.494215 3.386003 -0.117389 -2.303019 -1.494215 3.386003 -0.117389 -2.303019 -1.494215 3.386003 -0.117389 -2.303019 -1.494215 3.386003 -0.117389 -2.303019 -1.494215 3.386003 -0.117389 -2.303019 -1.494215 3.386003 -0.117389 -2.303019 -1.494215 3.386003 -0.117389 -2.303019 -1.494215 3.386003 -0.117389 -2.303019 -1.494215 -3.386003 -0.117389 -2.303019 -1.494215 -3.386003 -0.117389 -2.303019 -1.494215 -3.386003 -0.117389 -2.303019 -1.494215 -3.386003 -0.117389 -1.494215 -3.386003 -0.117389 -2.303019 -1.494215 -3.386003 -0.117389 -2.303019 -1.494215 -3.386003 -0.117389	-0.153176 0.635267 1.310639 0.761239 -0.580829 -1.158544 -0.767166 -0.344927 0.780890 1.210822 2.380612 1.331426 0.695959 -1.326284 SH2): 5.308880 requencies (cm-1) 72.596 240.828 396.693 818.653 963.896 1123.076 1250.264 1337.787 1406.046 1790.172 3105.370 3183.300 (Hartree): -381.536	-0.348775 0.274269 -0.22213 0.295585 -0.143306 -0.254017 1.388712 -1.408353 1.360925 0.054960 0.145625 -1.308917 0.381331 0 1.2317300 : 2 3 8 8 1 4 1 8 8 7 54	$\begin{array}{c} 110.5274\\ 278.9011\\ 537.4121\\ 871.5105\\ 1031.6287\\ 1179.5649\\ 1276.6812\\ 1364.5492\\ 1473.0211\\ 3062.0313\\ 3142.0309 \end{array}$

Н

-1.469744

1.294969

-1.293789

$\begin{array}{c c} Electronic \mbox{ state : } 2\text{-A} \\ \hline \\ Cartesian \mbox{ coordinates (Angs):} \\ \hline C & 2.124153 & 0.276916 & -0.042485 \\ \hline C & 0.874173 & -0.099991 & -0.272337 \\ \hline C & -0.241856 & 0.871925 & -0.502115 \\ \hline C & -1.331538 & 0.777029 & 0.551962 \\ \hline 0 & -1.920688 & -0.543726 & 0.557753 \\ \hline 0 & -2.625917 & -0.751207 & -0.511793 \\ \hline 0 & 3.188259 & -0.535457 & 0.177972 \\ \hline H & 2.419325 & 1.318728 & -0.015007 \\ \hline H & 0.628268 & -1.157591 & -0.294153 \\ \hline H & 0.142233 & 1.893574 & -0.495348 \\ \hline V & 0.700014 & 0.70007 & 4.17162 \\ \hline \end{array}$	
$ \begin{array}{cccccc} C & 2.124153 & 0.276916 & -0.042485 \\ C & 0.874173 & -0.099991 & -0.272337 \\ C & -0.241856 & 0.871925 & -0.502115 \\ C & -1.331538 & 0.777029 & 0.551962 \\ 0 & -1.920688 & -0.543726 & 0.557753 \\ 0 & -2.625917 & -0.751207 & -0.511793 \\ 0 & 3.188259 & -0.535457 & 0.177972 \\ H & 2.419325 & 1.318728 & -0.015007 \\ H & 0.628268 & -1.157591 & -0.294153 \\ H & 0.142333 & 1.893574 & -0.495348 \\ \end{array} $	
$ \begin{array}{ccccc} & 0.874173 & -0.099991 & -0.272337 \\ c & -0.241856 & 0.871925 & -0.502115 \\ c & -1.331538 & 0.777029 & 0.551962 \\ 0 & -1.920688 & -0.543726 & 0.557753 \\ 0 & -2.625917 & -0.751207 & -0.511793 \\ 0 & 3.188259 & -0.535457 & 0.177972 \\ H & 2.419325 & 1.318728 & -0.015007 \\ H & 0.628268 & -1.157591 & -0.294153 \\ H & 0.142333 & 1.893574 & -0.495348 \\ \end{array} $	
$ \begin{array}{cccc} & -0.241856 & 0.871925 & -0.502115 \\ c & -1.331538 & 0.777029 & 0.551962 \\ 0 & -1.920688 & -0.543726 & 0.557753 \\ 0 & -2.625917 & -0.751207 & -0.511793 \\ 0 & 3.188259 & -0.535457 & 0.177972 \\ H & 2.419325 & 1.318728 & -0.015007 \\ H & 0.628268 & -1.157591 & -0.294153 \\ H & 0.142333 & 1.893574 & -0.495348 \\ \end{array} $	
0 -1.920688 -0.543726 0.557753 0 -2.625917 -0.751207 -0.511793 0 3.188259 -0.535457 0.177972 H 2.419325 1.318728 -0.015007 H 0.628268 -1.157591 -0.294153 H 0.142333 1.893574 -0.495348	
0 -2.625917 -0.751207 -0.511793 0 3.188259 -0.535457 0.177972 H 2.419325 1.318728 -0.015007 H 0.628268 -1.157591 -0.294153 H 0.142333 1.893574 -0.495348	
0 3.188259 -0.535457 0.177972 H 2.419325 1.318728 -0.015007 H 0.628268 -1.157591 -0.294153 H 0.142333 1.893574 -0.495348	
H 2.419325 1.318728 -0.015007 H 0.628268 -1.157591 -0.294153 H 0.142333 1.893574 -0.495348	
H 0.628268 -1.157591 -0.294153 H 0.142333 1.893574 -0.495348	
H 0.142333 1.893574 -0.495348	
Н -0.708634 0.706852 -1.475186	
Н -0.933191 0.894050 1.558058	
Н -2.137311 1.487177 0.372899	
Н 2.906379 -1.454950 0.147128	
Rotational constants (GHz): 7.1870100 1.0976100 1.039	9700
Vibrational harmonic frequencies (cm-1):	
	6926
	2073
	5543
	1046
908.1255 989.8147 997. 1093.6706 1120.4717 1158.	8385
1207.1273 1245.8661 1294.	
1306.4289 1340.7014 1365.	
1394.4322 1413.1006 1474.	
1489.2539 1763.9730 3068.	
3093.6743 3112.8341 3158.	6898
3163.9251 3203.8754 3858.	7945
Zero-point correction (Hartree): 0.111670	
HOCHCH2CH200.Elmmt	
$E(III0000 / A_{22} - 00 - 1077) (II_{22} - 00 - 10070007)$	
E(UM062X/Aug-CC-pVTZ) (Hartree): -382.13870637 Electronic state : 2-A	
Cartesian coordinates (Angs):	
C 2.125235 0.248322 -0.058651	
C 0.872717 -0.128232 -0.259321	
C -0.238762 0.845137 -0.498006	
C -1.328976 0.766348 0.557172	
0 -1.950491 -0.538911 0.551717	
0 -2.674554 -0.711942 -0.511242	
0 3.126265 -0.649485 0.162286	
Н 2.416229 1.294412 -0.065456	
H 2.416229 1.294412 -0.065456 H 0.636743 -1.185922 -0.247669	
H 2.416229 1.294412 -0.065456 H 0.636743 -1.185922 -0.247669 H 0.146936 1.866620 -0.504487	
H 2.416229 1.294412 -0.065456 H 0.636743 -1.185922 -0.247669 H 0.146936 1.866620 -0.504487 H -0.709261 0.670049 -1.467856	
H 2.416229 1.294412 -0.065456 H 0.636743 -1.185922 -0.247669 H 0.146936 1.866620 -0.504487 H -0.709261 0.670049 -1.467856 H -0.927013 0.865361 1.563809	
H 2.416229 1.294412 -0.065456 H 0.636743 -1.185922 -0.247669 H 0.146936 1.866620 -0.504487 H -0.709261 0.670049 -1.467856 H -0.227013 0.865361 1.563809 H -2.117523 1.497240 0.384897	
$\begin{array}{rrrrrrrrrrrrrrrrrrrrrrrrrrrrrrrrrrrr$	19300
$\begin{array}{ccccccc} H & 2.416229 & 1.294412 & -0.065456 \\ H & 0.636743 & -1.185922 & -0.247669 \\ H & 0.146936 & 1.866620 & -0.504487 \\ H & -0.709261 & 0.670049 & -1.467856 \\ H & -0.927013 & 0.865361 & 1.563809 \\ H & -2.117523 & 1.497240 & 0.384897 \\ H & 3.962841 & -0.194512 & 0.267517 \\ Rotational constants (GHz): 7.4165000 & 1.0823000 & 1.025 \\ \end{array}$	9300
H 2.416229 1.294412 -0.065456 H 0.636743 -1.185922 -0.247669 H 0.146936 1.866620 -0.504487 H -0.709261 0.670049 -1.467856 H -0.927013 0.865361 1.563809 H -2.117523 1.497240 0.384897 H 3.962841 -0.194512 0.267517 Rotational constants (GH2): 7.4165000 1.0823000 1.025	99300
$\begin{array}{cccccc} H & 2.416229 & 1.294412 & -0.065456 \\ H & 0.636743 & -1.185922 & -0.247669 \\ H & 0.146936 & 1.86620 & -0.504487 \\ H & -0.709261 & 0.670049 & -1.467856 \\ H & -0.927013 & 0.865361 & 1.563809 \\ H & -2.117523 & 1.497240 & 0.384897 \\ H & 3.962841 & -0.194512 & 0.267517 \\ Rotational constants (GHz): 7.4165000 & 1.0823000 \\ Vibrational harmonic frequencies (cm-1): \\ & 58.1094 & 83.5004 & 145. \end{array}$	
$\begin{array}{c ccccc} H & 2.416229 & 1.294412 & -0.065456 \\ H & 0.636743 & -1.185922 & -0.247669 \\ H & 0.146936 & 1.866620 & -0.50487 \\ H & -0.709261 & 0.670049 & -1.467856 \\ H & -0.927013 & 0.865361 & 1.563809 \\ H & -2.117523 & 1.497240 & 0.384897 \\ H & 3.962841 & -0.194512 & 0.267517 \\ \mbox{Rotational constants (GHz): } 7.4165000 & 1.0823000 & 1.025 \\ \mbox{Vibrational harmonic frequencies (cm-1):} \\ & 58.1094 & 83.5004 & 145. \\ & 179.0405 & 261.2688 & 283. \\ \end{array}$	1692
$\begin{array}{c ccccccccccccccccccccccccccccccccccc$	1692 6740 3861 7344
$\begin{array}{c ccccccccccccccccccccccccccccccccccc$	1692 6740 3861 7344 4035
$\begin{array}{c ccccccccccccccccccccccccccccccccccc$	1692 6740 3861 7344 4035 8371
$\begin{array}{c ccccccccccccccccccccccccccccccccccc$	1692 6740 3861 7344 4035 8371 9478
$\begin{array}{c ccccccccccccccccccccccccccccccccccc$	1692 6740 3861 7344 4035 8371 9478 4940
$\begin{array}{c ccccccccccccccccccccccccccccccccccc$	1692 6740 3861 7344 4035 8371 9478 4940 2716
$\begin{array}{c ccccccccccccccccccccccccccccccccccc$	1692 6740 3861 7344 4035 8371 9478 4940 2716 6038
$\begin{array}{c ccccccccccccccccccccccccccccccccccc$	1692 6740 3861 7344 4035 8371 9478 4940 2716 6038 2482
$\begin{array}{c ccccccccccccccccccccccccccccccccccc$	1692 6740 3861 7344 4035 8371 9478 4940 2716 6038 2482
H 2.416229 1.294412 -0.065456 H 0.636743 -1.185922 -0.247669 H 0.146936 1.866620 -0.504487 H -0.709261 0.670049 -1.467856 H -0.927013 0.865361 1.563809 H -2.117523 1.497240 0.384897 H 3.962841 -0.194512 0.267517 Rotational constants (GHz): 7.4165000 1.0823000 1.025 Vibrational harmonic frequencies (cm-1): 58.1094 83.5004 145. 179.0405 261.2688 283. 343.9772 473.3522 529. 579.8470 819.7825 865. 908.1426 967.9874 997. 1095.1717 1120.2871 1176. 1177. 1239.9534 1366. 1393.0371 1401.3962 1474. 3042.0681 3049.0438 3157. 3166.1291 3193.1663 3917. 2 307. 3166.1291 3017. Zero-point correction (Hartree): 0.111296 HOCHCHCH2CH200.Elmpc HOCHCHCH2CH200.Elmpc HOCHCHCH2CH200.Elmpc HOCHCHCH2C	1692 6740 3861 7344 4035 8371 9478 4940 2716 6038 2482
H 2.416229 1.294412 -0.065456 H 0.636743 -1.185922 -0.247669 H 0.146936 1.86620 -0.504487 H -0.709261 0.670049 -1.467856 H -0.927013 0.865361 1.563809 H -2.117523 1.497240 0.384897 H 3.962841 -0.194512 0.267517 Rotational constants (GHz): 7.4165000 1.0823000 1.025 Vibrational harmonic frequencies (cm-1): 58.1094 83.5004 145. 179.0405 261.2688 283. 343.9772 473.3522 529. 579.8470 819.7825 865. 908.1426 967.9874 997. 1095.1717 1120.2871 1176. 1197.1457 1237.6120 1272. 1306.9577 1339.9534 1366.1393 3167. 3166.1291 3193.1663 3917. Zero-point correction (Hartree): 0.111296 HOCHCHCH2CH200.Elmpc	1692 6740 3861 7344 4035 8371 9478 4940 2716 6038 2482
H 2.416229 1.294412 -0.065456 H 0.636743 -1.185922 -0.247669 H 0.146936 1.86620 -0.504487 H -0.709261 0.670049 -1.467856 H -0.927013 0.865361 1.563809 H -2.117523 1.497240 0.384897 H 3.962841 -0.194512 0.267517 Rotational constants (GHz): 7.4165000 1.0823000 1.025 Vibrational harmonic frequencies (cm-1): 58.1094 83.5004 145. 179.0405 261.2688 283. 343.9772 473.3522 529. 579.8470 819.7825 865. 908.1426 967.9874 997. 1095.1717 1120.2871 1176. 1197.1457 1237.6120 1272. 1306.9577 1339.9534 13660. 1393.0371 1401.3962 1474. 1488.3671 1786.6412 3064. 3092.0681 3109.0438 3157. 3166.1291 3193.1663 3917. Zero-point correction (Hartree): 0.111296 HOCHCHCH2CH200.Elmpc 	1692 6740 3861 7344 4035 8371 9478 4940 2716 6038 2482
H 2.416229 1.29412 -0.065456 H 0.636743 -1.185922 -0.247669 H 0.146936 1.86620 -0.504487 H -0.709261 0.670049 -1.467856 H -0.927013 0.865361 1.563809 H -2.117523 1.497240 0.384897 H 3.962841 -0.194512 0.267517 Rotational constants (GHz): 7.4165000 1.0823000 1.022 Vibrational harmonic frequencies (cm-1): 58.1094 83.5004 145. 179.0405 261.2688 2833. 343.9772 473.3522 529. 579.8470 819.7825 865. 908.1426 967.9874 9977. 1095.1717 1120.2871 1176. 1197.1457 1237.6120 1272. 1306.9577 1339.9534 1366. 1393.0371 1401.3962 1474. 1488.3671 1786.6412 3064. 3092.0681 3109.0438 33157. 3166.1291 3193.1663 3917. Zero-point correction (Hartree): 0.111296 HDCHCHCH2CH200.Elmpc 	1692 6740 3861 7344 4035 8371 9478 4940 2716 6038 2482
H 2.416229 1.294412 -0.065456 H 0.636743 -1.185922 -0.247669 H 0.646936 1.866620 -0.504487 H -0.709261 0.670049 -1.467856 H -0.927013 0.865361 1.563809 H -0.927013 0.865361 1.563809 H -2.017523 1.497240 0.384897 H 3.962841 -0.194512 0.267517 Rotational constants (GHz): 7.4165000 1.0823000 1.022 Vibrational harmonic frequencies (cm-1): 55 1094 83.5004 145. 179.0405 261.2688 283. 343.9772 473.3522 529. 579.8470 819.7825 865. 908.1426 967.9874 997. 1095.1717 1120.2871 1176.10 1272. 1306.9577 1339.9534 1366. 1393.0371 1401.3962 1474. 1488.3671 1776.6412 3064. 3097. 3166.1291 3193.1663 3917. Zero-point correction (Hartree): 0.111296 HOCHCHCH2CH200.Elmpc	1692 6740 3861 7344 4035 8371 9478 4940 2716 6038 2482
H 2.416229 1.294412 -0.065456 H 0.636743 -1.185922 -0.247669 H 0.146936 1.866620 -0.504487 H -0.709261 0.670049 -1.467856 H -0.927013 0.865361 1.563809 H -2.117523 1.497240 0.384897 H 3.962841 -0.194512 0.267517 Rotational constants (GHz): 7.4165000 1.0823000 1.025 Vibrational harmonic frequencies (cm-1): 58.1094 83.5004 145. 179.0405 261.2688 283. 343.9772 473.3522 529. 579.8470 819.7825 8665. 908.1426 967.9874 997. 1095.1717 1120.2871 1176. 1197.1457 1237.6120 1272. 1306.9577 1339.9534 1366. 1393.0371 1401.3962 1474. 1488.3671 1786.6412 3064. 3092.0681 3109.0438 3157. 3166.1291 3193.1663 3917. Zero-point correction (Hartree): -	1692 6740 3861 7344 4035 8371 9478 4940 2716 6038 2482
H 2.416229 1.294412 -0.065456 H 0.636743 -1.185922 -0.247669 H 0.646936 1.86620 -0.504487 H -0.709261 0.670049 -1.467856 H -0.927013 0.865361 1.563809 H -2.117523 1.497240 0.384897 H 3.962841 -0.194512 0.267517 Rotational constants (GHz): 7.4165000 1.0823000 1.025 Vibrational harmonic frequencies (cm-1): 58.1094 83.5004 145. 179.0405 261.2688 283. 343.9772 473.3522 529. 579.8470 819.7825 865. 908.1426 967.9874 997. 1095.1717 1120.2871 1176. 1197.1457 1237.6120 1272. 1306.9577 1339.9534 13661 3197. 24064.3 3064.3 3092.0681 3109.0438 3157. 3193.1663 3917. Zero-point correction (Hartree): 0.111296 HOCHCHCH2CH200.Elmpc	1692 6740 3861 7344 4035 8371 9478 4940 2716 6038 2482
H 2.416229 1.294412 -0.065456 H 0.636743 -1.185922 -0.247669 H 0.646936 1.86620 -0.504487 H -0.709261 0.670049 -1.467856 H -0.927013 0.865361 1.563809 H -2.117523 1.497240 0.384897 H 3.962841 -0.194512 0.267517 Rotational constants (GHz): 7.4165000 1.0823000 1.025 Vibrational harmonic frequencies (cm-1): 58.1094 83.5004 145. 179.0405 261.2688 283. 343.9772 473.3522 529. 579.8470 819.7825 865. 908.1426 967.9874 997. 1095.1717 1120.2871 1176. 1197.1457 1237.6120 1272. 1306.9577 1339.9534 1366.1291 3193.1663 3917. Zero-point correction (Hartree): 0.111296 HOCHCHCH2CH2C00.Elmpc 1177. Zero-point correction (Hartree): 0.11296 HOCHCHCH2CH2C00.Elmpc 2.405 C 1.990995 0.290723 0.147957	1692 6740 3861 7344 4035 8371 9478 4940 2716 6038 2482
H 2.416229 1.294412 -0.065456 H 0.636743 -1.185922 -0.247669 H 0.646936 1.86620 -0.504487 H -0.709261 0.670049 -1.467856 H -0.927013 0.865361 1.563809 H -2.017523 1.497240 0.384897 H 3.962841 -0.194512 0.267517 Rotational constants (GHz): 7.4165000 1.0823000 1.022 Vibrational harmonic frequencies (cm-1): 58.1094 83.5004 145. 179.0405 261.2688 283. 343.9772 473.3522 529. 579.8470 819.7825 865. 908.1426 967.9874 997. 1095.1717 1120.2871 1176.10 1272. 1306.9577 1339.9534 1366. 1393.0371 1401.3962 1474. 1488.3671 1786.6412 3064. 3097. 3166.1291 3193.1663 3917. Zero-point correction (Hartree): 0.111296 HOCHCHCH2CH200.Elmpc	1692 6740 3861 7344 4035 8371 9478 4940 2716 6038 2482
H 2.416229 1.294412 -0.065456 H 0.636743 -1.185922 -0.247669 H 0.646936 1.86620 -0.504487 H -0.709261 0.670049 -1.467856 H -0.927013 0.865361 1.563809 H -2.017523 1.497240 0.384897 H 3.962841 -0.194512 0.267517 Rotational constants (GHz): 7.4165000 1.0823000 1.025 Vibrational harmonic frequencies (cm-1): 58.1094 83.5004 145. 179.0405 261.2688 283. 343.9772 473.3522 529. 579.8470 819.7825 865. 908.1426 967.9874 997. 1095.1717 1120.2871 1176.10 1272. 1306.9577 1339.9534 1366. 1393.0371 1401.3962 1474. 1488.3671 1786.6412 3064. 3097. 20681 3109.0438 3157. 3166.1291 3193.1663 3917. 2 2 2 2 Electronic state : 2-A Cartesian coordina	1692 6740 3861 7344 4035 8371 9478 4940 2716 6038 2482
H 2.416229 1.294412 -0.065456 H 0.636743 -1.185922 -0.247669 H 0.646743 -1.185922 -0.247669 H 0.146936 1.866620 -0.504487 H -0.709261 0.670049 -1.467856 H -0.927013 0.865361 1.563809 H -2.117523 1.497240 0.384897 H 3.962841 -0.194512 0.267517 Rotational constants (GHz): 7.4165000 1.0823000 1.022 Vibrational harmonic frequencies (cm-1): 58.1094 83.5004 145. 179.0405 261.2688 283. 343.9772 473.3522 529. 579.8470 819.7825 865. 908.1426 967.9874 997. 1095.1717 1120.2871 1176. 1197.1457 1237.6120 1272. 1306.9577 1339.9534 1366. 1393.0371 1401.3962 1474. 1488.3671 1766.6412 3064. 3092.0681 3109.0438 3157. </td <td>1692 6740 3861 7344 4035 8371 9478 4940 2716 6038 2482</td>	1692 6740 3861 7344 4035 8371 9478 4940 2716 6038 2482
H 2.416229 1.29412 -0.065456 H 0.636743 -1.185922 -0.247669 H 0.146936 1.866620 -0.504487 H -0.709261 0.670049 -1.467856 H -0.927013 0.865361 1.563809 H -2.117523 1.497240 0.384897 H 3.962841 -0.194512 0.267517 Rotational constants (GHz): 7.4165000 1.0823000 1.025 Vibrational harmonic frequencies (cm-1): 58.1094 83.5004 145. 179.0405 261.2688 2833. 343.9772 473.3522 5239. 579.8470 819.7825 865. 908.1426 967.9874 997. 1095.1717 1120.2871 1176. 1197.1457 1237.6120 1272. 1306.9577 1339.9534 1366. 1393.0371 1401.3962 1474. 1488.3671 1786.6412 3064. 3092.0681 3109.0438 3157. 3166.1291 3193.1663 3917. Zero-point correction (Hartree): 0.111296 HOCHCHCH2CH200.Elmpc 	1692 6740 3861 7344 4035 8371 9478 4940 2716 6038 2482
H 2.416229 1.294412 -0.065456 H 0.636743 -1.185922 -0.247669 H 0.646936 1.86620 -0.504487 H -0.709261 0.670049 -1.467856 H -0.927013 0.865361 1.563809 H -2.017523 1.497240 0.384897 H 3.962841 -0.194512 0.267517 Rotational constants (GHz): 7.4165000 1.0823000 1.022 Vibrational harmonic frequencies (cm-1): 58.1094 83.5004 145. 179.0405 261.2688 283. 343.9772 473.3522 529. 579.8470 819.7825 865. 908.1426 967.9874 997. 1095.1717 1120.2871 1176.10 1272. 1306.9577 1339.9534 1366. 1393.0371 1401.3962 1474. 1488.3671 1786.6412 3064. 3197. 2876. 3161.1291 3193.1663 3917. Zero-point correction (Hartree): 0.111296 1474. 3193.1663 3917. Electronic state : 2-A C	1692 6740 3861 7344 4035 8371 9478 4940 2716 6038 2482
H 2.416229 1.294412 -0.065456 H 0.636743 -1.185922 -0.247669 H 0.146936 1.866620 -0.504487 H -0.709261 0.670049 -1.467856 H -0.927013 0.865361 1.563809 H -2.017523 1.497240 0.38497 H 3.962841 -0.194512 0.267517 Rotational constants (GHz): 7.4165000 1.0823000 1.022 Vibrational harmonic frequencies (cm-1): 58.1094 83.5004 145. 179.0405 261.2688 283. 343.9772 473.3522 529. 579.8470 819.7825 865. 908.1426 967.9874 997. 1095.1717 1120.2871 1176. 1197.1457 1237.6120 1277. 1306.9577 1339.9534 1366. 1333.0371 1401.3962 1474. 1488.3671 1786.6412 3064. 3092.0681 3109.0438 3157. 3166.1291 3193.1663 3917. <t< td=""><td>1692 6740 3861 7344 4035 8371 9478 4940 2716 6038 2482</td></t<>	1692 6740 3861 7344 4035 8371 9478 4940 2716 6038 2482
H 2.416229 1.294412 -0.065456 H 0.636743 -1.185922 -0.247669 H 0.146396 1.866620 -0.504487 H -0.709261 0.670049 -1.467856 H -0.927013 0.865361 1.563809 H -2.117523 1.497240 0.384897 H 3.962841 -0.194512 0.267517 Rotational constants (GHz): 7.4165000 1.0823000 1.025 Vibrational harmonic frequencies (cm-1): 58.1094 83.5004 145. 179.0405 261.2688 283. 343.9772 473.3522 529. 579.8470 819.7825 865. 908.1426 967.9874 997. 1095.1717 1120.2871 1176. 1197.1457 1237.6120 1272. 1306.9577 1339.9534 1366. 3157. 3166.1291 3193.1663 3917. Zero-point correction (Hartree): 0.111296 HOCHCHCH2CH200.Elmpc 1172. 1176.6412 3064. 3092.0681 3109.0438 3157. 3193.1663 3917. Zero-po	1692 6740 3861 7344 4035 8371 9478 4940 2716 6038 2482
H 2.416229 1.294412 -0.065456 H 0.636743 -1.185922 -0.247669 H 0.146936 1.866620 -0.504487 H -0.709261 0.670049 -1.467856 H -0.927013 0.865361 1.563809 H -2.017523 1.497240 0.38497 H 3.962841 -0.194512 0.267517 Rotational constants (GHz): 7.4165000 1.0823000 1.022 Vibrational harmonic frequencies (cm-1): 58.1094 83.5004 145. 179.0405 261.2688 283. 343.9772 473.3522 529. 579.8470 819.7825 865. 908.1426 967.9874 997. 1095.1717 1120.2871 1176. 1197.1457 1237.6120 1277. 1306.9577 1339.9534 1366. 1333.0371 1401.3962 1474. 1488.3671 1786.6412 3064. 3092.0681 3109.0438 3157. 3166.1291 3193.1663 3917. <t< td=""><td>1692 6740 3861 7344 4035 8371 9478 4940 2716 6038 2482</td></t<>	1692 6740 3861 7344 4035 8371 9478 4940 2716 6038 2482

Rotationa	l constants	(GHz): 5.386480	0 1.3147700	1.1153500
Vibration	al harmonic	frequencies (cm-1)	:	
	.8294	89.113		132.6084
185	.0105	288.982	0	340.3975
444	.6962	474.887	5	529.9831
	.1000	845.966		860.7239
	.3868	990.128		1016.3122
	.0668	1116.583		1160.1911
	.2703	1237.876		
				1291.0053
	.3524	1344.017		1370.2374
	.2854	1415.507		1472.7173
	.0646	1763.571	.0	3057.6900
	.6181	3104.302		3161.1612
3167	.6961	3201.143	6	3857.5971
Zero-poin	t correctior	(Hartree): 0.1116	62	
HOCHCHCH2	CH200.Elmpt			
~~~~~~~~	~ ~ ~ ~ ~ ~ ~ ~ ~ ~ ~ ~ ~ ~ ~ ~ ~ ~ ~ ~			
E(UM062X/	Aug-CC-pVTZ)	(Hartree): -382.1	3752742	
	c state : 2-			
	coordinates			
С	1,989507	0.262297	0.130044	
C	0 777124	0.262297 0.125563 1.198630	-0.382394	
c	=0.261340	1.198630	-0.291182	
c	-1.508613		0.468626	
0	-2.193658		-0.251268	
0	-1.812128		0.124798	
0	2.930095		0.038424	
Н	2.295569		0.643384	
Н	0.522343		-0.883005	
Н	0.147817		0.216406	
Н	-0.571089		-1.287893	
Н	-1.275494	0.383278	1.458211	
н	-2.231510	1 500750	0.531264	
н	3.737879	-0.446456	0.475440	
Rotationa	1 constants	(GHz): 5.457200	0 1.2998800	1.1070100
		frequencies (cm-1)		
	. 2559	86.326		130.5274
	.1882	258.979		287.9710
	.5359	474.424		526.6953
	.9309	844.446		871.0567
	.9824	970.842		1018.2529
	.6321	1117.416		1179.0426
	.6086	1237.940		1264.4799
1319	.0775	1345.973	0	1370.6756
	7020	1402 024		1472.6167
1385	.1320	1403.834	:6	14/2.010/
	.7002	1403.834		3055.0045
1484			8	
1484 3090	.7002 .6026	1785.958	8 9	3055.0045 3159.7897
1484 3090 3162	.7002 .6026 .9384	1785.958 3101.114 3196.970	8 9 8	3055.0045
1484 3090 3162	.7002 .6026 .9384	1785.958 3101.114	8 9 8	3055.0045 3159.7897
1484 3090 3162 Zero-poin	.7002 .6026 .9384 t correction	1785.958 3101.114 3196.970	8 9 8	3055.0045 3159.7897
1484 3090 3162 Zero-poin HOCHCHCH2	.7002 .6026 .9384	1785.958 3101.114 3196.970	8 9 8	3055.0045 3159.7897
1484 3090 3162 Zero-poin HOCHCHCH2	.7002 .6026 .9384 t correctior CH200.Elmtc	1785.958 3101.114 3196.970 (Hartree): 0.1112	8 9 8 80	3055.0045 3159.7897
1484 3090 3162 Zero-poin HOCHCHCH2 E(UM062X/	.7002 .6026 .9384 t correction CH200.Elmtc Aug-CC-pVTZ)	1785.956 3101.114 3196.97( (Hartree): 0.1112 (Hartree): -382.1	8 9 8 80	3055.0045 3159.7897
1484 3090 3162 Zero-poin HOCHCHCH2 E(UM062X/ Electroni	.7002 .6026 .9384 t correction CH200.Elmtc Aug-CC-pVTZ) c state : 2-	1785.956 3101.114 3196.970 (Hartree): 0.1112 (Hartree): -382.1 A	8 9 8 80	3055.0045 3159.7897
1484 3090 3162 Zero-poin HOCHCHCH2 E(UM062X/ Electroni Cartesian	.7002 .6026 .9384 t correction CH200.Elmtc Aug-CC-pVTZ) c state : 2- coordinates	1785.956 3101.114 3196.97C (Hartree): 0.1112 (Hartree): -382.1 A (Angs):	8 9 8 80 4044555	3055.0045 3159.7897
1484 3090 3162 Zero-poin HOCHCHCH2 ECUMO62X/ Electroni Cartesian C	.7002 .6026 .9384 t correction CH200.Elmtc 	1785.956 3101.114 3196.970 (Hartree): 0.1112 (Hartree): -382.1 A (Angs): 0.186009	8 9 8 80 4044555 0.179724	3055.0045 3159.7897
1484 3090 3162 Zero-poin HOCHCHCH2 	.7002 .6026 .9384 t correction CH200.Elmtc 	1785.956 3101.114 3196.970 (Hartree): 0.1112 (Hartree): -382.1 A (Angs): 0.186009 0.057207	8 9 8 80 4044555 0.179724 -0.373761	3055.0045 3159.7897
1484 3090 3162 Zero-poin HOCHCHCH2 E(UM062X/ Electroni Cartesian C C C	.7002 .6026 .9384 t correction CH200.Elmtc 	1785.956 3101.114 3196.97C (Hartree): 0.1112 (Hartree): -382.1 A (Angs): 0.186009 0.057207 1.126498	8 9 8 80 4044555 0.179724 -0.373761 -0.303036	3055.0045 3159.7897
1484 3090 3162 Zero-poin HOCHCHCH2  E(UM062X/ Electroni Cartesian C C C C	.7002 .6026 .9384 t correction CH200.Elmtc 	1785.956 3101.114 3196.97C (Hartree): -382.1 A (Angs): 0.186009 0.057207 1.126498 0.674537	8 9 8 80 4044555 0.179724 -0.373761 -0.303036 0.417155	3055.0045 3159.7897
1484 3090 3162 Zero-poin HOCHCHCH2 Electroni Cartesian C C C C C C 0	.7002 .6026 .9384 t correction CH200.Elmtc 	1785.956 3101.114 3196.970 (Hartree): 0.1112 (Hartree): -382.1 A (Angs): 0.186009 0.057207 1.126498 0.674537 -0.397832	8 9 8 8 0 4044555 0.179724 -0.373761 -0.303036 0.417155 -0.361864	3055.0045 3159.7897
1484 3090 3162 Zero-poin HOCHCHCH2 Electroni Cartesian C C C C C 0 0	.7002 .6026 .9384 t correction CH200.Elmtc 	1785.956 3101.114 3196.97C (Hartree): -382.1 A (Angs): 0.186009 0.057207 1.126498 0.674537 -0.397832 -0.892729	8 9 8 80 4044555 0.179724 -0.373761 -0.303036 0.417155 -0.361864 0.211247	3055.0045 3159.7897
1484 3090 3162 Zero-poin HOCHCHCH2 Electroni Cartesian C C C C C C C 0 0 0 0	.7002 .6026 .9384 t correction CH200.Elmtc cordinates 2.175963 0.978214 -0.06924 -1.324123 -1.901822 -2.954285 3.175990	1785.956 3101.114 3196.97C (Hartree): -382.1 A (Angs): 0.186009 0.057207 1.126498 0.674537 -0.397832 -0.892729 -0.730064	8 9 8 8 0 4044555 0.179724 -0.373761 -0.303036 0.417155 -0.361864	3055.0045 3159.7897
1484 3090 3162 Zero-poin HOCHCHCH2 Electroni Cartesian C C C C C 0 0	.7002 .6026 .9384 t correction CH200.Elmtc 	1785.956 3101.114 3196.97C (Hartree): -382.1 A (Angs): 0.186009 0.057207 1.126498 0.674537 -0.397832 -0.892729 -0.730064 1.081714	8 9 9 8 80 4044555 0.179724 -0.373761 -0.303036 0.417155 -0.361864 0.211247 0.170248 0.710223	3055.0045 3159.7897
1484 3090 3162 Zero-poin HOCHCHCH2 Electroni Cartesian C C C C C C C 0 0 0 0	.7002 .6026 .9384 t correction CH200.Elmtc correction c state : 2 coordinates 2.175965 0.978214 -0.069240 -1.324122 -1.901820 -2.954285 3.175990 2.475424 0.732645	1785.956 3101.114 3196.97C (Hartree): 0.1112 (Hartree): -382.1 A (Angs): 0.186009 0.057207 1.126498 0.674537 -0.397832 -0.892729 -0.730064 1.081714 -0.887065	8 9 8 80 4044555 0.179724 -0.373761 -0.303036 0.417155 -0.361864 0.211247 0.170248	3055.0045 3159.7897
1484 3090 3162 Zero-poin HOCHCHCH22 ELectroni Cartesian C C C C C C C C C C C C C C C C C C C	.7002 .6026 .9384 t correction CH200.Elmtc cordinates 2.175963 0.978214 -0.06924 -1.324123 -1.901822 -2.954285 3.175990	1785.956 3101.114 3196.970 (Hartree): -382.1 A (Angs): 0.186009 0.057207 1.126498 0.674537 -0.397832 -0.892729 -0.730064 1.081714 -0.859065	8 9 8 8 80 4044555 0.179724 -0.373761 -0.303036 0.417155 -0.361864 0.211247 0.170248 0.710223 -0.897583 0.224062	3055.0045 3159.7897
1484 3090 3162 Zero-poin HOCHCHCH2 	.7002 .6026 .9384 t correction CH200.Elmtc correction c state : 2 coordinates 2.175965 0.978214 -0.069240 -1.324122 -1.901820 -2.954285 3.175990 2.475424 0.732645	1785.956 3101.114 3196.970 (Hartree): -382.1 A (Angs): 0.186009 0.057207 1.126498 0.674537 -0.397832 -0.892729 -0.730064 1.081714 -0.859065	8 9 8 8 80 4044555 -0.373761 -0.303036 0.417155 -0.361864 0.211247 0.170248 0.710223 -0.897583	3055.0045 3159.7897
1484 3090 3162 Zero-poin HOCHCHCH2 E(UMO62X/ Electroni Cartesian C C C C C C C 0 0 0 H H H	.7002 .6026 .9384 t correction CH200.Elmtc coordinates 2.175965 0.978214 -0.06924 -1.324125 -1.901820 2.475424 0.72644 0.72644 0.72644	1785.956 3101.114 3196.97C (Hartree): -382.1 A (Angs): 0.186009 0.057207 1.126498 0.674537 -0.397832 -0.892729 -0.730064 1.081714 -0.859065 1.997960 1.458940	8 9 9 8 80 4044555 0.179724 -0.373761 -0.303036 0.417155 -0.361864 0.211247 0.170248 0.710223 -0.897583 0.224062	3055.0045 3159.7897
1484 3090 3162 Zero-poin HOCHCHCH2  E(UM062X/ Electroni Cartesin C C C C C C C C C C C C C U 0 0 H H H H	.7002 .6026 .9384 t correction CH200.Elmtc 	1785.95E 3101.114 3196.97C (Hartree): -382.1 A (Angs): 0.186009 0.057207 1.126498 0.674537 -0.397832 -0.892729 -0.730064 1.081714 -0.859065 1.997960 1.458940 0.276191	8 9 9 8 80 4044555 0.179724 -0.373761 -0.30306 0.417155 -0.361864 0.211247 0.170248 0.710223 -0.897583 0.224062 -1.304999	3055.0045 3159.7897
1484 3090 3162 Zero-poin HOCHCHCH2 ECUM062X/ Electroni Cartesian C C C C C 0 0 0 H H H H H H	.7002 .6026 .9384 t correction CH200.Elmtc coordinates 2.175965 0.978214 -0.06924 -1.324125 -1.901820 2.475422 0.73644 0.322422 -0.351103 -1.111006 -2.073764	1785.956 3101.114 3196.97C (Hartree): 0.1112 (Hartree): -382.1 A (Angs): 0.186009 0.057207 1.126498 0.674537 -0.397832 -0.89729 -0.730064 1.081714 -0.859065 1.997960 1.458940 0.276191 1.462124	8 9 9 8 80 4044555 0.179724 -0.373761 -0.303036 0.417155 -0.361864 0.211247 0.170248 0.710223 -0.897583 0.224062 -1.304999 1.408134 0.484559	3055.0045 3159.7897
1484 3090 3162 Zero-poin HOCHCHCH2 Electroni Cartesian C C C C C C C 0 0 0 H H H H H H H	.7002 .6026 .9384 t correction CH200.Elmtc cordinates 2.175963 0.978214 -0.06924 -1.324123 -1.901820 -2.954288 3.175990 2.475424 0.723644 0.322422 -0.351103 -1.111000 -2.073764 2.890411	1785.956 3101.114 3196.97C (Hartree): -382.1 A (Angs): 0.186009 0.057207 1.126498 0.674537 -0.397832 -0.397832 -0.397832 -0.397832 -0.397832 -0.397832 -0.397832 -0.397894 1.081714 -0.859065 1.997960 1.458940 0.276191 1.462124 -1.518371	8 9 9 8 8 80 4044555 0.179724 -0.373761 -0.30306 0.417155 -0.361864 0.211247 0.170248 0.710223 -0.897583 0.224062 -1.304999 1.408134 0.484559 -0.301936	3055.0045 3159.7897 3918.7962
1484 3090 3162 Zero-poin E(UM062X/ Electroni Cartesian C C C C C 0 0 0 H H H H H H H H H H H H	.7002 .6026 .9384 t correction CH200.Elmtc 	1785.956 3101.114 3196.97C (Hartree): -382.1 A (Angs): 0.186009 0.057207 1.126498 0.674537 -0.397832 -0.892729 -0.730064 1.081714 -0.859065 1.997960 1.458940 0.276191 1.462124 -1.518371 (GHz): 7.087060	8 9 9 8 80 4044555 0.179724 -0.373761 -0.303036 0.417155 -0.361864 0.211247 0.170248 0.710223 -0.897583 0.224062 -1.304999 1.408134 0.484559 -0.301936 0 1.0463600	3055.0045 3159.7897 3918.7962
1484 3090 3162 Zero-poin HOCHCHCH2 E(UM062X/ Electroni Cartesian C C C C C C C C C C U 0 0 0 H H H H H H H H H H H H H H H H	.7002 .6026 .8026 .9384 t correction CH200.Elmtc cordinates 2.175965 0.978214 -0.06924 -1.324122 -1.901820 0.73644 0.725428 3.175992 2.475424 0.723644 0.322422 -0.351105 -1.111000 -2.073764 1.csstants al harmonic	1785.956 3101.114 3196.97C (Hartree): -382.1 A (Angs): 0.186009 0.057207 1.126498 0.674537 -0.397832 -0.892729 -0.730064 1.081714 -0.859065 1.997960 1.458940 0.276191 1.462124 -1.518371 (GHz): 7.087060	8 9 9 8 80 4044555 0.179724 -0.373761 -0.303036 0.417155 -0.361864 0.211247 0.170248 0.710223 -0.897583 0.224062 -1.304999 1.408134 0.484559 -0.301936 0 1.0463600 :	3055.0045 3159.7897 3918.7962 0.9597700
1484 3090 3162 Zero-poin E(UM062X/ Electroni Cartesian C C C C C C C C C C C U 0 0 H H H H H H H H H H H Kotationa 49	.7002 .6026 .9384 t correction CH200.Elmtc cordinates 2.175963 0.978214 -0.06924 -1.324123 -1.901822 -2.95428 3.175990 2.475424 0.723644 0.322422 -0.351100 -1.111006 2.839411 l constants al harmonic .5994	1785.956 3101.114 3196.97C (Hartree): 0.1112 (Hartree): 0.1112 (Hartree): 0.1112 (Angs): 0.057207 1.126498 0.057207 1.126498 0.074537 -0.397832 -0.89729 -0.730064 1.081714 -0.859065 1.997960 1.458940 0.276191 1.462124 -1.518371 (GHz): 7.087060 frequencies (cm-1) 90.386	8 9 9 8 8 80 4044555 0.179724 -0.373761 -0.303036 0.417155 -0.361864 0.211247 0.170248 0.710223 -0.897583 0.224062 -1.304999 1.408134 0.484559 -0.301936 0 1.0463600 :	3055.0045 3159.7897 3918.7962 0.9597700 116.2541
1484 3090 3162 Zero-poin E(UM062X/ Electroni Cartesian C C C C C C 0 0 0 H H H H H H H H H H H	.7002 .6026 .9384 t correction CH200.Elmtc 	1785.956 3101.114 3196.97C (Hartree): -382.1 A (Angs): 0.186009 0.057207 1.126498 0.674537 -0.397832 -0.892729 -0.730064 1.081714 -0.859065 1.997960 1.458940 0.276191 1.462124 -1.518371 (GHz): 7.087060 frequencies (cm-1) 90.386 270.144	8 9 9 8 8 80 4044555 0.179724 -0.373761 -0.303036 0.417155 -0.361864 0.211247 0.170248 0.710223 -0.897583 0.224062 -1.304999 1.408134 0.484559 -0.301936 0 1.0463600 : 66	3055.0045 3159.7897 3918.7962 0.9597700 116.2541 329.0272
1484 3090 3162 Zero-poin HOCHCHCH2 ELECTONI Cartesian C C C C C C C C C C C C C C H H H H H	.7002 .6026 .9384 t correction CH200.Elmtc cordinates 2.175965 0.978214 -0.06924 -1.324125 -1.901820 2.475424 0.723645 0.322422 -0.351105 -2.954285 0.322422 -0.351105 -2.073764 2.890411 1 constants al harmonic .5994 .2059 .3809	1785.956 3101.114 3196.97C (Hartree): -382.1 A (Angs): 0.186009 0.057207 1.126498 0.674537 -0.397832 -0.892729 -0.730064 1.081714 -0.859065 1.997960 1.458940 0.276191 1.462124 -1.518371 (GHz): 7.087065 frequencies (cm-1) 90.388 270.140 452.897	8 9 8 8 80 4044555 0.179724 -0.373761 -0.303036 0.417155 -0.361864 0.211247 0.170248 0.710223 -0.897583 0.224062 -1.304999 1.408134 0.484559 -0.301936 0 1.0463600 :	3055.0045 3159.7897 3918.7962 0.9597700 116.2541 329.0272 546.4457
1484 3090 3162 Zero-poin HOCHCHCH2 ELECTONI Cartesian C C C C C C C C C C C C C C C C C C H H H H H H H H H H H H H H H H Sotationa 9 9396 570	.7002 .6026 .8026 .9384 t correction CH200.Elmtc coordinates 2.175965 0.978214 -0.06924 -1.324125 -1.901820 2.475424 0.72364 0.32422 -0.351100 -1.111006 2.073764 2.890411 l constants al harmonic .5994 .2059 .3809 .7131	1785.956 3101.114 3196.97C (Hartree): 0.1112 (Hartree): 0.1112 (Hartree): 0.1112 (Angs): 0.186009 0.057207 1.126498 0.674537 -0.397832 -0.89729 -0.730064 1.081714 -0.859065 1.997960 1.458940 0.276191 1.462124 -1.518371 (GHz): 7.087060 frequencies (cm-1) 90.385 270.14C 452.897 812.195	8 9 9 8 8 80 4044555 0.179724 -0.373761 -0.303036 0.417155 -0.361864 0.211247 0.170248 0.710223 -0.897583 0.224062 -1.304999 1.408134 0.484559 -0.301936 0 1.0463600 :	3055.0045 3159.7897 3918.7962 0.9597700 116.2541 329.0272 546.4457 856.0773
1484 3090 3162 Zero-poin E(UM062X/ Electroni Cartesian C C C C C C 0 0 0 H H H H H H H H H H H	.7002 .6026 .9384 t correction CH200.Elmtc 	1785.95E 3101.114 3196.97C (Hartree): 0.1112 (Hartree): 0.1112 (Hartree): 0.1112 (A (Angs): 0.186009 0.057207 1.126498 0.674537 -0.397832 -0.892729 -0.730064 1.081714 -0.859065 1.997960 1.462124 -1.518371 (GHz): 7.087060 frequencies (cm-1) 90.38E 270.14C 452.897 812.193 991.593	8 9 9 8 8 80 4044555 0.179724 -0.373761 -0.303036 0.417155 -0.361864 0.211247 0.170248 0.710223 -0.897583 0.224062 -1.304999 1.408134 0.484559 -0.301936 0 1.0463600 : 6 1 1 9 9	3055.0045 3159.7897 3918.7962 918.7962 0.9597700 116.2541 329.0272 546.4457 856.0773 1033.3265
1484 3090 3162 Zero-poin HOCHCHCH2 ECUM062X/ Electroni Cartesian C C C C C C C 0 0 0 H H H H H H H H H H	.7002 .6026 .9384 t correction CH200.Elmtc 	1785.956 3101.114 3196.97C (Hartree): 0.1112 (Hartree): -382.1 A (Angs): 0.186009 0.057207 1.126498 0.674537 -0.397832 -0.892729 -0.730064 1.081714 -0.859065 1.997960 1.458940 0.276191 1.462124 -1.518371 (GHz): 7.087066 frequencies (cm-1) 90.386 270.144 452.897 812.193 991.532 1125.634	8 9 9 8 80 4044555 0.179724 -0.373761 -0.303036 0.417155 -0.361864 0.211247 0.170248 0.710223 -0.897583 0.224062 -1.304999 1.408134 0.484559 -0.301936 00 1.0463600 : 1 1 9 9 4 8	3055.0045 3159.7897 3918.7962 918.7962 0.9597700 116.2541 329.0272 546.4457 856.0773 1033.3265 1160.3652
1484 3090 3162 Zero-poin HOCHCHCH2 E(UM062X/ Electroni Cartesian C C C C C C C C C C 0 0 0 H H H H H H H	.7002 .6026 .8026 .9384 t correction CH200.Elmtc coordinates 2.175965 0.978214 -0.06924 -1.324125 -1.901820 2.475422 0.725426 0.322422 -0.351100 -2.073764 2.890411 l constants al harmonic .5994 .2059 .3809 .7131 .8350 .2671 .06645	1785.956 3101.114 3196.97C (Hartree): 0.1112 (Hartree): -382.1 A (Angs): 0.186009 0.057207 1.126498 0.674537 -0.397832 -0.89729 -0.730064 1.081714 -0.859065 1.997960 1.458940 0.276191 1.462124 -1.518371 (GHz): 7.087060 frequencies (cm-1) 90.386 270.14C 452.897 812.195 991.593 1125.624 1246.073	8 9 8 8 80 4044555 0.179724 -0.373761 -0.303036 0.417155 -0.361864 0.211247 0.170248 0.710223 -0.897583 0.224062 -1.304999 1.408134 0.484559 -0.301936 0 1.0463600 : 1 1 9 4 8 8	3055.0045 3159.7897 3918.7962 918.7962 918.7962 116.2541 329.0272 546.4457 856.0773 1033.3265 1160.3652 1296.9406
1484 3090 3162 Zero-poin E(UM062X/ Electroni Cartesian C C C C C 0 0 0 H H H H H H H H H H H H	.7002 .6026 .9384 t correction CH200.Elmtc 	1785.95E 3101.114 3196.97C (Hartree): 0.1112 (Hartree): 0.1112 (Hartree): 0.1112 (A (Angs): 0.186009 0.057207 1.126498 0.674537 -0.397832 -0.892729 -0.730064 1.081714 -0.859065 1.997960 1.462124 -1.518371 (GHz): 7.087060 frequencies (cm-1) 90.388 270.140 452.897 812.193 991.553 1125.624 1246.073 1341.467	8 9 9 8 8 80 4044555 0.179724 -0.373761 -0.303036 0.417155 -0.361864 0.211247 0.170248 0.710223 -0.897583 0.224062 -1.304999 1.408134 0.484559 -0.301936 0 1.0463600 : 6 1 1 1 9 4 8 8 4	3055.0045 3159.7897 3918.7962 3918.7962 116.2541 329.0272 546.4457 856.0773 1033.3265 1160.3652 1296.9406 1365.5075
1484 3090 3162 Zero-poin HOCHCHCH2 ECUM062X/ Electroni Cartesian C C C C C C C C C C C C C U U U U H H H H	.7002 .6026 .8026 .9384 t correction CH200.Elmtc 	1785.956 3101.114 3196.97C (Hartree): 0.1112 (Hartree): 0.1112 (Hartree): -382.1 A (Angs): 0.186009 0.057207 1.126498 0.674537 -0.397832 -0.892729 -0.730064 1.081714 -0.859065 1.997960 1.458940 0.276191 1.462124 -1.518371 (GHz): 7.087066 frequencies (cm-1) 90.386 270.14C 452.897 812.193 991.593 1125.624 1246.073 1341.457 1414.160	8 9 9 8 80 4044555 0.179724 -0.373761 -0.303036 0.417155 -0.361864 0.211247 0.170248 0.710223 -0.897583 0.224062 -1.304999 1.408134 0.484559 -0.301936 00 1.0463600 : 4 8 8 8 8 8	3055.0045 3159.7897 3918.7962 918.7962 116.2541 329.0272 546.4457 856.0773 1033.3265 1160.3652 1296.9406 1365.5075 1472.0318
1484 3090 3162 Zero-poin HOCHCHCH2 ECUM062X/ Electroni Cartesian C C C C C C C C C C C C C C U U U U H H H H	.7002 .6026 .9384 t correction CH200.Elmtc 	1785.95E 3101.114 3196.97C (Hartree): 0.1112 (Hartree): 0.1112 (Hartree): 0.1112 (A (Angs): 0.186009 0.057207 1.126498 0.674537 -0.397832 -0.892729 -0.730064 1.081714 -0.859065 1.997960 1.462124 -1.518371 (GHz): 7.087060 frequencies (cm-1) 90.388 270.140 452.897 812.193 991.553 1125.624 1246.073 1341.467	8 9 9 8 80 4044555 0.179724 -0.373761 -0.303036 0.417155 -0.361864 0.211247 0.170248 0.710223 -0.897583 0.224062 -1.304999 1.408134 0.484559 -0.301936 00 1.0463600 : 4 8 8 8 8 8	3055.0045 3159.7897 3918.7962 3918.7962 116.2541 329.0272 546.4457 856.0773 1033.3265 1160.3652 1296.9406 1365.5075
1484 3090 3162 Zero-poin HOCHCHCH2 E(UM062X/ Electroni Cartesian C C C C C C C C C C C C C C C C C C C	.7002 .6026 .8026 .9384 t correction CH200.Elmtc 	1785.956 3101.114 3196.97C (Hartree): 0.1112 (Hartree): 0.1112 (Hartree): -382.1 A (Angs): 0.186009 0.057207 1.126498 0.674537 -0.397832 -0.892729 -0.730064 1.081714 -0.859065 1.997960 1.458940 0.276191 1.462124 -1.518371 (GHz): 7.087066 frequencies (cm-1) 90.386 270.14C 452.897 812.193 991.593 1125.624 1246.073 1341.457 1414.160	8 9 8 8 80 4044555 0.179724 -0.373761 -0.303036 0.417155 -0.361864 0.211247 0.170248 0.710223 -0.897583 0.224062 -1.304999 1.408134 0.484559 -0.301936 01.0463600 : 1.0463600 : 4.4 8 8 1.0463600 : 1.0463600 : 1.0463600 : 1.0463600 : 1.0463600 : 1.0463600 : 1.0463600 :	3055.0045 3159.7897 3918.7962 918.7962 116.2541 329.0272 546.4457 856.0773 1033.3265 1160.3652 1296.9406 1365.5075 1472.0318
1484 3090 3162 Zero-poin E(UM062X/ Electroni Cartesian C C C C C 0 0 0 H H H H H H H H H H H H	.7002 .6026 .8934 t correction CH200.Elmtc coordinates 2.175965 0.978214 -0.06924 -1.324125 -1.901820 2.475426 0.72364 0.72364 0.322422 -0.351103 -1.111000 -2.073764 2.890411 l constants al harmonic .5994 .2059 .3809 .7131 .8350 .2671 .0645 .3373 .77018 .0744	1785.956 3101.114 3196.97C (Hartree): 0.1112 (Hartree): -382.1 A (Angs): 0.186009 0.057207 1.126498 0.674537 -0.397832 -0.397832 -0.397832 -0.397832 -0.397832 -0.397832 -0.397832 -0.397832 -0.397832 -0.397832 -0.397832 -0.397832 -0.397832 -0.397832 -0.397832 -0.397832 -0.397832 -0.397832 -0.397832 -0.397832 -0.397832 -0.397832 -0.397832 -0.397832 -0.397832 -0.397832 -0.397832 -0.397832 -0.397832 -0.397832 -0.397832 -0.397832 -0.397832 -0.397832 -0.397832 -0.397832 -0.397832 -0.397832 -0.397832 -0.397832 -0.397832 -0.397832 -0.397832 -0.397832 -0.397832 -0.397832 -0.397832 -0.397832 -0.397832 -0.397832 -0.397832 -0.397832 -0.397832 -0.397832 -0.397832 -0.397832 -0.397832 -0.397832 -0.397832 -0.397832 -0.397832 -0.397832 -0.397832 -0.397832 -0.397832 -0.397832 -0.397832 -0.397832 -0.397832 -0.397832 -0.397832 -0.397832 -0.397832 -0.397832 -0.397832 -0.397832 -0.397832 -0.397832 -0.397832 -0.397832 -0.397832 -0.397832 -0.397832 -0.397832 -0.397832 -0.397832 -0.397832 -0.397832 -0.397832 -0.397832 -0.397832 -0.397832 -0.397832 -0.397832 -0.397832 -0.397832 -0.397832 -0.397832 -0.397842 -0.397842 -0.397842 -0.397842 -0.397842 -0.397842 -0.397842 -0.397842 -0.397842 -0.397842 -0.397842 -0.397842 -0.397842 -0.397842 -0.397842 -0.397842 -0.397842 -0.397842 -0.397842 -0.397842 -0.397842 -0.397842 -0.397842 -0.397842 -0.397842 -0.397842 -0.397842 -0.397842 -0.397842 -0.397842 -0.397842 -0.397842 -0.397842 -0.397842 -0.397842 -0.397842 -0.397842 -0.397842 -0.397842 -0.397842 -0.397842 -0.397842 -0.397842 -0.397842 -0.397842 -0.397842 -0.397842 -0.397842 -0.397842 -0.397842 -0.397842 -0.397842 -0.397842 -0.397842 -0.397842 -0.397842 -0.397842 -0.397842 -0.397842 -0.397842 -0.397842 -0.397842 -0.397842 -0.397842 -0.397842 -0.397842 -0.397842 -0.397842 -0.397842 -0.397842 -0.397842 -0.397842 -0.3978444 -0.3978444 -0.3978444 -0.3978444 -0.39784	8 9 9 8 8 80 4044555 0.179724 -0.373761 -0.303036 0.417155 -0.361864 0.211247 0.170248 0.710223 -0.897583 0.224062 -1.304999 1.408134 0.484559 -0.301936 0 1.0463600 : 6 1 1 1 9 4 8 8 4 8 1 0 0	3055.0045 3159.7897 3918.7962 918.7962 116.2541 329.0272 546.4457 856.0773 1033.3265 1160.3652 1296.9406 1365.5075 1472.0318 3060.7044
1484 3090 3162 Zero-poin HOCHCHCH2 E(UM062X/ C C C C C C C C C C C C C	.7002 .6026 .8026 .9384 t correction CH200.Elmtc c.cordinates 2.175963 0.978214 -0.069240 -1.324122 -1.901820 2.475424 0.732646 0.322422 -0.351103 -1.111000 -2.073764 2.83041 1 constants al harmonic .5994 .2059 .3809 .7131 1 constants al harmonic .5994 .2055 .3809 .7131 1 constants al harmonic .5994 .2055 .3809 .7131 .0645 .3373 .7018 .0744 .6154 .8735	1785.956 3101.114 3196.97C (Hartree): 0.1112 (Hartree): 0.1112 (Angs): 0.186009 0.057207 1.126498 0.674537 -0.397832 -0.892729 -0.730064 1.081714 -0.859065 1.997960 1.458940 0.276191 1.462124 -1.518371 (GHz): 7.087066 frequencies (cm-1) 90.386 270.14C 452.897 812.193 991.593 1125.624 1246.073 1341.457 1414.16C 1763.300 3109.244 3201.774	8 9 9 8 80 4044555 0.179724 -0.373761 -0.303036 0.417155 -0.361864 0.211247 0.170248 0.710223 -0.897583 0.224062 -1.304999 1.408134 0.484559 -0.301936 00 1.0463600 : 4 8 8 8 8 1 0 0 0 0 0 0 0 0 0 0 0 0 0	3055.0045 3159.7897 3918.7962 3918.7962 116.2541 329.0272 546.4457 1033.3265 1160.3652 1296.9406 1365.5075 1472.0318 3060.7044 3144.6216
1484 3090 3162 Zero-poin HOCHCHCH2 E(UM062X/ C C C C C C C C C C C C C	.7002 .6026 .8026 .9384 t correction CH200.Elmtc c.cordinates 2.175963 0.978214 -0.069240 -1.324122 -1.901820 2.475424 0.732646 0.322422 -0.351103 -1.111000 -2.073764 2.83041 1 constants al harmonic .5994 .2059 .3809 .7131 1 constants al harmonic .5994 .2055 .3809 .7131 1 constants al harmonic .5994 .2055 .3809 .7131 .0645 .3373 .7018 .0744 .6154 .8735	1785.95E 3101.114 3196.97C (Hartree): 0.1112 (Hartree): 0.1112 (Hartree): 0.1112 (A (Angs): 0.186009 0.057207 1.126498 0.674537 -0.397729 -0.730064 1.081714 -0.859065 1.997960 1.462124 -1.518371 (GHz): 7.087060 frequencies (cm-1) 90.388 270.14C 452.897 812.195 991.593 1125.624 1246.077 1341.457 1414.16C 1763.300 3100.244	8 9 9 8 80 4044555 0.179724 -0.373761 -0.303036 0.417155 -0.361864 0.211247 0.170248 0.710223 -0.897583 0.224062 -1.304999 1.408134 0.484559 -0.301936 00 1.0463600 : 4 8 8 8 8 1 0 0 0 0 0 0 0 0 0 0 0 0 0	3055.0045 3159.7897 3918.7962 3918.7962 116.2541 329.0272 546.4457 1033.3265 1160.3652 1296.9406 1365.5075 1472.0318 3060.7044 3144.6216
1484 3090 3162 Zero-poin E(UM062X/ Electroni Cartesian C C C C C 0 0 0 H H H H H H H H H H H H	.7002 .6026 .9384 t correction CH200.Elmtc 	1785.956 3101.114 3196.97C (Hartree): 0.1112 (Hartree): 0.1112 (Angs): 0.186009 0.057207 1.126498 0.674537 -0.397832 -0.892729 -0.730064 1.081714 -0.859065 1.997960 1.458940 0.276191 1.462124 -1.518371 (GHz): 7.087066 frequencies (cm-1) 90.386 270.14C 452.897 812.193 991.593 1125.624 1246.073 1341.457 1414.16C 1763.300 3109.244 3201.774	8 9 9 8 80 4044555 0.179724 -0.373761 -0.303036 0.417155 -0.361864 0.211247 0.170248 0.710223 -0.897583 0.224062 -1.304999 1.408134 0.484559 -0.301936 00 1.0463600 : 4 8 8 8 8 1 0 0 0 0 0 0 0 0 0 0 0 0 0	3055.0045 3159.7897 3918.7962 3918.7962 116.2541 329.0272 546.4457 1033.3265 1160.3652 1296.9406 1365.5075 1472.0318 3060.7044 3144.6216
1484 3090 3162 Zero-poin HOCHCHCH2 E(UM062X/ C C C C C C C C C C C C C	.7002 .6026 .8026 .9384 t correction CH200.Elmtc 	1785.956 3101.114 3196.97C (Hartree): 0.1112 (Hartree): 0.1112 (Angs): 0.186009 0.057207 1.126498 0.674537 -0.397832 -0.892729 -0.730064 1.081714 -0.859065 1.997960 1.458940 0.276191 1.462124 -1.518371 (GHz): 7.087066 frequencies (cm-1) 90.386 270.14C 452.897 812.193 991.593 1125.624 1246.073 1341.457 1414.16C 1763.300 3109.244 3201.774	8 9 9 8 80 4044555 0.179724 -0.373761 -0.303036 0.417155 -0.361864 0.211247 0.170248 0.710223 -0.897583 0.224062 -1.304999 1.408134 0.484559 -0.301936 00 1.0463600 : 4 8 8 8 8 1 0 0 0 0 0 0 0 0 0 0 0 0 0	3055.0045 3159.7897 3918.7962 918.7962 116.2541 329.0272 546.4457 856.0773 1033.3265 1160.3652 1296.3406 1365.5075 1472.0318 3060.7044 3146.6216
1484 3090 3162 Zero-poin HOCHCHCH2 E(UM062X/ Electroni Cartesian C C C C C C C C C C C C C C C C C C C	.7002 .6026 .8026 .9384 t correction CH200.Elmtc cordinates 2.175965 0.978214 -0.06924 -1.324122 -1.901820 0.73644 0.725428 3.175990 2.475424 0.723644 0.322422 -0.351105 -2.95428 3.175990 2.475424 0.723644 0.322422 -0.351105 -2.073764 2.890411 1.constants al harmonic .5994 .2059 .38309 .7131 .8350 .2671 .0645 .3373 .77018 .0744 .6154 .8735 t correction	1785.956 3101.114 3196.97C (Hartree): 0.1112 (Hartree): 0.1112 (Hartree): 0.1112 (Angs): 0.186009 0.057207 1.126498 0.674537 -0.397832 -0.89729 -0.730064 1.081714 -0.859065 1.997960 1.458940 0.276191 1.462124 -1.518371 (GHz): 7.087062 frequencies (cm-1) 90.388 270.140 452.897 812.193 991.593 1125.622 1246.073 1341.457 1414.166 1763.300 3109.244 3201.774 (Hartree): 0.1114	8 9 8 80 4044555 0.179724 -0.373761 -0.303036 0.417155 -0.361864 0.211247 0.170248 0.710223 -0.897583 0.224062 -1.304999 1.408134 0.484559 -0.301936 0 1.0463600 : 4 8 8 4 8 8 1 0 9 9 4 9 9 4 8 8 1 0 9 9 4 8 8 1 0 9 9 4 8 8 1 0 9 9 4 8 8 1 1 1 1 1 1 1 1 1 1 1 1 1	3055.0045 3159.7897 3918.7962 918.7962 116.2541 329.0272 546.4457 856.0773 1033.3265 1160.3652 1296.3406 1365.5075 1472.0318 3060.7044 3146.6216
1484 3090 3162 Zero-poin E(UM062X/ E)ectroni Cartesian C C C C C C C C C C C C C	.7002 .6026 .9384 t correction CH200.Elmtc 	1785.95E 3101.114 3196.97C (Hartree): 0.1112 (Hartree): 0.1112 (Hartree): 0.1112 (A (Angs): 0.186009 0.057207 1.126498 0.674537 -0.397729 -0.730064 1.081714 -0.859065 1.997960 1.462124 -1.518371 (GHz): 7.087060 frequencies (cm-1) 90.388 270.14C 452.897 812.195 991.593 1125.624 1246.077 1341.457 1414.16C 1763.300 3100.244 3201.774 (Hartree): -382.1	8 9 8 80 4044555 0.179724 -0.373761 -0.303036 0.417155 -0.361864 0.211247 0.170248 0.710223 -0.897583 0.224062 -1.304999 1.408134 0.484559 -0.301936 0 1.0463600 : 4 8 8 4 8 8 1 0 9 9 4 9 9 4 8 8 1 0 9 9 4 8 8 1 0 9 9 4 8 8 1 0 9 9 4 8 8 1 1 1 1 1 1 1 1 1 1 1 1 1	3055.0045 3159.7897 3918.7962 3918.7962 116.2541 329.0272 546.4457 1033.3265 1160.3652 1296.9406 1365.5075 1472.0318 3060.7044 3144.6216
1484 3090 3162 Zero-poin HOCHCHCH2 	.7002 .6026 .8026 .9384 t correction CH200.Elmtc 	1785.956 3101.114 3196.97C (Hartree): -382.1 A (Angs): 0.186009 0.057207 1.126498 0.674537 -0.397832 -0.892729 -0.730064 1.081714 -0.859065 1.997960 0.276191 1.458940 0.276191 1.462124 -1.518371 (GHz): 7.08706C frequencies (cm-1) 90.386 270.14C 452.897 812.193 991.593 1125.624 1246.073 1341.457 1414.16C 1763.300 3109.24C (Hartree): -382.1 A	8 9 8 80 4044555 0.179724 -0.373761 -0.303036 0.417155 -0.361864 0.211247 0.170248 0.710223 -0.897583 0.224062 -1.304999 1.408134 0.484559 -0.301936 0 1.0463600 : 4 8 8 4 8 8 1 0 9 9 4 9 9 4 8 8 1 0 9 9 4 8 8 1 0 9 9 4 8 8 1 0 9 9 4 8 8 1 1 1 1 1 1 1 1 1 1 1 1 1	3055.0045 3159.7897 3918.7962 918.7962 116.2541 329.0272 546.4457 856.0773 1033.3265 1160.3652 1296.3406 1365.5075 1472.0318 3060.7044 3146.6216
1484 3090 3162 Zero-poin HOCHCHCH2 E(UM062X/ Electroni Cartesian C C C C C C C C C C C C C	.7002 .6026 .9384 t correction CH200.Elmtc 	1785.956 3101.114 3196.97C (Hartree): -382.1 A (Angs): 0.186009 0.057207 1.126498 0.674537 -0.397832 -0.892729 -0.730064 1.081714 -0.859065 1.997960 1.458940 0.276191 1.462124 -1.518371 (GHz): 7.087066 frequencies (cm-1) 90.388 270.140 452.897 812.193 991.593 1125.622 1246.073 1341.457 1414.166 1763.300 3109.244 3201.774 (Hartree): -382.1 A (Angs):	8 9 8 80 4044555 0.179724 -0.373761 -0.303036 0.417155 -0.361864 0.211247 0.170248 0.710223 -0.897583 0.224062 -1.304999 1.408134 0.484559 -0.301936 0 1.0463600 : 4 8 8 4 4 8 8 1 0 0 99 4 3798496	3055.0045 3159.7897 3918.7962 918.7962 116.2541 329.0272 546.4457 856.0773 1033.3265 1160.3652 1296.3406 1365.5075 1472.0318 3060.7044 3146.6216

Cartestan	coordinates	(Augs):	
С	2.173117	0.167424	0.157258
C	0.970963	0.041464	-0.381228

C	-0.072376	1.111851	-0.290724	
C	-0.072376 -1.324757 -1.926112	0.656602 -0.388564 -0.874250	0.432221 -0.364734	
0	-2.984436	-0.974250	0.205234	
0	3.112428	-0.815310	0.071604	
Н	2 470110	1 065938	0.689801	
Н	0 724771	1.065938 -0.874854 1.978532 1.454522	-0 90/278	
Н	0.322664	1 078532	0.304276	
Н	-0.361053	1 454522	0.242455 -1.287458	
н	-1.105852	0.232019	1.411023	
н				
н	3.915968	1.451864 -0.547075	0.519265	
		z): 7.258110		0.9544000
		quencies (cm-1)		010011000
	.3622	91.455		114.8537
	.4182	259.3054		273.7506
	.7793	398.965		541.7653
	.7578	811.928		867.1642
	.9807	970.4569		1033.7417
1079	.4163	1128.470	7	1178.0868
1206	.8534	1237.134	3	1279.3676
1297	.4922	1339.960	2	1367.0724
1398	. 1003	1403.224	7	1471.8138
1500	.6779	1786.2808	3	3058.6410
3085	. 1347	3105.601	7	3145.9876
3164	.0356	3195.5698	3	3917.2662
Zero-poin	t correction (H	lartree): 0.11113	31	
HOCHCHCH2	CH200.Elpmc			
		lartree): -382.14	1031527	
Electroni	c state : 2-A			
Cartesian	coordinates (A	ngs):		
С	-1.716898	0.146092	-0.385021	
C	-0.768732	0.610804	0.416624	
C	0.428961	1.348511	-0.088900	
С	0.428961 1.742575 1.802244 1.259329 -2.823031	0.638342 -0.622303 -1.577483 -0.544588	0.211557	
0	1.802244	-0.622303	-0.477781	
0	1.259329	-1.577483	0.218050	
0	-2.823031	-0.544588	-0.015065	
Н	-1.686140	0.2003/0	-1.458048	
H	-0.834430	0.427859	1.485386	
H	0.348477	1.499505 2.339651	-1.166609	
н	0.496962 2.593005	2.339651	0.368448	
Н	2.593005	1.204843	-0.164387	
н	1.864156	0.433/81	1.2/4056	
		-0.701510	0.933953	
H			1 5500400	4 0000400
H Rotationa	l constants (GH	2.339651 1.204843 0.433781 -0.701510 (z): 4.6279400	1.5523400	1.2629400
Vibration	al harmonic fre	quencies (cm-1)		
Vibration 62	al harmonic fre .2880	quencies (cm-1) 96.075	7	108.9101
Vibration 62 193	al harmonic fre .2880 .1536	quencies (cm-1) 96.075 290.670	: 7 9	108.9101 350.8344
Vibration 62 193 422	al harmonic fre .2880 .1536 .9886	quencies (cm-1) 96.075 290.670 466.915	: 7 9 3	108.9101 350.8344 540.3184
Vibration 62 193 422 553	al harmonic fre .2880 .1536 .9886 .9728	quencies (cm-1) 96.075 290.6709 466.9158 824.187	: 7 9 3 1	108.9101 350.8344 540.3184 861.6162
Vibration 62 193 422 553 942	al harmonic fre .2880 .1536 .9886 .9728 .6393	quencies (cm-1) 96.075 290.6709 466.9154 824.187 983.811	: 7 9 3 1 1	108.9101 350.8344 540.3184 861.6162 993.8037
Vibration 62 193 422 553 942 1040	al harmonic fre .2880 .1536 .9886 .9728 .6393 .3522	quencies (cm-1) 96.075 290.6709 466.915 824.187 983.811 1132.595	: 7 9 3 1 1 1	108.9101 350.8344 540.3184 861.6162 993.8037 1164.1930
Vibration 62 193 422 553 942 1040 1225	al harmonic fre .2880 .1536 .9886 .9728 .6393 .3522 .5704	quencies (cm-1) 96.075 290.6709 466.9154 824.187 983.811 1132.595 1237.319	: 7 9 1 1 1 5	108.9101 350.8344 540.3184 861.6162 993.8037 1164.1930 1280.0041
Vibration 62 193 422 553 942 1040 1225 1318	al harmonic fre .2880 .1536 .9886 .9728 .6393 .3522 .5704 .0575	quencies (cm-1) 96.075 290.6700 466.9154 824.187 983.811 1132.595 1237.3194 1343.4105	: 7 9 1 1 1 5 9	108.9101 350.8344 540.3184 861.6162 993.8037 1164.1930 1280.0041 1360.5222
Vibration: 62 193 422 553 942 1040 1225 1318 1394	Al harmonic fre .2880 .1536 .9886 .9728 .6393 .3522 .5704 .0575 .6357	quencies (cm-1) 96.075 290.670 466.9154 824.187 983.811 1132.595 1237.319 1343.410 1413.137	: 7 9 1 1 1 5 9 1	$\begin{array}{c} 108.9101\\ 350.8344\\ 540.3184\\ 861.6162\\ 993.8037\\ 1164.1930\\ 1280.0041\\ 1360.5222\\ 1473.5582\end{array}$
Vibration: 62 193 422 553 942 1040 1225 1318 1394 1485	Al harmonic fre .2880 1536 .9886 .9728 .6393 .3522 .5704 .0575 .6357 .7583	quencies (cm-1) 96.075 290.670 466.915 824.187 983.811 1132.595 1237.319 1343.410 1413.137 1764.537	: 7 9 1 1 1 5 9 1 0	$\begin{array}{c} 108.9101\\ 350.8344\\ 540.3184\\ 861.6162\\ 993.8037\\ 1164.1930\\ 1280.0041\\ 1360.5222\\ 1473.5582\\ 3051.7259 \end{array}$
Vibration: 62 193 422 553 942 1040 1225 1318 1394 1485 3091	Al harmonic fre .2880 .1536 .9886 .9728 .6393 .3522 .5704 .0575 .6357 .7583 .9388	quencies (cm-1) 96.075 290.670; 466.915; 824.187 983.811; 1132.595; 1237.319 1343.410; 1413.137; 1764.537; 3105.8274	: 7 9 1 1 1 5 9 1 2 0 3	$\begin{array}{c} 108.9101\\ 350.8344\\ 540.3184\\ 861.6162\\ 993.8037\\ 1164.1930\\ 1280.0041\\ 1360.5222\\ 1473.5582\\ 3051.7259\\ 3154.9038 \end{array}$
Vibration. 62 193 422 553 942 1040 1225 1318 1394 1485 3091 3159	Al harmonic fre 2880 1536 9886 9728 6393 .3522 5704 0575 .6357 .7583 .9388 .3070	quencies (cm-1) 96.075 290.670; 466.915; 824.187; 983.811; 1132.595; 1237.319 1343.410; 1413.137; 1764.537( 3105.827; 3207.740)	: 7 9 1 1 1 5 9 1 1 0 3 3	$\begin{array}{c} 108.9101\\ 350.8344\\ 540.3184\\ 861.6162\\ 993.8037\\ 1164.1930\\ 1280.0041\\ 1360.5222\\ 1473.5582\\ 3051.7259 \end{array}$
Vibration. 62 193 422 553 942 1040 1225 1318 1394 1485 3091 3159	Al harmonic fre 2880 1536 9886 9728 6393 .3522 5704 0575 .6357 .7583 .9388 .3070	quencies (cm-1) 96.075 290.670; 466.915; 824.187 983.811; 1132.595; 1237.319 1343.410; 1413.137; 1764.537; 3105.8274	: 7 9 1 1 1 5 9 1 1 0 3 3	$\begin{array}{c} 108.9101\\ 350.8344\\ 540.3184\\ 861.6162\\ 993.8037\\ 1164.1930\\ 1280.0041\\ 1360.5222\\ 1473.5582\\ 3051.7259\\ 3154.9038 \end{array}$
Vibration. 62 193 422 553 942 1040 1225 1318 1394 1485 3091 3159 Zero-point	Al harmonic fre 2880 1536 9886 9728 6393 .3522 5704 0575 .6357 .7583 .9388 .3070	quencies (cm-1) 96.075 290.670; 466.915; 824.187; 983.811; 1132.595; 1237.319 1343.410; 1413.137; 1764.537( 3105.827; 3207.740)	: 7 9 1 1 1 5 9 1 1 0 3 3	$\begin{array}{c} 108.9101\\ 350.8344\\ 540.3184\\ 861.6162\\ 993.8037\\ 1164.1930\\ 1280.0041\\ 1360.5222\\ 1473.5582\\ 3051.7259\\ 3154.9038 \end{array}$
Vibration. 62 193 422 553 942 1040 1225 1318 1394 1485 3091 3159 Zero-poin HOCHCHCH2/	Al harmonic fre .2880 1536 .9728 .6393 .3522 .5704 .0575 .6357 .7583 .9388 .3070 t correction (H CH200.Elpmt	<pre>quencies (cm-1) 96.075' 290.670' 466.915' 824.187' 983.811' 1132.595' 1237.319' 1343.410' 1413.137' 1764.537' 3105.827' 3207.740' lartree): 0.1115'</pre>	: 7 9 1 1 1 5 9 1 1 0 3 5 5 3 4	$\begin{array}{c} 108.9101\\ 350.8344\\ 540.3184\\ 861.6162\\ 993.8037\\ 1164.1930\\ 1280.0041\\ 1360.5222\\ 1473.5582\\ 3051.7259\\ 3154.9038 \end{array}$
Vibration. 62 193 422 553 942 1040 1225 1318 1394 1485 3091 3159 Zero-poin: HOCHCHCH2: E(UM062X/.	Al harmonic fre 2880 .1536 .9886 .9728 .6393 .3522 .5704 .0575 .6357 .7583 .3070 t correction (H CH200.Elpmt CH200.Elpmt	quencies (cm-1) 96.075 290.670; 466.915; 824.187; 983.811; 1132.595; 1237.319 1343.410; 1413.137; 1764.537( 3105.827; 3207.740)	: 7 9 1 1 1 5 9 1 1 0 3 5 5 3 4	$\begin{array}{c} 108.9101\\ 350.8344\\ 540.3184\\ 861.6162\\ 993.8037\\ 1164.1930\\ 1280.0041\\ 1360.5222\\ 1473.5582\\ 3051.7259\\ 3154.9038 \end{array}$
Vibration. 62 193 422 553 942 1040 1225 1318 1394 1485 3091 3159 Zero-poin: HOCHCHCH22 ECUM062X/ Electroni	Al harmonic fre 2880 .1536 .9886 .9728 .6393 .3522 .5704 .0575 .6357 .7583 .9388 .3070 t correction (H CH200.Elpmt Aug-CC-pVT2) (H c state : 2-A	<pre>quencies (cm-1) 96.075 290.670; 466.915; 824.187; 983.811; 1132.595; 1237.3194 1343.4100 1413.137; 1764.537( 3105.827( 3207.7400 artree): 0.1115;</pre>	: 7 9 1 1 1 5 9 1 1 0 3 5 5 3 4	$\begin{array}{c} 108.9101\\ 350.8344\\ 540.3184\\ 861.6162\\ 993.8037\\ 1164.1930\\ 1280.0041\\ 1360.5222\\ 1473.5582\\ 3051.7259\\ 3154.9038 \end{array}$
Vibration. 62 193 422 553 942 1040 1225 1318 1394 1485 3091 3159 Zero-poin: HOCHCHCH2/ Electroni. Cartesian	Al harmonic fre .2880 .1536 .9886 .9728 .6393 .3522 .5704 .0575 .6357 .7583 .9388 .3070 t correction (H CH200.Elpmt 	<pre>quencies (cm-1) 96.075' 290.670; 466.915; 824.187; 983.811: 1132.595; 1237.319! 1343.410; 1413.137; 1764.537' 3105.827; 3207.740; lartree): 0.1115; lartree): -382.1; ngs):</pre>	: 7 9 1 1 5 9 1 0 3 3 3 4 3829904	$\begin{array}{c} 108.9101\\ 350.8344\\ 540.3184\\ 861.6162\\ 993.8037\\ 1164.1930\\ 1280.0041\\ 1360.5222\\ 1473.5582\\ 3051.7259\\ 3154.9038 \end{array}$
Vibration. 62 193 422 553 942 1040 1225 1318 1394 1485 3091 3159 Zero-poin HOCHCHCH22/ Electroni Cartesian C	Al harmonic fre 2880 .1536 .9886 .9886 .6393 .3522 .5704 .0575 .6357 .7583 .9388 .3070 t correction (H CH200.Elpmt 	<pre>quencies (cm-1)</pre>	7 9 1 1 5 9 1 5 9 3 3 3 3 3 4 3 8 2 9 9 4 3 8 2 9 9 4 3 6 5 5 9 4 3 4 3 4 3 4 3 4 3 4 3 4 3 4 3 4 5 5 5 5	$\begin{array}{c} 108.9101\\ 350.8344\\ 540.3184\\ 861.6162\\ 993.8037\\ 1164.1930\\ 1280.0041\\ 1360.5222\\ 1473.5582\\ 3051.7259\\ 3154.9038 \end{array}$
Vibration. 62 193 422 553 942 1040 1225 1318 1394 1485 3091 3159 Zero-poin: HOCHCHCH2 Electronic Cartesian C	Al harmonic fre 2880 .1536 .9886 .9728 .6393 .3522 .5704 .0575 .6357 .7583 .3070 t correction (H CH200.Elpmt CH200.Elpmt Aug-CC-pVT2) (H c state : 2-A coordinates (A 1.679246 0.765612	<pre>quencies (cm-1) 96.075 290.670; 466.915; 824.187 983.811; 1132.595; 1237.3194 1343.4104 1413.137 1764.5376 3105.8277 3207.7404 3105.8277 3207.7404 3105.8277 3207.7404 3105.8273 3207.7404 3105.8273 3207.7404 3105.8273 3207.7404 3105.8273 3207.7404 3105.8273 3207.7404 3105.8273 3207.7404 3207.7404 3207.7404 3207.7404 3207.7404 3207.7404 3207.7404 3207.7404 3207.7404 3207.7404 3207.7404 3207.7404 3207.7404 3207.7404 3207.7404 3207.7404 3207.7404 3207.7404 3207.7404 3207.7404 3207.7404 3207.7404 3207.7404 3207.7404 3207.7404 3207.7404 3207.7404 3207.7404 3207.7404 3207.7404 3207.7404 3207.7404 3207.7404 3207.7404 3207.7404 3207.7404 3207.7404 3207.7404 3207.7404 3207.7404 3207.7404 3207.7404 3207.7404 3207.7404 3207.7404 3207.7404 3207.7404 3207.7404 3207.7404 3207.7404 3207.7404 3207.7404 3207.7404 3207.7404 3207.7404 3207.7404 3207.7404 3207.7404 3207.7404 3207.7404 3207.7404 3207.7404 3207.7404 3207.7404 3207.7404 3207.7404 3207.7404 3207.7404 3207.7404 3207.7404 3207.7404 3207.7404 3207.7404 3207.7404 3207.7404 3207.7404 3207.7404 3207.7404 3207.7404 3207.7404 3207.7404 3207.7404 3207.7404 3207.7404 3207.7404 3207.7404 3207.7404 3207.7404 3207.7404 3207.7404 3207.7404 3207.7404 3207.7404 3207.7404 3207.7404 3207.7404 3207.7404 3207.7404 3207.7404 3207.7404 3207.7404 3207.7404 3207.7404 3207.7404 3207.7404 3207.7404 3207.7404 3207.7404 3207.7404 3207.7404 3207.7404 3207.7404 3207.7404 3207.7404 3207.7404 3207.7404 3207.7404 3207.7404 3207.7404 3207.7404 3207.7404 3207.7404 3207.7404 3207.7404 3207.7404 3207.7404 3207.7404 3207.7404 3207.7404 3207.7404 3207.7404 3207.7404 3207.7404 3207.7404 3207.7404 3207.7404 3207.7404 3207.7404 3207.7404 3207.7404 3207.7404 3207.7404 3207.7404 3207.7404 3207.7404 3207.7404 3207.7404 3207.7404 3207.7404 3207.7404 3207.7404 3207.7404 3207.7404 3207.7404 3207.7404 3207.7404 3207.7404 3207.7404 3207.7404 3207.7404 3207.7404 3207.7404 3207.7404 3207.7404 3207.7404 3207.7404 3207.7404 3207.7404 3207.7404 3207.7404 3207.7404 3207.7404 3207.7404 3207.7404 3207.7404 3207.7404 3207</pre>	7 9 3 1 1 5 9 9 1 0 3 3 3 3 4 3 8 29904 0.354616 -0.412719	$\begin{array}{c} 108.9101\\ 350.8344\\ 540.3184\\ 861.6162\\ 993.8037\\ 1164.1930\\ 1280.0041\\ 1360.5222\\ 1473.5582\\ 3051.7259\\ 3154.9038 \end{array}$
Vibration. 62 193 422 553 942 1040 1225 1318 1394 1485 3091 3159 Zero-poin: HOCHCHCH2/ Electroni Cartesian C C	Al harmonic fre .2880 .1536 .9886 .9728 .6393 .3522 .5704 .0575 .6357 .7583 .9388 .3070 t correction (H CH200.Elpmt 	<pre>quencies (cm-1) 96.075 290.670; 466.915; 824.187; 983.811; 1132.595; 1237.319 1343.410; 1413.137; 1764.537( 3105.827; 3207.740; lartree): 0.1115; lartree): -382.1; ngs): 0.110683 0.682938 1.353033</pre>		$\begin{array}{c} 108.9101\\ 350.8344\\ 540.3184\\ 861.6162\\ 993.8037\\ 1164.1930\\ 1280.0041\\ 1360.5222\\ 1473.5582\\ 3051.7259\\ 3154.9038 \end{array}$
Vibration. 62 193 422 553 942 1040 1225 1318 1394 1485 3091 3159 Zero-poin: HOCHCHCH22 Electronic Cartesian C C C C	Al harmonic fre 2880 .1536 .9886 .9728 .6393 .3522 .5704 .0575 .6357 .7583 .9388 .3070 t correction (H CH200.Elpmt CH200.Elpmt CH200.Elpmt 	<pre>quencies (cm-1)</pre>	7 3 1 1 5 5 3 4 3829904 0.354616 -0.412719 0.142140 -0.199469	$\begin{array}{c} 108.9101\\ 350.8344\\ 540.3184\\ 861.6162\\ 993.8037\\ 1164.1930\\ 1280.0041\\ 1360.5222\\ 1473.5582\\ 3051.7259\\ 3154.9038 \end{array}$
Vibration. 62 193 422 553 942 1040 1225 1318 1394 1485 3091 3159 Zero-poin HOCHCHCH2 Electronic Cartesian C C C 0	Al harmonic fre 2880 .2880 .1536 .9928 .6393 .3522 .5704 .0575 .6357 .7583 .3070 t correction (H CH200.Elpmt CH200.Elpmt CH200.Elpmt Aug-CC-pVT2) (H c state : 2-A coordinates (A 1.679246 0.765612 -0.448739 -1.743553 -1.783544	<pre>quencies (cm-1)</pre>	7 9 3 1 1 5 5 9 1 0 3 3 5 3 4 3 8 29904 0.354616 -0.412719 0.142140 -0.199469 0.461241	$\begin{array}{c} 108.9101\\ 350.8344\\ 540.3184\\ 861.6162\\ 993.8037\\ 1164.1930\\ 1280.0041\\ 1360.5222\\ 1473.5582\\ 3051.7259\\ 3154.9038 \end{array}$
Vibration. 62 193 422 553 942 1040 1225 1318 1394 1485 3091 3159 Zero-poin: HOCHCHCH2/ Electroni Cartesian C C C 0 0	Al harmonic fre 2880 .2880 .1536 .9728 .6393 .3522 .5704 .0575 .6357 .7583 .3070 t correction (H CH200.Elpmt Aug-CC-pVTZ) (H c state : 2-A coordinates (A 1.679246 0.765612 -0.448739 -1.743553 -1.783544 -1.236397	<pre>quencies (cm-1) 96.075' 290.670; 466.915' 824.187' 983.811: 1132.595' 1237.3194 1343.4100 1413.137' 1764.537' 3207.7400 lartree): 0.1115; artree): -382.1; ngs): 0.110683 0.622938 1.353033 0.626339 -0.650949 -1.586352</pre>	7 9 3 1 1 5 9 1 1 5 9 1 1 5 9 1 1 5 9 1 1 5 9 1 1 5 9 1 1 5 9 9 1 1 5 9 9 1 1 1 5 9 9 1 1 1 5 9 9 1 1 5 9 9 1 1 5 9 9 1 1 5 9 9 1 1 5 9 9 1 1 5 9 9 1 1 5 9 9 1 1 5 9 9 1 1 5 9 9 1 1 1 5 9 9 1 1 1 1 5 5 5 5 5 5 1 1 1 1 1 1 1 1 1 1 1 1 1	$\begin{array}{c} 108.9101\\ 350.8344\\ 540.3184\\ 861.6162\\ 993.8037\\ 1164.1930\\ 1280.0041\\ 1360.5222\\ 1473.5582\\ 3051.7259\\ 3154.9038 \end{array}$
Vibration. 62 193 422 553 942 1040 1225 1318 1394 1485 3091 3159 Zero-poin: HOCHCHCH22 Electroni. Cartesian C C C C C C 0 0	Al harmonic fre 2880 .1536 .9886 .9728 .6393 .3522 .5704 .0575 .6357 .7583 .9388 .3070 t correction (H CH200.Elpmt CH200.Elpmt CH200.Elpmt CH200.Elpmt CH200.Elpmt .1679246 0.765612 -0.448739 -1.743553 -1.783544 -1.236397 2.781777	<pre>quencies (cm-1)</pre>	7 3 1 1 5 3 4 3 3 3 3 3 3 3 3 3 3 3 3 4 3 3 3 4 3 3 4 3 3 4 3 3 4 3 4 3 4 3 4 3 4 3 4 3 4 3 4 3 4 3 4 3 4 3 4 3 4 3 4 3 4 3 4 3 4 5 5 5 5 5 5 5 5 5 5 5 5 5	$\begin{array}{c} 108.9101\\ 350.8344\\ 540.3184\\ 861.6162\\ 993.8037\\ 1164.1930\\ 1280.0041\\ 1360.5222\\ 1473.5582\\ 3051.7259\\ 3154.9038 \end{array}$
Vibration. 62 193 422 553 942 1040 1225 1318 1394 1485 3091 3159 Zero-poin HOCHCHCH2: Electronic Cartesian C C C C C C C C C C C C C C C C C C C	Al harmonic fre 2880 .2880 .1536 .9886 .9728 .6393 .3522 .5704 .0575 .6357 .7583 .9388 .3070 t correction (H CH200.Elpmt CH200.Elpmt Aug-CC-pVT2) (H c state : 2-A coordinates (A 1.679246 0.765612 -0.448739 -1.743553 -1.783544 -1.236397 2.781777 1.592392	<pre>quencies (cm-1)</pre>	7 7 3 1 1 5 9 1 1 5 9 1 1 5 9 1 1 5 9 1 1 5 9 1 1 5 9 1 1 5 9 1 1 5 9 1 1 5 9 1 1 5 9 1 1 5 9 1 1 5 9 1 1 5 9 1 1 5 9 1 1 5 5 9 1 1 5 5 9 1 1 5 5 5 3 3 3 3 3 3 3 3 3 3 3 3 3	$\begin{array}{c} 108.9101\\ 350.8344\\ 540.3184\\ 861.6162\\ 993.8037\\ 1164.1930\\ 1280.0041\\ 1360.5222\\ 1473.5582\\ 3051.7259\\ 3154.9038 \end{array}$
Vibration. 62 193 422 553 942 1040 1225 1318 1394 1485 3091 3159 Zero-poin. HOCHCHCH2 Electroni. Cartesian C C C C 0 0 H H	Al harmonic fre 2880 1536 99886 9728 6393 3522 5704 0575 6357 7583 9388 3070 t correction (H CH200.Elpmt Aug-CC-pVT2) (H CH200.Elpmt Aug-CC-pVT2) (H c state : 2-A coordinates (A 1.679246 0.765612 -0.448739 -1.743553 -1.743554 -1.236397 2.781777 1.592392 0.886845	<pre>quencies (cm-1) 96.075' 290.670; 466.915' 824.187' 983.811: 1132.595' 1237.3194 1343.4100 1413.137' 1764.537( 3105.827' 3207.7400 1477400 1477400 1477400 141550 3207.7400 141550 141550 141550 141550 141550 141550 141550 141550 141550 141550 141550 141550 141550 141550 141550 141550 141550 141550 141550 141550 141550 141550 141550 141550 141550 141550 141550 141550 141550 141550 141550 141550 141550 141550 141550 141550 141550 141550 141550 141550 141550 141550 141550 141550 141550 141550 141550 141550 141550 141550 141550 141550 141550 141550 141550 141550 141550 141550 141550 141550 141550 141550 141550 141550 141550 141550 141550 141550 141550 141550 141550 141550 141550 141550 141550 141550 141550 141550 141550 141550 141550 141550 141550 141550 141550 141550 141550 141550 141550 141550 141550 141550 141550 141550 141550 141550 141550 141550 141550 141550 141550 141550 141550 141550 141550 141550 141550 141550 141550 141550 141550 141550 141550 141550 141550 141550 141550 141550 141550 141550 141550 141550 141550 141550 141550 141550 141550 141550 141550 141550 141550 141550 141550 141550 141550 141550 141550 141550 141550 141550 141550 141550 141550 141550 141550 141550 141550 141550 141550 141550 141550 141550 141550 141550 141550 141550 141550 141550 141550 141550 141550 141550 141550 141550 141550 141550 141550 141550 141550 141550 141550 141550 141550 141550 141550 141550 141550 141550 141550 141550 141550 141550 141550 141550 141550 141550 141550 141550 141550 141550 141550 141550 141550 141550 141550 141550 141550 141550 141550 141550 141550 141550 141550 141550 141550 141550 141550 141550 141550 141550 141550 141550 141550 141550 141550 141550 141550 141550 141550 141550 141550 141550 141550 141550 141550 141550 141550 141550 141550 1415500 1415500 1415500 1415500 1415500 1415500 1415500 1415500 1415500 1415500 14155000 14155000 141550000000000</pre>	7 9 3 1 1 5 9 1 1 5 9 1 1 5 9 1 1 5 9 1 1 5 9 1 1 5 9 1 1 5 9 1 1 5 9 1 1 5 9 1 1 5 9 1 1 5 9 1 1 5 9 1 1 5 9 1 1 5 9 1 1 5 9 1 1 5 9 1 1 5 5 5 5 5 5 5 5 5 5 5 5 5	$\begin{array}{c} 108.9101\\ 350.8344\\ 540.3184\\ 861.6162\\ 993.8037\\ 1164.1930\\ 1280.0041\\ 1360.5222\\ 1473.5582\\ 3051.7259\\ 3154.9038 \end{array}$
Vibration. 62 193 422 553 942 1040 1225 1318 1394 1485 3091 3159 Zero-poin: HOCHCHCH22 Electroni Cartesian C C C C C C C C C C H H H	Al harmonic fre 2880 .1536 .9886 .9886 .9728 .6393 .3522 .5704 .0575 .6357 .7583 .9388 .3070 t correction (H CH200.Elpmt CH200.Elpmt CH200.Elpmt CH200.Elpmt CH200.Elpmt .1.679246 0.765612 -0.448739 -1.743553 -1.783544 -1.286397 2.781777 1.592392 0.886845 -0.374506	<pre>quencies (cm-1) 96.075' 290.670; 466.915; 824.187' 983.811: 1132.595; 1237.319! 1343.410; 1413.137' 1764.537' 3105.827' 3207.740; lartree): 0.1115; 0.110683 0.632938 1.353033 0.626339 -0.650949 -1.586352 -0.496873 0.106015 0.636445 1.436458</pre>	7 3 1 1 5 3 4 3 3 3 3 3 3 3 3 3 3 3 3 3	$\begin{array}{c} 108.9101\\ 350.8344\\ 540.3184\\ 861.6162\\ 993.8037\\ 1164.1930\\ 1280.0041\\ 1360.5222\\ 1473.5582\\ 3051.7259\\ 3154.9038 \end{array}$
Vibration. 62 193 422 553 942 1040 1225 1318 1394 1485 3091 3159 Zero-poin HOCHCHCH2 Electronic Cartesian C C C C C C C C C C H H H H	Al harmonic fre 2880 .1536 .9886 .99728 .6393 .3522 .5704 .0575 .6357 .7583 .3070 t correction (H CH200.Elpmt CH200.Elpmt CH200.Elpmt CH200.Elpmt Aug-CC-pVT2) (H c state : 2-A coordinates (A 1.679246 0.765612 -0.448739 -1.743553 -1.783544 -1.236397 2.781777 1.592392 0.886845 -0.374506 -0.541797	<pre>quencies (cm-1) 96.075' 290.670; 466.915' 824.187' 983.811: 1132.595' 1237.319! 1343.410! 1413.137' 1764.537' 3105.827' 3207.740! artree): -382.13' ngs): 0.110683 0.682938 1.353033 0.626339 -0.650949 -1.586352 -0.496873 0.106015 0.636445 1.436458 2.369393</pre>	7 7 3 1 1 5 5 9 1 1 5 5 3 3 3 3 3 3 3 3 3 3 3 3 3	$\begin{array}{c} 108.9101\\ 350.8344\\ 540.3184\\ 861.6162\\ 993.8037\\ 1164.1930\\ 1280.0041\\ 1360.5222\\ 1473.5582\\ 3051.7259\\ 3154.9038 \end{array}$
Vibration. 62 193 422 553 942 1040 1225 1318 1394 1485 3091 3159 Zero-poin. HOCHCHCH22 Electroni. Cartesian C C C C C C C C C H H H H H	Al harmonic fre 2880 .2880 .1536 .9728 .6393 .3522 .5704 .0575 .6357 .7583 .3070 t correction (H CH200.Elpmt .3070 t correction (H CH200.Elpmt .3070 t correction (H CH200.Elpmt .3070 t correction (H CH200.Elpmt .3070 t correction (H CH200.Elpmt .3070 t correction (H CH200.Elpmt .3070 t cordinates (A 1.679246 0.765612 -0.448739 -1.743553 -1.783544 -1.236397 2.781777 1.592392 0.886845 -0.374506 -0.541797 -2.611147	<pre>quencies (cm-1)</pre>		$\begin{array}{c} 108.9101\\ 350.8344\\ 540.3184\\ 861.6162\\ 993.8037\\ 1164.1930\\ 1280.0041\\ 1360.5222\\ 1473.5582\\ 3051.7259\\ 3154.9038 \end{array}$
Vibration. 62 193 422 553 942 1040 1225 1318 1394 1485 3091 3159 Zero-poin HOCHCHCH2 Electronin Cartesian C C C C C C C C C UM062X/ Electroni C C C C C C C C C C H H H H H H	Al harmonic fre 2880 .1536 .9886 .99728 .6393 .3522 .5704 .0575 .6357 .7583 .9388 .3070 t correction (H CH200.Elpmt CH200.Elpmt CH200.Elpmt CH200.Elpmt .1743553 -1.783544 -1.236397 2.761777 1.592392 0.886845 -0.374506 -0.541797 -2.611147 -1.844907	<pre>quencies (cm-1)</pre>	7 3 1 1 5 3 4 3 3 3 3 3 3 3 3 3 3 3 3 3	$\begin{array}{c} 108.9101\\ 350.8344\\ 540.3184\\ 861.6162\\ 993.8037\\ 1164.1930\\ 1280.0041\\ 1360.5222\\ 1473.5582\\ 3051.7259\\ 3154.9038 \end{array}$
Vibration. 62 193 422 553 942 1040 1225 1318 1394 1485 3091 3159 Zero-poin HOCHCHCH2: Electroni. Cartesian C C C C C C C C C C C C C C C C C C C	Al harmonic fre 2880 .1536 .9886 .9728 .6393 .3522 .5704 .0575 .6357 .7583 .9388 .3070 t correction (H CH200.Elpmt CH200.Elpmt CH200.Elpmt CH200.Elpmt CH200.Elpmt 	<pre>quencies (cm-1)</pre>		108.9101 350.8344 540.3184 861.6162 993.8037 1164.1930 1280.0041 1360.5222 1473.5582 3051.7259 3154.9038 3860.3590
Vibration: 62 193 422 553 942 1040 1225 1318 1394 1485 3091 3159 Zero-poin: HOCHCHCH2: Electroni: Cartesian C C C C C C C C C C C C C C C C C C C	Al harmonic fre 2880 .2880 .1536 .9728 .6393 .3522 .5704 .0575 .6357 .7583 .3070 t correction (H CH200.Elpmt CH200.Elpmt CH200.Elpmt CH200.Elpmt .3070 t correction (H CH200.Elpmt .3070 t correction (H CH200.Elpmt .3070 t correction (H CH200.Elpmt .3070 t correction (H CH200.Elpmt .3070 t correction (H .3280 .3070 .3283 .3070 .3283 .3070 .3283 .3070 .3283 .3070 .3283 .3070 .3283 .3070 .3283 .3070 .3283 .3070 .3283 .3070 .3283 .3070 .3283 .3070 .3283 .3070 .3283 .3070 .3283 .3070 .3283 .3070 .3283 .3070 .3283 .3070 .3283 .3070 .3283 .3070 .3283 .3070 .3283 .3070 .3283 .3070 .3283 .3070 .3283 .3070 .3283 .3070 .3283 .3070 .3283 .3070 .3283 .3283 .3283 .3283 .3283 .3283 .3283 .3283 .3283 .3283 .3283 .3283 .3283 .3283 .3283 .3283 .3283 .3283 .3283 .3283 .3283 .3283 .3283 .3283 .3283 .3283 .3283 .3283 .3283 .3283 .3283 .3283 .3283 .3283 .3283 .3283 .3283 .3283 .3283 .3283 .3283 .3283 .3283 .3283 .3283 .3283 .3283 .3283 .3283 .3283 .3283 .3283 .3283 .3283 .3283 .3283 .3283 .3283 .3283 .3283 .3283 .3283 .3283 .3283 .3283 .3283 .3283 .3283 .3283 .3283 .3283 .3283 .3283 .3283 .3283 .3283 .3283 .3283 .3283 .3283 .3283 .3283 .3283 .3283 .3283 .3283 .3283 .3283 .3283 .3283 .3283 .3283 .3283 .3283 .3283 .3283 .3283 .3283 .3283 .3283 .3283 .3283 .3283 .3283 .3283 .3283 .3283 .3283 .3283 .3283 .3283 .3283 .3283 .3283 .3283 .3283 3283 3283 3283 3283 3283 3283 3283 3283 3283 3283 3283 3283 3283 3283 3283 3283 3283 3283 3283 3283 3283 3283 3283 3283 3283 3283 3283 3283 3283 3283 3283 3283 3283 3283 3283 3283 3283 3283 3283 3283 3283 3283 3283 3283 3283 3283 3283 3283 3283 3283 3283 3283 3283 3283 3283 3283 3283 3283 3283 3283 3283 3283 3283 32	<pre>quencies (cm-1)</pre>	7 7 9 3 1 1 5 9 1 1 5 9 1 1 5 9 1 1 5 9 1 1 5 9 1 1 0 3 3 3 3 3 3 3 3 3 3 3 3 3	108.9101 350.8344 540.3184 861.6162 993.8037 1164.1930 1280.0041 1360.5222 1473.5582 3051.7259 3154.9038 3860.3590
Vibration: 62 193 422 553 942 1040 1225 1318 1394 1485 3091 3159 Zero-poin: Electroni: Cartesian C C C C C C C C C C C C C C C C C C C	Al harmonic free 2880 .1536 .9886 .9886 .9728 .6393 .3522 .5704 .0575 .6357 .7583 .9388 .3070 t correction (H CH200.Elpmt CH200.Elpmt CH200.Elpmt CH200.Elpmt CH200.Elpmt .1.679246 0.765612 -0.448739 -1.743553 -1.783544 -1.286397 2.781777 1.592392 0.886845 -0.374506 -0.541797 -2.611147 -1.844907 3.283043 l constants (GH al harmonic free	<pre>quencies (cm-1)</pre>		108.9101 350.8344 540.3184 861.6162 993.8037 1164.1930 1280.0041 1360.5222 3051.7259 3154.9038 3860.3590
Vibration. 62 193 422 553 942 1040 1225 1318 1394 1485 3091 3159 Zero-poin HOCHCHCH2 C C C C C C C C C C C C C C C C	Al harmonic fre 2880 .1536 .9886 .9886 .9728 .6393 .3522 .5704 .0575 .6357 .7583 .3070 t correction (H CH200.Elpmt CH200.Elpmt CH200.Elpmt CH200.Elpmt CH200.Elpmt CH200.Elpmt .743553 -1.783544 .1.679246 0.765612 -0.448739 -1.743553 -1.783544 -1.236397 2.781777 1.592392 0.886845 -0.374506 -0.541797 -2.611147 -1.844907 3.283043 l constants (GH al harmonic fre .7528	<pre>quencies (cm-1)</pre>		108.9101 350.8344 540.3184 861.6162 993.8037 1164.1930 1280.0041 1360.5222 1473.5582 3051.7259 3154.9038 3860.3590
Vibration: 62 193 422 553 942 1040 1225 1318 1394 1485 3091 3159 Zero-poin: HOCHCHCH2: Electroni: Cartesian C C C C C C C C C C C C C C C C C C C	Al harmonic fre 2880 .2880 .92880 .9728 .6393 .3522 .5704 .0575 .6357 .7583 .3070 t correction (H CH200.Elpmt CH200.Elpmt CH200.Elpmt CH200.Elpmt CH200.Elpmt .3070 t correction (H CH200.Elpmt .3070 t correction (H CH200.Elpmt .3070 t correction (H CH200.Elpmt .3070 t correction (H .3388 .3070 t correction (H .3388 .3070 t correction (H .3388 .3070 t correction (H .3388 .3070 t correction (H .3388 .3070 t correction (H .3388 .3070 t correction (H .3388 .3070 .3280 .3386 .3375 .3523 .3523 .3523 .3523 .3523 .3523 .3523 .3523 .3523 .3523 .3523 .3523 .3523 .3523 .3523 .3523 .3523 .3523 .3523 .3523 .3523 .3523 .3523 .3523 .3523 .3523 .3523 .3523 .3523 .3523 .3523 .3523 .3523 .3523 .3523 .3523 .3523 .3523 .3523 .3523 .3523 .3523 .3523 .3523 .3523 .3523 .3523 .3523 .3523 .3523 .3523 .3523 .3523 .3523 .3523 .3523 .3523 .3523 .3523 .3523 .3523 .3523 .3523 .3523 .3523 .3523 .3523 .3523 .3523 .3523 .3523 .3523 .3523 .3523 .3523 .3523 .3523 .3523 .3523 .3523 .3523 .3523 .3523 .3523 .3523 .3523 .3523 .3523 .3523 .3523 .3523 .3523 .3523 .3523 .3523 .3523 .3523 .3523 .3523 .3523 .3523 .3523 .3523 .3523 .3523 .3523 .3523 .3523 .3523 .3523 .3523 .3523 .3523 .3523 .3523 .3523 .3523 .3523 .3523 .3523 .3523 .3523 .3553 .3553 .3553 .3553 .3553 .3553 .3553 .3553 .3553 .3553 .3553 .3553 .3553 .3553 .3553 .3553 .3553 .3553 .3553 .3553 .3553 .3553 .3553 .3553 .3553 .3553 .3553 .3553 .3553 .3553 .3553 .3553 .3553 .3553 .3553 .3553 .3553 .3553 .3553 .3553 .3553 .3553 .3553 .3553 .3553 .3553 .3553 .3553 .3553 .3553 .3553 .3553 .3553 .3553 .3553 .3553 .3553 .3553 .3553 .3553 .3553 .3553 .3553 .3553 .3553 .3553 .3553 .3553 .3553 .3553 .3553 .3553 .3553 .3553 .3553 .3553 .3553 .3553 .3553 .3553 .3553 .3553 .3553 .3553 .3553 .3553 .3553 .3553 .3553 .3553 .3553 .3553 .3553 .3553 .3	<pre>quencies (cm-1) 96.075' 290.670; 466.915' 824.187' 983.811: 1132.595' 1237.3194 1343.4100 1413.137' 1764.537( 3105.827( 3207.7400 1305.827( 3207.7400 1413.137' 1764.537( 3207.7400 1413.135. 0.110683 0.682938 1.353033 0.626339 -0.650949 -1.586352 -0.496873 0.106015 0.636445 1.436458 2.369393 1.164789 0.444686 -0.922361 [z]: 4.5792500 (quencies (cm-1) 97.422; 241.9624</pre>		108.9101 350.8344 540.3184 861.6162 993.803.1280.0041 1360.52582 3051.7259 3154.9038 3860.3590 1.2710500 1.2710500
Vibration: 62 193 422 553 942 1040 1225 1318 1394 1485 3091 3159 Zero-poin: Electroni: Cartesian C C C C C C C C C C C C C C C C C C C	Al harmonic free 2880 .1536 .9886 .9886 .9728 .6393 .3522 .5704 .0575 .6357 .7583 .9388 .3070 t correction (H CH200.Elpmt 	<pre>quencies (cm-1)</pre>		108.9101 350.8344 540.3184 861.6162 993.8037 1164.1930 1280.0041 1360.5222 3051.7259 3154.9038 3860.3590 1.2710500 1.2710500 108.0751 299.6491 539.3009
Vibration: 62 193 422 553 942 1040 1225 1318 1394 1485 3091 3159 Zero-poin: HOCHCHCH2: Electroni: Cartesian C C C C C C C C C C C C C C C C C C C	Al harmonic fre 2880 .1536 .9886 .9728 .6393 .3522 .5704 .0575 .6357 .7583 .3070 t correction (H CH200.Elpmt CH200.Elpmt CH200.Elpmt CH200.Elpmt CH200.Elpmt CH200.Elpmt .79246 0.765612 -0.448739 -1.743553 -1.783544 -1.236397 2.781777 1.592392 0.886845 -0.374506 -0.541797 -2.611147 -1.844907 3.283043 l constants (GH al harmonic fre .7528 .1658 .1428 .7923	<pre>quencies (cm-1)</pre>		108.9101 350.8344 540.3184 861.6162 993.8037 1164.1930 1280.0041 1360.522 1473.5582 3051.7259 3154.903 3860.3590 1.2710500 1.2710500 108.0751 299.6491 539.3009 865.8652
Vibration: 62 193 422 553 942 1040 1225 1318 1394 1485 3091 3159 Zero-poin: HOCHCHCH2: Certesian C C C C C C C C C C C C C C C C C C C	Al harmonic free 2880 .1536 .92880 .9728 .6393 .3522 .5704 .0575 .6357 .7583 .3070 t correction (H CH200.Elpmt CH200.Elpmt CH200.Elpmt CH200.Elpmt CH200.Elpmt CH200.Elpmt .048739 -1.743553 -1.763544 -1.236397 2.781777 1.592392 0.886845 -0.374506 -0.541797 -2.611147 -1.844907 3.283043 1 constants (GH al harmonic free .7528 .1658 .1428 .7923 .9980	<pre>quencies (cm-1)</pre>		108.9101 350.8344 540.3184 861.6162 993.803,72582 3051.7259 3154.9038 3860.3590 1.2710500 1.2710500 108.0751 299.6491 539.3009 865.8652 986.9639
Vibration: 62 193 422 553 942 1040 1225 1318 1394 1485 3091 3159 Zero-poin: Zero-poin: Cercesian CCCCCCCCCCCCCCCCCCCCCCCCCCCCCCCCCCCC	Al harmonic fre 2880 1536 9886 9886 9728 .6393 .3522 .5704 .0575 .6357 .7583 .9388 .3070 t correction (H CH200.Elpmt 	<pre>quencies (cm-1)</pre>		108.9101 350.8344 540.3184 861.6162 993.8037 1164.1930 1280.0041 1360.5222 3051.7259 3154.9038 3860.3590 1.2710500 108.0751 299.6491 539.3009 865.8652 986.9639 1180.7630
Vibration: 62 193 422 553 942 1040 1225 1318 1394 1485 3091 3159 Zero-poin: HOCHCHCH2: Electroni: Cartesian C C C C C C C C C C C C C C C C C C C	Al harmonic fre 2880 .1536 .9886 .9728 .6393 .3522 .5704 .0575 .6357 .7583 .9388 .3070 t correction (H CH200.Elpmt  Aug-CC-pVTZ) (H c state : 2-A coordinates (A 1.679246 0.765612 -0.448739 -1.743553 -1.783544 -1.236397 2.781777 1.592392 0.886845 -0.374506 -0.541797 -2.611147 -1.844907 3.283043 l constants (GF al harmonic fre .7528 .1658 .1428 .7923 .9980 .2792 .3605	<pre>quencies (cm-1)</pre>		108.9101 350.8344 540.3184 861.6162 993.8037 1164.1930 1280.0041 1360.522 3051.7259 3154.903 3860.3590 1.2710500 108.0751 299.6491 539.3009 865.8652 986.9639 1180.7630
Vibration: 62 193 422 553 942 1040 1225 1318 1394 1485 3091 3159 Zero-poin HOCHCHCH2: Electronic Cartesian C C C C C C C C C C C C C C C C C C C	Al harmonic fre 2880 1536 9886 9886 9728 .6393 .3522 .5704 .0575 .6357 .7583 .9388 .3070 t correction (H CH200.Elpmt 	<pre>quencies (cm-1)</pre>		108.9101 350.8344 540.3184 861.6162 993.8037 1164.1930 1280.0041 1360.5222 3051.7259 3154.9038 3860.3590 1.2710500 108.0751 299.6491 539.3009 865.8652 986.9639 1180.7630

С

-0.072376

1.111851

-0.290724

1404 2704		1707 10	70	2054 0106
1484.3704 3091.7525		1787.19 3103.33		3054.9106 3155.9447
3170.1119 Zero-point corr		3189.63 artree): 0.111		3917.6516
HOCHCHCH2CH2OO				
E(UM062X/Aug-CO Electronic stat	C-pVTZ) (H	artree): -382.	13968393	
Cartesian coord		ngs):		
	.897069	-0.144664	-0.371056	
	.056654	0.583217	0.350585	
	.114627 .447573	1.304085 0.762783	-0.242630 0.234917	
	.597683	-0.567063	-0.306902	
	.675606	-1.139922	0.129742	
0 -2	.970820	-0.834603	0.085399	
	.789832	-0.253802	-1.443022	
	.197984 .080097	0.654553 1.244268	1.425816 -1.331847	
	.085634	2.364985	0.016705	
	.288937	1.353669	-0.125466	
	.498795	0.678604	1.320216	
	.036259	-0.742095	1.040786	4 0554,000
Rotational cons Vibrational has				1.0551600
47.1882	LINOILIC ILE	quencies (cm-1 74.86		110.7871
204.1682		265.01		334.2196
391.4892		446.24	82	540.5382
567.6268		814.92		863.6201
917.8374 1069.2262		988.62 1122.39		1035.2476
1215.5601		1267.20		1159.4625 1288.0298
1298.6105		1341.63		1362.4937
1398.3535		1414.84	00	1472.9430
1500.9427		1766.30		3062.0597
3082.9820 3153.5250		3106.91		3140.2931
Zero-point cor		3208.45 artree): 0.111		3860.2757
Boro point con				
HOCHCHCH2CH2OO				
E(CCSD(T)/Aug-0	CC-pVTZ) (	Hartree): -381		
E(CCSD/Aug-CC-	pVTZ) (Har	tree): -381.53		
E(CCSD/Aug-CC- T1 diagnos	pVTZ) (Har stic: 0.0	tree): -381.53 21541	594843	
E(CCSD/Aug-CC-) T1 diagnos E(MP2/Aug-CC-p E(MP3/Aug-CC-p)	pVTZ) (Har stic: 0.0 VTZ) (Hart VTZ) (Hart	tree): -381.53 21541 ree): -381.491 ree): -381.523	594843 36426 30142	
E(CCSD/Aug-CC-p T1 diagnos E(MP2/Aug-CC-p E(MP3/Aug-CC-p E(PMP2/Aug-CC-p	pVTZ) (Har stic: 0.0 VTZ) (Hart VTZ) (Hart pVTZ) (Har	tree): -381.53 21541 ree): -381.491 ree): -381.523 tree): -381.49	594843 36426 30142 452390	
E(CCSD/Aug-CC-p T1 diagnos E(MP2/Aug-CC-p E(MP3/Aug-CC-p E(PMP2/Aug-CC-p E(PMP3/Aug-CC-p	pVTZ) (Har stic: 0.0 VTZ) (Hart VTZ) (Hart pVTZ) (Har pVTZ) (Har	tree): -381.533 21541 ree): -381.491 ree): -381.523 tree): -381.49 tree): -381.52	594843 36426 30142 452390 516264	
E(CCSD/Aug-CC-p T1 diagno: E(MP2/Aug-CC-p E(MP3/Aug-CC-p E(PMP2/Aug-CC-] E(PMP3/Aug-CC-] E(PUHF/Aug-CC-]	pVTZ) (Har stic: 0.0 VTZ) (Hart VTZ) (Hart pVTZ) (Har pVTZ) (Har pVTZ) (Har	tree): -381.533 21541 ree): -381.491 ree): -381.523 tree): -381.523 tree): -381.524 tree): -381.524	594843 36426 30142 452390 516264 519483	
E(CCSD/Aug-CC-p T1 diagnos E(MP2/Aug-CC-p E(MP3/Aug-CC-p E(PMP2/Aug-CC-p E(PMP3/Aug-CC-p	pVTZ) (Har stic: 0.0 VTZ) (Hart VTZ) (Hart pVTZ) (Har pVTZ) (Har pVTZ) (Har VTZ) (Hart	tree): -381.53 21541 ree): -381.491 ree): -381.523 tree): -381.523 tree): -381.523 tree): -381.523 tree): -380.130	594843 36426 452390 516264 519483 05206	
E(CCSD/Aug-CC-p T1 diagno: E(MP2/Aug-CC-p E(MP3/Aug-CC-p E(PMP2/Aug-CC-] E(PMP3/Aug-CC-] E(PUHF/Aug-CC-p E(UHF/Aug-CC-p	pVTZ) (Har stic: 0.0 VTZ) (Hart VTZ) (Hart pVTZ) (Har pVTZ) (Har VTZ) (Hart VTZ) (Hart C-pVTZ) (H	tree): -381.53 21541 ree): -381.491 ree): -381.523 tree): -381.523 tree): -381.523 tree): -381.523 tree): -380.130	594843 36426 452390 516264 519483 05206	
E(CCSD/Aug-CC-) T1 diagno: E(MP2/Aug-CC-p) E(MP3/Aug-CC-p) E(PMP3/Aug-CC-) E(PMP3/Aug-CC-) E(PMF/Aug-CC-) E(UHF/Aug-CC-p) E(UM062X/Aug-CC) Electronic stat Cartesian coord	pVTZ) (Har stic: 0.0 VTZ) (Hart VTZ) (Hart pVTZ) (Har pVTZ) (Har VTZ) (Hart VTZ) (Hart C-pVTZ) (H te: 2-A dinates (A	tree): -381.53 21541 ree): -381.491 ree): -381.523 tree): -381.52 tree): -381.52 tree): -380.131 ree): -380.130 artree): -382. ngs):	594843 36426 30142 452390 516264 519483 05206 14085582	
E(CCSD/Aug-CC-) T1 diagno: E(MP2/Aug-CC-p) E(MP3/Aug-CC-p) E(MP3/Aug-CC-) E(PMP3/Aug-CC-) E(UHF/Aug-CC-) E(UHF/Aug-CC-) E(UHF/Aug-CC-) E(UHF/Aug-CC-) E(UHF/Aug-CC-) E(UHF/Aug-CC-) C(DHF) Cartesian coord C -2	pVTZ) (Har stic: 0.0 VTZ) (Hart pVTZ) (Hart pVTZ) (Har pVTZ) (Har vVTZ) (Hart C-pVTZ) (Hart C-pVTZ) (Hart dinates (A .116996	tree): -381.53 21541 ree): -381.491 ree): -381.491 tree): -381.523 tree): -381.523 tree): -381.49 tree): -381.49 tree): -380.130 artree): -382. ngs): 0.458740	594843 36426 30142 452390 516264 519483 05206 14085582 0.023049	
E(CCSD/Aug-CC-1 T1 diagno: E(MP2/Aug-CC-p) E(MP3/Aug-CC-p) E(MP3/Aug-CC-1 E(PUHF/Aug-CC-1 E(PUHF/Aug-CC-1 E(UHF/Aug-CC-2 E(UHF/Aug-CC-2 E(UHF/Aug-CC-2 E(UHC2/Aug-CC) E(UHC2/Aug-CC) E(UHC2/Aug-CC) E(UHC2/Aug-CC) E(UHC2/Aug-CC) E(UHC2/Aug-CC) E(UHC2/Aug-CC) E(UHC2/Aug-CC) E(UHC2/Aug-CC) E(UHC2/Aug-CC) E(UHC2/Aug-CC) E(UHC2/Aug-CC) E(UHC2/Aug-CC) E(UHC2/Aug-CC) E(UHC2/Aug-CC) E(UHC2/Aug-CC) E(UHC2/Aug-CC) E(UHC2/Aug-CC) E(UHC2/Aug-CC) E(UHC2/Aug-CC) E(UHC2/Aug-CC) E(UHC2/Aug-CC) E(UHC2/Aug-CC) E(UHC2/Aug-CC) E(UHC2/Aug-CC) E(UHC2/Aug-CC) E(UHC2/Aug-CC) E(UHC2/Aug-CC) E(UHC2/Aug-CC) E(UHC2/Aug-CC) E(UHC2/Aug-CC) E(UHC2/Aug-CC) E(UHC2/Aug-CC) E(UHC2/Aug-CC) E(UHC2/Aug-CC) E(UHC2/Aug-CC) E(UHC2/Aug-CC) E(UHC2/Aug-CC) E(UHC2/Aug-CC) E(UHC2/Aug-CC) E(UHC2/Aug-CC) E(UHC2/Aug-CC) E(UHC2/Aug-CC) E(UHC2/Aug-CC) E(UHC2/Aug-CC) E(UHC2/Aug-CC) E(UHC2/Aug-CC) E(UHC2/Aug-CC) E(UHC2/Aug-CC) E(UHC2/Aug-CC) E(UHC2/Aug-CC) E(UHC2/Aug-CC) E(UHC2/Aug-CC) E(UHC2/Aug-CC) E(UHC2/Aug-CC) E(UHC2/Aug-CC) E(UHC2/Aug-CC) E(UHC2/Aug-CC) E(UHC2/Aug-CC) E(UHC2/Aug-CC) E(UHC2/Aug-CC) E(UHC2/Aug-CC) E(UHC2/Aug-CC) E(UHC2/Aug-CC) E(UHC2/Aug-CC) E(UHC2/Aug-CC) E(UHC2/Aug-CC) E(UHC2/Aug-CC) E(UHC2/Aug-CC) E(UHC2/Aug-CC) E(UHC2/Aug-CC) E(UHC2/Aug-CC) E(UHC2/Aug-CC) E(UHC2/Aug-CC) E(UHC2/Aug-CC) E(UHC2/Aug-CC) E(UHC2/Aug-CC) E(UHC2/Aug-CC) E(UHC2/Aug-CC) E(UHC2/Aug-CC) E(UHC2/Aug-CC) E(UHC2/Aug-CC) E(UHC2/Aug-CC) E(UHC2/Aug-CC) E(UHC2/Aug-CC) E(UHC2/Aug-CC) E(UHC2/Aug-CC) E(UHC2/Aug-CC) E(UHC2/Aug-CC) E(UHC2/Aug-CC) E(UHC2/Aug-CC) E(UHC2/Aug-CC) E(UHC2/Aug-CC) E(UHC2/Aug-CC) E(UHC2/Aug-CC) E(UHC2/Aug-CC) E(UHC2/Aug-CC) E(UHC2/Aug-CC) E(UHC2/Aug-CC) E(UHC2/Aug-CC) E(UHC2/Aug-CC) E(UHC2/Aug-CC) E(UHC2/Aug-CC) E(UHC2/Aug-CC) E(UHC2/Aug-CC) E(UHC2/Aug-CC) E(UHC2/Aug-CC) E(UHC2/Aug-CC) E(UHC2/Aug-CC) E(UHC2/Aug-CC) E(UHC2/Aug-CC) E(UHC2/Aug-CC) E(UHC2/Aug-CC) E(UHC2/Aug-CC) E(UHC2/Aug-CC) E(UHC2/Aug-CC) E(UHC2/Aug-CC) E(UHC2/Aug-CC) E(UHC2/Aug-CC) E(UHC2/Aug-CC) E(UHC2/AUg-CC) E(UHC2/AUg-CC) E(UHC2/AUg-CC) E(UHC2/AUg-CC) E(UHC2/AUg-CC) E(UHC2/AUg-CC) E(UHC	pVTZ) (Har stic: 0.0 VTZ) (Hart VTZ) (Hart pVTZ) (Har pVTZ) (Har VTZ) (Hart C-pVTZ) (H te: 2-A dinates (A .116996 .201545	tree): -381.53 21541 ree): -381.491 ree): -381.523 tree): -381.52 tree): -381.52 tree): -380.130 artree): -380.130 artree): -382. ngs): 0.458740 -0.458753	594843 36426 30142 452390 516264 519483 35206 14085582 0.023049 0.304944	
E(CCSD/Aug-CC-) T1 diagno: E(MP2/Aug-CC-p) E(MP3/Aug-CC-p) E(MP3/Aug-CC-p) E(PMP3/Aug-CC-p) E(PMF/Aug-CC-) E(PMF/Aug-CC-) E(UMF/Aug-CC-) E(UMF/Aug-CC-) E(UM62X/Aug-CC Electronic stat Cartesian coord C -22 C -1 C 0	pVTZ) (Har stic: 0.0 VTZ) (Hart pVTZ) (Hart pVTZ) (Har pVTZ) (Har vVTZ) (Hart C-pVTZ) (Hart C-pVTZ) (Hart dinates (A .116996	tree): -381.53 21541 ree): -381.491 ree): -381.523 tree): -381.52 tree): -381.49 tree): -381.52 tree): -380.130 artree): -380. 0.458740 -0.458753 -0.116171 -0.590526	594843 36426 30142 452390 516264 519483 05206 14085582 0.023049	
E(CCSD/Aug-CC-1) T1 diagno: E(MP2/Aug-CC-p) E(MP3/Aug-CC-p) E(PMP3/Aug-CC-1) E(PMP3/Aug-CC-1) E(PUHF/Aug-CC-1) E(UM62X/Aug-CC) E(UM62X/Aug-CC) E(UM62X/Aug-CC) E(UM62X/Aug-CC) E(UM62X/Aug-CC) E(UM62X/Aug-CC) E(UM62X/Aug-CC) E(UM62X/Aug-CC) E(UM62X/Aug-CC) E(UM62X/Aug-CC) E(UM62X/Aug-CC) E(UM62X/Aug-CC) E(UM62X/Aug-CC) E(UM62X/Aug-CC) E(UM62X/Aug-CC) E(UM62X/Aug-CC) E(UM62X/Aug-CC) E(UM62X/Aug-CC) E(UM62X/Aug-CC) E(UM62X/Aug-CC) E(UM62X/Aug-CC) E(UM62X/Aug-CC) E(UM62X/Aug-CC) E(UM62X/Aug-CC) E(UM62X/Aug-CC) E(UM62X/Aug-CC) E(UM62X/Aug-CC) E(UM62X/Aug-CC) E(UM62X/Aug-CC) E(UM62X/Aug-CC) E(UM62X/Aug-CC) E(UM62X/Aug-CC) E(UM62X/Aug-CC) E(UM62X/Aug-CC) E(UM62X/Aug-CC) E(UM62X/Aug-CC) E(UM62X/Aug-CC) E(UM62X/Aug-CC) E(UM62X/Aug-CC) E(UM62X/Aug-CC) E(UM62X/Aug-CC) E(UM62X/Aug-CC) E(UM62X/Aug-CC) E(UM62X/Aug-CC) E(UM62X/Aug-CC) E(UM62X/Aug-CC) E(UM62X/Aug-CC) E(UM62X/Aug-CC) E(UM62X/Aug-CC) E(UM62X/Aug-CC) E(UM62X/Aug-CC) E(UM62X/Aug-CC) E(UM62X/Aug-CC) C) C (UM62X/Aug-CC) C (UM62X/Aug-	pVTZ) (Har stic: 0.0 VTZ) (Hart VTZ) (Hart pVTZ) (Har pVTZ) (Har pVTZ) (Har VTZ) (Hart C-pVTZ) (Hart C-pVTZ) (Hart c: 2-A dinates (A .116996 .201545 .215959 .167619 .539002	tree): -381.53 21541 ree): -381.491 ree): -381.523 tree): -381.52 tree): -381.52 tree): -380.130 artree): -380.130 artree): -380.130 artree): -382. mgs): 0.458740 -0.458740 -0.458753 -0.116171 -0.590526 -0.357420	594843 36426 30142 452390 516264 519483 35206 14085582 0.023049 0.304944 0.646310 -0.439314 -0.056058	
E(CCSD/Aug-CC-p T1 diagno: E(MP2/Aug-CC-p E(MP3/Aug-CC-p E(MP3/Aug-CC-p E(PUHF/Aug-CC-p E(PUHF/Aug-CC-p E(PUHF/Aug-CC-p E(UHF/Aug-CC-p E(UHF/Aug-CC-p E(UHF/Aug-CC-p E(UHF/Aug-CC-p E(UHF/Aug-CC-p E(UHF/Aug-CC-p E(UHF/Aug-CC-p E(UHF/Aug-CC-p E(UHF/Aug-CC-p E(UHF/Aug-CC-p) E(UHG) E(UHG) E(UHG) C - 1 C	pVT2) (Hart stic: 0.0 VT2) (Hart VT2) (Hart pVT2) (Hart pVT2) (Hart pVT2) (Hart C-pVT2) (Hart C-pVT2	tree): -381.53 21541 ree): -381.491 ree): -381.523 tree): -381.52 tree): -381.52 tree): -380.130 artree): -380.130 artree): -380.130 artree): -382. ngs): 0.458740 -0.458753 -0.116171 -0.590526 -0.357420 0.907518	594843 36426 30142 452390 516264 519483 05206 14085582 0.023049 0.304944 0.646310 -0.439314 -0.056058 -0.091009	
E(CCSD/Aug-CC-) T1 diagnot E(MP2/Aug-CC-p) E(MP3/Aug-CC-p) E(MP3/Aug-CC-) E(PMP3/Aug-CC-) E(UHF/Aug-CC-) E(UHF/Aug-CC-) E(UHF/Aug-CC-) E(UHF/Aug-CC-) E(UHF/Aug-CC-) E(UHF/Aug-CC-) E(UHF/Aug-CC-) E(UHF/Aug-CC-) E(UHF/Aug-CC-) E(UHF/Aug-CC-) E(UHF/Aug-CC-) E(UHF/Aug-CC-) E(UHF/Aug-CC-) E(UHF/Aug-CC-) E(UHF/Aug-CC-) E(UHF/Aug-CC-) E(UHF/Aug-CC-) E(UHF/Aug-CC-) E(UHF/Aug-CC-) E(UHF/Aug-CC-) E(UHF/Aug-CC-) E(UHF/Aug-CC-) E(UHF/Aug-CC-) E(UHF/Aug-CC-) E(UHF/Aug-CC-) E(UHF/Aug-CC-) E(UHF/Aug-CC-) E(UHF/Aug-CC-) E(UHF/Aug-CC-) E(UHF/Aug-CC-) E(UHF/Aug-CC-) E(UHF/Aug-CC-) E(UHF/Aug-CC-) E(UHF/Aug-CC-) E(UHF/Aug-CC-) E(UHF/Aug-CC-) E(UHF/Aug-CC-) E(UHF/Aug-CC-) E(UHF/Aug-CC-) E(UHF/Aug-CC-) E(UHF/Aug-CC-) E(UHF/Aug-CC-) E(UHF/Aug-CC-) E(UHF/Aug-CC-) E(UHF/Aug-CC-) E(UHF/Aug-CC-) E(UHF/Aug-CC-) E(UHF/Aug-CC-) E(UHF/Aug-CC-) E(UHF/Aug-CC-) E(UHF/Aug-CC-) E(UHF/Aug-CC-) C -2 C -1 C -1 C 0 C 1 0 2 0 2 0 -3	<pre>pVTZ) (Har stic: 0.0 VTZ) (Hart VTZ) (Hart VTZ) (Hart VTZ) (Hart PVTZ) (Hart VTZ) (Hart C-PVTZ) (Hart C-PVTZ)</pre>	tree): -381.53 21541 ree): -381.491 ree): -381.523 tree): -381.523 tree): -381.523 tree): -380.130 artree): -380.130 artree): -380.130 artree): -380.130 artree): -382. ngs): 0.458740 -0.458753 -0.116171 -0.590526 -0.357420 0.907518 0.237036	594843 36426 30142 452390 516264 519483 55206 14085582 0.023049 0.304944 0.646310 -0.439314 -0.066058 -0.091009 -0.302756	
E(CCSD/Aug-CC-1 T1 diagnot E(MP2/Aug-CC-p) E(MP3/Aug-CC-p) E(MP3/Aug-CC-1 E(PMP3/Aug-CC-1 E(PMF3/Aug-CC-1 E(UHF/Aug-CC-1 E(UHF/Aug-CC-1 E(UHF/Aug-CC-1 E(UHF/Aug-CC-1 E(UHF/Aug-CC-1 E(UHF/Aug-CC-1 E(UHF/Aug-CC-1 E(UHF/Aug-CC-1 E(UHF/Aug-CC-1 E(UHF/Aug-CC-1 E(UHF/Aug-CC-1 E(UHF/Aug-CC-1 E(UHF/Aug-CC-1 E(UHF/Aug-CC-1 E(UHF/Aug-CC-1 E(UHF/Aug-CC-1 E(UHF/Aug-CC-1 E(UHF/Aug-CC-1 E(UHF/Aug-CC-1 E(UHF/Aug-CC-1 E(UHF/Aug-CC-1 E(UHF/Aug-CC-1 E(UHF/Aug-CC-1 E(UHF/Aug-CC-1 E(UHF/Aug-CC-1 E(UHF/Aug-CC-1 E(UHF/Aug-CC-1 E(UHF/Aug-CC-1 E(UHF/Aug-CC-1 E(UHF/Aug-CC-1 E(UHF/Aug-CC-1 E(UHF/Aug-CC-1 E(UHF/Aug-CC-1 E(UHF/Aug-CC-1 E(UHF/Aug-CC-1 E(UHF/Aug-CC-1 E(UHF/Aug-CC-1 E(UHF/Aug-CC-1 E(UHF/Aug-CC-1 E(UHF/Aug-CC-1 E(UHF/Aug-CC-1 C) C) C) C) C) C) C) C) C) C) C) C) C)	pVT2) (Hart stic: 0.0 VT2) (Hart VT2) (Hart pVT2) (Hart pVT2) (Hart pVT2) (Hart C-pVT2) (Hart C-pVT2	tree): -381.53 21541 ree): -381.491 ree): -381.523 tree): -381.52 tree): -381.52 tree): -380.130 artree): -380.130 artree): -380.130 artree): -382. ngs): 0.458740 -0.458753 -0.116171 -0.590526 -0.357420 0.907518	594843 36426 30142 452390 516264 519483 05206 14085582 0.023049 0.304944 0.646310 -0.439314 -0.056058 -0.091009	
E(CCSD/Aug-CC-p) T1 diagno: E(MP2/Aug-CC-p) E(MP3/Aug-CC-p) E(MP3/Aug-CC-p) E(PMP3/Aug-CC-p) E(PMP3/Aug-CC-p) E(UMF/Aug-CC-p) E(UMF/Aug-CC-p) E(UMF/Aug-CC-p) E(UMF/Aug-CC-p) E(UMF/Aug-CC-p) E(UMF/Aug-CC-p) C (D) E(UMO62X/Aug-CC) E(UMO62X/Aug-CC) E(UMO62X/Aug-CC) E(UMO62X/Aug-CC) E(UMO62X/Aug-CC) E(UMO62X/Aug-CC) E(UMO62X/Aug-CC) E(UMO62X/Aug-CC) E(UMO62X/Aug-CC) E(UMO62X/Aug-CC) E(UMO7) E(UMO7) E(UMO7) E(UMO7) E(UMO7) E(UMO7) E(UMO7) E(UMO7) E(UMO7) E(UMO7) E(UMO7) E(UMO7) E(UMO7) E(UMO7) E(UMO7) E(UMO7) E(UMO7) E(UMO7) E(UMO7) E(UMO7) E(UMO7) E(UMO7) E(UMO7) E(UMO7) E(UMO7) E(UMO7) E(UMO7) E(UMO7) E(UMO7) E(UMO7) E(UMO7) E(UMO7) E(UMO7) E(UMO7) E(UMO7) E(UMO7) E(UMO7) E(UMO7) E(UMO7) E(UMO7) E(UMO7) E(UMO7) E(UMO7) E(UMO7) E(UMO7) E(UMO7) E(UMO7) E(UMO7) E(UMO7) E(UMO7) E(UMO7) E(UMO7) E(UMO7) E(UMO7) E(UMO7) E(UMO7) E(UMO7) E(UMO7) E(UMO7) E(UMO7) E(UMO7) E(UMO7) E(UMO7) E(UMO7) E(UMO7) E(UMO7) E(UMO7) E(UMO7) E(UMO7) E(UMO7) E(UMO7) E(UMO7) E(UMO7) E(UMO7) E(UMO7) E(UMO7) E(UMO7) E(UMO7) E(UMO7) E(UMO7) E(UMO7) E(UMO7) E(UMO7) E(UMO7) E(UMO7) E(UMO7) E(UMO7) E(UMO7) E(UMO7) E(UMO7) E(UMO7) E(UMO7) E(UMO7) E(UMO7) E(UMO7) E(UMO7) E(UMO7) E(UMO7) E(UMO7) E(UMO7) E(UMO7) E(UMO7) E(UMO7) E(UMO7) E(UMO7) E(UMO7) E(UMO7) E(UMO7) E(UMO7) E(UMO7) E(UMO7) E(UMO7) E(UMO7) E(UMO7) E(UMO7) E(UMO7) E(UMO7) E(UMO7) E(UMO7) E(UMO7) E(UMO7) E(UMO7) E(UMO7) E(UMO7) E(UMO7) E(UMO7) E(UMO7) E(UMO7) E(UMO7) E(UMO7) E(UMO7) E(UMO7) E(UMO7) E(UMO7) E(UMO7) E(UMO7) E(UMO7) E(UMO7) E(UMO7) E(UMO7) E(UMO7) E(UMO7) E(UMO7) E(UMO7) E(UMO7) E(UMO7) E(UMO7) E(UMO7) E(UMO7) E(UMO7) E(UMO7) E(UMO7) E(UMO7) E(UMO7) E(UMO7) E(UMO7) E(UMO7) E(UMO7) E(UMO7) E(UMO7) E(UMO7) E(UMO7) E(UMO7) E(UMO7) E(UMO7) E(UMO7) E(UMO7) E(UMO7) E(UMO7) E(UMO7) E(UMO7) E(UMO7) E(UMO7) E(UMO7) E(UMO7) E(UMO7) E(UMO7) E(UMO7) E(UMO7) E(UMO7) E(UMO7) E(UMO7) E(UMO7) E(UMO7) E(UMO7) E(UMO7) E(UMO7) E(UMO7) E(UMO7) E(UMO7) E(UMO7) E(UMO7) E(UMO7) E(UMO7) E(UMO7) E(UMO7) E(UMO7) E(UMO7) E(UMO7) E(UMO7) E(UMO7) E(UMO7) E(UMO7) E(UMO7) E(UMO7) E(UMO7) E(UMO7) E(UMO7)	pVT2) (Har stic: 0.0 VT2) (Hart VT2) (Hart VT2) (Hart VT2) (Hart VT2) (Hart VT2) (Hart VT2) (Hart -2npVT2) (Har	tree): -381.53 21541 ree): -381.491 ree): -381.52 tree): -381.52 tree): -380.13 ree): -380.13 ree): -380.13 artree): -380.13 artree): -380.13 o.458740 -0.458753 -0.116171 -0.590526 -0.357420 0.907518 0.237036 1.518356	594843 36426 30142 452390 516264 519483 305206 14085582 0.023049 0.304944 0.646310 -0.439314 -0.66058 -0.091009 -0.302756 0.037417	
E(CSD/Aug-CC-) T1 diagnot E(MP2/Aug-CC-p) E(MP3/Aug-CC-p) E(MP3/Aug-CC-) E(PMP3/Aug-CC-) E(UHF/Aug-CC-) E(UHF/Aug-CC-) E(UHF/Aug-CC-) E(UHF/Aug-CC-) E(UHF/Aug-CC-) E(UHF/Aug-CC-) E(UHF/Aug-CC-) E(UHF/Aug-CC-) E(UHF/Aug-CC-) E(UHF/Aug-CC-) E(UHF/Aug-CC-) E(UHF/Aug-CC-) E(UHF/Aug-CC-) E(UHF/Aug-CC-) E(UHF/Aug-CC-) E(UHF/Aug-CC-) E(UHF/Aug-CC-) E(UHF/Aug-CC-) E(UHF/Aug-CC-) E(UHF/Aug-CC-) E(UHF/Aug-CC-) E(UHF/Aug-CC-) E(UHF/Aug-CC-) E(UHF/Aug-CC-) E(UHF/Aug-CC-) E(UHF/Aug-CC-) E(UHF/Aug-CC-) E(UHF/Aug-CC-) E(UHF/Aug-CC-) E(UHF/Aug-CC-) E(UHF/Aug-CC-) E(UHF/Aug-CC-) E(UHF/Aug-CC-) E(UHF/Aug-CC-) E(UHF/Aug-CC-) E(UHF/Aug-CC-) E(UHF/Aug-CC-) E(UHF/Aug-CC-) E(UHF/Aug-CC-) E(UHF/Aug-CC-) E(UHF/Aug-CC-) E(UHF/Aug-CC-) E(UHF/Aug-CC-) E(UHF/Aug-CC-) E(UHF/Aug-CC-) E(UHF/Aug-CC-) E(UHF/Aug-CC-) E(UHF/Aug-CC-) E(UHF/Aug-CC-) E(UHF/Aug-CC-) E(UHF/Aug-CC-) E(UHF/Aug-CC-) E(UHF/Aug-CC-) C -1 C -1 C 0 2 0 2 0 -3 H -1 H -1 H -1 H -1 H -1	<pre>pVTZ) (Har stic: 0.0 VTZ) (Hart VTZ) (Hart VTZ) (Hart VTZ) (Hart C-pVTZ) (Hart C-</pre>	<pre>tree): -381.53 21541 ree): -381.491 ree): -381.523 tree): -381.523 tree): -381.52 tree): -380.130 artree): -380.130 artree): -380.130 artree): -380.130 o.458740 -0.458753 -0.116171 -0.590526 -0.357420 0.907518 0.237036 1.518356 -1.509855</pre>	594843 36426 30142 452390 516264 519483 05206 14085582 0.023049 0.304944 0.646310 -0.439314 -0.056058 -0.091009 -0.302756 0.037417 0.279228	
E(CCSD/Aug-CC-p) T1 diagno: E(MP2/Aug-CC-p) E(MP3/Aug-CC-p) E(PMP3/Aug-CC-p) E(PMP3/Aug-CC-p) E(PUHF/Aug-CC-p) E(UMF/Aug-CC-p) E(UMF/Aug-CC-p) E(UMF/Aug-CC-p) E(UMF/Aug-CC-p) E(UMF/Aug-CC-p) E(UMF/Aug-CC-p) E(UMF/Aug-CC-p) E(UMF/Aug-CC-p) E(UMF/Aug-CC-p) E(UMF/Aug-CC-p) E(UMF/Aug-CC-p) E(UMF/Aug-CC-p) E(UMF/Aug-CC-p) E(UMF/Aug-CC-p) E(UMF/Aug-CC-p) E(UMF/Aug-CC-p) E(UMF/Aug-CC-p) E(UMF/Aug-CC-p) E(UMF/Aug-CC-p) E(UMF/Aug-CC-p) E(UMF/Aug-CC-p) E(UMF/Aug-CC-p) E(UMF/Aug-CC-p) E(UMF/Aug-CC-p) E(UMF/Aug-CC-p) E(UMF/Aug-CC-p) E(UMF/Aug-CC-p) E(UMF/Aug-CC-p) E(UMF/Aug-CC-p) E(UMF/Aug-CC-p) E(UMF/Aug-CC-p) E(UMF/Aug-CC-p) E(UMF/Aug-CC-p) E(UMF/Aug-CC-p) E(UMF/Aug-CC-p) E(UMF/Aug-CC-p) E(UMF/Aug-CC-p) E(UMF/Aug-CC-p) E(UMF/Aug-CC-p) E(UMF/Aug-CC-p) E(UMF/Aug-CC-p) E(UMF/Aug-CC-p) E(UMF/Aug-CC-p) E(UMF/Aug-CC-p) E(UMF/Aug-CC-p) E(UMF/Aug-CC-p) E(UMF/Aug-CC-p) C -11 C 0 C -11 C 0 C 2 C -11 C 0 C 2 D	<pre>pVTZ) (Har stic: 0.0 VTZ) (Hart VTZ) (Hart VTZ) (Hart VTZ) (Hart PVTZ) (Hart C-pVTZ) (Hart C-pV</pre>	<pre>tree): -381.53 21541 ree): -381.491 ree): -381.523 tree): -381.523 tree): -381.52 tree): -380.130 artree): -380.130 artree): -380.130 artree): -380.130 o.458740 -0.458740 -0.458740 -0.458753 -0.116171 -0.590526 -0.357420 0.907518 0.237036 1.518356 -1.509855 0.961839 -0.579923 -1.667516</pre>	594843 36426 30142 452390 516264 519483 55206 14085582 0.023049 0.304944 0.646310 -0.439314 -0.056058 -0.091009 -0.302756 0.037417 0.279228 0.759748 1.590163 -0.590321	
E(CSD)/Aug-CC-p T1 diagnot E(MP2/Aug-CC-p) E(MP3/Aug-CC-p) E(MP3/Aug-CC-p) E(MP4/Aug-CC-p) E(UMF/Aug-CC-p) E(UMF/Aug-CC-p) E(UMF/Aug-CC-p) E(UMF/Aug-CC-p) E(UMF/Aug-CC-p) E(UMF/Aug-CC-p) E(UMF/Aug-CC-p) E(UMF/Aug-CC-p) E(UMF/Aug-CC-p) E(UMF/Aug-CC-p) E(UMF/Aug-CC-p) E(UMF/Aug-CC-p) E(UMF/Aug-CC-p) E(UMF/Aug-CC-p) E(UMF/Aug-CC-p) E(UMF/Aug-CC-p) E(UMF/Aug-CC-p) E(UMF/Aug-CC-p) E(UMF/Aug-CC-p) E(UMF/Aug-CC-p) E(UMF/Aug-CC-p) E(UMF/Aug-CC-p) E(UMF/Aug-CC-p) E(UMF/Aug-CC-p) E(UMF/Aug-CC-p) E(UMF/Aug-CC-p) E(UMF/Aug-CC-p) E(UMF/Aug-CC-p) E(UMF/Aug-CC-p) E(UMF/Aug-CC-p) E(UMF/Aug-CC-p) E(UMF/Aug-CC-p) E(UMF/Aug-CC-p) E(UMF/Aug-CC-p) E(UMF/Aug-CC-p) E(UMF/Aug-CC-p) E(UMF/Aug-CC-p) E(UMF/Aug-CC-p) E(UMF/Aug-CC-p) E(UMF/Aug-CC-p) E(UMF/Aug-CC-p) E(UMF/Aug-CC-p) E(UMF/Aug-CC-p) E(UMF/Aug-CC-p) E(UMF/Aug-CC-p) E(UMF/Aug-CC-p) E(UMF/Aug-CC-p) E(UMF/Aug-CC-p) E(UMF/Aug-CC-p) E(UMF/Aug-CC-p) E(UMF/Aug-CC-p) C -1 C -1 C -1 C -1 C -1 C -1 C -1 C -1	pVT2) (Har stic: 0.0 VT2) (Hart VT2) (Hart VT2) (Hart VT2) (Hart VT2) (Hart VT2) (Hart VT2) (Hart VT2) (Hart VT2) (Hart C-pVT2) (Hart 2.01545 .215959 .201545 .215959 .201545 .215959 .201545 .215959 .201545 .2167619 .539002 .828865 .413943 .839836 .413943 .839836 .413943 .839836 .413943 .107763 .107763 .107783	tree): -381.53 21541 ree): -381.491 ree): -381.523 tree): -381.52 tree): -381.49 tree): -381.52 tree): -380.130 artree): -380.130 artree): -382. ngs): 0.458740 -0.458753 -0.116171 -0.590526 -0.357420 0.907518 0.237036 1.518356 -1.509855 0.961839 -0.579923 -1.667516 -0.071408	594843 36426 30142 452390 516264 519483 05206 14085582 0.023049 0.304944 0.646310 -0.439314 -0.056058 -0.091009 -0.302756 0.037417 0.279228 0.759748 1.590163 -0.590321 -1.380229	
E(CCSD/Aug-CC-1 T1 diagnot E(MP2/Aug-CC-p) E(MP3/Aug-CC-p) E(MP3/Aug-CC-1 E(PMP3/Aug-CC-1 E(PMP3/Aug-CC-1 E(UHF/Aug-CC-1 E(UHF/Aug-CC-1 E(UHF/Aug-CC-1 E(UHF/Aug-CC-1 E(UHF/Aug-CC-1 E(UHF/Aug-CC-1 E(UHF/Aug-CC-1 E(UHF/Aug-CC-1 E(UHF/Aug-CC-1 E(UHF/Aug-CC-1 E(UHF/Aug-CC-1 E(UHF/Aug-CC-1 E(UHF/Aug-CC-1 E(UHF/Aug-CC-1 E(UHF/Aug-CC-1 E(UHF/Aug-CC-1 E(UHF/Aug-CC-1 E(UHF/Aug-CC-1 E(UHF/Aug-CC-1 E(UHF/Aug-CC-1 E(UHF/Aug-CC-1 E(UHF/Aug-CC-1 E(UHF/Aug-CC-1 E(UHF/Aug-CC-1 E(UHF/Aug-CC-1 E(UHF/Aug-CC-1 E(UHF/Aug-CC-1 E(UHF/Aug-CC-1 E(UHF/Aug-CC-1 E(UHF/Aug-CC-1 E(UHF/Aug-CC-1 E(UHF/Aug-CC-1 E(UHF/Aug-CC-1 E(UHF/Aug-CC-1 E(UHF/Aug-CC-1 E(UHF/Aug-CC-1 E(UHF/Aug-CC-1 E(UHF/Aug-CC-1 E(UHF/Aug-CC-1 E(UHF/Aug-CC-1 E(UHF/Aug-CC-1 E(UHF/Aug-CC-1 E(UHF/Aug-CC-1 E(UHF/Aug-CC-1 E(UHF/Aug-CC-1 E(UHF/Aug-CC-1 C -1 C -1 C -1 C -1 C -1 C -1 C -1	pVT2) (Hart stic: 0.0 VTZ) (Hart VTZ) (Hart VTZ) (Hart VTZ) (Hart VTZ) (Hart VTZ) (Hart VTZ) (Hart C-pVTZ) (Hart 2.01545 .201545 .201545 .201545 .201545 .201545 .201545 .201545 .201545 .201545 .201545 .201545 .201545 .201545 .201545 .201545 .201545 .201545 .201545 .201545 .201545 .201545 .201545 .201545 .201545 .201545 .201545 .201545 .201545 .201545 .201545 .201545 .201545 .201545 .201545 .201545 .201545 .201545 .201545 .201545 .201545 .201545 .201545 .201545 .201545 .201545 .201545 .201545 .201545 .201545 .201545 .201545 .201545 .201545 .201545 .201545 .201545 .201545 .201545 .201545 .201545 .201545 .201545 .201545 .201545 .201545 .201545 .201545 .201545 .201545 .201545 .201545 .201545 .201545 .201545 .201545 .201545 .201545 .201545 .201545 .201545 .201545 .201545 .201545 .201545 .201545 .201545 .201545 .201545 .201545 .201545 .201545 .201545 .201545 .201545 .201545 .201545 .201545 .201545 .201545 .201545 .201545 .201545 .201545 .201545 .201545 .201545 .201545 .201545 .201545 .201545 .201545 .201545 .201545 .201545 .201545 .201545 .201545 .201545 .201545 .201545 .201545 .201545 .201545 .201545 .201545 .201545 .201545 .201545 .201545 .201545 .201545 .201545 .201545 .201545 .201545 .201545 .201545 .201545 .201545 .201545 .201545 .201545 .201545 .201545 .201545 .201545 .201545 .201545 .201545 .201545 .201545 .201545 .201545 .201545 .201545 .201545 .201545 .201545 .201545 .201545 .201545 .201545 .201545 .201545 .201545 .201545 .201545 .201545 .201545 .201545 .201545 .201555 .201555 .2015555 .201555555555555555555555555555555555555	tree): -381.53 21541 ree): -381.491 ree): -381.52 tree): -381.52 tree): -381.52 tree): -380.130 artree): -380.130 artree): -382. ngs): 0.458740 -0.458753 -0.116171 -0.590526 -0.357420 0.907518 0.237036 1.518356 -1.509855 0.961839 -0.579923 -1.667516 -0.071408 -0.708296	594843 36426 30142 452390 516264 519483 05206 14085582 0.023049 0.304944 0.646310 -0.439314 -0.056058 -0.091009 -0.302756 0.037417 0.279228 0.759748 1.590163 -0.590321 -1.380229 -0.307352	0.9000000
E(CSD)/Aug-CC-p T1 diagnot E(MP2/Aug-CC-p) E(MP3/Aug-CC-p) E(MP3/Aug-CC-p) E(MP4/Aug-CC-p) E(UMF/Aug-CC-p) E(UMF/Aug-CC-p) E(UMF/Aug-CC-p) E(UMF/Aug-CC-p) E(UMF/Aug-CC-p) E(UMF/Aug-CC-p) E(UMF/Aug-CC-p) E(UMF/Aug-CC-p) E(UMF/Aug-CC-p) E(UMF/Aug-CC-p) E(UMF/Aug-CC-p) E(UMF/Aug-CC-p) E(UMF/Aug-CC-p) E(UMF/Aug-CC-p) E(UMF/Aug-CC-p) E(UMF/Aug-CC-p) E(UMF/Aug-CC-p) E(UMF/Aug-CC-p) E(UMF/Aug-CC-p) E(UMF/Aug-CC-p) E(UMF/Aug-CC-p) E(UMF/Aug-CC-p) E(UMF/Aug-CC-p) E(UMF/Aug-CC-p) E(UMF/Aug-CC-p) E(UMF/Aug-CC-p) E(UMF/Aug-CC-p) E(UMF/Aug-CC-p) E(UMF/Aug-CC-p) E(UMF/Aug-CC-p) E(UMF/Aug-CC-p) E(UMF/Aug-CC-p) E(UMF/Aug-CC-p) E(UMF/Aug-CC-p) E(UMF/Aug-CC-p) E(UMF/Aug-CC-p) E(UMF/Aug-CC-p) E(UMF/Aug-CC-p) E(UMF/Aug-CC-p) E(UMF/Aug-CC-p) E(UMF/Aug-CC-p) E(UMF/Aug-CC-p) E(UMF/Aug-CC-p) E(UMF/Aug-CC-p) E(UMF/Aug-CC-p) E(UMF/Aug-CC-p) E(UMF/Aug-CC-p) E(UMF/Aug-CC-p) E(UMF/Aug-CC-p) E(UMF/Aug-CC-p) E(UMF/Aug-CC-p) C -1 C -1 C -1 C -1 C -1 C -1 C -1 C -1	pVT2) (Har stic: 0.0 VT2) (Hart VT2) (Hart VT2) (Hart VT2) (Hart VT2) (Hart C-pVT2) (Har VT2) (Hart C-pVT2) (Hart	tree): -381.53 21541 ree): -381.491 ree): -381.523 tree): -381.523 tree): -381.52 tree): -380.130 artree): -380.130 artree): -380.130 artree): -380.130 artree): -382. mgs): 0.458740 -0.458753 -0.116171 -0.590526 -0.357420 0.907518 0.237036 1.518356 -1.509855 0.961839 -0.579923 -1.667516 -0.071408 -0.708296 z): 10.036870	594843 36426 30142 452390 516264 519483 55206 14085582 0.023049 0.304944 0.646310 -0.439314 -0.056058 -0.091009 -0.302756 0.037417 0.279228 0.759748 1.590163 -0.590321 -1.380229 -0.307352 00 0.3316200	0.9000000
E(CCSD/Aug-CC-1 T1 diagnot E(MP2/Aug-CC-p) E(MP3/Aug-CC-p) E(MP3/Aug-CC-1 E(PMP3/Aug-CC-1 E(PMF3/Aug-CC-1 E(UMF62X/Aug-CC) E(UMF62X/Aug-CC) E(UMF62X/Aug-CC) E(UMF62X/Aug-CC) E(UMF62X/Aug-CC) E(UMF62X/Aug-CC) E(UMF62X/Aug-CC) E(UMF62X/Aug-CC) E(UMF62X/Aug-CC) E(UMF62X/Aug-CC) E(UMF62X/Aug-CC) E(UMF62X/Aug-CC) E(UMF62X/Aug-CC) E(UMF62X/Aug-CC) E(UMF62X/Aug-CC) E(UMF62X/Aug-CC) E(UMF62X/Aug-CC) E(UMF62X/Aug-CC) E(UMF62X/Aug-CC) E(UMF62X/Aug-CC) E(UMF62X/Aug-CC) E(UMF62X/Aug-CC) E(UMF62X/Aug-CC) E(UMF62X/Aug-CC) E(UMF62X/Aug-CC) E(UMF62X/Aug-CC) E(UMF62X/Aug-CC) E(UMF62X/Aug-CC) E(UMF62X/Aug-CC) E(UMF62X/Aug-CC) E(UMF62X/Aug-CC) E(UMF62X/Aug-CC) E(UMF62X/Aug-CC) E(UMF62X/Aug-CC) E(UMF62X/Aug-CC) E(UMF62X/Aug-CC) E(UMF62X/Aug-CC) E(UMF62X/Aug-CC) E(UMF62X/Aug-CC) E(UMF62X/Aug-CC) E(UMF62X/Aug-CC) E(UMF62X/Aug-CC) E(UMF62X/Aug-CC) E(UMF62X/Aug-CC) E(UMF62X/Aug-CC) E(UMF62X/Aug-CC) E(UMF62X/Aug-CC) E(UMF62X/Aug-CC) E(UMF62X/Aug-CC) E(UMF62X/Aug-CC) E(UMF62X/Aug-CC) E(UMF62X/Aug-CC) E(UMF62X/Aug-CC) E(UMF62X/Aug-CC) E(UMF62X/Aug-CC) E(UMF62X/Aug-CC) E(UMF62X/Aug-CC) E(UMF62X/Aug-CC) E(UMF62X/Aug-CC) E(UMF62X/Aug-CC) E(UMF62X/Aug-CC) E(UMF62X/Aug-CC) E(UMF62X/Aug-CC) E(UMF62X/Aug-CC) E(UMF62X/Aug-CC) E(UMF62X/Aug-CC) E(UMF62X/Aug-CC) E(UMF62X/Aug-CC) E(UMF62X/Aug-CC) E(UMF62X/Aug-CC) E(UMF62X/Aug-CC) E(UMF62X/Aug-CC) E(UMF62X/Aug-CC) E(UMF62X/Aug-CC) E(UMF62X/Aug-CC) E(UMF62X/Aug-CC) E(UMF62X/Aug-CC) E(UMF62X/Aug-CC) E(UMF62X/Aug-CC) E(UMF62X/Aug-CC) E(UMF62X/Aug-CC) E(UMF62X/Aug-CC) E(UMF62X/Aug-CC) E(UMF62X/Aug-CC) E(UMF62X/Aug-CC) E(UMF62X/Aug-CC) E(UMF62X/Aug-CC) E(UMF62X/Aug-CC) E(UMF62X/Aug-CC) E(UMF62X/Aug-CC) E(UMF62X/Aug-CC) E(UMF62X/Aug-CC) E(UMF62X/Aug-CC) E(UMF62X/Aug-CC) E(UMF62X/Aug-CC) E(UMF62X/Aug-CC) E(UMF62X/Aug-CC) E(UMF62X/Aug-CC) E(UMF62X/Aug-CC) E(UMF62X/Aug-CC) E(UMF62X/Aug-CC) E(UMF62X/Aug-CC) E(UMF62X/Aug-CC) E(UMF62X/Aug-CC) E(UMF62X/Aug-CC) E(UMF62X/Aug-CC) E(UMF62X/Aug-CC) E(UMF62X/Aug-CC) E(UMF62X/Aug-CC) E(UMF62X/Aug-CC) E(UMF62X/Aug-CC) E(UMF62X/Aug-CC) E(UMF62X/Aug-CC) E(UMF62X/Aug-CC) E(	pVT2) (Har stic: 0.0 VT2) (Hart VT2) (Hart VT2) (Hart VT2) (Hart VT2) (Hart C-pVT2) (Har VT2) (Hart C-pVT2) (Hart	tree): -381.53 21541 ree): -381.491 ree): -381.52 tree): -381.52 tree): -381.52 tree): -380.130 artree): -380.130 artree): -382. ngs): 0.458740 -0.458753 -0.116171 -0.590526 -0.357420 0.907518 0.237036 1.518356 -1.509855 0.961839 -0.579923 -1.667516 -0.071408 -0.708296 z): 10.036877 quencies (cm-1 86.07	594843 36426 30142 452390 516264 519483 05206 14085582 0.023049 0.304944 0.646310 -0.439314 -0.056058 -0.091009 -0.302756 0.037417 0.279228 0.759748 1.590163 -0.590321 -1.380229 -0.307352 00 0.9316200 ):	114.6904
E(CCSD/Aug-CC-7) T1 diagno: E(MP2/Aug-CC-7) E(MP3/Aug-CC-7) E(MP3/Aug-CC-7) E(PUH7/Aug-CC-7) E(PUH7/Aug-CC-7) E(UHF/Aug-CC-7) E(UHF/Aug-CC-7) E(UHF/Aug-CC-7) E(UHF/Aug-CC-7) E(UH62/Aug-CC-7) E(UH62/Aug-CC-7) E(UH62/Aug-CC-7) E(UH62/Aug-CC-7) E(UH62/Aug-CC-7) E(UH62/Aug-CC-7) E(UH62/Aug-CC-7) E(UH62/Aug-CC-7) E(UH62/Aug-CC-7) E(UH7/Aug-CC-7) E(UH7/Aug-CC-7) E(UH7/Aug-CC-7) E(UH7/Aug-CC-7) E(UH7/Aug-CC-7) E(UH7/Aug-CC-7) E(UH7/Aug-CC-7) E(UH7/Aug-CC-7) E(UH7/Aug-CC-7) E(UH7/Aug-CC-7) E(UH7/Aug-CC-7) E(UH7/Aug-CC-7) E(UH7/Aug-CC-7) E(UH7/Aug-CC-7) E(UH7/Aug-CC-7) E(UH7/Aug-CC-7) E(UH7/Aug-CC-7) E(UH7/Aug-CC-7) E(UH7/Aug-CC-7) E(UH7/Aug-CC-7) E(UH7/Aug-CC-7) E(UH7/Aug-CC-7) E(UH7/Aug-CC-7) E(UH7/Aug-CC-7) E(UH7/Aug-CC-7) E(UH7/Aug-CC-7) E(UH7/Aug-CC-7) E(UH7/Aug-CC-7) E(UH7/Aug-CC-7) E(UH7/Aug-CC-7) E(UH7/Aug-CC-7) E(UH7/Aug-CC-7) C -1 C -1 C -1 C 0 C -1 C 0 C -1 C 0 C -1 C 0 C 1 H -1 H -1 H -1 H 0 H -3 Rotational hau 62.6193 178.5780	pVT2) (Har stic: 0.0 VT2) (Hart VT2) (Hart VT2) (Hart VT2) (Hart VT2) (Hart C-pVT2) (Har VT2) (Hart C-pVT2) (Hart	tree): -381.53 21541 ree): -381.491 ree): -381.523 tree): -381.523 tree): -381.52 tree): -380.130 artree): -380.130 artree): -380.130 artree): -382. mgs): 0.458740 -0.458740 -0.458753 -0.116171 -0.590526 -0.357420 0.907518 0.237036 1.518356 -1.509855 0.961839 -0.579923 -1.667516 -0.071408 -0.708296 z): 10.03687 quencies (cm-1 86.07 307.711	594843 36426 30142 452390 516264 519483 55206 14085582 0.023049 0.304944 0.646310 -0.439314 -0.056058 -0.091009 -0.302756 0.037417 0.279228 0.759748 1.590163 -0.590321 -1.380229 -0.307352 00 0.9316200 ): 16	114.6904 321.7048
E(CCSD/Aug-CC-) T1 diagnot E(MP2/Aug-CC-p) E(MP3/Aug-CC-) E(MP3/Aug-CC-) E(PMP3/Aug-CC-) E(PMP3/Aug-CC-) E(UHF/Aug-CC-) E(UHF/Aug-CC-) E(UHF/Aug-CC-) E(UHF/Aug-CC-) E(UHF/Aug-CC-) E(UHF/Aug-CC-) E(UHF/Aug-CC-) E(UHF/Aug-CC-) E(UHF/Aug-CC-) E(UHF/Aug-CC-) E(UHF/Aug-CC-) E(UHF/Aug-CC-) E(UHF/Aug-CC-) E(UHF/Aug-CC-) E(UHF/Aug-CC-) E(UHF/Aug-CC-) E(UHF/Aug-CC-) E(UHF/Aug-CC-) E(UHF/Aug-CC-) E(UHF/Aug-CC-) E(UHF/Aug-CC-) E(UHF/Aug-CC-) E(UHF/Aug-CC-) E(UHF/Aug-CC-) E(UHF/Aug-CC-) E(UHF/Aug-CC-) E(UHF/Aug-CC-) E(UHF/Aug-CC-) E(UHF/Aug-CC-) E(UHF/Aug-CC-) E(UHF/Aug-CC-) E(UHF/Aug-CC-) E(UHF/Aug-CC-) E(UHF/Aug-CC-) E(UHF/Aug-CC-) E(UHF/Aug-CC-) E(UHF/Aug-CC-) E(UHF/Aug-CC-) E(UHF/Aug-CC-) E(UHF/Aug-CC-) E(UHF/Aug-CC-) E(UHF/Aug-CC-) E(UHF/Aug-CC-) E(UHF/Aug-CC-) E(UHF/Aug-CC-) E(UHF/Aug-CC-) E(UHF/Aug-CC-) E(UHF/Aug-CC-) E(UHF/Aug-CC-) E(UHF/Aug-CC-) E(UHF/Aug-CC-) E(UHF/Aug-CC-) E(UHF/Aug-CC-) E(UHF/Aug-CC-) E(UHF/Aug-CC-) E(UHF/Aug-CC-) E(UHF/Aug-CC-) E(UHF/Aug-CC-) E(UHF/Aug-CC-) E(UHF/Aug-CC-) E(UHF/Aug-CC-) E(UHF/Aug-CC-) E(UHF/Aug-CC-) E(UHF/Aug-CC-) E(UHF/Aug-CC-) E(UHF/Aug-CC-) E(UHF/Aug-CC-) E(UHF/Aug-CC-) E(UHF/Aug-CC-) E(UHF/Aug-CC-) E(UHF/Aug-CC-) E(UHF/Aug-CC-) E(UHF/Aug-CC-) E(UHF/Aug-CC-) E(UHF/Aug-CC-) E(UHF/Aug-CC-) E(UHF/Aug-CC-) E(UHF/Aug-CC-) E(UHF/Aug-CC-) E(UHF/Aug-CC-) E(UHF/Aug-CC-) E(UHF/Aug-CC-) E(UHF/Aug-CC-) E(UHF/Aug-CC-) E(UHF/Aug-CC-) E(UHF/Aug-CC-) E(UHF/Aug-CC-) E(UHF/Aug-CC-) E(UHF/Aug-CC-) E(UHF/Aug-CC-) E(UHF/Aug-CC-) E(UHF/Aug-CC-) E(UHF/Aug-CC-) E(UHF/Aug-CC-) E(UHF/Aug-CC-) E(UHF/Aug-CC-) E(UHF/Aug-CC-) E(UHF/Aug-CC-) E(UHF/Aug-CC-) E(UHF/Aug-CC-) E(UHF/Aug-CC-) E(UHF/Aug-CC-) E(UHF/Aug-CC-) E(UHF/Aug-CC-) E(UHF/Aug-CC-) E(UHF/Aug-CC-) E(UHF/Aug-CC-) E(UHF/Aug-CC-) E(UHF/Aug-CC-) E(UHF/Aug-CC-) E(UHF/Aug-CC-) E(UHF/Aug-CC-) E(UHF/Aug-CC-) E(UHF/Aug-CC-) E(UHF/Aug-CC-) E(UHF/Aug-CC-) E(UHF/Aug-CC-) E(UHF/Aug-CC-) E(UHF/Aug-CC-) E(UHF/Aug-CC-) E(UHF/Aug-CC-)	pVT2) (Har stic: 0.0 VT2) (Hart VT2) (Hart VT2) (Hart VT2) (Hart VT2) (Hart C-pVT2) (Har VT2) (Hart C-pVT2) (Hart	tree): -381.53 21541 ree): -381.491 ree): -381.523 tree): -381.491 tree): -381.52 tree): -380.130 artree): -380.130 artree): -382. ngs): 0.458740 -0.458753 -0.116171 -0.590526 -0.357420 0.907518 0.237036 1.518356 -1.509855 0.961839 -0.579923 -1.667516 -0.071408 -0.708296 z): 10.03687 quencies (cm-1 86.07 307.711 446.00	594843 36426 30142 452390 516264 519483 305206 14085582 0.023049 0.304944 0.646310 -0.439314 -0.056058 -0.091009 -0.302756 0.037417 0.279228 0.759748 1.590163 -0.590321 -1.380229 -0.307352 00 0.9316200 0.9316200 0.9316200 1.57	114.6904 321.7048 522.6093
E(CCSD/Aug-CC-7) T1 diagno: E(MP2/Aug-CC-7) E(MP3/Aug-CC-7) E(MP3/Aug-CC-7) E(PUH7/Aug-CC-7) E(PUH7/Aug-CC-7) E(UHF/Aug-CC-7) E(UHF/Aug-CC-7) E(UHF/Aug-CC-7) E(UHF/Aug-CC-7) E(UH62/Aug-CC-7) E(UH62/Aug-CC-7) E(UH62/Aug-CC-7) E(UH62/Aug-CC-7) E(UH62/Aug-CC-7) E(UH62/Aug-CC-7) E(UH62/Aug-CC-7) E(UH62/Aug-CC-7) E(UH62/Aug-CC-7) E(UH7/Aug-CC-7) E(UH7/Aug-CC-7) E(UH7/Aug-CC-7) E(UH7/Aug-CC-7) E(UH7/Aug-CC-7) E(UH7/Aug-CC-7) E(UH7/Aug-CC-7) E(UH7/Aug-CC-7) E(UH7/Aug-CC-7) E(UH7/Aug-CC-7) E(UH7/Aug-CC-7) E(UH7/Aug-CC-7) E(UH7/Aug-CC-7) E(UH7/Aug-CC-7) E(UH7/Aug-CC-7) E(UH7/Aug-CC-7) E(UH7/Aug-CC-7) E(UH7/Aug-CC-7) E(UH7/Aug-CC-7) E(UH7/Aug-CC-7) E(UH7/Aug-CC-7) E(UH7/Aug-CC-7) E(UH7/Aug-CC-7) E(UH7/Aug-CC-7) E(UH7/Aug-CC-7) E(UH7/Aug-CC-7) E(UH7/Aug-CC-7) E(UH7/Aug-CC-7) E(UH7/Aug-CC-7) E(UH7/Aug-CC-7) E(UH7/Aug-CC-7) E(UH7/Aug-CC-7) C -1 C -1 C -1 C 0 C -1 C 0 C -1 C 0 C -1 C 0 C 1 H -1 H -1 H -1 H 0 H -3 Rotational hau 62.6193 178.5780	pVT2) (Har stic: 0.0 VT2) (Hart VT2) (Hart VT2) (Hart VT2) (Hart VT2) (Hart C-pVT2) (Har VT2) (Hart C-pVT2) (Hart	tree): -381.53 21541 ree): -381.491 ree): -381.523 tree): -381.523 tree): -381.52 tree): -380.130 artree): -380.130 artree): -380.130 artree): -382. mgs): 0.458740 -0.458740 -0.458753 -0.116171 -0.590526 -0.357420 0.907518 0.237036 1.518356 -1.509855 0.961839 -0.579923 -1.667516 -0.071408 -0.708296 z): 10.03687 quencies (cm-1 86.07 307.711	594843 36426 30142 452390 516264 516483 05206 14085582 0.023049 0.304944 0.646310 -0.439314 -0.056058 -0.091009 -0.302756 0.037417 0.279228 0.759748 1.590163 -0.590321 -1.380229 -0.307352 00 0.9316200 0.9316200 0.5755 53	114.6904 321.7048 522.6093 850.8975
E(CCSD/Aug-CC-) T1 diagnot E(MP2/Aug-CC-p) E(MP3/Aug-CC-) E(PMP3/Aug-CC-) E(PMP3/Aug-CC-) E(UHF/Aug-CC-) E(UHF/Aug-CC-) E(UHF/Aug-CC-) E(UHF/Aug-CC-) E(UHF/Aug-CC-) E(UHF/Aug-CC-) E(UHF/Aug-CC-) E(UHF/Aug-CC-) E(UHF/Aug-CC-) E(UHF/Aug-CC-) E(UHF/Aug-CC-) E(UHF/Aug-CC-) E(UHF/Aug-CC-) E(UHF/Aug-CC-) E(UHF/Aug-CC-) E(UHF/Aug-CC-) E(UHF/Aug-CC-) E(UHF/Aug-CC-) E(UHF/Aug-CC-) E(UHF/Aug-CC-) E(UHF/Aug-CC-) E(UHF/Aug-CC-) E(UHF/Aug-CC-) E(UHF/Aug-CC-) E(UHF/Aug-CC-) E(UHF/Aug-CC-) E(UHF/Aug-CC-) E(UHF/Aug-CC-) E(UHF/Aug-CC-) E(UHF/Aug-CC-) E(UHF/Aug-CC-) E(UHF/Aug-CC-) E(UHF/Aug-CC-) E(UHF/Aug-CC-) E(UHF/Aug-CC-) E(UHF/Aug-CC-) E(UHF/Aug-CC-) E(UHF/Aug-CC-) E(UHF/Aug-CC-) E(UHF/Aug-CC-) E(UHF/Aug-CC-) E(UHF/Aug-CC-) E(UHF/Aug-CC-) E(UHF/Aug-CC-) E(UHF/Aug-CC-) E(UHF/Aug-CC-) E(UHF/Aug-CC-) E(UHF/Aug-CC-) E(UHF/Aug-CC-) E(UHF/Aug-CC-) E(UHF/Aug-CC-) E(UHF/Aug-CC-) E(UHF/Aug-CC-) E(UHF/Aug-CC-) C -1 C -1 C -1 C -1 C -1 C -1 C -1 C -1	pVT2) (Har stic: 0.0 VT2) (Hart VT2) (Hart VT2) (Hart VT2) (Hart VT2) (Hart C-pVT2) (Har VT2) (Hart C-pVT2) (Hart	tree): -381.53 21541 ree): -381.491 ree): -381.52 tree): -381.52 tree): -381.52 tree): -380.130 ree): -380.130 artree): -382. ngs): 0.458740 -0.458753 -0.116171 -0.590526 -0.357420 0.907518 0.237036 1.518356 -1.509855 0.961839 -0.579923 -1.667516 -0.071408 -0.708296 z): 10.036877 quencies (cm-1 86.07 307.711 446.000 795.84	594843 36426 30142 452390 516264 519483 55206 14085582 0.023049 0.304944 0.646310 -0.439314 -0.66658 -0.091009 -0.302756 0.037417 0.279228 0.759748 1.590163 -0.590321 -1.380229 -0.307352 00 0.9316200 0: 51 57 53 61	114.6904 321.7048 522.6093
E(CCSD/Aug-CC-) T1 diagnot E(MP2/Aug-CC-p) E(MP3/Aug-CC-) E(PMP3/Aug-CC-) E(PMP3/Aug-CC-) E(PMP3/Aug-CC-) E(UHF/Aug-CC-) E(UHF/Aug-CC-) E(UHF/Aug-CC-) E(UHF/Aug-CC-) E(UHF/Aug-CC-) E(UHF/Aug-CC-) E(UHF/Aug-CC-) E(UHF/Aug-CC-) E(UHF/Aug-CC-) E(UHF/Aug-CC-) E(UHF/Aug-CC-) E(UHF/Aug-CC-) E(UHF/Aug-CC-) E(UHF/Aug-CC-) E(UHF/Aug-CC-) E(UHF/Aug-CC-) E(UHF/Aug-CC-) E(UHF/Aug-CC-) E(UHF/Aug-CC-) E(UHF/Aug-CC-) E(UHF/Aug-CC-) E(UHF/Aug-CC-) E(UHF/Aug-CC-) E(UHF/Aug-CC-) E(UHF/Aug-CC-) E(UHF/Aug-CC-) E(UHF/Aug-CC-) E(UHF/Aug-CC-) E(UHF/Aug-CC-) E(UHF/Aug-CC-) E(UHF/Aug-CC-) E(UHF/Aug-CC-) E(UHF/Aug-CC-) E(UHF/Aug-CC-) E(UHF/Aug-CC-) E(UHF/Aug-CC-) E(UHF/Aug-CC-) E(UHF/Aug-CC-) E(UHF/Aug-CC-) E(UHF/Aug-CC-) E(UHF/Aug-CC-) E(UHF/Aug-CC-) E(UHF/Aug-CC-) E(UHF/Aug-CC-) E(UHF/Aug-CC-) E(UHF/Aug-CC-) E(UHF/Aug-CC-) E(UHF/Aug-CC-) E(UHF/Aug-CC-) E(UHF/Aug-CC-) E(UHF/Aug-CC-) E(UHF/Aug-CC-) E(UHF/Aug-CC-) C -1 C -1 C -1 C -1 C -1 C -1 C -1 C -1	pVT2) (Har stic: 0.0 VT2) (Hart VT2) (Hart VT2) (Hart VT2) (Hart VT2) (Hart C-pVT2) (Har VT2) (Hart C-pVT2) (Hart	tree): -381.53 21541 ree): -381.491 ree): -381.52 tree): -381.52 tree): -381.52 tree): -380.130 artree): -380.30 0.458740 -0.458753 -0.116171 -0.590526 -0.357420 0.907518 0.237036 1.518356 -1.509855 0.961839 -0.579923 -1.667516 -0.071408 -0.708296 z): 10.036877 quencies (cm=1 86.07 307.711 446.00 795.84 991.04 1226.91	594843 36426 30142 452390 516264 519483 05206 14085582 0.023049 0.304944 0.646310 -0.439314 -0.66058 -0.091009 -0.302756 0.037417 0.279228 0.759748 1.590163 -0.590321 -1.380299 -0.307352 00 0.9316200 ): 16 57 63 61 50 90	$114.6904 \\ 321.7048 \\ 522.6093 \\ 850.8975 \\ 1019.8069 \\ 1160.1231 \\ 1283.4531$
E(CCSD/Aug-CC-) T1 diagno: E(MP2/Aug-CC-) E(MP3/Aug-CC-) E(PMP3/Aug-CC-) E(PUH7/Aug-CC-) E(PUH7/Aug-CC-) E(UHF/Aug-CC-) E(UH62/Aug-CC) E(UH62/Aug-CC) E(UH62/Aug-CC) E(UH62/Aug-CC) E(UH62/Aug-CC) E(UH62/Aug-CC) E(UH7/Aug-CC-) E(UH7/Aug-CC-) E(UH7/Aug-CC) E(UH7/Aug-CC) E(UH7/Aug-CC) E(UH7/Aug-CC) E(UH7/Aug-CC) E(UH7/Aug-CC) E(UH7/Aug-CC) E(UH7/Aug-CC) E(UH7/Aug-CC) E(UH7/Aug-CC) E(UH7/Aug-CC) E(UH7/Aug-CC) E(UH7/Aug-CC) E(UH7/Aug-CC) E(UH7/Aug-CC) E(UH7/Aug-CC) E(UH7/Aug-CC) E(UH7/Aug-CC) E(UH7/Aug-CC) E(UH7/Aug-CC) E(UH7/Aug-CC) E(UH7/Aug-CC) E(UH7/Aug-CC) E(UH7/Aug-CC) E(UH7/Aug-CC) E(UH7/Aug-CC) E(UH7/Aug-CC) E(UH7/Aug-CC) E(UH7/Aug-CC) E(UH7/Aug-CC) E(UH7/Aug-CC) E(UH7/Aug-CC) E(UH7/Aug-CC) E(UH7/Aug-CC) E(UH7/Aug-CC) E(UH7/Aug-CC) E(UH7/Aug-CC) E(UH7/Aug-CC) E(UH7/Aug-CC) E(UH7/Aug-CC) E(UH7/Aug-CC) E(UH7/Aug-CC) E(UH7/Aug-CC) E(UH7/Aug-CC) E(UH7/Aug-CC) E(UH7/Aug-CC) E(UH7/Aug-CC) E(UH7/Aug-CC) E(UH7/Aug-CC) E(UH7/Aug-CC) E(UH7/Aug-CC) E(UH7/Aug-CC) E(UH7/Aug-CC) E(UH7/Aug-CC) E(UH7/Aug-CC) E(UH7/Aug-CC) E(UH7/Aug-CC) E(UH7/Aug-CC) E(UH7/Aug-CC) E(UH7/Aug-CC) E(UH7/Aug-CC) E(UH7/Aug-C) E(UH7/Aug-C) E(UH7/Aug-C) E(UH7/Aug-C) E(UH7/Aug-C) E(UH7/Aug-C) E(UH7/Aug-C) E(UH7/Aug-C) E(UH7/Aug-C) E(UH7/Aug-C) E(UH7/Aug-C) E(UH7/Aug-C) E(UH7/Aug-C) E(UH7/Aug-C) E(UH7/Aug-C) E(UH7/Aug-C) E(UH7/Aug-C) E(UH7/Aug-C) E(UH7/Aug-C) E(UH7/Aug-C) E(UH7/Aug-C) E(UH7/Aug-C) E(UH7/Aug-C) E(UH7/Aug-C) E(UH7/Aug-C) E(UH7/Aug-C) E(UH7/Aug-C) E(UH7/Aug-C) E(UH7/Aug-C) E(UH7/Aug-C) E(UH7/Aug-C) E(UH7/Aug-C) E(UH7/Aug-C) E(UH7/Aug-C) E(UH7/Aug-C) E(UH7/Aug-C) E(UH7/Aug-C) E(UH7/Aug-C) E(UH7/Aug-C) E(UH7/Aug-C) E(UH7/Aug-C) E(UH7/Aug-C) E(UH7/Aug-C) E(UH7/Aug-C) E(UH7/Aug-C) E(UH7/Aug-C) E(UH7/Aug-C) E(UH7/Aug-C) E(UH7/Aug-C) E(UH7/Aug-C) E(UH7/Aug-C) E(UH7/Aug-C) E(UH7/Aug-C) E(UH7/Aug-C) E(UH7/Aug-C) E(UH7/Aug-C) E(UH7/Aug-C) E(UH7/Aug-C) E(UH7/Aug-C) E(UH7/Aug-C) E(UH7/Aug-C) E(UH7/Aug-C) E(UH7/Aug-C) E(UH7/Aug-C) E(UH7/Aug-C) E(UH7/Aug-C) E(UH7/Aug-C) E(UH7/Aug-C) E(UH7/Aug-C) E(UH7/Aug-C) E(UH7/Aug-C) E(UH7/Aug-C) E(UH7/Aug-C) E(U	pVT2) (Har stic: 0.0 VT2) (Hart VT2) (Hart VT2) (Hart VT2) (Hart VT2) (Hart C-pVT2) (Har VT2) (Hart C-pVT2) (Hart	tree): -381.53 21541 ree): -381.491 ree): -381.523 tree): -381.523 tree): -381.523 tree): -380.130 ree): -380.130 ree): -380.130 ref): -380.1	594843 36426 30142 452390 516264 519483 55206 14085582 0.023049 0.304944 0.646310 -0.439314 -0.056058 -0.091009 -0.302756 0.037417 0.279228 0.759748 1.590163 -0.590321 -1.380229 -0.307352 200 0.9316200 15	$114.6904 \\ 321.7048 \\ 522.6093 \\ 850.8975 \\ 1019.8069 \\ 1160.1231 \\ 1283.4531 \\ 1347.5466 \\ $
E(CCSD/Aug-CC-) T1 diagnot E(MP2/Aug-CC-p) E(MP3/Aug-CC-) E(MP3/Aug-CC-) E(PMP3/Aug-CC-) E(PMP3/Aug-CC-) E(UHF/Aug-CC-) E(UHF/Aug-CC-) E(UHF/Aug-CC-) E(UHF/Aug-CC-) E(UHF/Aug-CC-) E(UHF/Aug-CC-) E(UHF/Aug-CC-) E(UHF/Aug-CC-) E(UHF/Aug-CC-) E(UHF/Aug-CC-) E(UHF/Aug-CC-) E(UHF/Aug-CC-) E(UHF/Aug-CC-) E(UHF/Aug-CC-) E(UHF/Aug-CC-) E(UHF/Aug-CC-) E(UHF/Aug-CC-) E(UHF/Aug-CC-) E(UHF/Aug-CC-) E(UHF/Aug-CC-) E(UHF/Aug-CC-) E(UHF/Aug-CC-) E(UHF/Aug-CC-) E(UHF/Aug-CC-) E(UHF/Aug-CC-) E(UHF/Aug-CC-) E(UHF/Aug-CC-) E(UHF/Aug-CC-) E(UHF/Aug-CC-) E(UHF/Aug-CC-) E(UHF/Aug-CC-) E(UHF/Aug-CC-) E(UHF/Aug-CC-) E(UHF/Aug-CC-) E(UHF/Aug-CC-) E(UHF/Aug-CC-) E(UHF/Aug-CC-) E(UHF/Aug-CC-) E(UHF/Aug-CC-) E(UHF/Aug-CC-) E(UHF/Aug-CC-) E(UHF/Aug-CC-) E(UHF/Aug-CC-) E(UHF/Aug-CC-) E(UHF/Aug-CC-) E(UHF/Aug-CC-) E(UHF/Aug-CC-) E(UHF/Aug-CC-) E(UHF/Aug-CC-) E(UHF/Aug-CC-) E(UHF/Aug-CC-) E(UHF/Aug-CC-) E(UHF/Aug-CC-) E(UHF/Aug-CC-) E(UHF/Aug-CC-) E(UHF/Aug-CC-) E(UHF/Aug-CC-) E(UHF/Aug-CC-) E(UHF/Aug-CC-) E(UHF/Aug-CC-) E(UHF/Aug-CC-) E(UHF/Aug-CC-) E(UHF/Aug-CC-) E(UHF/Aug-CC-) E(UHF/Aug-CC-) E(UHF/Aug-CC-) E(UHF/Aug-CC-) E(UHF/Aug-CC-) E(UHF/Aug-CC-) E(UHF/Aug-CC-) E(UHF/Aug-CC-) E(UHF/Aug-CC-) E(UHF/Aug-CC-) E(UHF/Aug-CC-) E(UHF/Aug-CC-) E(UHF/Aug-CC-) E(UHF/Aug-CC-) E(UHF/Aug-CC-) E(UHF/Aug-CC-) E(UHF/Aug-CC-) E(UHF/Aug-CC-) E(UHF/Aug-CC-) E(UHF/Aug-CC-) E(UHF/Aug-CC-) E(UHF/Aug-CC-) E(UHF/Aug-CC-) E(UHF/Aug-CC-) E(UHF/Aug-CC-) E(UHF/Aug-CC-) E(UHF/Aug-CC-) E(UHF/Aug-CC-) E(UHF/Aug-CC-) E(UHF/Aug-CC-) E(UHF/Aug-CC-) E(UHF/Aug-CC-) E(UHF/Aug-CC-) E(UHF/Aug-CC-) E(UHF/Aug-CC-) E(UHF/Aug-CC-) E(UHF/Aug-CC-) E(UHF/Aug-CC-) E(UHF/Aug-CC-) E(UHF/Aug-CC-) E(UHF/Aug-CC-) E(UHF/Aug-CC-) E(UHF/Aug-CC-) E(UHF/Aug-CC-) E(UHF/Aug-CC-) E(UHF/Aug-CC-) E(UHF/Aug-CC-) E(UHF/Aug-CC-) E(UHF/Aug-CC-) E(UHF/Aug-CC-) E(UHF/Aug-CC-) E(UHF/Aug-CC-) E(UHF/Aug-CC-) E(UHF/Aug-CC-) E(UHF/Aug-CC-) E(UHF/Aug-CC-) E(UHF/Aug-CC-) E(UHF/Aug-CC-)	pVT2) (Har stic: 0.0 VT2) (Hart VT2) (Hart VT2) (Hart VT2) (Hart VT2) (Hart C-pVT2) (Har VT2) (Hart C-pVT2) (Hart	tree): -381.53 21541 ree): -381.491 ree): -381.523 tree): -381.491 tree): -381.52 tree): -380.130 artree): -380.130 artree): -380.130 artree): -382. ngs): 0.458740 -0.458753 -0.116171 -0.590526 -0.357420 0.907518 0.237036 1.518356 -1.509855 0.961839 -0.579923 -1.667516 -0.071408 -0.708296 z): 10.03687 guencies (cm-11 86.07 307.711 446.00 795.84 991.04 1129.27 1266.91 1329.52 1412.26	594843 36426 30142 452390 516264 519483 305206 14085582 0.023049 0.304944 0.646310 -0.439314 -0.056058 -0.091009 -0.302756 0.037417 0.279228 0.759748 1.590163 -0.590321 -1.380229 -0.307352 00 0.9316200 0.9316200 0.9316200 15 50 50 50 50 50 50 50 50 50 5	$\begin{array}{c} 114.6904\\ 321.7048\\ 522.6093\\ 850.8975\\ 1019.8069\\ 1160.1231\\ 1283.4531\\ 1347.5466\\ 1485.2413 \end{array}$
E(CCSD/Aug-CC-) T1 diagnot E(MP2/Aug-CC-) E(MP3/Aug-CC-) E(MP3/Aug-CC-) E(PMP3/Aug-CC-) E(UHF/Aug-CC-) E(UHF/Aug-CC-) E(UHF/Aug-CC-) E(UHF/Aug-CC-) E(UHF/Aug-CC-) E(UHF/Aug-CC-) E(UHF/Aug-CC-) E(UHF/Aug-CC-) E(UHF/Aug-CC-) E(UHF/Aug-CC-) E(UHF/Aug-CC-) E(UHF/Aug-CC-) E(UHF/Aug-CC-) E(UHF/Aug-CC-) E(UHF/Aug-CC-) E(UHF/Aug-CC-) E(UHF/Aug-CC-) E(UHF/Aug-CC-) E(UHF/Aug-CC-) E(UHF/Aug-CC-) E(UHF/Aug-CC-) E(UHF/Aug-CC-) E(UHF/Aug-CC-) E(UHF/Aug-CC-) E(UHF/Aug-CC-) E(UHF/Aug-CC-) E(UHF/Aug-CC-) E(UHF/Aug-CC-) E(UHF/Aug-CC-) E(UHF/Aug-CC-) E(UHF/Aug-CC-) E(UHF/Aug-CC-) E(UHF/Aug-CC-) E(UHF/Aug-CC-) E(UHF/Aug-CC-) E(UHF/Aug-CC-) E(UHF/Aug-CC-) E(UHF/Aug-CC-) E(UHF/Aug-CC-) E(UHF/Aug-CC-) E(UHF/Aug-CC-) E(UHF/Aug-CC-) E(UHF/Aug-CC-) E(UHF/Aug-CC-) E(UHF/Aug-CC-) E(UHF/Aug-CC-) E(UHF/Aug-CC-) E(UHF/Aug-CC-) E(UHF/Aug-CC-) E(UHF/Aug-CC-) E(UHF/Aug-CC-) E(UHF/Aug-CC-) E(UHF/Aug-CC-) E(UHF/Aug-CC-) E(UHF/Aug-CC-) E(UHF/Aug-CC-) E(UHF/Aug-CC-) E(UHF/Aug-CC-) E(UHF/Aug-CC-) E(UHF/Aug-CC-) E(UHF/Aug-CC-) E(UHF/Aug-CC-) E(UHF/Aug-CC-) E(UHF/Aug-CC-) E(UHF/Aug-CC-) E(UHF/Aug-CC-) E(UHF/Aug-CC-) E(UHF/Aug-CC-) E(UHF/Aug-CC-) E(UHF/Aug-CC-) E(UHF/Aug-CC-) E(UHF/Aug-CC-) E(UHF/Aug-CC-) E(UHF/Aug-CC-) E(UHF/Aug-CC-) E(UHF/Aug-CC-) E(UHF/Aug-CC-) E(UHF/Aug-CC-) E(UHF/Aug-CC-) E(UHF/Aug-CC-) E(UHF/Aug-CC-) E(UHF/Aug-CC-) E(UHF/Aug-CC-) E(UHF/Aug-CC-) E(UHF/Aug-CC-) E(UHF/Aug-CC-) E(UHF/Aug-CC-) E(UHF/Aug-CC-) E(UHF/Aug-CC-) E(UHF/Aug-CC-) E(UHF/Aug-CC-) E(UHF/Aug-CC-) E(UHF/Aug-CC-) E(UHF/Aug-CC-) E(UHF/Aug-CC-) E(UHF/Aug-CC-) E(UHF/Aug-CC-) E(UHF/Aug-CC-) E(UHF/Aug-CC-) E(UHF/Aug-CC-) E(UHF/Aug-CC-) E(UHF/Aug-CC-) E(UHF/Aug-CC-) E(UHF/Aug-CC-) E(UHF/Aug-CC-) E(UHF/Aug-CC-) E(UHF/Aug-CC-) E(UHF/Aug-CC-) E(UHF/Aug-CC-) E(UHF/Aug-CC-) E(UHF/Aug-CC-) E(UHF/Aug-CC-) E(UHF/Aug-CC-) E(UHF/Aug-CC-) E(UHF/Aug-CC-) E(UHF/Aug-CC-) E(UHF/Aug-CC-) E(UHF/Aug-CC-) E(UHF/Aug-CC-) E(UHF/Aug-CC-) E(UHF/Aug-CC-) E(UHF/Aug-CC-) E(UHF/Aug-CC-) E(UHF/Aug-CC-) E(UHF/Aug-CC-) E(UHF/Aug-CC-) E(UHF/Aug-CC-) E(UHF/Aug-CC-) E(UHF/Aug-CC-) E(UHF/Aug-CC-) E(UHF/Au	pVT2) (Har stic: 0.0 VT2) (Hart VT2) (Hart VT2) (Hart VT2) (Hart VT2) (Hart C-pVT2) (Har VT2) (Hart C-pVT2) (Hart	tree): -381.53 21541 ree): -381.491 ree): -381.491 tree): -381.52 tree): -381.49 tree): -381.52 tree): -380.130 artree): -380.130 artree): -382. ngs): 0.458740 -0.458753 -0.116171 -0.590526 -0.357420 0.907518 0.237036 1.518356 -1.509855 0.961839 -0.579923 -1.667516 -0.071408 -0.708296 z): 10.036877 quencies (cm=1 86.07 307.711 446.00 795.84 991.04 1129.57 1266.91 1329.52 1412.26 1761.85	594843 36426 30142 452390 516264 519483 05206 14085582 0.023049 0.304944 0.646310 -0.439314 -0.666058 -0.09109 -0.302756 0.037417 0.279228 0.759748 1.590163 -0.590321 -1.38029 -0.307352 00 0.9316200 ): 16 51 57 63 61 50 90 15 53 49	$\begin{array}{c} 114.6904\\ 321.7048\\ 522.6093\\ 850.8975\\ 1019.8069\\ 1160.1231\\ 1283.4531\\ 1347.5466\\ 1485.2413\\ 3064.9628 \end{array}$
E(CCSD/Aug-CC-) T1 diagnot E(MP2/Aug-CC-p) E(MP3/Aug-CC-) E(MP3/Aug-CC-) E(PMP3/Aug-CC-) E(PMP3/Aug-CC-) E(UHF/Aug-CC-) E(UHF/Aug-CC-) E(UHF/Aug-CC-) E(UHF/Aug-CC-) E(UHF/Aug-CC-) E(UHF/Aug-CC-) E(UHF/Aug-CC-) E(UHF/Aug-CC-) E(UHF/Aug-CC-) E(UHF/Aug-CC-) E(UHF/Aug-CC-) E(UHF/Aug-CC-) E(UHF/Aug-CC-) E(UHF/Aug-CC-) E(UHF/Aug-CC-) E(UHF/Aug-CC-) E(UHF/Aug-CC-) E(UHF/Aug-CC-) E(UHF/Aug-CC-) E(UHF/Aug-CC-) E(UHF/Aug-CC-) E(UHF/Aug-CC-) E(UHF/Aug-CC-) E(UHF/Aug-CC-) E(UHF/Aug-CC-) E(UHF/Aug-CC-) E(UHF/Aug-CC-) E(UHF/Aug-CC-) E(UHF/Aug-CC-) E(UHF/Aug-CC-) E(UHF/Aug-CC-) E(UHF/Aug-CC-) E(UHF/Aug-CC-) E(UHF/Aug-CC-) E(UHF/Aug-CC-) E(UHF/Aug-CC-) E(UHF/Aug-CC-) E(UHF/Aug-CC-) E(UHF/Aug-CC-) E(UHF/Aug-CC-) E(UHF/Aug-CC-) E(UHF/Aug-CC-) E(UHF/Aug-CC-) E(UHF/Aug-CC-) E(UHF/Aug-CC-) E(UHF/Aug-CC-) E(UHF/Aug-CC-) E(UHF/Aug-CC-) E(UHF/Aug-CC-) E(UHF/Aug-CC-) E(UHF/Aug-CC-) E(UHF/Aug-CC-) E(UHF/Aug-CC-) E(UHF/Aug-CC-) E(UHF/Aug-CC-) E(UHF/Aug-CC-) E(UHF/Aug-CC-) E(UHF/Aug-CC-) E(UHF/Aug-CC-) E(UHF/Aug-CC-) E(UHF/Aug-CC-) E(UHF/Aug-CC-) E(UHF/Aug-CC-) E(UHF/Aug-CC-) E(UHF/Aug-CC-) E(UHF/Aug-CC-) E(UHF/Aug-CC-) E(UHF/Aug-CC-) E(UHF/Aug-CC-) E(UHF/Aug-CC-) E(UHF/Aug-CC-) E(UHF/Aug-CC-) E(UHF/Aug-CC-) E(UHF/Aug-CC-) E(UHF/Aug-CC-) E(UHF/Aug-CC-) E(UHF/Aug-CC-) E(UHF/Aug-CC-) E(UHF/Aug-CC-) E(UHF/Aug-CC-) E(UHF/Aug-CC-) E(UHF/Aug-CC-) E(UHF/Aug-CC-) E(UHF/Aug-CC-) E(UHF/Aug-CC-) E(UHF/Aug-CC-) E(UHF/Aug-CC-) E(UHF/Aug-CC-) E(UHF/Aug-CC-) E(UHF/Aug-CC-) E(UHF/Aug-CC-) E(UHF/Aug-CC-) E(UHF/Aug-CC-) E(UHF/Aug-CC-) E(UHF/Aug-CC-) E(UHF/Aug-CC-) E(UHF/Aug-CC-) E(UHF/Aug-CC-) E(UHF/Aug-CC-) E(UHF/Aug-CC-) E(UHF/Aug-CC-) E(UHF/Aug-CC-) E(UHF/Aug-CC-) E(UHF/Aug-CC-) E(UHF/Aug-CC-) E(UHF/Aug-CC-) E(UHF/Aug-CC-) E(UHF/Aug-CC-) E(UHF/Aug-CC-) E(UHF/Aug-CC-) E(UHF/Aug-CC-) E(UHF/Aug-CC-) E(UHF/Aug-CC-) E(UHF/Aug-CC-) E(UHF/Aug-CC-) E(UHF/Aug-CC-) E(UHF/Aug-CC-) E(UHF/Aug-CC-) E(UHF/Aug-CC-) E(UHF/Aug-CC-) E(UHF/Aug-CC-)	pVT2) (Har stic: 0.0 VT2) (Hart VT2) (Hart VT2) (Hart VT2) (Hart VT2) (Hart C-pVT2) (Har VT2) (Hart C-pVT2) (Hart	tree): -381.53 21541 ree): -381.491 ree): -381.523 tree): -381.491 tree): -381.52 tree): -380.130 artree): -380.130 artree): -380.130 artree): -382. ngs): 0.458740 -0.458753 -0.116171 -0.590526 -0.357420 0.907518 0.237036 1.518356 -1.509855 0.961839 -0.579923 -1.667516 -0.071408 -0.708296 z): 10.03687 guencies (cm-11 86.07 307.711 446.00 795.84 991.04 1129.27 1266.91 1329.52 1412.26	594843 36426 30142 452390 516264 519483 55206 14085582 0.023049 0.304944 0.646310 -0.439314 -0.646310 -0.056058 -0.091009 -0.302756 0.037417 0.279228 0.759748 1.590163 -0.590321 -1.380229 -0.307352 00 0.9316200 0: 51 57 53 54 55 50 50 55 53 54 54 55 55 56 55 56 56 55 56 56 56	$\begin{array}{c} 114.6904\\ 321.7048\\ 522.6093\\ 850.8975\\ 1019.8069\\ 1160.1231\\ 1283.4531\\ 1347.5466\\ 1485.2413 \end{array}$
E(CCSD/Aug-CC-) T1 diagno: E(MP2/Aug-CC-) E(MP3/Aug-CC-) E(PMP3/Aug-CC-) E(PUHF/Aug-CC-) E(PUHF/Aug-CC-) E(UHF/Aug-CC-) E(UHF/Aug-CC-) E(UHF/Aug-CC-) E(UH62X/Aug-CC Electronic stat Cartesian coorr C -1 C -1 C -1 C -1 C -1 C -1 C -1 C -1	pVT2) (Har stic: 0.0 VTZ) (Hart VTZ) (Hart VTZ) (Hart VTZ) (Hart VTZ) (Hart VTZ) (Hart VTZ) (Hart VTZ) (Hart VTZ) (Hart 2.01545 .215959 .201545 .215959 .201545 .215959 .201545 .215959 .201545 .215959 .201545 .2167619 .539002 .828865 .413943 .838336 .413943 .839336 .413943 .592948 stants (GH rmonic fre	tree): -381.53 21541 ree): -381.491 ree): -381.523 tree): -381.491 tree): -381.52 tree): -380.130 artree): -380.130 artree): -382. ngs): 0.458740 -0.458753 -0.116171 -0.590526 -0.357420 0.907518 0.237036 1.518356 -1.509855 0.961839 -0.579923 -1.667516 -0.071408 -0.708296 z): 10.03687 quencies (cm-1 86.07 307.711 446.00 795.84 991.04 1129.27 1266.91 1329.52 1412.26 1761.85 3118.455 3205.81	594843 36426 30142 452390 516264 519483 305206 14085582 0.023049 0.304944 0.646310 -0.439314 -0.056058 -0.091009 -0.302756 0.037417 0.279228 0.759748 1.590163 -0.590321 -1.380229 -0.307352 00 0.9316200 0.9316200 0.9316200 15 55 55 55 55 55 55 55 55 55	$\begin{array}{c} 114.6904\\ 321.7048\\ 522.6093\\ 850.8975\\ 1019.8069\\ 1160.1231\\ 1283.4531\\ 1347.5466\\ 1485.2413\\ 3064.9628\\ 3151.9409 \end{array}$

HOCHCHCH2CH2OO.Eltmt E(UM062X/Aug-CC-pVTZ) (Hartree): -382.13929131 Electronic state : 2-A Cartesian coordinates (Angs): C -2 116572 0.416829 0.046

С	-2.116572	0.416829	0.046261
С	-1.191134	-0.498223	0.288145
С	0.220217	-0.150112	0.644152
С	1.178600	-0.580618	-0.453727

0	2.546494 2.817275		-0.064552 -0.071963	
Н	-3.393009 -1.898587	0.084359 1.478277	-0.290855 0.110791	
Н	-1.466099		0.212146	
Н	0.326348		0.792302	
H	0.517839 1.135422		1.572851 -0.632830	
Н	0.995182		-1.380697	
н	-3.922847	0.874692	-0.404589	
	constants		0.9318000	0.9003200
		frequencies (cm-1):		445 0444
	7043 9248	88.0215 265.8166		115.2441 316.5343
	3749	385.1449		520.7013
	7596	796.6855		865.7763
	6579	970.6860		1017.8475
1067. 1212.		1133.8664 1246.3360		1179.0186 1283.4095
1299.		1330.5167		1356.9055
1382.	7914	1407.6503		1484.8791
1499.		1785.0922		3063.0106
3094. 3171.		3115.4457 3181.9716		3156.4935 3915.6844
		(Hartree): 0.111303	3	001010011
-				
~~~~~~~~		(U	0774000	
) (Hartree): -381.59 Hartree): -381.53608		
	agnostic: (
		artree): -381.49148		
		artree): -381.52339		
		lartree): -381.4946 lartree): -381.5252		
		Hartree): -380.1352		
E(UHF/Aug-	CC-pVTZ) (Ha	artree): -380.13007	016	
		(Hartree): -382.14	108463	
	state : 2-1 coordinates			
С	2.234338	•	-0.357583	
С	1.152266		0.181764	
C	-0.208548		-0.433368	
C	-1.139220 -2.467277		0.443306 -0.118814	
0	-3.071055		0.015422	
0	3.496844	0.090426	0.134221	
Н	2.198969		-1.290008	
H H	1.240777 -0.143183		1.118051 -1.418965	
Н	-0.656921		-0.560283	
н	-1.221690		1.446713	
Н	-0.828505		0.495662	
H	3.509436		0.957481	
			0 0006200	0 9712100
	constants	(GHz): 13.1446600	0.8826300	0.8713100
Vibrationa	constants		0.8826300	0.8713100
Vibrationa 67. 170.	constants 1 harmonic 1 8392 9503	(GHz): 13.1446600 frequencies (cm-1): 71.8809 293.7329	0.8826300	132.1719 332.8483
Vibrationa 67. 170. 372.	constants l harmonic 1 8392 9503 3254	(GHz): 13.1446600 frequencies (cm-1): 71.8809 293.7329 440.9682		132.1719 332.8483 536.2726
Vibrationa 67. 170. 372. 616.	constants l harmonic : 8392 9503 3254 7591	(GHz): 13.1446600 frequencies (cm-1): 71.8809 293.7329 440.9682 789.1311		132.1719 332.8483 536.2726 849.8083
Vibrationa 67. 170. 372. 616.	constants l harmonic : 8392 9503 3254 7591 1622	(GHz): 13.1446600 frequencies (cm-1): 71.8809 293.7329 440.9682		132.1719 332.8483 536.2726
Vibrationa 67. 170. 372. 616. 973. 1068. 1225.	constants l harmonic 1 8392 9503 3254 7591 1622 2345 3138	(GHz): 13.1446600 frequencies (cm-1): 71.8809 293.7329 440.9682 789.1311 989.9596 1126.4066 1255.7702		$\begin{array}{c} 132.1719\\ 332.8483\\ 536.2726\\ 849.8083\\ 1014.5884\\ 1158.0426\\ 1293.0913 \end{array}$
Vibrationa 67. 170. 372. 616. 973. 1068. 1225. 1309.	constants l harmonic 1 8392 9503 3254 7591 1622 2345 3138 0186	(GHz): 13.1446600 frequencies (cm-1): 71.8809 293.7329 440.9682 789.1311 989.9596 1126.4066 1255.7702 1331.2088		$\begin{array}{c} 132.1719\\ 332.8483\\ 536.2726\\ 849.8083\\ 1014.5884\\ 1158.0426\\ 1293.0913\\ 1346.1744 \end{array}$
Vibrationa 67. 170. 372. 616. 973. 1068. 1225. 1309. 1393.	constants l harmonic 1 8392 9503 3254 7591 1622 2345 3138 0186 1945	(GHz): 13.1446600 frequencies (cm-1): 71.8809 293.7329 440.9682 789.1311 989.9596 1126.4066 1255.7702 1331.2088 1412.4869		$\begin{array}{c} 132.1719\\ 332.8483\\ 536.2726\\ 849.8083\\ 1014.5884\\ 1158.0426\\ 1293.0913 \end{array}$
Vibrationa 67. 170. 372. 616. 973. 1068. 1225. 1309.	constants 1 harmonic 1 8392 9503 3254 7591 1622 2345 3138 0186 1045 2063	(GHz): 13.1446600 frequencies (cm-1): 71.8809 293.7329 440.9682 789.1311 989.9596 1126.4066 1255.7702 1331.2088		$\begin{array}{c} 132.1719\\ 332.8483\\ 536.2726\\ 849.8083\\ 1014.5884\\ 1158.0426\\ 1293.0913\\ 1346.1744\\ 1483.8683\end{array}$
Vibrationa 67. 1700. 372. 616. 973. 1068. 1225. 1309. 1393. 1498. 3092. 3158.	constants 1 l harmonic 2 8392 9503 3254 7591 1622 2345 3138 0186 1945 2063 2053 2054 7231 2694	(GHz): 13.1446600 frequencies (cm-1): 71.8809 293.7329 440.9682 789.1311 989.9596 1126.4066 1255.7702 1331.2088 1412.4869 1764.3313 3113.9544 3205.3995		$\begin{array}{c} 132.1719\\ 332.8483\\ 556.2726\\ 849.8083\\ 1014.5884\\ 1158.0426\\ 1293.0913\\ 1346.1744\\ 1483.8683\\ 3068.2706 \end{array}$
Vibrationa 67. 1700. 372. 616. 973. 1068. 1225. 1309. 1393. 1498. 3092. 3158.	constants 1 l harmonic 2 8392 9503 3254 7591 1622 2345 3138 0186 1945 2063 2053 2054 7231 2694	(GHz): 13.1446600 frequencies (cm-1): 71.8809 293.7329 440.9682 789.1311 989.9596 1126.4066 1255.7702 1331.2088 1412.4869 1764.3313 3113.9544		$\begin{array}{c} 132.1719\\ 332.8483\\ 536.2726\\ 849.8083\\ 1014.5884\\ 1158.0426\\ 1293.0913\\ 1346.1744\\ 1483.8683\\ 3068.2706\\ 3151.3558\end{array}$
Vibrationa 67. 170. 372. 616. 973. 1068. 1225. 1309. 1393. 1498. 3092. 3158. Zero-point HOCHCH2C	constants 1 l harmonic 1 8392 9503 3254 7591 1622 2345 3138 0186 1945 2063 7231 2694 correction H200.Eltpt	(GHz): 13.1446600 frequencies (cm-1): 71.8809 293.7329 440.9682 789.1311 989.9596 1126.4066 1255.7702 1331.2088 1412.4869 1764.3313 3113.9544 3205.3995		$\begin{array}{c} 132.1719\\ 332.8483\\ 536.2726\\ 849.8083\\ 1014.5884\\ 1158.0426\\ 1293.0913\\ 1346.1744\\ 1483.8683\\ 3068.2706\\ 3151.3558\end{array}$
Vibrationa 67. 1700 372. 616. 973. 1068. 1225. 1309. 1393. 1498. 3092. 3158. Zero-point HOCHCHCH2C	constants 1 1 harmonic 1 8392 9503 3254 7591 1622 2345 3138 0186 0186 0186 1945 2063 7231 2694 correction H200.Eltpt	(GHz): 13.1446600 frequencies (cm-1): 71.8809 293.7329 440.9682 789.1311 989.9596 1126.4066 1255.7702 1331.2088 1412.4869 1764.3313 3113.9544 3205.3995	7	$\begin{array}{c} 132.1719\\ 332.8483\\ 536.2726\\ 849.8083\\ 1014.5884\\ 1158.0426\\ 1293.0913\\ 1346.1744\\ 1483.8683\\ 3068.2706\\ 3151.3558\end{array}$
Vibrationa 67. 170. 372. 616. 973. 1068. 1225. 1309. 1393. 1498. 3092. 3158. Zero-point HOCHCHCH2C E(UM062X/A Electronic	constants 1 l harmonic 1 8392 9503 3254 7591 1622 2345 3138 0186 1945 2063 7231 2694 correction H200.Eltpt 	(GHz): 13.1446600 frequencies (cm-1): 71.8809 293.7329 440.9682 789.1311 989.9596 1126.4066 1255.7702 1331.2088 1412.4869 1764.3313 3113.9544 3205.3995 (Hartree): -382.133 A	7	$\begin{array}{c} 132.1719\\ 332.8483\\ 536.2726\\ 849.8083\\ 1014.5884\\ 1158.0426\\ 1293.0913\\ 1346.1744\\ 1483.8683\\ 3068.2706\\ 3151.3558\end{array}$
Vibrationa 67. 170. 372. 616. 973. 1068. 1225. 1309. 1393. 1498. 3092. 3158. Zero-point HOCHCHCH2C ELectronic Cartesian	constants 1 l harmonic 1 8392 9503 3254 7591 1622 2345 3138 0186 1945 2063 7231 2694 correction H200.Eltpt 	(GHz): 13.1446600 frequencies (cm-1): 71.8809 293.7329 440.9682 789.1311 989.9596 1126.4066 1255.7702 1331.2088 1412.4869 1764.3313 3113.9544 (Hartree): -382.135 (Hartree): -382.135 (Angs):	7 930049	$\begin{array}{c} 132.1719\\ 332.8483\\ 536.2726\\ 849.8083\\ 1014.5884\\ 1158.0426\\ 1293.0913\\ 1346.1744\\ 1483.8683\\ 3068.2706\\ 3151.3558\end{array}$
Vibrationa 67. 170. 372. 616. 973. 1068. 1225. 1309. 1393. 1498. 3092. 3158. Zero-point HOCHCHCH2C E(UM062X/A Electronic	constants 1 l harmonic 1 8392 9503 3254 7591 1622 2345 3138 0186 1945 2063 7231 2694 correction H200.Eltpt 	(GHz): 13.1446600 frequencies (cm-1): 71.8809 293.7329 440.9682 789.1311 989.9596 1126.4066 1255.7702 1331.2088 1412.4869 1764.3313 3113.9544 3205.3995 (Hartree): -382.133 (Angs): 0.064200	7	$\begin{array}{c} 132.1719\\ 332.8483\\ 536.2726\\ 849.8083\\ 1014.5884\\ 1158.0426\\ 1293.0913\\ 1346.1744\\ 1483.8683\\ 3068.2706\\ 3151.3558\end{array}$
Vibrationa 67. 170. 372. 616. 973. 1068. 1225. 1309. 1393. 1498. 3092. 3158. Zero-point HOCHCHCH2C Cartesian C C C	constants 1 l harmonic 1 8392 9503 3254 7591 1622 2345 3138 0186 1945 2063 7231 2694 correction H200_Eltpt H200_Eltpt ug-CC-pVTZ) state : 2-/ coordinates -2.230972	(GHz): 13.1446600 frequencies (cm-1): 71.8809 293.7329 440.9682 789.1311 989.9596 1126.4066 1255.7702 1331.2088 1412.4869 1764.3313 3113.9544 (Martree): -382.133 (Martree): -382.133 (Margs): 0.064200 -0.387317 -0.361046	7 930049 0.344730	$\begin{array}{c} 132.1719\\ 332.8483\\ 536.2726\\ 849.8083\\ 1014.5884\\ 1158.0426\\ 1293.0913\\ 1346.1744\\ 1483.8683\\ 3068.2706\\ 3151.3558\end{array}$
Vibrationa 67. 170. 372. 616. 973. 1068. 1225. 1309. 1393. 1498. 3092. 3158. Zero-point HOCHCHCH2C Cartesian C C C C C	constants 1 l harmonic 1 8392 9503 3254 7591 1622 2345 3138 0186 1945 2063 7231 2694 correction H200 Eltpt -2.230972 -1.142923 0.211479 1.147173	(GHz): 13.1446600 frequencies (cm-1): 71.8809 293.7329 440.9682 789.1311 989.9596 1126.4066 1255.7702 1331.2088 1412.4869 1764.3313 3113.9544 3205.3995 (Hartree): -382.133 (Angs): 0.064200 -0.387317 -0.361046 0.565479	7 930049 0.344730 -0.259035 0.375652 -0.382958	$\begin{array}{c} 132.1719\\ 332.8483\\ 536.2726\\ 849.8083\\ 1014.5884\\ 1158.0426\\ 1293.0913\\ 1346.1744\\ 1483.8683\\ 3068.2706\\ 3151.3558\end{array}$
Vibrationa 67. 170. 372. 616. 973. 1068. 1225. 1309. 1393. 1498. 3092. 3158. Zero-point HOCHCHCH2C COLOCCALACTION Electronic Cartesian C C C C 0	constants 1 l harmonic 1 8392 9503 3254 7591 1622 2345 3138 0186 1945 2063 7723 2694 correction H200.Eltpt 	(GHz): 13.1446600 frequencies (cm-1): 71.8809 293.7329 440.9682 789.1311 989.9596 1126.4066 1255.7702 1331.2088 1412.4669 1764.3313 3113.9544 3205.3995 (Hartree): -382.133 (Angs): 0.064200 -0.387317 -0.361046 0.565479 0.545511	7 930049 0.344730 -0.259035 0.375652 -0.382958 0.198395	$\begin{array}{c} 132.1719\\ 332.8483\\ 536.2726\\ 849.8083\\ 1014.5884\\ 1158.0426\\ 1293.0913\\ 1346.1744\\ 1483.8683\\ 3068.2706\\ 3151.3558\end{array}$
Vibrationa 67. 170. 372. 616. 973. 1068. 1225. 1309. 1393. 1498. 3092. 3158. Zero-point HOCHCHCH2C Cartesian C C C C C	constants 1 l harmonic 1 8392 9503 3254 7591 1622 2345 3138 0186 1945 2063 7231 2694 correction H200.Eltpt 	(GHz): 13.1446600 frequencies (cm-1): 71.8809 293.7329 440.9682 789.1311 989.9596 1126.4066 1255.7702 1331.2088 1412.4869 1764.3313 3113.9544 3205.3995 (Hartree): -382.133 (Angs): 0.064200 -0.387317 -0.361046 0.565479 0.545511 -0.567691	7 930049 0.344730 -0.259035 0.375652 -0.382958 0.198395 -0.062484	$\begin{array}{c} 132.1719\\ 332.8483\\ 536.2726\\ 849.8083\\ 1014.5884\\ 1158.0426\\ 1293.0913\\ 1346.1744\\ 1483.8683\\ 3068.2706\\ 3151.3558\end{array}$
Vibrationa 67. 1700. 372. 616. 973. 1068. 1225. 1309. 1393. 1498. 3092. 3158. Zero-point HOCHCHCH2C 	constants 1 l harmonic 1 8392 9503 3254 7591 1622 2345 3138 0186 1945 2063 7723 2694 correction H200.Eltpt 	(GHz): 13.1446600 frequencies (cm-1): 71.8809 293.7329 440.9662 789.1311 989.9596 1126.4066 1255.7702 1331.2088 1412.4869 1764.3313 3113.9544 3205.3995 (Hartree): -382.133 (Angs): 0.064200 -0.387317 -0.367541 0.565479 0.545511 -0.567691 0.041539	7 930049 0.344730 -0.259035 0.375652 -0.382958 0.198395	$\begin{array}{c} 132.1719\\ 332.8483\\ 536.2726\\ 849.8083\\ 1014.5884\\ 1158.0426\\ 1293.0913\\ 1346.1744\\ 1483.8683\\ 3068.2706\\ 3151.3558\end{array}$
Vibrationa 67. 170. 372. 616. 973. 1068. 1225. 1309. 1393. 1498. 3092. 3158. Zero-point HOCHCHCH2CC 	constants l harmonic : 8392 9503 3254 7591 1622 2345 3138 0186 1945 2063 7231 2694 correction H200.Eltpt 	(GHz): 13.1446600 frequencies (cm-1): 71.8809 293.7329 440.9682 789.1311 989.9596 1126.4066 1255.7702 1331.2088 1412.4869 1764.3313 3113.9544 3205.3995 (Hartree): -382.133 (Angs): 0.064200 -0.387317 -0.361046 0.565479 0.545511 -0.567691 0.041539 0.469898 -0.785712	7 930049 0.344730 -0.259035 0.375652 -0.382958 0.198395 -0.062484 -0.254464 1.351149 -1.263260	$\begin{array}{c} 132.1719\\ 332.8483\\ 536.2726\\ 849.8083\\ 1014.5884\\ 1158.0426\\ 1293.0913\\ 1346.1744\\ 1483.8683\\ 3068.2706\\ 3151.3558\end{array}$
Vibrationa 67. 1700 372. 616. 973. 1068. 1225. 1309. 1393. 1498. 3092. 3158. Zero-point HOCHCHCH2C Cartesian C C C C C C C C C C C C C C C C C C C	constants l harmonic : 8392 9503 3254 7591 1622 2345 3138 0186 1945 2063 7231 2694 correction H200 Eltpt -2.230972 -1.142923 0.211479 1.147173 2.467725 3.082314 -3.453504 -2.198295 -1.236164 0.141500	(GHz): 13.1446600 frequencies (cm-1): 71.8809 293.7329 440.9682 789.1311 989.9596 1126.4066 1255.7702 1331.2088 1412.4869 1764.3313 3113.9544 3205.3995 (Hartree): -382.133 (Angs): 0.064200 -0.387317 -0.361046 0.565479 0.545511 -0.567691 0.041539 0.469898 -0.785712 -0.028243	7 930049 0.344730 -0.259035 0.375652 -0.382958 0.198395 -0.062484 -0.254464 1.351149 -1.263260 1.412508	$\begin{array}{c} 132.1719\\ 332.8483\\ 536.2726\\ 849.8083\\ 1014.5884\\ 1158.0426\\ 1293.0913\\ 1346.1744\\ 1483.8683\\ 3068.2706\\ 3151.3558\end{array}$
Vibrationa 67. 170. 372. 616. 973. 1068. 1225. 1309. 1393. 1498. 3092. 3158. Zero-point HOCHCCH220 Electronic Cartesian C C C C C 0 0 H H H H	constants l harmonic i 8392 9503 3254 7591 1622 2345 3138 0186 1945 2063 7231 2694 correction H200.Eltpt -2.230972 -1.142923 0.211479 1.147173 2.467725 3.082314 -2.198295 -1.236164 0.141500 0.660147	(GHz): 13.1446600 frequencies (cm-1): 71.8809 293.7329 440.9682 789.1311 989.9596 1126.4066 1255.7702 1331.2088 1412.4869 1764.3313 3113.9544 3205.3995 (Hartree): -382.133 (Angs): 0.064200 -0.387317 -0.361046 0.565479 0.545511 -0.567691 0.04539 0.469898 -0.785712 -0.785712 -0.785712 -0.785712 -0.785712 -0.785751	7 930049 0.344730 -0.259035 0.375652 -0.382958 0.198395 -0.052484 1.351149 -1.263260 1.412508 0.376634	$\begin{array}{c} 132.1719\\ 332.8483\\ 536.2726\\ 849.8083\\ 1014.5884\\ 1158.0426\\ 1293.0913\\ 1346.1744\\ 1483.8683\\ 3068.2706\\ 3151.3558\end{array}$
Vibrationa 67. 1700 372. 616. 973. 1068. 1225. 1309. 1393. 1498. 3092. 3158. Zero-point HOCHCHCH2C Cartesian C C C C C C C C C C C C C C C C C C C	constants l harmonic : 8392 9503 3254 7591 1622 2345 3138 0186 1945 2063 7231 2694 correction H200 Eltpt -2.230972 -1.142923 0.211479 1.147173 2.467725 3.082314 -3.453504 -2.198295 -1.236164 0.141500	(GHz): 13.1446600 frequencies (cm-1): 71.8809 293.7329 440.9682 789.1311 989.9596 1126.4066 1255.7702 1331.2088 1412.4669 1764.3313 3113.9544 3205.3995 (Hartree): -382.133 (Angs): 0.064200 -0.387317 -0.361046 0.565479 0.545511 -0.567691 0.041539 0.469898 -0.785712 -0.028243 -1.356295 0.273692	7 930049 0.344730 -0.259035 0.375652 -0.382958 0.198395 -0.062484 -0.254464 1.351149 -1.263260 1.412508	$\begin{array}{c} 132.1719\\ 332.8483\\ 536.2726\\ 849.8083\\ 1014.5884\\ 1158.0426\\ 1293.0913\\ 1346.1744\\ 1483.8683\\ 3068.2706\\ 3151.3558\end{array}$
Vibrationa 67. 170. 372. 616. 973. 1068. 1225. 1309. 1393. 1498. 3092. 3158. Zero-point HOCHCCH22 C C C C C C C C C C C C C C C C	constants 1 l harmonic 1 8392 9503 3254 7591 1622 2345 3138 0186 1945 2063 7231 2694 correction H200.Eltpt -2.230972 -1.142923 0.211479 1.147173 2.467725 3.082314 -2.198295 -1.236164 0.141500 0.660147 1.244648 0.830008 -4.122658	(GHz): 13.1446600 frequencies (cm-1): 71.8809 293.7329 440.9682 789.1311 989.9596 1126.4066 1255.7702 1331.2088 1412.4869 1764.3313 3113.9544 3205.3995 (Hartree): -382.133 (Angs): 0.064200 -0.387317 -0.361046 0.565479 0.545511 -0.567691 0.045398 -0.785712 -0.028243 -1.356295 0.273692 1.604246 0.379656	7 930049 0.344730 -0.259035 0.375652 -0.382958 0.198395 -0.052484 -0.254464 1.351149 -1.263260 1.412508 0.376634 -1.427997 -0.313275 0.342337	$\begin{array}{c} 132.1719\\ 332.8483\\ 536.2726\\ 849.8083\\ 1014.8584\\ 1158.0426\\ 1293.0913\\ 1346.1744\\ 1483.8683\\ 3068.2706\\ 3151.3558\\ 3859.9303 \end{array}$
Vibrationa 67. 170. 372. 616. 973. 1068. 1225. 1309. 1393. 1498. 3092. 3158. Zero-point HOCHCHCH20 	constants l harmonic : 8392 9503 3254 7591 1622 2345 3138 0186 1945 2063 7231 2694 correction H200.Eltpt -2.230972 -1.142923 0.211479 1.147173 2.467725 3.082314 -3.453804 -2.198295 -1.236164 0.141500 0.660147 1.244648 0.830008 -4.122658 constants	(GHz): 13.1446600 frequencies (cm-1): 71.8809 293.7329 440.9682 789.1311 989.9596 1126.4066 1255.7702 1331.2088 1412.4869 1764.3313 3113.9544 3205.3995 (Hartree): -382.133 (Angs): 0.064200 -0.387317 -0.361046 0.565479 0.645511 -0.567691 0.041539 0.463988 -0.785712 -0.028243 -1.356295 0.273692 1.604246 0.379656 (GHz): 13.3164800	7 930049 0.344730 -0.259035 0.375652 -0.382958 -0.062484 -0.254464 1.351149 -1.263260 1.412508 0.376634 -1.427997 -0.313275 0.342337 0.8817100	132.1719 332.8483 536.2726 849.8083 1014.5884 1158.0426 1293.0913 1346.1744 1483.8683 3068.2706 3151.3558 3859.9303
Vibrationa 67. 1700 372. 616. 973. 1068. 1225. 1309. 1393. 1498. 3092. 3158. Zero-point HOCHCHCH2CC 	constants l harmonic : 8392 9503 3254 7591 1622 2345 3138 0186 1945 2063 7231 2694 correction H200.Eltpt -2.230972 -1.142923 0.211479 1.147173 2.467725 3.082314 -3.453804 -2.198295 -1.236164 0.141500 0.660147 1.244648 0.830008 -4.122658 constants	(GHz): 13.1446600 frequencies (cm-1): 71.8809 293.7329 440.9682 789.1311 989.9596 1126.4066 1255.7702 1331.2088 1412.4869 1764.3313 3113.9544 3205.3995 (Hartree): -382.133 (Angs): 0.064200 -0.387317 -0.361046 0.565479 0.545511 -0.567691 0.045398 -0.785712 -0.028243 -1.356295 0.273692 1.604246 0.379656	7 930049 0.344730 -0.259035 0.375652 -0.382958 -0.062484 -0.254464 1.351149 -1.263260 1.412508 0.376634 -1.427997 -0.313275 0.342337 0.8817100	$\begin{array}{c} 132.1719\\ 332.8483\\ 536.2726\\ 849.8083\\ 1014.8584\\ 1158.0426\\ 1293.0913\\ 1346.1744\\ 1483.8683\\ 3068.2706\\ 3151.3558\\ 3859.9303 \end{array}$
Vibrationa 67. 170. 372. 616. 973. 1068. 1225. 1309. 1393. 1498. 3092. 3158. Zero-point HOCHCHCH22 C C C C C C C C C C C C C C C C	constants 1 l harmonic 1 8392 9503 3254 7591 1622 2345 3138 0186 1945 2063 7231 2694 correction H200.Eltpt -2.230972 -1.142923 0.211479 1.147173 2.467725 -3.082314 -3.453504 -2.198295 -1.236164 0.141500 0.660147 1.244648 0.830008 -4.122658 constants 1 harmonic 1	(GHz): 13.1446600 frequencies (cm-1): 71.8809 293.7329 440.9662 789.1311 989.9596 1126.4066 1255.7702 1331.2088 1412.4869 1764.3313 3113.9544 3205.3995 (Hartree): -382.133 (Angs): 0.064200 -0.387317 -0.361046 0.565479 0.545511 -0.567691 0.041539 0.469898 -0.785712 -0.028243 -1.356295 0.273692 1.604246 0.379656 (GHz): 13.3164800 frequencies (cm-1):	7 930049 0.344730 -0.259035 0.375652 -0.382958 -0.062484 -0.254464 1.351149 -1.263260 1.412508 0.376634 -1.427997 -0.313275 0.342337 0.8817100	132.1719 332.8483 536.2726 849.8083 1014.5884 1158.0426 1293.0913 1346.1744 1483.8683 3068.2706 3151.3558 3859.9303

330.				
	2599	384.981		534.3830
	6315	793.214		862.2344
	0369	973.871		1011.7579
1068.		1129.829		1178.0602
1214.		1242.434		1280.3932
1305.		1331.011 1408.198		1354.6634 1484.8761
1382.				
1499. 3093.		1785.466 3110.762		3065.4744 3157.8435
3168.		3184.894		3916.5030
		(Hartree): 0.1112		3310.3030
Zero porm	, correction	(marcree). 0.1112	.20	
носнснсн20	H200.Elttc			
E(UM062X/A	ug-CC-pVTZ)	(Hartree): -382.1	4004222	
	state : 2-A			
	coordinates			
С	-2.275809	0.148690	-0.367891	
С	-1.260724	0.112279	0.484643	
С	0.071423	0.733498	0.193929	
С	1.150763	-0.325924	0.094412	
0	2.412869		-0.093776	
0	3.395681	-0.491871	-0.180792	
0	-3.506287	-0.390315	-0.187617	
Н	-2.204780		-1.328060	
Н	-1.382734		1.437314	
Н	0.028218		-0.740915	
Н	0.348530		0.981051	
Н	1.231526		1.004892	
Н	0.998327		-0.756826	
H	-3.551102		0.669474	0.0404700
		GHz): 13.687440		0.8191700
		requencies (cm-1)		02 2100
	8092 2775	90.369 280.759		93.3198 313.8347
	1919	453.974		528.9095
	7630	785.755		851.2485
	6390	993.042		1029.7627
	1590	1122.001		1159.0048
	0828	1269.080		1294.2590
	3283	1318.280		1346.6675
	3583	1419.610		1490.8330
1507.		1765.097		3063.5670
3084.		3108.956	27	3144.2032
3084. 3154.	2420	3108.956 3207.297		3144.2032 3859.5147
3154.	2420	3207.297	6	
3154.	2420		6	
3154. Zero-point	2420	3207.297	6	
3154. Zero-point HOCHCHCH2C	2420 correction CH200.Elttt	3207.297 (Hartree): 0.1114	76 142	
3154. Zero-point HOCHCHCH2C	2420 correction CH200.Elttt	3207.297	76 142	
3154. Zero-point HOCHCHCH2C E(UMO62X/# Electronic	2420 correction CH200.Elttt uug-CC-pVTZ) c state : 2-A	3207.297 (Hartree): 0.1114 (Hartree): -382.1	76 142	
3154. Zero-point HOCHCHCH2C E(UMO62X/# Electronic	2420 correction CH200.Elttt Lug-CC-pVTZ)	3207.297 (Hartree): 0.1114 (Hartree): -382.1	76 142	
3154. Zero-point HOCHCHCH2C E(UMO62X/A Electronic Cartesian C	2420 correction CH200.Elttt uug-CC-pVTZ) c state : 2-A	3207.297 (Hartree): 0.1114 (Hartree): -382.1	76 142	
3154. Zero-point HOCHCHCH2C E(UM062X/# Electronic Cartesian C C	2420 correction H200.Elttt cordinates -2.273429 -1.250519	3207.297 (Hartree): 0.1114 (Hartree): -382.1 (Angs): 0.105513 0.154109	76 142 1.3833875 -0.345910 0.492492	
3154. Zero-point HOCHCHCH2C E(UMO62X/A Electronic C C C C	2420 correction 24200.Elttt ug-CC-pVTZ) cstate : 2-A coordinates -2.273429 -1.250519 0.075477	3207.297 (Hartree): 0.1114 (Hartree): -382.1 (Angs): 0.105513 0.154109 0.744656	r6 142 13833875 -0.345910 0.492492 0.126087	
3154. Zero-point HOCHCHCH2C E(UMO62X/A Electronic Cartesian C C C C	2420 c correction 2H200.Elttt cug-CC-pVTZ) c state : 2-A coordinates -2.273429 -1.250519 0.075477 1.158404	3207.297 (Hartree): 0.1114 (Hartree): -382.1 (Angs): 0.105513 0.154109 0.744656 -0.315660	r6 142 1.3833875 -0.345910 0.492492 0.126087 0.135892	
3154. Zero-point HOCHCHCH2C E(UM062X/A Electronic Cartesian C C C C C C C C	2420 ; correction 24200.Elttt 	3207.297 (Hartree): 0.1114 (Hartree): -382.1 (Angs): 0.105513 0.154109 0.744656 -0.316660 0.340116	r6 142 -0.345910 0.492492 0.126087 0.135892 -0.137218	
3154. Zero-point HOCHCHCH2C E(UM062X/A Electronic Cartesian C C C C C C C C 0 0	2420 : correction 2H200.Elttt 	3207.297 (Hartree): 0.1114 (Hartree): -382.1 (Angs): 0.105513 0.154109 0.744656 -0.315660 0.340116 -0.503981	r6 142 13833875 -0.345910 0.492492 0.126087 0.135892 -0.137218 -0.153931	
3154. Zero-point HOCHCHCH2C E(UM062X/A Electronic Cartesian C C C C C C 0 0 0	2420 ; correction CH200.Elttt 	3207.297 (Hartree): 0.1114 (Hartree): -382.1 (Angs): 0.105513 0.154109 0.744656 -0.315660 0.340116 -0.503981 -0.443689	r6 142 13833875 -0.345910 0.492492 0.126087 0.135892 -0.137218 -0.153931 0.003341	
3154. Zero-point HOCHCHCH2C ECUMO62X/A Electronic Cartesian C C C C C 0 0 H	2420 : correction H200.Elttt 	3207.297 (Hartree): 0.1114 (Hartree): -382.1 (Angs): 0.105513 0.154109 0.744656 -0.315660 0.340116 -0.503981 -0.43689 0.507793	r6 -0.345910 0.492492 0.126087 -0.137218 -0.153931 0.003341 -1.351936	
3154. Zero-point HOCHCHCH2C E(UMO62X// Electronic Cartesian C C C C 0 0 0 H H	2420 : correction 2H200.Elttt 	3207.297 (Hartree): 0.1114 (Hartree): -382.1 (Angs): 0.105513 0.154109 0.744656 -0.315660 0.340116 -0.503981 -0.443689 0.507793 -0.260890	r6 142 13833875 -0.345910 0.492492 0.126087 0.135892 -0.137218 -0.153931 0.003341 -1.351936 1.486384	
3154. Zero-point HOCHCHCH2C E(UMO62X/A Electronic Cartesian C C C C C C C 0 0 0 H H H	2420 ; correction CH200.Elttt 	3207.297 (Hartree): 0.1114 (Hartree): -382.1 (Angs): 0.105513 0.154109 0.744656 -0.315660 0.340116 -0.503981 -0.443689 0.507793 -0.260890 1.201252	r6 142 13833875 -0.345910 0.492492 0.126087 0.135892 -0.137218 -0.153931 0.003341 -1.351936 1.486384 -0.863577	
3154. Zero-point HOCHCHCH20 ECUMO62X/A Electronic Cartesian C C C C C C C 0 0 H H H H H	2420 : correction H200.Elttt : state : 2-A coordinates -2.273429 -1.250519 0.075477 1.158404 2.416046 3.400500 -3.469088 -2.206311 -1.375714 0.027645 0.354735	3207.297 (Hartree): 0.1114 (Hartree): -382.1 (Angs): 0.105513 0.154109 0.744656 -0.315660 0.340116 -0.503981 -0.443689 0.507793 -0.260890 1.201252 1.52938	r6 442 -0.345910 0.492492 0.126087 -0.137218 -0.153931 -0.153931 -1.351936 1.486384 -0.863577 0.832104	
3154. Zero-point HOCHCHCH2C E(UMO62X// Electronic Cartesian C C C C C 0 0 0 H H H H H H H	2420 : correction 2H200.Elttt 	3207.297 (Hartree): 0.1114 (Hartree): -382.1 (Angs): 0.105513 0.154109 0.744656 -0.315660 0.340116 -0.503981 -0.443689 0.507793 -0.260890 1.201252 1.529938 -0.804624	r6 142 13833875 -0.345910 0.492492 0.126087 0.135892 -0.135892 -0.135931 0.003341 -1.351936 1.486384 -0.863577 0.832104 1.105828	
3154. Zero-point HOCHCHCH2C E(UMO62X// Electronic Cartesian C C C C C C O O O H H H H H H H H H	2420 : correction 2H200.Elttt 	3207.297 (Hartree): 0.1114 (Hartree): -382.1 (Angs): 0.105513 0.154109 0.744656 -0.315660 0.340116 -0.503981 -0.443689 0.507793 -0.260890 1.201252 1.529938 -0.804624	r6 142 13833875 -0.345910 0.492492 0.126087 0.135892 -0.135892 -0.135931 0.003341 -1.351936 1.486384 -0.863577 0.832104 1.105828	
3154. Zero-point HOCHCHCH2C ECUMO62X// Electronic Cartesian C C C C C C O O O H H H H H H H H H	2420 : correction H200.Elttt 	3207.297 (Hartree): 0.1114 (Hartree): -382.1 (Angs): 0.105513 0.154109 0.744656 -0.315660 0.340116 -0.503981 -0.43689 0.507793 -0.260890 1.201252 1.52938 -0.804624 -1.068940 -0.375805	76 142 13833875 -0.345910 0.492492 0.126087 0.135892 -0.137218 -0.153931 0.003341 -1.351936 1.486384 -0.863577 0.832104 1.105828 -0.635313 -0.722381	3859.5147
3154. Zero-point HOCHCHCH2C E(UMO62X// Electronic Cartesian C C C C C C O O O H H H H H H H H H H H	2420 : correction 2H200.Elttt 	3207.297 (Hartree): 0.1114 (Hartree): -382.1 (Angs): 0.105513 0.154109 0.744656 -0.315660 0.340116 -0.503981 -0.443689 0.507793 -0.260890 1.201252 1.52938 -0.804624 -1.068940 -0.375805 GHz): 13.848450	r6 442 -0.345910 0.492492 0.126087 0.135892 -0.137218 -0.153931 0.003341 -1.351936 1.486384 -0.863577 0.8325104 1.105828 -0.635313 -0.722381 00 0.8326000	3859.5147
3154. Zero-point HOCHCHCH2C E(UMO62X// Electronic Cartesian C C C C C C O O O H H H H H H H H H H H	2420 : correction 2H200.Elttt 	3207.297 (Hartree): 0.1114 (Hartree): -382.1 (Angs): 0.105513 0.154109 0.744656 -0.315660 0.340116 -0.503981 -0.43689 0.507793 -0.260890 1.201252 1.52938 -0.804624 -1.068940 -0.375805	r6 142 13833875 -0.345910 0.492492 0.126087 0.135892 -0.135892 -0.153931 0.003341 -1.351936 1.466384 -0.863577 0.832104 1.105828 -0.635313 -0.722381 00 0.8326000 :	3859.5147
3154. Zero-point HOCHCHCH20 ECUMO62X// Electronic Cartesian C C C C C C O O O H H H H H H H H H H H	2420 : correction ::::::::::::::::::::::::::::::::::::	3207.297 (Hartree): 0.1114 (Hartree): -382.1 (Angs): 0.105513 0.154109 0.744656 -0.315660 0.340116 -0.503981 -0.443689 0.507793 -0.260890 1.201252 1.529938 -0.804624 -1.068940 -0.375805 GHz): 13.84845C requencies (cm-1)	76 1422 -0.345910 0.492492 0.126087 -0.137218 -0.153931 -0.153931 -1.351936 1.486384 -0.863577 0.832104 1.105828 -0.635513 -0.722381 00 0.8326000 1: 4	0.8185100
3154. Zero-point HOCHCHCH2C E(UMO62X// Electronic Cartesian C C C C C C C C C C O O O H H H H H H H	2420 : correction H200.Elttt : state : 2-A coordinates -2.273429 -1.250519 0.075477 1.158474 2.416046 3.400500 -3.469088 -2.206311 -1.375714 0.027645 0.354735 1.248309 1.003251 -4.091178 constants (1.harmonic f 7469	3207.297 (Hartree): 0.1114 (Hartree): -382.1 (Angs): 0.105513 0.154109 0.744656 -0.315660 0.340116 -0.503981 -0.443689 0.507793 -0.260890 1.201252 1.529938 -0.804624 -1.066940 -0.375805 GHz): 13.848450 requencies (cm-1) 90.357	76 442 -0.345910 0.492492 0.126087 0.135892 -0.137218 -0.153931 0.003341 -1.351936 1.486384 -0.863577 0.832104 1.105828 -0.635313 -0.722381 20 0.8326000 1: -4 -33	0.8185100 103.0039
3154. Zero-point HOCHCHCH2C E(UMO62X// Electronic Cartesian C C C C C C O O O H H H H H H H H H H H	2420 : correction 2H200.Elttt 	3207.297 (Hartree): 0.1114 (Hartree): -382.1 (Angs): 0.105513 0.154109 0.744656 -0.315660 0.340116 -0.503981 -0.443689 0.507793 -0.260890 1.201252 1.52938 -0.804624 -1.068940 -0.375805 GHz): 13.848450 requencies (cm-1) 90.355 229.256	76 142 13833875 -0.345910 0.492492 0.126087 0.135892 -0.135892 -0.1353931 0.003341 -1.351936 1.486384 -0.863577 0.832104 1.105828 -0.635313 -0.722381 00 0.8326000 1: 44 33 25	0.8185100 103.0039 299.1034
3154. Zero-point HOCHCHCH20 ECUMO62X/A Electronic Cartesian C C C C C C C C C 0 0 0 H H H H H H H H	2420 : correction ::H200.Elttt ::state : 2-A coordinates -2.273429 0.075477 1.158404 2.416046 3.400500 -3.469088 -2.206311 -1.375714 0.027645 0.354735 1.248309 1.003251 -4.091178 .constants (1 harmonic f 7469 1623 3737	3207.297 (Hartree): 0.1114 (Hartree): -382.1 (Angs): 0.105513 0.154109 0.744656 -0.315660 0.340116 -0.503981 -0.443689 0.507793 -0.260890 1.201252 1.529938 -0.804624 -1.068940 -0.375805 GHz): 13.848450 requencies (cm-1) 90.357 229.256 359.870 784.705 986.912	76 142 13833875 -0.345910 0.492492 0.126087 0.135892 -0.137218 -0.153931 0.003341 -1.351936 1.486384 -0.863577 0.832104 1.105828 -0.635313 -0.722381 20 0.8326000 1: 4 33 36 6	0.8185100 103.0039 299.1034 526.9658
3154. Zero-point HOCHCHCH2C E(UM062X// Electronic Cartesian C C C C C C O O O H H H H H H H H H H H	2420 : correction 2H200.Elttt 	3207.297 (Hartree): 0.1114 (Hartree): -382.1 (Angs): 0.105513 0.154109 0.744656 -0.315660 0.340116 -0.503981 -0.443689 0.507793 -0.260890 1.201252 1.529938 -0.804624 -1.068940 -0.375805 GHz): 13.848450 requencies (cm-1) 90.357 229.256 359.870 784.700 986.912 1124.112	76 142 13833875 -0.345910 0.492492 0.126087 0.135892 -0.135892 -0.135931 0.003341 -1.351936 1.486384 -0.863577 0.832104 1.105828 -0.635313 -0.722381 00 0.8326000 1: 44 33 36 11	0.8185100 103.0039 299.1034 526.9658 883.0777 1029.3380 1179.2551
3154. Zero-point HOCHCHCH20 ECUMO62X/A Electronic Cartesian C C C C C C C 0 0 0 H H H H H H H H H H	2420 : correction H200.Elttt : state : 2-A coordinates -2.273429 -1.250519 0.075477 1.158444 2.416046 3.400500 -3.469088 -2.206311 -1.375714 0.027545 0.354735 1.248309 1.003251 -4.091178 . constants (1) 1 harmonic f 7469 1623 3737 0482 4995 2365 0412	3207.297 (Hartree): 0.1114 (Hartree): -382.1 (Angs): 0.105513 0.154109 0.744656 -0.315660 0.340116 -0.633981 -0.443689 0.507793 -0.260890 1.201252 1.529938 -0.804624 -1.068940 -0.375805 GHz): 13.848450 requencies (cm-1) 90.357 229.256 359.877 784.700 988.913 1124.112	76 442 -0.345910 0.492492 0.126087 0.1365892 -0.137218 -0.153931 0.003341 -1.351936 1.486384 -0.863577 0.832104 1.105828 -0.635313 -0.722381 00.8326000 14 33 35 56 57 50 50 50 50 50 50 50 50 50 50	0.8185100 103.0039 299.1034 526.9658 863.0777 1029.3380 1179.2551 1293.4717
3154. Zero-point HOCHCHCH2C Electronic Cartesian C C C C C C C C C C C C C C C C C C C	2420 : correction H200.Elttt .: state: 2-A coordinates -2.273429 -1.250519 0.075477 1.158404 2.416046 3.400500 -3.469088 -2.206311 -1.375714 0.027645 0.354735 1.248309 1.003251 -4.091178 . constants (1 harmonic f 7469 1623 3737 0482 4995 2365 0412 6613	3207.297 (Hartree): 0.1114 (Hartree): -382.1 (Angs): 0.105513 0.154109 0.744656 -0.315660 0.340116 -0.503981 -0.443689 0.507793 -0.260890 1.201252 1.529938 -0.804624 -1.068940 -0.375805 GHz): 13.848450 requencies (cm-1) 90.357 229.256 359.870 784.700 986.913 1124.112 1244.055 1312.785	76 142 13833875 -0.345910 0.492492 0.126087 0.135892 -0.137218 -0.137218 -0.137218 -0.137218 -0.137218 -1.351936 1.486384 -0.863577 0.832104 1.105828 -0.635313 -0.72281 00 0.8326000 : : 4 33 36 14 33 36 14 38 38 38 38 38 38 38 38 38 38	0.8185100 103.0039 299.1034 526.9658 863.0777 1029.3380 1179.2551 1293.4717 1355.5095
3154. Zero-point HOCHCHCH20 E(UM062X// Electronic Cartesian C C C C C C 0 0 0 H H H H H H H H H H H	2420 : correction H200.Elttt .: state : 2-A coordinates -2.273429 0.075477 1.158404 2.416046 3.400500 -3.469088 -2.206311 -1.375714 0.027645 1.246309 1.027645 1.246309 1.24766 1.2476 1.24766 1.2476 1.24766 1.24766 1.	3207.297 (Hartree): 0.1114 (Hartree): -382.1 (Angs): 0.105513 0.154109 0.744656 -0.315660 0.340116 -0.503981 -0.443689 0.507793 -0.260890 1.201252 1.529938 -0.804624 -1.068940 -0.375805 GHz): 13.848450 requencies (cm-1) 90.357 229.256 359.870 784.700 986.913 1124.112 1244.055 1312.788 1415.547	76 142 13833875 -0.345910 0.492492 0.126087 0.135892 -0.137218 -0.153931 0.003341 -1.351936 1.486384 -0.863577 0.8322104 1.105828 -0.635313 -0.722381 00.8326000 1: 44 33 36 21 22 24 24 24	0.8185100 103.0039 299.1034 526.9658 863.0777 1029.3380 1179.2551 1293.4717 1355.5095 1491.3168
3154. Zero-point HOCHCHCH2C ECUMO62X// Electronic Cartesian C C C C C C 0 0 0 H H H H H H H H H H H	2420 : correction H200.Elttt : state : 2-A coordinates -2.273429 -1.250519 0.075477 1.158444 2.416046 3.400500 -3.469088 -2.206311 -1.375714 0.027547 1.0354735 1.243309 1.003251 -4.091178 . constants (1) 1 harmonic f 7469 1623 3737 0482 4995 2365 0412 6613 0788 2022	3207.297 (Hartree): 0.1114 (Hartree): -382.1 (Angs): 0.105513 0.154109 0.744656 -0.315660 0.340116 -0.43689 0.507793 -0.260890 1.201252 1.529938 -0.804624 -1.068940 -0.375805 GHz): 13.848450 requencies (cm-1) 90.357 229.256 359.877 784.705 986.913 1124.112 1244.055 1312.786	76 142 13833875 -0.345910 0.492492 0.126087 0.135892 -0.137218 -0.153931 0.003341 -1.351936 1.486384 -0.863577 0.832104 1.105828 -0.635313 -0.722381 00.8326000 14 13 14 15 16 16 16 16 16 16 16 16 16 16	0.8185100 103.0039 299.1034 526.9658 863.0777 1029.3380 1179.2551 1293.4717 1355.5095 1491.3168 3061.7607
3154. Zero-point HOCHCHCH2C Electronic Cartesian C C C C C C C C C C O O H H H H H H H H	2420 : correction H200.Elttt .: state : 2-A coordinates -2.273429 -1.250519 0.075477 1.158404 2.416046 3.400500 -3.469088 -2.20311 -1.375714 0.027645 0.354735 1.248309 1.003251 -4.091178 . constants (1 harmonic f 7469 1623 3737 7469 1623 3737 0482 2955 0412 6613 0788 2022 0660	3207.297 (Hartree): 0.1114 (Hartree): -382.1 (Angs): 0.105513 0.154109 0.744656 -0.315660 0.340116 -0.503981 -0.443689 0.507793 -0.260890 1.201252 1.529938 -0.804624 -1.068940 -0.375805 GHz): 13.848450 requencies (cm-1) 90.357 229.256 359.870 784.700 986.913 1124.112 1244.055 1312.786 1415.547 1788.395 3106.165	76 142 13833875 -0.345910 0.492492 0.126087 0.135892 -0.137218 -0.137218 -0.137218 -0.137218 -0.137218 -1.351936 1.486384 -0.863577 0.832104 1.105828 -0.635313 -0.72281 0.635313 -0.8326000 : : 4 33 35 36 38 38 38 38 38 39 39 30 30 30 30 30 30 30 30 30 30	0.8185100 103.0039 299.1034 526.9658 863.0777 1029.3380 1179.2551 1293.4717 1355.5095 1491.3168 3061.7607 3145.2990
3154. Zero-point HOCHCHCH20 E(UM062X// Electronic Cartesian C C C C C C C C C C C C C C C C C C C	2420 : correction :H200.Elttt 	3207.297 (Hartree): 0.1114 (Angs): 0.105513 0.154109 0.744656 -0.315660 0.340116 -0.503981 -0.443689 0.507793 -0.260890 1.201252 1.529938 -0.804624 -1.068940 -0.375805 GHz): 13.848450 requencies (cm-1) 90.357 229.256 359.870 784.700 986.913 1124.112 1244.055 1312.788 1415.547 1788.395 3106.166 3184.875	76 142 13833875 -0.345910 0.492492 0.126087 0.135892 -0.137218 -0.153931 0.003341 -1.351936 1.486384 -0.863577 0.8322104 1.105828 -0.635313 -0.722381 0.8326000 1: 44 33 35 36 21 22 24 35 36 24 35 36 36 37 38 38 38 38 38 38 38 38 38 38	0.8185100 103.0039 299.1034 526.9658 863.0777 1029.3380 1179.2551 1293.4717 1355.5095 1491.3168 3061.7607
3154. Zero-point HOCHCHCH20 E(UM062X// Electronic Cartesian C C C C C C C C C C C C C C C C C C C	2420 : correction :H200.Elttt 	3207.297 (Hartree): 0.1114 (Hartree): -382.1 (Angs): 0.105513 0.154109 0.744656 -0.315660 0.340116 -0.503981 -0.443689 0.507793 -0.260890 1.201252 1.529938 -0.804624 -1.068940 -0.375805 GHz): 13.848450 requencies (cm-1) 90.357 229.256 359.870 784.700 986.913 1124.112 1244.055 1312.786 1415.547 1788.395 3106.165	76 142 13833875 -0.345910 0.492492 0.126087 0.135892 -0.137218 -0.153931 0.003341 -1.351936 1.486384 -0.863577 0.8322104 1.105828 -0.635313 -0.722381 0.8326000 1: 44 33 35 36 21 22 24 35 36 24 35 36 36 37 38 38 38 38 38 38 38 38 38 38	0.8185100 103.0039 299.1034 526.9658 863.0777 1029.3380 1179.2551 1293.4717 1355.5095 1491.3168 3061.7607 3145.2990
3154. Zero-point HOCHCHCH20 E(UM062X// Electronic Cartesian C C C C C C C C C C C C C C C C C C C	2420 : correction :H200.Elttt 	3207.297 (Hartree): 0.1114 (Angs): 0.105513 0.154109 0.744656 -0.315660 0.340116 -0.503981 -0.443689 0.507793 -0.260890 1.201252 1.529938 -0.804624 -1.068940 -0.375805 GHz): 13.848450 requencies (cm-1) 90.357 229.256 359.870 784.700 986.913 1124.112 1244.055 1312.788 1415.547 1788.395 3106.166 3184.875	76 142 13833875 -0.345910 0.492492 0.126087 0.135892 -0.137218 -0.153931 0.003341 -1.351936 1.486384 -0.863577 0.8322104 1.105828 -0.635313 -0.722381 0.8326000 1: 44 33 35 36 21 22 24 35 36 24 35 36 36 37 38 38 38 38 38 38 38 38 38 38	0.8185100 103.0039 299.1034 526.9658 863.0777 1029.3380 1179.2551 1293.4717 1355.5095 1491.3168 3061.7607 3145.2990
3154. Zero-point HOCHCHCH2C E(UM062X// Electronic Cartesian C C C C C 0 0 0 H H H H H H H H H H H H	2420 : correction 24200.Elttt .: state : 2-A coordinates -2.273429 0.075477 1.158404 2.416046 3.400500 -3.46008 4.2.206311 -1.375714 0.027645 1.042764 0.354735 1.248309 1.003251 -4.091178 .: constants (1 harmonic f 7469 1623 3737 0482 4995 2365 0412 6613 0788 2022 0660 8118 : correction	3207.297 (Hartree): 0.1114 (Angs): 0.105513 0.154109 0.744656 -0.315660 0.340116 -0.503981 -0.443689 0.507793 -0.260890 1.201252 1.529938 -0.804624 -1.068940 -0.375805 GHz): 13.848450 requencies (cm-1) 90.357 229.256 359.870 784.700 986.913 1124.112 1244.055 1312.788 1415.547 1788.395 3106.166 3184.875	76 142 13833875 -0.345910 0.492492 0.126087 0.135892 -0.137218 -0.153931 0.003341 -1.351936 1.486384 -0.863577 0.832104 1.105828 -0.635313 -0.722381 00.8326000 1: 74 33 36 66 21 22 28 24 25 25 25 25 26 27 26 27 27 28 29 20 20 20 20 20 20 20 20 20 20	0.8185100 103.0039 299.1034 526.9658 863.0777 1029.3380 1179.2551 1293.4717 1355.5095 1491.3168 3061.7607 3145.2990

С	1.217486	0.279742	0.364305
С	0.341773	1.097742	-0.320596
С	-1.027092	1.246613	0.229747
С	-1.844235	-0.064593	-0.045476
0	-0.992753	-1.095210	-0.485394

0	0.005605	-1.255843	0.439528	
U H	2.391428 1.213890	-0.139894 0.247341	-0.136307 1.445253	
Н	0.518331	1.286381	-1.373712	
H	-0.974047 -1.549034	1.394725 2.096788	1.307886 -0.204608	
Н	-2.361650	-0.370132	0.865237	
Н	-2.563582	0.066706	-0.852405	
H	2.354263 . constants (G	-0.151259	-1.098142	1.7445200
		Hz): 4.7724200 equencies (cm-1):	2.2768000	1.7445200
i685.		79.5739		248.9258
	7727	368.0530		402.7393
	1075 4000	441.7393 781.5885		542.8748 819.2272
	5753	903.7398		977.2995
1039. 1159.		1100.8839		1133.4693 1268.0599
1279.		1225.4296 1296.2485		1321.3174
1371.		1405.3781		1487.8162
1504. 3087.		1563.6009 3127.3766		3068.4393 3146.3952
3173.		3211.4429		3854.2426
Zero-point	correction (Hartree): 0.11077	C	
TS HOCHCHC	USCUSOD CHCUO	CHCHCHOCHOOD Fo		
		CHCHCH2CH2OO.Ec		
E(CCSD(T)/	Aug-CC-pVTZ)	(Hartree): -381.5	7644612	
	-CC-pVTZ) (Ha .agnostic: 0.	rtree): -381.5099	9223	
		tree): -381.46077	651	
E(MP3/Aug-	CC-pVTZ) (Har	tree): -381.49072	084	
		rtree): -381.4783		
		rtree): -381.5038 rtree): -380.1092		
		tree): -380.08883		
		Hartree): -382.11	687402	
	: state : 2-A coordinates (Angs).		
C	1.155879	0.174702	0.396882	
C	0.378016	1.143937	-0.200909	
C C	-1.050426 -1.791931	1.263609 -0.024462	0.187134 -0.246750	
0	-1.122666	-1.127408	0.316294	
0	0.084327	-1.281446	-0.319510	
О Н	2.404324 0.959046	-0.122337 -0.158255	0.004603 1.406366	
н	0.705464	1.550892	-1.151471	
Н	-1.160467	1.353572	1.268525	
H	-1.521335 -2.806017	2.128324 -0.050121	-0.278811 0.151243	
Н	-1.807149	-0.117482	-1.333491	
Н	2.553350	0.195881	-0.891592	
	. constants (G 1 harmonic fr	Hz): 4.8099700 equencies (cm-1):	2.3018300	1.7081900
i612.		155.8931		259.5245
	9601	339.9696		400.6085
	1901 7723	440.3496 747.5627		541.4172 862.9943
	5439	972.9901		987.3404
1024.		1090.4612		1128.1823
1165. 1277.		1214.9112 1318.6330		1262.3010 1327.6199
1367.		1403.7461		1484.0993
1488.		1571.1142		3073.6098
3076. 3172.		3128.1857 3222.8911		3139.6010 3853.6386
		Hartree): 0.11109	9	
TS UDDUDUD		CHCHCHOCHOOD P+ 1		
		CHCHCH2CH200.Et.b		
E(UM062X/A	ug-CC-pVTZ) (Hartree): -382.10	677807	
	state : 2-A			
Cartesian C	coordinates (1.214263	Angs): 0.289700	0.332681	
С	0.326195	1.114648	-0.316324	
С	-1.033088	1.235463	0.261697	
C D	-1.845033 -0.991057	-0.070021 -1.100931	-0.053565 -0.491333	
0	0.004584	-1.260867	0.433509	
0	2.353683	-0.063418	-0.294347	
H H	1.212212 0.498114	0.218401 1.324250	1.414086 -1.363766	
Н	-0.967915	1.341177	1.344097	
Н	-1.571161		-0.132183	
H H	-2.385987 -2.544451	-0.385297 0.076333	0.840440 -0.875285	
Н	2.847487	-0.687210	0.243044	
	constants (G			1.7416400
Vibrationa i672.		equencies (cm-1): 91.4225		248.4742
	6830	318.7083		368.7678
416.	8751	431.7870		540.0841

655,4871	795.1183	823, 1929
885.9184	903.5206	972.9894
1036.2457	1094.7108	1133.0696
1177.5571	1217.2911	1251.4219
1276.5256	1297.2793	1318.4758
1357.5098	1390.8892	1487.3773
1503.7334	1588.4282	3065.0986
3087.2872	3126.5789	3145.9153
3174.3288	3205.5509	3893.7939
Zero-point correction	(Hartree): 0.110621	

TS.HOCHCHCH2CH2OO.cycHOCHCHCH2CH2OO.Et

E(CCSD(T)/Aug-CC-pVTZ) (Hartree): -381.57685956 E(CCSD/Aug-CC-pVTZ) (Hartree): -381.51053770 T1 diagnostic: 0.028927 E(MP2/Aug-CC-pVTZ) (Hartree): -381.46051972 E(MP3/Aug-CC-pVTZ) (Hartree): -381.49081210 E(MP3/Aug-CC-pVTZ) (Hartree): -381.49081210 E(PMP2/Aug-CC-pVTZ) (Hartree): -381.47833678 E(PUHF/Aug-CC-pVTZ) (Hartree): -381.50423593 E(PUHF/Aug-CC-pVTZ) (Hartree): -380.11048561 E(UHF/Aug-CC-pVTZ) (Hartree): -380.08990202 E(UM062X/Aug-CC-pVTZ) (Hartree): -382.11743003 Electronic state : 2-A Cartesian coordinates (Angs): 1.147043 0.214569 0.362170 С С 0.350660 1.166516 -0.223427-1.071962 1.255057 0.192903 С С -1.791056 -0.052670 -0.223763 Ö -1.091404 -1.144407 0.327652 0 0 0.098491 -1.285160-0.3431132.388067 0.005591 -0.115672 Н 0.939296 -0.138660 1.365124 Н 0.673943 1.583833 -1.167781 Н -1.167356 1.347532 1.275518 -1.573728 H 2.104419 -0.268728 -0.098079 0.192044 Н Н -1.822870 -0.148961 -1.309517 Н 2.778671 -0.759101 0.315106 Rotational constants (GHz): 4.7651800 2.3156100 Vibrational harmonic frequencies (cm-1): 159.4186 342.8123 i590.6847 294.5891 399,9901 435,6672

595.4815	773.5039	860.5234
934.0770	971.0382	982.5272
1020.8763	1084.1233	1128.2875
1182.8838	1208.9500	1256.2854
1265.7570	1319.9350	1332.9792
1358.1819	1384.0530	1483.8822
1488.5767	1600.3175	3075.6803
3076.1514	3129.3890	3140.5615
3185.3172	3208.4006	3884.7204
Zero-point correction	(Hartree): 0.111054	

1.7036200

269.6552 374.2063

538,4892

1.5310900

135.0800

269.3807 535.0364

851.3365

1014.7206

1130.9052 1284.3392

1385 4671

1472.3424

3052.2248

3178.5278

3910.7664

HOCHCHCH2CH2OO.Zcptt

1303.6282

1420.2666

1505,9929

3086.2696

3182.7917

E(UM062X/Aug-CC-pVTZ) (Hartree): -382.13711336 Electronic state : 2-A Cartesian coordinates (Angs): -0.554659 -0.256263 С -1.776794C -1.493800 0.732244 -0.393931 0.179422 1.507229 С -0.341202 0.865022 0.702094 0.611509 C O 1.362636 0.001504 -0.5500340 2.306136 -0.829333 -0.236274 0 -1.045956-1.4154740.509502 H -2.641959 -0.983117 -0.748092 -2.189973 1.293835 -1.001782 Н H -0.017457 2.242074 2.085016 -0.560669 Н 1.667247 0.637097 0.959066 H 1.352616 Η -0.043564 н -1.284185 -2.321888 0.308221 Rotational constants (GHz): 3.9278800 2.0404800 Vibrational harmonic frequencies (cm-1): 45.9236 64.9179 247.0910 385.3755 265.4998 449.8302 742.0012 759.3706 877.4570 975.0962 1055.0647 1232.4978 1080.1995 1259.8112

1317.0023

1446.4422

1788.8382

3096.1607

3214.4693

235

Zero-point	correction	(Hartree):	0.111681
------------	------------	------------	----------

Zero-point correctio	n (Hartree): 0.11168	1	
HOCHCHCH2CH2O0.Zctpt			
E(UM062X/Aug-CC-pVTZ) (Hartree): -382.138	358979	
Electronic state : 2 Cartesian coordinate	-A	556575	
C 2.25855	5 0.186620	-0.159502	
C 1.32438 C -0.13891	2 1.115087	-0.020896	
C -0.13891	0 0.947789	0.264829	
C -0.67034 D -2.09745	1 -0.455162	0.176316 0.413555	
0 -2.74261 0 2.01900 H 3.28489 H 1.67155	4 0.049252	-0.592871 -0.046563 -0.367898 -0.122294	
0 2.01900	7 -1.155385	-0.046563	
Н 3.28489	5 0.462810	-0.367898	
H 1.67155 H -0.36519		-0.122294 1.258467	
		-0.443552	
Н -0.70841 Н -0.50357	7 -0.913031	-0.802703	
H -0.27315	0 -1.120533	0.949555	
	9 -1.648133		1 1659700
Rotational constants	(GHZ): 6.2539000 frequencies (cm-1):		1.1658700
21.5428	88.9392		136.3872
180.6831	222.3307		282.7500
372.7885	454.7840		567.1876
745.0536	765.6149		806.7722
929.2624 1054.0019	975.1060 1098.4514		977.1411 1128.5862
1236.7695	1247.2451		1290.1310
1310.8892	1328.5947		1348.8740
1422.8371	1441.6560		1484.8573
1496.2722	1791.5757		3050.7558
3091.2172	3117.6643 3213.3065		3185.2642 3917.4230
3187.6863 Zero-point correctio	5213.3065 n (Hartree): 0.111563		3917.4230
HOCHCHCH2CH2OO.Zcttc			
E(UM062X/Aug-CC-pVTZ) (Hartree): -382.134	142233	
Point group : CS			
Electronic state : 2			
Cartesian coordinate C -0.37720	s (Angs): 5 -2.307271	0.000000	
	5 -1.684238	0.000000	
C 1.15471	5 -1.684238 8 -0.224566 0 750786	0.000000	
C -0.00000	0.150100	0.000000	
0 0.57130		0.000000	
0 -0.34916	6 2.989418	0.000000	
0 -1.64143 H -0.40850		0.000000	
Н -0.40850 Н 1.64862	5 -3.388123 6 -2.350758	0.000000	
Н 1.77708		0.872495	
Н 1.77708	9 -0.010247	-0.872495	
Н -0.61713		-0.897332	
H -0.61713 H -1.64926	4 0.675760 4 -0.850327	0.897332	
Rotational constants	(GHz): 5.8449000	1.2754700	1.0608800
Vibrational harmonic	irequencies (cm-1):		
43.1149 (A") 81.4073	(A")	129.0539 (A')
149.1265 (A"			311.4776 (A")
379.5594 (A' 751.1183 (A"			508.2954 (A') 814.7686 (A")
913.8562 (A'			1031.8930 (A')
1073.4671 (A'			1145.5511 (A')
1230.7542 (A') 1253.1947		1290.3416 (A')
1317.5934 (A"			1362.1290 (A')
1427.3542 (A' 1532.5811 (A'			1497.6006 (A') 3052.1786 (A')
3061.3874 (A'			3121.4614 (A")
3196.9164 (A'			3910.9139 (A')
Zero-point correctio	n (Hartree): 0.111763	3	
HOCHCHCH2CH2O0.Zcttt			
E(UM062X/Aug-CC-pVTZ) (Hartree)	769930	
Point group : CS		00000	
Electronic state : 2 Cartesian coordinate			
C -0.41064		0.000000	
C 0.79006		0.000000	
C 1.15813		0.000000	
C 0.00000		0.000000	
0 0.59574		0.000000	
0 -0.30624 0 -1.57975		0.000000	
U -1.57975 Н -0.51484		0.000000	
Н 1.61989		0.000000	
Н 1.78397		0.871782	
H 1.78397		-0.871782	
Н -0.62433		-0.886550	
H -0.62433 H -2.32758		0.886550 0.000000	
	2.100000	0.000000	

Rotational co	nstants (GH:	z): 5.8453500		1.3275400	1.0964700
		quencies (cm-1):			
	3 (A")	78.2270			128.1975 (
138.347		253.4598			270.7581 (
	1 (A')	456.1568			510.4761 (
	6 (A") 8 (A')	770.0082 978.1798		A') A")	803.5707 (1016.3361 (
1069.146		1076.6634			1144.0290 (
1221.362		1252.0845		A')	1299.7341 (
1314.276		1315.9130			1340.0882 (
1428.747	4 (A')	1443.9492			1493.9967 (
1503.716		1792.5665		A')	3051.8416 (
3079.823	6 (A")	3111.9295			3171.9629 (
3187.675	2 (A')	3213.1564	(A')	3916.7245 (
Zero-point co	rrection (Ha	artree): 0.11141	8		
HOCHCHCH2CH2O					
E/IMOCOV / A			120	006	
Electronic st		artree): -382.14	139	990	
Cartesian coo					
		-0.146900	0	.370704	
	0.997116	0.936025		.587248	
	0.077260			.337557	
	1.434514			.094846	
	1.333949			.393721	
	1.297258	-1.365867		.677108	
	1.644538	-0.999462		.676321	
	2.531448	-0.435613	1	.045857	
н –	1.192722	1.491430	1	. 493099	
	0.201334	1.255270		.380993	
	0.200699		-0	.228546	
Н	2.192512	1.171852	-0	.773936	
	1.761229	0.867044		.938717	
н –	0.785432	-0.913843			
		z): 3.6140200		2.2889700	1.7079300
Vibrational h	armonic fre	quencies (cm-1):			
58.257	4	93.1132			123.1605
232.340		265.0035			361.0549
456.488		524.6469			582.7744
657.969		761.3718			837.5371
919.585		981.6888			992.3137
1035.998		1083.2694			1141.7043
1223.111		1228.6007			1276.7832
1312.692		1350.0219			1370.6682
1383.060		1438.3066			1483.6831
1488.036		1742.8540			3054.4239
3091.748		3110.0397			3163.6564
3210.915		3231.1092			3838.7502
Zero point co	TIECTION (IN	artree): 0.11187	5		
HOCHCHCH2CH2O	0.Zeppt				
~~~~~~~~~~~					
E(UM062X/Aug-	CC-pVTZ) (Ha	artree): -382.13	954	204	
Electronic st					
Cartesian coo		ngs):			
	1.914859		-0	.431387	
С	0.985666	1.025018	-0	.298066	
C –	0.116046	0.973688	0	.714388	
	1.485281	0.843125		.071006	
	1.596557	-0.397079		.661614	
	1.635879	-1.415766		.141001	
	1.969504	-0.998001		.385586	
	2.684108	0.156570		. 191408	
	1.022074	1.860050		.985306	
	0.028552	0.133836		.392152	
	0.126916	1.885411		.316826	
	2.284305 1.659541	0.853205 1.610620		.810695 .682013	
	1.659541 2.644287	-1.607334		.083620	
Rotational co				1.8180600	1.4550000
		quencies (cm-1):		1.0100000	1.4000000
28.323		10encres (cm 1): 59.2797			144.7891
214.553		252.6226			295.0937
378.797		519.7864			568.4510
668.285	6	766.4669			861.6718
890.917	0	973.7082			995.9278
1047.580		1076.0585			1148.4667
1215.058		1257.7825			1277.3019
1296.005		1313.5432			1357.1520
1398.746		1444.7125			1481.0926
1490.772		1785.2217			3064.5679
3089.800		3132.9715			3151.1366
3184.511		3210.8037			3919.8909
Zero-point co		artree) () 11154	3		
	rrection (Ha				
unquququages					
HOCHCHCH2CH2O	0.Zgptc				
~~~~~~~~~~	0.Zgptc	artree): -382.14		976	

Cartesian coordinates (Angs):

artesian	coordinates	(Angs):	
С	1.897914	-0.385648	-0.365766
С	1.383603	0.840262	-0.401496

С				
	0.264452	1.332044	0.474141	
С	-1.122747	0.977069	-0.024651	
0	-1.262451	-0.455486	0.137606	
0	-2.386318		-0.330991	
н	1.496806 2.743478	-0.659416	0.410545 -0.982587	
н	1.826601		-1.102642	
Н	0.369226		1.491084	
н	0.315083	2.417337	0.557387	
Н	-1.913850		0.563359	
Н	-1.261010	1.196692	-1.081776	
H	0.596840	-1.270578	0.724538	1 4146100
Rotational of Vibrational		(GHz): 4.0906500 frequencies (cm-1):	1.8775300	1.4146100
68.98		87.6903		136.6126
229.92		265.9066		335.7055
440.94	111	503.4870		609.9387
656.82		765.8418		844.7707
899.02		994.9890		1024.7678
1053.73		1087.6190		1138.3086
1222.67 1295.50		1254.0154 1353.6839		1290.0043 1378.2692
1396.60		1439.7699		1481.4740
1500.22		1746.2514		3053.1188
3087.81		3118.3686		3150.7968
3205.25	596	3225.7012		3823.1965
Zero-point o	correction	(Hartree): 0.112013	3	
HOCHCHCH2CH2				
		(Hartree): -382.140	19926	
Electronic a			13320	
Cartesian co				
С	2.270326	-0.081809	0.116109	
C	1.368345	-1.008545	-0.173754	
С	-0.033049	-0.679805	-0.596835	
С	-0.912228	-0.443690	0.621475	
0	-2.280375 -2.418909	-0.204704 0.964599	0.228308 -0.318224	
0	1.972686	1.245837	0.034722	
н	3.276542		0.429921	
н	1.665202		-0.067885	
Н	-0.047455	0.226657	-1.201609	
Н	-0.455768		-1.188285	
Н	-0.964202		1.263055	
H	-0.572122 2.750225	0.420624 1.776249	1.189408	
			0.214973	
				1 1808600
Rotational o	constants ((GHz): 5.5989900	1.3520200	1.1808600
Rotational of Vibrational	constants (harmonic f	(GHz): 5.5989900 requencies (cm-1):		
Rotational o	constants (harmonic f 704	(GHz): 5.5989900		1.1808600 120.2632 286.3124
Rotational of Vibrational 43.37	constants (harmonic f 704 534	(GHz): 5.5989900 Frequencies (cm-1): 65.7348		120.2632
Rotational of Vibrational 43.37 202.96 355.03 679.56	constants (harmonic f 704 334 370 390	GHz): 5.5989900 requencies (cm-1): 65.7348 257.3635 527.0481 764.8308		120.2632 286.3124 572.4761 817.1081
Rotational of Vibrational 43.37 202.96 355.03 679.56 959.45	constants (harmonic f 704 334 370 590 980	GHz): 5.5989900 requencies (cm-1): 65.7348 257.3635 527.0481 764.8308 972.6762		120.2632 286.3124 572.4761 817.1081 985.8933
Rotational of Vibrational 43.37 202.96 355.03 679.56 959.48 1066.53	constants (harmonic f 704 334 370 390 980 337	GHz): 5.5989900 requencies (cm-1): 65.7348 257.3635 527.0481 764.8308 972.6762 1079.6370		120.2632 286.3124 572.4761 817.1081 985.8933 1137.5424
Rotational of Vibrational 43.37 202.96 355.03 679.56 959.46 1066.53 1223.25	constants (harmonic f 704 334 370 390 980 337 900	(GHz): 5.5989900 requencies (cm-1): 65.7348 257.3635 527.0481 764.8308 972.6762 1079.6370 1259.5267		120.2632 286.3124 572.4761 817.1081 985.8933 1137.5424 1290.9339
Rotational of Vibrational 43.37 202.96 355.03 679.56 959.48 1066.55 1223.29 1294.55	constants (harmonic f 704 334 370 390 980 337 900 599	(GHz): 5.5989900 requencies (cm-1): 65.7348 257.3635 527.0481 764.8308 972.6762 1079.6370 1259.5267 1306.4462		120.2632 286.3124 572.4761 985.8933 1137.5424 1290.9339 1335.8659
Rotational of Vibrational 43.37 202.96 355.03 679.56 959.46 1066.53 1223.25	constants (harmonic f 704 334 370 380 380 387 387 390 387 387	(GHz): 5.5989900 requencies (cm-1): 65.7348 257.3635 527.0481 764.8308 972.6762 1079.6370 1259.5267		120.2632 286.3124 572.4761 817.1081 985.8933 1137.5424 1290.9339
Rotational of Vibrational 43.37 202.96 355.03 679.56 959.45 1066.53 1223.25 1294.55 1399.46	constants (harmonic f 034 334 370 390 980 337 990 980 337 990 9887 942	(GHz): 5.5989900 requencies (cm-1): 65.7348 257.3635 527.0481 764.8308 972.6762 1079.6370 1259.5267 1306.4462 1434.0395		120.2632 286.3124 572.4761 817.1081 985.8933 1137.5424 1290.9339 1335.8659 1485.8825
Rotational d Vibrational 43.37 202.96 355.02 679.56 1066.53 1223.22 1294.55 1399.46 1502.22 3098.77 3191.42	constants (harmonic f 704 334 370 380 380 380 387 390 599 387 390 599 587 242 556 227	(GHz): 5.5989900 requencies (cm-1): 65.7348 257.3635 527.0481 764.8308 972.6762 1079.6370 1259.5267 1306.4462 1434.0395 1772.3973 3130.6060 3226.1186	1.3520200	$\begin{array}{c} 120.2632\\ 286.3124\\ 572.4761\\ 817.1081\\ 985.8933\\ 1137.5424\\ 1290.9339\\ 1335.8659\\ 1485.8825\\ 3082.3660\end{array}$
Rotational d Vibrational 43.37 202.96 355.02 679.56 1066.53 1223.22 1294.55 1399.46 1502.22 3098.77 3191.42	constants (harmonic f 704 334 370 380 380 380 387 390 599 387 390 599 587 242 556 227	(GHz): 5.5989900 requencies (cm-1): 65.7348 257.3635 527.0481 764.8308 972.6762 1079.6370 1255.5267 1306.4462 1434.0395 1772.3973 3130.6060	1.3520200	$\begin{array}{c} 120.2632\\ 286.3124\\ 572.4761\\ 817.1081\\ 985.8933\\ 1137.5424\\ 1290.9339\\ 1335.8659\\ 1485.8825\\ 3082.3660\\ 3162.4014 \end{array}$
Rotational d Vibrational 43.37 202.96 355.00 679.56 959.42 1066.55 1223.22 1294.55 1399.46 1502.22 3098.76 3191.42 Zero-point d	constants (harmonic f 704 334 370 390 380 337 390 387 399 387 399 387 2942 356 227 correction	(GHz): 5.5989900 requencies (cm-1): 65.7348 257.3635 527.0481 764.8308 972.6762 1079.6370 1259.5267 1306.4462 1434.0395 1772.3973 3130.6060 3226.1186	1.3520200	$\begin{array}{c} 120.2632\\ 286.3124\\ 572.4761\\ 817.1081\\ 985.8933\\ 1137.5424\\ 1290.9339\\ 1335.8659\\ 1485.8825\\ 3082.3660\\ 3162.4014 \end{array}$
Rotational d Vibrational 43.37 202.96 355.02 679.56 1066.55 1223.22 1294.55 1399.46 1502.22 3098.77 3191.42 Zero-point d	constants (harmonic f 704 334 370 380 380 380 387 390 387 390 387 390 387 390 387 390 387 390 387 390 387 390 387 390 387 390 387 390 380 380 380 380 380 380 380 380 380 38	(GHz): 5.5989900 requencies (cm-1): 65.7348 257.3635 527.0481 764.8308 972.6762 1079.6370 1259.5267 1306.4462 1434.0395 1772.3973 3130.6060 3226.1186	1.3520200	$\begin{array}{c} 120.2632\\ 286.3124\\ 572.4761\\ 817.1081\\ 985.8933\\ 1137.5424\\ 1290.9339\\ 1335.8659\\ 1485.8825\\ 3082.3660\\ 3162.4014 \end{array}$
Rotational d Vibrational 43.37 202.96 355.02 679.56 1066.55 1223.22 1294.55 1399.44 1502.22 3098.75 3191.42 Zero-point d	constants (harmonic f 704 334 370 390 380 337 300 399 387 399 387 392 200 599 387 227 correction	<pre>(GHz): 5.5989900 requencies (cm-1):</pre>	1.3520200	$\begin{array}{c} 120.2632\\ 286.3124\\ 572.4761\\ 817.1081\\ 985.8933\\ 1137.5424\\ 1290.9339\\ 1335.8659\\ 1485.8825\\ 3082.3660\\ 3162.4014 \end{array}$
Rotational d Vibrational 43.37 202.96 355.02 679.56 1066.55 1223.22 1294.55 1399.44 1502.22 3098.75 3191.42 Zero-point d	constants (harmonic f 704 334 370 380 380 380 387 390 399 887 399 887 3942 356 227 correction 200.Zgtpc 	<pre>(GHz): 5.5989900 requencies (cm-1):</pre>	1.3520200	$\begin{array}{c} 120.2632\\ 286.3124\\ 572.4761\\ 817.1081\\ 985.8933\\ 1137.5424\\ 1290.9339\\ 1335.8659\\ 1485.8825\\ 3082.3660\\ 3162.4014 \end{array}$
Rotational d Vibrational 43.37 202.96 355.02 679.56 959.42 1066.55 1223.22 1294.55 1399.46 1502.25 3098.76 3191.42 Zero-point d HOCHCH2/2CLE E(UM062X/Aug	constants (harmonic f 704 334 370 380 380 380 387 390 387 399 387 399 387 200 200.2gtpc 27 correction 200.2gtpc 27 cc-pVTZ) state : 2-A	<pre>(GHz): 5.5989900 requencies (cm-1):</pre>	1.3520200	$\begin{array}{c} 120.2632\\ 286.3124\\ 572.4761\\ 817.1081\\ 985.8933\\ 1137.5424\\ 1290.9339\\ 1335.8659\\ 1485.8825\\ 3082.3660\\ 3162.4014 \end{array}$
Rotational d Vibrational 43.37 202.96 355.00 679.56 959.42 1066.55 1223.22 1294.55 1399.44 1502.25 3098.76 3191.42 Zero-point d HOCHCHCH2CL2 E(UM062X/Aug Electronic s Cartesian co C	constants (harmonic f 704 334 370 380 380 380 387 390 387 399 387 399 387 200 200 227 500 200 227 500 200 227 500 200 200 200 200 200 200 200 200 200	<pre>(GHz): 5.5989900 requencies (cm-1):</pre>	1.3520200 1 075752 0.155917	$\begin{array}{c} 120.2632\\ 286.3124\\ 572.4761\\ 817.1081\\ 985.8933\\ 1137.5424\\ 1290.9339\\ 1335.8659\\ 1485.8825\\ 3082.3660\\ 3162.4014 \end{array}$
Rotational d Vibrational 43.37 202.96 355.02 679.56 1066.55 1223.22 1294.55 1399.46 1502.22 3098.77 3191.42 Zero-point d HOCHCHCH2CH2 Electronic s Cartesian cc C	constants (harmonic f 704 334 370 380 380 380 387 390 387 390 387 390 387 390 387 390 387 390 387 390 387 390 387 390 390 390 390 390 390 390 390 390 390	<pre>(GHz): 5.5989900 requencies (cm-1):</pre>	1.3520200 1.3520200 1.3520200 1.3520200	$\begin{array}{c} 120.2632\\ 286.3124\\ 572.4761\\ 817.1081\\ 985.8933\\ 1137.5424\\ 1290.9339\\ 1335.8659\\ 1485.8825\\ 3082.3660\\ 3162.4014 \end{array}$
Rotational d Vibrational 43.37 202.96 355.02 679.56 959.44 1066.53 1223.22 1294.55 1399.46 1502.25 3098.76 3191.42 Zero-point d HOCHCHCH2CH2 	constants (harmonic f 704 334 370 390 380 380 387 390 387 492 556 227 correction 200.Zgtpc 200.	<pre>(GHz): 5.5989900 requencies (cm-1):</pre>	1.3520200 1.3520200 0.155917 0.026282 -0.491740	$\begin{array}{c} 120.2632\\ 286.3124\\ 572.4761\\ 817.1081\\ 985.8933\\ 1137.5424\\ 1290.9339\\ 1335.8659\\ 1485.8825\\ 3082.3660\\ 3162.4014 \end{array}$
Rotational c Vibrational 43.3 202.96 355.00 679.56 959.42 1066.55 1223.22 1294.55 1399.45 1399.45 1399.45 3098.76 3191.42 Zero-point c HOCHCHCH2CL2 E Curvesian cc C C C	constants (harmonic f 704 334 370 380 380 387 387 387 387 387 387 387 387 387 387	<pre>(GHz): 5.5989900 requencies (cm-1):</pre>	1.3520200 1.3520200 0.155917 0.026282 -0.491740 0.658214	$\begin{array}{c} 120.2632\\ 286.3124\\ 572.4761\\ 817.1081\\ 985.8933\\ 1137.5424\\ 1290.9339\\ 1335.8659\\ 1485.8825\\ 3082.3660\\ 3162.4014 \end{array}$
Rotational d Vibrational 43.37 202.96 355.02 679.56 1223.22 1224.55 1399.46 1399.46 1502.22 3098.76 3191.42 Zero-point d HOCHCHCH2CH2 Electronic s Cartesian cc C C C C 0	constants (harmonic f 704 334 370 380 380 387 390 387 390 387 390 387 390 387 390 387 390 387 390 387 390 387 390 387 390 387 390 390 390 390 390 390 390 390 390 390	<pre>(GHz): 5.5989900 requencies (cm-1):</pre>	1.3520200 1.3520200 0.155917 0.026282 -0.491740 0.65214 0.162951	$\begin{array}{c} 120.2632\\ 286.3124\\ 572.4761\\ 817.1081\\ 985.8933\\ 1137.5424\\ 1290.9339\\ 1335.8659\\ 1485.8825\\ 3082.3660\\ 3162.4014 \end{array}$
Rotational c Vibrational 43.3 202.96 355.00 679.56 959.42 1066.55 1223.22 1294.55 1399.45 1399.45 1399.45 3098.76 3191.42 Zero-point c HOCHCHCH2CL2 E Curvesian cc C C C	constants (harmonic f 704 334 370 380 380 387 387 387 387 387 387 387 387 387 387	<pre>(GHz): 5.5989900 requencies (cm-1):</pre>	1.3520200 1.3520200 0.155917 0.026282 -0.491740 0.658214	$\begin{array}{c} 120.2632\\ 286.3124\\ 572.4761\\ 817.1081\\ 985.8933\\ 1137.5424\\ 1290.9339\\ 1335.8659\\ 1485.8825\\ 3082.3660\\ 3162.4014 \end{array}$
Rotational d Vibrational 43.37 202.96 355.02 679.56 1223.22 1224.55 1229.45 1399.46 1502.22 3098.76 3191.42 Zero-point d HOCHCHCH2CH2 Cero-point d Electronic s Cartesian cc C C C C C 0 0	constants (harmonic f 704 334 370 390 380 380 387 390 387 492 387 492 387 492 387 492 387 492 387 492 387 492 387 492 387 492 386 227 correction 200.Zgtpc 370 370 200.Zgtpc 370 200.Zgtpc 370 200.Zgtpc 370 200.Zgtpc 370 200.Zgtpc 200.Zg	<pre>(GHz): 5.5989900 requencies (cm-1):</pre>	1.3520200 1.3520200 0.155917 0.026282 -0.491740 0.658214 0.162951 -0.339989	$\begin{array}{c} 120.2632\\ 286.3124\\ 572.4761\\ 817.1081\\ 985.8933\\ 1137.5424\\ 1290.9339\\ 1335.8659\\ 1485.8825\\ 3082.3660\\ 3162.4014 \end{array}$
Rotational d Vibrational 43.37 202.96 355.02 679.56 1223.22 1224.55 1229.45 1399.46 1502.25 3098.76 3191.42 Zero-point d HOCHCHCH2CH2 Cero-point d Electronic s Cartesian cc C C C C C 0 0 H H	constants (harmonic f 704 334 370 390 390 390 397 390 397 390 397 390 397 390 397 390 397 390 397 390 397 390 397 390 397 390 397 390 397 390 397 390 397 390 397 390 397 390 397 390 397 390 397 397 397 397 397 397 397 397 397 397	<pre>(GHz): 5.5989900 requencies (cm-1):</pre>	1.3520200 1.3520200 0.155917 0.026282 -0.491740 0.658214 0.162951 -0.339989 -0.165438 0.548466 0.346920	$\begin{array}{c} 120.2632\\ 286.3124\\ 572.4761\\ 817.1081\\ 985.8933\\ 1137.5424\\ 1290.9339\\ 1335.8659\\ 1485.8825\\ 3082.3660\\ 3162.4014 \end{array}$
Rotational C Vibrational 43.3 202.96 355.02 679.56 959.42 1066.55 1223.22 1294.55 1399.45 1399.45 3098.77 3191.42 Zero-point C HOCHCKH2CLX E Cartesian CC C C C C C C C C C C C C C C C C C C	constants (harmonic f 704 334 370 380 380 387 387 387 387 386 297 386 297 386 297 386 200.Zgtpc 374942 -1.213663 2.948064 -2.645564 -3.253375 -1.180539 -0.142237	<pre>(GHz): 5.5989900 requencies (cm-1):</pre>	1.3520200 1.3520200 0.155917 0.026282 -0.491740 0.658214 0.168538 0.5484466 0.33999 -0.168538 0.5484620 -1.142065	$\begin{array}{c} 120.2632\\ 286.3124\\ 572.4761\\ 817.1081\\ 985.8933\\ 1137.5424\\ 1290.9339\\ 1335.8659\\ 1485.8825\\ 3082.3660\\ 3162.4014 \end{array}$
Rotational d Vibrational 43.37 202.96 355.02 679.56 1223.22 1224.55 1399.46 1502.22 3098.77 3191.42 Zero-point d HOCHCHCH2CH2 Electronic a Cartesian cc C C C C C C C C C C C C C C C C C C	constants (harmonic f 704 334 370 380 380 380 387 390 387 390 387 390 387 390 387 390 387 390 387 390 387 390 387 390 399 397 397 390 399 397 397 397 397 397 397 397 397 397	<pre>(GHz): 5.5989900 requencies (cm-1):</pre>	1.3520200 1.3520200 0.155917 0.026282 -0.491740 0.658214 0.162951 -0.393989 -0.168538 0.548466 0.346920 -1.142065 -1.1090594	$\begin{array}{c} 120.2632\\ 286.3124\\ 572.4761\\ 817.1081\\ 985.8933\\ 1137.5424\\ 1290.9339\\ 1335.8659\\ 1485.8825\\ 3082.3660\\ 3162.4014 \end{array}$
Rotational d Vibrational 43.37 202.96 355.02 679.56 1223.22 1224.55 1399.46 1502.25 3098.76 3191.42 Zero-point d HOCHCHCH2CH2 Cero-point d C C C C C C C C C C C C C C C C C C C	constants (harmonic f 704 334 370 390 390 390 397 390 397 398 397 390 397 399 397 390 397 399 397 399 397 397 399 397 397 397	<pre>(GHz): 5.5989900 requencies (cm-1):</pre>	1.3520200 1.3520200 0.155917 0.026282 -0.491740 0.658214 0.162951 -0.339989 -0.168538 0.548466 0.548466 0.548466 0.548466 1.42065 -1.142065 -1.120654 1.303249	$\begin{array}{c} 120.2632\\ 286.3124\\ 572.4761\\ 817.1081\\ 985.8933\\ 1137.5424\\ 1290.9339\\ 1335.8659\\ 1485.8825\\ 3082.3660\\ 3162.4014 \end{array}$
Rotational d Vibrational 43.37 202.96 355.02 679.56 1066.55 1223.22 1294.55 1399.46 1502.22 3098.76 3191.42 Zero-point d HOCHCH2/2CLK Electronic s Cartesian cc C C C C C C C C C C C C C C C C C C	constants (harmonic f 704 334 370 380 380 387 390 387 390 387 399 399 387 399 387 399 399 399 397 397 397 397 397 397 39	<pre>(GHz): 5.5989900 requencies (cm-1):</pre>	1.3520200 1.3520200 0.155917 0.026282 -0.491740 0.658214 0.168538 0.548466 0.369200 -1.142065 -1.090594 1.303249 1.247021	$\begin{array}{c} 120.2632\\ 286.3124\\ 572.4761\\ 817.1081\\ 985.8933\\ 1137.5424\\ 1290.9339\\ 1335.8659\\ 1485.8825\\ 3082.3660\\ 3162.4014 \end{array}$
Rotational d Vibrational 43.37 202.96 355.02 679.56 1223.22 1224.55 1399.46 1502.22 3098.77 3191.42 Zero-point d HOCHCHCH2CH2 Electronic a Cartesian cc C C C C C C C C C C C C C C C C C C	constants (harmonic f 704 334 370 380 380 380 387 390 387 390 387 390 387 390 387 390 387 390 387 390 387 390 387 390 399 387 390 399 387 390 399 387 390 399 387 390 399 387 390 399 387 397 397 397 397 397 397 397 397 397 39	<pre>(GHz): 5.5989900 requencies (cm-1):</pre>	1.3520200 1.3520200 0.155917 0.026282 -0.491740 0.658214 0.162951 -0.339989 -0.168538 0.548466 0.548466 0.548466 0.548466 1.42065 -1.142065 -1.420654 1.303249	120.2632 286.3124 572.4761 817.1081 985.8933 1137.5424 1290.9339 1335.8659 1485.8825 3082.3660 3162.4014 3915.6145
Rotational d Vibrational 43.37 202.96 355.00 679.56 1223.22 1224.55 1399.46 1502.25 3098.76 3191.42 Zero-point d HOCHCHCH2CH2 Cartesian cc C C C C C C C C C C C C C C C C C C	constants (harmonic f 704 334 370 380 380 380 380 387 390 387 390 387 390 387 390 387 390 387 390 387 390 387 390 387 390 387 390 390 390 390 390 390 390 390 390 390	<pre>(GHz): 5.5989900 requencies (cm-1):</pre>	1.3520200 1.3520200 0.155917 0.026282 -0.491740 0.658214 0.162951 -0.393989 -0.168538 0.548466 0.346920 -1.142065 -1.090594 1.303249 1.247021 -0.540433	120.2632 286.3124 572.4761 817.1081 985.8933 1137.5424 1290.9339 1335.8659 1485.8825 3082.3660 3162.4014 3915.6145
Rotational d Vibrational 43.37 202.96 355.02 679.56 1223.22 1224.55 1399.46 1502.22 3098.77 3191.42 Zero-point d HOCHCHCH2CH2 Electronic a Cartesian cc C C C C C C C C C C C C C C C C C C	constants (harmonic f 704 334 370 380 380 380 387 390 387 390 387 390 387 390 387 390 387 390 387 390 399 387 399 399 399 399 399 399 399 399 399 39	<pre>(GHz): 5.5989900 requencies (cm-1):</pre>	1.3520200 1.3520200 0.155917 0.026282 -0.491740 0.658214 0.162951 -0.393989 -0.168538 0.548466 0.346920 -1.142065 -1.090594 1.303249 1.247021 -0.540433	120.2632 286.3124 572.4761 817.1081 985.8933 1137.5424 1290.9339 1335.8659 1485.8825 3082.3660 3162.4014 3915.6145
Rotational G Vibrational 43.37 202.96 355.02 679.56 1223.22 1224.55 1399.46 1502.25 3098.76 3191.42 Zero-point G HOCHCHCH2CH2 Cartesian cC C C C C C C C C C C C C C C C C C C	Constants (harmonic f 704 334 370 380 380 380 387 390 387 390 387 390 387 390 387 390 387 390 387 390 387 390 387 390 387 390 387 390 387 390 387 390 387 390 387 390 387 390 387 390 387 390 390 397 397 397 397 397 397 397 397 397 397	<pre>(GHz): 5.5989900 requencies (cm-1):</pre>	1.3520200 1.3520200 0.155917 0.026282 -0.491740 0.658214 0.162951 -0.393989 -0.168538 0.548466 0.346920 -1.142065 -1.090594 1.303249 1.247021 -0.540433	120.2632 286.3124 572.4761 817.1081 985.8933 1137.5424 1290.9339 1335.8659 1485.8825 3082.3660 3162.4014 3915.6145
Rotational C Vibrational 333 202.96 355.03 679.56 959.42 1066.55 1223.22 1294.55 1399.45 1399.47 3191.42 Zero-point C HOCHCHCH2CL2 C Cartesian CC C C C C C C C C C C C C C C C C C C	constants (harmonic f 704 334 370 380 387 387 387 387 387 387 387 387 387 387	<pre>(GHz): 5.5989900 requencies (cm-1):</pre>	1.3520200 1.3520200 0.155917 0.026282 -0.491740 0.658214 0.162951 -0.393989 -0.168538 0.548466 0.346920 -1.142065 -1.090594 1.303249 1.247021 -0.540433	120.2632 286.3124 572.4761 817.1081 985.8933 1137.5424 1290.9339 1335.8659 1485.8825 3082.3660 3162.4014 3915.6145 1.0406700 124.0091 353.9663 578.0624
Rotational d Vibrational 43.37 202.96 355.02 679.56 1223.22 1224.55 1399.46 1502.22 3098.77 3191.42 Zero-point d HOCHCHCH2CH2 Cartesian cc C C C C C C C C C C C C C C C C C C	constants (harmonic f 704 334 370 380 380 380 387 390 387 390 387 390 387 390 387 390 387 390 399 387 390 399 387 397 399 387 399 399 387 399 387 399 387 399 387 399 387 399 387 399 387 399 387 399 387 399 387 399 399 387 399 399 387 399 387 399 399 399 387 399 399 387 399 399 387 399 399 387 399 399 399 399 387 399 399 399 399 399 399 399 399 399 39	<pre>(GHz): 5.5989900 requencies (cm-1):</pre>	1.3520200 1.3520200 0.155917 0.026282 -0.491740 0.658214 0.162951 -0.393989 -0.168538 0.548466 0.346920 -1.142065 -1.090594 1.303249 1.247021 -0.540433	120.2632 286.3124 572.4761 817.1081 985.8933 1137.5424 1290.9339 1335.8659 1485.8825 3082.3660 3162.4014 3915.6145 1.0406700 124.0091 353.9663 578.0624 803.7664
Rotational G Vibrational 43.37 202.96 355.00 679.56 1223.22 1294.55 1399.46 1502.22 3098.76 3191.42 Zero-point G HOCHCHCH2CH2 Cartesian cC C C C C C C C C C C C C C C C C C C	Constants (harmonic f 704 334 370 380 380 380 387 390 390 390 397 397 397 397 397 397 397 397 397 397	<pre>(GHz): 5.5989900 requencies (cm-1):</pre>	1.3520200 1.3520200 0.155917 0.026282 -0.491740 0.658214 0.162951 -0.393989 -0.168538 0.548466 0.346920 -1.142065 -1.090594 1.303249 1.247021 -0.540433	120.2632 286.3124 572.4761 817.1081 985.8933 1137.5424 1290.9339 1335.8659 1485.8825 3082.3660 3162.4014 3915.6145 1.0406700 124.0091 353.9663 578.0624 803.7664
Rotational C Vibrational 333 202.96 355.03 679.56 959.42 1066.55 1223.22 1294.55 1399.45 1399.47 3191.42 Zero-point C HOCHCH2CL2 C C C C C C C C C C C C C C C C C C	constants (harmonic f 704 334 370 380 387 387 387 387 387 387 387 387 387 387	<pre>(GHz): 5.5989900 requencies (cm-1):</pre>	1.3520200 1.3520200 0.155917 0.026282 -0.491740 0.658214 0.162951 -0.393989 -0.168538 0.548466 0.346920 -1.142065 -1.090594 1.303249 1.247021 -0.540433	120.2632 286.3124 572.4761 817.1081 985.8933 1137.5424 1290.9339 1335.8659 1485.8825 3082.3660 3162.4014 3915.6145 1.0406700 124.0091 353.9663 578.0624 803.7664 895.6468 1139.3897
Rotational G Vibrational 43.37 202.96 355.00 679.56 1223.22 1294.55 1399.46 1502.22 3098.76 3191.42 Zero-point G HOCHCHCH2CH2 Cartesian cC C C C C C C C C C C C C C C C C C C	constants (harmonic f 704 334 370 380 380 380 387 390 387 390 387 390 399 387 390 399 387 390 399 387 390 399 387 390 200 200 200 200 200 200 200 200 200 2	<pre>(GHz): 5.5989900 requencies (cm-1):</pre>	1.3520200 1.3520200 0.155917 0.026282 -0.491740 0.658214 0.162951 -0.393989 -0.168538 0.548466 0.346920 -1.142065 -1.090594 1.303249 1.247021 -0.540433	120.2632 286.3124 572.4761 817.1081 985.8933 1137.5424 1290.9339 1335.8659 1485.8825 3082.3660 3162.4014 3915.6145 1.0406700 124.0091 353.9663 578.0624 803.7664
Rotational d Vibrational 43.37 202.96 355.02 679.56 1066.55 1223.22 1294.55 1399.46 1502.22 3098.77 3191.42 Zero-point d HOCHCHCH2CH2 Cartesian cc C C C C C C C C C C C C C C C C C C	Constants (harmonic f 704 334 370 380 380 380 387 390 387 390 387 390 387 390 387 390 387 390 387 390 200.2gtpc 300	<pre>(GHz): 5.5989900 requencies (cm-1):</pre>	1.3520200 1.3520200 0.155917 0.026282 -0.491740 0.658214 0.162951 -0.393989 -0.168538 0.548466 0.346920 -1.142065 -1.090594 1.303249 1.247021 -0.540433	120.2632 286.3124 572.4761 817.1081 985.8933 1137.5424 1290.9339 1335.8659 1485.8825 3082.3660 3162.4014 3915.6145 1.0406700 124.0091 353.9663 578.0624 803.7664 995.6468 1139.3897

1512		1754.1465		3055.7317
3094	. 2064 . 0556	3114.3684 3233.4812		3156.7534 3862.2667
		(Hartree): 0.11181		3802.2007
Boro point		(-	
	CH200.Zgtpt			
		(Hartree): -382.14	074793	
Electronic	state : 2-A			
Cartesian	coordinates	(Angs):		
C	-2.324227	0.311436	0.177412	
C C	-1.219788	1.035274	0.068940	
c	0.059043 0.866340	0.494489 -0.199202	-0.498552 0.587154	
Ō	2.103565	-0.717299	0.053086	
0	2.945104	0.237649	-0.200539	
0	-2.363701	-0.988806	-0.234841	
Н	-3.239998	0.710018	0.596257	
Н	-1.251137	2.050569	0.437250	
Н	-0.153083	-0.226551	-1.288160	
H H	0.664985 1.120232	1.295553 0.478128	-0.919357 1.401064	
Н	0.342422	-1.072435	0.970777	
н	-3.251384		-0.149199	
	constants (1.0826100
		requencies (cm-1):		
	4640	68.1809		125.1362
	0655	252.2195		270.6904
	.9977	526.6943		578.7486
	.4526 .7978	766.1211 974.4646		809.5074 988.3892
	.2591	1078.1403		1135.2163
1225		1262.0164		1288.1527
	5643	1310.5307	,	1334.8408
1397	7532	1434.8279)	1485.8232
	1418	1774.3630		3082.8514
	4074	3132.3512		3162.7554
3193	8803	3228.2664		3916.4641
7		(11		
Zero-point		(Hartree): 0.11162		
-		(Hartree): 0.11162		
HOCHCHCH2	c correction		23	
HOCHCHCH20 E(UM062X/	CH200.Zgttc Aug-CC-pVTZ)	(Hartree): -382.13	23	
HOCHCHCH20 E(UM062X// Electronic	CH200.Zgttc Aug-CC-pVTZ) state : 2-A	(Hartree): -382.13	23	
HOCHCHCH20 E(UM062X// Electronic Cartesian	c correction CH200.Zgttc Aug-CC-pVTZ) c state : 2-A coordinates	(Hartree): -382.13 (Angs):	23 8967776	
HOCHCHCH20 E(UM062X// Electronic Cartesian C	CH200.Zgttc Lug-CC-pVTZ) c state : 2-A coordinates 2.398795	(Hartree): -382.13 (Angs): 0.120656	23 8967776 -0.319230	
HOCHCHCH2 E(UM062X// Electronic Cartesian C C	C correction CH200.Zgttc ug-CC-pVTZ) c state : 2-A coordinates 2.398795 1.388901	(Hartree): -382.13 (Angs): 0.120656 0.958388	23 8967776 -0.319230 -0.113563	
HOCHCHCH20 E(UM062X// Electronic Cartesian C	CH200.Zgttc Lug-CC-pVTZ) c state : 2-A coordinates 2.398795	(Hartree): -382.13 (Angs): 0.120656 0.958388 0.616565	23 8967776 -0.319230	
HOCHCHCH20 E(UM062X// Electronic Cartesian C C C	CH200.Zgttc CH200.Zgttc Lug-CC-pVTZ) costate : 2-A coordinates 2.398795 1.388901 0.123169	(Hartree): -382.13 (Angs): 0.120656 0.958388	-0.319230 -0.113563 0.617809	
HOCHCHCH2 E(UMO62X/I Electroic Cartesian C C C C C C C O 0	Creation CH200.Zgttc Correction State: 2-A coordinates 2.398795 1.388901 0.123169 -0.960737 -2.151912 -3.129570	(Hartree): -382.13 (Angs): 0.120656 0.958388 0.616565 0.190896 -0.090414 -0.472234	-0.319230 -0.113563 0.617809 -0.354749 0.354749 -0.351222	
HOCHCHCH2C E(UMO62X// Electronic Cartesian C C C C C C C 0 0 0	Chronic Control Contro	(Hartree): -382.13 (Angs): 0.120656 0.958388 0.616565 0.190896 -0.090214 -0.472234 -1.166102	-0.319230 -0.113563 0.617809 -0.354749 0.411191 -0.351222 0.096813	
HOCHCHCH2C E(UMO62X// Electronic Cartesian C C C C C C C 0 0 0 H	Correction CH200.Zgttc Lug-CC-pVTZ) cstate : 2-A coordinates 2.398795 1.388901 0.123169 -0.960737 -2.151912 -3.129570 2.490714 3.285422	(Hartree): -382.13 (Angs): 0.120656 0.958388 0.616565 0.190896 -0.090414 -0.472234 -1.166102 0.415956	-0.319230 -0.113563 0.617809 -0.351222 0.06813 -0.862452	
HOCHCHCH2C E(UMO62X/I Electroni Cartesian C C C C C C C C U 0 0 H H	Chronic Control Contro	(Hartree): -382.13 (Angs): 0.120656 0.958388 0.616565 0.190896 -0.090414 -0.472234 -1.166102 0.415956 1.951272	-0.319230 -0.113563 0.617809 -0.354749 0.411191 -0.351222 0.096813 -0.862452 -0.529376	
HOCHCHCH2C E(UM062X/J Electronic Cartesian C C C C C C C 0 0 0 H H H	: correction CH200.Zgttc Lug-CC-pVT2) : state : 2-A coordinates 2.398795 1.388901 0.123169 -0.960737 -2.151912 -3.129570 2.490714 3.285422 1.48430 0.277657	(Hartree): -382.13 (Angs): 0.120656 0.958388 0.616565 0.190896 -0.09041 -0.472234 -1.166102 0.415956 1.951272 -0.180984	-0.319230 -0.113563 0.617809 -0.354749 0.411191 -0.351222 0.096813 -0.862452 -0.529376 1.349411	
HOCHCHCH2C E(UMO62X/I Electroni Cartesian C C C C C C C C U 0 0 H H	Chronic Control Contro	(Hartree): -382.13 (Angs): 0.120656 0.958388 0.616565 0.190896 -0.090414 -0.472234 -1.166102 0.415956 1.951272 -0.180884 1.479200	-0.319230 -0.113563 0.617809 -0.354749 0.411191 -0.351222 0.096813 -0.862452 -0.529376 1.349411 1.183930	
HOCHCHCHCH E(UMO62X/J Electronic Cartesian C C C C C C C C C C H H H H H H	: correction CH200.Zgttc 	(Hartree): -382.13 (Angs): 0.120656 0.958388 0.616565 0.190896 -0.090414 -0.472234 -1.166102 0.415956 1.951272 -0.180984 1.479200 0.978332 -0.714815	-0.319230 -0.113563 0.617809 -0.354749 0.411191 -0.351222 0.096813 -0.862452 -0.529376 1.349411 1.183930 -1.067333 -0.88969	
HOCHCHCHCH2 E(UMO62X/J Electronic Cartesian C C C C C C C C C C C C H H H H H H H	: correction CH200.Zgttc Lug-CC-pVT2) : state : 2-A coordinates 2.398795 1.388901 0.123169 -0.960737 -2.151912 -3.129570 2.490714 3.285422 1.484300 0.277657 -0.228776 -1.203033 -0.693941 1.703757	(Hartree): -382.13 (Angs): 0.120656 0.958388 0.616565 0.190896 -0.090414 -0.472234 -1.166102 0.415956 1.951272 -0.180884 1.479200 0.978332 -0.714815 -1.418004	-0.319230 -0.113563 0.617809 -0.354749 0.411191 -0.351222 0.096813 -0.862452 -0.529376 1.349411 1.183930 -1.067333 -0.88969	
HOCHCHCHCH E(UMO62X/J Electronic Cartesian C C C C C C C O O O H H H H H H H H H H	Correction CH200.Zgttc Lug-CC-pVTZ) c state : 2-A coordinates 2.398795 1.388901 0.123169 -0.960737 -2.151912 -3.129570 2.490714 3.285422 1.484300 0.277657 -0.228776 -1.203033 -0.693941 1.703757 L constants ((Hartree): -382.13 (Angs): 0.120656 0.958388 0.616565 0.190896 -0.090414 -0.472234 -1.166102 0.415956 1.951272 -0.180984 1.479200 0.978332 -0.714815 -1.418004 GHz): 7.1967100	-0.319230 -0.113563 0.617809 -0.354749 0.411191 -0.351222 0.096813 -0.862452 -0.529376 1.349411 1.183930 -1.067333 -0.888969 0.588932 1.0749200	
HOCHCHCHCHC E(UM062X// Electronic Cartesian C C C C C C C O O H H H H H H H H H H H	Characteristics Correction CH200.Zgttc Lug-CC-pVTZ) c state : 2-A coordinates 2.398795 1.388901 0.123169 -0.960737 -2.151912 -3.129570 2.490714 3.285422 1.484300 0.277657 -0.228776 -1.203033 -0.693941 1.703757 L constants (al harmonic f	(Hartree): -382.13 (Angs): 0.120656 0.958388 0.616565 0.190896 -0.090414 -0.472234 -1.166102 0.415556 1.951272 -0.180984 1.479200 0.978332 -0.714815 -1.418004 GHz): 7.1967100 GHz): 7.1967100	-0.319230 -0.113563 0.617809 -0.354749 0.411191 -0.351222 0.096813 -0.862452 -0.529376 1.349411 1.183930 -1.067333 -0.898969 0.588932 0 1.0749200	1.0053600
E(UM062X/J Electronic Cartesian C C C C C C C C C C C C C C C H H H H	Chronic Control Contro	(Hartree): -382.13 (Angs): 0.120656 0.958388 0.616565 0.190896 -0.090414 -0.472234 -1.166102 0.415956 1.951272 -0.180884 1.479200 0.978332 -0.714815 -1.418004 (GHz): 7.1967100 requencies (cm-1): 75.3062	-0.319230 -0.113563 0.617809 -0.354749 0.411191 -0.351222 0.096813 -0.862452 -0.529376 1.349411 1.183930 -1.067333 -0.88969 0.588932 0.1.0749200	1.0053600 103.2976
E (UMO62X/J Electronic Cartesian C C C C C C C C C C C C C C C C C H H H H H H H H H H H H H H H T C T C	CH200.2gttc Lag-CC-pVT2) coordinates 2.398795 1.388901 0.123169 -0.960737 -2.151912 -3.129570 2.490714 3.285422 1.484300 0.277657 -0.228776 -1.203033 -0.693941 1.703757 Constants (1.4mmonic f 6140 6930	(Hartree): -382.13 (Angs): 0.120656 0.958388 0.616565 0.190896 -0.090414 -0.472234 -1.166102 0.415956 1.951272 -0.180984 1.479200 0.978332 -0.714815 -1.418004 GHz): 7.1967100 requencies (cm-1): 75.3062 279.9752	-0.319230 -0.113563 0.617809 -0.354749 0.41191 -0.351222 0.096813 -0.862452 -0.529376 1.349411 1.183930 -1.067333 -0.888969 0.588932 1.0749200	1.0053600 103.2976 327.4172
HOCHCHCHCH2 E(UM062X// Electronic Cartesian C C C C C C C C C C C C C C C C C C C	Chronic Control Contro	(Hartree): -382.13 (Angs): 0.120656 0.958388 0.616565 0.190896 -0.090414 -0.472234 -1.166102 0.415956 1.951272 -0.180884 1.479200 0.978332 -0.714815 -1.418004 (GHz): 7.1967100 requencies (cm-1): 75.3062	-0.319230 -0.113563 0.617809 -0.354749 0.411191 -0.351222 0.096813 -0.862452 -0.529376 1.349411 1.183930 -1.067333 -0.898969 0.588932 0 1.0749200	1.0053600 103.2976
HOCHCHCHCH2 E(UM062X/J Electronic Cartesian C C C C C C C C C C C C C C C C C C C	Carrection CH200.Zgttc CH200.Zgttc Carrent coordinates 2.398795 1.388901 0.123169 -0.960737 -2.151912 -3.129570 2.490714 3.285422 1.484300 0.277657 -0.228776 -1.203033 -0.693941 1.703757 L constants (h armonic f 6140 6390 55551	(Hartree): -382.13 (Angs): 0.120656 0.958388 0.616565 0.190896 -0.090414 -0.47234 -1.166102 0.415956 1.951272 -0.180984 1.479200 0.978332 -0.714815 -1.418004 GHz): 7.1967100 requencies (cm-1): 75.3062 279.9752 486.7181	-0.319230 -0.113563 0.617809 -0.354749 0.411191 -0.351222 0.096813 -0.862452 -0.529376 1.349411 1.183930 -1.067333 -0.88969 0.588969 0.588932 1.0749200	1.0053600 103.2976 327.4172 584.7638
HOCHCHCHCHC E(UM062X// Electronic Cartesian C C C C C C C C C C C C C C C C C C C	<pre>Correction CH200.Zgttc Uug-CC-pVTZ) c state : 2-A coordinates 2.398795 1.388901 0.123169 -0.960737 -2.151912 -3.129570 2.490714 3.285422 1.484300 0.277657 -0.228776 -1.203033 -0.693941 1.703757 -1.203033 -0.693941 1.703757 ch1203033 -0.693941 1.703757 ch120 constants (ch14 con</pre>	(Hartree): -382.13 (Angs): 0.120656 0.958388 0.616565 0.190896 -0.090414 -0.472234 -1.166102 0.415956 1.951272 -0.180984 1.479200 0.978332 -0.714815 -1.418004 GHz): 7.1967100 requencies (cm-1): 75.3062 279.9752 486.7181 772.5865	-0.319230 -0.113563 0.617809 -0.354749 0.41191 -0.351222 0.096813 -0.862452 -0.529376 1.349411 1.183930 -1.067333 -0.889969 0.588932 1.0749200	1.0053600 103.2976 327.4172 584.7638 798.5818 1023.3267 1135.4684
HOCHCHCHCH2 E(UM062X/J Electronic Cartesian C C C C C C C C C C C C C C C C C C C	: correction CH200.Zgttc Lug-CC-pVT2) : state : 2-A coordinates 2.398795 1.388901 0.123169 -0.960737 -2.151912 -3.129570 2.490714 3.285422 1.484300 0.277657 -0.228776 -1.203033 -0.693941 1.703757 L constants (1. harmonic f 6140 6330 55551 6895 9454 5952 3977	<pre>(Hartree): -382.13 (Angs):</pre>	23 9967776 -0.319230 -0.113563 0.617809 -0.354749 0.411191 -0.351222 0.096813 -0.862452 -0.529376 1.349411 1.183930 -1.067333 -0.88969 0.58969 0.58969 0.58969 0.58969 0.58969 0.58969 0.58969 0.58969 0.58	1.0053600 103.2976 327.4172 554.7638 798.5818 1023.3267 1135.4684 1290.0301
HOCHCHCHCH2 E(UM062X/J Electronic Cartesian C C C C C C C C C C C C C C C C C C C	Correction CH200.Zgttc Correction Lug-CC-PVTZ) coordinates 2.398795 1.388901 0.123169 -0.960737 -2.151912 -3.129570 2.490714 3.285422 1.484300 0.277657 -0.228776 -1.203033 -0.693941 1.703757 Constants (1.484300 6140 6930 5551 64895 9454 5952 3977 4801	<pre>(Hartree): -382.13 (Angs):</pre>	-0.319230 -0.113563 0.617809 -0.354749 0.411191 -0.351222 0.096813 -0.862452 -0.529376 1.349411 1.183930 -1.067333 -0.888969 0.588932 1.0749200	1.0053600 103.2976 327.4172 584.7638 798.5818 1023.3267 1135.4684 1290.0301 1349.7321
HOCHCHCHCH2 E(UM062X// Electronic Cartesian C C C C C C C C C C C C C C C C C C C	<pre>correction 2H200.Zgttc</pre>	(Hartree): -382.13 (Angs): 0.120656 0.958388 0.616565 0.190896 -0.090414 -0.47234 -1.166102 0.415556 1.951272 -0.180984 1.479200 0.978332 -0.714815 -1.418004 GE2): 7.1967100 requencies (cm-1): 75.3062 279.9755 486.7181 772.5865 998.3185 1102.6237 1251.5210 1310.1920 1437.3067	-0.319230 -0.113563 0.617809 -0.354749 -0.354749 -0.351222 0.096813 -0.862452 -0.529376 1.349411 1.183930 -1.067333 -0.888969 0.588932 1.0749200	1.0053600 103.2976 327.4172 584.7638 798.5818 1023.3267 1135.4684 1290.0301 1349.7321 1501.7698
HOCHCHCHCH2 E(UM062X/J Electronic Cartesian C C C C C C C C C C C C C C C C C C C	: correction CH200.Zgttc Lug-CC-pVT2) : state : 2-A coordinates 2.398795 1.388901 0.123169 -0.960737 -2.151912 -3.129570 2.490714 3.285422 1.484300 0.277657 -0.228776 -1.203033 -0.693941 1.703757 L constants (1 harmonic f 6140 6930 5551 6895 9454 5552 39777 4801 9103 9947	<pre>(Hartree): -382.13 (Angs):</pre>	-0.319230 -0.113563 0.617809 -0.354749 0.411191 -0.351222 0.096813 -0.862452 -0.529376 1.349411 1.183930 -1.067333 -0.88969 0.58969 0.596600000000000000000000000000000	1.0053600 103.2976 327.4172 584.7638 798.5818 1023.3267 1135.4684 1290.0301 1349.7321 1501.7698 3066.6056
HOCHCHCHCH2 E(UM062X/J Electronic Cartesian C C C C C C C C C C C C C C C C C C C	<pre>correction H200.2gttc</pre>	<pre>(Hartree): -382.13 (Angs):</pre>	-0.319230 -0.113563 0.617809 -0.354749 0.411191 -0.351222 0.096813 -0.862452 -0.529376 1.349411 1.183930 -1.067333 -0.888969 0.588932 1.0749200	1.0053600 103.2976 327.4172 584.7638 788.5818 1023.3267 1135.4684 1290.0301 1349.7321 1501.7698 3056.6056 3144.8072
HOCHCHCHCHC E(UM062X// Electronic Cartesian C C C C C C C C C C C C C C C C C C C	<pre>correction H200.Zgttc</pre>	<pre>(Hartree): -382.13 (Angs):</pre>	-0.319230 -0.113563 0.617809 -0.354749 -0.354749 -0.354749 -0.351222 0.096813 -0.862452 -0.529376 1.349411 1.183930 -1.067333 -0.889969 0.588932 1.0749200	1.0053600 103.2976 327.4172 584.7638 798.5818 1023.3267 1135.4684 1290.0301 1349.7321 1501.7698 3066.6056

HOCHCH2CH2CD.Zgttt E(UM062X/Aug-CC-pVTZ) (Hartree): -382.13973051 Electronic state : 2-A Cartesian coordinates (Angs): -0.2151420 0.075117 -0.215

tesian	coordinates	(Angs):	
С	2.351439	0.076127	-0.312571
С	1.403691	0.990183	-0.166351
С	0.127070	0.732235	0.579489
С	-0.917596	0.150776	-0.353388
0	-2.130330	-0.040952	0.408884
0	-3.082366	-0.527365	-0.325056
0	2.223606	-1.171407	0.223381
Н	3.264418	0.272205	-0.861180
Н	1.560642	1.950948	-0.635060
Н	0.303140	0.027431	1.391986
Н	-0.254728	1.656223	1.013054
Н	-1.154796	0.818428	-1.180964
Н	-0.613335	-0.819983	-0.742173

Vibrationa		-1.683391	0.073604	
Vibrationa	. constants ((
		GHz): 6.8219700	1.1327600	1.0449100
	al harmonic fr	requencies (cm-1):		
17.	7531	75.6068		100.6331
	6008	251.6023		256.2517
	1504	470.8270		578.0969
		764.7380		
	1409			804.8320
	3141	972.8733		1022.0913
1068.	3820	1103.5542		1130.0493
1208.	6234	1269.6215		1292.2993
1293.	7736	1312.5331		1316.4638
1403.		1435.9979		1494.8269
		1776.5340		
1505.				3080.9903
3090.		3125.2729		3151.1963
3192.		3228.0659		3916.2471
Zero-point	correction ((Hartree): 0.11133	8	
HOCHCHCH20	H200.Zlmmc			
~~~~~~~~				
F(IIMO62X/	$u_{0} = CC = v_{T7}$	(Hartree): -382.13	994056	
		(nartree). 502.15	334030	
	state : 2-A			
	coordinates (			
C	2.143768	-0.664679	0.139343	
С	0.823500	-0.626813	0.007766	
С	0.009027		-0.410802	
c			0.521676	
0	-1.165145			
	-2.073223		0.501905	
0	-2.704934		-0.629406	
0	3.028093	0.339703	-0.091022	
Н	2.655945	-1.560534	0.461000	
Н	0.286885	-1.541015	0.221674	
н	0.598678		-0.427379	
	-0.393321	0.426727		
Н			-1.417786	
н	-0.850580		1.561091	
Н	-1.737194	1.687549	0.232840	
Н	2.573202	1.114817	-0.431159	
Rotational	constants (0	GHz): 8.3236200	1.1198900	1.0759200
		requencies (cm-1):		
	6350	67.8239		141.9868
	7837	252.1685		318.5315
	7667	524.9213		588.2432
647.	9435	778.0323		823.9482
899.	4037	997.0807		1004.6641
1043.	3525	1106.6705		1128.8582
	1224	1238.5768		1279.6884
1305.		1337.6068		1369.0230
1397.		1441.7449		1472.6402
1491.	9527	1760.7025		3057.5479
3090.	4578	3101.2578		3159.9774
3209.	5933	3231.4405		3876.0568
			7	
Zero-point	correction (	Hartreel: U.III68		
Zero-point	; correction (	(Hartree): 0.11168		
-		(Hartree): 0.11168		
HOCHCHCH20	H200.Zlmmt	(Hartree): 0.11168		
HOCHCHCH2C	CH200.Zlmmt			
HOCHCHCH2C	CH200.Zlmmt	(Hartree): 0.11168 (Hartree): -382.14	069596	
HOCHCHCH2C	CH200.Zlmmt		069596	
HOCHCHCH20 E(UM062X/ Electronic	CH200.Zlmmt	(Hartree): -382.14	069596	
HOCHCHCH2C E(UM062X/A Electronic Cartesian	CH2OO.Zlmmt lug-CC-pVTZ) ( state : 2-A coordinates (	(Hartree): -382.14 (Angs):		
HOCHCHCH2C E(UM062X// Electronic Cartesian C	CH200.Zlmmt Lug-CC-pVTZ) ( state : 2-A coordinates ( -2.088309	(Hartree): -382.14 (Angs): -0.661230	-0.159614	
HOCHCHCH2C E(UM062X/A Electronic Cartesian C C	CH200.Zlmmt Lug-CC-pVTZ) ( state : 2-A coordinates ( -2.088309	(Hartree): -382.14 (Angs): -0.661230	-0.159614 0.137412	
HOCHCHCH2C E(UM062X/A Electronic Cartesian C C C C	H200.Zlmmt lug-CC-pVTZ) ( state : 2-A coordinates ( -2.088309 -0.799558 0.004714	(Hartree): -382.14 (Angs): -0.661230 -0.727793 0.427704	-0.159614 0.137412 0.647944	
HOCHCHCH2C E(UM062X/A Electronic Cartesian C C C C	CH200.Zlmmt (ug-CC-pVTZ) ( :state : 2-A coordinates ( -2.088309 -0.799558 0.004714 1.058514	(Hartree): -382.14 (Angs): -0.661230 -0.727793 0.427704 0.886017	-0.159614 0.137412 0.647944 -0.344729	
HOCHCHCH2C E(UM062X/A Electronic Cartesian C C C C C C C C C C C C	CH200.Zlmmt (ug-CC-pVTZ) ( :state : 2-A coordinates ( -2.088309 -0.799558 0.004714 1.058514	(Hartree): -382.14 (Angs): -0.661230 -0.727793 0.427704 0.886017	-0.159614 0.137412 0.647944 -0.344729 -0.630865	
HOCHCHCH2C E(UM062X/A Electronic Cartesian C C C C	H200.Zlmmt lug-CC-pVTZ) ( state : 2-A coordinates ( -2.088309 -0.799558 0.004714	(Hartree): -382.14 (Angs): -0.661230 -0.727793 0.427704 0.886017	-0.159614 0.137412 0.647944 -0.344729	
HOCHCHCH2C E(UM062X/A Electronic Cartesian C C C C C C C C C C C C	CH200.Zlmmt (ug-CC-pVTZ) ( :state : 2-A coordinates ( -2.088309 -0.799558 0.004714 1.058514	(Hartree): -382.14 (Angs): -0.661230 -0.727793 0.427704 0.886017	-0.159614 0.137412 0.647944 -0.344729 -0.630865	
HOCHCHCH2C E(UMO62X/H Electronic Cartesian C C C C C C C O 0	CH200.Zlmmt lug-CC-pVTZ) ( : state : 2-A coordinates ( -2.088309 -0.799558 0.004714 1.058514 1.993842 2.748805 -2.807425	(Hartree): -382.14 (Angs): -0.661230 -0.727793 0.427704 0.886017 -0.180062 -0.433773 0.491902	-0.159614 0.137412 0.647944 -0.344729 -0.630865 0.393502 -0.019341	
HOCHCHCH2C E(UM062X// Electronic Cartesian C C C C C C 0 0 0 H	CH200.Zlmmt Lug-CC-pVT2) ( state : 2-A coordinates ( -2.08309 -0.799558 0.004714 1.058514 1.993842 2.748805 -2.807425 -2.635411	<pre>(Hartree): -382.14 (Angs):     -0.661230     -0.727793     0.427704     0.886017     -0.180062     -0.433773     0.491902     -1.519816</pre>	-0.159614 0.137412 0.647944 -0.344729 -0.630865 0.393502 -0.019341 -0.529306	
HOCHCHCHCC E(UMO62X/A Electronic Cartesian C C C C C C 0 0 0 H H	H200.Zlmmt Lug-CC-pVT2) ( state : 2-A coordinates ( -2.088309 -0.799558 0.004714 1.058514 1.93842 2.748805 -2.807425 -2.807425 -2.635411 -0.303212	<pre>(Hartree): -382.14 (Angs):     -0.661230     -0.727793     0.427704     0.886017     -0.180062     -0.433773     0.491902     -1.519816     -1.676494</pre>	$\begin{array}{c} -0.159614\\ 0.137412\\ 0.647944\\ -0.344729\\ -0.630865\\ 0.393502\\ -0.019341\\ -0.529306\\ -0.011978\end{array}$	
HOCHCHCHCHC E(UMO62X/A Electronic Cartestronic C C C C C C C C C C C H H H	CH200.Zlmmt 	<pre>(Hartree): -382.14 (Angs):     -0.661230     -0.727793     0.427704     0.886017     -0.180062     -0.433773     0.491902     -1.519816     -1.676494     1.274451</pre>	$\begin{array}{c} -0.159614\\ 0.137412\\ 0.647944\\ -0.344729\\ -0.630865\\ 0.393502\\ -0.019341\\ -0.529306\\ -0.011978\\ 0.860453 \end{array}$	
HOCHCHCHCC E(UMO62X// Electronic Cartesian C C C C C C C C C C H H H H H	CH200.Zlmmt Lug-CC-pVT2) ( state : 2-0.88309 -2.088309 -0.799558 0.004714 1.088514 1.993842 2.748805 -2.635411 -0.303212 -0.647327 0.514923	<pre>(Hartree): -382.14 (Angs):     -0.661230     -0.727793     0.427704     0.886017     -0.180062     -0.433773     0.491902     -1.519816     -1.676494     1.274451     0.159490</pre>	$\begin{array}{c} -0.159614\\ 0.137412\\ 0.647944\\ -0.344729\\ -0.630865\\ 0.393502\\ -0.019341\\ -0.529306\\ -0.011978\\ 0.860453\\ 1.574692 \end{array}$	
HOCHCHCHCC E(UMO62X/A Electronic Cartesian C C C C C O O O H H H H H H H	CH200.Zlmmt Hug-CC-pVT2) ( state : 2-A coordinates ( -2.088309 -0.799558 0.004714 1.058514 1.993842 2.748805 -2.807425 -2.635411 -0.303212 -0.647327 0.514923 0.624742	<pre>(Hartree): -382.14 (Angs):     -0.661230     -0.727793     0.427704     0.886017     -0.180062     -0.433773     0.491902     -1.519816     -1.676494     1.274451     0.159490     1.125067</pre>	$\begin{array}{c} -0.159614\\ 0.137412\\ 0.647944\\ -0.344729\\ -0.630865\\ 0.393502\\ -0.019341\\ -0.529306\\ -0.011978\\ 0.860453\\ 1.574692\\ -1.313747 \end{array}$	
HOCHCHCHCC E(UMO62X// Electronic Cartesian C C C C C C C C C C H H H H H	CH200.Zlmmt Lug-CC-pVT2) ( state : 2-0.88309 -2.088309 -0.799558 0.004714 1.088514 1.993842 2.748805 -2.635411 -0.303212 -0.647327 0.514923	<pre>(Hartree): -382.14 (Angs):     -0.661230     -0.727793     0.427704     0.886017     -0.180062     -0.433773     0.491902     -1.519816     -1.676494     1.274451     0.159490</pre>	$\begin{array}{c} -0.159614\\ 0.137412\\ 0.647944\\ -0.344729\\ -0.630865\\ 0.393502\\ -0.019341\\ -0.529306\\ -0.011978\\ 0.860453\\ 1.574692 \end{array}$	
HOCHCHCHCC E(UMO62X/A Electronic Cartesian C C C C C O O O H H H H H H H	CH200.Zlmmt Hug-CC-pVT2) ( state : 2-A coordinates ( -2.088309 -0.799558 0.004714 1.058514 1.993842 2.748805 -2.807425 -2.635411 -0.303212 -0.647327 0.514923 0.624742	<pre>(Hartree): -382.14 (Angs):     -0.661230     -0.727793     0.427704     0.886017     -0.180062     -0.433773     0.491902     -1.519816     -1.676494     1.274451     0.159490     1.125067</pre>	$\begin{array}{c} -0.159614\\ 0.137412\\ 0.647944\\ -0.344729\\ -0.630865\\ 0.393502\\ -0.019341\\ -0.529306\\ -0.011978\\ 0.860453\\ 1.574692\\ -1.313747 \end{array}$	
HOCHCHCHCHC E(UMO62X// Electronic Cartesian C C C C C C C C C C C U O O H H H H H H H H	CH200.Zlmmt Lug-CC-pVT2) ( state : 2-A coordinates 0.004714 1.058514 1.93842 2.748805 -2.807425 -2.635411 -0.303212 0.647327 0.514923 0.624742 1.637611 -3.725278	<pre>(Hartree): -382.14 (Angs):     -0.661230     -0.727793     0.427704     0.886017     -0.180062     -0.433773     0.491902     -1.519816     -1.676494     1.274451     0.159490     1.125067     1.726756     0.337827</pre>	$\begin{array}{c} -0.159614\\ 0.137412\\ 0.647944\\ -0.344729\\ -0.630865\\ 0.393502\\ -0.019341\\ -0.529306\\ -0.011978\\ 0.860453\\ 1.574692\\ -1.313747\\ 0.033916\\ -0.246486\end{array}$	1,1218800
HOCHCHCHCC E(UMO62X// Electronic Cartesian C C C C C C O O O H H H H H H H H H H H	CH200.Zlmmt Hug-CC-pVT2) ( state : 2-A coordinates ( -2.088309 -0.799558 0.004714 1.058514 1.993842 2.748805 -2.807425 -2.807425 -2.807425 -2.807425 0.514923 0.624742 1.637611 -3.725278 constants ((	<pre>(Hartree): -382.14 (Angs):     -0.661230     -0.727793     0.427704     0.886017     -0.180062     -0.433773     0.491902     -1.519816     -1.676494     1.274451     0.159490     1.125067     1.726756     0.337827 SHz): 8.0364600</pre>	$\begin{array}{c} -0.159614\\ 0.137412\\ 0.647944\\ -0.344729\\ -0.630865\\ 0.393502\\ -0.019341\\ -0.529306\\ -0.011978\\ 0.860453\\ 1.574692\\ -1.313747\\ 0.033916\\ -0.246486\\ 1.1756500 \end{array}$	1.1218800
HOCHCHCHCHC E(UMO62X// Electronic Cartesian C C C C C C O O H H H H H H H H H H H H	CH200.Zlmmt 	<pre>(Hartree): -382.14 (Angs):     -0.661230     -0.727793     0.427704     0.886017     -0.433773     0.491902     -1.519816     -1.676494     1.274451     0.159490     1.125067     1.726756     0.337827 SHz): 8.0364600 requencies (cm-1):</pre>	$\begin{array}{c} -0.159614\\ 0.137412\\ 0.647944\\ -0.344729\\ -0.630865\\ 0.393502\\ -0.019341\\ -0.529306\\ -0.011978\\ 0.860453\\ 1.574692\\ -1.313747\\ 0.033916\\ -0.246486\\ 1.1756500 \end{array}$	
HOCHCHCHCHC E(UMO62X// Electronic Cartesian C C C C C C C O O O H H H H H H H H H H	CH200.Zlmmt Hug-CC-pVT2) ( state : 2-A coordinates ( -2.088309 -0.799558 0.004714 1.058514 1.938422 2.748805 -2.635411 -0.303212 -0.647327 0.514923 0.624742 1.637611 -3.725278 constants (C harmonic fr 9377	<pre>(Hartree): -382.14 (Angs):     -0.661230     -0.727793     0.427704     0.886017     -0.180062     -0.433773     0.491902     -1.519816     -1.676494     1.274451     0.159490     1.125067     1.726756     0.337827 SHz):    8.0364600 requencies (cm-1):     62.4069</pre>	$\begin{array}{c} -0.159614\\ 0.137412\\ 0.647944\\ -0.344729\\ -0.630865\\ 0.393502\\ -0.019341\\ -0.529306\\ -0.011978\\ 0.860453\\ 1.574692\\ -1.313747\\ 0.033916\\ -0.246486\\ 1.1756500 \end{array}$	135.4223
HOCHCHCHCC E(UM062X// Electronic Cartesian C C C C C C C O O O H H H H H H H H H H	CH200.Zlmmt Hug-CC-pVT2) ( : state : 2-A coordinates ( -2.08309 -0.799558 0.004714 1.058514 1.058514 1.058514 1.058514 2.748805 -2.635411 -0.303212 -0.647327 0.514923 0.624742 1.637611 -3.725278 Constants (( 1) harmonic fr 9377	<pre>(Hartree): -382.14 (Angs):     -0.661230     -0.727793     0.427704     0.886017     -0.180062     -0.433773     0.491902     -1.519816     -1.676494     1.274451     0.159490     1.125067     1.726756     0.337827 SHz):    8.0364600 requencies (cm-1):     62.4069     253.4339</pre>	$\begin{array}{c} -0.159614\\ 0.137412\\ 0.647944\\ -0.344729\\ -0.630865\\ 0.393502\\ -0.019341\\ -0.529306\\ -0.011978\\ 0.860453\\ 1.574692\\ -1.313747\\ 0.033916\\ -0.246486\\ 1.1756500 \end{array}$	135.4223 279.2227
HOCHCHCHCHCC E(UMO62X// Electronic Cartesian C C C C C C O O H H H H H H H H H H H H	CH200.21mmt 	<pre>(Hartree): -382.14 (Angs):         -0.661230         -0.727793         0.427704         0.886017         -0.433773         0.491902         -1.519816         -1.676494         1.274451         0.159490         1.125067         1.726756         0.337827 SHz): 8.0364600 requencies (cm-1):         62.4069         253.4339         524.3334         524.3334         524.3334         524.3334         524.3334         524.3334         524.3334         524.3334         524.3334         524.3334         524.3334         524.3334         524.3334         524.3334         524.3334         524.3334         524.3334         524.3334         524.3334         524.3334         524.3334         524.3334         524.3334         524.3334         524.3334         524.3334         524.3334         524.3334         524.3334         524.3334         524.3334         524.3334         524.3334         524.3334         524.3334         524.3334         524.3334         524.3334         524.3334         524.3334         524.3334         524.3334         524.3334         524.3334         524.3334         524.3334         524.3334         524.3334         524.3334         524.3334         524.3334         524.3334         524.3334         524.3334         524.3334         524.3334         524.3334         524.3334         524.3334         524.3334         524.3334         524.3334         524.3334         524.3334         524.3334         524.3334         524.3334         524.3334         524.3334         524.3334         524.3334         524.3334         524.3334         524.3334         524.3334         524.3334         524.3334         524.3334         524.3334         524.3334         524.3334         524.3334         524.3334         524.3334         524.3334         524.3334         524.3334         524.3334         524.3334         524.3334         524.3334         524.3334         524.3334         524.3334         524.3334         524.3334         524.3334         524.3334         524.333         524.3334         524.3334</pre>	$\begin{array}{c} -0.159614\\ 0.137412\\ 0.647944\\ -0.344729\\ -0.630865\\ 0.393502\\ -0.019341\\ -0.529306\\ -0.011978\\ 0.860453\\ 1.574692\\ -1.313747\\ 0.033916\\ -0.246486\\ 1.1756500 \end{array}$	135.4223 279.2227 602.4719
HOCHCHCHCHCC E(UMO62X// Electronic Cartesian C C C C C C O O H H H H H H H H H H H H	CH200.Zlmmt Hug-CC-pVT2) ( : state : 2-A coordinates ( -2.08309 -0.799558 0.004714 1.058514 1.058514 1.058514 1.058514 2.748805 -2.635411 -0.303212 -0.647327 0.514923 0.624742 1.637611 -3.725278 Constants (( 1) harmonic fr 9377	<pre>(Hartree): -382.14 (Angs):     -0.661230     -0.727793     0.427704     0.886017     -0.180062     -0.433773     0.491902     -1.519816     -1.676494     1.274451     0.159490     1.125067     1.726756     0.337827 SHz):    8.0364600 requencies (cm-1):     62.4069     253.4339</pre>	-0.159614 0.137412 0.647944 -0.344729 -0.630865 0.393502 -0.019341 -0.529306 -0.011978 0.860453 1.574692 -1.313747 0.033916 -0.246486 1.1756500	135.4223 279.2227
HOCHCHCHCHC E(UM062X// Electronic Cartesian C C C C C C C C C C O O H H H H H H H H	CH200.21mmt 	<pre>(Hartree): -382.14 (Angs):         -0.661230         -0.727793         0.427704         0.886017         -0.433773         0.491902         -1.519816         -1.676494         1.274451         0.159490         1.125067         1.726756         0.337827 SHz): 8.0364600 requencies (cm-1):         62.4069         253.4339         524.3334         524.3334         524.3334         524.3334         524.3334         524.3334         524.3334         524.3334         524.3334         524.3334         524.3334         524.3334         524.3334         524.3334         524.3334         524.3334         524.3334         524.3334         524.3334         524.3334         524.3334         524.3334         524.3334         524.3334         524.3334         524.3334         524.3334         524.3334         524.3334         524.3334         524.3334         524.3334         524.3334         524.3334         524.3334         524.3334         524.3334         524.3334         524.3334         524.3334         524.3334         524.3334         524.3334         524.3334         524.3334         524.3334         524.3334         524.3334         524.3334         524.3334         524.3334         524.3334         524.3334         524.3334         524.3334         524.3334         524.3334         524.3334         524.3334         524.3334         524.3334         524.3334         524.3334         524.3334         524.3334         524.3334         524.3334         524.3334         524.3334         524.3334         524.3334         524.3334         524.3334         524.3334         524.3334         524.3334         524.3334         524.3334         524.3334         524.3334         524.3334         524.3334         524.3334         524.3334         524.3334         524.3334         524.3334         524.3334         524.3334         524.3334         524.3334         524.3334         524.3334         524.3334         524.3334         524.3334         524.3334         524.3334         524.333         524.3334         524.3334</pre>	-0.159614 0.137412 0.647944 -0.344729 -0.630865 0.333502 -0.019341 -0.529306 -0.011978 0.860453 1.574692 -1.313747 0.033916 -0.246486 1.1756500	135.4223 279.2227 602.4719
HOCHCHCHCHCC E(UM062X// Electronic Cartesian C C C C C C C C C C C C C C C C C C C	CH200.Zlmmt Lug-CC-pVT2) ( state : 2-A coordinates -2.088309 -0.799558 0.004714 1.058514 1.993842 2.748805 -2.635411 -0.303212 -0.64732 0.514923 0.624742 1.637611 -3.725278 . constants (( 1) harmonic fr 9377 8432 6089 0122 9544	<pre>(Hartree): -382.14 (Angs):     -0.661230     -0.727793     0.427704     0.886017     -0.180062     -0.433773     0.491902     -1.519816     -1.676494     1.274451     0.159490     1.125067     1.726756     0.337827 Hz):    8.0364600 requencies (cm-1):     62.4069     253.4339     524.3234     778.7584     976.7741</pre>	$\begin{array}{c} -0.159614\\ 0.137412\\ 0.647944\\ -0.344729\\ -0.630865\\ 0.393502\\ -0.019341\\ -0.529306\\ -0.011978\\ 0.860453\\ 1.574692\\ -1.313747\\ 0.033916\\ -0.246486\\ 1.1756500 \end{array}$	135.4223 279.2227 602.4719 827.2330 1004.8483
HOCHCHCHCHCC E(UMO62X// Electronic Cartesian C C C C C C C C C C C C C C C C C C C	CH200.21mmt 	<pre>(Hartree): -382.14 (Angs):         -0.661230         -0.727793         0.427704         0.886017         -0.433773         0.491902         -1.519816         -1.676494         1.274451         0.159490         1.125067         1.726756         0.337827 SHz): 8.0364600 requencies (cm-1):         62.4069         253.4339         524.3234         778.7954         976.7741         1099.1372         1099.1372         1099.1372 </pre>	-0.159614 0.137412 0.647944 -0.344729 -0.630865 0.393502 -0.019341 -0.529306 -0.011978 0.860453 1.574692 -1.313747 0.033916 -0.246486 1.1756500	135.4223 279.2227 602.4719 827.2330 1004.8483 1132.7352
HOCHCHCHCHC E(UMO62X// Electronic Cartesian C C C C C C C C C C C C C C C C C C C	CH200.Zlmmt 	<pre>(Hartree): -382.14 (Angs):     -0.661230     -0.727793     0.427704     0.886017     -0.180062     -0.433773     0.491902     -1.519816     -1.676494     1.274451     0.159490     1.125067     1.726756     0.337827 SHz):</pre>	-0.159614 0.137412 0.647944 -0.344729 -0.630865 0.393502 -0.019341 -0.529306 -0.011978 0.860453 1.574692 -1.313747 0.033916 -0.246486 1.1756500	135.4223 279.2227 602.4719 827.2330 1004.8483 1132.7352 1294.7766
HOCHCHCHCH2C E(UM062X// Electronic Cartesian C C C C C C C C C C C C C C C C C C C	CH200.Zlmmt Lug-CC-pVT2) ( state : 2-A coordinates -2.088309 -0.799558 0.004714 1.058514 1.993842 2.748805 -2.807425 -2.635411 -0.303212 -0.647327 0.514923 0.624742 1.637611 -3.725278 . constants (C 11 harmonic fr 9377 8432 6089 0122 9544 0315 3661 3257	<pre>(Hartree): -382.14 (Angs):     -0.661230     -0.727793     0.427704     0.886017     -0.180062     -0.433773     0.491902     -1.519816     -1.676494     1.274451     0.159490     1.125067     1.726756     0.337827 Hz):    8.0364600 requencies (cm-1):         62.4069         253.4339         524.3234         778.7584         976.7741         1099.1372         1247.2811         1305.2226 </pre>	-0.159614 0.137412 0.647944 -0.344729 -0.630865 0.393502 -0.019341 -0.529306 -0.011978 0.860453 1.574692 -1.313747 0.033916 -0.246486 1.1756500	$\begin{array}{c} 135.4223\\ 279.2227\\ 602.4719\\ 827.2330\\ 1004.8483\\ 1132.7352\\ 1294.7766\\ 1357.3751 \end{array}$
HOCHCHCHCHCC E(UM062X// Electronic Cartesian C C C C C C C C C C C 0 0 H H H H H H H	CH200.21mmt 	<pre>(Hartree): -382.14 (Angs): -0.661230 -0.727793 0.427704 0.886017 -0.433773 0.491902 -1.519816 -1.676494 1.274451 0.159490 1.125067 1.726756 0.337827 Wz): 8.0364600 requencies (cm-1):</pre>	-0.159614 0.137412 0.647944 -0.344729 -0.630865 0.393502 -0.019341 -0.529306 -0.011978 0.860453 1.574692 -1.313747 0.033916 -0.246486 1.1756500	$\begin{array}{c} 135.4223\\ 279.2227\\ 602.4719\\ 827.2330\\ 1004.8483\\ 1132.7352\\ 1294.7766\\ 1357.3751\\ 1480.8993 \end{array}$
HOCHCHCHCH2C E(UM062X// Electronic Cartesia C C C C C C C C C C C O O H H H H H H H	CH200.Zlmmt 	<pre>(Hartree): -382.14 (Angs):         -0.661230         -0.727793         0.427704         0.886017         -0.180062         -0.433773         0.491902         -1.519816         -1.676494         1.274451         0.159490         1.125067         1.726756         0.337827 SHz):        8.0364600 requencies (cm-1):         62.4069         253.4339         524.3234         778.7954         976.7741         1099.1372         1247.2811         1305.2226         1444.6908         1781.4930 </pre>	-0.159614 0.137412 0.647944 -0.344729 -0.630865 0.393502 -0.019341 -0.529306 -0.011978 0.860453 1.574692 -1.313747 0.033916 -0.246486 1.1756500	$\begin{array}{c} 135.4223\\ 279.2227\\ 602.4719\\ 827.2330\\ 1004.8483\\ 1132.7352\\ 1294.7766\\ 1357.3751 \end{array}$
HOCHCHCHCHCC E(UM062X// Electronic Cartesian C C C C C C C C C C C 0 0 H H H H H H H	CH200.Zlmmt 	<pre>(Hartree): -382.14 (Angs): -0.661230 -0.727793 0.427704 0.886017 -0.433773 0.491902 -1.519816 -1.676494 1.274451 0.159490 1.125067 1.726756 0.337827 Wz): 8.0364600 requencies (cm-1):</pre>	-0.159614 0.137412 0.647944 -0.344729 -0.630865 0.393502 -0.019341 -0.529306 -0.011978 0.860453 1.574692 -1.313747 0.033916 -0.246486 1.1756500	$\begin{array}{c} 135.4223\\ 279.2227\\ 602.4719\\ 827.2330\\ 1004.8483\\ 1132.7352\\ 1294.7766\\ 1357.3751\\ 1480.8993 \end{array}$
HOCHCHCHCH2C E(UM062X// Electronic Cartesia C C C C C C C C C C C O O H H H H H H H	CH200.Zlmmt Lug-CC-pVT2) ( state : 2-A coordinates -2.088309 -0.799558 0.004714 1.058514 1.93842 2.748805 -2.807425 -2.635411 -0.303212 -0.647327 0.514923 0.6247421 1.637611 -3.725278 constants (C 11 harmonic fr 9377 8432 6039 0122 9544 0315 3681 3257 5991 5894 8937	<pre>(Hartree): -382.14 (Angs):         -0.661230         -0.727793         0.427704         0.886017         -0.180062         -0.433773         0.491902         -1.519816         -1.676494         1.274451         0.159490         1.125067         1.726756         0.337827 SHz):        8.0364600 requencies (cm-1):         62.4069         253.4339         524.3234         778.7954         976.7741         1099.1372         1247.2811         1305.2226         1444.6908         1781.4930 </pre>	-0.159614 0.137412 0.647944 -0.344729 -0.630865 0.393502 -0.019341 -0.529306 -0.011978 0.860453 1.574692 -1.313747 0.033916 -0.246486 1.1756500	$\begin{array}{c} 135.4223\\ 279.2227\\ 602.4719\\ 827.2330\\ 1004.8483\\ 1132.7352\\ 1294.7766\\ 1357.3751\\ 1480.8993\\ 3077.5404 \end{array}$
HOCHCHCHCHCC E(UM062X// Electronic Cartesian C C C C C C C C C C C C C C C C C C C	CH200.21mmt 	<pre>(Hartree): -382.14 (Angs): -0.661230 -0.727793 0.427704 0.886017 -0.433773 0.491902 -1.519816 -1.676494 1.274451 0.159490 1.125067 1.726756 0.337827 Hz): 8.0364600 requencies (cm-1):</pre>	$\begin{array}{c} -0.159614\\ 0.137412\\ 0.647944\\ -0.344729\\ -0.630865\\ 0.393502\\ -0.019341\\ -0.529306\\ -0.011978\\ 0.860453\\ 1.574692\\ -1.313747\\ 0.033916\\ -0.246486\\ 1.1756500 \end{array}$	$\begin{array}{c} 135.4223\\ 279.2227\\ 602.4719\\ 827.2330\\ 1004.8483\\ 1132.7352\\ 1294.7766\\ 1357.3751\\ 1480.8993\\ 3077.5404\\ 3159.1728 \end{array}$
HOCHCHCHCHCC E(UM062X// Electronic Cartesian C C C C C C C C C C C C C C C C C C C	CH200.21mmt 	<pre>(Hartree): -382.14 (Angs):         -0.661230         -0.727793         0.427704         0.886017         -0.180062         -0.433773         0.491902         -1.519816         -1.676494         1.274451         0.159490         1.125067         1.726756         0.337827 Hz):        8.0364600 requencies (cm-1):         62.4069         253.4339         524.3234         778.7954         976.7741         1099.1372         1247.2811         1305.2226         1444.6908         1781.4930         3130.4073</pre>	$\begin{array}{c} -0.159614\\ 0.137412\\ 0.647944\\ -0.344729\\ -0.630865\\ 0.393502\\ -0.019341\\ -0.529306\\ -0.011978\\ 0.860453\\ 1.574692\\ -1.313747\\ 0.033916\\ -0.246486\\ 1.1756500 \end{array}$	$\begin{array}{c} 135.4223\\ 279.2227\\ 602.4719\\ 827.2330\\ 1004.8483\\ 1132.7352\\ 1294.7766\\ 1357.3751\\ 1480.8993\\ 3077.5404\\ 3159.1728 \end{array}$
HOCHCHCHCH2C E(UM062X// Electronic Cartesian C C C C C C C O O O H H H H H H H H H H	CH200.21mmt 	<pre>(Hartree): -382.14 (Angs): -0.661230 -0.727793 0.427704 0.886017 -0.433773 0.491902 -1.519816 -1.676494 1.274451 0.159490 1.125067 1.726756 0.337827 Hz): 8.0364600 requencies (cm-1):</pre>	$\begin{array}{c} -0.159614\\ 0.137412\\ 0.647944\\ -0.344729\\ -0.630865\\ 0.393502\\ -0.019341\\ -0.529306\\ -0.011978\\ 0.860453\\ 1.574692\\ -1.313747\\ 0.033916\\ -0.246486\\ 1.1756500 \end{array}$	$\begin{array}{c} 135.4223\\ 279.2227\\ 602.4719\\ 827.2330\\ 1004.8483\\ 1132.7352\\ 1294.7766\\ 1357.3751\\ 1480.8993\\ 3077.5404\\ 3159.1728 \end{array}$

HOCHCHCH2CH2O0.Zlmpc 

E(UM062X/Aug-CC-pVTZ) (Hartree): -382.13868808 Electronic state : 2-A Cartesian coordinates (Angs): C -1.989705 -0.744530 0.025

0.029943

-0.720256 -0.485431 0.318009 C C -0.087986 0.872455 0.366130 C O 1.236003 0.929434 -0.382633 2.209234 0.096137 0.280618 0 2.301386 -1.081886 -0.259005 O H -2.9733610.146858 -0.259003-2.368788 -1.756248 0.000843 -0.087874 Н -1.335139 0.534889 -0.728776 0.094512 1.638039 -0.079650 1.398414 H Н H 1.147655 0.572355 -1.406187 -0.357447 1.931503 1.661348 Η н -2.644486 1.046223 -0.180442 6.7689600 1.2445200 Rotational constants (GHz): 1.1083900 Vibrational harmonic frequencies (cm-1): 18.0344 91.5867 105.7143 232.0717 515.3716 226.4445 322.9611 433.7305 568.8543 651.4993 779.4896 844,9060 878.1583 999.1262 1017.5783 1051.9170 1093.4299 1129.7210 1230.1992 1236.6756 1271.0215 1318 5707 1345 2177 1372 6220 1390.8427 1445.6145 1469.7737 1485.7653 1760.8773 3047.9076 3082.0069 3098.8408 3163.8554 3211.9308 3234.1030 3877.2726 Zero-point correction (Hartree): 0.111639 HOCHCHCH2CH2OO.Zlmpt E(UM062X/Aug-CC-pVTZ) (Hartree): -382.13978773 Electronic state : 2-A Cartesian coordinates (Angs): -0.708652 0.104527 С -1.922704-0.703461 -0.057498 0.557734 -0.461169 С 0.888661 С 1.167248 0.936171 0.079601 -0.379521 0 0 2.204704 0.144661 -0.347727 2 144685 -1.121019 0 -2.709907 0.267767 -1.700688 -1.293540 0.142598 H -2.355496 -0.144789 н -0.767207 0.247172 0.156524 H 1.631260 Н 1.192543 Н 0.948198 0.597554 1.930687 -1.389685 -0.392956 Н 1.610516 н -3.555761 -0.098666 -0.698706 1.3366200 Rotational constants (GHz): 6.1146800 1.2016300 Vibrational harmonic frequencies (cm-1): 27.3716 88.2057 114.5263 221.3444 238,6604 267,6976 403.9375 513.5193 587.8196 654.3555 877.1053 781.7969 977.9788 849,4386 1013.9296 1054 9938 1090 2377 1130_0488 1216.4038 1236.8401 1291.6605 1297.7336 1321.4059 1361.5667 1385.6273 1446.8172 1479.1669 1485,9362 1781.7754 3066.5438 3096.1160 3123.3747 3162.6365 3192,2612 3226.0934 3921,1846 Zero-point correction (Hartree): 0.111599 HOCHCHCH2CH2OO.Zlmtc E(UM062X/Aug-CC-pVTZ) (Hartree): -382.13905289 Electronic state : 2-A Cartesian coordinates (Angs): -0.718371 -0.080291 С -2.192234С -0.903735 -0.591983 0.212102 -0.170168 0.700361 0.418640 C C D 1.165032 0.721580 -0.299271 -0.285070 0.318060 0 3.143934 -3.107001 -0.386438 0.273427 -0.278970 0 -2.647185 -1.686944 -0.232436 0.311545 H H -0.739251 0.009899 1.555554 0.884330 Н 0.046180 1.481313 Н н 1.071934 0.464778 -1.353488 1.674843 Н 1.680731 -0.191820 н -2.710451 1.127670 -0.039355 Rotational constants (GHz): 9.7604000 1.0288300 0.9728300 Vibrational harmonic frequencies (cm-1): 19.6535 66.5428 120.1996 217.3154 388.7097 241.8543 501.0476 313.8582 578.1024 661.9453 779.6506 823 0225 908.1268 998.9615 1044.1810 1051.8555 1090.0733 1136.9804 1287.8689 1229.3177 1236.2048 1296,4890 1335.1353 1372.6237

1400.	6148	1444.0866		1469.3469
	9053	1759.4537		3050.8456
3083.		3094.3059		3148.6704
3211.		3233.2802		3875.4610
Zero-point	correction	(Hartree): 0.11156	1	
носнснсн20	H200.Zlmtt			
E(UM062X/A	ug-CC-pVTZ)	(Hartree): -382.14	001114	
Electronic	: state : 2-4	1		
	coordinates			
C	-2.129890	-0.693101	-0.078516	
С	-0.912971		0.440602	
C	-0.162846		0.675647	
C	1.084324		-0.178450	
0	1.976008 3.051639		0.223395 -0.499865	
0	-2.819622		-0.441076	
Н	-2.637773		-0.239607	
н	-0.434511		0.694454	
н	-0.799649		0.448190	
н	0.129922		1.724899	
н	0.872470		-1.237642	
Н	1.616475		-0.024412	
Н	-3.682831	0.189645	-0.781210	
Rotational	constants (	(GHz): 8.1761600	1.0884600	1.0485000
		frequencies (cm-1):		
23.	2548	68.7763		118.9651
	1627	245.2082		274.0911
350.	5013	480.3196		602.0876
	5972	780.3875		824.4920
	0490	976.6682		1041.0311
	1215	1085.7309		1138.5377
	7992	1245.1212		1293.7441
	0195	1304.5116		1356.4493
1395.		1446.1590		1480.4572
	4784	1781.5388		3067.6293
3086.	7444	3129.9267 3226.1869		3147.0592 3920.6148
		(Hartree): 0.11145		3920.0140
Zero point	, correction	(Hartree). 0.11145	0	
носнснсн20	CH200.Zlpmt			
E(UM062X/A	ug-CC-pVTZ)	(Hartree): -382.13	945018	
	state : 2-4			
	coordinates			
С	-1.792042	-0.245705	0.497000	
С	-0.763719		0.840462	
С	0.080855	1.269692	-0.135131	
С	1.532826	0.812047	-0.131362	
0	1.629254		-0.573924	
0	1.511557		0.414204	
0	-2.197243		-0.798829	
Н	-2.365981		1.233637	
Н	-0.507953		1.890440	
Н	-0.322875		-1.141313	
Н	0.084996		0.106554	
Н	2.127656		-0.844490	
Н	1.979199	0.862095 -1.034385	0.860435	
H		(GHz): 4.2484800	-0.862684	1.5147800
		frequencies (cm-1):		1.514/000
	9802	96.2996		108.0144
	1300	246.6748		290.6683
	2275	523.5856		545.1065
	0064	766.3136		846.1595
	9577	971.3979		991.2150
1047.		1068.3295		1149.5674
1225.	9786	1235.6111		1284.1883
1297.				1360.7644
1393.	3051	1318.1810		100011011
1100		1318.1810 1446.2410		1477.8737
	2404 1508	1446.2410 1782.0974		1477.8737 3058.1557
3092.	2404 1508 6592	1446.2410 1782.0974 3127.6936		1477.8737 3058.1557 3155.3540
3092. 3189.	2404 1508 6592 6091	1446.2410 1782.0974 3127.6936 3217.7380	_	1477.8737 3058.1557
3092. 3189.	2404 1508 6592 6091	1446.2410 1782.0974 3127.6936	2	1477.8737 3058.1557 3155.3540
3092. 3189. Zero-point HOCHCHCH20	2404 1508 6592 6091 c correction 2H200.21ptt	1446.2410 1782.0974 3127.6936 3217.7380	2	1477.8737 3058.1557 3155.3540
3092. 3189. Zero-point HOCHCHCH2C E(UMO62X/ <i>I</i>	2404 1508 6592 6091 c correction 2H200.Zlptt	1446.2410 1782.0974 3127.6936 3217.7380 (Hartree): 0.11149 (Hartree): -382.13		1477.8737 3058.1557 3155.3540
3092. 3189. Zero-point HOCHCHCH2C E(UM062X/F Electronic	2404 1508 6592 6091 : correction CH200.Zlptt Aug-CC-pVTZ) : state : 2-4	1446.2410 1782.0974 3127.6936 3217.7380 (Hartree): 0.11149 (Hartree): -382.13		1477.8737 3058.1557 3155.3540
3092. 3189. Zero-point HOCHCHCH2C E(UMO62X/H Electronic Cartesian	2404 1508 6592 6091 c correction 2H200.Zlptt Lug-CC-pVTZ) c state : 2-A coordinates	1446.2410 1782.0974 3127.6936 3217.7380 (Hartree): 0.11149 (Hartree): -382.13 (Angs):	906481	1477.8737 3058.1557 3155.3540
3092. 3189. Zero-point HOCHCHCH20 E(UMO62X/A Electronic Cartesian C	2404 1508 6592 6091 32200.21ptt 32200.21ptt 32200.21ptt 32200.21ptt 32200.21ptt 32200.21ptt 32200.21ptt 32200.21ptt 32200.21ptt 32200.21ptt 32200.21ptt 32200.21ptt 32200.21ptt 32200.21ptt 32200.21ptt 32200.21ptt 32200.21ptt 32200.21ptt 32200.21ptt 32200.21ptt 32200.21ptt 32200.21ptt 32200.21ptt 32200.21ptt 32200.21ptt 32200.21ptt 32200.21ptt 32200.21ptt 32200.21ptt 32200.21ptt 32200.21ptt 32200.21ptt 32200.21ptt 32200.21ptt 32200.21ptt 32200.21ptt 32200.21ptt 32200.21ptt 32200.21ptt 32200.21ptt 32200.21ptt 32200.21ptt 32200.21ptt 32200.21ptt 32200.21ptt 32200.21ptt 32200.21ptt 32200.21ptt 32200.21ptt 32200.21ptt 32200.21ptt 32200.21ptt 32200.21ptt 32200.21ptt 32200.21ptt 32200.21ptt 32200.21ptt 32200.21ptt 32200.21ptt 32200.21ptt 32200.21ptt 32200.21ptt 32200.21ptt 32200.21ptt 32200.21ptt 32200.21ptt 32200.21ptt 32200.21ptt 32200.21ptt 32200.21ptt 32200.21ptt 32200.21ptt 32200.21ptt 32200.21ptt 32200.21ptt 32200.21ptt 32200.21ptt 32200.21ptt 32200.21ptt 32200.21ptt 32200.21ptt 32200.21ptt 32200.21ptt 32200.21ptt 32200.21ptt 32200.21ptt 32200.21ptt 32200.21ptt 32200.21ptt 32200.21ptt 32200.21ptt 32200.21ptt 32200.21ptt 32200.21ptt 32200.21ptt 32200.21ptt 32200.21ptt 32200.21ptt 32200.21ptt 32200.21ptt 32200.21ptt 32200.21ptt 32200.21ptt 32200.21ptt 32200.21ptt 32200.21ptt 32200.21ptt 32200.21ptt 32200.21ptt 32200.21ptt 32200.21ptt 32200.21ptt 32200.21ptt 32200.21ptt 32200.21ptt 32200.21ptt 32200.21ptt 32200.21ptt 32200.21ptt 32200.21ptt 32200.21pttt 32200.21pttt 32200.21pttt 32200.21pttt 32200.21pttt 32200.21pttt 32200.21ptttt 32200.21ptttt 32200.21ptttt 32200.21ptttt 32200.21pttttt 32200.21ptttttttttttttttttttttttttttttttttttt	1446.2410 1782.0974 3127.6936 3217.7380 (Hartree): 0.11149 (Hartree): -382.13 (Angs): -0.189901	906481 0.557402	1477.8737 3058.1557 3155.3540
3092. 3189. Zero-point HOCHCHCH2C E(UMO62X/H Electronic Cartesian	2404 1508 6592 6091 : correction 2H200.21ptt 	1446.2410 1782.0974 3217.6396 (Hartree): 0.11149 (Hartree): -382.13 (Angs): -0.189901 0.728700	906481 0.557402 0.636447	1477.8737 3058.1557 3155.3540
3092. 3189. Zero-point HOCHCHCH2C ELectronic Cartesian C C	2404 1508 6592 6091 32200.21ptt 32200.21ptt 32200.21ptt 32200.21ptt 32200.21ptt 32200.21ptt 32200.21ptt 32200.21ptt 32200.21ptt 32200.21ptt 32200.21ptt 32200.21ptt 32200.21ptt 32200.21ptt 32200.21ptt 32200.21ptt 32200.21ptt 32200.21ptt 32200.21ptt 32200.21ptt 32200.21ptt 32200.21ptt 32200.21ptt 32200.21ptt 32200.21ptt 32200.21ptt 32200.21ptt 32200.21ptt 32200.21ptt 32200.21ptt 32200.21ptt 32200.21ptt 32200.21ptt 32200.21ptt 32200.21ptt 32200.21ptt 32200.21ptt 32200.21ptt 32200.21ptt 32200.21ptt 32200.21ptt 32200.21ptt 32200.21ptt 32200.21ptt 32200.21ptt 32200.21ptt 32200.21ptt 32200.21ptt 32200.21ptt 32200.21ptt 32200.21ptt 32200.21ptt 32200.21ptt 32200.21ptt 32200.21ptt 32200.21ptt 32200.21ptt 32200.21ptt 32200.21ptt 32200.21ptt 32200.21ptt 32200.21ptt 32200.21ptt 32200.21ptt 32200.21ptt 32200.21ptt 32200.21ptt 32200.21ptt 32200.21ptt 32200.21ptt 32200.21ptt 32200.21ptt 32200.21ptt 32200.21ptt 32200.21ptt 32200.21ptt 32200.21ptt 32200.21ptt 32200.21ptt 32200.21ptt 32200.21ptt 32200.21ptt 32200.21ptt 32200.21ptt 32200.21ptt 32200.21ptt 32200.21ptt 32200.21ptt 32200.21ptt 32200.21ptt 32200.21ptt 32200.21ptt 32200.21ptt 32200.21ptt 32200.21ptt 32200.21ptt 32200.21ptt 32200.21ptt 32200.21ptt 32200.21ptt 32200.21ptt 32200.21ptt 32200.21ptt 32200.21ptt 32200.21ptt 32200.21ptt 32200.21ptt 32200.21ptt 32200.21ptt 32200.21ptt 32200.21ptt 32200.21ptt 32200.21ptt 32200.21ptt 32200.21ptt 32200.21ptt 32200.21ptt 32200.21ptt 32200.21ptt 32200.21ptt 32200.21pttt 32200.21pttt 32200.21pttt 32200.21pttt 32200.21pttt 32200.21pttt 32200.21ptttt 32200.21ptttt 32200.21ptttt 32200.21ptttt 32200.21pttttt 32200.21ptttttttttttttttttttttttttttttttttttt	1446.2410 1782.0974 3127.6936 3217.7380 (Hartree): -382.13 (Angs): -0.189901 0.728700 1.104773	906481 0.557402	1477.8737 3058.1557 3155.3540
3092 3189 Zero-point HOCHCHCH2C ELectronic Cartesian C C C	2404 1508 6592 6091 ; correction CH200.Zlptt 	1446.2410 1782.0974 3127.6936 3217.7380 (Hartree): -382.13 (Angs): -0.189901 0.728700 1.104773 0.824153	906481 0.557402 0.636447 -0.494933	1477.8737 3058.1557 3155.3540
3092. 3189. Zero-point HOCHCHCH2C E(UMO62X// Electronic Cartesian C C C C	2404 1508 6592 6091 ; correction 2H200.21ptt 	1446.2410 1782.0974 3127.6936 (Hartree): 0.11149 (Hartree): -382.13 (Angs): -0.189901 0.728700 1.104773 0.824153 -0.607883	906481 0.557402 0.636447 -0.494933 -0.185709	1477.8737 3058.1557 3155.3540

0	1.465252	-0.607883	-0.080592
0	2.673323	-0.927575	0.263857
0	-2.267356	-0.865206	-0.597161
н	-2.627361	-0.440774	1.408355
Н	-0.920009	1.219966	1.591008
н	-0.434299	0.569448	-1.399886
н	-0.232266	2.172840	-0.710148
Н	1.972741	1.163634	-0.978403

H 1.62266			
Н -2.93051		0.765125 -0.444117	
Rotational constants			1.2335400
Vibrational harmonic	•		
21.3258 209.2188	66.7347 235.3191		117.6948 293.1693
337.7011	470.2339		570.4101
675.2776	764.1390		852.0397
890.5305	971.6337		1039.7919
1062.8667 1216.0551	1072.7564 1265.2629		1140.2453 1288.7033
1296.4313	1299.1031		1356.4039
1399.5920	1448.0565		1478.8844
1502.9722 3082.7260	1786.2420 3125.5137		3066.2634 3141.4267
3187.1186	3213.1129		3920.4763
Zero-point correction	n (Hartree): 0.111324	1	
HOCHCHCH2CH2OO.Zpmmc			
E(CCSD(T)/Aug-CC-pVT			
E(CCSD/Aug-CC-pVTZ) T1 diagnostic:		2030	
E(MP2/Aug-CC-pVTZ) (1		318	
E(MP3/Aug-CC-pVTZ) ()			
E(PMP2/Aug-CC-pVTZ) E(PMP3/Aug-CC-pVTZ)			
E(PUHF/Aug-CC-pVTZ)			
E(UHF/Aug-CC-pVTZ) (1			
E(UM062X/Aug-CC-pVTZ		114641	
Electronic state : 2 Cartesian coordinates			
C 1.83802	•	0.342809	
C 1.01643		0.218070	
C -0.20099 C -1.48961		-0.658951	
C -1.48961 0 -1.45138		0.068881 0.649006	
0 -1.19953		-0.236220	
0 1.72921		-0.251044	
H 2.72532 H 1.25862		0.959152	
H 1.258623 H -0.33236		0.787568 -1.082837	
Н -0.09262		-1.506073	
Н -1.65739		0.929058	
H -2.35318		-0.595467	
	5 -1.257284	-0.610196	
		2 2415600	1 6192300
Rotational constants Vibrational harmonic		2.2415600	1.6192300
Rotational constants Vibrational harmonic 53.1930		2.2415600	1.6192300 148.7968
Vibrational harmonic 53.1930 214.3796	frequencies (cm-1): 131.5021 291.8812	2.2415600	148.7968 357.7868
Vibrational harmonic 53.1930 214.3796 466.1477	frequencies (cm-1): 131.5021 291.8812 541.8760	2.2415600	148.7968 357.7868 599.5496
Vibrational harmonic 53.1930 214.3796	frequencies (cm-1): 131.5021 291.8812	2.2415600	148.7968 357.7868
Vibrational harmonic 53.1930 214.3796 466.1477 667.3210	frequencies (cm-1): 131.5021 291.8812 541.8760 761.4688	2.2415600	148.7968 357.7868 599.5496 849.8795
Vibrational harmonic 53.1930 214.3796 466.1477 667.3210 886.5390 1037.1786 1222.6972	frequencies (cm-1): 131.5021 291.8812 541.8760 761.4688 981.9506 1088.8224 1260.3105	2.2415600	$148.7968\\357.7868\\599.5496\\849.8795\\996.2389\\1148.0690\\1275.4686$
Vibrational harmonic 53.1930 214.3796 466.1477 667.3210 886.5390 1037.1786 1222.6972 1306.3988	frequencies (cm-1): 131.5021 291.8812 541.8760 761.4688 981.9506 1088.8224 1260.3105 1351.2209	2.2415600	148.7968 357.7868 599.5496 849.8795 996.2389 1148.0690 1275.4686 1373.7689
Vibrational harmonic 53.1930 214.3796 466.1477 667.3210 886.5390 1037.1786 1222.6972	frequencies (cm-1): 131.5021 291.8812 541.8760 761.4688 981.9506 1088.8224 1260.3105	2.2415600	$148.7968\\357.7868\\599.5496\\849.8795\\996.2389\\1148.0690\\1275.4686$
Vibrational harmonic 53.1930 214.3796 466.1477 667.3210 886.5390 1037.1786 1222.6972 1306.3988 1404.3696	frequencies (cm-1): 131.5021 291.8812 541.8760 761.4688 981.9506 1088.8224 1260.3105 1351.2209 1442.6719	2.2415600	$\begin{array}{c} 148.7968\\ 357.7868\\ 599.5496\\ 849.8795\\ 996.2389\\ 1148.0690\\ 1275.4686\\ 1373.7889\\ 1490.4872\end{array}$
Vibrational harmonic 53.1930 214.3796 466.1477 667.3210 886.5390 1037.1786 1222.6972 1306.3988 1404.3696 1495.2118 3090.8924 3205.6803	frequencies (cm-1): 131.5021 291.8812 541.8760 761.4688 981.9506 1088.8224 1260.3105 1351.2209 1442.6719 1747.8273 3114.1355 3226.0874		$\begin{array}{c} 148.7968\\ 357.7868\\ 599.5496\\ 849.8795\\ 996.2389\\ 1148.0690\\ 1275.4686\\ 1373.7689\\ 1490.4872\\ 3075.1083\end{array}$
Vibrational harmonic 53.1930 214.3796 466.1477 667.3210 886.5390 1037.1786 1222.6972 1306.3988 1404.3696 1495.2118 3090.8924	frequencies (cm-1): 131.5021 291.8812 541.8760 761.4688 981.9506 1088.8224 1260.3105 1351.2209 1442.6719 1747.8273 3114.1355 3226.0874		$\begin{array}{c} 148.7968\\ 357.7868\\ 599.5496\\ 849.8795\\ 996.2389\\ 1148.0690\\ 1275.4686\\ 1373.7689\\ 1490.4872\\ 3075.1083\\ 3157.0129\end{array}$
Vibrational harmonic 53.1930 214.3796 466.1477 667.3210 886.5390 1037.1786 1222.6972 1306.3988 1404.3696 1495.2118 3090.8924 3205.6803	frequencies (cm-1): 131.5021 291.8812 541.8760 761.4688 981.9506 1088.8224 1260.3105 1351.2209 1442.6719 1747.8273 3114.1355 3226.0874		$\begin{array}{c} 148.7968\\ 357.7868\\ 599.5496\\ 849.8795\\ 996.2389\\ 1148.0690\\ 1275.4686\\ 1373.7689\\ 1490.4872\\ 3075.1083\\ 3157.0129\end{array}$
Vibrational harmonic 53.1930 214.3796 466.1477 667.3210 886.5390 1037.1786 1222.6972 1306.3988 1404.3696 1495.2118 3090.8924 3205.6803 Zero-point correction	frequencies (cm-1): 131.5021 291.8812 541.8760 761.4688 981.9506 1088.8224 1260.3105 1351.2209 1442.6719 1747.8273 3114.1355 3226.0874 n (Hartree): 0.112222	2	$\begin{array}{c} 148.7968\\ 357.7868\\ 599.5496\\ 849.8795\\ 996.2389\\ 1148.0690\\ 1275.4686\\ 1373.7689\\ 1490.4872\\ 3075.1083\\ 3157.0129\end{array}$
Vibrational harmonic 53.1930 214.3796 466.1477 667.3210 886.5390 1037.1786 1222.6972 1306.3988 1404.3696 1495.2118 3090.8924 3205.6803 Zero-point correction HOCHCHCH2CH200.Zptpc 	frequencies (cm-1): 131.5021 291.8812 541.8760 761.4688 981.9506 1088.8224 1260.3105 1351.2209 1442.6719 1747.8273 3114.1355 3226.0874 h (Hartree): -382.142 A	2	$\begin{array}{c} 148.7968\\ 357.7868\\ 599.5496\\ 849.8795\\ 996.2389\\ 1148.0690\\ 1275.4686\\ 1373.7689\\ 1490.4872\\ 3075.1083\\ 3157.0129\end{array}$
Vibrational harmonic 53.1930 214.3796 466.1477 667.3210 886.5390 1037.1786 1222.6972 1306.3988 1404.3696 1495.2118 3090.8924 3205.6803 Zero-point correction HOCHCHCH2CH200.Zptpc 	frequencies (cm-1): 131.5021 291.8812 541.8760 761.4688 981.9506 1088.8224 1260.3105 1351.2209 1442.6719 1747.8273 3114.1355 3226.0874 h (Hartree): -382.142 -A s (Angs):	2 299943	$\begin{array}{c} 148.7968\\ 357.7868\\ 599.5496\\ 849.8795\\ 996.2389\\ 1148.0690\\ 1275.4686\\ 1373.7689\\ 1490.4872\\ 3075.1083\\ 3157.0129\end{array}$
Vibrational harmonic 53.1930 214.3796 466.1477 667.3210 886.5390 1037.1786 1222.6972 1306.3988 1404.3696 1495.2118 3090.8924 3205.6803 Zero-point correction HOCHCH2CH200.Zptpc 	frequencies (cm-1): 131.5021 291.8812 541.8760 761.4688 981.9506 1088.8224 1260.3105 1351.2209 1442.6719 1747.8273 3114.1355 3226.0874 1 (Hartree): -382.142 A s (Angs): -0.256495	2 299943 0.149012	$\begin{array}{c} 148.7968\\ 357.7868\\ 599.5496\\ 849.8795\\ 996.2389\\ 1148.0690\\ 1275.4686\\ 1373.7689\\ 1490.4872\\ 3075.1083\\ 3157.0129\end{array}$
Vibrational harmonic 53.1930 214.3796 466.1477 667.3210 886.5390 1037.1786 1222.6972 1306.3988 1404.3696 1495.2118 3090.8924 3205.6803 Zero-point correction HOCHCHCH2CH200.Zptpc 	frequencies (cm-1): 131.5021 291.8812 541.8760 761.4688 981.9506 1088.8224 1260.3105 1351.2209 1442.6719 1747.8273 3114.1355 3226.0874 h (Hartree): -382.142 A s (Angs): -0.256495 5 0.947781	2 299943 0.149012 -0.106531	$\begin{array}{c} 148.7968\\ 357.7868\\ 599.5496\\ 849.8795\\ 996.2389\\ 1148.0690\\ 1275.4686\\ 1373.7689\\ 1490.4872\\ 3075.1083\\ 3157.0129\end{array}$
Vibrational harmonic 53.1930 214.3796 466.1477 667.3210 886.5390 1037.1786 1222.6972 1306.3988 1404.3696 1495.2118 3090.8924 3205.6803 Zero-point correction HOCHCHCH2CH200.Zptpc 	frequencies (cm-1): 131.5021 291.8812 541.8760 761.4688 981.9506 1088.8224 1260.3105 1351.2209 1442.6719 1747.8273 3114.1355 3226.0874 h (Hartree): -382.142 (Hartree): -382.142 A a (Angs): 9 -0.256495 5 0.947781 4 1.134753	2 299943 0.149012	$\begin{array}{c} 148.7968\\ 357.7868\\ 599.5496\\ 849.8795\\ 996.2389\\ 1148.0690\\ 1275.4686\\ 1373.7689\\ 1490.4872\\ 3075.1083\\ 3157.0129\end{array}$
Vibrational harmonic 53.1930 214.3796 466.1477 667.3210 886.5390 1037.1786 1222.6972 1306.3988 1404.3696 1495.2118 3090.8924 3205.6803 Zero-point correction HOCHCHCH2CH200.Zptpc 	frequencies (cm-1): 131.5021 291.8812 541.8760 761.4688 981.9506 1088.8224 1260.3105 1351.2209 1442.6719 1747.8273 3114.1355 3226.0874 h (Hartree): -382.142 (Hartree): -382.142 (Hartree): -382.142 (Angs): 9 -0.256495 5 0.947781 4 1.134753 2 0.806510 3 0.022964	2 299943 -0.106531 -0.595548 0.099607	$\begin{array}{c} 148.7968\\ 357.7868\\ 599.5496\\ 849.8795\\ 996.2389\\ 1148.0690\\ 1275.4686\\ 1373.7689\\ 1490.4872\\ 3075.1083\\ 3157.0129\end{array}$
Vibrational harmonic 53.1930 214.3796 466.1477 667.3210 886.5390 1037.1786 1222.6972 1306.3988 1404.3696 1495.2118 3090.8924 3205.6803 Zero-point correction HOCHCHCH2CH200.Zptpc 	frequencies (cm-1): 131.5021 291.8812 541.8760 761.4688 981.9506 1088.8224 1260.3105 1351.2209 1442.6719 1747.8273 3114.1355 3226.0874 h (Hartree): -382.142 A s (Angs): 9 -0.256495 5 0.947781 4 1.134753 2 0.806510 3 0.022964 4 -1.141169	2 299943 -0.149012 -0.106531 -0.529354 0.595548 0.099607 -0.305940	$\begin{array}{c} 148.7968\\ 357.7868\\ 599.5496\\ 849.8795\\ 996.2389\\ 1148.0690\\ 1275.4686\\ 1373.7689\\ 1490.4872\\ 3075.1083\\ 3157.0129\end{array}$
Vibrational harmonic 53.1930 214.3796 466.1477 667.3210 886.5390 1037.1786 1222.6972 1306.3988 1404.3696 1495.2118 3090.8924 3205.6803 Zero-point correction HOCHCHCH2CH2OD.Zptpc 	frequencies (cm-1): 131.5021 291.8812 541.8760 761.4688 981.9506 1088.8224 1260.3105 1351.2209 1442.6719 1747.8273 3114.1355 3226.0874 h (Hartree): -382.142 A s (Angs): -0.256495 5 0.947781 4 1.134753 2 0.806510 3 0.022964 4 -1.141169 4 -1.432158	2 299943 0.149012 -0.106531 -0.529354 0.599507 -0.305940 0.068728	$\begin{array}{c} 148.7968\\ 357.7868\\ 599.5496\\ 849.8795\\ 996.2389\\ 1148.0690\\ 1275.4686\\ 1373.7689\\ 1490.4872\\ 3075.1083\\ 3157.0129\end{array}$
Vibrational harmonic 53.1930 214.3796 466.1477 667.3210 886.5390 1037.1786 1222.6972 1306.3988 1404.3696 1495.2118 3090.8924 3205.6803 Zero-point correction HOCHCHCH2CH200.Zptpc 	frequencies (cm-1): 131.5021 291.8812 541.8760 761.4688 981.9506 1088.8224 1260.3105 1351.2209 1442.6719 1747.8273 3114.1355 3226.0874 h (Hartree): -382.142 A s (Angs): 9 -0.256495 5 0.947781 4 1.134753 2 0.806510 3 0.022964 4 -1.432158 5 -0.397564 0 1.803863	2 299943 0.149012 -0.106531 -0.529354 0.595548 0.099607 -0.305940 0.086728 0.456449 0.003447	$\begin{array}{c} 148.7968\\ 357.7868\\ 599.5496\\ 849.8795\\ 996.2389\\ 1148.0690\\ 1275.4686\\ 1373.7689\\ 1490.4872\\ 3075.1083\\ 3157.0129\end{array}$
Vibrational harmonic 53.1930 214.3796 466.1477 667.3210 886.5390 1037.1786 1222.6972 1306.3988 1404.3696 1495.2118 3090.8924 3205.6803 Zero-point correction HOCHCHCH2CH200.Zptpc Curtesian coordinate C 1.99071 C 1.48569 C 0.05533 C -0.93782 0 -1.65113 0 1.33185- H 3.01780 H 2.13342 H -0.110611	frequencies (cm-1): 131.5021 291.8812 541.8760 761.4688 981.9506 1088.8224 1260.3105 1351.2209 1442.6719 1747.8273 3114.1355 3226.0874 h (Hartree): -382.142 (Hartree): -382.142 -A s (Angs): 0 -0.256495 5 0.947781 4 1.134753 2 0.806510 3 0.022964 4 -1.141169 4 -1.432158 5 -0.397564 0 1.803863 0 2.147300	2 299943 0.149012 -0.106531 -0.595548 0.099607 -0.305940 0.068728 0.466449 0.003447 -0.887896	$\begin{array}{c} 148.7968\\ 357.7868\\ 599.5496\\ 849.8795\\ 996.2389\\ 1148.0690\\ 1275.4686\\ 1373.7689\\ 1490.4872\\ 3075.1083\\ 3157.0129\end{array}$
Vibrational harmonic 53.1930 214.3796 466.1477 667.3210 886.5390 1037.1786 1222.6972 1306.3988 1404.3696 1495.2118 3090.8924 3205.6803 Zero-point correction HOCHCHCH2CH200.Zptpc 	frequencies (cm-1): 131.5021 291.8812 541.8760 761.4688 981.9506 1088.8224 1260.3105 1351.2209 1442.6719 1747.8273 3114.1355 3226.0874 1 (Hartree): -382.142 (Hartree): -382.142 (Angs): 0 -0.256495 5 0.947781 4 1.134753 2 0.866510 3 0.022964 4 -1.141169 4 -1.43158 5 -0.397564 0 1.803863 0 2.147300 0 0.466885	2 299943 -0.106531 -0.595548 0.099607 -0.305940 0.068728 0.456449 0.003447 -0.387896 -1.384114	$\begin{array}{c} 148.7968\\ 357.7868\\ 599.5496\\ 849.8795\\ 996.2389\\ 1148.0690\\ 1275.4686\\ 1373.7689\\ 1490.4872\\ 3075.1083\\ 3157.0129\end{array}$
Vibrational harmonic 53.1930 214.3796 466.1477 667.3210 886.5390 1037.1786 1222.6972 1306.3988 1404.3696 1495.2118 3090.8924 3205.6803 Zero-point correction HOCHCHCH2CH200.Zptpc Curtesian coordinate C 1.99071 C 1.48569 C 0.05533 C -0.93782 0 -1.65113 0 1.33185- H 3.01780 H 2.13342 H -0.110611	frequencies (cm-1): 131.5021 291.8812 541.8760 761.4688 981.9506 1088.8224 1260.3105 1351.2209 1442.6719 1747.8273 3114.1355 3226.0874 h (Hartree): -382.142 A s (Angs): 9 -0.256495 5 0.947781 4 1.134753 2 0.806510 3 0.022964 4 -1.141169 4 -1.432158 5 -0.397564 0 1.803863 0 2.147300 0 0.466885 3 0.216023	2 299943 0.149012 -0.106531 -0.595548 0.099607 -0.305940 0.068728 0.466449 0.003447 -0.887896	$\begin{array}{c} 148.7968\\ 357.7868\\ 599.5496\\ 849.8795\\ 996.2389\\ 1148.0690\\ 1275.4686\\ 1373.7689\\ 1490.4872\\ 3075.1083\\ 3157.0129\end{array}$
Vibrational harmonic 53.1930 214.3796 466.1477 667.3210 886.5390 1037.1786 1222.6972 1306.3988 1404.3696 1495.2118 3090.8924 3205.6803 Zero-point correction HOCHCHCH2CH200.Zptpc 	frequencies (cm-1): 131.5021 291.8812 541.8760 761.4688 981.9506 1088.8224 1260.3105 1351.2209 1442.6719 1747.8273 3114.1355 3226.0874 1(Hartree): -382.142 A (Hartree): -382.142 A (Ings): 9 -0.256495 5 0.947781 4 1.134753 2 0.806510 3 0.022964 4 -1.441169 4 -1.432158 5 -0.397564 0 1.803863 0 2.147300 0 0.466885 3 0.216023 4 1.688816	2 299943 0.149012 -0.106531 -0.529354 0.099607 -0.305940 0.068728 0.456449 0.003447 -0.887896 -1.364114 1.382390	$\begin{array}{c} 148.7968\\ 357.7868\\ 599.5496\\ 849.8795\\ 996.2389\\ 1148.0690\\ 1275.4686\\ 1373.7689\\ 1490.4872\\ 3075.1083\\ 3157.0129\end{array}$
Vibrational harmonic 53.1930 214.3796 466.1477 667.3210 886.5390 1037.1786 1222.6972 1306.3988 1404.3696 1495.2118 3090.8924 3205.6803 Zero-point correction HOCHCHCH2CH200.Zptpc 	frequencies (cm-1): 131.5021 291.8812 541.8760 761.4688 981.9506 1088.8224 1260.3105 1351.2209 1442.6719 1747.8273 3114.1355 3226.0874 h (Hartree): -382.142 (Hartree): -382.142 (Hartr	2 299943 -0.106531 -0.595548 0.099607 -0.305940 0.068728 0.456449 0.003447 -0.887896 -1.364114 1.382390 1.026043 -0.167528	148.7968 357.7868 599.5496 849.8795 996.2389 1148.0690 1275.4686 1373.7689 1490.4872 3075.1083 3157.0129 3797.6382
Vibrational harmonic 53.1930 214.3796 466.1477 667.3210 886.5390 1037.1786 1222.6972 1306.3988 1404.3696 1495.2118 3090.8924 3205.6803 Zero-point correction HOCHCHCH2CH200.Zptpc 	frequencies (cm-1): 131.5021 291.8812 541.8760 761.4688 981.9560 1088.8224 1260.3105 1351.2209 1442.6719 1747.8273 3114.1355 3226.0874 (Hartree): -382.142 (Hartree): -382.142 (Hartree	2 299943 -0.106531 -0.595548 0.099607 -0.305940 0.068728 0.456449 0.003447 -0.887896 -1.364114 1.382390 1.026043 -0.167528	148.7968 357.7688 599.5496 849.8795 996.2389 1148.0690 1275.4686 1373.7689 1490.4872 3075.1083 3157.0129 3797.6382
Vibrational harmonic 53.1930 214.3796 466.1477 667.3210 886.5390 1037.1786 1222.6972 1306.3988 1404.3696 1495.2118 3090.8924 3205.6803 Zero-point correction HOCHCHCH2CH200.Zptpc 	frequencies (cm-1): 131.5021 291.8812 541.8760 761.4688 981.9506 1088.8224 1260.3105 1351.2209 1442.6719 1747.8273 3114.1355 3226.0874 h (Hartree): -382.142 (Hartree): -382.142 (Hartr	2 299943 -0.106531 -0.595548 0.099607 -0.305940 0.068728 0.456449 0.003447 -0.887896 -1.364114 1.382390 1.026043 -0.167528	148.7968 357.7868 599.5496 849.8795 996.2389 1148.0690 1275.4686 1373.7689 1490.4872 3075.1083 3157.0129 3797.6382
Vibrational harmonic 53.1930 214.3796 466.1477 667.3210 886.5390 1037.1786 1222.6972 1306.3988 1404.3696 1495.2118 3090.8924 3205.6803 Zero-point correction HOCHCHCH2CH200.Zptpc 	frequencies (cm-1): 131.5021 291.8812 541.8760 761.4688 981.9506 1088.8224 1260.3105 1351.2209 1442.6719 1747.8273 3114.1355 3226.0874 1 (Hartree): -382.142 (Hartree): -382.142 (Hartree): -382.142 (Hartree): -382.142 (Angs): 0 -0.256495 5 0.947781 4 1.134753 2 0.866510 3 0.022964 4 -1.141169 4 -1.43158 5 -0.397564 0 1.803863 0 2.147300 0 0.466885 3 0.216023 4 1.688816 3 -1.317709 (GHz): 4.3235600 (GHz): 4.3235600	2 299943 -0.106531 -0.595548 0.099607 -0.305940 0.068728 0.456449 0.003447 -0.887896 -1.364114 1.382390 1.026043 -0.167528	148.7968 357.7868 599.5496 849.8795 996.2389 1148.0690 1275.4686 1373.7689 1490.4872 3075.1083 3157.0129 3797.6382
Vibrational harmonic 53.1930 214.3796 466.1477 667.3210 886.5390 1037.1786 1222.6972 1306.3988 1404.3696 1495.2118 3090.8924 3205.6803 Zero-point correction HOCHCHCH2CH200.Zptpc 	frequencies (cm-1): 131.5021 291.8812 541.8760 761.4688 981.9506 1088.8224 1260.3105 1351.2209 1442.6719 1747.8273 3114.1355 3226.0874 1 (Hartree): -382.142 (Hartree): -382.142 (Hartree): -382.142 (Hartree): -382.142 (Angs): 0 -0.256495 5 0.947781 4 1.134753 2 0.866510 3 0.022964 4 -1.41169 4 -1.43158 5 -0.397564 0 1.803863 0 2.147300 0 0.466885 3 0.216023 4 1.688816 3 -1.317709 (GHz): 4.3235600 (GHz): 4.3235600 (GHz): 4.3235600 324.4331 568.6202 753.2826	2 299943 -0.106531 -0.595548 0.099607 -0.305940 0.068728 0.456449 0.003447 -0.887896 -1.364114 1.382390 1.026043 -0.167528	148.7968 357.7868 599.5496 849.8795 996.2389 1148.0690 1275.4686 1373.7689 1490.4872 3075.1083 3157.0129 3797.6382 1.4811700 196.4536 366.9969 624.7459 813.2521
Vibrational harmonic 53.1930 214.3796 466.1477 667.3210 886.5390 1037.1786 1222.6972 1306.3988 1404.3696 1495.2118 3090.8924 3205.6803 Zero-point correction HOCHCHCH2CH200.Zptpc 	frequencies (cm-1): 131.5021 291.8812 541.8760 761.4688 981.9506 1088.8224 1260.3105 1351.2209 1442.6719 1747.8273 3114.1355 3226.0874 1 (Hartree): -382.142 A s (Angs): 0 -0.256495 5 0.947781 4 1.134753 2 0.806510 3 0.022964 4 -1.141169 4 -1.432158 5 -0.397564 0 1.803863 0 2.147300 0 0.466885 3 0.216023 4 1.68816 3 -1.317709 (GHz): 4.3235600 frequencies (cm-1): 102.9500 324.4331 568.6202 753.2826 992.7960	2 299943 -0.106531 -0.595548 0.099607 -0.305940 0.068728 0.456449 0.003447 -0.887896 -1.364114 1.382390 1.026043 -0.167528	148.7968 357.7868 599.5496 849.8795 996.2389 1148.0690 1275.4686 1373.7689 1490.4872 3075.1083 3157.0129 3797.6382 1.4811700 196.4536 366.9969 624.7459 813.2521 1003.1022
Vibrational harmonic 53.1930 214.3796 466.1477 667.3210 886.5390 1037.1786 1222.6972 1306.3988 1404.3696 1495.2118 3090.8924 3205.6803 Zero-point correction HOCHCHCH2CH200.Zptpc 	frequencies (cm-1): 131.5021 291.8812 541.8760 761.4688 981.9566 1088.8224 1260.3105 1351.2209 1442.6719 1747.8273 3114.1355 3226.0874 h (Hartree): -382.142 A s (Angs): 9 -0.256495 5 0.947781 4 1.134753 2 0.806510 3 0.022964 4 -1.432158 5 0.922764 0 1.803863 0 2.147300 0 0.466885 3 0.216023 4 1.688816 3 -1.317709 (GHz): 4.3235600 frequencies (cm-1): 102.9580 322.7960 92.7960 1079.1186	2 299943 -0.106531 -0.595548 0.099607 -0.305940 0.068728 0.456449 0.003447 -0.887896 -1.364114 1.382390 1.026043 -0.167528	148.7968 357.7688 599.5496 849.8795 996.2389 1148.0690 1275.4686 1373.7689 1490.4872 3075.1083 3157.0129 3797.6382 1.4811700 196.4536 366.9969 624.7459 813.2521 1003.1022 1135.4807
Vibrational harmonic 53.1930 214.3796 466.1477 667.3210 886.5390 1037.1786 1222.6972 1306.3988 1404.3696 1495.2118 3090.8924 3205.6803 Zero-point correction HOCHCHCH2CH200.Zptpc 	frequencies (cm-1): 131.5021 291.8812 541.8760 761.4688 981.9506 1088.8224 1260.3105 1351.2209 1442.6719 1747.8273 3114.1355 3226.0874 1 (Hartree): -382.142 A s (Angs): 0 -0.256495 5 0.947781 4 1.134753 2 0.806510 3 0.022964 4 -1.141169 4 -1.432158 5 -0.397564 0 1.803863 0 2.147300 0 0.466885 3 0.216023 4 1.68816 3 -1.317709 (GHz): 4.3235600 frequencies (cm-1): 102.9500 324.4331 568.6202 753.2826 992.7960	2 299943 -0.106531 -0.595548 0.099607 -0.305940 0.068728 0.456449 0.003447 -0.887896 -1.364114 1.382390 1.026043 -0.167528	148.7968 357.7868 599.5496 849.8795 996.2389 1148.0690 1275.4686 1373.7689 1490.4872 3075.1083 3157.0129 3797.6382 1.4811700 196.4536 366.9969 624.7459 813.2521 1003.1022
Vibrational harmonic 53.1930 214.3796 466.1477 667.3210 886.5390 1037.1786 1222.6972 1306.3988 1404.3696 1495.2118 3090.8924 3205.6803 Zero-point correction HOCHCHCH2CH200.Zptpc 	frequencies (cm-1): 131.5021 291.8812 541.8760 761.4688 981.9506 1088.8224 1260.3105 1351.2209 1442.6719 1747.8273 3114.1355 3226.0874 1 (Hartree): -382.142 (Hartree): -382.142 (Hartree): -382.142 (Hartree): -382.142 (Angs): 0 -0.256495 5 0.947781 4 1.134753 2 0.806510 3 0.022964 4 -1.41169 4 -1.43158 5 -0.397564 0 1.803863 0 2.147300 0 0.466885 3 0.216023 4 1.688816 3 -1.317709 (GHz): 4.3235600 102.9580 324.4331 566.6202 753.2826 992.7960 1079.1186 1263.6910	2 299943 -0.106531 -0.595548 0.099607 -0.305940 0.068728 0.456449 0.003447 -0.887896 -1.364114 1.382390 1.026043 -0.167528	148.7968 357.7868 599.5496 849.8795 996.2389 1148.0690 1275.4686 1373.7689 1490.4872 3075.1083 3157.0129 3797.6382 1.4811700 196.4536 366.9969 624.7459 813.2521 1003.1022 1135.4807 1287.2719

3101.0760	3136.5884		3168.4579
3216.8284	3242.0571		3721.9528
Zero-point correction	1 (Hartree): 0.11277	4	
TS.HOCHCHCH2CH2OO.cy	CHOCHCHCH2CH2OO.Zp		
		7500100	
E(CCSD(T)/Aug-CC-pVT2 E(CCSD/Aug-CC-pVT2)			
T1 diagnostic:		0110	
E(MP2/Aug-CC-pVTZ) (H E(MP3/Aug-CC-pVTZ) (H		809	
E(PMP2/Aug-CC-pVTZ) E(PMP3/Aug-CC-pVTZ)			
E(PUHF/Aug-CC-pVTZ)			
E(UHF/Aug-CC-pVTZ) (H	Hartree): -380.08321	231	
E(UM062X/Aug-CC-pVTZ)		528532	
Electronic state : 2- Cartesian coordinates			
C -1.31365		0.341855	
C -0.290224		0.597926	
C 0.894511 C 1.630403		-0.296765	
C 1.630403 D 0.687093	3 -1.170389	-0.144674 -0.292135	
0 -0.130432		0.824619	
0 -1.67770		-0.885788	
Н -2.107594		1.065677	
H -0.202646 H 0.601424		1.612946 -1.342140	
Н 1.571932		-0.041842	
Н 2.372267	-0.273285	-0.929519	
Н 2.096557	7 -0.203814 5 -0.408346	0.837668	
H -0.889856 Rotational constants		2.8846500	2.2593700
Vibrational harmonic			212000100
i623.4638	177.6328		248.3701
280.9721 452.0873	391.9599 500.3075		432.6138
663.9523	737.8072		587.6845 875.1450
919.1406	932.5186		979.4588
1017.9830	1061.3809		1077.5628
1148.8220 1268.3454	1210.9937 1318.6422		1256.2309 1340.3793
1369.6287	1434.1885		1484.4078
1497.9549	1538.4045		3065.6462
3076.6998	3128.7866		3140.1905
3209.6855 Zero-point correction	3225.6704		3759.1579
Zero point correction	1 (Hartree). 0.11113	0	
TS.HOCHCHCH2CH2OO.cy			
		440005	
E(UM062X/Aug-CC-pVTZ) Electronic state : 2-		419635	
Cartesian coordinates			
C -1.28751	L 0.259883	0.386557	
C -0.294593		0.633815	
C 0.851787 C 1.636262		-0.305377 -0.149982	
0 0.753486		-0.328771	
D -0.090769	9 -1.241275	0.751995	
0 -1.630822		-0.891770	
H -2.019276 H -0.171789		1.147963 1.655646	
Н 0.518979		-1.338814	
H 1.519237	2.078630	-0.080707	
H 2.397095		-0.923444	
H 2.090673 H -2.025769		0.840312 -0.942661	
Rotational constants			2.2304200
Vibrational harmonic	frequencies (cm-1):		
1636.9546	172.7885 345.3806		237.3710
258.3095 446.6402	345.3806 470.7412		425.8914 581.9767
665.6133	750.0642		868.5386
930.9654	944.1562		984.0003
1021.3281	1065.7209		1080.7316
1155.5223 1273.2681	1207.5550 1283.4913		1260.3485 1320.2074
1368.5899	1434.2763		1481.3443
1490.0791	1559.9629		3068.6534
3091.3822	3132.4485		3147.5517
3178.7540 Zero-point correction	3223.6184 (Hartree): 0.11115		3862.1701
0011000101			

HOCHCCH3CH2CH2OO.Ecppc

E(UM062X/Aug-CC-pVTZ) (Hartree): -421.45033361 Electronic state : 2-A

	coordinates			
C	-1.103065		0.191141	
С	-0.923169		0.049117	
C	0.395924		0.334463	
С	1.491277	0.242106	0.917800	
0	1.954620		-0.027162	
0	2.592063		-1.014324	
	-2.250252		-0.021246	
Н	-0.307885	-1.538884	0.491128	
С	-1.996493	1.381879	-0.412544	
Н	0.784451	1.565845	-0.579038	
Н	0.231319	1.930178	1.035728	
Н	2.356948	0.841506	1.192988	
Н	1.153244	-0.338338	1.774789	
Н	-2.959546	-0.976412	-0.277049	
Н	-2.282302	2.070261	0.386228	
Н	-2.903590	0.887905	-0.759677	
Н	-1.630930	1.989086	-1.243099	
Rotational	constants (	(GHz): 3.222990	0 1.1959300	1.0071900
Vibrationa	l harmonic f	requencies (cm-1)	:	
	8982	69.819		73.8428
147.		217.672		261.0593
300.	7799	325.579	0	340.9710
477.		492.829		545.1056
613.	4975	792.774		844.9085
	6439	972.101		990.6421
1022.		1055.520		1118.1250
1179.		1217.185		1231.9348
1277.		1296.810		1317.5123
1396.		1402.231		1423.3292
1438.		1472.341		1478.9286
1496.		1505.693		1781.0266
3038.		3048.201		3068.5338
3098.		3100.194		3124.0822
3154.		3232.932		3881.6709
		(Hartree): 0.1396		000110100
Dero point	correction	(10101000). 0.1000		
носнсснзсн	2CH200.Ecppt	;		
E(UM062X/A	ug-CC-pVTZ)	(Hartree): -421.4	5049488	
	state : 2-4			
Cartesian	coordinates	(Angs):		

	c state : 2-A			
	coordinates (			
С	-1.104756	-0.841832	0.194140	
С	-0.917761	0.462519	0.041328	
С	0.404086	1.129509	0.303331	
С	1.497118	0.278838	0.908852	
0	1.943860	-0.756505	0.000620	
0	2.585868	-0.256450	-1.009129	
0	-2.321172	-1.428384	-0.034035	
Н	-0.313292	-1.514921	0.498488	
С	-2.014262	1.373580	-0.423936	
н	0.789235	1.563549	-0.624469	
Н	0.244566	1.974288	0.981369	
Н	2.371537	0.878173	1.155111	
Н	1.158947	-0.265689	1.789342	
Н	-2.238138	-2.380469	0.030156	
Н	-2.237775	2.126436	0.335668	
Н	-2.924844	0.823720	-0.643640	
н	-1.705234	1.909941	-1.323966	
		1.303341	-1.323900	
			1.1933500	1.0065700
Rotational	L constants (Gl		1.1933500	1.0065700
Rotational Vibrationa	L constants (Gl	Hz): 3.26088	300 1.1933500 .):	1.0065700
Rotational Vibrationa 64.	L constants (G al harmonic fre	Hz): 3.26088 equencies (cm-1	300 1.1933500 ): 592	
Rotational Vibrationa 64. 147.	l constants (G al harmonic fre .2134	Hz): 3.26088 equencies (cm-1 69.75	300 1.1933500 .): 592 073	128.4212
Rotational Vibrationa 64. 147. 280.	l constants (G al harmonic fro .2134 .9245	Hz): 3.26088 equencies (cm-1 69.75 202.70	300       1.1933500         .):	128.4212 220.2890
Rotational Vibrationa 64 147 280 459	l constants (Gl al harmonic fro .2134 .9245 .1259	Hz): 3.26088 equencies (cm-1 69.75 202.70 304.52	1.1933500 1.1933500 1.1933500 1.1933500 200 200 200 200 200 200 200	128.4212 220.2890 309.7661
Rotational Vibrationa 64 147 280 459 617	L constants (G al harmonic fro 2134 .9245 .1259 .1385	Hz): 3.26088 equencies (cm-1 69.75 202.70 304.52 476.78	1.1933500 ): 92 93 94 95 95 95 95 95 95 95 95 95 95	128.4212 220.2890 309.7661 545.6244
Rotational Vibrationa 64. 147. 280. 459. 617. 894.	L constants (G al harmonic fre 2134 .9245 .1259 .1385 .3729	Hz): 3.26088 equencies (cm-1 69.75 202.70 304.52 476.78 804.51	300         1.1933500           .):	128.4212 220.2890 309.7661 545.6244 838.1869
Rotational Vibrationa 64. 147. 280. 459. 617. 894. 1020.	l constants (G al harmonic fro .2134 .9245 .1259 .1385 .3729 .5427	<pre>Iz): 3.26088 equencies (cm-1 69.75 202.70 304.52 476.78 804.51 972.88</pre>	1.1933500 ): 592 773 266 662 1.04 520 589	128.4212 220.2890 309.7661 545.6244 838.1869 987.6513
Rotational Vibrationa 64 147 280 459 617 894 1020 1187	l constants (G al harmonic fro 2134 9245 1259 1385 3729 5427 9739	<pre>Iz): 3.26088 equencies (cm-1 69.75 202.70 304.52 476.78 804.51 972.88 1061.46</pre>	<ol> <li>1.1933500</li> <li>1.1933500</li></ol>	128.4212 220.2890 309.7661 545.6244 838.1869 987.6513 1119.3137
Rotational Vibrationa 64 147 280 459 617 894 1020 1187 1279	L constants (Gl al harmonic fro 2134 9245 1259 1385 3729 5427 9739 0261	<pre>Hz): 3.26086 equencies (cm-1 69.75 202.77 304.52 476.76 804.51 972.88 1061.46 1200.66</pre>	<ul> <li>1.1933500</li> <li>1.1933500</li> <li>592</li> <li>592</li> <li>592</li> <li>666</li> <li>662</li> <li>604</li> <li>620</li> <li>639</li> <li>626</li> <li>632</li> <li>632</li> <li>632</li> </ul>	128.4212 220.2890 309.7661 545.6244 838.1869 987.6513 1119.3137 1231.1333
Rotational Vibrational 644 1477 2800 459 617 894 10200 1187 1279 1387	L constants (G al harmonic fro 2134 9245 1259 1385 .3729 .5427 .9739 0.0261 .8442	<pre>Iz): 3.26088 aquencies (cm-1 69.75 202.70 304.55 476.76 804.51 972.88 1061.46 1200.66 1304.15</pre>	300         1.1933500           .):         592           592         773           266         66           662         0.04           1200         526           526         526           526         532           469         526	$\begin{array}{c} 128.4212\\ 220.2890\\ 309.7661\\ 545.6244\\ 838.1869\\ 987.6513\\ 1119.3137\\ 1231.1333\\ 1315.6101 \end{array}$
Rotational Vibrational 64. 147 280. 459. 617 894. 1020. 1187. 1279. 1387. 1438.	L constants (G) Al harmonic fro 2134 9245 1259 1385 3729 5427 9739 0261 8442 4788	<pre>Hz): 3.26088 equencies (cm-1 69.75 202.77 304.52 476.75 804.51 972.88 1061.46 1200.66 1304.19 1398.64</pre>	<ul> <li>1.1933500</li> <li>1.1933500</li> <li>992</li> <li>973</li> <li>666</li> <li>662</li> <li>04</li> <li>920</li> <li>889</li> <li>626</li> <li>932</li> <li>669</li> <li>668</li> </ul>	$\begin{array}{c} 128.4212\\ 220.2890\\ 309.7661\\ 545.6244\\ 838.1869\\ 987.6513\\ 1119.3137\\ 1231.1333\\ 1315.6101\\ 1409.4114 \end{array}$
Rotational Vibrationa (44, 147, 280, 459, 617, 894, 1020, 1187, 1279, 1387, 1438, 1438,	L constants (Gl 11 harmonic fro 2134 9245 1259 1385 3729 5427 9739 0.0261 8442 4788 5514	<pre>iz): 3.26088 aquencies (cm-1 69.76 202.70 304.55 476.76 804.51 972.88 1061.46 1200.66 1304.15 1398.64 1469.98</pre>	<ul> <li>1.1933500</li> <li>1.1933500</li> <li>992</li> <li>973</li> <li>866</li> <li>862</li> <li>804</li> <li>820</li> <li>839</li> <li>826</li> <li>832</li> <li>868</li> <li>824</li> </ul>	$\begin{array}{c} 128.4212\\ 220.2890\\ 309.7661\\ 545.6244\\ 838.1869\\ 987.6513\\ 1119.3137\\ 1231.1333\\ 1315.6101\\ 1409.4114\\ 1491.9479 \end{array}$
Rotational Vibrational 64. 147. 280. 459. 617. 894. 1020. 1187. 1279. 1387. 1438. 1493. 3041.	L constants (Gl 11 harmonic fre 2134 9245 1259 1385 3729 5427 9739 0261 8442 4788 5514 5514 7,130	<pre>iz): 3.26088 aquencies (cm-1 69.75 202.70 304.55 476.76 804.51 972.88 1061.48 1200.66 1304.19 1398.64 1460.98 1495.73</pre>	300     1.1933500       .):     592       592     773       266     62       362     32       320     32       326     32       469     368       324     393	128.4212 220.2890 309.7661 545.6244 838.1869 987.6513 1119.3137 1231.1333 1315.6101 1409.4114 1491.9479 1800.1772
Rotational Vibrational 64. 147. 280. 459. 617. 894. 1020. 1187. 1279. 1387. 1438. 1493. 3041.	L constants (Gi 11 harmonic fro 2134 9245 1259 1385 3729 5427 9739 0.0261 8442 4788 5514 7130 0298 7183	<pre>Hz): 3.26088 aquencies (cm-1 69.75 202.77 304.55 476.75 804.51 972.88 1061.46 1200.66 1304.19 1398.64 1469.93 1495.73 3049.16</pre>	300         1.1933500           .):         992           973         666           662         62           104         526           526         526           532         659           568         524           599         539           569         562           599         539           599         599           599         599           599         599           599         599           599         599           599         599           593         599	$\begin{array}{c} 128.4212\\ 220.2890\\ 309.7661\\ 545.6244\\ 838.1869\\ 987.6513\\ 1119.3137\\ 1231.1333\\ 1315.6101\\ 1409.4114\\ 1491.9479\\ 1800.1772\\ 3070.3455 \end{array}$
Rotational Vibrationa 64 147. 2800 459 617. 894. 1020 1187. 1279 1387. 1438. 1493. 3041. 3095 3168.	L constants (Gl 11 harmonic fro 2134 9245 1259 1385 3729 5427 9739 0261 8442 4788 5514 7130 0298 7183 7181	<pre>iz): 3.26088 aquencies (cm-1 69.76 202.70 304.52 476.76 804.51 972.88 1061.46 1200.66 1304.15 1398.64 1469.98 1469.98 1469.73 3049.16 3097.70</pre>	300         1.1933500           .):         992           973         66           362         66           362         64           320         589           326         589           326         589           326         589           326         589           326         589           324         593           990         506	$\begin{array}{c} 128.4212\\ 220.2890\\ 309.7661\\ 545.6244\\ 838.1869\\ 987.6513\\ 1119.3137\\ 1231.1333\\ 1315.6101\\ 1409.4114\\ 1491.9479\\ 1800.1772\\ 3070.3455\\ 3153.4042 \end{array}$

HOCHCCH3CH2CH2OD.Ecptc E(UM062X/Aug-CC-pVTZ) (Hartree): -421.44964409 Electronic state : 2-A Cartesian coordinates (Angs): C 0.052460 0.000720 0.175

rtesian	coordinates	(Angs):	
С	0.958460	0.920769	0.176224
С	1.056457	-0.394701	0.011636
С	-0.134754	-1.309029	0.129860
С	-1.439234	-0.683554	0.559397
0	-1.928124	0.141653	-0.523660
0	-3.012965	0.767980	-0.188622
0	1.964580	1.833701	0.114548
Н	0.017272	1.414141	0.372494
С	2.341567	-1.103477	-0.306493
Н	-0.295534	-1.825626	-0.822258

Vibrationa 39. 128. 290. 394. 607. 933. 1030. 1180. 1283. 1391. 1441. 1505. 3035. 3090. 3142.	4128 7292 9839 0621 2767 5204 1231 0895 9118 7808 9287 7723 6387 7723 6387	-1.746589 -0.436166 -1.746085		0.9115700 72.1304 257.5636 338.1896 563.6174 831.6187 1009.9132 1109.3652 1236.2106 1302.1399 1424.9217 1479.7302 1781.5179 3061.6866 3125.4747 3881.7042
	2CH2OO.Ecptt			
	 ug-CC-pVTZ) (	Hartree): -421.450	08565	
Electronic	state : 2-A		00000	
	coordinates (		0 172511	
C C	0.949245 1.049244	0.896312 -0.416643	0.173511 0.012924	
C	-0.135912	-1.337351	0.118120	
C D	-1.445615 -1.925296	-0.719812 0.123323	0.542801 -0.531726	
0	-2.955198	0.820810	-0.165589	
0	2.041054	1.717938	0.093176	
H C	0.007111 2.355536	1.392579	0.368978	
н	-0.284575	-1.083852 -1.849886	-0.297378 -0.838045	
Н	0.095114	-2.126970	0.840052	
H H	-2.210711	-1.475964	0.713060	
н	-1.351997 1.762803	-0.094804 2.632521	1.430111 0.154340	
H	2.621025	-1.794855	0.488654	
н	3.160225		-0.395257	
H Rotational	2.281535 constants (G	-1.650231 Hz): 3.3040500		0.9184100
		equencies (cm-1):	1.1700000	0.3104100
39.	1216	64.6219		128.1937
134.		219.8758		237.7368
275. 395.		299.8364 461.5607		306.6485 564.4930
611.		806.0451		825.4997
902.		978.5088		1008.2744
1030. 1188.		1075.5645 1201.5821		1111.3507 1235.4196
1286.		1298.9974		1305.7658
1387.		1395.9645		1413.2556
1443.		1469.1613		1493.2110
1494. 3038.		1506.8397 3048.6987		1800.8022 3064.8658
3089.		3094.9998		3142.0858
3168.		3203.8529		3920.8200
2ero-point	correction (	Hartree): 0.139353	<b>b</b>	
	2CH2OO.Ectpc			
		U	41170	
	state : 2-A	Hartree): -421.450	941178	
	coordinates (	Angs):		
C	1.572068		-0.035840	
C C	1.048365 -0.430853	0.370431 0.592940	0.058022 0.216823	
c	-1 275230	-0 662205	0.231476	
0	-2.664912	-0.314663	0.411511	
0	-3.163533	0.215424	-0.662995	
О Н	2.883973 0.970192	-1.174345 -1.745366	-0.191749 0.005025	
С	1.858942	1.633757	0.008171	
H	-0.617029	1.146169	1.142711	
H H	-0.792868 -1.198296		-0.596810 -0.698772	
Н	-1.047709	-1.305710	1.079830	
Н	3.418857	-0.378750	-0.252772	
H H	2.936081	1.471320 2.253607	-0.013281 0.881680	
н	1.647700 1.599093	2.223085		
Rotational	constants (G	Hz): 4.4348700		0.7892900
		equencies (cm-1):		00 1100
53. 135.	6282 7319	69.9208 170.3219		88.4423 257.5520
100.		1.0.0210		

290.1	1776	336.9574		353.7257
404.0		491.8700		547.3106
647.4 918.2		792.2281 977.5671		844.8403 1004.5079
1035.6		1091.3277		1117.8562
1178.3		1218.5345		1240.8101
1279.3 1349.0		1293.0455 1410.2839		1329.7371 1426.3496
1442.8		1410.2839		1420.3490
1503.1		1506.4381		1778.2516
3040.4 3093.2		3052.2854 3105.0726		3075.5687 3127.5160
3154.5		3227.0072		3881.4336
Zero-point	correction	(Hartree): 0.13967	Э	
HOCHCCH3CH	2CH2OO.Ectpt			
		(Hartree): -421.45	000645	
	state : 2-A coordinates	(Angs).		
C	1.577852	-0.819250	-0.040591	
С	1.039649	0.390526	0.048849	
C C	-0.439288 -1.275694		0.202344 0.243520	
Ō	-2.668115		0.420538	
0	-3.177044	0.179949	-0.665932	
0 H	2.928480 0.988561		-0.177833 -0.009288	
C	1.873460		0.003073	
н	-0.626141		1.116948	
н	-0.803352		-0.623312	
Н	-1.197913 -1.040261		-0.676395 1.103607	
н	3.126312	-1.936141	-0.247113	
Н	2.928756	1.407436	-0.114273	
H H	1.742175 1.559429	2.216290 2.272992	0.919033 -0.826568	
		GHz): 4.5430900		0.7869900
		requencies (cm-1):		
66.1 133.7		81.8442 168.4497		118.2333 211.6414
270.5		300.3762		340.0182
401.4	4638	463.2389		548.0668
655.0		787.2887		856.5622
882.6 1038.8		976.6554 1090.5760		1004.0975 1119.9076
1183.3	3012	1200.1907		1240.4372
1284.8	3237	1297.3005		1328.9850
1284.8 1344.8	3237 3630	1297.3005 1391.9456		1328.9850 1417.1383
1284.8	3237 3630 1149	1297.3005		1328.9850
1284.8 1344.8 1441.1 1495.3 3042.9	3237 3630 1149 3588 9124	1297.3005 1391.9456 1486.2883 1502.2354 3052.9699		1328.9850 1417.1383 1493.8206 1796.0394 3078.1945
1284.8 1344.8 1441.1 1495.3 3042.9 3090.6	3237 3630 1149 3588 9124 5331	1297.3005 1391.9456 1486.2883 1502.2354 3052.9699 3100.8132		1328.9850 1417.1383 1493.8206 1796.0394 3078.1945 3151.6730
1284.8 1344.8 1441.1 1495.3 3042.9 3090.6 3170.4	8237 8630 1149 8588 9124 6331 4785	1297.3005 1391.9456 1486.2883 1502.2354 3052.9699 3100.8132 3193.7375		1328.9850 1417.1383 1493.8206 1796.0394 3078.1945
1284.8 1344.8 1441.1 1495.3 3042.9 3090.6 3170.4	8237 8630 1149 8588 9124 6331 4785	1297.3005 1391.9456 1486.2883 1502.2354 3052.9699 3100.8132		1328.9850 1417.1383 1493.8206 1796.0394 3078.1945 3151.6730
1284.8 1344.8 1441.1 1495.3 3042.5 3090.6 3170.4 Zero-point	3237 3630 1149 5588 9124 6331 4785 correction 2CH200.Ecttc	1297.3005 1391.9456 1486.2883 1502.2354 3052.9699 3100.8132 3193.7375		1328.9850 1417.1383 1493.8206 1796.0394 3078.1945 3151.6730
1284.8 1344.8 1441.3 1495.3 3042.9 3090.6 3170.4 Zero-point HOCHCCH3CH2	3237 3630 1149 3588 9124 5331 4785 correction 2CH200.Ecttc	1297.3005 1391.9456 1486.2883 1502.2354 3052.9699 3100.8132 3193.7375 (Hartree): 0.139473	3	1328.9850 1417.1383 1493.8206 1796.0394 3078.1945 3151.6730
1284.8 1344.8 1441.5 3042.9 3090.6 3170.4 Zero-point HOCHCCH3CH2 ELCUM062X/AM Electronic	3237 3630 1149 3588 9124 3331 4785 correction 2CH200.Ecttc 	1297.3005 1391.9456 1486.2883 1502.2354 3052.9699 3100.8132 3193.7375 (Hartree): 0.13947 (Hartree): -421.44	3	1328.9850 1417.1383 1493.8206 1796.0394 3078.1945 3151.6730
1284.8 1344.8 1441.1 1495.3 3090.6 3170.4 Zero-point HOCHCCH3CH4 Electronic Cartesian C	3237 3630 1149 3588 9124 3331 4785 correction 2CH200.Ecttc 	1297.3005 1391.9456 1486.2883 1502.2354 3052.9699 3100.8132 3193.7375 (Hartree): 0.13947 (Hartree): -421.44 (Mags):	3 977810	1328.9850 1417.1383 1493.8206 1796.0394 3078.1945 3151.6730
1284.8 1344.8 1441.3 3090.6 3170.4 Zero-point HOCHCCH3CH3 ELCUM062X/At Electronic Cartesian o C	3237 3630 1149 3588 9124 3331 4785 correction 2CH200.Ecttc 1g-CC-pVT2) state : 2-A coordinates 1.488099	1297.3005 1391.9456 1486.2883 1502.2354 3052.9699 3100.8132 3193.7375 (Hartree): 0.13947 (Hartree): -421.44 (Angs): -0.916064	3 977810 -0.005446	1328.9850 1417.1383 1493.8206 1796.0394 3078.1945 3151.6730
1284.8 1344.8 1441.1 1495.3 3090.6 3170.4 Zero-point HOCHCCH3CH4 Electronic Cartesian C	3237 3630 1149 3588 9124 3331 4785 correction 2CH200.Ecttc 	1297.3005 1391.9456 1486.2883 1502.2354 3052.9699 3100.8132 3193.7375 (Hartree): 0.13947 (Hartree): -421.44 (Mags):	3 977810	1328.9850 1417.1383 1493.8206 1796.0394 3078.1945 3151.6730
1284.8 1344.8 1441.1 1495.3 3090.6 3170.4 Zero-point HOCHCCH3CH2 ELCUM062X/AL Electronic Cartesian C C C C	3237 3630 1149 3588 9124 3331 4785 correction 2CH200.Ecttc 9200.Ecttc 9311 1785 correction 148009 1.157250 -0.27732 -1.301472	1297.3005 1391.9456 1486.2883 1502.2354 3052.9699 3100.8132 3193.7375 (Hartree): -421.444 (Angs): -0.916064 0.372000 0.825472 -0.284018	-0.005446 -0.004153 -0.006417 0.000130	1328.9850 1417.1383 1493.8206 1796.0394 3078.1945 3151.6730
1284.8 1344.8 1441.1 1495.3 3042.6 3090.6 3170.4 Zero-point HOCHCCH3CH2 ECUM062X/At Electronic Cartesian o C C C C O	3237 3630 3630 3630 3528 3524 3524 3524 3524 4785 correction 2CH200.Ecttc 	1297.3005 1391.9456 1486.2883 1502.2354 3052.9699 3100.8132 (Hartree): 0.13947 (Hartree): -421.44 (Angs): -0.916064 0.372000 0.825472 -0.284018 0.348790	-0.005446 -0.004153 -0.006417 0.000616	1328.9850 1417.1383 1493.8206 1796.0394 3078.1945 3151.6730
1284.8 1344.8 1441.1 1495.3 3090.6 3170.4 Zero-point HOCHCCH3CH2 ELCUM062X/AL Electronic Cartesian C C C C	3237 3630 1149 3588 9124 3331 4785 correction 2CH200.Ecttc 9200.Ecttc 9311 1785 correction 148009 1.157250 -0.27732 -1.301472	1297.3005 1391.9456 1486.2883 1502.2354 3052.9699 3100.8132 3193.7375 (Hartree): -421.444 (Angs): -0.916064 0.372000 0.825472 -0.284018	-0.005446 -0.004153 -0.006417 0.000130	1328.9850 1417.1383 1493.8206 1796.0394 3078.1945 3151.6730
1284.8 1344.8 1441.1 1495.3 3042.6 3090.6 3170.4 Zero-point HOCHCCH3CH2 ECUM062X/AA Electronic Cartesian o C C C C C C C C C C C C C C C C C C C	3237 3630 3630 3630 3630 3528 3528 3531 4785 correction 2CH200.Ecttc 	1297.3005 1391.9456 1486.2883 1502.2354 3052.9699 3100.8132 (Hartree): 0.13947 (Hartree): -421.44 (Angs): -0.916064 0.372000 0.825472 -0.284018 0.348790 -0.527145 -1.447403 -1.706120	-0.005446 -0.004153 -0.006417 0.000130 0.000616 0.00487 0.002084 -0.013362	1328.9850 1417.1383 1493.8206 1796.0394 3078.1945 3151.6730
1284.8 1344.8 1441.1 1495.3 3090.6 3170.4 Zero-point HOCHCCH3CH2 E(UM062X/At Electronic Cartesian C C C C C C C C C C C C C C C C C C C	3237 3630 1149 3588 9124 3331 4785 correction 2CH200.Ecttc 	1297.3005 1391.9456 1486.2883 1502.2354 3052.9699 3100.8132 (Hartree): -421.44 (Mags): -0.916064 0.372000 0.825472 -0.284018 0.348790 -0.527145 -1.447403 -1.706120 1.492604	-0.005446 -0.004153 -0.006417 0.000130 0.000616 0.002084 -0.013362 0.004339	1328.9850 1417.1383 1493.8206 1796.0394 3078.1945 3151.6730
1284.8 1344.8 1441.1 1495.3 3042.6 3090.6 3170.4 Zero-point HOCHCCH3CH2 ECUM062X/AA Electronic Cartesian o C C C C C C C C C C C C C C C C C C C	3237 3630 3630 3630 3630 3528 3528 3531 4785 correction 2CH200.Ecttc 	1297.3005 1391.9456 1486.2883 1502.2354 3052.9699 3100.8132 (Hartree): 0.13947 (Hartree): -421.44 (Angs): -0.916064 0.372000 0.825472 -0.284018 0.348790 -0.527145 -1.447403 -1.706120	-0.005446 -0.004153 -0.006417 0.000130 0.000616 0.00487 0.002084 -0.013362	1328.9850 1417.1383 1493.8206 1796.0394 3078.1945 3151.6730
1284.8 1344.8 1441.1 1495.3 3090.6 3170.4 Zero-point HOCHCCH3CH2 	3237 3630 1149 3588 9124 3331 4785 correction 2CH200.Ecttc 	1297.3005 1391.9456 1486.2883 1502.2354 3052.9699 3100.8132 (Hartree): -421.44 (Angs): -0.916064 0.372000 0.825472 -0.284018 0.348790 -0.527145 -1.447403 -1.706120 1.492604 1.465276 -1.456607 -0.912948	-0.005446 -0.004153 -0.006417 0.000130 0.000616 0.00487 0.002084 -0.013362 0.004339 0.883764 -0.882589 -0.882589	1328.9850 1417.1383 1493.8206 1796.0394 3078.1945 3151.6730
1284.8 1344.8 1441.1 1495.3 3090.6 3170.4 Zero-point HOCHCCH3CH2 	3237 3630 1149 3588 20124 3331 4785 correction 2CH200.Ecttc 	1297.3005 1391.9456 1486.2883 1502.2354 3052.9699 3100.8132 3193.7375 (Hartree): -421.44 (Angs): -0.916064 0.372000 0.825472 -0.284018 0.348790 -0.527145 -1.447403 -1.447403 -1.706120 1.492604 1.45276 1.456607 -0.912948 -0.906166	-0.005446 -0.004153 -0.006417 0.000130 0.000616 0.004487 0.002084 -0.013362 0.004339 0.863764 -0.882589 -0.882589 -0.88209 0.892763	1328.9850 1417.1383 1493.8206 1796.0394 3078.1945 3151.6730
1284.8 1344.8 1441.1 1495.3 3042.0 3090.0 3170.4 Zero-point HOCHCCH3CH2 Electronic Cartesian of C C C C C C C C C C C C C C C C C C C	3237 3630 3630 1149 3588 9124 3588 9124 4785 correction 2CH200.Ecttc 	1297.3005 1391.9456 1486.2883 1502.2354 3052.9699 3100.8132 (Hartree): 0.13947 (Hartree): -421.44 (Angs): -0.916064 0.372000 0.825472 -0.284018 0.348790 -0.527145 -1.447403 -1.706120 1.492604 1.465276 1.456607 -0.912948 -0.906166 -0.748000	-0.005446 -0.004153 -0.006417 0.000130 0.000487 0.00284 -0.013362 0.004339 0.863764 -0.882589 -0.888009 0.882763 0.022418	1328.9850 1417.1383 1493.8206 1796.0394 3078.1945 3151.6730
1284.8 1344.8 1441.1 1495.3 3090.6 3170.4 Zero-point HOCHCCH3CH2 	3237 3630 1149 3588 20124 3331 4785 correction 2CH200.Ecttc 	1297.3005 1391.9456 1486.2883 1502.2354 3052.9699 3100.8132 3193.7375 (Hartree): -421.44 (Angs): -0.916064 0.372000 0.825472 -0.284018 0.348790 -0.527145 -1.447403 -1.706120 1.492604 1.465276 1.456676 -0.912948 -0.906166 -0.748000 1.164942 2.092384	-0.005446 -0.004153 -0.006417 0.000130 0.000616 0.004487 0.002084 -0.013362 0.004339 0.863764 -0.882589 -0.88209 0.892763 0.022418 -0.051675 0.011142	1328.9850 1417.1383 1493.8206 1796.0394 3078.1945 3151.6730
1284.8 1344.8 1441.1 1495.2 3092.6 3092.6 3170.4 Zero-point HOCHCCH3CH2 Electronic Cartesian of C C C C C C C C C C C C C C C C C C C	3237 3630 3630 3630 3630 3630 3528 3528 3528 3531 4785 correction 2CH200.Ecttc 	1297.3005 1391.9456 1486.2883 1502.2354 3052.9699 3100.8132 (Hartree): 0.13947 (Hartree): -421.44 (Angs): -0.916064 0.372000 0.825472 -0.284018 0.348790 -0.527145 -1.447403 -1.706120 1.492604 1.465276 1.456607 -0.912948 0.906166 -0.748000 1.164942 2.092384 2.160124	-0.005446 -0.004153 -0.006417 0.000130 0.000616 0.00487 0.00284 -0.013362 0.004339 0.883764 -0.882589 -0.88209 0.882763 0.022418 -0.051675 0.911142 -0.842661	1328.9850 1417.1383 1493.8206 1796.0394 3078.1945 3151.6730 3923.0461
1284.8 1344.8 1441.1 1495.3 3042.6 30902.6 3170.4 Zero-point HOCHCCH3CH2 Electronic Cartesian C C C C C C C C C C C C C C C C C C C	3237 3630 1149 3588 9124 3588 9124 3588 9124 3588 9124 3588 9124 3588 9124 3588 9124 3586 0.0.Ectte 924 924 1.157250 -0.277382 -1.301472 -2.599710 -3.555657 2.740169 0.750225 2.156681 -0.4538410 -1.248142 -1.243594 3.398381 3.194147 2.053967 1.966132 constants (0)	1297.3005 1391.9456 1486.2883 1502.2354 3052.9699 3100.8132 (Hartree): 0.13947 (Hartree): -421.44 (Angs): -0.916064 0.372000 0.825472 -0.284018 0.348790 -0.527145 -1.447403 -1.706120 1.492604 1.456607 -0.912948 -0.906166 -0.748000 1.164942 2.092384 2.160124 SHz): 4.5196000	-0.005446 -0.004153 -0.006417 0.000130 0.000616 0.00487 0.00284 -0.013362 0.004339 0.883764 -0.882589 -0.88209 0.882763 0.022418 -0.051675 0.911142 -0.842661	1328.9850 1417.1383 1493.8206 1796.0394 3078.1945 3151.6730 3923.0461
1284.8 1344.8 1441.1 1495.3 3090.6 2ro-point HOCHCCH3CH2 	3237 3630 1149 3588 9124 3588 9124 3588 9124 3588 9124 3588 9124 3588 9124 3588 9124 3586 0.0.Ecttc 924 924 1.157250 -0.277382 -1.301472 -2.599710 -3.555657 2.740169 0.750225 2.156681 -0.4538410 -1.248142 -1.243594 3.398381 3.194147 2.053967 1.966132 constants (0)	1297.3005 1391.9456 1486.2883 1502.2354 3052.9699 3100.8132 (Hartree): 0.13947 (Hartree): -421.44 (Angs): -0.916064 0.372000 0.825472 -0.284018 0.348790 -0.527145 -1.447403 -1.706120 1.492604 1.465276 1.456607 -0.912948 0.906166 -0.748000 1.164942 2.092384 2.160124	-0.005446 -0.004153 -0.006417 0.000130 0.000616 0.00487 0.00284 -0.013362 0.004339 0.883764 -0.882589 -0.88209 0.882763 0.022418 -0.051675 0.911142 -0.842661	1328.9850 1417.1383 1493.8206 1796.0394 3078.1945 3151.6730 3923.0461 0.7311900 104.0525
1284.8 1344.8 1441.1 1495.2 3092.6 3090.2 2 compoint HOCHCCH3CH2 Electronic Cartesian C C C C C C C C C C C C C C C C C C C	3237 3630 3630 1149 3588 3512 4785 correction 2CH200.Ecttc 	1297.3005 1391.9456 1486.2883 1502.2354 3052.9699 3100.8132 (Hartree): 0.13947 (Hartree): 0.13947 (Hartree): -421.44 (Angs): -0.916064 0.372000 0.825472 -0.284018 0.348790 -0.527145 -1.447403 -1.706120 1.492604 1.465276 1.455266 1.455266 1.455266 -0.912948 -0.906166 -0.748000 1.164942 2.092384 2.160124 CH2): 4.5196000 requencies (cm-1): 66.4798 126.4742	-0.005446 -0.004153 -0.006417 0.000130 0.000616 0.00487 0.00284 -0.013362 0.004339 0.883764 -0.882589 -0.88209 0.882763 0.022418 -0.051675 0.911142 -0.842661	1328.9850 1417.1383 1493.8206 1796.0394 3078.1945 3151.6730 3923.0461 0.7311900 104.0525 258.2234
1284.8 1344.8 1441.1 1495.3 3090.6 Zero-point HOCHCCH3CH2 Cerosian C C C C C C C C C C C C C C C C C C C	3237 3630 1149 3588 9124 3588 9124 3588 9124 3588 9124 3588 9124 3588 9124 3586 9124 9126 9126 9126 9126 9126 9126 9126 9126 9126 9126 9126 9126 9126 9126 9126 9126 9126 9126 9126 9126 9126 9126 9126 9126 9126 9126 9126 9126 9126 9126 9126 9126 9126 9126 9126 9126 9126 9126 9126 9126 9126 9126 9126 9126 9126 9126 9126 9126 9126 9126 9126 9126 9126 9126 9126 9126 9126 9126 9126 9126 9126 9126 9126 9126 9126 9126 9126 9126 9126 9126 9126 9126 9126 9126 9126 9126 9126 9126 9126 9126 9126 9126 9126 9126 9126 9126 9126 9126 9126 9126 9126 9126 9126 9126 9126 9126 9126 9126 9126 9126 9126 9126 9126 9126 9126 9126 9126 9126 9126 9126 9126 9126 9126 9126 9126 9126 9126 9126 9126 9126 9126 9126 9126 9126 9126 9126 9126 9126 9126 9126 9126 9126 9126 9126 9126 9126 9126 9126 9126 9126 9126 9126 9126 9126 9126 9126 9126 9126 9126 9126 9126 9126 9126 9126 9126 9126 9126 9126 9126 9126 9126 9126 9126 9126 9126 9126 9126 9126 9126 9126 9126 9126 9126 9126 9126 9126 9126 9126 9126 9126 9126 9126 9126 9126 9126 9126 9126 9126 9126 9126 9126 9126 9126 9126 9126 9126 9126 9126 9126 9126 9126 9126 9126 9126 9126 9126 9126 9126 9126 9126 9126 9126 9126 9126 9126 9126 9126 9126 9126 9126 9126 9126 9126 9126 9126 9126 9126 9126 9126 9126 9175 9175 9175 9175 9175 9175 9175 9175 9175 9175 9175 9175 9175 9175 9175 9175 9175 9175 9175 9175 9175 9175 9175 9175 9175 9175 9175 9175 9175 9175 9175 9175 9175 9175 9175 9175 9175 9175 9175 9175 9175 9175 9175 9175 9175 9175 9175 9175 9175 9175 9175 9175 9175 9175 9175 9175 9175 9175 9175 9175 9175 9175 9175 9175 9175 9175 9175 9175 9175 9175 9175 9175 9175 9175 9175 9175 9175 9175 9175 9175 9175 9175 9175 9175 9175 9175 9175 9175 9175 9175 9175 9175 9175 9175	1297.3005 1391.9456 1486.2883 1502.2354 3052.9699 3100.8132 (Hartree): 0.13947 (Hartree): 0.13947 (Hartree): 0.13947 (Hartree): -421.44 (Angs): -0.916064 0.372000 0.825472 -0.284018 0.348790 -0.527145 -1.447403 -1.706120 1.492604 1.465276 1.4526607 -0.912948 -0.906166 -0.748000 1.164942 2.092384 2.160124 Charter (cm-1): 66.4798 126.4742 336.0857	-0.005446 -0.004153 -0.006417 0.000130 0.000616 0.00487 0.00284 -0.013362 0.004339 0.883764 -0.882589 -0.88209 0.882763 0.022418 -0.051675 0.911142 -0.842661	1328.9850 1417.1383 1493.8206 1796.0394 3078.1945 3151.6730 3923.0461 0.731 0.7311900 104.0525 288.2234 345.7019
1284.8 1344.8 1441.1 1495.2 3092.6 3090.2 2 compoint HOCHCCH3CH2 Electronic Cartesian C C C C C C C C C C C C C C C C C C C	3237 3630 3630 3630 3630 3630 3642 3642 3642 3642 3642 3642 3642 3642 3642 3642 3642 3642 3642 3642 3642 3642 3642 3642 3642 3642 3642 3642 3642 3642 3642 3642 3642 3642 3642 3642 3642 3642 3642 3642 3642 3642 3642 3642 3642 3642 3642 3642 3642 3642 3642 3642 3642 3642 3642 3642 3642 3642 3642 3642 3642 3642 3642 3642 3642 3642 3642 3642 3642 3642 3642 3642 3642 3642 3642 3642 3642 3642 3642 3642 3642 3642 3642 3642 3642 3642 3642 3642 3642 3642 3642 3642 3642 3642 3642 3642 3642 3642 3642 3642 3642 3642 3642 3642 3642 3642 3642 3642 3642 3642 3642 3642 3642 3642 3642 3642 3642 3642 3642 3642 3642 3642 3642 3642 3642 3642 3642 3642 3642 3642 3642 3642 3642 3642 3642 3642 3642 3642 3642 3642 3642 3642 3642 3642 3642 3642 3642 3642 3642 3642 3642 3642 3642 3642 3642 3642 3642 3642 3642 3642 3642 3642 3656 3656 3656 3656 3656 3656 3656 3656 3656 3656 3656 3656 3656 3656 3656 3656 3656 3656 3656 3656 3656 3656 3656 3656 3656 3656 3656 3656 3656 3656 3656 3656 3656 3656 3656 3656 3656 3656 3656 3656 3656 3656 3656 3656 3656 3656 3656 3656 3656 3656 3656 3656 3656 3656 3656 3656 3656 3656 3656 3656 3656 3656 3656 3656 3656 3656 3656 3656 3656 3656 3656 3656 3656 3656 3656 3656 3656 3656 3656 3656 3656 3656 3656 3656 3656 3656 3656 3656 3656 3656 3656 3656 3656 3656 3656 3656 3656 3656 3656 3656 3656 3656 3656 3656 3656 3656 3656 3656 3656 3656 3656 3656 3656 3656 3656 3656 3656 3656 3656 3656 3656 3656 3656 3656 3656 3656 3656 3656 3656 3656 3656 3656 3656 3656 3656 3656 3656 3656 3656 3656 3656 3656 3656 3656 3656 3656 3656 3656 3656 36566 3656 36566 36566 36566 36566 36566 36566 36566 36566 36566 36566 36566 36566 36566 36566 36566 36566 365666 36566 36566 36566 365666 365666 365666 36	1297.3005 1391.9456 1486.2883 1502.2354 3052.9699 3100.8132 (Hartree): 0.13947 (Hartree): 0.13947 (Hartree): -421.44 (Angs): -0.916064 0.372000 0.825472 -0.284018 0.348790 -0.527145 -1.447403 -1.706120 1.492604 1.465276 1.455266 1.455266 1.455266 -0.912948 -0.906166 -0.748000 1.164942 2.092384 2.160124 CH2): 4.5196000 requencies (cm-1): 66.4798 126.4742	-0.005446 -0.004153 -0.006417 0.000130 0.000616 0.00487 0.00284 -0.013362 0.004339 0.883764 -0.882589 -0.88209 0.882763 0.022418 -0.051675 0.911142 -0.842661	1328.9850 1417.1383 1493.8206 1796.0394 3078.1945 3151.6730 3923.0461 0.7311900 104.0525 258.2234
1284.8 1344.8 1441.1 1495.3 3042.6 3090.4 E(UM062X/AT Electronic Cartesian of C C C C C C C C C C C C C C C C C C C	3237 3630 1149 3588 3512 4785 correction 2CH200.Ecttc 3331 4785 correction 2CH200.Ecttc 3331 4785 correction 2CH200.Ecttc 3331 4785 2CH200.Ecttc 3331 4785 2.2527 1.157250 -0.277382 -1.301472 -2.599710 -3.555657 2.740169 0.750225 2.156681 -0.453841 -0.453841 -0.453841 -0.454740 -1.243594 3.398381 3.194147 2.053967 1.986132 constants (i harmonic f: 3973 4712 7540 5252 1860	1297.3005 1391.9456 1486.2883 1502.2354 3052.9699 3100.8132 (Hartree): -421.44 (Angs): -0.916064 0.372000 0.825472 -0.284018 0.348790 -0.527145 -1.447403 -1.706120 1.492604 1.465276 1.45607 -0.912948 -0.906166 -0.748000 1.164942 2.092384 2.160124 SH2): 4.5196000 requencies (cm-1): 66.4798 126.4742 336.0857 491.5233 781.4722 1004.7024	-0.005446 -0.004153 -0.006417 0.000130 0.000616 0.00487 0.00284 -0.013362 0.004339 0.883764 -0.882589 -0.88209 0.882763 0.022418 -0.051675 0.911142 -0.842661	1328.9850 1417.1383 1493.8206 1796.0394 3078.1945 3151.6730 3923.0461 0.731900 104.0525 268.2234 345.7019 552.7374 838.9029 1027.4762
1284.8 1344.8 1441.1 1495.3 3042.0 3090.4 3170.4 Zero-point HOCHCCH3CH2 Electronic Cartesian of C C C C C C C C C C C C C C C C C C C	3237 3630 3630 3630 3630 3630 364 3658 364 375 375 375 375 375 375 375 375	1297.3005 1391.9456 1486.2883 1502.2354 3052.9699 3100.8132 (Hartree): 0.13947 (Hartree): 0.13947 (Hartree): -0.916064 0.372000 0.825472 -0.916064 0.372000 0.825472 -0.284018 0.348790 -0.527145 -1.447403 -1.706120 1.492604 1.465276 1.456607 -0.912948 0.906166 -0.748000 1.164942 2.092384 2.160124 SH2): 4.5196000 requencies (cm-1): 66.4798 126.4742 336.0857 491.5233 781.4722 1004.7024 1102.6472	-0.005446 -0.004153 -0.006417 0.000130 0.000616 0.00487 0.00284 -0.013362 0.004339 0.883764 -0.882589 -0.88209 0.882763 0.022418 -0.051675 0.911142 -0.842661	1328.9850 1417.1383 1493.8206 1796.0394 3078.1945 3151.6730 3923.0461 0.7311900 104.0525 258.2234 345.7019 552.7374 838.9029 1027.4762 1113.7519
1284.8 1344.8 1441.1 1495.3 3042.6 3090.4 E(UM062X/AT Electronic Cartesian of C C C C C C C C C C C C C C C C C C C	3237 3630 3630 1149 3588 3511 4785 correction 2CH200.Ecttc 	1297.3005 1391.9456 1486.2883 1502.2354 3052.9699 3100.8132 (Hartree): -421.44 (Angs): -0.916064 0.372000 0.825472 -0.284018 0.348790 -0.527145 -1.447403 -1.706120 1.492604 1.465276 1.45607 -0.912948 -0.906166 -0.748000 1.164942 2.092384 2.160124 SH2): 4.5196000 requencies (cm-1): 66.4798 126.4742 336.0857 491.5233 781.4722 1004.7024	-0.005446 -0.004153 -0.006417 0.000130 0.000616 0.00487 0.00284 -0.013362 0.004339 0.883764 -0.882589 -0.88209 0.882763 0.022418 -0.051675 0.911142 -0.842661	1328.9850 1417.1383 1493.8206 1796.0394 3078.1945 3151.6730 3923.0461 0.731900 104.0525 268.2234 345.7019 552.7374 838.9029 1027.4762
1284.8 1344.8 1441.1 1495.3 3042.0 3090.0 3170.4 Zero-point HOCHCCH3CH2 Electronic Cartesian of C C C C C C C C C C C C C C C C C C C	3237 3630 3630 3630 3630 3630 3620 3620 3620 3620 3620 3620 3620 3620 3620 3620 3620 3620 3620 3620 3620 3620 3620 3620 3620 3620 3620 3620 3620 3620 3620 3620 3620 3620 3620 3620 3620 3620 3620 3620 3620 3620 3620 3620 3620 3620 3620 3620 3620 3620 3620 3620 3620 3620 3620 3620 3620 3620 3620 3620 3620 3620 3620 3620 3620 3620 3620 3620 3620 3620 3620 3620 3620 3620 3620 3620 3620 3620 3620 3620 3620 3620 3620 3620 3620 3620 3620 3620 3620 3620 3620 3620 3620 3620 3620 3620 3620 3620 3620 3620 3620 3620 3620 3620 3620 3620 3620 3620 3620 3620 3620 3620 3620 3620 3620 3620 3620 3620 3620 3620 3620 3620 3620 3620 3620 3620 3620 3620 3620 3620 3620 3620 3620 3620 3620 3620 3620 3620 3620 3620 3620 3620 3620 3620 3620 3620 3620 3620 3620 3620 3620 3620 3620 3620 3620 3620 3620 3620 3620 3620 3620 3620 3620 3620 3620 3620 3620 3620 3620 3620 3620 3620 3620 3620 3620 3620 3620 3620 3620 3620 3620 3620 3620 3620 3620 3620 3620 3620 3620 3620 3620 3620 3620 3620 3620 3620 3620 3620 3620 3620 3620 3620 3620 3620 3620 3620 3620 3620 3620 3620 3620 3620 3620 3620 3620 3620 3620 3620 3620 3620 3620 3620 3620 3620 3620 3620 3620 3620 3620 3620 3620 3620 3620 3620 3620 3620 3620 3620 3620 3620 3620 3620 3620 3620 3620 3620 3620 3620 3620 3620 3620 3620 3620 3620 3620 3620 3620 3620 3620 3620 3620 3620 3620 3620 3620 3620 3620 3620 3620 3620 3620 3620 3620 3620 3620 3620 3620 3620 3620 3620 3620 3620 3620 3620 3620 3620 3620 3620 3620 3620 3620 3620 3620 3620 3620 3620 3620 3620 3620 3620 3620 3620 3620 3620 3620 3620 3620 3620 3620 3620 3620 3620 3620 3620 3620 3620 3620 3620 3620 3620 3620 3620 3620 3620 3620 3620 3620 3620 3620 3620 36200 36200 36200 36200 36200 36200 36200 36200 36200 362	1297.3005 1391.9456 1486.2883 1502.2354 3052.9699 3100.8132 (Hartree): 0.13947 (Hartree): 0.13947 (Hartree): -0.916064 0.372000 0.825472 -0.916064 0.372000 0.825472 -0.284018 0.348790 -0.527145 -1.447403 -1.706120 1.492604 1.465276 1.456607 -0.912948 0.906166 -0.748000 1.164942 2.092384 2.160124 SH2): 4.5196000 requencies (cm-1): 66.4798 126.4742 336.0857 491.5233 781.4722 1004.7024 1102.6472 129.2271 1297.2377 1411.7788	-0.005446 -0.004153 -0.006417 0.000130 0.000616 0.00487 0.00284 -0.013362 0.004339 0.883764 -0.882589 -0.88209 0.882763 0.022418 -0.051675 0.911142 -0.842661	1328.9850 1417.1383 1493.8206 1796.0394 3078.1945 3151.6730 3923.0461 0.7311900 104.0525 258.2234 345.7019 552.7374 838.9029 1027.4762 1113.7519 1231.7335 1310.4639 1429.2141
1284.8 1344.8 1441.1 1495.2 3002.0 3090.0 2 3170.4 Zero-point HOCHCCH3CH2 Electronic Cartesian of C C C C C C C C C C C C C C C C C C C	3237 3630 3630 3630 1149 3588 3511 4785 correction 2CH200.Ecttc 	1297.3005 1391.9456 1486.2883 1502.2354 3052.9699 3100.8132 (Hartree): 0.13947 (Hartree): 0.13947 (Hartree): 0.13947 (Hartree): -421.44 (Angs): -0.916064 0.372000 0.825472 -0.284018 0.348790 -0.527145 -1.447403 -1.706120 1.492604 1.465276 1.455607 -0.912948 -0.906166 -0.748000 1.164942 2.092384 2.160124 SHz): 4.5196000 requencies (cm-1): 66.4798 126.4742 336.0857 491.5233 781.4722 1004.7024 1102.6472 1219.2221 1297.2377 1411.7788 1479.5478	-0.005446 -0.004153 -0.006417 0.000130 0.000616 0.00487 0.00284 -0.013362 0.004339 0.883764 -0.882589 -0.88209 0.882763 0.022418 -0.051675 0.911142 -0.842661	1328.9850 1417.1383 1493.8206 1796.0394 3078.1945 3151.6730 3923.0461 923.0461 0.7311900 104.0525 258.2234 345.7019 552.7374 838.9029 1027.4762 1113.7519 1231.7335 1310.4639 1429.2141
1284.8 1344.8 1441.1 1495.3 3042.0 3090.0 3170.4 Zero-point HOCHCCH3CH2 Electronic Cartesian of C C C C C C C C C C C C C C C C C C C	3237 3630 1149 3588 3512 4785 correction 2CH200.Ecttc 3331 4785 correction 2CH200.Ecttc 3331 4785 correction 2CH200.Ecttc 3331 4785 2CH200.Ecttc 3331 4785 2.259710 -3.555657 2.740169 0.75022 2.156681 -0.4538410 -0.4538410 -0.4538410 -0.4538410 -0.4538410 -0.4538410 -1.248142 -1.243594 3.398381 3.194147 2.053967 1.966132 constants (i harmonic f: 3075 4712 5740 5958 5958 5958 5958 5958 5958 5958 5958 5958 5958 5958 5958 5958 5958 5958 5958 5958 5958 5958 5958 5958 5958 5958 5958 5958 5958 5958 5958 5958 5958 5958 5958 5958 5958 5958 5958 5958 5958 5958 5958 5958 5958 5958 5958 5958 5958 5958 5958 5958 5958 5958 5958 5958 5958 5958 5958 5958 5958 5958 5958 5958 5958 5958 5958 5958 5958 5958 5958 5958 5958 5958 5958 5958 5958 5958 5958 5958 5958 5958 5958 5958 5958 5958 5958 5958 5958 5958 5958 5958 5958 5958 5958 5958 5958 5958 5958 5958 5958 5958 5958 5958 5958 5958 5958 5958 5958 5958 5958 5958 5958 5958 5958 5958 5958 5958 5958 5958 5958 5958 5958 5958 5958 5958 5958 5958 5958 5958 5958 5958 5958 5958 5958 5958 5958 5958 5958 5958 5958 5958 5958 5958 5958 5958 5958 5958 5958 5958 5958 5958 5958 5958 5958 5958 5958 5958 5958 5958 5958 5958 5958 5958 5958 5958 5958 5958 5958 5958 5958 5958 5958 5958 5958 5958 5958 5958 5958 5958 5958 5958 5958 5958 5958 5958 5958 5958 5958 5958 5958 5958 5958 5958 5958 5958 5958 5958 5958 5958 5958 5958 5958 5958 5958 5958 5958 5958 5958 5958 5958 5958 5958 5958 5958 5958 5958 5958 5958 5958 5958 5958 5958 5958 5958 5958 5958 5958 5958 5958 5958 5958 5958 5958 5958 5958 5958 5958 5958 5958 5958 5958 5958 5958 5958 5958 5958 5958 5958 5958 5958 5958 5958 5958 5958 5958 5958 5958 5958 5958 5958 5958 5958 5958 5958 5958 5958 5958 5958 5958 5958 5958 5958 5958 5958 5958 595	1297.3005 1391.9456 1486.2883 1502.2354 3052.9699 3100.8132 (Hartree): 0.13947 (Hartree): 0.13947 (Hartree): -0.916064 0.372000 0.825472 -0.916064 0.372000 0.825472 -0.284018 0.348790 -0.527145 -1.447403 -1.706120 1.492604 1.465276 1.456607 -0.912948 0.906166 -0.748000 1.164942 2.092384 2.160124 SH2): 4.5196000 requencies (cm-1): 66.4798 126.4742 336.0857 491.5233 781.4722 1004.7024 1102.6472 129.2271 1297.2377 1411.7788	-0.005446 -0.004153 -0.006417 0.000130 0.000616 0.00487 0.00284 -0.013362 0.004339 0.883764 -0.882589 -0.88209 0.882763 0.022418 -0.051675 0.911142 -0.842661	1328.9850 1417.1383 1493.8206 1796.0394 3078.1945 3151.6730 3923.0461 0.7311900 104.0525 258.2234 345.7019 552.7374 838.9029 1027.4762 1113.7519 1231.7335 1310.4639 1429.2141

 $\mathbf{247}$ 

3084.7357 3142.6828	3103.9782 3227.4756		3128.5020 3881.6338
Zero-point correction		6	0001.0000
HOCHCCH3CH2CH2OO.Ectt			
E(UM062X/Aug-CC-pVTZ)		960190	
Electronic state : 2-			
Cartesian coordinates			
C 1.497402		0.000047	
C 1.149149 C -0.286555		-0.000195 -0.000243	
C -1.302947		0.000509	
0 -2.608087		0.000809	
0 -3.554154		-0.000566	
0 2.808980		0.000127	
H 0.772529		0.000239	
C 2.167038 H -0.464979		-0.000459 0.872425	
Н -0.465223		-0.873521	
Н -1.242267		-0.889847	
Н -1.241502		0.891323	
H 2.863827	-2.236095	0.000007	
Н 3.180058		-0.000860	
Н 2.039886		0.877666	
H 2.039237 Rotational constants		-0.878364 0.8525500	0.7297200
Vibrational harmonic		0.0323300	0.1231200
61.1190	98.7035		106.0269
120.7515	124.9046		216.6812
263.0903	301.9858		333.7557
352.6867	461.9462		551.4865
637.3932	777.7230		851.1881
881.7542 1032.6477	1005.5986 1105.6258		1027.6191 1112.9235
1188.1821	1201.6842		1231.4127
1295.4491	1297.7054		1308.7258
1343.6335	1393.4035		1420.2363
1446.5771	1489.3928		1494.3233
1498.0086	1512.2925		1796.4653
3043.6363	3052.7079		3072.4169
3082.2130 3170.4924	3100.2050 3194.7409		3139.7630 3923.5816
Zero-point correction		8	3323.3010
,		-	
HOCHCCH3CH2CH2OO.Egmp	c		
*****	~		
E(UM062X/Aug-CC-pVTZ)	~ (Hartree): -421.45	079312	
E(UM062X/Aug-CC-pVTZ) Electronic state : 2-	~ (Hartree): -421.450 A	079312	
E(UM062X/Aug-CC-pVTZ) Electronic state : 2- Cartesian coordinates	~ (Hartree): -421.450 A (Angs):		
E(UM062X/Aug-CC-pVTZ) Electronic state : 2- Cartesian coordinates C -1.828722	~ (Hartree): -421.450 A (Angs): 0.593462	-0.318153	
E(UM062X/Aug-CC-pVTZ) Electronic state : 2- Cartesian coordinates C -1.828722	~ (Hartree): -421.450 A (Angs): 0.593462 0.228923		
E(UM062X/Aug-CC-pVT2) Electronic state : 2- Cartesian coordinates C -1.828722 C -0.749123	~ (Hartree): -421.450 A (Angs): 0.593462 0.228923 1.221157	-0.318153 0.366273	
E(UM062X/Aug-CC-PVT2) Electronic state : 2- Cartesian coordinates C -1.828722 C -0.749123 C 0.356813 C 1.588782 0 2.226603	- (Hartree): -421.456 A (Angs): 0.593462 0.228923 1.221157 1.000573 -0.254941	-0.318153 0.366273 0.592489 -0.274274 0.045546	
E(UM062X/Aug-CC-pVTZ) Electronic state : 2 Cartesian coordinates C -1.826722 C -0.749123 C 0.356813 C 1.588782 0 2.226603 0 1.867639	- (Hartree): -421.450 A (Angs): 0.593462 0.228923 1.221157 1.000573 -0.254941 -1.208950	-0.318153 0.366273 0.592489 -0.274274 0.045546 -0.758884	
E(UM062X/Aug-CC-pVTZ) Electronic state : 2 Cartesian coordinates C -1.828722 C -0.749123 C 0.356813 C 1.588782 O 2.226603 O 1.867633 O -2.888998	- (Hartree): -421.456 A (Angs): 0.593462 0.228923 1.221157 1.000573 -0.254941 -1.20850 -0.203964	-0.318153 0.366273 0.592489 -0.274274 0.045546 -0.758884 -0.611804	
E(UM062X/Aug-CC-PVTZ) Electronic state : 2- Cartesian coordinates C -1.828722 C -0.749123 C 0.356813 C 1.588782 0 2.226603 0 1.867633 0 -2.88998 H -1.967069	<pre>- (Hartree): -421.456 A (Angs):</pre>	-0.318153 0.366273 0.592489 -0.274274 0.045546 -0.758884 -0.611804 -0.708991	
E(UM062X/Aug-CC-pVTZ) Electronic state : 2 Cartesian coordinates C -1.826722 C -0.749123 C 0.356813 C 1.588782 0 2.226603 0 1.867639 0 -2.888998 H -1.967069 C -0.625813	- (Hartree): -421.450 A (Angs): 0.593462 0.228923 1.221157 1.000573 -0.254941 -1.208950 -0.203964 1.592998 -1.165153	-0.318153 0.366273 0.592489 -0.274274 0.045546 -0.758884 -0.611804 -0.708991 0.928019	
E(UM062X/Aug-CC-PVTZ) Electronic state : 2- Cartesian coordinates C -1.828722 C -0.749123 C 0.356813 C 1.588782 0 2.226603 0 1.867633 0 -2.88998 H -1.967069	<pre>- (Hartree): -421.456 A (Angs):</pre>	-0.318153 0.366273 0.592489 -0.274274 0.045546 -0.758884 -0.611804 -0.708991	
E(UM062X/Aug-CC-pVTZ) Electronic state : 2 Cartesian coordinates C -1.826722 C -0.749123 C 0.356813 C 1.588782 0 2.226603 0 1.867639 0 -2.888996 H -1.967069 C -0.625813 H 0.001192 H 0.665992 H 1.340216	- (Hartree): -421.450 A (Angs): 0.593462 0.228923 1.221157 1.000573 -0.254941 -1.208950 -0.203964 1.592998 -1.165153 2.230566 1.211051 0.972306	-0.318153 0.366273 0.592489 -0.274274 0.045546 -0.758884 -0.611804 -0.708991 0.928019 0.374814 1.640907 -1.333044	
E(UM062X/Aug-CC-pVTZ) Electronic state : 2 Cartesian coordinates C -1.828722 C -0.749123 C 0.356813 C 1.588782 O 2.226603 O 1.867633 O -2.888996 H -1.967069 C -0.625813 H 0.001192 H 0.665992 H 1.340216 H 2.348091	<pre>- (Hartree): -421.450 A (Angs): 0.593462 0.228923 1.221157 1.000573 -0.254941 -1.208950 -0.203964 1.592998 -1.165153 2.230566 1.211051 0.972306 1.756234</pre>	-0.318153 0.366273 0.592489 -0.274274 0.045546 -0.758884 -0.611804 -0.708991 0.374814 1.640907 -1.333044 -0.075769	
E(UM062X/Aug-CC-pVTZ) Electronic state : 2 Cartesian coordinates C -1.828722 C -0.749123 C 0.356813 C 1.588782 O 2.226603 O 1.867633 O -2.888998 H -1.967068 C -0.625813 H 0.001192 H 0.666992 H 1.340216 H 2.348091 H -2.717138	<pre>- (Hartree): -421.456 A (Angs):</pre>	-0.318153 0.366273 0.592489 -0.274274 0.045546 -0.758884 -0.611804 -0.708991 0.928019 0.374814 1.640907 -1.333044 -0.075769 -0.304838	
E(UM062X/Aug-CC-pVTZ) Electronic state : 2 Cartesian coordinates C -1.828722 C -0.749123 C 0.356813 C 1.588782 0 2.226603 0 1.867639 0 -2.888996 H -1.967069 C -0.625813 H 0.001192 H 0.665992 H 1.340216 H 2.348091 H -2.717138 H -0.474526	- (Hartree): -421.450 A (Angs): 0.593462 0.228923 1.221157 1.000573 -0.254941 -1.208950 -0.203964 1.592998 -1.165153 2.230566 1.211051 0.972306 1.756234 -1.099473 -1.991017	-0.318153 0.366273 0.592489 -0.274274 0.045546 -0.758884 -0.611804 -0.708991 0.928019 0.374814 1.640907 -1.333044 -0.075769 -0.304838 0.144251	
E(UM062X/Aug-CC-pVTZ) Electronic state : 2 Cartesian coordinates C -1.828722 C -0.749123 C 0.356813 C 1.588782 O 2.226603 O 1.867633 O -2.888996 H -1.967069 C -0.625813 H 0.001192 H 0.665992 H 1.340216 H 2.348091 H -2.717138 H -0.474526 H -1.516950	- (Hartree): -421.454 A (Angs): 0.593462 0.228923 1.221157 1.000573 -0.254941 -1.203964 1.592998 -1.165153 2.230566 1.211051 0.972306 1.756234 -1.099473 -1.911017 -1.442277	-0.318153 0.366273 0.592489 -0.274274 0.045546 -0.758884 -0.611804 -0.708991 0.374814 1.640907 -1.333044 -0.075769 -0.304838 0.144251 1.497998	
E(UM062X/Aug-CC-pVTZ) Electronic state : 2- Cartesian coordinates C -1.828722 C -0.749123 C 0.356813 C 1.588782 O 2.226603 O 1.867633 O -2.888998 H -1.967069 C -0.625813 H 0.001192 H 0.665992 H 1.340216 H 2.348091 H -2.717138 H -0.474526 H -1.516950 H 0.226614	- (Hartree): -421.454 A (Angs): 0.228923 1.221157 1.000573 -0.254941 -1.208950 -0.203964 1.592998 -1.165153 2.230566 1.211051 0.972306 1.756234 -1.099473 -1.911017 -1.442277 -1.241311	$\begin{array}{c} -0.318153\\ 0.366273\\ 0.592489\\ -0.274274\\ 0.045546\\ -0.758884\\ -0.758884\\ -0.611804\\ -0.708991\\ 0.928019\\ 0.374814\\ 1.640907\\ -1.333044\\ 1.640907\\ -0.075769\\ -0.304838\\ 0.144251\\ 1.497998\\ 1.599681 \end{array}$	1.0713800
E(UM062X/Aug-CC-pVTZ) Electronic state : 2 Cartesian coordinates C -1.828722 C -0.749123 C 0.356813 C 1.588782 O 2.226603 O 1.867633 O -2.888996 H -1.967069 C -0.625813 H 0.001192 H 0.665992 H 1.340216 H 2.348091 H -2.717138 H -0.474526 H -1.516950	- (Hartree): -421.454 A (Angs): 0.593462 0.228923 1.221157 1.000573 -0.254941 -1.208950 -0.203964 1.592998 -1.165153 2.230566 1.211051 0.972306 1.756234 -1.099473 -1.991017 -1.241311 (GHz): 3.5834100	$\begin{array}{c} -0.318153\\ 0.366273\\ 0.592489\\ -0.274274\\ 0.045546\\ -0.758884\\ -0.758884\\ -0.611804\\ -0.708991\\ 0.928019\\ 0.374814\\ 1.640907\\ -1.333044\\ 1.640907\\ -0.075769\\ -0.304838\\ 0.144251\\ 1.497998\\ 1.599681 \end{array}$	1.0713800
E(UM062X/Aug-CC-pVTZ) Electronic state : 2 Cartesian coordinates C -1.828722 C -0.749123 C 0.356813 C 1.588782 O 2.226603 O 1.867633 O -2.888998 H -1.967065 C -0.625813 H 0.001192 H 0.665992 H 1.340216 H 2.348091 H -2.717138 H -0.474526 H -1.516950 H 0.226614 Rotational constants Vibrational harmonic 39.9458	- (Hartree): -421.454 A (Angs): 0.593462 0.228923 1.221157 1.000573 -0.254941 -1.208950 -0.203964 1.552298 -1.165153 2.230566 1.211051 0.972306 1.756234 -1.099473 -1.911017 -1.442277 -1.241311 (GHz): 3.5834100 frequencies (cm-1): 73.1485	$\begin{array}{c} -0.318153\\ 0.366273\\ 0.592489\\ -0.274274\\ 0.045546\\ -0.758884\\ -0.611804\\ -0.708991\\ 0.928019\\ 0.374814\\ 1.640907\\ -1.333044\\ -0.075769\\ -0.304838\\ 0.144251\\ 1.497998\\ 1.599681\\ 1.2111900 \end{array}$	128.2640
E(UM062X/Aug-CC-pVTZ) Electronic state : 2 Cartesian coordinates C -1.828722 C -0.749123 C 0.356813 C 1.588782 O 2.226603 O 1.867639 O -2.288998 H -1.967069 C -0.625813 H 0.001192 H 0.665992 H 0.665992 H 1.340216 H 2.348091 H -2.717138 H -0.474526 H -1.516950C H 0.226614 Rotational constants Vibrational harmonic 39.9458 167.4782	- (Hartree): -421.454 A (Angs): 0.593462 0.228923 1.221157 1.000573 -0.254941 -1.208950 -0.203964 1.592998 -1.165153 2.230566 1.211051 0.972306 1.756234 -1.099473 -1.911017 -1.442277 -1.241311 (GHz): 3.5834100 frequencies (cm-1): 73.1485 175.8704	$\begin{array}{c} -0.318153\\ 0.366273\\ 0.592489\\ -0.274274\\ 0.045546\\ -0.758884\\ -0.611804\\ -0.611804\\ -0.708991\\ 0.928019\\ 0.374814\\ 1.640907\\ -1.333044\\ -0.075769\\ -0.304838\\ 0.144251\\ 1.497998\\ 1.599681\\ 1.2111900 \end{array}$	128.2640 263.8396
E(UM062X/Aug-CC-pVTZ) Electronic state : 2 Cartesian coordinates C -1.828722 C -0.749123 C 0.356813 C 1.588782 O 2.226603 O 1.867639 O -2.8889969 H -1.967069 H 0.665992 H 0.665992 H 0.665992 H 1.340216 H 2.348091 H -2.717138 H -0.474526 H -1.516950 H 0.226614 Rotational harmonic 39.9458 167.4782 306.0215	<pre>(Hartree): -421.454 A (Angs):</pre>	$\begin{array}{c} -0.318153\\ 0.366273\\ 0.592489\\ -0.274274\\ 0.045546\\ -0.758884\\ -0.611804\\ -0.611804\\ -0.708991\\ 0.928019\\ 0.374814\\ 1.640907\\ -1.333044\\ -0.075769\\ -0.304838\\ 0.144251\\ 1.497998\\ 1.599681\\ 1.2111900 \end{array}$	128.2640 263.8396 396.1107
E(UM062X/Aug-CC-pVTZ) Electronic state : 2 Cartesian coordinates C -1.828722 C -0.749123 C 0.356813 C 1.588782 O 2.226603 O 1.867633 O -2.88998 H -1.967069 C -0.625813 H 0.001192 H 0.665992 H 1.340216 H 2.348091 H -2.717138 H -0.474526 H -0.474526 H -1.516950 H 0.226614 Rotational constants Vibrational harmonic 39.9458 167.4782 308.0215 471.1996	- (Hartree): -421.454 A (Angs): 0.593462 0.228923 1.221157 1.000573 -0.254941 -1.208950 -0.203964 1.592998 -1.165153 2.230566 1.211051 0.972306 1.756234 -1.099473 -1.911017 -1.241311 (GHz): 3.5834100 frequencies (cm-1): 73.1485 175.8704 339.6564 520.2774	$\begin{array}{c} -0.318153\\ 0.366273\\ 0.592489\\ -0.274274\\ 0.045546\\ -0.758884\\ -0.611804\\ -0.611804\\ -0.708991\\ 0.928019\\ 0.374814\\ 1.640907\\ -1.333044\\ -0.075769\\ -0.304838\\ 0.144251\\ 1.497998\\ 1.599681\\ 1.2111900 \end{array}$	128.2640 263.8396 396.1107 540.9332
E(UM062X/Aug-CC-pVTZ) Electronic state : 2 Cartesian coordinates C -1.828722 C -0.749123 C 0.356813 C 1.588782 O 2.226603 O 1.867639 O -2.288998 H -1.967069 C -0.625813 H 0.001192 H 0.665992 H 0.665992 H 1.340216 H 2.348091 H -2.717138 H -0.474526 H -1.516950C H 0.226614 Rotational constants Vibrational harmonic 39.9458 167.4782 308.0215 471.1996 609.5298	- (Hartree): -421.454 A (Angs): 0.593462 0.228923 1.221157 1.000573 -0.254941 -1.208950 -0.203964 1.592998 -1.165153 2.230566 1.21051 0.972306 1.756234 -1.099473 -1.911017 -1.442277 -1.241311 (GHz): 3.5834100 frequencies (cm-1): 73.1485 175.8704 339.6564 520.2774 795.0616	$\begin{array}{c} -0.318153\\ 0.366273\\ 0.592489\\ -0.274274\\ 0.045546\\ -0.758884\\ -0.611804\\ -0.611804\\ -0.708991\\ 0.928019\\ 0.374814\\ 1.640907\\ -1.333044\\ -0.075769\\ -0.304838\\ 0.144251\\ 1.497998\\ 1.599681\\ 1.2111900 \end{array}$	128.2640 263.8396 396.1107 540.9332 861.5924
E(UM062X/Aug-CC-pVTZ) Electronic state : 2 Cartesian coordinates C -1.828722 C -0.749123 C 0.356813 C 1.588782 O 2.226603 O 1.867633 O -2.88998 H -1.967069 C -0.625813 H 0.001192 H 0.665992 H 1.340216 H 2.348091 H -2.717138 H -0.474526 H -0.474526 H -1.516950 H 0.226614 Rotational constants Vibrational harmonic 39.9458 167.4782 308.0215 471.1996	- (Hartree): -421.454 A (Angs): 0.593462 0.228923 1.221157 1.000573 -0.254941 -1.208950 -0.203964 1.592998 -1.165153 2.230566 1.211051 0.972306 1.756234 -1.099473 -1.911017 -1.241311 (GHz): 3.5834100 frequencies (cm-1): 73.1485 175.8704 339.6564 520.2774	$\begin{array}{c} -0.318153\\ 0.366273\\ 0.592489\\ -0.274274\\ 0.045546\\ -0.758884\\ -0.611804\\ -0.611804\\ -0.708991\\ 0.928019\\ 0.374814\\ 1.640907\\ -1.333044\\ -0.075769\\ -0.304838\\ 0.144251\\ 1.497998\\ 1.599681\\ 1.2111900 \end{array}$	128.2640 263.8396 396.1107 540.9332
E(UM062X/Aug-CC-pVTZ) Electronic state : 2 Cartesian coordinates C -1.826722 C -0.749123 C 0.356813 C 1.588782 O 2.226603 O 1.867639 O -2.888998 H -1.967069 C -0.625813 H 0.001192 H 0.665992 H 1.340216 H 2.348091 H -2.717138 H -0.474526 H -1.516950 H 0.226614 Rotational harmonic 39.9458 167.4782 308.0215 471.1996 609.5298 923.9655	<pre>(Hartree): -421.454 A (Angs):</pre>	$\begin{array}{c} -0.318153\\ 0.366273\\ 0.592489\\ -0.274274\\ 0.045546\\ -0.758884\\ -0.611804\\ -0.611804\\ -0.708991\\ 0.928019\\ 0.374814\\ 1.640907\\ -1.333044\\ -0.075769\\ -0.304838\\ 0.144251\\ 1.497998\\ 1.599681\\ 1.2111900 \end{array}$	128.2640 263.8396 396.1107 540.9332 861.5924 1016.3156 1093.6730 1241.8213
E(UM062X/Aug-CC-pVTZ) Electronic state : 2 Cartesian coordinates C -1.826722 C -0.749123 C 0.356813 C 1.588782 O 2.226603 O 1.867639 O 2.226603 O 1.867639 O 2.226603 O 1.867639 O -2.888998 H -1.967069 C -0.625813 H 0.001192 H 0.665992 H 1.340216 H 2.348091 H -2.717138 H -0.474526 H -1.516950 H 0.226614 Rotational harmonic 33.9458 167.4782 308.0215 471.1996 609.5298 923.9655 1031.4899 1179.3530	<pre> (Hartree): -421.454 (A (Angs):</pre>	-0.318153 0.366273 0.592489 -0.274274 0.045546 -0.758884 -0.611804 -0.708991 0.374814 1.640907 -1.333044 -0.075769 -0.304838 0.144251 1.497998 1.599681 1.2111900	$\begin{array}{c} 128.2640\\ 263.8396\\ 396.1107\\ 540.9332\\ 861.5924\\ 1016.3156\\ 1093.6730\\ 1241.8213\\ 1328.3232 \end{array}$
E(UM062X/Aug-CC-pVTZ) Electronic state : 2 Cartesian coordinates C -1.828722 C -0.749123 C 0.356813 C 1.588782 O 2.226603 O 1.867633 O -2.888996 H -1.967069 C -0.625813 H 0.001192 H 0.665992 H 1.340216 H 2.348091 H -2.717138 H -0.747826 H -1.516950 H 0.226614 Rotational constants Vibrational harmonic 39.9458 167.4782 308.0215 471.1996 609.5298 923.9655 1031.4899 1179.3530 1251.0525 1378.4174	<pre>(Hartree): -421.454 A (Angs):</pre>	-0.318153 0.366273 0.592489 -0.274274 0.045546 -0.758884 -0.611804 -0.708991 0.374814 1.640907 -1.333044 -0.075769 -0.304838 0.144251 1.497998 1.599681 1.2111900	$\begin{array}{c} 128.2640\\ 263.8396\\ 396.1107\\ 540.9332\\ 861.5924\\ 1016.3156\\ 1093.6730\\ 1241.8213\\ 1328.3232\\ 1405.0569 \end{array}$
E(UM062X/Aug-CC-pVTZ) Electronic state : 2 Cartesian coordinates C -1.828722 C -0.749123 C 0.356813 C 1.588752 O 2.226603 O 1.867639 O -2.888996 H -1.967069 C -0.625813 H 0.001192 H 0.665992 H 0.665992 H 1.340216 H -2.717138 H -0.474526 H -1.516950C H 0.474526 H -1.516950C H 0.474526 H -1.516950C H 0.226614 Rotational constants Vibrational harmonic 39.9458 167.4782 308.0215 471.1996 609.5298 923.9655 1031.4899 1179.3530 1251.0525 1378.4174	- (Hartree): -421.454 A (Angs): 0.593462 0.228923 1.221157 1.000573 -0.254941 -1.208950 -0.203964 1.592998 -1.165153 2.230566 1.21051 0.972306 1.756234 -1.099473 -1.911017 -1.442277 -1.241311 (GHz): 3.5834100 frequencies (cm-1): 73.1485 175.8704 339.6564 520.2774 795.0616 937.1037 1050.5768 1227.8926 1320.3644 1391.6522 1470.4552	-0.318153 0.366273 0.592489 -0.274274 0.045546 -0.758884 -0.611804 -0.708991 0.374814 1.640907 -1.333044 -0.075769 -0.304838 0.144251 1.497998 1.599681 1.2111900	$\begin{array}{c} 128.2640\\ 263.8396\\ 396.1107\\ 540.9332\\ 861.5924\\ 1016.3156\\ 1093.6730\\ 1241.8213\\ 1328.3232\\ 1405.0569\\ 1481.4939 \end{array}$
E(UM062X/Aug-CC-pVTZ) Electronic state : 2 Cartesian coordinates C -1.826722 C -0.749123 C 0.356813 C 1.588782 O 2.226603 O 1.867639 O -2.888996 H -1.967069 C -0.625813 H 0.061592 H 0.665992 H 0.665992 H 0.474526 H -2.348091 H -2.717138 H -0.474526 H -1.516950 H 0.226614 N 0.226614 C -1.516950 H 0.22651 308.0215 471.1996 609.5298 923.9655 1031.4899 1179.3530 1251.0525 1378.4174 424.3944 1496.5170	<pre>- (Hartree): -421.45% A (Angs):     0.593462     0.228923     1.221157     1.000573     -0.254941     -1.208950     -0.203964     1.592998     -1.165153     2.230566     1.211051     0.972306     1.756234     -1.099473     -1.911017     -1.442277     -1.241311 (GHz):    3.5834100 frequencies (cm-1):     73.1485     175.8704     339.6564     520.2774     795.0616     937.1037     1050.5768     1227.8926     1320.3644     1391.6522     1470.4582     1502.0666 </pre>	-0.318153 0.366273 0.592489 -0.274274 0.045546 -0.758884 -0.611804 -0.708991 0.374814 1.640907 -1.333044 -0.075769 -0.304838 0.144251 1.497998 1.599681 1.2111900	$\begin{array}{c} 128.2640\\ 263.8396\\ 396.1107\\ 540.9332\\ 861.5924\\ 1016.3156\\ 1093.6730\\ 1241.8213\\ 1328.3232\\ 1405.0569\\ 1481.4939\\ 1765.0900 \end{array}$
E(UM062X/Aug-CC-pVTZ) Electronic state : 2 Cartesian coordinates C -1.826722 C -0.749123 C 0.356813 C 1.588782 O 2.226603 O 1.867633 O -2.8889969 H -1.967069 H 0.665992 H 0.665992 H 0.665992 H -2.717138 H -0.474526 H -1.516950 H 0.226614 R -2.717135 H 0.226614 R -1.516950 H 0.226614 R 0.226515 H 0.226515 1031.4899 1179.3530 1251.0525 1378.4174 1421.3944 1496.5170 3040.3305	<pre>(Hartree): -421.454 A (Angs):</pre>	-0.318153 0.366273 0.592489 -0.274274 0.045546 -0.758884 -0.611804 -0.708991 0.374814 1.640907 -1.333044 -0.075769 -0.304838 0.144251 1.497998 1.599681 1.2111900	$\begin{array}{c} 128.2640\\ 263.8396\\ 396.1107\\ 540.9332\\ 861.5924\\ 1016.3156\\ 1093.6730\\ 1241.8213\\ 1328.3232\\ 1405.0569\\ 1481.4939\\ 1765.0900\\ 3088.4239 \end{array}$
E(UM062X/Aug-CC-pVTZ) Electronic state : 2 Cartesian coordinates C -1.826722 C -0.749123 C 0.356813 C 1.588782 O 2.226603 O 1.867639 O -2.888996 H -1.967069 C -0.625813 H 0.061592 H 0.665992 H 0.665992 H 0.474526 H -2.348091 H -2.717138 H -0.474526 H -1.516950 H 0.226614 N 0.226614 C -1.516950 H 0.22651 308.0215 471.1996 609.5298 923.9655 1031.4899 1179.3530 1251.0525 1378.4174 424.3944 1496.5170	<pre>- (Hartree): -421.45% A (Angs):     0.593462     0.228923     1.221157     1.000573     -0.254941     -1.208950     -0.203964     1.592998     -1.165153     2.230566     1.211051     0.972306     1.756234     -1.099473     -1.911017     -1.442277     -1.241311 (GHz):    3.5834100 frequencies (cm-1):     73.1485     175.8704     339.6564     520.2774     795.0616     937.1037     1050.5768     1227.8926     1320.3644     1391.6522     1470.4582     1502.0666 </pre>	-0.318153 0.366273 0.592489 -0.274274 0.045546 -0.758884 -0.611804 -0.708991 0.374814 1.640907 -1.333044 -0.075769 -0.304838 0.144251 1.497998 1.599681 1.2111900	$\begin{array}{c} 128.2640\\ 263.8396\\ 396.1107\\ 540.9332\\ 861.5924\\ 1016.3156\\ 1093.6730\\ 1241.8213\\ 1328.3232\\ 1405.0569\\ 1481.4939\\ 1765.0900 \end{array}$
E(UM062X/Aug-CC-pVTZ) Electronic state : 2 Cartesian coordinates C -1.828722 C -0.749123 C 0.356813 C 1.588762 0 2.226603 O 1.867639 O -2.888998 H -1.967069 C -0.625813 H 0.001192 H 0.665992 H 0.665992 H 1.340216 H -2.717138 H -0.474526 H -1.5169506 H 0.474526 H -1.5169506 H 0.226614 Rotational constants Vibrational harmonic 39.9458 167.4782 308.0215 471.1996 609.5298 923.9655 1031.4899 1179.3530 1251.0525 1378.4174 1421.3944 1496.5170 3040.3305	- (Hartree): -421.454 A (Angs): 0.593462 0.228923 1.221157 1.000573 -0.254941 -1.208950 -0.203964 1.592998 -1.165153 2.230566 1.211051 0.972306 1.756234 -1.099473 -1.911017 -1.442277 -1.241311 (GH2): 3.5834100 frequencies (cm-1): 73.1485 175.8704 339.6564 520.2774 795.0616 937.1037 1050.5768 1227.8926 1320.3644 1391.6522 1470.4562 1502.0666 3053.9698 3102.2243 3212.6987 	-0.318153 0.366273 0.592489 -0.274274 0.045546 -0.758884 -0.611804 -0.708991 0.374814 1.640907 -1.333044 -0.075769 -0.304838 0.144251 1.497998 1.599681 1.2111900	$\begin{array}{c} 128.2640\\ 263.8396\\ 396.1107\\ 540.9332\\ 861.5924\\ 1016.3156\\ 1093.6730\\ 1241.8213\\ 1328.3232\\ 1405.0569\\ 1481.4939\\ 1765.0900\\ 3088.4239\\ 3146.0031 \end{array}$
E(UM062X/Aug-CC-pVTZ) Electronic state : 2 Cartesian coordinates C -1.828722 C -0.749123 C 0.356813 C 1.588782 O 2.226603 O 1.867633 O -2.888998 H -1.967069 C -0.625813 H 0.001192 H 0.665992 H 0.665992 H 1.340216 H -2.717138 H -0.474526 H -1.516950 H 0.474526 H -1.516950 H 0.226614 Rotational constants Vibrational harmonic 39.9458 167.4782 308.0215 471.1996 609.5298 923.9655 1031.4899 1179.3530 1251.0525 1378.4174 1421.3944 1496.5170 3040.3305 3093.0150 3158.5547 Zero-point correction	- (Hartree): -421.454 A (Angs): 0.593462 0.228923 1.221157 1.000573 -0.254941 -1.208950 -0.203964 1.52998 -1.165153 2.230566 1.211051 0.972306 1.756234 -1.099473 -1.911017 -1.442277 -1.241311 (GHz): 3.5834100 frequencies (cm-1): 73.1485 175.8704 339.6564 520.2774 795.0616 937.1037 1050.5768 1227.8926 1320.3644 1391.6522 1470.4582 1502.0666 3053.9698 3102.2243 3212.6987 (Hartree): 0.139792	-0.318153 0.366273 0.592489 -0.274274 0.045546 -0.758884 -0.611804 -0.708991 0.374814 1.640907 -1.333044 -0.075769 -0.304838 0.144251 1.497998 1.599681 1.2111900	$\begin{array}{c} 128.2640\\ 263.8396\\ 396.1107\\ 540.9332\\ 861.5924\\ 1016.3156\\ 1093.6730\\ 1241.8213\\ 1328.3232\\ 1405.0569\\ 1481.4939\\ 1765.0900\\ 3088.4239\\ 3146.0031 \end{array}$
E(UM062X/Aug-CC-pVTZ) Electronic state : 2 Cartesian coordinates C -1.826722 C -0.749123 C 0.356813 C 1.588782 O 2.226603 O 1.867639 O -2.888996 H -1.967669 C -0.625813 H 0.061929 H 0.665929 H 0.665929 H -2.348091 H -2.717138 H -0.474526 H -1.516950 H 0.226614 Notational harmonic 39.9458 167.4782 308.0215 471.1996 609.5298 923.9655 1031.4899 1179.3530 1251.0525 1378.4174 1421.3944 1496.5170 3040.3305 3093.0150 3158.5547 Zero-point correction	- (Hartree): -421.454 A (Angs): 0.593462 0.228923 1.221157 1.000573 -0.254941 -1.208950 -0.203964 1.592998 -1.165153 2.230566 1.211051 0.972306 1.756234 -1.099473 -1.991017 -1.241311 (GHz): 3.5834100 frequencies (cm-1): 73.1485 175.8704 339.6564 520.2774 795.0616 937.1037 105.768 1227.8926 1320.3644 1391.6522 1470.4582 1502.0666 3053.9698 3102.2243 3212.6987 (Hartree): 0.13979: c	-0.318153 0.366273 0.592489 -0.274274 0.045546 -0.758884 -0.611804 -0.708991 0.374814 1.640907 -1.333044 -0.075769 -0.304838 0.144251 1.497998 1.599681 1.2111900	$\begin{array}{c} 128.2640\\ 263.8396\\ 396.1107\\ 540.9332\\ 861.5924\\ 1016.3156\\ 1093.6730\\ 1241.8213\\ 1328.3232\\ 1405.0569\\ 1481.4939\\ 1765.0900\\ 3088.4239\\ 3146.0031 \end{array}$
E(UM062X/Aug-CC-pVTZ) Electronic state : 2- Cartesian coordinates C -1.828722 C -0.749123 C 0.356813 C 1.588782 O 2.226603 O 1.867633 O -2.888998 H -1.967069 C -0.625813 H 0.001192 H 0.665992 H 0.665992 H 1.340216 H -2.717138 H -0.474526 H -1.516950 H 0.226614 Rotational constants Vibrational harmonic 39.9458 167.4782 308.0215 471.1996 609.5298 923.9655 1031.4899 1179.3530 1251.0525 1378.4174 1421.3944 1496.5170 3093.0150 3158.5547 Zero-point correction	- (Hartree): -421.454 A (Angs): 0.593462 0.228923 1.221157 1.000573 -0.254941 -1.208950 -0.203964 1.592998 -1.165153 2.230566 1.211051 0.972306 1.756234 -1.099473 -1.911017 -1.241311 (GHz): 3.5834100 frequencies (cm-1): 73.1485 175.8704 339.6564 520.2774 795.0616 937.1037 1050.5768 1227.8926 1320.3644 1391.6522 1470.4582 1470.4582 1470.4582 1470.4582 1502.0666 3053.9698 3102.2243 3212.6987 (Hartree): 0.13979: c	-0.318153 0.366273 0.592489 -0.274274 0.045546 -0.758884 -0.611804 -0.708991 0.374814 1.640907 -1.333044 -0.075769 -0.304838 0.144251 1.497998 1.599681 1.2111900	$\begin{array}{c} 128.2640\\ 263.8396\\ 396.1107\\ 540.9332\\ 861.5924\\ 1016.3156\\ 1093.6730\\ 1241.8213\\ 1328.3232\\ 1405.0569\\ 1481.4939\\ 1765.0900\\ 3088.4239\\ 3146.0031 \end{array}$
E(UM062X/Aug-CC-pVTZ) Electronic state : 2 Cartesian coordinates C -1.828722 C -0.749123 C 0.356813 C 1.828722 O 2.226603 O 1.867633 O -2.288998 H -1.967069 C -0.625813 H 0.001192 H 0.665992 H 0.665992 H 1.340216 H -2.717138 H -0.474526 H -1.516950 H 0.474526 H -1.516950 H 0.226614 Rotational constants Vibrational harmonic 30.9458 167.4782 308.0215 471.1996 609.5298 923.9655 1031.4899 1179.3530 1251.0525 1378.4174 1421.3944 1496.5170 3040.3305 3093.0150 3158.5547 Zero-point correction	- (Hartree): -421.454 A (Angs): 0.593462 0.228923 1.221157 1.000573 -0.254941 -1.208950 -0.203064 1.592998 -1.165153 2.230566 1.21051 0.972306 1.756234 -1.099473 -1.911017 -1.442277 -1.241311 (GHz): 3.5834100 frequencies (cm-1): 73.1485 175.8704 339.6564 520.2774 795.0616 937.1037 1050.5768 1227.8926 1320.3644 1391.6522 1470.4582 1502.0666 3053.9608 3102.2243 3212.6887 (Hartree): -421.455	-0.318153 0.366273 0.592489 -0.274274 0.045546 -0.758884 -0.611804 -0.708991 0.374814 1.640907 -1.333044 -0.075769 -0.304838 0.144251 1.497998 1.599681 1.2111900	$\begin{array}{c} 128.2640\\ 263.8396\\ 396.1107\\ 540.9332\\ 861.5924\\ 1016.3156\\ 1093.6730\\ 1241.8213\\ 1328.3232\\ 1405.0569\\ 1481.4939\\ 1765.0900\\ 3088.4239\\ 3146.0031 \end{array}$
E(UM062X/Aug-CC-pVTZ) Electronic state : 2 Cartesian coordinates C -1.828722 C -0.749123 C 0.356813 C 1.588782 O 2.226603 O 1.867633 O -2.888998 H -1.967069 C -0.625813 H 0.001192 H 0.665992 H 0.665992 H 1.340216 H -2.717138 H -0.474526 H -1.516950 H 0.226614 Rotational constants Vibrational harmonic 39.9458 167.4782 308.0215 471.1996 609.5298 923.9655 1031.4899 1179.3530 1251.0525 1378.4174 1421.3944 1496.5170 3093.0150 3158.5547 Zero-point correction	- (Hartree): -421.454 A (Angs): 0.593462 0.228923 1.221157 1.000573 -0.254941 -1.208950 -0.203964 1.592998 -1.165153 2.230566 1.211051 0.972306 1.756234 -1.099473 -1.99473 -1.99473 -1.99473 -1.91017 -1.442277 -1.241311 (GHz): 3.5834100 frequencies (cm-1): 73.1485 175.8704 339.6564 520.2774 795.0616 937.1037 1050.5768 1227.8926 1320.3644 1391.6522 1470.4582 1502.0666 3053.9698 3102.2243 3212.6987 (Hartree): -421.455 A	-0.318153 0.366273 0.592489 -0.274274 0.045546 -0.758884 -0.611804 -0.708991 0.374814 1.640907 -1.333044 -0.075769 -0.304838 0.144251 1.497998 1.599681 1.2111900	$\begin{array}{c} 128.2640\\ 263.8396\\ 396.1107\\ 540.9332\\ 861.5924\\ 1016.3156\\ 1093.6730\\ 1241.8213\\ 1328.3232\\ 1405.0569\\ 1481.4939\\ 1765.0900\\ 3088.4239\\ 3146.0031 \end{array}$

artesian	coordinates	(Aligs).	
С	2.013050	-0.583300	0.048600
С	0.822405	-0.037761	0.280218

С	-0.330897	-0.920787	0.665404	
C	-1.401168		-0.407538	
0	-2.022990		-0.691483	
0			0.318701	
	-2.717012			
0	3.144830		-0.333535	
Н	2.192013		0.158839	
C	0.576416	1.443144	0.170143	
Н	0.025312	-1.930256	0.878572	
Н	-0.813437	-0.547858	1.572093	
н	-0.979016	-1.352464	-1.363281	
н	-2.195381		-0.105657	
н	2.954627		-0.481461	
Н	0.217636		-0.820826	
Н	1.471402	2.028463	0.390908	
Н	-0.190622	1.752218	0.880397	
Rotationa	l constants (	GHz): 4.61290	00 1.0605600	0.9487100
Vibration	al harmonic f	requencies (cm-1)	):	
	.6505	77.37		130.5209
	.8811	176.61		264.7294
	.8036	328.60		402.1490
	.2398	517.93		551.3201
617	.6214	797.08	93	847.4594
928	.4938	943.38	98	996.1643
1036	.3604	1052.86	46	1106.3434
	.3255	1219.71		1234.3742
	.0028	1305.58		1318.0439
	.3035	1395.97		1409.7986
1426	.5379	1469.66	55	1485.0410
1489	.3419	1505.10	48	1769.2464
3047	.6348	3061.10	03	3088.9961
	.5789	3110.02		3124.2378
	.5715	3211.42		3868.8059
				3000.0033
Zero-poin	t correction	(Hartree): 0.139	827	
HOCHCCH3C	H2CH2OO.Elmmt	;		
~~~~~~~~	~ ~ ~ ~ ~ ~ ~ ~ ~ ~ ~ ~ ~ ~ ~ ~			
E(UM062X/	Aug-CC-pVTZ)	(Hartree): -421.4	45107126	
	c state : 2-4			
	coordinates			
			0.00004.0	
С	-2.045545		-0.080610	
C	-0.840502		-0.231501	
C	0.320886	-0.905756	-0.581414	
С	1.398805	-0.977272	0.489546	
Ō	2.113025	0.274231	0.616461	
0	2.827360	0.521781	-0.437538	
0	-3.140708		0.252576	
н				
	-2.218904		-0.211558	
С	-0.596830		-0.071279	
Н	-0.024704	-1.925997	-0.758613	
Н	0.802291	-0.563348	-1.501394	
Н	0.977864	-1.144065	1.479792	
н	2.140528		0.258152	
н	-3.929223		0.223254	
н	-0.062021		0.855983	
Н	-1.533593		-0.061156	
Н	0.029452		-0.884911	
		(GHz): 4.93570		0.9163200
		requencies (cm-1)		
	.7960	71.93		147.3537
	.4145	200.73		220.6476
	.5188	297.96		374.2763
	.4844	506.75		553.2612
	.9254	806.46		851.1981
	.6263	946.06		989.6621
1041	.5967	1058.72	29	1110.1534
1180	.1000	1210.43	22	1229.0814
	.1106	1305.59	93	1308.5329
	.5998	1394.89		1397.4725
		1468.71		
	.8916			1487.8996
	.0969	1493.72		1791.2177
3056	.7129	3057.72		3087.8331
3106	.6378	3107.88	42	3152.1624
3161	.8569	3175.60	31	3920.5807
	t correction	(Hartree): 0.139	544	
Loro poin	t correction	(Hartree): 0.139	544	

HOCHCCH3CH2CH2OO.Elmtc

HOCHCCH3CH2CH2OO.Elmtc						
~~~~~~						
E(UM062X/	Aug-CC-pVTZ) (H	Hartree): -421.	45103902			
Electronic	c state : 2-A					
Cartesian	coordinates (A	Angs):				
С	2.057130	-0.569428	-0.201725			
С	0.932723	-0.082448	0.315439			
С	-0.172671	-1.032065	0.687609			
С	-1.412079	-0.918236	-0.180575			
0	-2.063491	0.337284	0.123070			
0	-3.099629	0.531724	-0.632015			
0	3.138556	0.138524	-0.620488			
Н	2.215710	-1.631877	-0.333222			
С	0.710421	1.388304	0.540609			
Н	0.181427	-2.060750	0.604398			
Н	-0.471987	-0.880858	1.728956			
Н	-1.171835	-0.910268	-1.243110			
Н	-2.133812	-1.706963	0.029789			

н	2.960188	1.080858	-0.554230	
Н	0.152950	1.849424	-0.276981	
H H	1.646002 0.124727	1.936518 1.546901	0.665775 1.445953	
		z): 4.560090		0.8826200
Vibrational 33.2		quencies (cm-1)		00 0500
33.2 149.4		60.146 179.012		98.9528 256.2755
302.3	820	334.324	ŁO	390.1704
410.9		501.404		575.1685
600.9 925.9		797.482 961.269		840.6084 1025.1453
1044.0	0113	1059.127		1093.6388
1180.0		1218.988		1237.1159
1276.0 1380.5		1295.516 1398.078		1318.5902 1412.0442
1428.2		1467.695		1485.1955
1498.0		1503.165 3050.669		1769.5168 3082.3847
3049.7 3107.0		3108.543		3125.5393
3142.4		3209.468		3871.6575
Zero-point	correction (H	artree): 0.1395	551	
HOCHCCH3CH2	CH200.Elmtt			
	ıg-CC-pVTZ) (H state : 2-A	artree): -421.4	4993064	
	coordinates (A	ngs):		
С	-2.102942	0.538206	-0.143436	
c c	-0.937721 0.166425	0.060986 1.019365	0.276054 0.624421	
c	1.406567	0.886346	-0.241243	
0	2.135432	-0.287980	0.187571	
0 0	3.181418	-0.493893 -0.277302	-0.550088	
H	-3.144905 -2.283931	1.603643	-0.488645 -0.234672	
С	-0.681508	-1.410118	0.417318	
H	-0.189171	2.046483	0.528509	
H H	0.472598 1.166525	0.885162 0.752649	1.666565 -1.295559	
н	2.081468	1.733116	-0.121316	
H H	-3.916446	0.249339 -1.761330	-0.700408 -0.335032	
Н	0.027256 -1.602277	-1 077775	0 212444	
Н	-0.236502	-1.626603	1.390083	
Rotational	constants (GH	z): 4.954180	0.9345000	0.8533500
Rotational Vibrational	constants (GH harmonic fre	z): 4.954180 quencies (cm-1)	00 0.9345000 :	
Rotational	constants (GH: harmonic free 2223	z): 4.954180	00 0.9345000 : 37	0.8533500 118.7998 239.9630
Rotational Vibrational 38.2 167.5 253.9	constants (GH harmonic free 2223 5998 6018	z): 4.954180 quencies (cm-1) 60.748 208.762 295.980	00 0.9345000 : 87 23 96	118.7998 239.9630 369.6034
Rotational Vibrational 38.2 167.5 253.9 380.9	constants (GH: harmonic free 2223 5998 5018 9865	z): 4.954180 quencies (cm-1) 60.748 208.762 295.980 471.523	00 0.9345000 1: 37 23 36 33	118.7998 239.9630 369.6034 579.6108
Rotational Vibrational 38.2 167.5 253.9	constants (GH: harmonic free 2223 5998 5018 5865 5815	z): 4.954180 quencies (cm-1) 60.748 208.762 295.980	00 0.9345000 : 37 23 26 33 19	118.7998 239.9630 369.6034
Rotational Vibrational 38.2 167.5 253.9 380.9 597.9 891.1 1049.8	constants (GH: . harmonic free 2223 5998 5018 8865 5865 5815 .782 8199	z): 4.954186 quencies (cm-1) 60.744 208.762 295.986 471.523 807.284 958.901 1064.511	00 0.9345000 17 13 16 19 9 9 9	118.7998 239.9630 369.6034 579.6108 841.7321 1021.9535 1098.2331
Rotational Vibrational 38.2 167.5 253.9 380.9 597.9 891.1 1049.8 1185.8	constants (GH: . harmonic free 2223 9998 9018 9865 9815 .782 1199 9944	z): 4.954186 quencies (cm-1) 60.748 208.762 295.980 471.522 807.284 958.901 1064.511 1209.978	00 0.9345000 17 13 16 19 19 19 19 19 10 10 10 10 10 10 10 10 10 10	$\begin{array}{c} 118.7998\\ 239.9630\\ 369.6034\\ 579.6108\\ 841.7321\\ 1021.9535\\ 1098.2331\\ 1231.6886\end{array}$
Rotational Vibrational 38.2 167.5 253.9 380.9 597.9 891.1 1049.8	constants (GH: . harmonic free 2223 9998 9018 8865 8815 .782 8199 9944 2776	z): 4.954186 quencies (cm-1) 60.744 208.762 295.986 471.523 807.284 958.901 1064.511	00 0.9345000 17 13 13 16 16 19 19 19 19 19 19 19 19 10 10 10 10 10 10 10 10 10 10	$\begin{array}{c} 118.7998\\ 239.9630\\ 369.6034\\ 579.6108\\ 841.7321\\ 1021.9535\\ 1098.2331\\ 1231.6886\\ 1305.4640\\ 1398.7941 \end{array}$
Rotational Vibrational 38.2 167.5 253.9 380.9 891.1 1049.8 1185.8 1185.8 1279.2 1382.0 1432.0	constants (GH: harmonic free 2223 9998 9018 8865 8815 7.782 1999 9944 2776 9083 90567	z): 4.954186 quencies (cm-1) 60.746 208.765 295.986 471.522 807.224 958.901 1064.511 1209.975 1296.126 1397.400 1465.651	0. 9345000 	$\begin{array}{c} 118.7998\\ 239.9630\\ 369.6034\\ 579.6108\\ 841.7321\\ 1021.9535\\ 1098.2331\\ 1231.6886\\ 1305.4640\\ 1398.7941\\ 1490.4287\end{array}$
Rotational Vibrational 38.2 167.5 253.9 380.9 597.9 891.1 1049.2 1185.8 11279.2 1382.0 1432.0 1432.0	constants (GH: . harmonic free 2223 5998 5018 5865 5815 7.782 5994 2776 5084 2776 5067 2937	z): 4.954186 quencies (cm-1) 60.746 208.766 295.986 471.522 807.284 958.901 1064.511 1209.976 1296.126 1397.405 1465.651 1500.026	00 0.9345000 17 13 16 19 19 19 19 10 10 17 10 10 10 10 10 10 10 10 10 10	$\begin{array}{c} 118.7998\\ 239.9630\\ 369.6034\\ 579.6108\\ 841.7321\\ 1021.9535\\ 1098.2331\\ 1231.6886\\ 1305.4640\\ 1398.7941\\ 1490.4287\\ 1794.8727\end{array}$
Rotational Vibrational 38.2 167.5 253.9 380.9 597.9 891.1 1049.8 1185.8 1279.2 1382.0 1432.0 1436.2 3047.2 3106.0	constants (GH: . harmonic free 2223 9998 9018 8865 8815 7.782 1999 9944 9776 9083 9567 9937 2310 0061	z): 4.954186 quencies (cm-1) 60.746 208.766 295.986 471.522 807.224 958.901 1064.511 1209.976 1296.126 1397.403 1465.651 1500.022 3058.833 3109.175	0.9345000 77 73 73 74 75 75 75 77 77 77 77 77 77 77	118.7998 239.9630 369.6034 579.6108 841.7321 1021.9535 1098.2331 1231.6886 1305.4640 1398.7941 1490.4287 1794.8727 3081.9629 3141.2796
Rotational Vibrational 38.2 167.5 253.9 380.9 597.9 891.1 1049.8 1185.8 1279.2 1382.0 1432.0 1436.2 3047.2 3106.0 3163.4	constants (GH: . harmonic free 2223 5998 5018 50865 50815 7.782 5094 5094 5094 507 507 507 507 507 507 507 507 507 507	z): 4.954186 quencies (cm-1) 60.744 208.765 295.986 471.523 807.284 958.901 1064.511 1209.976 1296.126 1397.403 1465.655 1500.026 3058.833 3109.176 3177.934	00.9345000 17 13 16 19 19 19 19 10 12 17 17 17 17 19 19 17 14 10 10 10 10 10 10 10 10 10 10	$\begin{array}{c} 118.7998\\ 239.9630\\ 369.6034\\ 579.6108\\ 841.7321\\ 1021.9535\\ 1098.2331\\ 1231.6886\\ 1305.4640\\ 1398.7941\\ 1490.4287\\ 1794.8727\\ 3081.9629\end{array}$
Rotational Vibrational 38.2 167.5 253.9 380.9 597.9 891.1 1049.8 1185.8 1279.2 1382.0 1432.0 1436.2 3047.2 3106.0 3163.4	constants (GH: . harmonic free 2223 5998 5018 50865 50815 7.782 5094 5094 5094 507 507 507 507 507 507 507 507 507 507	z): 4.954186 quencies (cm-1) 60.746 208.766 295.986 471.522 807.224 958.901 1064.511 1209.976 1296.126 1397.403 1465.651 1500.022 3058.833 3109.175	00.9345000 17 13 16 19 19 19 19 10 12 17 17 17 17 19 19 17 14 10 10 10 10 10 10 10 10 10 10	118.7998 239.9630 369.6034 579.6108 841.7321 1021.9535 1098.2331 1231.6886 1305.4640 1398.7941 1490.4287 1794.8727 3081.9629 3141.2796
Rotational Vibrational 38.2 167.5 253.9 380.9 597.9 891.1 1049.2 11852.0 1432.0 1432.0 1436.2 3047.2 3106.0 3163.4 Zero-point	constants (GH: . harmonic free 2223 3998 3018 3865 3815 7.782 3944 2776 3083 3567 2937 2310 0061 4507 correction (H: 201200.Elpmc	z): 4.954186 quencies (cm-1) 60.744 208.765 295.986 471.523 807.284 958.901 1064.511 1209.976 1296.126 1397.403 1465.655 1500.026 3058.833 3109.176 3177.934	00 0.9345000 17 13 16 19 19 19 19 10 12 17 17 17 17 19 19 17 14 10 10 10 10 10 10 10 10 10 10	118.7998 239.9630 369.6034 579.6108 841.7321 1021.9535 1098.2331 1231.6886 1305.4640 1398.7941 1490.4287 1794.8727 3081.9629 3141.2796
Rotational Vibrational 38.2 167.5 253.9 380.9 597.9 891.1 1049.2 1382.0 1432.0 1432.0 1432.0 1432.0 3047.2 3047.2 3106.0 3163.4 Zero-point	constants (GH: harmonic free 2223 9998 9018 8865 8815 .782 1199 9944 2776 0083 0567 2937 3310 0061 1507 correction (H: 2CH200.Elpmc	<pre>z): 4.954186 quencies (cm-1) 60.742 208.765 295.986 471.523 807.284 958.901 1064.511 1209.977 1296.122 1397.403 1465.651 1500.022 3058.833 3109.177 3177.934 artree): 0.1394</pre>	0.9345000 0.9345000 17 13 13 19 19 19 19 10 12 17 17 19 19 17 17 19 19 17 17 19 19 10 10 10 10 10 10 10 10 10 10	118.7998 239.9630 369.6034 579.6108 841.7321 1021.9535 1098.2331 1231.6886 1305.4640 1398.7941 1490.4287 1794.8727 3081.9629 3141.2796
Rotational Vibrational 38.2 167.5 253.9 380.9 597.9 891.1 1049.8 1185.8 1279.2 1382.0 1432.0 1432.0 1432.0 3047.2 3047.2 3163.4 Zero-point HOCHCCH3CH2 E(CCSD(T)/A	constants (GH: . harmonic free 2223 3998 3018 3865 8815 .782 3199 3944 2776 0083 39567 2937 2937 2937 2937 2937 2937 2937 293	z): 4.954186 quencies (cm-1) 60.744 208.765 295.986 471.523 807.284 958.901 1064.511 1209.976 1296.126 1397.403 1465.655 1500.026 3058.833 3109.176 3177.934	00.9345000 17 13 13 16 13 19 19 19 10 12 17 17 17 17 17 19 17 17 17 18 19 19 10 10 10 10 10 10 10 10 10 10	118.7998 239.9630 369.6034 579.6108 841.7321 1021.9535 1098.2331 1231.6886 1305.4640 1398.7941 1490.4287 1794.8727 3081.9629 3141.2796
Rotational Vibrational 38.2 167.5 253.9 380.9 597.9 891.1 1049.2 1382.0 1432.0 1432.0 1432.0 3163.4 Zero-point HOCHCCH3CH2 E(CCSD(T)/A E(CCSD/Aug T1 da	constants (GH: harmonic free 2223 9998 9018 8865 8815 .782 9199 9944 2776 0083 0567 2937 3310 0061 1507 correction (H: 2CH200.Elpmc .correction (H: 2CH200.Elpmc .correction (H: 2C-pVTZ) (Har gnostic: 0.0)	<pre>z): 4.954186 quencies (cm-1) 60.742 208.765 295.986 471.523 807.284 958.901 1064.511 1209.977 1296.126 1397.403 1465.651 1500.022 3058.833 3109.177 3177.934 artree): 0.1394</pre>	00.9345000 17 13 13 19 19 19 19 19 10 10 12 17 11 15 16 15 17 16 17 17 16 17 17 16 17 17 18 19 19 19 19 19 19 19 19 19 19	118.7998 239.9630 369.6034 579.6108 841.7321 1021.9535 1098.2331 1231.6886 1305.4640 1398.7941 1490.4287 1794.8727 3081.9629 3141.2796
Rotational Vibrational 38.2 167.5 253.9 891.1 1049.8 1185.8 1279.2 1382.0 1432.0 1432.0 1432.0 3163.4 Zero-point HOCHCCH3CH2 E(CCSD/Aug-C T1 dia E(MP2/Aug-C	constants (GH: . harmonic free 2223 3998 3018 3865 3815 .782 3199 9944 2776 0083 3567 9937 3310 0061 507 correction (H: 2CH200.Elpmc 	<pre>z): 4.954186 quencies (cm-1) 60.742 208.762 295.986 471.522 807.284 958.901 1064.511 1209.977 1296.126 1397.403 1465.651 1500.022 3058.833 3109.177 3177.934 artree): 0.1394 Hartree): -420.772 20724 ree): -420.7210</pre>	00.9345000 17 13 13 19 19 19 19 10 10 10 10 10 10 10 10 10 10	118.7998 239.9630 369.6034 579.6108 841.7321 1021.9535 1098.2331 1231.6886 1305.4640 1398.7941 1490.4287 1794.8727 3081.9629 3141.2796
Rotational Vibrational 38.2 167.5 253.9 891.1 1049.8 1185.8 1179.2 1382.0 14362.0 14362.2 3047.2 3106.0 3163.4 Zero-point HOCHCCH3CH2 E(CCSD/Aug- TI dia E(MP2/Aug-C	constants (GH: harmonic free 2223 998 9018 8865 8815 7.782 1999 944 2776 9344 2776 937 2310 0061 507 correction (H: 2CH200.Elpmc 1007 CorpVTZ) (Hart: 2C-pVTZ) (Hart: 2C-pV	<pre>z): 4.954186 quencies (cm-1) 60.742 208.765 295.986 471.523 807.284 958.901 1064.511 1209.977 1296.126 1397.403 1465.651 1500.022 3058.833 3109.177 3177.934 artree): 0.1394</pre>	00.9345000 17 17 13 16 19 19 19 19 19 19 19 10 12 17 17 17 17 17 17 17 17 17 18 19 19 19 19 19 10 10 10 10 10 10 10 10 10 10	118.7998 239.9630 369.6034 579.6108 841.7321 1021.9535 1098.2331 1231.6886 1305.4640 1398.7941 1490.4287 1794.8727 3081.9629 3141.2796
Rotational Vibrational 38.2 167.5 253.9 891.1 1049.8 1185.8 1279.2 1382.0 1432.0 1432.0 1432.0 3047.2 3047.2 3047.2 3163.4 Zero-point HOCHCCH3CH2 E(CCSD/Aug- E(CMP2/Aug- E(CMP2/Aug- E(CMP2/Aug- E(CMP2/Aug- E(CMP2/Aug- E(CMP2/Aug- E(CMP2/Aug- E(CMP2/Aug- E(CMP2/Aug- E(CMP2/Aug- E(CMP2/Aug- E(CMP2/Aug- E(CMP2/Aug- E(CMP2/Aug- E(CMP2/Aug- E(CMP2/Aug- E(CMP2/Aug- E(CMP2/Aug- E(CMP2/Aug- E(CMP2/Aug- E(CMP2/Aug- E(CMP2/Aug- E(CMP2/Aug- E(CMP3/Aug- E(CMP2/Aug- E(CMP3/Aug- E(CMP3/Aug-	constants (GH: .harmonic free 2223 3998 3018 3865 3815 .782 3199 9944 2776 0083 3567 9377 3310 0061 5507 correction (H: 2CH200.Elpmc 	<pre>z): 4.954186 quencies (cm-1) 60.742 208.762 295.986 471.522 807.284 958.901 1064.511 1209.977 1296.126 1397.403 1465.651 1500.022 3058.833 3109.177 3177.934 artree): -420.773 20724 ree): -420.77210 ree): -420.7210 tree): -420.7210 ree): -420.7210</pre>	00.9345000 0.9345000 17 13 16 19 19 19 19 10 10 10 10 10 10 10 10 10 10	118.7998 239.9630 369.6034 579.6108 841.7321 1021.9535 1098.2331 1231.6886 1305.4640 1398.7941 1490.4287 1794.8727 3081.9629 3141.2796
Rotational Vibrational 38.2 167.5 253.9 891.1 1049.8 1185.8 1179.2 1382.0 1436.2 3047.2 3106.0 3163.4 Zero-point HOCHCCH3CH2 E(CCSD/Aug- TI dia E(MP2/Aug-C E(MP3/Aug-C E(PMP3/Aug- E(PMP3/Aug- E(PMP3/Aug- E(PMP3/Aug- E(PMP3/Aug- E(PMP3/Aug-	constants (GH: harmonic free 2223 9998 9018 8865 8815 7.782 9394 2776 9394 2776 937 2310 0061 507 correction (H: 2CH200.Elpmc CorpVT2) (Hart: 2C-pVT2) (Hart: CC-pVT2) (Hart: -CC-pVT2) (Hart: -CC-pVT2) (Hart: -CC-pVT2) (Hart:	<pre>z): 4.954186 quencies (cm-1) 60.746 208.762 295.986 471.522 807.224 958.901 1064.511 1209.976 1296.126 1397.403 1465.651 1500.022 3058.833 3109.177 3177.934 artree): -420.773 20724 ree): -420.7210 ree): -420.7604 tree): -420.7604 tree): -420.7604 tree): -420.7604 tree): -420.7604 tree): -420.7604 tree): -420.7604</pre>	00.9345000 17 17 13 16 19 19 19 19 19 19 10 12 17 17 17 17 17 17 17 17 17 17	118.7998 239.9630 369.6034 579.6108 841.7321 1021.9535 1098.2331 1231.6886 1305.4640 1398.7941 1490.4287 1794.8727 3081.9629 3141.2796
Rotational Vibrational 38.2 167.5 253.9 380.9 597.9 891.1 1049.8 1185.8 1279.2 1382.0 1432.0 1436.2 3047.2 3106.0 3163.4 Zero-point HOCHCCH3CH2 E(CCSD/Aug- E(CCSD/Aug- E(PMP3/Aug- E(PMP3/Aug- E(PMP3/Aug- E(PMF/Aug- E(PMF/Aug- E(PMF/Aug- E(PMF/Aug-	constants (GH: harmonic free 2223 9998 9018 8865 8815 .782 1319 9944 2776 0083 9567 2937 3310 0061 507 correction (H: 2CH200.Elpmc correction (Hart: 3C-pVTZ) (Hart: CC-pVTZ) (Hart: -CC-pVTZ) (Hart: -CC-pVTZ) (Hart:	<pre>z): 4.954186 quencies (cm-1) 60.742 208.762 295.986 471.522 807.284 958.901 1064.511 1209.977 1296.126 1397.403 1465.651 1500.022 3058.833 3109.177 3177.934 artree): -420.773 20724 ree): -420.77210 ree): -420.7210 tree): -420.7210 ree): -420.7210</pre>	00.9345000 0.9345000 17 13 13 19 19 19 19 19 10 10 12 17 10 10 12 17 10 10 12 14 10 12 14 10 12 14 10 12 14 10 12 15 15 15 15 15 15 15 15 15 15	118.7998 239.9630 369.6034 579.6108 841.7321 1021.9535 1098.2331 1231.6886 1305.4640 1398.7941 1490.4287 1794.8727 3081.9629 3141.2796
Rotational Vibrational 38.2 167.5 253.9 891.1 1049.8 1185.8 1185.8 1279.2 1382.0 1436.2 3047.2 3106.0 3163.4 Zero-point HOCHCCH3CH2 E(CCSD/Aug- E(CCSD/Aug- E(CCSD/Aug- E(CMP3/Aug-O E(PMP3/Aug- E(PMP3/Aug- E(PMP3/Aug- E(PMP3/Aug- E(PMP3/Aug- E(PMP3/Aug- E(PMP3/Aug- E(PMP3/Aug- E(PMP3/Aug- E(PMP3/Aug- E(PMP3/Aug- E(PMP3/Aug- E(PMP3/Aug- E(PMP3/Aug- E(PMP3/Aug- E(PMP3/Aug- E(PMP3/Aug- E(PMP3/Aug- E(PMP3/Aug- E(PMP3/Aug- E(PMP3/Aug- E(PMP3/Aug- E(PMP3/Aug- E(PMP3/Aug- E(PMP3/Aug- E(PMP3/Aug- E(PMP3/Aug- E(PMP3/Aug- E(PMP3/Aug- E(PMP3/Aug- E(PMP3/Aug- E(PMP3/Aug- E(PMP3/Aug- E(PMP3/Aug- E(PMP3/Aug- E(PMP3/Aug- E(PMP3/Aug- E(PMP3/Aug- E(PMP3/Aug- E(PMP3/Aug- E(PMP3/Aug- E(PMP3/Aug- E(PMP3/Aug- E(PMP3/Aug- E(PMP3/Aug- E(PMP3/Aug- E(PMP3/Aug- E(PMP3/Aug- E(PMP3/Aug- E(PMP3/Aug- E(PMP3/Aug- E(PMP3/Aug- E(PMP3/Aug- E(PMP3/Aug- E(PMP3/Aug- E(PMP3/Aug- E(PMP3/Aug- E(PMP3/Aug- E(PMP3/Aug- E(PMP3/Aug- E(PMP3/Aug- E(PMP3/Aug- E(PMP3/Aug- E(PMP3/Aug- E(PMP3/Aug- E(PMP3/Aug- E(PMP3/Aug- E(PMP3/Aug- E(PMP3/Aug- E(PMP3/Aug- E(PMP3/Aug- E(PMP3/Aug- E(PMP3/Aug- E(PMP3/Aug- E(PMP3/Aug- E(PMP3/Aug- E(PMP3/Aug- E(PMP3/Aug- E(PMP3/Aug- E(PMP3/Aug- E(PMP3/Aug- E(PMP3/Aug- E(PMP3/Aug- E(PMP3/Aug- E(PMP3/Aug- E(PMP3/Aug- E(PMP3/Aug- E(PMP3/Aug- E(PMP3/Aug- E(PMP3/Aug- E(PMP3/Aug- E(PMP3/Aug- E(PMP3/Aug- E(PMP3/Aug- E(PMP3/Aug- E(PMP3/Aug- E(PMP3/Aug- E(PMP3/Aug- E(PMP3/Aug- E(PMP3/Aug- E(PMP3/Aug- E(PMP3/Aug- E(PMP3/Aug- E(PMP3/Aug- E(PMP3/Aug- E(PMP3/Aug- E(PMP3/Aug- E(PMP3/Aug- E(PMP3/Aug- E(PMP3/Aug- E(PMP3/Aug- E(PMP3/Aug- E(PMP3/Aug- E(PMP3/Aug- E(PMP3/Aug- E(PMP3/Aug- E(PMP3/Aug- E(PMP3/Aug- E(PMP3/Aug- E(PMP3/Aug- E(PMP3/Aug- E(PMP3/Aug- E(PMP3/Aug- E(PMP3/Aug- E(PMP3/Aug- E(PMP3/Aug- E(PMP3/Aug- E(PMP3/Aug- E(PMP3/Aug- E(PMP3/Aug- E(PMP3/Aug- E(PMP3/Aug- E(PMP3/Aug- E(PMP3/Aug- E(PMP3/Aug- E(PMP3/Aug- E(PMP3/Aug- E(PMP3/Aug- E(PMP3/Aug- E(PMP3/Aug- E(PMP3/Aug- E(PMP3/Aug- E(PMP3/Aug- E(PMP3/Aug- E(PMP3/Aug- E(PMP3/Aug- E(PMP3/Aug- E(PMP3/Aug- E(PMP3/Aug- E(PMP3/Aug- E(PMP3/Aug- E(PMP3/Aug- E(PMP3/Aug- E(PMP3/Aug- E(PMP3/Aug- E(PMP	constants (GH: harmonic free 2223 3998 3018 3865 3815 7.782 3944 2776 0083 39567 2937 3310 0061 5507 correction (H: 2CH200.Elpmc correction (H: 2CH200.Elpmc CC-pVTZ) (Hart: 3C-pVTZ) (Hart: 3	<pre>z): 4.954186 quencies (cm-1) 60.746 208.765 295.986 471.525 807.224 958.901 1064.511 1209.976 1296.126 1397.403 1465.651 1500.022 3058.833 3109.176 3177.934 artree): -420.773 20724 Hartree): -420.7604 tree): -419.1756 artree): -421.44</pre>	00.9345000 0.9345000 17 13 13 19 19 19 19 19 10 10 12 17 10 10 12 17 10 10 12 14 10 12 14 10 12 14 10 12 14 10 12 15 15 15 15 15 15 15 15 15 15	118.7998 239.9630 369.6034 579.6108 841.7321 1021.9535 1098.2331 1231.6886 1305.4640 1398.7941 1490.4287 1794.8727 3081.9629 3141.2796
Rotational Vibrational 38.2 167.5 253.9 380.9 597.5 891.1 1049.8 1185.8 1279.2 1382.0 1432.0 1436.2 3047.2 3106.4 2 400.7 2 400.7 2 400.7 2 400.7 2 400.7 2 400.7 2 400.7 2 400.7 2 400.7 2 400.7 2 400.7 2 400.7 2 400.7 2 400.7 2 400.7 2 400.7 2 400.7 2 400.7 2 400.7 2 400.7 2 400.7 2 400.7 2 400.7 2 400.7 2 400.7 2 400.7 2 400.7 2 400.7 2 400.7 2 400.7 2 400.7 2 400.7 2 400.7 2 400.7 2 400.7 2 400.7 2 400.7 2 400.7 2 400.7 2 400.7 2 400.7 2 400.7 2 400.7 2 400.7 2 400.7 2 400.7 2 400.7 2 400.7 2 400.7 2 400.7 2 400.7 2 400.7 2 400.7 2 400.7 2 400.7 2 400.7 2 400.7 2 400.7 2 400.7 2 400.7 2 400.7 2 400.7 2 400.7 2 400.7 2 400.7 2 400.7 2 400.7 2 400.7 2 400.7 2 400.7 2 400.7 2 400.7 2 400.7 2 400.7 2 400.7 2 400.7 2 400.7 2 400.7 2 400.7 2 400.7 2 400.7 2 400.7 2 400.7 2 400.7 2 400.7 2 400.7 400.7 400.7 400.7 400.7 400.7 400.7 400.7 400.7 400.7 400.7 400.7 400.7 400.7 400.7 400.7 400.7 400.7 400.7 400.7 400.7 400.7 400.7 400.7 400.7 400.7 400.7 400.7 400.7 400.7 400.7 400.7 400.7 400.7 400.7 400.7 400.7 400.7 400.7 400.7 400.7 400.7 400.7 400.7 400.7 400.7 400.7 400.7 400.7 400.7 400.7 400.7 400.7 400.7 400.7 400.7 400.7 400.7 400.7 400.7 400.7 400.7 400.7 400.7 400.7 400.7 400.7 400.7 400.7 400.7 400.7 400.7 400.7 400.7 400.7 400.7 400.7 400.7 400.7 400.7 400.7 400.7 400.7 400.7 400.7 400.7 400.7 400.7 400.7 400.7 400.7 400.7 400.7 400.7 400.7 400.7 400.7 400.7 400.7 400.7 400.7 400.7 400.7 400.7 400.7 400.7 400.7 400.7 400.7 400.7 400.7 400.7 400.7 400.7 400.7 400.7 400.7 400.7 400.7 400.7 400.7 400.7 400.7 400.7 400.7 400.7 400.7 400.7 400.7 400.7 400.7 400.7 400.7 400.7 400.7 400.7 400.7 400.7 400.7 400.7 400.7 400.7 400.7 400.7 400.7 400.7 400.7 400.7 400.7 400.7 400.7 400.7 400.7 400.7 400.7 400.7 400.7 400.7 400.7 400.7 400.7 400.7 400.7 400.7 400.7 400.7 400.7 400.7 400.7 400.7 400.7 400.7 400.7 400.7 400.7 400.7 400.7 400.7 400.7 400.7 400.7 400.7 400.7 400.7 400.7 400.7 400.7 400.7 400.7 400.7 400.7 400.7 400.7 400.7 400.7 400.7 400.7 400.7 400.7 400.7 400.7 400.7 400.7 400.7 400.7 400.7 400.7 400.7 40	constants (GH: harmonic free 2223 9998 9018 8865 8815 .782 1319 9944 2776 0083 9567 2937 3310 0061 507 correction (H: 2CH200.Elpmc correction (Hart: 3C-pVT2)	<pre>2): 4.954186 quencies (cm-1) 60.742 208.762 295.986 471.522 807.284 958.901 1064.511 1209.977 1296.122 1397.403 1465.651 1500.022 3058.833 3109.177 3177.934 artree): -420.721 ree): -420.724 ree): -420.724 ree): -420.724 tree): -421.74 artree): -421.74 artree): -421.74 artree): -421.74 artree): -421.44</pre>	00.9345000 0.9345000 17 13 13 19 19 19 19 10 10 12 17 10 12 17 13 10 12 14 10 12 14 10 12 14 10 12 14 10 12 14 10 12 14 10 12 14 10 12 14 10 12 14 10 12 14 10 12 14 10 12 14 10 12 14 10 12 14 10 12 14 10 12 14 10 12 14 10 12 14 10 12 14 10 12 14 10 12 14 10 12 14 10 12 14 10 12 14 10 12 14 10 12 14 10 12 14 10 12 14 10 12 14 10 12 14 10 12 14 10 12 14 10 12 14 10 12 14 10 12 14 10 12 12 14 10 12 12 14 14 10 12 12 14 12 12 14 14 12 12 14 14 12 12 14 14 12 12 14 14 12 12 14 14 12 12 14 12 12 14 12 12 14 12 12 14 12 12 14 12 12 14 12 12 14 12 12 14 12 12 14 12 12 14 12 12 14 12 15 15 15 15 15 15 15 15 15 15	118.7998 239.9630 369.6034 579.6108 841.7321 1021.9535 1098.2331 1231.6886 1305.4640 1398.7941 1490.4287 1794.8727 3081.9629 3141.2796
Rotational Vibrational 38.2 167.5 253.9 891.1 1049.8 1185.8 1185.8 1279.2 1382.0 1436.2 3047.2 3106.0 3163.4 Zero-point HOCHCCH3CH2 E(CCSD/Aug- E(CCSD/Aug- E(CCSD/Aug- E(CMP3/Aug-O E(PMP3/Aug- E(PMP3/Aug- E(PMP3/Aug- E(PMP3/Aug- E(PMP3/Aug- E(PMP3/Aug- E(PMP3/Aug- E(PMP3/Aug- E(PMP3/Aug- E(PMP3/Aug- E(PMP3/Aug- E(PMP3/Aug- E(PMP3/Aug- E(PMP3/Aug- E(PMP3/Aug- E(PMP3/Aug- E(PMP3/Aug- E(PMP3/Aug- E(PMP3/Aug- E(PMP3/Aug- E(PMP3/Aug- E(PMP3/Aug- E(PMP3/Aug- E(PMP3/Aug- E(PMP3/Aug- E(PMP3/Aug- E(PMP3/Aug- E(PMP3/Aug- E(PMP3/Aug- E(PMP3/Aug- E(PMP3/Aug- E(PMP3/Aug- E(PMP3/Aug- E(PMP3/Aug- E(PMP3/Aug- E(PMP3/Aug- E(PMP3/Aug- E(PMP3/Aug- E(PMP3/Aug- E(PMP3/Aug- E(PMP3/Aug- E(PMP3/Aug- E(PMP3/Aug- E(PMP3/Aug- E(PMP3/Aug- E(PMP3/Aug- E(PMP3/Aug- E(PMP3/Aug- E(PMP3/Aug- E(PMP3/Aug- E(PMP3/Aug- E(PMP3/Aug- E(PMP3/Aug- E(PMP3/Aug- E(PMP3/Aug- E(PMP3/Aug- E(PMP3/Aug- E(PMP3/Aug- E(PMP3/Aug- E(PMP3/Aug- E(PMP3/Aug- E(PMP3/Aug- E(PMP3/Aug- E(PMP3/Aug- E(PMP3/Aug- E(PMP3/Aug- E(PMP3/Aug- E(PMP3/Aug- E(PMP3/Aug- E(PMP3/Aug- E(PMP3/Aug- E(PMP3/Aug- E(PMP3/Aug- E(PMP3/Aug- E(PMP3/Aug- E(PMP3/Aug- E(PMP3/Aug- E(PMP3/Aug- E(PMP3/Aug- E(PMP3/Aug- E(PMP3/Aug- E(PMP3/Aug- E(PMP3/Aug- E(PMP3/Aug- E(PMP3/Aug- E(PMP3/Aug- E(PMP3/Aug- E(PMP3/Aug- E(PMP3/Aug- E(PMP3/Aug- E(PMP3/Aug- E(PMP3/Aug- E(PMP3/Aug- E(PMP3/Aug- E(PMP3/Aug- E(PMP3/Aug- E(PMP3/Aug- E(PMP3/Aug- E(PMP3/Aug- E(PMP3/Aug- E(PMP3/Aug- E(PMP3/Aug- E(PMP3/Aug- E(PMP3/Aug- E(PMP3/Aug- E(PMP3/Aug- E(PMP3/Aug- E(PMP3/Aug- E(PMP3/Aug- E(PMP3/Aug- E(PMP3/Aug- E(PMP3/Aug- E(PMP3/Aug- E(PMP3/Aug- E(PMP3/Aug- E(PMP3/Aug- E(PMP3/Aug- E(PMP3/Aug- E(PMP3/Aug- E(PMP3/Aug- E(PMP3/Aug- E(PMP3/Aug- E(PMP3/Aug- E(PMP3/Aug- E(PMP3/Aug- E(PMP3/Aug- E(PMP3/Aug- E(PMP3/Aug- E(PMP3/Aug- E(PMP3/Aug- E(PMP3/Aug- E(PMP3/Aug- E(PMP3/Aug- E(PMP3/Aug- E(PMP3/Aug- E(PMP3/Aug- E(PMP3/Aug- E(PMP3/Aug- E(PMP3/Aug- E(PMP3/Aug- E(PMP3/Aug- E(PMP3/Aug- E(PMP3/Aug- E(PMP3/Aug- E(PMP3/Aug- E(PMP3/Aug- E(PMP3/Aug- E(PMP3/Aug- E(PMP3/Aug- E(PMP3/Aug- E(PMP3/Aug- E(PMP3/Aug- E(PMP3/Aug- E(PMP3/Aug- E(PMP3/Aug- E(PMP	constants (GH: harmonic free 2223 3998 3018 3865 3815 7.782 3944 2776 0083 39567 2937 3310 0061 5507 correction (H: 2CH200.Elpmc correction (H: 2CH200.Elpmc CC-pVTZ) (Hart: 3C-pVTZ) (Hart: 3	<pre>z): 4.954186 quencies (cm-1) 60.746 208.765 295.986 471.522 807.224 958.901 1064.511 1209.976 1296.126 1397.403 1465.651 1500.022 3058.833 3109.176 3177.934 artree): -420.773 20724 Hartree): -420.7604 tree): -419.1756 artree): -421.44</pre>	00.9345000 0.9345000 17 13 13 19 19 19 19 10 10 12 17 10 10 12 17 10 10 12 14 10 12 14 10 12 14 10 12 14 10 12 14 10 12 15 15 15 15 15 15 15 15 15 15	118.7998 239.9630 369.6034 579.6108 841.7321 1021.9535 1098.2331 1231.6886 1305.4640 1398.7941 1490.4287 1794.8727 3081.9629 3141.2796
Rotational Vibrational 38.2 167.5 253.9 380.9 597.9 891.1 1049.8 1185.8 1279.2 1382.0 1432.0 1436.2 3047.2 3106.0 3163.4 Zero-point HOCHCCH3CH2 E(CCSD/Aug- E(CCSD/Aug- E(CCSD/Aug- E(PMP2/Aug- E(PMP2/Aug- E(PMP2/Aug- E(PMP2/Aug- E(PMP2/Aug- E(PMP2/Aug- E(PMP2/Aug- E(PMP2/Aug- E(PMP2/Aug- E(PMP2/Aug- E(PMP2/Aug- E(PMP2/Aug- E(PMP2/Aug- E(PMP2/Aug- E(PMP2/Aug- E(PMP2/Aug- C) C) Cartesian C C C	constants (GH: harmonic free 2223 9998 9018 8865 1815 7782 1919 9944 2776 0083 9567 2937 310 0061 507 correction (H: 2CH200.Elpmc correction (H: 2CH200.Elpmc CC-pVTZ) (Hart: CC-pVTZ) (Hart:	<pre>2): 4.954186 quencies (cm-1) 60.742 208.765 295.986 471.522 807.284 958.901 1064.511 1209.977 1296.122 1397.403 1465.651 1500.022 3058.833 3109.177 3177.934 artree): -420.721 ree): -420.721 ree): -420.724 tree): -421.74 artree): -419.1754 artree): -421.44 ngs): -0.283437 0.550324 1.038517</pre>	00.0.9345000 0.9345000 01.00 02.00 03.00 04.00 05.00 05.00 05.00 05.00 05.00 05.00 05.00 05.00 05.00 05.00 05.00 05.00 05.00 05.00 05.00 05.00 05.00 05.00 05.00 05.00 05.00 05.00 05.00 05.00 05.00 05.00 05.00 05.00 05.00 05.00 05.00 05.00 05.00 05.00 05.00 05.00 05.00 05.00 05.00 05.00 05.00 05.00 05.00 05.00 05.00 05.00 05.00 05.00 05.00 05.00 05.00 05.00 05.00 05.00 05.00 05.00 05.00 05.00 05.00 05.00 05.00 05.00 05.00 05.00 05.00 05.00 05.00 05.00 05.00 05.00 05.00 05.00 05.00 05.00 05.00 05.00 05.00 05.00 05.00 05.00 05.00 05.00 05.00 05.00 05.00 05.00 05.00 05.00 05.00 05.00 05.00 05.00 05.00 05.00 05.00 05.00 05.00 05.00 05.00 05.00 05.00 05.00 05.00 05.00 05.00 05.00 05.00 05.00 05.00 05.00 05.00 05.00 05.00 05.00 05.00 05.00 05.00 05.00 05.00 05.00 05.00 05.00 05.00 05.00 05.00 05.00 05.00 05.00 05.00 05.00 05.00 05.00 05.00 05.00 05.00 05.00 05.00 05.00 05.00 05.00 05.00 05.00 05.00 05.00 05.00 05.00 05.00 05.00 05.00 05.00 05.00 05.00 05.00 05.00 05.00 05.00 05.00 05.00 05.00 05.00 05.00 05.00 05.00 05.00 05.00 05.00 05.00 05.00 05.00 05.00 05.00 05.00 05.00 05.00 05.00 05.00 05.00 05.00 05.00 05.00 05.00 05.00 05.00 05.00 05.00 05.00 05.00 05.00 05.00 05.00 05.00 05.00 05.00 05.00 05.00 05.00 05.00 05.00 05.00 05.00 05.00 05.00 05.00 05.00 05.00 05.00 05.00 05.00 05.00 05.00 05.00 05.00 05.00 05.00 05.00 05.00 05.00 05.00 05.00 05.00 05.00 05.00 05.00 05.00 05.00 05.00 05.00 05.00 05.00 05.00 05.00 05.00 05.00 05.00 05.00 05.00 05.00 05.00 05.00 05.00 05.00 05.00 05.00 05.00 05.00 05.00 05.00 05.00 05.00 05.00 05.00 05.00 05.00 05.00 05.00 05.00 05.00 05.00 05.00 05.00 05.00 05.00 05.00 05.00 05.00 05.00 05.00 05.00 05.00 05.00 05.00 05.00 05.00 05.00 05.00 05.00 05.00 05.00 05.00 05.00 05.00 05.00 05.00 05.00 05.00	118.7998 239.9630 369.6034 579.6108 841.7321 1021.9535 1098.2331 1231.6886 1305.4640 1398.7941 1490.4287 1794.8727 3081.9629 3141.2796
Rotational Vibrational 38.2 167.5 253.9 891.1 1049.8 1185.8 1279.2 1382.0 1432.0 1432.0 1432.0 1436.3 3163.4 Zero-point HOCHCCH3CH2 E(CCSD/Aug-C E(MP2/Aug-C E(MP2/Aug-C E(MP2/Aug-C E(MP2/Aug-C E(MP2/Aug-C E(MP2/Aug-C E(MP2/Aug-C E(MP2/Aug-C E(MP2/Aug-C E(MP2/Aug-C E(MP2/Aug-C E(MP2/Aug-C E(MP2/Aug-C E(MP2/Aug-C E(MP2/Aug-C E(MP2/Aug-C E(MP2/Aug-C E(MP2/Aug-C E(MP2/Aug-C E(MP2/Aug-C E(MP2/Aug-C E(MP2/Aug-C E(MP2/Aug-C E(MP2/Aug-C E(MP2/Aug-C E(MP2/Aug-C E(MP2/Aug-C E(MP2/Aug-C E(MP2/Aug-C E(MP2/Aug-C E(MP2/Aug-C E(MP2/Aug-C E(MP2/Aug-C E(MP2/Aug-C E(MP2/Aug-C C C C C C C C	constants (GH: harmonic free 2223 3998 3018 3865 3815 7.782 3199 3944 2776 0083 5567 2937 3310 0061 5507 correction (H: 2CH200.Elpmc 	<pre>2): 4.954186 quencies (cm-1) 60.742 208.762 295.986 471.522 807.224 958.901 1064.511 1209.975 1296.122 1397.402 1465.651 1500.022 3058.833 3109.175 3177.934 artree): -420.724 tree): -420.775 20724 ree): -420.776 tree): -420.7210 ree): -420.720 tree): -420.720 tree): -420.720 tree): -420.721 tree): -420.722 tree): -420.721 tree): -421.41 tree): -421.41 tree]: -421.41 tree]: -421.41 tree]</pre>	0.9345000 0.9345000 17 13 13 19 19 19 10 12 11 10 12 14 10 12 14 10 12 14 10 12 14 10 12 14 10 12 14 10 12 14 10 12 14 10 12 14 10 12 14 10 12 14 10 12 14 10 12 14 10 12 14 10 12 14 10 12 14 10 12 14 10 12 14 10 12 14 10 12 14 10 12 14 10 12 14 10 12 14 10 12 14 10 12 14 10 12 14 10 12 14 10 12 14 10 12 14 10 12 14 10 12 14 10 12 14 10 12 14 10 12 14 10 12 14 10 12 14 10 12 14 10 12 14 10 12 14 10 12 14 10 12 14 10 12 14 10 12 14 10 12 14 10 12 14 10 12 14 10 12 14 10 12 14 10 12 14 10 12 14 10 12 14 10 12 14 10 12 14 10 12 14 10 12 14 15 14 14 15 15 15 15 15 15 15 15 15 15	118.7998 239.9630 369.6034 579.6108 841.7321 1021.9535 1098.2331 1231.6886 1305.4640 1398.7941 1490.4287 1794.8727 3081.9629 3141.2796
Rotational Vibrational 38.2 167.5 253.9 380.9 597.9 891.1 1049.8 1185.8 1279.2 1382.0 1432.0 1436.2 3047.2 3106.0 3163.4 Zero-point HOCHCCH3CH2 E(CCSD/Aug- E(CCSD/Aug- E(CCSD/Aug- E(PMP2/Aug- E(PMP2/Aug- E(PMP2/Aug- E(PMP2/Aug- E(PMP2/Aug- E(PMP2/Aug- E(PMP2/Aug- E(PMP2/Aug- E(PMP2/Aug- E(PMP2/Aug- E(PMP2/Aug- E(PMP2/Aug- E(PMP2/Aug- E(PMP2/Aug- E(PMP2/Aug- E(PMP2/Aug- C) C) Cartesian C C C	constants (GH: harmonic free 2223 9998 9018 8865 1815 7782 1919 9944 2776 0083 9567 2937 310 0061 507 correction (H: 2CH200.Elpmc correction (H: 2CH200.Elpmc CC-pVTZ) (Hart: CC-pVTZ) (Hart:	<pre>2): 4.954186 quencies (cm-1) 60.742 208.765 295.986 471.522 807.284 958.901 1064.511 1209.977 1296.122 1397.403 1465.651 1500.022 3058.833 3109.177 3177.934 artree): -420.721 ree): -420.721 ree): -420.724 tree): -421.74 artree): -419.1754 artree): -421.44 ngs): -0.283437 0.550324 1.038517</pre>	00.0.9345000 0.9345000 01.00 02.00 03.00 04.00 05.00 05.00 05.00 05.00 05.00 05.00 05.00 05.00 05.00 05.00 05.00 05.00 05.00 05.00 05.00 05.00 05.00 05.00 05.00 05.00 05.00 05.00 05.00 05.00 05.00 05.00 05.00 05.00 05.00 05.00 05.00 05.00 05.00 05.00 05.00 05.00 05.00 05.00 05.00 05.00 05.00 05.00 05.00 05.00 05.00 05.00 05.00 05.00 05.00 05.00 05.00 05.00 05.00 05.00 05.00 05.00 05.00 05.00 05.00 05.00 05.00 05.00 05.00 05.00 05.00 05.00 05.00 05.00 05.00 05.00 05.00 05.00 05.00 05.00 05.00 05.00 05.00 05.00 05.00 05.00 05.00 05.00 05.00 05.00 05.00 05.00 05.00 05.00 05.00 05.00 05.00 05.00 05.00 05.00 05.00 05.00 05.00 05.00 05.00 05.00 05.00 05.00 05.00 05.00 05.00 05.00 05.00 05.00 05.00 05.00 05.00 05.00 05.00 05.00 05.00 05.00 05.00 05.00 05.00 05.00 05.00 05.00 05.00 05.00 05.00 05.00 05.00 05.00 05.00 05.00 05.00 05.00 05.00 05.00 05.00 05.00 05.00 05.00 05.00 05.00 05.00 05.00 05.00 05.00 05.00 05.00 05.00 05.00 05.00 05.00 05.00 05.00 05.00 05.00 05.00 05.00 05.00 05.00 05.00 05.00 05.00 05.00 05.00 05.00 05.00 05.00 05.00 05.00 05.00 05.00 05.00 05.00 05.00 05.00 05.00 05.00 05.00 05.00 05.00 05.00 05.00 05.00 05.00 05.00 05.00 05.00 05.00 05.00 05.00 05.00 05.00 05.00 05.00 05.00 05.00 05.00 05.00 05.00 05.00 05.00 05.00 05.00 05.00 05.00 05.00 05.00 05.00 05.00 05.00 05.00 05.00 05.00 05.00 05.00 05.00 05.00 05.00 05.00 05.00 05.00 05.00 05.00 05.00 05.00 05.00 05.00 05.00 05.00 05.00 05.00 05.00 05.00 05.00 05.00 05.00 05.00 05.00 05.00 05.00 05.00 05.00 05.00 05.00 05.00 05.00 05.00 05.00 05.00 05.00 05.00 05.00 05.00 05.00 05.00 05.00 05.00 05.00 05.00 05.00 05.00 05.00 05.00 05.00 05.00 05.00 05.00 05.00 05.00 05.00 05.00 05.00 05.00 05.00 05.00 05.00 05.00 05.00 05.00 05.00 05.00 05.00 05.00 05.00 05.00 05.00	118.7998 239.9630 369.6034 579.6108 841.7321 1021.9535 1098.2331 1231.6886 1305.4640 1398.7941 1490.4287 1794.8727 3081.9629 3141.2796
Rotational Vibrational 38.2 167.5 253.9 891.1 1049.8 1185.8 1279.2 1382.0 1432.0 1432.0 1432.0 1432.0 3163.4 Zero-point HOCHCCH3CH2 E(CCSD/Aug-C E(MP2/Aug-C E(MP2/Aug-C E(MP2/Aug-C E(MP2/Aug-C E(MP2/Aug-C E(MP2/Aug-C E(MP2/Aug-C E(MP3/Aug-C E(MP2/Aug-C E(MP3/Aug-C E(MP2/Aug-C E(MP3/Aug-C E(MP3/Aug-C E(MP3/Aug-C E(MP3/Aug-C E(MP3/Aug-C C C C C C C C C C C C C C C C 0 0	constants (GH: harmonic free 2223 3998 3018 3865 3815 7.782 3199 3944 2776 0083 5567 2937 3310 0061 5507 correction (H: 2019 2019 2019 2019 2019 2019 2019 2019	<pre>2): 4.954186 quencies (cm-1) 60.742 208.762 295.986 471.522 807.224 958.901 1064.511 1209.975 1296.122 1397.402 1465.651 1500.022 3058.833 3109.177 3177.934 artree): -420.723 tree): -420.724 tree): -420.724 tree): -420.726 tree): -420.726 tree): -420.726 tree): -420.726 tree): -420.726 tree): -420.726 tree): -420.726 tree): -421.40 mgs): -0.283437 0.550324 1.038517 0.611526 -0.818500 -1.396059 -0.839962</pre>	00 0.9345000 01 0.9345000 01 0.9345000 01 0.9345000 01 0.9 02 0.9 03 0.9 04 0.9	118.7998 239.9630 369.6034 579.6108 841.7321 1021.9535 1098.2331 1231.6886 1305.4640 1398.7941 1490.4287 1794.8727 3081.9629 3141.2796
Rotational Vibrational 38.2 167.5 253.9 891.1 1049.8 1185.8 1179.2 1382.0 1436.2 3047.2 3106.0 3163.4 Zero-point HOCHCCH3CH2 E(CCSD/Aug- E(CCSD/Aug- E(CCSD/Aug- E(CCSD/Aug- E(CCSD/Aug- E(PMP3/Aug- E(PMP3/Aug- E(PMP3/Aug- E(PMP3/Aug- E(PMP3/Aug- E(PMP3/Aug- E(PMP3/Aug- E(PMP3/Aug- E(PMP3/Aug- E(PMP3/Aug- E(PMP3/Aug- E(PMP3/Aug- E(PMP3/Aug- E(PMP3/Aug- E(PMP3/Aug- E(PMP3/Aug- C C C C C C C C C C C C C C C C C C C	constants (GH: harmonic free 2223 3998 3018 3865 3815 .782 3199 3944 2776 0083 30567 20937 3310 0061 5507 correction (H: 2CH200.Elpmc correction (H: 2CH200.Elpmc CC-pVT2) (Hart: CC-pVT2) (Ha	<pre>2): 4.954186 quencies (cm-1) 60.742 208.762 295.986 471.522 807.224 958.901 1064.511 1209.977 1296.126 1397.403 1465.651 1500.022 3058.833 3109.175 3177.934 artree): -420.773 20724 Hartree): -420.773 20724 tree): -420.7721 tree): -420.7721 tree): -420.7721 tree): -420.7721 tree): -420.7721 tree): -420.7721 tree): -420.7721 tree): -420.762 tree): -421.742 tree): -421.742 tree</pre>	00 0.9345000 17 17 13 19 19 19 10 10 10 10 10 10 10 10 10 10	118.7998 239.9630 369.6034 579.6108 841.7321 1021.9535 1098.2331 1231.6886 1305.4640 1398.7941 1490.4287 1794.8727 3081.9629 3141.2796
Rotational Vibrational 38.2 167.5 253.9 891.1 1049.8 1185.8 1279.2 1382.0 1432.0 1432.0 1432.0 1432.0 3163.4 Zero-point HOCHCCH3CH2 E(CCSD/Aug-C E(MP2/Aug-C E(MP2/Aug-C E(MP2/Aug-C E(MP2/Aug-C E(MP2/Aug-C E(MP2/Aug-C E(MP2/Aug-C E(MP3/Aug-C E(MP2/Aug-C E(MP3/Aug-C E(MP2/Aug-C E(MP3/Aug-C E(MP3/Aug-C E(MP3/Aug-C E(MP3/Aug-C E(MP3/Aug-C C C C C C C C C C C C C C C C 0 0	constants (GH: harmonic free 2223 3998 3018 3865 3815 7.782 3199 3944 2776 0083 5567 2937 3310 0061 5507 correction (H: 2019 2019 2019 2019 2019 2019 2019 2019	<pre>2): 4.954186 quencies (cm-1) 60.742 208.762 295.986 471.522 807.224 958.901 1064.511 1209.975 1296.122 1397.402 1465.651 1500.022 3058.833 3109.177 3177.934 artree): -420.723 tree): -420.724 tree): -420.724 tree): -420.726 tree): -420.726 tree): -420.726 tree): -420.726 tree): -420.726 tree): -420.726 tree): -420.726 tree): -421.40 mgs): -0.283437 0.550324 1.038517 0.611526 -0.818500 -1.396059 -0.839962</pre>	00 0.9345000 01 0.9345000 01 0.9345000 01 0.9345000 01 0.9 02 0.9 03 0.9 04 0.9	118.7998 239.9630 369.6034 579.6108 841.7321 1021.9535 1098.2331 1231.6886 1305.4640 1398.7941 1490.4287 1794.8727 3081.9629 3141.2796
Rotational Vibrational Vibrational 38.2 167.5 253.9 891.1 1049.8 1185.8 1279.2 1382.0 1436.2 3047.2 3106.0 3163.4 Zero-point HOCHCCH3CH2 E(CCSD/Aug- CE(CSD/Aug- CE(CSD/Aug- CE(PM3/Aug-CE(PM3/Aug- CE(PM3/Aug-CE) CE(PM3/Aug-CE) CE(PM3/Aug-CE) CE(PM3/Aug-CE) CE(PM3/Aug-CE) CE(PM3/Aug-CE) CE(PM3/Aug-CE) CE(PM3/Aug-CE) CE(PM3/Aug-CE) CE(PM3/Aug-CE) CE(PM3/Aug-CE) CE(PM3/Aug-CE) CE(PM3/Aug-CE) CE(PM3/Aug-CE) CE(PM3/Aug-CE) CE(PM3/Aug-CE) CE(PM3/Aug-CE) CE(PM3/Aug-CE) CE) CCSD/CE) CCSD/CE) CCSD/CE) CCSD/CE) CCSD/CE) CCSD/CE) CCSD/CE) CCSD/CE) CCSD/CE) CCSD/CE) CCSD/CE) CCSD/CE) CCSD/CE) CCSD/CE) CCSD/CE) CCSD/CE) CCSD/CE) CCSD/CE) CCSD/CE) CCSD/CE) CCSD/CE) CCSD/CE) CCSD/CE) CCSD/CE) CCSD/CE) CCSD/CE) CCSD/CE) CCSD/CE) CCSD/CE) CCSD/CE) CCSD/CE) CCSD/CE) CCSD/CE) CCSD/CE) CCSD/CE) CCSD/CE) CCSD/CE) CCSD/CE) CCSD/CE) CCSD/CE) CCSD/CE) CCSD/CE) CCSD/CE) CCSD/CE) CCSD/CE) CCSD/CE) CCSD/CE) CCSD/CE) CCSD/CE) CCSD/CE) CCSD/CE) CCSD/CE) CCSD/CE) CCSD/CE) CCSD/CE) CCSD/CE) CCSD/CE) CCSD/CE) CCSD/CE) CCSD/CE) CCSD/CE) CCSD/CE) CCSD/CE) CCSD/CE) CCSD/CE) CCSD/CE) CCSD/CE) CCSD/CE) CCSD/CE) CCSD/CE) CCSD/CE) CCSD/CE) CCSD/CE) CCSD/CE) CCSD/CE) CCSD/CE) CCSD/CE) CCSD/CE) CCSD/CE) CCSD/CE) CCSD/CE) CCSD/CE) CCSD/CE) CCSD/CE) CCSD/CE) CCSD/CE) CCSD/CE) CCSD/CE) CCSD/CE) CCSD/CE) CCSD/CE) CCSD/CE) CCSD/CE) CCSD/CE) CCSD/CE) CCSD/CE) CCSD/CE) CCSD/CE) CCSD/CE) CCSD/CE) CCSD/CE) CCSD/CE) CCSD/CE) CCSD/CE) CCSD/CE) CCSD/CE) CCSD/CE) CCSD/CE) CCSD/CE) CCSD/CE) CCSD/CE) CCSD/CE) CCSD/CE) CCSD/CE) CCSD/CE) CCSD/CE) CCSD/CE) CCSD/CE) CCSD/CE) CCSD/CE) CCSD/CE) CCSD/CE) CCSD/CE) CCSD/CE) CCSD/CE) CCSD/CE) CCSD/CE) CCSD/CE) CCSD/CE) CCSD/CE) CCSD/CE) CCSD/CE) CCSD/CE) CCSD/CE) CCSD/CE) CCSD/CE) CCSD/CE) CCSD/CE) CCSD/CE) CCSD/CE) CCSD/CE) CCSD/CE) CCSD/CE) CCSD/CE) CCSD/CE) CCSD/CE) CCSD/CE) CCSD/CE) CCSD/CE) CCSD/CE) CCSD/CE) CCSD/CE) CCSD/CE) CCSD/CE) CCSD/CE) CCSD/CE) CCSD/CE) CCSD/CE) CCSD/CE) CCSD/CE) CCSD/CE) CCSD/CE) CCSD/CE) CCSD/CE) CCSD/CE) CCSD/CE) CCSD/CE) CCSD/CE) CCSD/CE) CCSD/CE) CCSD/CE) CCSD/CE) CCSD/CE) CCSD/CE) CCSD/CE) C	constants (GH: harmonic free 2223 3998 3018 3865 3815 7.782 3199 3944 7.776 0.083 30567 7.776 0.083 30567 7.776 0.083 30567 7.776 0.083 30567 7.776 0.083 30567 7.777 0.083 30567 7.777 0.083 30567 7.777 0.083 30567 7.777 0.083 0.001 1.507 7.001 1.001 1.001 1.001 1.001 1.001 1.001 1.001 1.001 1.001 1.001 1.001 1.001 1.001 1.001 1.001 1.001 1.001 1.001 1.001 1.001 1.001 1.001 1.001 1.001 1.001 1.001 1.001 1.001 1.001 1.001 1.001 1.001 1.001 1.001 1.001 1.001 1.001 1.001 1.001 1.001 1.001 1.001 1.001 1.001 1.001 1.001 1.001 1.001 1.001 1.001 1.001 1.001 1.001 1.001 1.001 1.001 1.001 1.001 1.001 1.001 1.001 1.001 1.001 1.001 1.001 1.001 1.001 1.001 1.001 1.001 1.001 1.001 1.001 1.001 1.001 1.001 1.001 1.001 1.001 1.001 1.001 1.001 1.001 1.001 1.001 1.001 1.001 1.001 1.001 1.001 1.001 1.001 1.001 1.001 1.001 1.001 1.001 1.001 1.001 1.001 1.001 1.001 1.001 1.001 1.001 1.001 1.001 1.001 1.001 1.001 1.001 1.001 1.001 1.001 1.001 1.001 1.001 1.001 1.001 1.001 1.001 1.001 1.001 1.001 1.001 1.001 1.001 1.001 1.001 1.001 1.001 1.001 1.001 1.001 1.001 1.001 1.001 1.001 1.001 1.001 1.001 1.001 1.001 1.001 1.001 1.001 1.001 1.001 1.001 1.001 1.001 1.001 1.001 1.001 1.001 1.001 1.001 1.001 1.001 1.001 1.001 1.001 1.001 1.001 1.001 1.001 1.001 1.001 1.001 1.001 1.001 1.001 1.001 1.001 1.001 1.001 1.001 1.001 1.001 1.001 1.001 1.001 1.001 1.001 1.001 1.001 1.001 1.001 1.001 1.001 1.001 1.001 1.001 1.001 1.001 1.001 1.001 1.001 1.001 1.001 1.001 1.001 1.001 1.001 1.001 1.001 1.001 1.001 1.001 1.001 1.001 1.001 1.001 1.001 1.001000 1.001 1.001 1.001 1.001 1.001 1.001 1.001 1.001 1.001 1.001 1.001 1.001 1.001 1.001 1.001 1.001 1.001 1.001 1.001 1.001 1.001 1.001 1.001 1.001 1.001 1.001 1.001 1.001 1.001 1.001 1.001 1.001 1.001 1.001 1.001 1.001 1.001 1.001 1.001 1.001 1.001 1.001 1.001 1.001 1.001 1.001 1.001 1.001 1.001 1.001 1.001 1.001 1.001 1.001 1.001 1.001 1.001 1.001 1.001 1.001 1.001 1.001 1.001 1.001 1.001 1.001 1.001 1.001 1.001 1.001 1.001 1.001 1.001 1.001 1.001 1.001 1.001 1.001 1.001 1.001 1.001 1.001 1.001 1.001 1.000	<pre>2): 4.954186 quencies (cm-1) 60.742 208.762 295.986 471.522 807.284 958.901 1064.511 1209.976 1296.126 1397.403 1465.651 1500.026 3058.833 3109.176 3177.934 artree): -420.773 20724 ree): -420.773 20724 ree): -420.7721 ree): -420.7721 ree]: -420.7721</pre>	00 0.9345000 17 17 13 13 19 19 19 10 10 10 10 10 10 10 10 10 10	118.7998 239.9630 369.6034 579.6108 841.7321 1021.9535 1098.2331 1231.6886 1305.4640 1398.7941 1490.4287 1794.8727 3081.9629 3141.2796
Rotational Vibrational Vibrational 38.2 167.5 253.9 891.1 1049.8 1185.8 1279.2 1382.0 1432.0 1432.0 1432.0 1436.3 3163.4 Zero-point HOCHCCH3CH2 E(CCSD/Aug-C E(MP2/Aug-C E(MP2/Aug-C E(MP3/Aug-C E(MP3/Aug-C E(MP3/Aug-C E(MP3/Aug-C E(MP3/Aug-C E(MP3/Aug-C E(MP3/Aug-C E(MP3/Aug-C E(MP3/Aug-C E(MP3/Aug-C E(MP3/Aug-C E(MP3/Aug-C E(MP3/Aug-C E(MP3/Aug-C C C C C C C C C C C C C C C C C C C C	constants (GH: harmonic free 2223 9998 9018 8865 8815 7782 9199 9944 2776 9083 9567 9377 9310 9061 507 correction (H: 2CH200.Elpmc correction (H: 2CH200.Elpmc CC-pVTZ) (Hart: CC-pVTZ) (Hart:	<pre>2): 4.954186 quencies (cm-1) 60.742 208.762 295.986 471.522 807.284 958.901 1064.511 1209.976 1296.122 1397.403 1465.651 1500.022 3058.833 3109.177 3177.934 artree): -420.720 tree): -420.721 tree): -420.724 tree): -421.74 artree): -421.74 artree): -421.74 artree): -420.725 tree): -419.1754 artree): -421.44 tree): -419.1754 artree): -423.725 tree): -419.1754 artree): -423.725 tree): -419.1754 artree): -423.725 tree): -419.1754 artree): -423.725 tree): -425.755 tree): -425.755 tree): -425.755 tree): -425.755 tree): -425.755 tree): -425.755 tree): -</pre>	00.0.9345000 0.9345000 0.9345000 0.9345000 0.99 0.99 0.99 0.99 0.99 0.99 0.99 0.99 0.99 0.99 0.99 0.99 0.99 0.99 0.99 0.99 0.99 0.99 0.99 0.99 0.99 0.99 0.99 0.99 0.99 0.99 0.99 0.99 0.99 0.99 0.99 0.99 0.99 0.99 0.99 0.99 0.99 0.99 0.99 0.99 0.99 0.99 0.99 0.99 0.99 0.99 0.99 0.99 0.99 0.99 0.99 0.99 0.99 0.99 0.99 0.99 0.99 0.99 0.99 0.99 0.99 0.99 0.99 0.99 0.99 0.99 0.99 0.99 0.99 0.99 0.99 0.99 0.99 0.99 0.99 0.99 0.99 0.99 0.99 0.99 0.99 0.99 0.99 0.99 0.99 0.99 0.99 0.99 0.99 0.99 0.99 0.99 0.99 0.99 0.99 0.99 0.99 0.99 0.99 0.99 0.99 0.99 0.99 0.99 0.99 0.99 0.99 0.99 0.99 0.99 0.99 0.99 0.99 0.99 0.99 0.99 0.99 0.99 0.99 0.99 0.99 0.99 0.99 0.99 0.99 0.99 0.99 0.99 0.99 0.99 0.99 0.99 0.99 0.99 0.99 0.99 0.99 0.99 0.99 0.99 0.99 0.99 0.99 0.99 0.99 0.99 0.99 0.99 0.99 0.99 0.99 0.99 0.99 0.99 0.99 0.99 0.99 0.99 0.99 0.99 0.99 0.99 0.99 0.99 0.99 0.99 0.99 0.99 0.99 0.99 0.99 0.99 0.99 0.99 0.99 0.99 0.99 0.99 0.99 0.99 0.99 0.99 0.99 0.99 0.99 0.99 0.99 0.99 0.99 0.99 0.99 0.99 0.99 0.99 0.99 0.99 0.99 0.99 0.99 0.99 0.99 0.99 0.99 0.99 0.99 0.99 0.99 0.99 0.99 0.99 0.99 0.99 0.99 0.99 0.99 0.99 0.99 0.99 0.99 0.99 0.99 0.99 0.99 0.99 0.99 0.99 0.99 0.99 0.99 0.99 0.99 0.99 0.99 0.99 0.99 0.99 0.99 0.99 0.99 0.99 0.99 0.99 0.99 0.99 0.99 0.99 0.99 0.99 0.99 0.99 0.99 0.99 0.99 0.99 0.99 0.99 0.99 0.99 0.99 0.99 0.99 0.99 0.99 0.99 0.99 0.99 0.99 0.99 0.99 0.99 0.99 0.99 0.99 0.99 0.99 0.99 0.99 0.99 0.99 0.99 0.99 0.99 0.99 0.99 0.99 0.99 0.99 0.99 0.99 0.99 0.99 0.99 0.99 0.99 0.99 0.99 0.99 0.99 0.99 0.99 0.99 0.99 0.99 0.99 0.99 0.99 0.99 0.99 0.99 0.99 0.99 0.99 0.99 0.99 0.99 0.99 0.99 0.99 0.99 0.99 0.99 0.99 0.99 0.99 0.99 0.99 0.99 0.99 0.99 0.99 0.99 0.99 0.99 0	118.7998 239.9630 369.6034 579.6108 841.7321 1021.9535 1098.2331 1231.6886 1305.4640 1398.7941 1490.4287 1794.8727 3081.9629 3141.2796
Rotational Vibrational 38:2 167:5 253:8 380:9 597:9 891.1 1049:8 1185:8 1279:2 1382:0 1436:2 3047:2 3106:0 3163:4 Zero-point HOCHCCH3CH2 E(CCSD/Aug- T1 dia E(MP2/Aug-0 E(MP3/Aug-0 E(MP3/Aug-0 E(MP4/Aug-0 E(MP4/Aug-0 E(MP4/Aug-0 E(MP4/Aug-0 E(MP4/Aug-0 E(MP4/Aug-0 E(MP4/Aug-0 E(MP4/Aug-0 E(MP4/Aug-0 E(MP4/Aug-0 E(MP4/Aug-0 E(MP4/Aug-0 E(MP4/Aug-0 E(MP4/Aug-0 E(MP4/Aug-0 E(MP4/Aug-0 E(MP4/Aug-0 E(MP4/Aug-0 E(MP4/Aug-0 E(MP4/Aug-0 E(MP4/Aug-0 E(MP4/Aug-0 E(MP4/Aug-0 E(MP4/Aug-0 E(MP4/Aug-0 E(MP4/Aug-0 E(MP4/Aug-0 E(MP4/Aug-0 E(MP4/Aug-0 E)(MP4/Aug-0 E)(MP4/Aug-0 E)(MP4/Aug-0 E)(MP4/Aug-0 E)(MP4/Aug-0 E)(MP4/Aug-0 E)(MP4/Aug-0 E)(MP4/Aug-0 E)(MP4/Aug-0 E)(MP4/Aug-0 E)(MP4/Aug-0 E)(MP4/Aug-0 E)(MP4/Aug-0 E)(MP4/Aug-0 E)(MP4/Aug-0 E)(MP4/Aug-0 E)(MP4/Aug-0 E)(MP4/Aug-0 E)(MP4/Aug-0 E)(MP4/Aug-0 E)(MP4/Aug-0 E)(MP4/Aug-0 E)(MP4/Aug-0 E)(MP4/Aug-0 E)(MP4/Aug-0 E)(MP4/Aug-0 E)(MP4/Aug-0 E)(MP4/Aug-0 E)(MP4/Aug-0 E)(MP4/Aug-0 E)(MP4/Aug-0 E)(MP4/Aug-0 E)(MP4/Aug-0 E)(MP4/Aug-0 E)(MP4/Aug-0 E)(MP4/Aug-0 E)(MP4/Aug-0 E)(MP4/Aug-0 E)(MP4/Aug-0 E)(MP4/Aug-0 E)(MP4/Aug-0 E)(MP4/Aug-0 E)(MP4/Aug-0 E)(MP4/Aug-0 E)(MP4/Aug-0 E)(MP4/Aug-0 E)(MP4/Aug-0 E)(MP4/Aug-0 E)(MP4/Aug-0 E)(MP4/Aug-0 E)(MP4/Aug-0 E)(MP4/Aug-0 E)(MP4/Aug-0 E)(MP4/Aug-0 E)(MP4/Aug-0 E)(MP4/Aug-0 E)(MP4/Aug-0 E)(MP4/Aug-0 E)(MP4/Aug-0 E)(MP4/Aug-0 E)(MP4/Aug-0 E)(MP4/Aug-0 C)(C)(MP4/Aug-0 C)(C)(MP4/Aug-0 C)(C)(MP4/Aug-0 C)(C)(MP4/Aug-0 C)(C)(MP4/Aug-0 C)(C)(MP4/Aug-0 C)(C)(MP4/Aug-0 C)(C)(MP4/Aug-0 C)(C)(MP4/Aug-0 C)(C)(C)(MP4/Aug-0 C)(C)(C)(MP4/Aug-0 C)(C)(C)(MP4/Aug-0 C)(C)(C)(MP4/Aug-0 C)(C)(C)(MP4/Aug-0 C)(C)(C)(MP4/Aug-0 C)(C)(C)(MP4/Aug-0 C)(C)(C)(C)(MP4/Aug-0 C)(C)(C)(C)(C)(C)(C)(C)(C)(C)(C)(C)(C)(C	constants (GH: harmonic free 2223 3998 3018 3865 3815 7.782 3199 3944 7.776 0.083 30567 7.776 0.083 30567 7.776 0.083 30567 7.776 0.083 30567 7.776 0.083 30567 7.777 0.083 30567 7.777 0.083 30567 7.777 0.083 30567 7.777 0.083 0.001 1.507 7.001 1.001 1.001 1.001 1.001 1.001 1.001 1.001 1.001 1.001 1.001 1.001 1.001 1.001 1.001 1.001 1.001 1.001 1.001 1.001 1.001 1.001 1.001 1.001 1.001 1.001 1.001 1.001 1.001 1.001 1.001 1.001 1.001 1.001 1.001 1.001 1.001 1.001 1.001 1.001 1.001 1.001 1.001 1.001 1.001 1.001 1.001 1.001 1.001 1.001 1.001 1.001 1.001 1.001 1.001 1.001 1.001 1.001 1.001 1.001 1.001 1.001 1.001 1.001 1.001 1.001 1.001 1.001 1.001 1.001 1.001 1.001 1.001 1.001 1.001 1.001 1.001 1.001 1.001 1.001 1.001 1.001 1.001 1.001 1.001 1.001 1.001 1.001 1.001 1.001 1.001 1.001 1.001 1.001 1.001 1.001 1.001 1.001 1.001 1.001 1.001 1.001 1.001 1.001 1.001 1.001 1.001 1.001 1.001 1.001 1.001 1.001 1.001 1.001 1.001 1.001 1.001 1.001 1.001 1.001 1.001 1.001 1.001 1.001 1.001 1.001 1.001 1.001 1.001 1.001 1.001 1.001 1.001 1.001 1.001 1.001 1.001 1.001 1.001 1.001 1.001 1.001 1.001 1.001 1.001 1.001 1.001 1.001 1.001 1.001 1.001 1.001 1.001 1.001 1.001 1.001 1.001 1.001 1.001 1.001 1.001 1.001 1.001 1.001 1.001 1.001 1.001 1.001 1.001 1.001 1.001 1.001 1.001 1.001 1.001 1.001 1.001 1.001 1.001 1.001 1.001 1.001 1.001 1.001 1.001 1.001 1.001 1.001 1.001 1.001 1.001 1.001 1.001 1.001 1.001 1.001 1.001 1.001 1.001 1.001 1.001 1.001 1.001 1.001 1.001 1.001 1.001 1.001 1.001 1.001 1.001 1.001 1.001 1.001 1.001 1.001000 1.001 1.001 1.001 1.001 1.001 1.001 1.001 1.001 1.001 1.001 1.001 1.001 1.001 1.001 1.001 1.001 1.001 1.001 1.001 1.001 1.001 1.001 1.001 1.001 1.001 1.001 1.001 1.001 1.001 1.001 1.001 1.001 1.001 1.001 1.001 1.001 1.001 1.001 1.001 1.001 1.001 1.001 1.001 1.001 1.001 1.001 1.001 1.001 1.001 1.001 1.001 1.001 1.001 1.001 1.001 1.001 1.001 1.001 1.001 1.001 1.001 1.001 1.001 1.001 1.001 1.001 1.001 1.001 1.001 1.001 1.001 1.001 1.001 1.001 1.001 1.001 1.001 1.001 1.001 1.001 1.001 1.001 1.001 1.001 1.000	<pre>2): 4.954186 quencies (cm-1) 60.742 208.762 295.986 471.522 807.284 958.901 1064.511 1209.976 1296.126 1397.403 1465.651 1500.026 3058.833 3109.176 3177.934 artree): -420.773 20724 ree): -420.773 20724 ree): -420.7721 ree): -420.7721 ree]: -420.7721</pre>	00 0.9345000 17 17 13 13 19 19 19 10 10 10 10 10 10 10 10 10 10	118.7998 239.9630 369.6034 579.6108 841.7321 1021.9535 1098.2331 1231.6886 1305.4640 1398.7941 1490.4287 1794.8727 3081.9629 3141.2796

		1.023448		
Н	-0.519904	2.022190	1.415556	
Rotational	constants (GH	z): 3.0806800	1.3277200	1.2131600
Vibrationa	l harmonic fre	quencies (cm-1):		
63.	9862	104.7020		108.6729
122.	1413	201.4260		273.4201
300.	7804	361.7789		395.4514
458.	0915	513.3197		555.9277
598.	5636	800.0066		863.5417
918.	9867	962.5085		1003.3209
1035.	1931	1053.7956		1078.6200
1184.	2846	1224.9307		1237.2872
1246.	1949	1314.7995		1323.2196
1372.	5476	1393.5532		1406.8474
1425.	4227	1469.2816		1484.0931
1495.	6961	1505.2614		1772.5644
3040.	6819	3046.7273		3093.4939
3107.	1019	3108.7996		3113.8965
3154.	7250	3216.3431		3873.0163
Zero-point	correction (H	artree): 0.139845		

HOCHCCH3CH2CH2O0.Elpmt

E(UM062X/Aug-CC-pVTZ) (Hartree): -421.45177275 Electronic state : 2-A Cartesian coordinates (Angs):

Cartesian	coordinates	(Angs):		
С	-1.510210	-0.336826	-0.690902	
С	-0.683259	0.546226	-0.145920	
С	0.539959	0.977063	-0.898706	
С	1.847651	0.597746	-0.214740	
0	2.000095	-0.831905	-0.179810	
0	1.380285	-1.354796	0.837605	
0	-2.640887	-0.764850	-0.055396	
н	-1.323918	-0.761340	-1.671016	
С	-0.911633	1.122466	1.218494	
н	0.541037	0.556366	-1.905497	
Н	0.548957	2.066978	-1.003651	
н	2.705532	0.954743	-0.781869	
н	1.899584	0.958318	0.811076	
н	-3.092511	-1.415167	-0.594411	
н	-0.205936	0.698501	1.936264	
н	-1.917224	0.908862	1.570994	
н	-0.766517	2.205095	1.209553	
Rotationa	l constants	(GHz): 3.1009500	1.3187700	1.1980700
Vibration	al harmonic f	requencies (cm-1):		
57	.1189	93.4475		104.6185
131	.9094	219.1160		232.0021
276	.1121	311.2246		387.5974
438	.8327	494.0006		557.1893
600	.1569	807.2122		858.7543
894	.0112	961.8466		999.8902
1036	.6439	1062.5751		1080.2574
1193	.8357	1210.0610		1235.1229
1248	.8211	1303.8493		1319.1174
1375	.2739	1390.0143		1398.2793
1430	.4524	1469.6591		1486.2454
1489	0790	1504,9210		1796.2725
3041	.9760			
0400	.9251	3050.8094		3095.6879
3102				3095.6879 3157.8622
	.9251	3050.8094		

Zero-point correction (Hartree): 0.139594

HOCHCCH3CH2CH2OO.Elppc

E(UM062X/Aug-CC-pVTZ) (Hartree): -421.45195093

Electronic	state : 2-	Α		
Cartesian	coordinates	(Angs):		
C	1.459781	-0.776614	0.420568	
C	0.809440	0.376741	0.306445	
С	-0.482178	0.573410	1.045944	
С	-1.666117	0.819506	0.124995	
0	-1.850534	-0.277332	-0.795413	
0	-2.187652	-1.364440	-0.172854	
0	2.617064	-1.127776	-0.198308	
Н	1.098108	-1.575173	1.054509	
C	1.280687	1.502085	-0.571500	
Н	-0.703645	-0.293698	1.667310	
Н	-0.414759	1.443134	1.707674	
Н	-2.593160	0.935477	0.684486	
H	-1.513927	1.681988	-0.522449	
Н	2.881434	-0.442781	-0.818407	
Н	0.815043	1.470810	-1.560068	
Н	2.362349	1.500720	-0.714819	
Н	1.027859	2.465136	-0.124337	
		(GHz): 3.1403500		1.0636500
Vibrationa	l harmonic	frequencies (cm-1):		
	8765	52.5879		118.8400
127.	2007	205.7481		263.7766
	9698	348.2542		391.2698
454.	1732	509.8571		554.3828
615.	8995	799.6879		843.0226
929.		956.6517		993.0827
1035.	7560	1052.2483		1089.8522

1182.5724	1223.8758		1230.1082
1265.2094	1299.6920		1317.9795
1377.4525	1396.8678		1410.5049
1426.5641 1496.9209	1472.3962 1505.0832		1486.1949 1778.0527
3041.6380	3043.2119		3093.3491
3098.9139	3114.6308		3121.5831
3151.6504	3215.2843		3874.0553
Zero-point correction (Hart:	ree): 0.13966	5	
HOCHCCH3CH2CH2OO.Elppt			
E(CCSD(T)/Aug-CC-pVTZ) (Har	tree): -420.8	4385432	
E(CCSD/Aug-CC-pVTZ) (Hartree			
T1 diagnostic: 0.0205	73		
E(MP2/Aug-CC-pVTZ) (Hartree E(MP3/Aug-CC-pVTZ) (Hartree	): -420.72095	663	
E(PMP2/Aug-CC-pVTZ) (Hartree	e): -420.7241	1407	
E(PMP3/Aug-CC-pVTZ) (Hartree E(PUHF/Aug-CC-pVTZ) (Hartree	(-420.7023)	5719	
E(UHF/Aug-CC-pVTZ) (Hartree)			
E(UM062X/Aug-CC-pVTZ) (Hart:			
Electronic state : 2-A			
Cartesian coordinates (Angs)			
	0.761649	0.387917	
	0.406145 0.617197	0.287379 1.011743	
	0.827860	0.080720	
	0.311367	-0.786966	
0 -2.193385 -	1.369017	-0.113317	
	1.019542	-0.254484	
	1.570406 1.528230	0.984909 -0.552156	
	1.528230 0.230656	-0.552156 1.658873	
	1.506181	1.647335	
	0.971458	0.635324	
	1.658184	-0.605961	
	1.912333	-0.060989	
	1.673752	-1.449666	
	1.329288 2.467235	-0.871014 0.005707	
Rotational constants (GHz):			1.0540300
Vibrational harmonic freque			
26.7941	45.7261		108.2875
130.5170	215.3615		233.3374
275.5859 433.3619	299.0623 493.0776		385.1109 557.0090
615.4538	807.4477		840.0362
902.1129	957.7869		984.3953
1035.1859	1063.0966		1089.2179
1192.4548	1208.3106		1233.7179
1266.7916	1301.9615		1305.5584
1381.0377 1430.7164	1389.3788 1471.4674		1401.8280 1487.7331
1490.5883	1502.7339		1800.3064
3046.1368	3048.2779		3093.5697
3097.0945	3117.7039		3155.1559
3161.9043	3180.8921		3921.9245
Zero-point correction (Hart:	ree): 0.13939	0	
HOCHCCH3CH2CH2O0.Elptc			
E(UM062X/Aug-CC-pVTZ) (Hart:	ree): -421.45	093535	
Electronic state : 2-A			
Cartesian coordinates (Angs)		0 547000	
	0.587870 0.407847	-0.547802 -0.192202	
	0.773116	-1.068863	
C 1.585035	0.661313	-0.362510	
	0.724568	-0.010541	
	0.884493	0.700195	
	1.055815 1.138501	0.136247 -1.467638	
	1.192064	1.078120	
	0.147565	-1.962174	
Н 0.157778	1.811407	-1.403676	
	0.956359	-1.002489	
	1.237491	0.561719	
	0.611774 0.806120	0.985637 1.885350	
	1.195651	1.433353	
	2.235865	0.922256	
Rotational constants (GHz):		1.0522800	0.9883000
Vibrational harmonic freque			05 0444
41.6818 122.1272	55.6782 225.6290		95.2414 255.4193
298.1443	341.1793		386.6297
405.9443	500.7129		568.1586
599.1119	800.1281		838.2699
929.8089	959.6360		1024.2254
1049.3828 1181.2537	1067.1277 1223.4907		1077.5407
1276.1074	1223.4907		1231.4619 1318.4225

1428	.6500	1394.116		1412.8135
	.7162	1508.951		1777.2567
	.4882	3044.813		3085.8243
3100	.1926	3108.834	9	3116.2341
	.7489	3215.373		3874.7341
Zero-poin	t correction	(Hartree): 0.1395	0/1	
носноснае	H2CH200.Elptt			
E(UM062X/	Aug-CC-pVTZ)	(Hartree): -421.4	5062207	
	c state : 2-A			
	coordinates	(Angs):		
C	1.687998	-0.618795 0.416456 0.749108	0.492881	
C C	-0.259700	0.416456 0.749108	0.192925 1.067999	
c	-1.591353	0.659142	0.349459	
O			-0.011109	
0	-2.887151	-0.723348 -0.874508 -0.965716 -1.242616 1.278087 0.095656	-0.704725	
0	2.769767	-0.965716	-0.266504	
Н	1.492458	-1.242616	-0.200304 1.357736 -1.009050 1.941473	
C	1.163201	1.278087	-1.009050	
H H	-0.285528 -0.170140	1 775429	1.9414/3	
Н		0.956840	0 985921	
н	-2.423692 -1.613993	1.241844	-0.570464	
Н	3.198522	-1.736052	0.107991	
Н	2.139415	0.095656 1.775429 0.956840 1.241844 -1.736052 1.075352	-1.441349	
Н		2.335820	-0.741319	
Н		2.335820 1.102318		
		GHz): 3.457710		0.9739700
		requencies (cm-1)		05 1150
	.8590 .4504	56.309 229.998		95.1152 233.0775
	.8611	229.998		379.0604
	.0224	473.307		569.5506
	.1604	808.727		835.2397
	.7905	959.891		1022.4905
1052	.1236	1073.037	0	1076.6099
1189	.3981	1207.279	94	1234.9150
	.3578	1297.368		1306.2990
	.6717	1387.514		1402.9185
	.2372	1469.485		1490.7696
	.0623 .6909	1509.591 3049.055		1800.9719 3088.0839
	.1853	3103.745		3144.0555
3031	.8549	3181.666		3920.9978
3161				
		(Hartree): 0.1393		
Zero-poin		(Hartree): 0.1393		
Zero-poin HOCHCCH3C	t correction H2CH2OO.Eltmo	(Hartree): 0.1393	309	
Zero-poin HOCHCCH3C E(UM062X/	t correction H2CH2OO.Eltmo Aug-CC-pVTZ)	(Hartree): 0.1393 (Hartree): -421.4	309	
Zero-poin HOCHCCH3C E(UM062X/ Electroni	t correction H2CH200.Eltmc Aug-CC-pVTZ) c state : 2-A	(Hartree): 0.1393 (Hartree): -421.4	309	
Zero-poin HOCHCCH3C E(UM062X/ Electroni Cartesian	t correction H2CH200.Eltmc Aug-CC-pVTZ) c state : 2-A coordinates	(Hartree): 0.1393 (Hartree): -421.4 (Angs):	109 15164869	
Zero-poin HOCHCCH3C E(UM062X/ Electroni Cartesian C	t correction H2CH200.Eltmc Aug-CC-pVTZ) c state : 2-A coordinates 1.811935	(Hartree): 0.1393 (Hartree): -421.4 (Angs): -0.907621	09 15164869 0.071422	
Zero-poin HOCHCCH3C E(UM062X/ Electroni Cartesian	t correction H2CH200.Eltmc Aug-CC-pVTZ) c state : 2-A coordinates	(Hartree): 0.1393 (Hartree): -421.4 (Angs): -0.907621 0.151265	109 15164869	
Zero-poin HOCHCCH3C E(UM062X/ Electroni Cartesian C C	t correction H2CH200.Eltmc Aug-CC-pVTZ) c state : 2-A coordinates 1.811935 1.027333 -0.414545 -1.339242	(Hartree): 0.1393 (Hartree): -421.4 (Angs): -0.907621 0.151265 -0.040563 0.420047	0.071422 0.247118 0.622740	
Zero-poin HOCHCCH3C E(UM062X/ Electroni Cartesian C C C C C C C O	t correction H2CH2O0.Eltmo Aug-CC-pVTZ) c state : 2-A coordinates 1.027333 -0.414545 -1.339242 -2.719465	(Hartree): 0.1393 (Hartree): -421.4 (Angs): -0.907621 0.151265 -0.040563 0.420047 0.331750	009 0.071422 0.247118 0.622740 -0.492300 -0.081247	
Zero-poin HOCHCCH3C E(UM062X/ Electroni Cartesian C C C C C 0 0	H2CH200.Eltmc Aug-CC-pVT2) c state : 2-A coordinates 1.811935 1.027333 -0.414545 -1.339242 -2.719465 -3.113306	(Hartree): 0.1393 (Hartree): -421.4 (Angs): -0.907621 0.151265 -0.040563 0.420047 0.331750 -0.903396	009 55164869 0.071422 0.247118 0.622740 -0.492300 -0.081247 -0.014655	
Zero-poin HOCHCCH3C E(UM062X/ Electroni Cartesian C C C C C C C 0 0 0	H2CH200.Eltmc Aug-CC-pVT2) c state : 2-4 coordinates 1.811935 1.027333 -0.414545 -1.339242 -2.719465 -3.113306 2 119074	(Hartree): 0.1393 (Hartree): -421.4 (Angs): -0.907621 0.151265 -0.040563 0.420047 0.331750 -0.903396 -0.903296	009 0.071422 0.247118 0.622740 -0.492300 -0.081247 -0.014655 -0.294994	
Zero-poin HOCHCCH3C E(UM062X/ Electroni Cartestor C C C C C C C C C U 0 0 H	H2CH200.Eltmc Aug-CC-pVT2) c state : 2-A coordinates 1.811935 -0.414545 -1.339242 -2.719465 -3.113306 3.119974 1.454965	(Hartree): 0.1393 (Hartree): -421.4 (Angs): -0.907621 0.151265 -0.040563 0.420047 0.331750 -0.903396 -0.898855 -1.917711	0.09 0.071422 0.247118 0.622740 -0.492300 -0.081247 -0.014655 -0.294994 0.221781	
Zero-poin HOCHCCH3C E(UM062X/ Electroni Cartesian C C C C C C C C C C C C C C C C C C C	H2CH200.Eltmc H2CH200.Eltmc Aug-CC-pVT2) c cstate : 2-A c cordinates 1.811935 -0.414545 -1.339242 -2.719465 -3.113306 3.119974 1.454965 1.516665	(Hartree): 0.1393 (Hartree): -421.4 (Angs): -0.907621 0.151265 -0.040563 0.420047 0.331750 -0.903396 -0.898855 -1.917711 1.562881	009 0.071422 0.247118 0.622740 -0.492300 -0.081247 -0.014655 -0.294994 0.221781 0.063181	
Zero-poin HOCHCCH3C E(UM062X/ Electroni Cartesian C C C C C C C C C C C H H	t correction H2CH200.Eltmc c state : 2-A c state : 2-A coordinates 1.811935 -0.414545 -1.339242 -2.719465 -3.113306 -3.113306 -3.113306 -1.516665 -0.625008	(Hartree): 0.1393 (Hartree): -421.4 (Angs): -0.907621 0.151265 -0.040563 0.420047 0.331750 -0.903396 -0.898855 -1.917711 1.562881 -1.089135	009 0.071422 0.247118 0.622740 -0.492300 -0.081247 -0.014655 -0.294994 0.221781 0.063181 0.831386	
Zero-poin HOCHCCH3C E(UM062X/ Electroni Cartesian C C C C C C C C C C C C C C C C C C C	H2CH200.Eltmc H2CH200.Eltmc Aug-CC-pVT2) c cstate : 2-A c cordinates 1.811935 -0.414545 -1.339242 -2.719465 -3.113306 3.119974 1.454965 1.516665	(Hartree): 0.1393 (Hartree): -421.4 (Angs): -0.907621 0.151265 -0.040563 0.420047 0.331750 -0.903396 -0.898855 -1.917711 1.562881 -1.089135	009 0.071422 0.247118 0.622740 -0.492300 -0.081247 -0.014655 -0.294994 0.221781 0.063181	
Zero-poin HOCHCCH3C E(UM062X/ Electroni Cartesian C C C C C C C C C C C H H	t correction H2CH200.Eltmc c state : 2-A c state : 2-A coordinates 1.811935 1.027333 -0.414545 -1.339242 -2.719465 -3.113306 3.119974 1.454965 1.516665 -0.625008 -0.651596	(Hartree): 0.1393 (Hartree): -421.4 (Angs): -0.907621 0.151265 -0.040563 0.420047 0.331750 -0.903396 -0.898855 -1.917711 1.562881 -1.089135 0.533489	0.071422 0.247118 0.622740 -0.492300 -0.081247 -0.014655 -0.294994 0.221781 0.063181 0.831386 1.523087	
Zero-poin HOCHCCH3C E(UM062X/ Electroni Cartesian C C C C C C C O O O H H C H H H	t correction H2CH200.Eltmc Aug-CC-pVTZ) c state : 2-A coordinates 1.811935 1.027333 -0.414545 -1.339242 -3.11306 3.119974 1.454965 1.616665 -0.625008 -0.651596 -1.198815	(Hartree): 0.1393 (Hartree): -421.4 (Angs): -0.907621 0.151265 -0.040563 0.420047 0.331750 -0.903396 -0.898855 -1.917711 1.562881 -1.089135 0.533489 1.472892	0.071422 0.247118 0.622740 -0.492300 -0.81247 -0.014655 -0.294994 0.221781 0.063181 0.831386 1.523087 -0.733562	
Zero-poin HOCHCCH3C E(UM062X/ Electroni Cartesian C C C C C C C C C C H H H H H H	t correction H2CH200.Eltmc c state : 2-A c state : 2-A coordinates 1.811935 -0.414545 -1.339242 -2.719465 -3.113306 -3.113306 -3.113306 -1.19845 -0.625008 -0.651596 -1.198815 -1.219188	(Hartree): 0.1393 (Hartree): -421.4 (Angs): -0.907621 0.151265 -0.040563 0.420047 0.331750 -0.903396 -0.898855 -1.917711 1.562881 -1.089135 0.533489 1.472892 -0.188641	009 55164869 0.071422 0.247118 0.622740 -0.492300 -0.081247 -0.014655 -0.294994 0.221781 0.663181 0.831386 1.523087 -0.733562 -1.387452	
Zero-poin HOCHCCH3C E(UM062X/ Electroni Cartesian C C C C C C C C C C C H H H H H H H H	t correction H2CH200.Eltmc Cordinates 1.811935 1.027333 -0.414545 -1.339242 -2.719465 3.113306 3.119974 1.454965 -0.625008 -0.651596 -1.198815 -1.219188 3.407718 1.350560 2.571892	(Hartree): 0.1393 (Hartree): -421.4 (Angs): -0.907621 0.151265 -0.040563 0.420047 0.331750 -0.903396 -0.898855 -1.917711 1.562881 -1.089135 0.533489 1.472892 -0.188641 0.001017 1.918785 1.675366	009 55164869 0.071422 0.247118 0.622740 -0.492300 -0.081247 -0.014655 -0.294994 0.221781 0.063181 0.831386 1.523087 -0.733562 -1.387452 -0.472667 -0.961790 0.319359	
Zero-poin HOCHCCH3C E(UM062X/ Electroni Cartesian C C C C C C C C C C C C C C C H H H H	t correction H2CH200.Eltmc c state : 2-A c state : 2-A coordinates 1.811935 -0.414545 -1.339242 -2.719465 -3.113306 3.119974 1.454965 -0.625008 -0.651596 -1.219188 3.407718 1.385050 2.571892 0.964490	(Hartree): 0.1393 (Hartree): -421.4 (Angs): -0.907621 0.151265 -0.040563 0.420047 0.331750 -0.903396 -0.898855 -1.917711 1.562881 -1.089135 0.533489 1.472892 -0.188641 0.001017 1.918785 1.675366 2.241889	009 0.071422 0.247118 0.622740 -0.492300 -0.081247 -0.014655 -0.294994 0.221781 0.663181 0.663181 0.631386 1.523087 -0.733562 -1.387452 -0.472667 -0.961790 0.319359 0.714062	
Zero-poin HOCHCCH3C E(UM062X/ Electroni Cartesian C C C C C C C O O O H H H H H H H H H H	<pre>H2CH200.Eltmc Aug-CC-pVT2) coordinates 1.811935 -0.414545 -1.339242 -2.719445 -3.113306 3.119974 1.454965 1.516665 -0.625008 -0.651596 -1.198815 -1.219188 3.407718 1.35050 2.571892 0.964490 1 constants (</pre>	(Hartree): 0.1393 (Hartree): -421.4 (Angs): -0.907621 0.151265 -0.040563 0.420047 0.331750 -0.903396 -0.898855 -1.917711 1.562881 -1.089135 0.533489 1.472892 -0.188641 0.001017 1.918785 1.675366 2.241889 (GHz): 4.796460	009 55164869 0.071422 0.247118 0.622740 -0.492300 -0.081247 -0.014655 -0.294994 0.221781 0.063181 0.831386 1.523087 -0.733562 -1.387452 -0.472667 -0.319359 0.714062 0.0.8767900	0.7807500
Zero-poin HOCHCCH3C E(UM062X/ Electroni Cartesian C C C C C C C C C C C C C C H H H H H	<pre>H2CH200.Eltmc H2CH200.Eltmc Cordinates 1.811935 1.027333 -0.414545 -1.339242 -2.719465 3.113306 3.119974 1.454965 -0.625008 -0.651596 -1.198815 -1.219188 3.407718 1.385050 2.571892 0.964490 1 constants ( al harmonic f</pre>	(Hartree): 0.1393 (Hartree): -421.4 (Angs): -0.907621 0.151265 -0.040563 0.420047 0.331750 -0.903396 -0.898855 -1.917711 1.562881 -1.089135 0.533489 1.472892 -0.188641 0.001017 1.918785 1.675366 2.241889 (GHz): 4.796460 requencies (cm-1)	009 15164869 0.071422 0.247118 0.622740 -0.492300 -0.081247 -0.014655 -0.294994 0.221781 0.063181 0.831386 1.523087 -0.733562 -1.387452 -0.472667 -0.961790 0.319359 0.714062 0.8767900 :	0.7807500
Zero-poin HOCHCCH3C E(UM062X/ Electroni Cartesian C C C C C C C C C C C C C C C C C C C	<pre>t correction H2CH200.Eltmc Aug-CC-pVTZ) c state : 2-A coordinates 1.811935 1.027333 -0.414545 -1.339242 -2.719465 -3.113306 -3.113306 -3.113306 -3.113306 -0.651596 -0.625008 -0.651596 -1.219188 3.407718 1.385050 0.571892 0.964490 l constants ( al harmonic f .7285</pre>	(Hartree): 0.1393 (Hartree): -421.4 (Angs): -0.907621 0.151265 -0.040563 0.420047 0.331750 -0.903396 -0.898855 -1.917711 1.562881 -1.089135 0.533489 1.472892 -0.188641 0.001017 1.918785 1.675366 2.241889 (GHz): 4.796460 requencies (cm-1) 71.714	009 55164869 0.071422 0.247118 0.622740 -0.492300 -0.081247 -0.014655 -0.294994 0.221781 0.063181 0.663181 0.831386 1.523087 -0.733562 -1.387452 -0.472667 -0.961790 0.319359 0.714062 00.8767900 :	0.7807500 89.4977
Zero-poin HOCHCCH3C E(UM062X/ Electroni Cartesian C C C C C C O O O H H H H H H H H H H H	t correction H2CH200.Eltmc Aug-CC-pVT2) c state : 2-A coordinates 1.811935 1.027333 -0.414545 -1.339242 -2.71945 -3.113306 3.119974 1.454965 1.516665 -0.625008 -0.651596 -1.198815 -1.219188 3.407718 1.385050 2.571892 0.9644900 1 constants ( al harmonic f .7285 .3588	(Hartree): 0.1393 (Hartree): -421.4 (Angs): -0.907621 0.151265 -0.040563 0.420047 0.331750 -0.903396 -0.898855 -1.917711 1.562881 -1.089135 0.533489 1.472892 -0.188641 0.001017 1.918785 1.675366 2.241889 (GHz): 4.796460 requencies (cm-1)	009 55164869 0.071422 0.247118 0.622740 -0.492300 -0.081247 -0.014655 -0.294994 0.221781 0.063181 0.831386 1.523087 -0.733562 -1.387452 -0.472667 -0.319359 0.319359 0.714062 0.0.8767900 : 77	0.7807500 89.4977 271.1468
Zero-poin HOCHCCH3C E(UM062X/ Electroni Cartesian C C C C C C C C C C C C C C C C C C C	<pre>H2CH200.Eltmc H2CH200.Eltmc c state : 2-A c state : 2-A coordinates 1.811935 -1.027333 -0.414545 -1.339242 -2.719465 -3.113306 -3.113306 -3.113306 -3.113306 -0.651596 -1.219188 3.407718 1.385050 0.571892 0.964490 1 constants ( al harmonic f .7285</pre>	(Hartree): 0.1393 (Hartree): -421.4 (Angs): -0.907621 0.151265 -0.040563 0.420047 0.331750 -0.903396 -0.898855 -1.917711 1.562881 -1.089135 0.533489 1.472892 -0.188641 0.001017 1.918785 1.675366 2.241889 (GHz): 4.796460 requencies (cm-1) 71.714 155.156	009 15164869 0.071422 0.247118 0.622740 -0.492300 -0.081247 -0.014655 -0.294994 0.221781 0.063181 0.831386 1.523087 -0.733562 -1.387452 -0.472667 -0.961790 0.319359 0.714062 00 0.8767900 : :	0.7807500 89.4977
Zero-poin HOCHCCH3C E(UM062X/ Electroni Cartesian C C C C C C C C C C C C C C C C C C C	<pre>H2CH200.Eltmc H2CH200.Eltmc Aug-CC-pVT2) coordinates 1.811935 1.027333 -0.414545 -1.339242 -2.719465 -3.113306 3.119974 1.454965 -0.625008 -0.651596 -1.198815 -1.219188 3.407718 1.385050 2.571892 0.0564490 1 constants ( al harmonic f .7285 .3588 .36924</pre>	(Hartree): 0.1393 (Hartree): -421.4 (Angs): -0.907621 0.151265 -0.040563 0.420047 0.331750 -0.903396 -0.898855 -1.917711 1.562881 -1.089135 0.533489 1.472892 -0.188641 0.001017 1.918785 1.675366 2.241889 (GHz): 4.796466 requencies (cm-1) 71.714 155.150 327.976	009 55164869 0.071422 0.247118 0.622740 -0.492300 -0.081247 -0.014655 -0.294994 0.221781 0.063181 0.831386 1.523087 -0.733562 -1.387452 -0.472667 -0.961790 0.319359 0.714062 0.0.8767900 : 77 14 12 10 12 12 12 12 12 12 12 12 12 12	0.7807500 89.4977 271.1468 383.8881
Zero-poin HOCHCCH3C E(UM062X/ Electroni Cartesian C C C C C C C C C C C C C C C C C C C	t correction H2CH200.Eltmc Aug-CC-pVT2) c state : 2-A coordinates 1.811935 1.027333 -0.414545 -1.339242 -2.719465 3.113306 3.119974 1.454965 1.516665 -0.625008 -0.651596 -1.198815 -1.219188 3.407718 1.385050 2.571892 0.964490 1 constants ( al harmonic f .7285 .3588 .8924 .1160 .5248 .8506	(Hartree): 0.1393 (Hartree): -421.4 (Angs): -0.907621 0.151265 -0.040563 0.420047 0.331750 -0.903396 -0.898855 -1.917711 1.562881 -1.089135 0.533489 1.472892 -0.188641 0.001017 1.918785 1.675366 2.241889 GHz): 4.796460 requencies (cm-1) 71.714 155.156 327.976 510.914 795.496 968.307	009 55164869 0.071422 0.247118 0.622740 -0.492300 -0.081247 -0.014655 -0.294994 0.221781 0.063181 0.831386 1.523087 -0.733562 -1.387452 -0.472667 -0.319359 0.714062 00 0.8767900 : : : : : : : : : : : : :	0.7807500 89.4977 271.1468 383.8881 539.2368 837.0464 1016.5065
Zero-poin HOCHCCH3C E(UM062X/ Electroni Cartesian C C C C C C C C C C C C C C C C C C C	<pre>t correction H2CH200.Eltmc Aug-CC-pVT2) c state : 2-A coordinates 1.811935 1.027333 -0.414545 -1.339242 -2.719465 -3.113306 3.119974 1.454965 1.516665 -0.625008 -0.651596 -1.198815 -1.219188 3.407718 1.385050 0.571892 0.964490 1 constants ( al harmonic f .7285 .3588 .8924 .1160 .5248 .8806 .8506 .4275</pre>	(Hartree): 0.1393 (Hartree): -421.4 (Angs): -0.907621 0.151265 -0.040563 0.420047 0.331750 -0.903396 -0.898855 -1.917711 1.562881 -1.089135 0.533489 1.472892 -0.188641 0.001017 1.918785 1.675366 2.241889 (GHz): 4.796460 (requencies (cm-1) 71.714 155.150 327.976 510.914 795.496 968.307 1069.775	009 55164869 0.071422 0.247118 0.622740 -0.492300 -0.081247 -0.014655 -0.294994 0.221781 0.063181 0.831386 1.523087 -0.733562 -1.387452 -0.472667 -0.961790 0.313359 0.714062 0.0.8767900 : 77 14 12 12 14 15 15 15 15 15 15 15 15 15 15	0.7807500 89.4977 271.1468 383.8881 539.2368 837.0464 1016.5065 1081.4272
Zero-poin HOCHCCH3C ECUM062X/ Electroni Cartesian C C C C C C O O O H H H H H H H H H H H	t correction H2CH200.Eltmc Aug-CC-pVT2) c state : 2-A coordinates 1.811935 1.027333 -0.414545 -1.339242 -2.71945 -3.113306 3.119974 1.454965 1.516665 -0.625008 -0.651596 -1.198815 -1.219188 3.407718 1.385050 2.571892 0.964490 01 constants ( al harmonic f .7285 .3588 .8924 .1160 .5248 .8506 .4275 .64477	(Hartree): 0.1393 (Hartree): -421.4 (Angs): -0.907621 0.151265 -0.040563 0.420047 0.331750 -0.903396 -0.898855 -1.917711 1.562881 -1.089135 0.533489 1.472892 -0.188641 0.001017 1.918785 1.675366 2.241889 (GHz): 4.796460 (requencies (cm-1) 71.714 155.150 327.976 510.914 795.496 988.307 1069.775 1220.749	009 15164869 0.071422 0.247118 0.622740 -0.492300 -0.492300 -0.081247 -0.014655 -0.294994 0.221781 0.063181 0.831386 1.523087 -0.733562 -1.387452 -0.472667 -0.961790 0.319359 0.714062 0.714062 10.0774062 10.0774062 10.0774062 10.0774062 10.0774062 10.0774062 10.0774062 10.0774062 10.0774062 10.0774062 10.0774062 10.0774062 10.0774062 10.0774062 10.0774062 10.0774062 10.0774062 10.0774062 10.0774062 10.0774062 10.0774062 10.0774062 10.0774062 10.0774062 10.0774062 10.0774062 10.0774062 10.0774062 10.0774062 10.0774062 10.0774062 10.0774062 10.0774062 10.0774062 10.0774062 10.0774062 10.0774062 10.0774062 10.0774062 10.0774062 10.0774062 10.0774062 10.0774062 10.0774062 10.0774062 10.0774062 10.0774062 10.0774062 10.0774062 10.0774062 10.0774062 10.0774062 10.0774062 10.0774062 10.0774062 10.0774062 10.0774062 10.0774062 10.0774062 10.0774062 10.0774062 10.0774062 10.0774062 10.0774062 10.0774062 10.0774062 10.0774062 10.07774062 10.0777700 10.0777700 10.0777700 10.077700 10.077700 10.077700 10.077700 10.077700 10.077700 10.077700 10.077700 10.077700 10.077700 10.077700 10.077700 10.077700 10.077700 10.077700 10.077700 10.077700 10.077700 10.077700 10.077700 10.077700 10.077700 10.077700 10.077700 10.077700 10.077700 10.077700 10.077700 10.077700 10.077700 10.077700 10.077700 10.077700 10.077700 10.077700 10.077700 10.077700 10.077700 10.077700 10.077700 10.077700 10.077700 10.077700 10.077700 10.077700 10.077700 10.077700 10.077700 10.077700 10.077700 10.077700 10.077700 10.077700 10.077700 10.077700 10.077700 10.077700 10.077700 10.077700 10.077700 10.077700 10.077700 10.077700 10.077700 10.077700 10.077700 10.077700 10.077700 10.077700 10.077700 10.077700 10.077700 10.077700 10.077700 10.077700 10.077700 10.077700 10.077700 10.077700 10.077700 10.077700 10.077700 10.077700 10.077700 10.077700 10.077700 10.077700 10.077700 10.077700	0.7807500 89.4977 271.1468 383.8881 539.2368 837.0464 1016.5065 1081.4272 1236.2731
Zero-poin HOCHCCH3C E(UM062X/ Electroni Cartesian C C C C C C C C C C C C C C C C C C C	t correction H2CH200.Eltmc Aug-CC-pVTZ) c state : 2-A coordinates 1.811935 1.027333 -0.414545 -1.339242 -2.719465 3.113306 3.119974 1.454965 -0.651596 -1.1219188 3.407718 1.385050 2.571892 0.964490 1 constants ( al harmonic f .7285 .85248 .8506 4275 .6477 .1390	(Hartree): 0.1393 (Hartree): -421.4 (Angs): -0.907621 0.151265 -0.040563 0.420047 0.331750 -0.903396 -0.898855 -1.917711 1.562881 -1.089135 0.533489 1.472892 -0.188641 0.001017 1.918785 1.675366 2.241889 (GHz): 4.796460 requencies (cm-1) 71.714 155.156 327.976 510.914 795.496 968.307 1068.775 1220.748 1307.877	009 55164869 0.071422 0.247118 0.622740 -0.492300 -0.081247 -0.014655 -0.294994 0.221781 0.063181 0.831386 1.523087 -0.73562 -1.387452 -0.472667 -0.319359 0.714062 00 0.8767900 : : : : : : : : : : : : :	0.7807500 89.4977 271.1468 383.8881 539.2368 837.0464 1016.5065 1081.4272 1236.2731 1322.0944
Zero-poin HOCHCCH3C E(UM062X/ Electroni Cartesian C C C C C C C C C C C C C C C C C C C	<pre>t correction H2CH200.Eltmc Aug-CC-pVT2) c state : 2-A coordinates 1.811935 1.027333 -0.414545 -1.339242 -2.719465 -3.113306 3.119974 1.454965 -3.113306 3.119974 1.454965 -0.625008 -0.651596 -1.198815 -1.219188 3.407718 1.385050 0.571892 0.964490 11 constants ( 1.7285 .3588 .8924 .1160 .5248 .8506 .4275 .6477 .1390 .7953</pre>	(Hartree): 0.1393 (Hartree): -421.4 (Angs): -0.907621 0.151265 -0.040563 0.420047 0.331750 -0.903396 -0.898855 -1.917711 1.562881 -1.089135 0.533489 1.472892 -0.188641 0.001017 1.918785 1.675366 2.241889 (GHz): 4.796460 requencies (cm-1) 71.714 155.150 327.976 510.914 795.496 968.307 1069.775 1220.749 1307.877 1400.074	009 55164869 0.071422 0.247118 0.622740 -0.492300 -0.081247 -0.014655 -0.294994 0.221781 0.063181 0.831386 1.523087 -1.387452 -0.472667 -0.961790 0.313359 0.714062 00 0.8767900 : 77 04 12 22	0.7807500 89.4977 271.1468 383.8881 539.2368 837.0464 1016.5065 1081.4272 1236.2731 1322.0944 1409.7012
Zero-poin HOCHCCH3C 	t correction H2CH200.Eltmc Aug-CC-pVT2) c state : 2-A coordinates 1.811935 -1.339242 -2.71945 -3.113306 3.119974 1.454965 1.516665 -0.625008 -0.651596 -1.198815 -1.219188 3.407718 3.36505 2.571892 0.964490 01 constants ( al harmonic f .7285 .3588 .8924 .1160 .5248 .85248 .8506 .4275 .64477 .1390 .7953 .2233	(Hartree): 0.1393 (Hartree): -421.4 (Angs): -0.907621 0.151265 -0.040563 0.420047 0.331750 -0.903396 -0.898855 -1.917711 1.562881 -1.089135 0.533489 1.472892 -0.188641 0.01017 1.918785 1.675366 2.241889 (GHz): 4.796460 (requencies (cm-1) 71.714 155.150 327.976 510.914 795.496 968.307 1069.775 1220.749 1307.877 1400.074 1482.079	009 15164869 0.071422 0.247118 0.622740 -0.492300 -0.492300 -0.081247 -0.014655 -0.294994 0.221781 0.063181 0.831386 1.523087 -0.733562 -1.387452 -0.472667 -0.961790 0.319359 0.714062 00 0.8767900 : 7 -0.8767900 : -0.47267 -0.961790 0.319359 0.0.8767900 : -0.47267 -0.961790 0.319359 0.0.8767900 : -0.47267 -0.47267 -0.47267 -0.47267 -0.47267 -0.47267 -0.47267 -0.47267 -0.47267 -0.47267 -0.47267 -0.47267 -0.47267 -0.47267 -0.47267 -0.47267 -0.47267 -0.47267 -0.47267 -0.47267 -0.47267 -0.47267 -0.47267 -0.47267 -0.47267 -0.47267 -0.47267 -0.47267 -0.47267 -0.47267 -0.47267 -0.47267 -0.47267 -0.47267 -0.47267 -0.47267 -0.47267 -0.47267 -0.47267 -0.47267 -0.47267 -0.47267 -0.47267 -0.47267 -0.47267 -0.47267 -0.47267 -0.47267 -0.47267 -0.47267 -0.47267 -0.47267 -0.47267 -0.47267 -0.47267 -0.47267 -0.47267 -0.47267 -0.47267 -0.47267 -0.47267 -0.47267 -0.47267 -0.47267 -0.47267 -0.47267 -0.47267 -0.47267 -0.47267 -0.47267 -0.47267 -0.47267 -0.47267 -0.47267 -0.47267 -0.47267 -0.47267 -0.47267 -0.47267 -0.47267 -0.47267 -0.47267 -0.47267 -0.47267 -0.47267 -0.47267 -0.47267 -0.47267 -0.47267 -0.47267 -0.47267 -0.47267 -0.47267 -0.47267 -0.47267 -0.47267 -0.47267 -0.47267 -0.47267 -0.47267 -0.47267 -0.47267 -0.47267 -0.47267 -0.47267 -0.47267 -0.47267 -0.47267 -0.47267 -0.47267 -0.47267 -0.47267 -0.47267 -0.47267 -0.47267 -0.47267 -0.47267 -0.47267 -0.47267 -0.47267 -0.47267 -0.47267 -0.47267 -0.47267 -0.47267 -0.47267 -0.47267 -0.47267 -0.47267 -0.47267 -0.47267 -0.47267 -0.47267 -0.47267 -0.47267 -0.47267 -0.47267 -0.47267 -0.47267 -0.47267 -0.47267 -0.47267 -0.47267 -0.47267 -0.47267 -0.47267 -0.47267 -0.47267 -0.47267 -0.47267 -0.47267 -0.47267 -0.47267 -0.47267 -0.47267 -0.47267 -0.47267 -0.47267 -0.47267 -0.47267 -0.47267 -0.47267 -0.47267 -0.47267 -0.47267 -0.47267 -0.47267 -0.47267 -0.47267 -0.47267 -0.47267 -0	0.7807500 89.4977 271.1468 383.8881 539.2368 837.0464 1016.5065 1081.4272 1236.2731 1322.0944 1409.7012 1491.9171
Zero-poin HOCHCCH3C 	<pre>H2CH200.Eltmc H2CH200.Eltmc Aug-CC-pVT2) Aug-CC-pVT2) coordinates 1.811935 coordinates 1.811935 -0.414545 -1.339242 -2.719465 -3.113306 3.119974 1.454965 -0.651596 -0.651596 -1.198815 -1.219188 3.407718 8.365050 2.571892 0.0644390 1 constants ( al harmonic f .7285 .85924 .1160 .5248 .8506 .42775 .64477 .1390 .7953 .2233 .1111</pre>	(Hartree): 0.1393 (Hartree): -421.4 (Angs): -0.907621 0.151265 -0.040563 0.420047 0.331750 -0.903396 -0.898855 -1.917711 1.562881 -1.089135 0.533489 1.472892 -0.188641 0.001017 1.918785 1.675366 2.241889 (GH2): 4.796460 requencies (cm-1) 71.714 155.156 327.976 510.914 795.496 968.307 1069.775 1220.749 1307.877 1400.074 1482.079 5155.385	009 55164869 0.071422 0.247118 0.622740 -0.492300 -0.081247 -0.014655 -0.294994 0.221781 0.063181 0.831386 1.523087 -0.73562 -1.387452 -0.472667 -0.319359 0.714062 00 0.8767900 : : : : : : : : : : : : :	0.7807500 89.4977 271.1468 383.8881 539.2368 837.0464 1016.5065 1081.4272 1236.2731 1322.0944 1499.7012 1491.9171 1772.0821
Zero-poin HOCHCCH3C E(UM062X/ Electroni Cartesian C C C C C C C C C C C C C C C C C C C	t correction H2CH200.Eltmc Aug-CC-pVT2) c state : 2-A coordinates 1.811935 -1.339242 -2.71945 -3.113306 3.119974 1.454965 1.516665 -0.625008 -0.651596 -1.198815 -1.219188 3.407718 3.36505 2.571892 0.964490 01 constants ( al harmonic f .7285 .3588 .8924 .1160 .5248 .85248 .8506 .4275 .64477 .1390 .7953 .2233	(Hartree): 0.1393 (Hartree): -421.4 (Angs): -0.907621 0.151265 -0.040563 0.420047 0.331750 -0.903396 -0.898855 -1.917711 1.562881 -1.089135 0.533489 1.472892 -0.188641 0.01017 1.918785 1.675366 2.241889 (GHz): 4.796460 (requencies (cm-1) 71.714 155.150 327.976 510.914 795.496 968.307 1069.775 1220.749 1307.877 1400.074 1482.079	009         15164869         0.071422         0.247118         0.622740         -0.492300         -0.081247         -0.081247         -0.294994         0.221781         0.663181         0.831386         -1.387452         -0.472667         -0.961790         0.319359         0.714062         00         0.8767900         :         :         :         :         :         :         :         :         :         :         :         :         :         :         :         :         :         :         :         :         :         :         :         :         :         :         :         :         :         :         :         :         :         : </td <td>0.7807500 89.4977 271.1468 383.8881 539.2368 837.0464 1016.5065 1081.4272 1236.2731 1322.0944 1409.7012 1491.9171</td>	0.7807500 89.4977 271.1468 383.8881 539.2368 837.0464 1016.5065 1081.4272 1236.2731 1322.0944 1409.7012 1491.9171
Zero-poin HOCHCCH3C 	t correction H2CH200.Eltmc cstate:2-A cordinates 1.811935 1.027333 -0.414545 -1.339242 -2.719465 -3.113306 3.119974 1.454965 -0.625008 -0.651596 -1.198815 -1.219188 3.407718 1.38505 2.571892 0.964490 1 constants ( al harmonic f .7285 .3588 .8924 .1160 .5248 .8506 .4275 .6477 .1390 .7953 .2233 .1111 .56621	(Hartree): 0.1393 (Hartree): -421.4 (Angs): -0.907621 0.151265 -0.040563 0.420047 0.331750 -0.903396 -0.898855 -1.917711 1.562881 -1.089135 0.533489 1.472892 -0.188641 0.001017 1.918785 1.675366 2.241889 (GHz): 4.796460 irequencies (cm-1) 71.714 155.150 327.976 510.914 735.496 968.307 1069.775 1220.749 1307.877 1400.074 1482.079 1505.385 3050.734	009 15164869 0.071422 0.247118 0.622740 -0.492300 -0.492300 -0.081247 -0.014655 -0.294994 0.221781 0.063181 0.831386 1.523087 -0.733562 -1.387452 -0.472667 -0.961790 0.319359 0.714062 0.0.8767900 : 7 -0.8767900 : -0.472667 -0.961790 0.319359 0.0.8767900 : -1.523087 -0.472667 -0.472667 -0.961790 0.319359 0.0.8767900 : -1.5230 -1.523087 -0.472667 -0.961790 0.319359 0.0.8767900 : -1.5230 -1.5230 -1.5230 -1.5230 -1.5230 -1.5250 -1.5250 -1.5250 -1.5250 -1.5250 -1.5250 -1.5250 -1.5250 -1.5250 -1.5250 -1.5250 -1.5250 -1.5250 -1.5250 -1.5250 -1.5250 -1.5250 -1.5250 -1.5250 -1.5250 -1.5250 -1.5250 -1.5250 -1.5250 -1.5250 -1.5250 -1.5250 -1.5250 -1.5250 -1.5250 -1.5250 -1.5250 -1.5250 -1.5250 -1.5250 -1.5250 -1.5250 -1.5250 -1.5250 -1.5250 -1.5250 -1.5250 -1.5250 -1.5250 -1.5250 -1.5250 -1.5250 -1.5250 -1.5250 -1.5250 -1.5250 -1.5250 -1.5250 -1.5250 -1.5250 -1.5250 -1.5250 -1.5250 -1.5250 -1.5250 -1.5250 -1.5250 -1.5250 -1.5250 -1.5250 -1.5250 -1.5250 -1.5250 -1.5250 -1.5250 -1.5250 -1.5250 -1.5250 -1.5250 -1.5250 -1.5250 -1.5250 -1.5250 -1.5250 -1.5250 -1.5250 -1.5250 -1.5250 -1.5250 -1.5250 -1.5250 -1.5250 -1.5250 -1.5250 -1.5250 -1.5250 -1.5250 -1.5250 -1.5250 -1.5250 -1.5250 -1.5250 -1.5250 -1.5250 -1.5250 -1.5250 -1.5250 -1.5250 -1.5250 -1.5250 -1.5250 -1.5250 -1.5250 -1.5250 -1.5250 -1.5250 -1.5250 -1.5250 -1.5250 -1.5250 -1.5250 -1.5250 -1.5250 -1.5250 -1.5250 -1.5250 -1.5250 -1.5250 -1.5250 -1.5250 -1.5250 -1.5250 -1.5250 -1.5250 -1.5250 -1.5250 -1.5250 -1.5250 -1.5250 -1.5250 -1.5250 -1.5250 -1.5250 -1.5250 -1.5250 -1.5250 -1.5250 -1.5250 -1.5250 -1.5250 -1.5250 -1.5250 -1.5250 -1.5250 -1.5250 -1.5250 -1.5250 -1.5250 -1.5250 -1.5250 -1.5550 -1.5550 -1.5550 -1.5550 -1.5550 -1.5550 -1.5550 -1.5550 -1.5550 -1.5550 -1.5550 -1.5550 -1.55500 -1.55500 -1.55500 -1.55500 -1.55500 -1.55500 -1.55500 -1.5	0.7807500 89.4977 271.1468 383.8881 539.2368 837.0464 1016.5065 1081.4272 1236.2731 1322.0944 1409.7012 1491.9171 1772.0821 1491.9171
Zero-poin HOCHCCH3C 	t correction H2CH200.Eltmc Aug-CC-PVTZ) coordinates 1.811935 1.027333 -0.414545 -1.339242 -2.719465 3.113306 3.119974 1.454965 -0.651596 -1.198815 -1.219188 3.407718 1.35050 2.571892 0.964490 1 constants ( al harmonic f .7285 .85248 .8506 4275 .64477 .1390 .7953 .2233 .1111 .5621 .1917 .5905	(Hartree): 0.1393 (Hartree): -421.4 (Angs): -0.907621 0.151265 -0.040563 0.420047 0.331750 -0.903396 -0.898855 -1.917711 1.562881 -1.089135 0.533489 1.472892 -0.188641 0.001017 1.918785 1.675366 2.241889 (GHz): 4.796460 (requencies (cm-1) 71.714 155.150 327.976 510.914 795.496 988.307 1069.775 1220.749 1307.877 1400.074 1482.079 1505.385 3050.734 3117.533	009         15164869         0.071422         0.247118         0.622740         -0.492300         -0.081247         -0.014655         -0.294994         0.221781         0.063181         0.831386         1.523087         -0.73562         -1.387452         -0.472667         -0.961790         0.319359         0.714062         00         11         12         10         12         13         14         15         16         16         16         18         11	0.7807500 89.4977 271.1468 383.8881 539.2368 837.0464 1016.5065 1081.4272 1236.2731 1322.0944 1409.7012 1491.9171 1772.0821 3091.7159 3121.3765

1394.1162

1412.8135

HOCHCCH3CH2CH2OO.Eltmt

1380.2345

E(UM062X/Aug-CC-pVTZ) (Hartree): -421.45146190

	state : 2-A			
	coordinates			
С		-0.870946	0.073997	
C	1.022126		0.234148	
C	-0.415721		0.623098	
C	-1.359154		-0.480086	
0	-2.733501 -3.085753		-0.063681	
			-0.027514	
0	3.119356		-0.294526	
H C	1.443150 1.518328		0.228246 0.035525	
н				
Н	-0.622997 -0.642754		0.837927 1.524220	
Н	-1.258428	0.569183 1.504409	-0.700972	
Н	-1.223508		-1.387232	
н	3.537838		-0.290378	
н	1.112418		-0.876723	
Н	2.602370		-0.037457	
Н	1.206935		0.868047	
		GHz): 4.7876600		0.7801800
				0.7801800
	3337	requencies (cm-1): 61.5398		111.1569
	4974	170.4625		240.0409
	4307	321.2406		359.2031
	4776	485.3416		538.0905
	2330	793.0924		844.5286
	1542	966.8000		1014.9355
1050.		1070.5620		1086.7521
1194.		1209.8170		1236.0224
1283.		1293.5699		1325.9942
1339.		1393.4718		1406.7887
1430.		1480.0410		1492.3605
1497.		1499.6333		1795.6914
3049.		3051.3162		3094.9246
3099.		3116.9742		3159.8308
3162.		3183.4444		3918.9380
Zero-point	correction	(Hartree): 0.13946	3	
E(UM062X/A		(Hartree): -421.45	201182	
	state : 2-A			
Cartesian	coordinates	(Angs):		
C	-2.007490	-0.766543	-0.158771	
С	-1.003670	0.103506	-0.211088	
С	0.386922		-0.524399	
С	1.307083		0.672840	
0	2.663592		0.329885	
0	3.209099		-0.424121	
0	-3.304263		0.135709	
Н	-1.870260		-0.365650	
С	-1.199234		0.052831	
Н	0.380775		-0.818898	
Н	0.807641		-1.351093	
Н	1.321144		1.029090	
Н	1.041753		1.485571	
Н	-3.399346	0.442897	0.356862	
Н	-1.153800		1.117656	
H	-2.155303	1.937117 2.153930	-0.329843	
H	-0.421692			
		GHz): 5.5881300		0.7822800
		requencies (cm-1):		00 0000
	0781	68.9128		92.6832
	5309	153.8551		269.6361
	6222	336.0594		387.3273
	3134	514.1855		543.1282
	1054	792.9716		836.2138
	7746	973.8020		1018.9343
1043.		1062.5763		1082.5295
1183.		1225.6114		1233.7287
1283.		1305.6221		1327.7582
1335.		1398.4848		1407.9966
1424.		1481.3396		1492.3829
1498.		1507.0122		1770.7074
3041.		3058.3081 3114.2838		3092.2916 3122.0515
3095. 3156				
3156. Zoro-point		3216.5067 (Hartree): 0.13966		3868.2763
Sero-point	COLLECTION	(martree): 0.13966		
	I2CH2OO.Eltpt			
E(UM062X/A		(Hartree): -421.45	145415	

E(UM062X/Aug-CC-pVT2) (Hartree): -42 Electronic state: 2-A Cartesian coordinates (Angs): C -2.001604 -0.742327 C -1.003878 0.131352 C 0.388943 -0.341258 C 1.325429 -0.112698 0 2.660431 -0.553504 0 3.240376 0.263637 0 -3.284177 -0.367272 H -1.843266 -1.799209 C -1.215763 1.598121  $\begin{array}{c} -0.143488\\ -0.193096\\ -0.495733\\ 0.679639\\ 0.354349\\ -0.470784\\ 0.143806\\ -0.327038\\ 0.043935\end{array}$ 

0.390938 -1.403170 -0.745496 H Н 0.796207 0.204117 -1.351080 1.390356 0.938782 0.954426 H н -0.710211 1.543648 1.039528 H -3.874869 -1.114517 0.041352 Н -0.835668 1.906024 1.020700 Н -2.271803 1.852258 0.004772 -0.683224 2.183896 -0.707787 Н Rotational constants (GHz): 5.6476000 0.8348200 0.7774800 Vibrational harmonic frequencies (cm-1): 49.7688 62.1260 111.8830 127.3880 172.9634 210.4648 320.6001 485.9407 261.2065 362.4027 382.3184 542.2492 657.6454 892.9237 793.1815 971.7160 842,6844 1015.6927 1050.5671 1064.3973 1088.9214 1206.0764 1195.4017 1235.3924 1278.4451 1338.9397 1296.7273 1326.6436 1392.0899 1404.1120 1479.4113 1499.5171 1429.8617 1492.5962 1497.1967 1794.2645 3052 0717 3056 5095 3095 4248 3101.9954 3108.8201 3158.4228 3161.4501 3179.2350 3920.3404 Zero-point correction (Hartree): 0.139351 HOCHCCH3CH2CH2OO.Elttc E(UM062X/Aug-CC-pVTZ) (Hartree): -421.45091885 Electronic state : 2-A Cartesian coordinates (Angs): С 2.019457 -0.817672 0.008327 1.098313 0.106194 0.263784 С -0.265828 0.739631 С -0.308594 C O -1.331637 0.046086 -0.278635 -0.306310 0.287546 -2.6123650 -3.586183 -0.017001 -0.518699 O H 3.280374 -0.604705 -0.449534 1.832634 -1.872400 0.160319 C H 1.352064 1.578443 0.081059 -0.294439 -0.506575 -1.382104 0.195948 0.927499 н -0.500090 H -1.359513 1.112952 Н -1.213321 -0.513727 Н 3.413792 0.330153 -0.629580 -0.920047 1.084613 1.925417 Н н 2.395599 1 846085 0.257166 0.758393 2.155065 Н 0.791451 Rotational constants (GHz): 5.6123100 0.7832700 0.7367300 Vibrational harmonic frequencies (cm-1): 53,8263 72.5390 95.9165 114.0774 128.2612 270.0024 279.2909 385.4593 331.3963 381.0101 495.6250 548.1192 637.7717 787 1260 832 2222 931.2207 1006.1629 1023.5025 1047.5933 1065.7010 1104.9684 1179.5446 1217.2770 1228.0802 1292.8911 1306.1027 1310.3396 1333.4085 1402.8581 1413.8348 1426,4010 1485.5788 1492,6064 1504.5213 1508.5126 1772.3846 3044,6967 3051.5936 3084.0365 3099.7247 3110.5957 3118.4691 3143.5100 3214.7052 3871.4970 Zero-point correction (Hartree): 0.139435 HOCHCCH3CH2CH2OO.Elttt E(UM062X/Aug-CC-pVTZ) (Hartree): -421.45055503 Electronic state : 2-A Cartesian coordinates (Angs): C 2.019747 -0. -0.786239 0.012765 С 1.092870 0.133198 0.249446 С 0.078620 C O -1.347484 -0.271565 -2.613552 0.285451 -0.055760 -0.461379 -0.507019 -0.437772 0 0 -3.600278 3.268503 0.164177 0.055223 H C 1.826796 -1.842387 1.353458 1.598099 н -0.298640 -1.360915 0.906120 -0.498650 0.209545 1.677373 Н н -1.411543 1.151424 -0.448613 -1.217059 -0.439965 -1.220983 Н -0.472194 -0.831597 н 3.818674 -1.244931 Н 0.843713 1.981548 н 2 415948 1 794482 -0.062124 н 0.982964 2.166359 0.910953 Rotational constants (GHz): 5.7031700 0.7796800 0.7330400 Vibrational harmonic frequencies (cm-1): 49.4497 85.7927 94.1556

109.3073 264.6973 371.2835 640.9286 895.2056 1055.0963 1189.2775 1292.2113 1338.0122 1430.7267 1498.6237	296. 465.	6735 1309 0405 7459 9877	223.1140 353.0401 545.6444 840.5879 1021.9917 1106.7878 1226.7501 1310.2441 1413.1792 1493.2188 1795.6003
3050.3658 3100.1541 3162.0558 Zero-point correct	3052. 3106. 3180.	0386 2284 1953	3087.7339 3147.3929 3919.4495
TS.HOCHCCH3CH2CH2O E(CCSD(T)/Aug-CC-p E(CCSD/Aug-CC-pVTZ T1 diagnostic	VTZ) (Hartree): -4 ) (Hartree): -420. : 0.027178	120.82495066 74993036	
E(MP2/Aug-CC-pVT2) E(MP3/Aug-CC-pVT2) E(PMP2/Aug-CC-pVT2 E(PMP3/Aug-CC-pVT2 E(PUHF/Aug-CC-PVT2 E(UHF/Aug-CC-PVT2 E(UH62X/Aug-CC-PVT2) E(UM62X/Aug-CC-PV Electronic state:	(Hartree): -420.7 ) (Hartree): -420. ) (Hartree): -420. ) (Hartree): -420. ) (Hartree): -419.1 (Hartree): -419.1 TZ) (Hartree): -42 2-A	73018644 70966304 74344876 15893222 3843132	
Cartesian coordina C 0.897	tes (Angs): 061 -0.546190	0.623516	
C 0.499	806 0.751999	0.364265	
C -0.899 C -1.862	983 0.349260		
0 -1.608 0 -0.379	941 -1.029261 546 -1.295814		
U 2.063	-1.066021	0.210856	
H 0.465 C 1.222			
Н -1.133	763 0.784748	1.752116	
H -1.076 H -2.901		0 082000	
Н -1.719			
H 2.398		-0.546052	
H 1.015 H 2.304	179 1.548632	-0.511108	
Н 0.907	815 2.608579	-0.619976	
Rotational constant Vibrational harmon			1.4160100
i584.5270		0146	131.1446
152.9753		3153	301.1201
328.3390 438.5013		.9481 .0466	405.1223 585.3565
622.4213	804.	3175	876.8799
933.8620 1013.3413	966. 1029.	.4459 7845	987.6532 1074.4238
1089.5739	1180.		1223.0220
1246.1206	1264.		1324.3687
1343.1694 1413.1340	1375. 1480.		1386.2243 1482.9774
1490.9019	1502.		1565.9389
3013.5153 3083.0540	3063. 3122		3073.1651 3133.5583
3139.1511	3225.	4811	3857.2312
Zero-point correct	ion (Hartree): 0.1	138990	
TS.HOCHCCH3CH2CH2O	• • • • • • • • • • • • • • • • • • • •		
E(CCSD/Aug-CC-pVTZ	) (Hartree): -420.		
T1 diagnostic E(MP2/Aug-CC-pVTZ)		9320422	
E(MP3/Aug-CC-pVTZ)	(Hartree): -420.7	3169845	
E(PMP2/Aug-CC-pVTZ E(PMP3/Aug-CC-pVTZ	) (Hartree): -420.	74484390	
E(PUHF/Aug-CC-pVTZ	) (Hartree): -419.	16124987	
E(UHF/Aug-CC-pVTZ) E(UM062X/Aug-CC-pV			
Electronic state :	2-A		
Cartesian coordina C 0.901	•	0.586849	
C 0.502	829 0.769096	0.333071	
C -0.894 C -1.864			
0 -1.591	884 -1.049777	-0.073455	
0 -0.384			
0 2.095 H 0.439			
C 1.212	414 1.628625	-0.655606	
H -1.109 H -1.083			
Н -2.898			

Н	-1.748306	0.635648	-1.231358	
Н	2.156168	-1.910354	0.265310	
Н	1.301757	2.650040	-0.281367	
Н	0.641760	1.676875	-1.589447	
Н	2.203139	1.246316	-0.884335	
Rotational	constants	(GHz): 2.8787500	1.9716900	1.3999900
Vibrational	l harmonic f	frequencies (cm-1):		
i553.3	2027	109.9272		129.4570
161.3	2925	272.9190		293.9918
335.0	0045	356.8991		383.6058
430.	7677	499.5686		584.3038
625.0	0749	816.1024		874.9959
937.0	0347	964.9763		987.8429
1010.4	4461	1035.3106		1075.9675
1087.3	1538	1189.3977		1224.8218
1245.0	0144	1264.3001		1303.5546
1334.	5962	1374.3540		1390.3968
1422.9	9022	1477.8849		1482.0055
1488.1	2023	1492.0330		1602.7358
3031.4	4077	3066.6412		3072.5900
3092.3	3654	3121.7575		3134.3623
3168.0	0763	3189.7552		3887.1174
		/		

Zero-point correction (Hartree): 0.139034

TS.HOCHCCH3CH2CH2OO.1-6Hshift.a.Ec

. . . . . . . . . . . . . . . E(CCSD(T)/Aug-CC-pVTZ) (Hartree): -420.80543099 E(CCSD(T)/Aug-CC-pVTZ) (Hartree): -420.80543095 E(CCSD/Aug-CC-pVTZ) (Hartree): -420.73000039 T1 diagnostic: 0.024966 E(MP2/Aug-CC-pVTZ) (Hartree): -420.67733307 E(MP3/Aug-CC-pVTZ) (Hartree): -420.6231131 E(PMP3/Aug-CC-pVTZ) (Hartree): -420.6231131 E(PMP3/Aug-CC-pVTZ) (Hartree): -420.72403263 E(UHF/Aug-CC-pVTZ) (Hartree): -419.12957042 E(UHF/Aug-CC-pVTZ) (Hartree): -419.1164555 E(UM062X/Aug-CC-pVTZ) (Hartree): -4121.41459562 Electronic state : 2-A Cartesian coordinates (Angs): Cartesian coordinates (Angs): 0 1.611663 -1.284114 H 0.570609 -1.436504 -0.619711 0.047100 -0.397947 2.231586 -1.100677 -0.228477 0.836472 C O -0.728993 1.585033 0.240864 0.992460 0.373594 C C C H 0.358900 0.156254 1.279457 -1.138816 0.506288 1.772511 -1.154259 -1.881294 -1.878237 0.561876 0.771877 -0.234616 H C -2.930091 -2.076507 -0.252592 1.567403 0 -0.482316 -0.583044 Н Н 2.343442 1.759914 -0.195592 1.326531 0.944954 -1.412172 Н н -0.024832 0.680104 2.261609 1.342327 0.223290 1.549750 Н H -2.740806 -1 Rotational constants (GHz): -1.145064 -0.177763 3.7713900 1.2756300 1.0917400 
 Kotational harmonic frequencies (cm-1):

 i2187.2165
 79.1229

 202.8478
 290.9588
 145.5697 295.2709 344.0117 403.4398 455.9409 495.2855 550,5102 563,2053 629.2395 656.4428 815.4285 873.4114 990.7497 917,9509 956,2470 1016.8466 1060.0645 1081.7357 1118.5491 1190.0307 1204.8801 1238.1535 1253.3422 1299.2440 1329.1686 1375.6154 1396.7598 1478.7994 1416.0353 1465.7503 1485.3532 1530.7273 1702.6711 3050.4029 3069.6122 3098.1448 3102.9731 3128.3971 3176.8308 3215.6662 3865.5866 Zero-point correction (Hartree): 0.134451

TS.HOCHCCH3CH2CH2OO.1-6Hshift.a.Et

E(UM062X/Aug-CC-pVTZ) (Hartree): -421.41378992

Electronic state : 2-A Cartesian coordinates (Angs):

. cestan	coordinates	(Augs).	
0	1.601501	-1.290271	-0.618535
H	0.561291	-1.438259	0.056889
С	-0.401768	-1.097574	0.847814
0	2.232270	-0.235626	0.001025
С	-0.713173	0.247279	0.381248
С	1.594707	0.986734	-0.362118
С	0.371862	1.287446	0.498634
H	0.154954	-1.145404	1.781839
H	-1.189898	-1.835589	0.756039
С	-1.868947	0.544929	-0.223165
0	-2.847699	-0.382535	-0.401426
H	-2.078130	1.543523	-0.589924
H	2.358378	1.750500	-0.211240

Н				
	1.332110	0.935967	-1.420313	
Н	-0.010168	2.268012	0.206377	
Н	0.697337	1.359552	1.540003	
Н	-3.610527	0.016269	-0.822647	
	constants (		1.2856200	1.0982000
Vibrationa. i2126.		requencies (cm-1): 82.8438		145.7752
213.0		269.8116		277.2568
325.9		373.3494		448.8572
472.		554.2206		568.7976
633.4		661.9724		823.5970
875.3		878.8346		957.0137
1001.	7419	1015.9198		1062.1319
1082.	5804	1119.0508		1198.9166
1199.9	9316	1231.2216		1252.2669
1295.3		1318.6255		1377.5621
1397.		1404.6352		1462.3339
1478.		1479.7281		1516.7170
1730. 3099.		3050.1858 3107.3536		3067.5503 3126.1656
3182.		3211.7110		3914.6619
		(Hartree): 0.134291	1	3314.0013
Loro point	0011000100	(	-	
TS.HOCHCCH	BCH2CH200.1-	6Hshift.b.Ec		
~~~~~~~~		~~~~~		
E(UM062X/A	1g-CC-pVTZ)	(Hartree): -421.413	342897	
Electronic	state : 2-A			
	coordinates			
0	-1.809153		-0.280637	
Н	-0.693200	1.491482	0.191782	
С	0.459690	1.311138	0.776573	
0	-1.506597	0.067604	-1.009623	
C C	0.653638		0.532762	
c	-1.543084 -0.494299	-1.075315 -0.994585	-0.157669 0.960701	
н	0.164990	1.569807	1.791662	
н	1.170044	2.019741	0.358664	
C	1.682250	-0.631587	-0.156204	
0	2.736439	0.031551	-0.672135	
Н	1.754807	-1.694854	-0.345186	
Н	-2.553466	-1.197939	0.236613	
Н	-1.317258	-1.896094	-0.838222	
Н	-0.152773	-2.001917	1.198934	
Н	-0.942200	-0.582073	1.864560	
Н	2.654362	0.974213	-0.496627	
		GHz): 3.3187200	1.4055600	1.2662400
i2094.4		requencies (cm-1):		123.8287
	±/5/	79.0026		
	2207	077 1050		
232.		277.1059		301.8495 434.8235
232.0 371.7	7860	378.3727		434.8235
232.0 371. 486.3	7860 2273	378.3727 537.4493		434.8235 568.2219
232.0 371.7	7860 2273 1325	378.3727		434.8235
232.0 371. 486.3 625.	7860 2273 1325 3569	378.3727 537.4493 708.2326		434.8235 568.2219 807.3081
232.0 371. 486.1 625.1 858.1	7860 2273 1325 3569 9063	378.3727 537.4493 708.2326 921.8416		434.8235 568.2219 807.3081 954.5784
232. 371. 486. 625. 858. 1018.9	7860 2273 1325 3569 9063 5619	378.3727 537.4493 708.2326 921.8416 1030.5444		434.8235 568.2219 807.3081 954.5784 1058.5716
232.4 371. 486.2 625. 858.3 1018.9 1082.3 1219.9 1287.3	7860 2273 1325 3569 9063 5619 9226 5495	378.3727 537.4493 708.2326 921.8416 1030.5444 1126.5080 1253.2084 1327.3345		$\begin{array}{r} 434.8235\\ 568.2219\\ 807.3081\\ 954.5784\\ 1058.5716\\ 1200.3832\\ 1266.0461\\ 1364.0460\end{array}$
232.0 371. 486. 625. 858. 1018.5 1082.4 1219.6 1287.4 1396.5	7860 2273 1325 3569 9063 5619 2226 5495 22710	378.3727 537.4493 708.2326 921.8416 1030.5444 1126.5080 1253.2084 1327.3345 1414.5928		$\begin{array}{r} 434.8235\\ 568.2219\\ 807.3081\\ 954.5784\\ 1058.5716\\ 1200.3832\\ 1266.0461\\ 1364.0460\\ 1482.8872\end{array}$
232.0 371. 486.1 625. 858.1 1018.9 1082.9 1219.9 1287.9 1396.1 1396.1	7860 2273 1325 3569 9063 5619 3226 5495 2710 3685	378.3727 537.4493 708.2326 921.8416 1030.5444 1126.5080 1253.2084 1327.3345 1414.5928 1498.0181		434.8235 568.2219 807.3081 954.5784 1058.5716 1200.3832 1266.0461 1364.0460 1482.8872 1501.1903
232.1 371. 486.3 625. 1018.3 1082.1 1219.4 1287.1 1396.3 1488.3 1689.5	7860 2273 3325 3569 3063 5619 3226 5495 2710 3685 3085	378.3727 537.4493 708.2326 921.8416 1030.5444 1126.5080 1253.2084 1327.3345 1414.5928 1498.0181 3068.2305		$\begin{array}{r} 434.8235\\ 568.2219\\ 807.3081\\ 954.5784\\ 1058.5716\\ 1200.3832\\ 1266.0461\\ 1364.0460\\ 1482.8872\\ 1501.1903\\ 3082.1468\\ \end{array}$
232.1 371. 486.5 625. 858.1 1082.1 1219.1 1287.1 1396.1 1488.3 1689.9 3098.4	7860 2273 3569 3063 5619 3226 5495 2710 2710 3685 3085 4667	378.3727 537.4493 708.2326 921.8416 1030.5444 1126.5080 1253.2084 1327.3345 1414.5928 1498.0181 3068.2305 3116.4651		434.8235 568.2219 807.3081 954.5784 1058.5716 1200.3832 1266.0461 1364.0460 1482.8872 1501.1903 3082.1468 3135.8086
232.1 371. 486.3 625. 858.3 1018.9 1022.1 1219.5 1227.1 1396.2 1488.3 1488.3 3098.3 3098.3	7860 2273 1325 5569 9063 5619 9226 5495 2710 5685 9085 9085 9085 6667 3543	$\begin{array}{c} 378.3727\\ 537.4493\\ 708.2326\\ 921.8416\\ 1030.5444\\ 1126.5080\\ 1253.2084\\ 1327.3345\\ 1414.5928\\ 1498.0181\\ 3068.2305\\ 3116.4651\\ 3212.3579\end{array}$	a	$\begin{array}{r} 434.8235\\ 568.2219\\ 807.3081\\ 954.5784\\ 1058.5716\\ 1200.3832\\ 1266.0461\\ 1364.0460\\ 1482.8872\\ 1501.1903\\ 3082.1468\\ \end{array}$
232.1 371. 486.3 625. 858.3 1018.9 1022.1 1219.5 1227.1 1396.2 1488.3 1488.3 3098.3 3098.3	7860 2273 1325 5569 9063 5619 9226 5495 2710 5685 9085 9085 9085 6667 3543	378.3727 537.4493 708.2326 921.8416 1030.5444 1126.5080 1253.2084 1327.3345 1414.5928 1498.0181 3068.2305 3116.4651	3	434.8235 568.2219 807.3081 954.5784 1058.5716 1200.3832 1266.0461 1364.0460 1482.8872 1501.1903 3082.1468 3135.8086
232.4 371.7 4665. 625. 1018.4 1082.1 1219.0 1287.4 1396.2 1488.3 3098.4 3098.4 3174.2 Zero-point	7860 2273 1325 3569 20063 5619 2226 5495 5495 2710 3685 30085 4667 3543 correction	$\begin{array}{c} 378.3727\\ 537.4493\\ 708.2326\\ 921.8416\\ 1030.5444\\ 1126.5080\\ 1253.2084\\ 1327.3345\\ 1414.5928\\ 1498.0181\\ 3068.2305\\ 3116.4651\\ 3212.3579\end{array}$	3	434.8235 568.2219 807.3081 954.5784 1058.5716 1200.3832 1266.0461 1364.0460 1482.8872 1501.1903 3082.1468 3135.8086
232.1 371. 486.3 625. 858.3 1082.1 1219.1 1287.1 1396.3 1488.3 1689.1 3098. 3174.3 Zero-point TS.HOCHCCH3	7860 2273 3325 3569 3063 5619 2226 5495 2710 3685 3085 543 correction 3CH2CH200.1-	378.3727 537.4493 708.2326 921.8416 1030.5444 1126.5080 1253.2084 1327.3345 1414.5928 1498.0181 3068.2305 3116.4651 3212.3579 (Hartree): 0.134683		434.8235 568.2219 807.3081 954.5784 1058.5716 1200.3832 1266.0461 1364.0460 1482.8872 1501.1903 3082.1468 3135.8086
232.1 371.7 466.5 625. 858.1 1082.1 1219.0 1287.1 1396.1 1488.3 3098.4 3174.2 Zero-point TS.HOCHCCH. E(UM062X/A	7860 2273 3325 3569 0063 5619 9226 5495 2710 3685 30085 4667 3543 correction 3CH2CH200.1- 	378.3727 537.4493 708.2326 921.8416 1030.5444 1126.5080 1253.2084 1327.3345 1414.5928 1498.0181 3068.2305 3116.4651 3212.3579 (Hartree): 0.134682 6Hshift.b.Et 		434.8235 568.2219 807.3081 954.5784 1058.5716 1200.3832 1266.0461 1364.0460 1482.8872 1501.1903 3082.1468 3135.8086
232.1 371. 486.2 625. 888.3 1018.3 1082.1 1219.1 1219.1 1287.1 1336.2 1488.3 1488.3 1488.3 1488.3 3098.3 3098.3 3174.3 Zero-point TS.HOCHCCH3 ELUMO62X/AR Electronic	7860 2273 1325 3569 3619 3226 5495 7710 3685 3085 4667 3543 correction 3CH2CH200.1- 	378.3727 537.4493 708.2326 921.8416 1030.5444 1126.5080 1253.2084 1327.3345 1414.5928 1498.0181 3068.2305 3116.4651 3212.3579 (Hartree): 0.134683 6Hshift.b.Et 		434.8235 568.2219 807.3081 954.5784 1058.5716 1200.3832 1266.0461 1364.0460 1482.8872 1501.1903 3082.1468 3135.8086
232.1 371. 486.2 625. 858.3 1082.1 129.1 129.1 1287.1 1396.3 1488.3 1689.1 3098.3 3174.3 Zero-point TS.HOCHCCH. Electronic Cartesian	7860 2273 1325 3569 3063 5619 2226 5495 2710 5685 5085 5643 correction 3CH2CH200.1- 	378.3727 537.4493 708.2326 921.8416 1030.5444 1126.5080 1253.2084 1327.3345 1414.5928 1498.0181 3068.2305 3116.4651 3212.3579 (Hartree): 0.134683 6Hshift.b.Et 	202505	434.8235 568.2219 807.3081 954.5784 1058.5716 1200.3832 1266.0461 1364.0460 1482.8872 1501.1903 3082.1468 3135.8086
232. 371. 466. 625. 858. 1018. 1082. 1219. 1287. 1396. 1488. 3098. 3174. Zero-point TS.HOCHCCH. Electronic Cartesian 0	7860 2273 3325 3569 9063 5619 9226 5495 2710 5685 9085 4667 3543 correction 3CH2CH200.1- 	378.3727 537.4493 708.2326 921.8416 1030.5444 1126.5080 1253.2084 1327.3345 1414.5928 1498.0181 3068.2305 3116.4651 3212.3579 (Hartree): 0.134683 6Hshift.b.Et 	-0.292037	434.8235 568.2219 807.3081 954.5784 1058.5716 1200.3832 1266.0461 1364.0460 1482.8872 1501.1903 3082.1468 3135.8086
232.0 371. 4665. 858. 1018.9 1022.1 1219.0 1287.1 1336.1 1488.1 1488.1 1488.3 1488.3 3098.3 3098.3 3174.1 Zero-point TS.HOCHCCH: Cuto62X/A Electronic Cartesian 0 0 H	7860 2273 3325 3569 3063 5619 2226 5495 2710 3685 3085 6667 3543 correction 3CH2CH200.1- - 1.80106 state : 2-A coordinates -1.80106 -0.680972	378.3727 537.4493 708.2326 921.8416 1030.5444 1126.5080 1253.2084 1327.3345 1414.5928 1498.0181 3068.2305 3116.4651 3212.3579 (Hartree): 0.134683 6Hshift.b.Et 	202505 -0.292037 0.182105	434.8235 568.2219 807.3081 954.5784 1058.5716 1200.3832 1266.0461 1364.0460 1482.8872 1501.1903 3082.1468 3135.8086
232.4 371. 4466.5 625. 858.3 1018.1 1219.4 1219.4 1219.4 1287.4 3098.4 3098.4 3174.3 Zero-point TS.HOCHCCH: Cartesian C H C	7860 2273 1325 3569 9063 5619 9226 5495 2710 3685 9085 1667 3543 correction 3CH2CH200.1- - - - - cordinates -1.801016 - 0.680972 0.458122	378.3727 537.4493 708.2326 921.8416 1030.5444 1126.5080 1253.2084 1327.3345 1414.5928 1498.0181 3068.2305 3116.4651 3212.3579 (Hartree): 0.134683 6Hshift.b.Et 	-0.292037 0.182105 0.788425	434.8235 568.2219 807.3081 954.5784 1058.5716 1200.3832 1266.0461 1364.0460 1482.8872 1501.1903 3082.1468 3135.8086
232. 371. 466. 525. 858. 1018. 1082. 1219. 1229. 1229. 1488. 3098. 3174. Zero-point TS.HOCHCCH. Electronic Cartesian 0 H C 0	7860 2273 3325 3569 9063 5619 9226 5495 2710 3685 9085 4667 3543 correction 3CH2CH200.1- - - - - - - - - - - - - - - - - - -	378.3727 537.4493 708.2326 921.8416 1030.5444 1126.5080 1253.2084 1327.3345 1414.5928 1498.0181 3068.2305 3116.4651 3212.3579 (Hartree): 0.134683 6Hshift.b.Et 	-0.292037 0.182105 0.788425 -1.018020	434.8235 568.2219 807.3081 954.5784 1058.5716 1200.3832 1266.0461 1364.0460 1482.8872 1501.1903 3082.1468 3135.8086
232.0 371. 4665. 858. 1018.1 129.1 1287.1 1386.1 1488.1 1488.1 1488.3 1488.3 3098.3 3098.3 3174.1 Zero-point TS.HOCHCCH: Cartesian 0 0 H C C	7860 2273 3325 3569 3063 5619 2226 5495 7710 3685 3085 6667 3543 correction 3CH2CH200.1- 54667 3543 correction 3CH2CH200.1- 54667 3543 correction 3CH2CH200.1- 54667 3543 correction 3CH2CH200.1- 5660 71.80106 -0.680972 0.458122 -1.805795 0.640213	378.3727 537.4493 708.2326 921.8416 1030.5444 1126.5080 1253.2084 1327.3345 1414.5928 1498.0181 3068.2305 3116.4651 3212.3579 (Hartree): 0.134683 6Hshift.b.Et 	-0.292037 0.182105 0.788425 -1.018020 0.546660	434.8235 568.2219 807.3081 954.5784 1058.5716 1200.3832 1266.0461 1364.0460 1482.8872 1501.1903 3082.1468 3135.8086
232.4 371. 4466.5 625. 858.3 1018.1 1219.4 1219.4 1219.4 1287.4 3098.4 3098.4 3098.3 3174.2 Zero-point TS.HOCHCCH. Cartesian O C C C	7860 2273 3325 3569 9063 5619 9226 5495 2710 3685 9085 1667 3543 correction 3CH2CH200.1- 	378.3727 537.4493 708.2326 921.8416 1030.5444 1126.5080 1253.2084 1327.3345 1414.5928 1498.0181 3068.2305 3116.4651 3212.3579 (Hartree): 0.134683 6Hshift.b.Et 	-0.292037 0.182105 0.788425 -1.018020 0.546660 -0.163841	434.8235 568.2219 807.3081 954.5784 1058.5716 1200.3832 1266.0461 1364.0460 1482.8872 1501.1903 3082.1468 3135.8086
232.0 371. 4665. 858. 1018.1 129.1 1287.1 1386.1 1488.1 1488.1 1488.3 1488.3 3098.3 3098.3 3174.1 Zero-point TS.HOCHCCH: Cartesian 0 0 H C C	7860 2273 3325 3569 3063 5619 2226 5495 7710 3685 3085 6667 3543 correction 3CH2CH200.1- 54667 3543 correction 3CH2CH200.1- 54667 3543 correction 3CH2CH200.1- 54667 3543 correction 3CH2CH200.1- 5660 71.80106 -0.680972 0.458122 -1.805795 0.640213	378.3727 537.4493 708.2326 921.8416 1030.5444 1126.5080 1253.2084 1327.3345 1414.5928 1498.0181 3068.2305 3116.4651 3212.3579 (Hartree): 0.134683 6Hshift.b.Et 	-0.292037 0.182105 0.788425 -1.018020 0.546660	434.8235 568.2219 807.3081 954.5784 1058.5716 1200.3832 1266.0461 1364.0460 1482.8872 1501.1903 3082.1468 3135.8086
232. 371. 466. 525. 858. 1018. 1082. 1219. 1229. 1229. 1488. 3098. 3098. 3174. Zero-point TS.HOCHCCH. Electronic Cartesian C H C C C C	7860 2273 3325 3569 3063 5619 2226 5495 2710 3685 3085 543 correction 3CH2CH200.1- 3CH2CH200.1- 3CH2CH200.1- 543 correction 3CH2CH200.1- 543 correction 3CH2CH200.1- 543 correction 3CH2CH200.1- 543 correction 3CH2CH200.1- 543 correction 3CH2CH200.1- 543 correction 3CH2CH200.1- 543 correction 3CH2CH200.1- 555 3CH200 543 correction 3CH2CH200.1- 555 3CH200 543 correction 3CH2CH200.1- 555 3CH200 543 correction 3CH2CH200.1- 555 3CH200 543 543 correction 3CH2CH200.1- 555 3CH200 543 543 correction 3CH2CH200.1- 555 3CH200 543 543 correction 3CH2CH200.1- 555 3CH200 543 543 correction 3CH2CH200.1- 555 3CH200 555 555 3CH200 555 555 3CH200 555 555 555 555 555 555 555 555 555	378.3727 537.4493 708.2326 921.8416 1030.5444 1126.5080 1253.2084 1327.3345 1414.5928 1498.0181 3068.2305 3116.4651 3212.3579 (Hartree): 0.134683 6Hshift.b.Et 	-0.292037 0.182105 0.788425 -1.018020 0.546060 -0.163841 0.957098	434.8235 568.2219 807.3081 954.5784 1058.5716 1200.3832 1266.0461 1364.0460 1482.8872 1501.1903 3082.1468 3135.8086
232. 371. 466. 525. 858. 1082. 1219. 1229. 1287. 1396. 1488. 3098. 3074. Zero-point TS.HOCHCCH. Electronic Cartesian C C C C C H H C C C H H C	7860 2273 3325 3569 3619 3226 3495 2226 3495 22710 3685 3085 36467 3543 correction 36H2CH200.1- - - - - - - - - - - - - - - - - - -	378.3727 537.4493 708.2326 921.8416 1030.5444 1126.5080 1253.2084 1327.3345 1414.5028 1498.0181 3068.2305 3116.4651 3212.3579 (Hartree): -0.134683 6Hshift.b.Et 	202505 -0.292037 0.182105 0.788425 -1.018020 0.546060 -0.163841 0.957098 1.795354	434.8235 568.2219 807.3081 954.5784 1058.5716 1200.3832 1266.0461 1364.0460 1482.8872 1501.1903 3082.1468 3135.8086
232.4 371. 4665. 858.3 1082.4 1219.4 1287.4 1396.3 1488.3 1488.3 1488.3 1488.3 3098.4 3098.4 3174.3 Zero-point TS.HOCHCCH: Certesian 6 0 H C C C C C C C H H H C C O	7860 2273 325 3569 3619 2226 5495 22710 3685 3085 36467 3543 correction 36H2CH200.1- 	378.3727 537.4493 708.2326 921.8416 1030.5444 1126.5080 1253.2084 1327.3345 1414.5928 1498.0181 3068.2305 3116.4651 3212.3579 (Hartree): 0.134683 6Hshift.b.Et 	-0.292037 0.182105 0.788425 -1.018020 0.546060 -0.163841 0.957098 1.795354 0.373802 -0.141367 -0.600182	434.8235 568.2219 807.3081 954.5784 1058.5716 1200.3832 1266.0461 1364.0460 1482.8872 1501.1903 3082.1468 3135.8086
232.4 371. 4665. 858.3 1018.3 129.4 1219.4 1219.4 1219.4 1287.4 3098.4 3099.4 3009.4 3009.4 3009.4 3009.4 3009.4 3009.4 3009.4 3	7860 2273 325 3569 3669 3226 5495 7710 3685 3085 3647 3647 3647 3647 3647 3647 3647 3647	378.3727 537.4493 708.2326 921.8416 1030.5444 1126.5080 1253.2084 1327.3345 1414.5928 1498.0181 3068.2305 3116.4651 3212.3579 (Hartree): 0.134683 6Hshift.b.Et 	202505 -0.292037 0.182105 0.788425 -1.018020 0.546060 -0.163841 0.957098 1.795354 0.373802 -0.141367 -0.600182 -0.347278	434.8235 568.2219 807.3081 954.5784 1058.5716 1200.3832 1266.0461 1364.0460 1482.8872 1501.1903 3082.1468 3135.8086
232. 371. 466. 525. 858. 10182. 1219. 1229. 1287. 1396. 1488. 3098. 3174. Zero-point TS.HOCHCCH. Electronic Cartesian C C C C C H H H C O C C C H H H	7860 2273 3325 3569 3063 5619 2226 5495 2710 3685 3085 3085 3085 3085 3643 correction 3CH2CH200.1- 5434 correction 3CH2CH200.1- 5434 correction 3CH2CH200.1- 5435 343 correction 3CH2CH200.1- 3685 343 correction 3CH2CH200.1- 3685 343 correction 3CH2CH200.1- 3685 343 correction 3CH2CH200.1- 3685 343 343 343 343 343 343 343 343 343 34	378.3727 537.4493 708.2326 921.8416 1030.5444 1126.5080 1253.2084 1327.3345 1414.5928 1498.0181 3068.2305 3116.4651 3212.3579 (Hartree): -0.134683 6Hshift.b.Et 	202505 -0.292037 0.182105 0.788425 -1.018020 0.546060 -0.163841 0.957098 1.795354 0.373802 -0.141367 -0.600182 -0.347278 0.231818	434.8235 568.2219 807.3081 954.5784 1058.5716 1200.3832 1266.0461 1364.0460 1482.8872 1501.1903 3082.1468 3135.8086
232.0 371. 4665. 858.1 1082.1 1219.3 1287.1 1396.3 1488.3 1488.3 1488.3 3098.4 3098.4 3174.3 Zero-point TS.HCHCCH. Electronic Cartesian 0 0 H C C C C C C C H H H H H	7860 2273 325 3569 3619 2226 35495 2226 35495 2226 36495 36495 36495 36495 36495 36497 36497 36497 36497 36497 364972 0.458122 0.458129 0.640213 -1.80106 0.137967 1.204489 1.677405 2.66010 1.766000 -2.566519 -1.340686	378.3727 537.4493 708.2326 921.8416 1030.5444 1126.5080 1253.2084 1327.3345 1414.5928 1498.0181 3068.2305 3116.4651 3212.3579 (Hartree): 0.134683 6Hshift.b.Et 	202505 -0.292037 0.182105 0.788425 -1.018020 0.546060 -0.163841 0.357098 1.795354 0.373802 -0.141367 -0.600182 -0.347278 0.231818 -0.842239	434.8235 568.2219 807.3081 954.5784 1058.5716 1200.3832 1266.0461 1364.0460 1482.8872 1501.1903 3082.1468 3135.8086
232.0 371. 4665. 858.1 1018.2 1219.1 1287.1 1336.1 1488.3 1488.3 1488.3 1488.3 3098.4 3098.4 3098.4 3098.4 3098.4 3098.4 148.5 100.5 148.5 148.5 148.5 148.5 148.5 148.5 148.5 148.5 148.5 168.5 168.5 168.5 168.5 168.5 174.5 175.10 CCH.5 C C C C C C C C C C C C H H H H H H H	7860 2273 325 3569 3619 3226 3495 7710 3685 3085 3645 3647 3647 3647 3647 3647 3647 3647 3647	378.3727 537.4493 708.2326 921.8416 1030.5444 1126.5080 1253.2084 1327.3345 1414.5928 1498.0181 3068.2305 3116.4651 3212.3579 (Hartree): 0.134683 6Hshift.b.Et 	202505 -0.292037 0.182105 0.788425 -1.018020 0.546060 -0.163841 0.957098 1.795554 0.373802 -0.141367 -0.600182 -0.347278 0.231818 0.	434.8235 568.2219 807.3081 954.5784 1058.5716 1200.3832 1266.0461 1364.0460 1482.8872 1501.1903 3082.1468 3135.8086
232. 371. 4665. 858. 10182. 11219. 12267. 1396. 1488. 3098. 3098. 3174. Zero-point TS.HOCHCCH: Electronic Cartesian C C C C C C C H H H H H H H H	7860 2273 325 3569 3669 3619 2226 5495 2710 3685 3085 543 correction 3CH2CH200.1- 543 correction 3CH2CH200.1- 543 correction 3CH2CH200.1- 55543 correction 3CH2CH200.1- 55553 co.55553 co.55553 co.55553 co.55553 co.55555 co.55555 co.55555 co.55555 co.55555 co.55555 co.55555 co.55555 co.55555 co.55555 co.555555 co.555555 co.555555 co.555555 co.555555 co.555555 co.555555 co.555555 co.555555 co.555555 co.555555 co.555555 co.555555 co.555555 co.555555 co.555555 co.5555555 co.5555555 co.55555555 co.55555555 co.5555555555	378.3727 537.4493 708.2326 921.8416 1030.5444 1126.5080 1253.2084 1327.3345 1414.5928 1498.0181 3068.2305 3116.4651 3212.3579 (Hartree): 0.134683 6Hshift.b.Et 	202505 -0.292037 0.182105 0.788425 -1.018020 0.546060 0.957098 1.795354 0.373802 -0.141367 -0.600182 -0.347278 0.231818 -0.842239 1.183006 1.865159	434.8235 568.2219 807.3081 954.5784 1058.5716 1200.3832 1266.0461 1364.0460 1482.8872 1501.1903 3082.1468 3135.8086
232.0 371. 4665. 858.1 1082.1 1219.2 1229.7 1396.2 1488.3 1488.3 1488.3 3098.4 3098.4 3174.2 Zero-point TS.HOCHCCH. E(UM06ZX/A Electronic Cartesian 0 0 H C C C C C C C C C C C C C C C C C	7860 2273 325 325 3569 3619 2226 35495 22710 3685 36495 3543 correction 36H2CH200.1- 3543 correction 36H2CH200.1- 3543 correction 36H2CH200.1- 3553 36H2CH200.1- 3553 36H2CH200.1- 3553 36H2CH200.1- 3553 36H2CH200.1- 3553 36H2CH200.1- 35533 3755337553 375533 375553 375553 375553 3755533 3755553 3755553 3755553 3755555555	378.3727 537.4493 708.2326 921.8416 1030.5444 1126.5080 1253.2084 1327.3345 1414.5928 1498.0181 3068.2305 3116.4651 3212.3579 (Hartree): 0.134682 6Hshift.b.Et 	202505 -0.292037 0.182105 0.788425 -1.018020 0.546060 -0.163841 0.957098 1.795354 0.373802 -0.141367 -0.600182 -0.347278 0.231818 -0.842239 1.183006 1.865159 -1.078065	434,8235 568,2219 807,3081 954,5784 1055,5716 1200,3822 1266,0461 1364,0460 1482,8872 1501,1903 3082,1468 3135,8086 3857,4644
232.0 371. 4665. 858.1 1018.2 1219.1 1287.1 1336.1 1488.3 1488.3 1488.3 1488.3 3098.4 3098.4 3098.4 3098.4 3098.4 3098.4 148.5 168.5 10 148.5 168.5 174.5 175.10 CCH C C C C C C C C C C C H H H H H H	7860 2273 325 3569 3619 3226 3495 7710 3685 3085 3685 3085 3685 3685 3685 3685 3685 3685 3685 36	378.3727 537.4493 708.2326 921.8416 1030.5444 1126.5080 1253.2084 1327.3345 1414.5928 1498.0181 3068.2305 3116.4651 3212.3579 (Hartree): 0.134682 6Hshift.b.Et 	202505 -0.292037 0.182105 0.788425 -1.018020 0.546060 -0.163841 0.957098 1.795354 0.373802 -0.141367 -0.600182 -0.347278 0.231818 -0.842239 1.183006 1.865159 -1.078065	434.8235 568.2219 807.3081 954.5784 1058.5716 1200.3832 1266.0461 1364.0460 1482.8872 1501.1903 3082.1468 3135.8086
232. 371. 486. 625. 888. 1082. 1219. 1229. 1237. 1396. 1488. 1689. 3098. 3098. 3098. 3098. 3098. 3098. Composite Electronic Cartesian 0 H C C C C H H H H H H H H H H H H H	7860 2273 325 3569 3669 3619 3226 5495 2710 3685 3685 3685 3685 3685 3685 3685 3685	378.3727 537.4493 708.2326 921.8416 1030.5444 1126.5080 1253.2084 1327.3345 1414.5928 1498.0181 3068.2305 3116.4651 3212.3579 (Hartree): 0.134683 6Hshift.b.Et 	202505 -0.292037 0.182105 0.788425 -1.018020 0.546060 -0.163841 0.957098 1.795354 0.373802 -0.141367 -0.600182 -0.347278 0.231818 -0.842239 1.183006 1.865159 -1.078065	434.8235 568.2219 807.3081 954.5784 1058.5716 1200.3832 1266.0461 1364.0460 1482.8872 1501.1903 3082.1468 3135.8086 3857.4644
232.0 371. 4665. 858.1 1018.2 1219.1 1287.1 1336.1 1488.3 1488.3 1488.3 1488.3 3098.4 3098.4 3098.4 3098.4 3098.4 3098.4 148.5 168.5 10 148.5 168.5 174.5 175.HOCHCCH CC CC CC CC CC CC CC H H H H H H	7860 2273 325 325 3569 3619 3226 35495 32710 3685 3085 3645 3543 correction 36H2CH200.1- 3543 correction 36H2CH200.1- 3543 correction 36H2CH200.1- 3555 36H2CH200.1- 3555137 -0.505830 0.137967 1.204489 1.677405 2.68010 1.766000 0.137967 1.204489 1.677405 2.68519 1.204489 1.677405 2.685110 1.766000 2.566519 -1.340686 -0.165710 -0.955428 3.325829 constants (1 harmonic f 2824	378.3727 537.4493 708.2326 921.8416 1030.5444 1126.5080 1253.2084 1327.3345 1414.5928 1498.0181 3068.2305 3116.4651 3212.3579 (Hartree): 0.134682 6Hshift.b.Et 	202505 -0.292037 0.182105 0.788425 -1.018020 0.546060 -0.163841 0.957098 1.795354 0.373802 -0.141367 -0.600182 -0.347278 0.231818 -0.842239 1.183006 1.865159 -1.078065	434,8235 568,2219 807,3081 954,5784 1055,5716 1200,3822 1266,0461 1364,0460 1482,8872 1501,1903 3082,1468 3135,8086 3857,4644
232.4 371. 4665. 858.3 1082.4 1219.4 1229.4 1237.4 1396.2 1488.3 1488.3 1488.3 1488.3 1488.3 2009.4 3098.4 3098.4 3098.4 3098.4 3098.4 1488.5 1489.5 1499.5	7860 2273 325 3569 3619 3226 5495 7710 3685 3085 4667 3543 correction 3CH2CH200.1- 5545 3CH2CH200.1- 5545 3CH2CH200.1- 5545 3CH2CH200.1- 3CH2C-pVTZ) 5454 543 correction 3CH2CH200.1- 555137 -0.680972 0.458122 -1.505785 0.640213 -1.555137 -0.505830 0.137967 1.204489 1.677405 2.68010 1.766000 -2.566519 -1.34068 -0.165710 -0.955428 3.325829 constants (1 harmonic f 284 7208	378.3727 537.4493 708.2326 921.8416 1030.5444 1126.5080 1253.2084 1327.3345 1414.5928 1498.0181 3068.2305 3116.4651 3212.3579 (Hartree): 0.134682 6Hshift.b.Et 	202505 -0.292037 0.182105 0.788425 -1.018020 0.546060 -0.163841 0.957098 1.795354 0.373802 -0.141367 -0.600182 -0.347278 0.231818 -0.842239 1.183006 1.865159 -1.078065	434.8235 568.2219 807.3081 954.5784 1055.5716 1200.3822 1266.0461 1364.0460 1482.8872 1501.1903 3082.1468 3135.8086 3857.4644
232.4 371. 4665. 858.3 1082.1 1219.3 1229.7 1396.3 1488.3 1488.3 1488.3 1488.3 1488.3 3098.4 3098.4 3098.4 3098.4 3098.4 1488.3 1488.3 1488.3 1488.3 1488.3 1488.3 1488.4 1489.4 1499.4	7860 2273 3255 3569 3619 2226 35495 22710 3685 36495 3543 correction 36H2CH200.1- 	378.3727 537.4493 708.2326 921.8416 1030.5444 1126.5080 1253.2084 1327.3345 1414.5928 1498.0181 3068.2305 3116.4651 3212.3579 (Hartree): 0.134683 6Hshift.b.Et 	202505 -0.292037 0.182105 0.788425 -1.018020 0.546060 -0.163841 0.957098 1.795354 0.373802 -0.141367 -0.600182 -0.347278 0.231818 -0.842239 1.183006 1.865159 -1.078065	434.8235 568.2219 807.3081 954.5784 1055.5716 1200.3832 1266.0461 1364.0460 1482.8872 1501.1903 3082.1488 3135.8086 3857.4644 1.2706800 118.0649 296.7965 412.4711 565.4153
232.4 371. 486.5 858.3 1082.4 1219.5 1229.7 1396.2 1488.3 1689.5 3098.4 1488.5 C C C C C C C C C C C C C C C C C C C	7860 2273 3255 3569 3619 2226 35495 22710 3685 36495 3543 correction 36H2CH200.1- 	378.3727 537.4493 708.2326 921.8416 1030.5444 1126.5080 1253.2084 1327.3345 1414.5928 1498.0181 3068.2305 3116.4651 3212.3879 (Hartree): 0.134683 6Hshift.b.Et 	202505 -0.292037 0.182105 0.788425 -1.018020 0.546060 -0.163841 0.957098 1.795354 0.373802 -0.141367 -0.600182 -0.347278 0.231818 -0.842239 1.183006 1.865159 -1.078065	434.8235 568.2219 807.3081 954.5784 1058.5716 1200.3832 1266.0461 1364.0460 1482.8872 1501.1903 3082.1468 3135.8086 3857.4644 1.2706800 118.0649 296.7965 412.4711

E(UM062X/A	ug-CC-pVTZ) (Hartree): -421.4	14926728	
	state : 2-A			
Cartesian	coordinates (Angs):		
С	1.130828	1.189643	0.118372	
C	1.238603	-0.132009	-0.010035	
C	0.223458	-1.204350	0.298823	
C	-1.174937	-0.855596	0.776147	
0	-2.076071	-0.621963	-0.337399	
0	-1.939195	0.550472	-0.866455	
0	0.048799	1.933320	0.470619	
Н	2.005167	1.806843	-0.055894	
C	2.555327	-0.707592	-0.455973	
Н	0.121413	-1.869420	-0.565394	
Н	0.663012	-1.830250	1.083227	
Н	-1.627782	-1.712607	1.269338	
Н	-1.213156	0.009725	1.433576	
Н	-0.745437	1.559668	0.057560	
Н	3.299289	0.071191	-0.610861	
Н	2.443891	-1.258622 -1.411728	-1.393007	
Н				
	. constants (G			1.1689500
	0365	equencies (cm-1)		100 7051
	5005	77.65 212.42		189.7251
	7088	342.30		301.1457 426.8330
	3245	555.57		612.1342
	9066	774.36		863.0769
	0358	972.80		1009.5127
1050.		1071.72		1096.5676
1181.		1220.73		1247.8945
1277.		1332.85		1356.0380
1407.		1409.23		1419.2418
1438.		1461.55		1484.0105
1501.		1507.080		1769.4280
3030.		3041.76		3055.8862
3088.		3111.88		3143.4802
3168.	9225	3179.498		3648.0915
		Hartree): 0.1403		
Zero-point	, correction (
Zero-point	correction (nartree): 0.140.	570	
-		naitiee). 0.140.	570	
носнсснзсн	I2CH2OD.Zcppc	naitiee). 0.140.	570	
носнсснзсн	I2CH2OO.Zcppc			
HOCHCCH3CH E (UM062X/A	I2CH2OO.Zcppc	Hartree): -421.4		
HOCHCCH3CH E(UMO62X/A Electronic	U2CH2OO.Zcppc Lug-CC-pVTZ) (state : 2-A	Hartree): -421.4		
HOCHCCH3CH E(UMO62X/A Electronic	I2CH200.Zcppc Lug-CC-pVTZ) (state : 2-A coordinates (Hartree): -421.4		
HOCHCCH3CH E(UM062X/A Electronic Cartesian	I2CH200.Zcppc Lug-CC-pVTZ) (state : 2-A coordinates (Hartree): -421.4	44991842	
HOCHCCH3CH E(UMO62X/A Electronic Cartesian C	I2CH200.Zcppc ug-CC-pVTZ) (state : 2-A coordinates (1.302368	Hartree): -421.4 Angs): 1.134243	44991842 −0.052999	
HOCHCCH3CH E(UM062X/A Electronic Cartesian C C	12CH200.Zcppc ug-CC-pVTZ) (state : 2-A coordinates (1.302368 1.292066	Hartree): -421.4 Angs): 1.134243 -0.197500 -1.112402	-0.052999 -0.038492	
HOCHCCH3CE E(UM062X/A Electronic Cartesian C C C	I2CH200.Zcppc uug-CC-pVTZ) (state : 2-A coordinates (1.302368 1.292066 0.113401	Hartree): -421.4 Angs): 1.134243 -0.197500 -1.112402 -0.564118	-0.052999 -0.038492 0.187562	
HOCHCCH3CH E(UM062X/A Electronic Cartesian C C C C C C	<pre>L2CH200.Zcppc </pre>	Hartree): -421.4 Angs): 1.134243 -0.197500 -1.112402 -0.564118 0.273034 -0.422441	-0.052999 -0.038492 0.187562 0.907252	
HOCHCCH3CH E(UMO62X/A Electronic Cartesian C C C C C C C C C C C C C	12CH200.Zcppc lug-CC-pVTZ) (: state : 2-A coordinates (1.302368 1.292066 0.113401 -1.101218 -1.906118	Hartree): -421.4 Angs): 1.134243 -0.197500 -1.112402 -0.564118 0.273034 -0.422441 2.017500	-0.052999 -0.038492 0.187562 0.907252 0.035929 -0.870935 0.086638	
HOCHCCH3CF E(UM062X/A Electronic Cartesian C C C C C C 0 0 H	I2CH200.Zcppc state: 2-A coordinates (1.302368 1.292066 0.113401 -1.101218 -1.906118 -2.522093 0.278841 2.242014	Hartree): -421.4 Angs): 1.134243 -0.197500 -1.112402 -0.564118 0.273034 -0.422441 2.017500 1.657752	-0.052999 -0.038492 0.187562 0.907252 0.035929 -0.870935 0.086638 -0.178460	
HOCHCCH3CF E(UM062X/A Electronic Cartesian C C C C C C 0 0 0 H C C	<pre>L2CH200.Zcppc </pre>	Hartree): -421.4 Angs): 1.134243 -0.197500 -1.112402 -0.564118 0.273034 -0.422441 2.017500 1.657752 -0.932962	-0.052999 -0.038492 0.187562 0.907252 0.035929 -0.870935 0.086638 -0.178460 -0.282837	
HOCHCCH3CH Electronic Cartesian C C C C C C C C C C C C H H	I2CH200.Zcppc state : 2-A coordinates (1.302368 1.292066 0.113401 -1.101218 -1.906118 -2.522093 0.278841 2.242014 2.581383 -0.224491	Hartree): -421.4 Angs): 1.134243 -0.197500 -1.112402 -0.564118 0.273034 -0.422441 2.017500 1.657752 -0.932962 -1.555542	-0.052999 -0.038492 0.187562 0.907252 0.035929 -0.870935 0.086638 -0.178460 -0.282837 -0.754835	
HOCHCCH3CF E(UM062X/A Electronic Cartesian C C C C C C C O 0 H C C H H H	I2CH200.Zcppc : state : 2-A coordinates (1.302368 1.292066 0.113401 -1.101218 -1.906118 -2.522083 0.278841 2.242014 2.581383 -0.224991 0.469624	Hartree): -421.4 Angs): 1.134243 -0.197500 -1.112402 -0.564118 0.273034 -0.422441 2.017500 1.657752 -0.932962 -1.555842 -1.955295	-0.052999 -0.038492 0.187562 0.035929 -0.870935 0.086638 -0.178460 -0.282837 -0.754835 0.788785	
HOCHCCH3CH E(UM062X/A Electronic Cartesian C C C C C C C O O O H C C H H H H	I2CH200.Zcppc aug-CC-pVT2) (state : 2-A coordinates (1.302368 1.292066 0.113401 -1.101218 -1.906118 -2.522093 0.278841 2.242014 2.581383 -0.224491 0.469624 -1.753771	Hartree): -421.4 Angs): 1.134243 -0.197500 -1.512402 -0.564118 0.273034 -0.422441 2.017500 1.657752 -0.932962 -1.555842 -1.953295 -1.364950	-0.052999 -0.038492 0.187562 0.907252 0.035929 -0.870935 0.086638 -0.178460 -0.282837 -0.754835 0.789785 1.247106	
HOCHCCH3CH Electronic Cartesian C C C C C C C C C C C C C C H H H H H	I2CH200.Zcppc state : 2-A coordinates (1.302368 1.292066 0.113401 -1.101218 -1.906118 -2.522093 0.278841 2.242014 2.581383 -0.224491 0.469624 -1.753771 -0.836385	Hartree): -421.4 Angs): 1.134243 -0.197500 -1.112402 -0.564118 0.273034 -0.422441 2.017500 1.657752 -0.932962 -1.555842 -1.953295 -1.364950 0.090558	-0.052999 -0.038492 0.187562 0.907252 0.035929 -0.870935 0.086638 -0.178460 -0.282837 -0.754835 0.789785 1.247106 1.735721	
HOCHCCH3CH Electronic Cartesian C C C C C C C C C C C C C C H H H H H	I2CH200.Zcppc state: 2-A coordinates: (1.302368 1.292066 0.113401 -1.101218 -1.906118 -2.522093 0.278841 2.242014 2.581383 0.278841 0.469624 -1.753771 -0.836995 -0.571467	Hartree): -421.4 Angs): 1.134243 -0.197500 -1.112402 -0.564118 0.273034 -0.422441 2.017500 1.657752 -0.932962 -1.953295 -1.364950 0.090558 1.619975	-0.052999 -0.038492 0.187562 0.035929 -0.870935 0.086638 -0.178460 -0.282837 -0.754835 0.789785 1.247106 1.735721 -0.129949	
HOCHCCH3CF E(UM062X/A Electronic Cartesian C C C C C C C O O O O H C C H H H H H H	I2CH200.Zcppc state: 2-A coordinates (1.302368 1.292066 0.113401 -1.101218 -1.906118 -2.522093 0.278841 2.242014 2.581383 -0.224491 0.469624 -1.753771 -0.836395 -0.571467 3.407289	Hartree): -421.4 Angs): 1.134243 -0.197500 -1.112402 -0.564118 0.273034 -0.422441 2.017500 1.657752 -0.932962 -1.55542 -1.95295 -1.364950 0.090558 1.619975 -0.247262	-0.052999 -0.038492 0.187562 0.907252 0.035929 -0.870935 0.086638 -0.178460 -0.282837 -0.754835 0.789785 1.247106 1.735721 -0.129949 -0.461502	
HOCHCCH3CH Electronic Cartesian C C C C C C C C C C C C C C C H H H H	I2CH200.Zcppc state : 2-A coordinates (1.302368 1.292066 0.113401 -1.101218 -1.906118 -2.522093 0.278841 2.242014 2.581383 0.278841 0.469624 -1.753771 -0.836395 -0.571467 3.407289 0.6190	Hartree): -421.4 Angs): 1.134243 -0.197500 -1.112402 -0.564118 0.273034 -0.422441 2.017500 1.657752 -0.932962 -1.555842 -1.953295 -1.364950 0.090558 1.619975 -0.247262 - 50545	-0.052999 -0.038492 0.187562 0.907252 0.035929 -0.870935 0.086638 -0.178460 -0.282837 -0.754835 0.789785 1.247106 1.735721 -0.129949 -0.461502	
HOCHCCH3CH Electronic Cartesian C C C C C C C C C C C C C C C H H H H	I2CH200.Zcppc state: 2-A coordinates: (1.302368 1.292066 0.113401 -1.101218 -1.906118 -2.522093 0.278841 2.242014 2.581383 0.278841 0.469624 -1.753771 -0.83695 -0.571467 3.407289 2.495186 2.838972	Hartree): -421.4 Angs): 1.134243 -0.197500 -1.112402 -0.564118 0.273034 -0.422441 2.017500 1.657752 -0.932962 -1.555842 -1.9553295 -1.364950 0.090558 1.619975 -0.247262 -1.588545 -1.566692	-0.052999 -0.038492 0.187562 0.035929 -0.870935 0.086638 -0.178460 -0.282837 -0.754835 0.789785 1.247106 1.738721 -0.129949 -0.461502 -1.153039 0.569206	
HOCHCCH3CF E(UM062X/A Electronic Cartesian C C C C C C O O O H C C H H H H H H H H	I2CH200.Zcppc :state: 2-A coordinates (1.302368 1.292066 0.113401 -1.101218 -1.906118 -2.522093 0.278841 2.242014 2.581383 -0.224491 0.469624 -1.753771 -0.836395 -0.571467 3.407289 2.495186 2.838972 constants (G	Hartree): -421.4 Angs): 1.134243 -0.197500 -1.112402 -0.564118 0.273034 -0.422441 2.017500 1.657752 -0.932962 -1.555842 -1.953295 -1.364950 0.090558 1.619975 -0.247262 -1.588545 -1.586542 -1.566692 Hz]: 3.087624	-0.052999 -0.038492 0.187562 0.907252 0.035929 -0.870935 0.086638 -0.178460 -0.282837 -0.754835 0.789785 1.247106 1.7387721 -0.129949 -0.461502 -1.153039 0.569206 00 1.3938000	1.0892800
HOCHCCH3CH Electronic Cartesian C C C C C C C O O H H H H H H H H H H H	L2CH200.Zcppc 	Hartree): -421.4 Angs): 1.134243 -0.197500 -1.112402 -0.564118 0.273034 -0.422441 2.017500 1.657752 -0.932962 -1.555842 -1.953295 -1.364950 0.090558 1.619975 -0.247262 -1.588545 -1.566692 Hz): 3.087627 equencies (cm-1)	-0.052999 -0.038492 0.187562 0.907252 0.035929 -0.870935 0.086638 -0.178460 -0.282837 -0.754835 0.754835 0.754835 1.247106 1.735721 -0.129949 -0.461502 -1.153039 0.569206 0 1.3338000	
HOCHCCH3CH Electronic Cartesian C C C C C C C C C C C C C C C C C C C	I2CH200.Zcppc state : 2-A coordinates 1.302368 1.292066 0.113401 -1.101218 -1.906118 -2.522093 0.278841 2.242014 2.581383 0.278841 0.469624 -1.753771 -0.836395 -0.571467 3.407289 2.495186 2.838972 constants (C 11 harmonic fr 4157	Hartree): -421.4 Angs): 1.134243 -0.197500 -1.112402 -0.564118 0.273034 -0.422441 2.017500 1.657752 -0.932962 -1.555842 -1.953295 1.364950 0.090558 1.619975 -0.247262 -1.586545 -1.566692 HE2): 3.08762(equencies (cm-1) 88.89(-0.052999 -0.038492 0.187562 0.907252 0.035929 -0.870935 0.086638 -0.178460 -0.282837 -0.754835 0.789785 1.247106 1.735721 -0.129949 -0.461502 -1.153039 0.569206 00 1.3938000 0: 59	158.4002
HOCHCCH3CH E(UM062X/A Electronic Cartesian C C C C C C C O O O H C C C C C C H H H H	I2CH200.Zcppc : state : 2-A coordinates (1.302368 1.292066 0.113401 -1.101218 -1.906118 -2.522093 0.278841 2.242014 2.581383 -0.224991 0.469624 -1.753771 -0.836395 -0.571467 3.407289 2.495186 2.838972 . constants (G 1 harmonic fr 4157 7030	Hartree): -421.4 Angs): 1.134243 -0.197500 -1.112402 -0.564118 0.273034 -0.422441 2.017500 1.657752 -0.932962 -1.555842 -1.565842 -1.565842 -1.56692 Hz): 3.087624 requencies (cm-1] 88.899 214.920	-0.052999 -0.038492 0.187562 0.907252 0.035929 -0.870935 0.086638 -0.178460 -0.282837 -0.754835 0.788785 1.247106 1.735721 -0.129949 -0.461502 -1.153039 0.569206 00 1.3938000 0:59	158.4002 267.4457
HOCHCCH3CH Electronic Cartesian C C C C C C C C C C C C C C C C C C C	<pre>L2CH200.Zcppc </pre>	Hartree): -421.4 Angs): 1.134243 -0.197500 -1.112402 -0.564118 0.273034 -0.422441 2.017500 1.657752 -0.932962 -1.555842 -1.953295 -1.364950 0.090558 1.619975 -0.247262 -1.588545 -1.586545 -1.586545 -1.586545 -1.586545 -1.586542 -1.586545 -1.586545 -1.586542 -1.586545 -1.586545 -1.586542 -1.586545 -1.586545 -1.586542 -1.586545 -1.586542 -1.	-0.052999 -0.038492 0.187562 0.907252 0.035929 -0.870935 0.086638 -0.178460 -0.282837 -0.754835 0.754835 0.754835 1.247106 1.735721 -0.129949 -0.461502 -1.153039 0.569206 00 1.3938000 1.3938000	158.4002 267.4457 426.3144
HOCHCCH3CH Electronic Cartesian C C C C C C C C C C C C C C C C C C C	I2CH200.Zcppc state : 2-A coordinates 1.302368 1.292066 0.113401 -1.101218 -1.906118 -2.522093 0.278841 2.242014 2.581383 -0.224491 0.469624 -1.753771 -0.836395 -0.571467 3.407289 2.495186 2.838972 constants (C 1.harmonic fr 4157 7030 5270 9643	Hartree): -421.4 Angs): 1.134243 -0.197500 -1.112402 -0.564118 0.273034 -0.422441 2.017500 1.657752 -0.932962 -1.555842 -1.953295 -1.364950 0.090558 1.619975 -0.247262 -1.588545 -1.566692 H2): 3.087622 'equencies (cm-1 88.89 214.92 349.47 540.33	-0.052999 -0.038492 0.187562 0.907252 0.035929 -0.870935 0.086633 -0.178460 -0.282837 -0.754835 0.789785 1.247106 1.735721 -0.129949 -0.461502 -1.153039 0.569206 00 1.3938000 0;	158.4002 267.4457 426.3144 555.0457
HOCHCCH3CH E(UM062X/A Electronic Cartesian C C C C C C C C C C C C C	<pre>I2CH200.Zcppc : state : 2-A coordinates (</pre>	Hartree): -421.4 Angs): 1.134243 -0.197500 -1.112402 -0.564118 0.273034 -0.422441 2.017500 1.657752 -0.932962 -1.565842 -1.953295 -1.364950 0.090558 1.619975 -0.247262 -1.586692 Hz): 3.087624 equencies (cm-1) 88.899 214.920 349.47 -540.333 783.584	44991842 -0.052999 -0.038492 0.187562 0.907252 0.035929 -0.870935 0.086638 -0.178460 -0.282837 -0.754835 0.789785 1.247106 1.735721 -0.129949 -0.461502 -1.153039 0.569206 00 1.3938000 59 59 59	158.4002 267.4457 426.3144 555.0457 848.6957
HOCHCCH3CH Electronic Cartesian C C C C C C C C C C C C C C C C C C C	<pre>L2CH200.Zcppc </pre>	Hartree): -421.4 Angs): 1.134243 -0.197500 -1.112402 -0.564118 0.273034 -0.422441 2.017500 1.657752 -0.932962 -1.555842 -1.953295 -1.364950 0.090558 1.619975 -0.247262 -1.588545 -1.566692 21.588545 -1.566692 21.588545 -1.566692 21.588545 -1.566692 -1.588545 -1.586692 -1.588545 -1.586692 -1.588545 -1.586692 -1.588545 -1.586692 -1.588545 -1.586692 -1.588545 -1.586692 -1.588545 -1.586692 -1.588545 -1.586692 -1.588545 -1.586692 -1.588545 -1.586692 -1.588545 -1.586692 -1.588545 -1.586692 -1.588545 -1.586692 -1.588545 -1.586692 -1.588545 -1.588545 -1.586692 -1.588545 -1.588545 -1.586692 -1.588545 -1	44991842 -0.052999 -0.038492 0.187562 0.907252 0.035929 -0.870935 0.086638 -0.178460 -0.282837 -0.754835 0.789785 1.247106 1.735721 -0.129949 -0.461502 -1.153039 0.569206 01.3338000 1.3338000 59	158.4002 267.4457 426.3144 555.0457 848.6957 1010.4465
HOCHCCH3CH E(UM062X// Electronic Cartesian C C C C C C C C C C C C C	<pre>L2CH20D.Zcppc </pre>	Hartree): -421.4 Angs): 1.134243 -0.197500 -1.112402 -0.564118 0.273034 -0.422441 2.017500 1.657752 -0.932962 -1.555842 -1.953295 -1.364950 0.090558 1.619975 -0.247262 -1.588545 -1.566692 214.922 349.47 540.33 783.588 977.44 1070.555	-0.052999 -0.038492 0.187562 0.907252 0.035929 -0.870935 0.086638 -0.178460 -0.282837 -0.754835 0.789785 1.247106 1.735721 -0.129949 -0.461502 -1.153039 0.569206 00 1.3938000 59 58 83 32 31 35 37	158.4002 267.4457 426.3144 555.0457 848.6957 1010.4465 1118.5778
HOCHCCH3CH E(UM062X/A Electronic Cartesian C C C C C C C C C C C C C	<pre>L2CH20D.Zcppc : state : 2-A coordinates (</pre>	Hartree): -421.4 Angs): 1.134243 -0.197500 -1.112402 -0.564118 0.273034 -0.422441 2.017500 1.657752 -0.932962 -1.555842 -1.953295 -1.364950 0.090558 1.619975 -0.247262 -1.588545 -1.566692 Hz): 3.087622 requencies (cm-1) 88.899 214.924 349.477 540.33 783.588 977.444 1070.554	-0.052999 -0.038492 0.187562 0.907252 0.035929 -0.870935 0.086638 -0.178460 -0.282837 -0.754835 0.789785 1.247106 1.735721 -0.129949 -0.461502 -1.153039 0.569206 00 1.3938000 1: 59 58 33 32 34 59 37 20	158.4002 267.4457 426.3144 555.0457 848.6957 1010.4465 1118.5778 1226.1172
HOCHCCH3CH Electronic Cartesian C C C C C C C C C C C C C	<pre>L2CH200.Zcppc </pre>	Hartree): -421.4 Angs): 1.134243 -0.197500 -1.112402 -0.564118 0.273034 -0.422441 2.017500 1.657752 -0.932962 -1.555842 -1.953295 -1.364950 0.090558 1.619975 -0.247262 -1.558455 -1.566692 -1.588545 -1.566692 -1.588545 -1.586692 -1.588545 -1.586692 -1.588545 -1.586692 -1.588545 -1.586692 -1.588545 -1.586692 -1.588545 -1.586592 -1.588545 -1.586592 -1.588545 -1.588545 -1.588545 -1.588545 -1.586592 -1.588545 -1.588545 -1.588545 -1.588545 -1.588545 -1.588545 -1.586692 -1.588545 -1	44991842 -0.052999 -0.038492 0.187562 0.907252 0.035929 -0.870935 0.086638 -0.178460 -0.282837 -0.754835 0.789785 1.247106 1.735721 -0.129949 -0.461502 -1.153039 0.569206 00 1.3938000 1.393	158.4002 267.4457 426.3144 555.0457 1010.4465 1118.5778 1226.1172 1328.8084
HOCHCCH3CH E(UM062X/A Electronic Cartesian C C C C C C C C C C C C C	<pre>L2CH20D.Zcppc </pre>	Hartree): -421.4 Angs): 1.134243 -0.197500 -1.112402 -0.564118 0.273034 -0.422441 2.017500 1.657752 -0.932962 -1.555842 -1.953295 -1.364950 0.090558 1.619975 -0.247262 -1.588545 -1.566692 Hz): 3.087622 requencies (cm-1) 88.899 214.924 349.477 540.33 783.588 977.444 1070.554	-0.052999 -0.038492 0.187562 0.907252 0.035929 -0.870935 0.086638 -0.178460 -0.282837 -0.754835 0.789785 1.247106 1.735721 -0.129949 -0.461502 -1.153039 0.569206 00 1.3938000 59 58 83 32 31 32 35	158.4002 267.4457 426.3144 555.0457 848.6957 1010.4465 1118.5778 1226.1172

HOCHCCH3CH2CH200.Zcpmm E(UM062X/Aug-CC-pVTZ) (Hartree): -421.44926728 Electronic state : 2-A Contoning coordinates (Apr):

856.5643 886.7265 954.9900 1018.2313 1030.5736 1064.8990 1082.5759 1127.6163 1207.4368 1210.8433 1252.4923 1264.9906 1289.6721 1309.7406 1357.9237 1397.5991 1405.8849 1478.3326 1482.6085 1498.6295 1499.8821 1716.0912 3066.0063 3080.8514 3108.1941 3113.8368 3133.5914 3180.4327 3210.1388 3913.5482 Zero-point correction (Hartree): 0.134414 1474			
1082.5759 1127.6163 1207.4368 1210.8433 1252.4923 1264.9906 1289.6721 1309.7406 1357.9237 1397.5991 1405.8849 1478.3326 1482.6085 1488.6295 1499.8821 1716.0912 3066.0063 3060.8514 3108.1941 3113.8368 3133.5914 3180.4327 3210.1388 3913.5482	856.5643	886.7265	954.9900
1210.8433 1252.4923 1264.9906 1289.6721 1309.7406 1357.9237 1397.5591 1405.8849 1478.3326 1482.6085 1488.6295 1499.8821 1716.0912 3066.0063 3080.8514 3108.1941 3113.8368 3133.5914 3180.4327 3210.1388 3913.5422	1018.2313	1030.5736	1064.8990
1289.6721 1309.7406 1357.9237 1397.5991 1405.8849 1478.3326 1482.6085 1488.6295 1499.8821 1716.0912 3066.0063 3080.8514 3108.1941 3113.8368 3133.5914 3180.4327 3210.1388 3913.5482	1082.5759	1127.6163	1207.4368
1397.5991 1405.8849 1478.3326 1482.6085 1488.6295 1499.8821 1716.0912 3066.0063 3080.8514 3108.1941 313.8368 3133.5914 3180.4327 3210.1388 3913.5482	1210.8433	1252.4923	1264.9906
1482.6085 1488.6295 1499.8821 1716.0912 3066.0063 3080.8514 3108.1941 313.8368 313.5914 3180.4327 3210.1388 3913.5482	1289.6721	1309.7406	1357.9237
1716.0912 3066.0063 3080.8514 3108.1941 3113.8368 3133.5914 3180.4327 3210.1388 3913.5482	1397.5991	1405.8849	1478.3326
3108.1941 3113.8368 3133.5914 3180.4327 3210.1388 3913.5482	1482.6085	1488.6295	1499.8821
3180.4327 3210.1388 3913.5482	1716.0912	3066.0063	3080.8514
	3108.1941	3113.8368	3133.5914
Zero-point correction (Hartree): 0.134414	3180.4327	3210.1388	3913.5482
	Zero-point correction	(Hartree): 0.134414	

1489.9621 3041.0376	1503.0773 3043.7765		1770.8431 3071.5466
3088.6966	3103.7687		3142.8778
3164.1479	3197.6601		3816.3222
Zero-point correction	(Hartree): 0.14024	8	
HOCHCCH3CH2CH2OO.Zcpt	t		
E(UM062X/Aug-CC-pVTZ) Electronic state : 2-		798473	
Cartesian coordinates			
C 1.111782		-0.048985	
C 1.321607		0.000181	
C 0.372817 C -1.082610		0.544186 0.699462	
0 -1.584852		-0.610449	
0 -2.785048		-0.547755	
0 -0.001108 H 1.860828		0.451410	
C 2.623586		-0.473951 -0.501470	
Н 0.429102		-0.107435	
Н 0.730553		1.521683	
H -1.670436		1.049149	
H -1.242637 H -0.106376		1.346309 0.045726	
Н 3.140249		0.288487	
Н 3.289287	0.123328	-0.854380	
	-1.363486		
Rotational constants Vibrational harmonic			1.1036000
41.7350	54.6761		136.9906
196.3076	224.8723		256.5599
272.2639	309.1968		342.1811
389.1014	449.4868		541.9392
634.2976 888.2290	783.3691 1005.2984		838.9369 1008.2993
1044.5282	1077.3965		1102.6649
1177.8265	1204.1175		1242.1809
1276.9776	1294.3337		1304.8379
1384.4248 1433.4271	1413.3817 1466.7757		1421.5673 1483.4140
1500.1768	1504.6908		1800.8913
3040.9819	3045.7174		3070.2552
3094.2460	3095.3060		3140.4667
3175.4861	3184.9905		
		-	3907.3554
Zero-point correction		5	3907.3554
Zero-point correction HOCHCCH3CH2CH2OD.Zctp	(Hartree): 0.13956	5	3907.3554
Zero-point correction HOCHCCH3CH2CH2OO.Zctp	(Hartree): 0.13956		3907.3554
Zero-point correction HOCHCCH3CH2CH2OD.Zctp E(UM062X/Aug-CC-pVTZ)	(Hartree): 0.13956 c ~ (Hartree): -421.44		3907.3554
Zero-point correction HOCHCCH3CH2CH2OD.Zctp E(UMO62X/Aug-CC-pVTZ) Electronic state : 2-	(Hartree): 0.13956 C (Hartree): -421.44 A		3907.3554
Zero-point correction HOCHCCH3CH2CH2OD.Zctp E(UM062X/Aug-CC-pVTZ)	(Hartree): 0.13956 (Hartree): -421.44 A (Angs):		3907.3554
Zero-point correction HOCHCCH3CH2CH2OO.Zctp E(UM062X/Aug-CC-pVTZ) Electronic state : 2- Cartesian coordinates C -1.954737 C -1.292315	(Hartree): 0.13956 (Hartree): -421.44 A (Angs): 0.702111 -0.449834	515262 -0.066637 -0.007600	3907.3554
Zero-point correction HOCHCCH3CH2CH2O0.Zctp E(UM062X/Aug-CC-PVTZ) Electronic state : 2- Cartesian coordinates C -1.95473 C -1.92431 C 0.197765	(Hartree): 0.13956 (Hartree): -421.44 A (Angs): 0.702111 -0.449834 -0.675928	-0.066637 -0.007600 0.038772	3907.3554
Zero-point correction HOCHCCH3CH2CH2O0.Zctp ECUM062X/Aug-CC-pVT2 Electronic state : 2- Cartesian coordinates C -1.954737 C -1.923316 C 0.197766 C 1.099300	(Hartree): 0.13956 (Hartree): -421.44 A (Angs): 0.702111 -0.449834 -0.675928 0.522071	-0.066637 -0.007600 0.038772 0.262716	3907.3554
Zero-point correction HOCHCCH3CH2CH2O0.Zctp E(UM062X/Aug-CC-PVTZ) Electronic state : 2- Cartesian coordinates C -1.95473 C -1.92431 C 0.197765	<pre>c (Hartree): 0.13956 (Hartree): -421.44 A (Angs): 0.702111 -0.449834 -0.675928 0.522071 0.069257</pre>	-0.066637 -0.007600 0.038772	3907.3554
Zero-point correction HOCHCCH3CH2CH2O0.Zctp ECUM062X/Aug-CC-pVT2 Electronic state : 2- Cartesian coordinates C -1.954737 C -1.292316 C 0.197766 C 1.099300 0 2.446422 0 3.004516 0 -1.493168	(Hartree): 0.13956 ((Hartree): -421.44 A (Angs): 0.702111 -0.449834 -0.675928 0.522071 0.069257 -0.353378	-0.066637 -0.007600 0.038772 0.262716 0.503280	3907.3554
Zero-point correction HOCHCCH3CH2CH2O0.Zctp E(UM062X/Aug-CC-pVTZ) Electronic state : 2- Cartesian coordinates C -1.954737 C -1.292316 C 0.197766 C 1.099300 0 2.448422 0 3.004516 0 -1.493166 H -3.036633	<pre>c (Hartree): 0.13956 ~ (Hartree): -421.44 A (Angs): 0.702111 -0.449834 -0.675928 0.522071 0.069257 -0.353378 1.984059 0.701284</pre>	-0.066637 -0.007600 0.038772 0.262716 0.503280 -0.590800 -0.122603 -0.068602	3907.3554
Zero-point correction HOCHCCH3CH2CH2O0.Zctp E(UM062X/Aug-CC-pVTZ) Electronic state : 2 Cartesian coordinates C -1.992315 C -1.992315 C 0.197765 C 1.093300 0 2.448422 0 3.004516 0 -1.493166 H -3.036633 C -2.079754	(Hartree): 0.13956 ((Hartree): -421.44 A (Angs): 0.702111 -0.449834 -0.675928 0.522071 0.069257 -0.353378 1.984059 0.701284 -1.732002	-0.066637 -0.007600 0.038772 0.262716 0.503280 -0.590800 -0.122603 -0.068602 0.012289	3907.3554
Zero-point correction HOCHCCH3CH2CH2O0.Zctp E(UM062X/Aug-CC-pVTZ) Electronic state : 2- Cartesian coordinates C -1.954737 C -1.292316 C 0.197766 C 1.099300 0 2.448422 0 3.004516 0 -1.493166 H -3.036633	<pre>(Hartree): 0.13956 ((Hartree): -421.44 A (Angs): 0.702111 -0.449834 0.5220711 0.069257 0.522071 0.069257 -0.353378 1.984059 0.701284 -1.732002 -1.381335</pre>	-0.066637 -0.007600 0.038772 0.262716 0.503280 -0.590800 -0.122603 -0.068602	3907.3554
Zero-point correction HOCHCCH3CH2CH2O0.Zctp 	<pre>c (Hartree): 0.13956 (Hartree): -421.44 (Angs): 0.702111 -0.449834 -0.675928 0.522071 0.69257 -0.353378 1.984059 0.701284 -1.732002 -1.381335 -1.176700 1.183685</pre>	-0.066637 -0.007600 0.038772 0.262716 0.503280 -0.590800 -0.122603 -0.068602 0.012289 0.850752 -0.878264 -0.603865	3907.3554
Zero-point correction HOCHCCH3CH2CH2O0.Zctp ECUM062X/Aug-CC-pVT2 Electronic state : 2- Cartesian coordinates C -1.954737 C -1.292315 C 0.197766 C 1.099300 O 2.448422 O 3.004516 O -1.493166 H -3.036633 C -2.079754 H 0.399797 H 0.521166 H 1.155607 H 0.836007	<pre>(Hartree): 0.13956 ((Hartree): -421.44 A</pre>	-0.066637 -0.007600 0.038772 0.262716 0.503280 -0.508800 -0.122603 -0.068602 0.012289 0.850752 -0.878264 -0.603865 1.162625	3907.3554
Zero-point correction HOCHCCH3CH2CH2O0.Zctp ECUM062X/Aug-CC-pUT2) Electronic state : 2- Cartesian coordinates C -1.954737 C -1.292316 C 0.197766 C 1.099300 O 2.446422 O 3.004516 H -3.036633 C -2.079754 H 0.591164 H 0.591164 H 0.521164 H 0.521164 H 0.521164 H 0.521164 H 0.521164 H 0.5216672	<pre>(Hartree): 0.13956 ((Hartree): -421.44 A (Angs): 0.702111 -0.449834 -0.675928 0.522071 0.069257 -0.353378 1.984059 0.701284 -1.732002 -1.381335 -1.176700 1.183685 1.076885 2.014117</pre>	-0.066637 -0.007600 0.038772 0.262716 0.503280 -0.590800 -0.122603 -0.068602 0.012289 0.850752 -0.878264 -0.603865 1.162625 -0.268205	3907.3554
Zero-point correction HOCHCCH3CH2CH2O0.Zctp E(UM062X/Aug-CC-pVTZ) Electronic state : 2 Cartesian coordinates C -1.292315 C 0.197765 C 1.093300 O 2.448422 O 3.004516 O -1.493166 H -3.036633 C -2.079754 H 0.399791 H 0.521166 H 1.155607 H 0.838007 H -0.546877 H -3.150674	<pre>c (Hartree): 0.13956 (Hartree): -421.44 (Angs): 0.702111 -0.449834 -0.675928 0.522071 0.069257 -0.353378 1.984059 0.701284 -1.732002 -1.381335 -1.176700 1.183685 1.076885 2.014117 -1.546910</pre>	-0.066637 -0.007600 0.038772 0.262716 0.503280 -0.590800 -0.122603 -0.068602 0.012289 0.850752 -0.878264 -0.603865 1.162625 -0.268205 -0.268205 -0.040197	3907.3554
Zero-point correction HOCHCCH3CH2CH2O0.Zctp ECUM062X/Aug-CC-pUT2) Electronic state : 2- Cartesian coordinates C -1.954737 C -1.292316 C 0.197766 C 1.099300 O 2.446422 O 3.004516 H -3.036633 C -2.079754 H 0.591164 H 0.591164 H 0.521164 H 0.521164 H 0.521164 H 0.521164 H 0.521164 H 0.5216672	<pre>(Hartree): 0.13956 ((Hartree): -421.44 A</pre>	-0.066637 -0.007600 0.038772 0.262716 0.503280 -0.590800 -0.122603 -0.068602 0.012289 0.850752 -0.878264 -0.603865 1.162625 -0.268205	3907.3554
Zero-point correction HOCHCCH3CH2CH2O0.Zctp 	<pre>c (Hartree): 0.13956 (Hartree): -421.44 (Angs): 0.702111 -0.449834 -0.675928 0.522071 0.069257 -0.353378 1.984059 0.701284 -1.732002 -1.381335 -1.176700 1.183685 1.076885 2.014117 -1.546910 -2.301120 (GHz): 3.2170000 </pre>	-0.066637 -0.007600 0.038772 0.262716 0.503280 -0.590800 -0.122603 -0.068602 0.012289 0.850752 -0.878264 -0.603865 1.162625 -0.268205 -0.268205 -0.040197 0.921577 -0.832066 1.1150700	
Zero-point correction HOCHCCH3CH2CH2O0.Zetp ECUM062X/Aug-CC-PUT2) Electronic state : 2- Cartesian coordinates C -1.954737 C -1.929316 C 0.197765 C 1.099300 O 2.448422 O 3.004516 O -1.493166 H -3.036633 C -2.079755 H 0.399791 H 0.521164 H 1.155607 H 0.836007 H -0.546877 H -3.150677 H -1.874075 H -1.874075 H -1.874075 H -1.874075 H -1.874075	<pre>c (Hartree): 0.13956 (Hartree): -421.44 (Angs): 0.702111 -0.449834 -0.675928 0.522071 0.069257 -0.353378 1.984059 0.701284 -1.732002 -1.381335 -1.176700 1.183685 1.076985 2.014117 -1.546910 -2.368020 (GHz): 3.2170000 frequencies (cm-1): </pre>	-0.066637 -0.007600 0.038772 0.262716 0.503280 -0.590800 -0.122603 -0.068602 0.012289 0.850752 -0.878264 -0.603865 1.162625 -0.268205 -0.268205 -0.040197 0.921577 -0.832066 1.1150700	0.8728000
Zero-point correction HOCHCCH3CH2CH2O0.Zctp E(UM062X/Aug-CC-pUT2) Electronic state : 2- Cartesian coordinates C -1.954737 C -1.92316 C 0.197765 C 1.099300 O 2.448422 O 3.004516 O -1.493166 H -3.036633 C -2.079756 H 0.399797 H 0.521166 H 1.1556077 H 0.5486777 H -0.548677 H -1.874077 H -1.874077 H -1.874077 H -1.874077 H -1.874077 H -1.874077 H -1.874077 H 25.4172	<pre>(Hartree): 0.13956 ((Artree): -421.44 (Angs): 0.702111 -0.449834 -0.675928 0.5220711 0.069257 0.53378 1.984059 0.701284 -1.732002 -1.381335 -1.176700 1.183685 1.076985 2.014117 -1.546910 -2.301120 -2.308020 (GHz): 3.2170000 frequencies (cm-1): 78.3647</pre>	-0.066637 -0.007600 0.038772 0.262716 0.503280 -0.590800 -0.122603 -0.068602 0.012289 0.850752 -0.878264 -0.603865 1.162625 -0.268205 -0.268205 -0.040197 0.921577 -0.832066 1.1150700	0.8728000 123.7774
Zero-point correction HOCHCCH3CH2CH2O0.Zetp ECUM062X/Aug-CC-PUT2) Electronic state : 2- Cartesian coordinates C -1.954737 C -1.929316 C 0.197765 C 1.099300 O 2.448422 O 3.004516 O -1.493166 H -3.036633 C -2.079755 H 0.399791 H 0.521164 H 1.155607 H 0.836007 H -0.546877 H -3.150677 H -1.874075 H -1.874075 H -1.874075 H -1.874075 H -1.874075	<pre>c (Hartree): 0.13956 (Hartree): -421.44 (Angs): 0.702111 -0.449834 -0.675928 0.522071 0.069257 -0.353378 1.984059 0.701284 -1.732002 -1.381335 -1.176700 1.183685 1.076985 2.014117 -1.546910 -2.368020 (GHz): 3.2170000 frequencies (cm-1): </pre>	-0.066637 -0.007600 0.038772 0.262716 0.503280 -0.590800 -0.122603 -0.068602 0.012289 0.850752 -0.878264 -0.603865 1.162625 -0.268205 -0.268205 -0.040197 0.921577 -0.832066 1.1150700	0.8728000
Zero-point correction HOCHCCH3CH2CH2O0.Zctp E(UM062X/Aug-CC-PVTZ) Electronic state : 2 Cartesian coordinates C -1.292315 C -1.292315 C 0.197765 C -1.093300 0 2.448422 0 3.004516 0 -1.493166 H -3.036633 C -2.079754 H 0.521164 H 1.155607 H 0.3307071 H 0.8380077 H -3.150674 H -1.874075 H -1.874075 H -1.874075 H -1.874075 H -1.874075 H -1.874075 H -1.874075	<pre>(Hartree): 0.13956 (</pre>	-0.066637 -0.007600 0.038772 0.262716 0.503280 -0.590800 -0.122603 -0.068602 0.012289 0.850752 -0.878264 -0.603865 1.162625 -0.268205 -0.268205 -0.040197 0.921577 -0.832066 1.1150700	0.8728000 123.7774 227.9818
Zero-point correction HOCHCCH3CH2CH2O0.Zctp E(UM062X/Aug-CC-PVTZ) Electronic state : 2 Cartesian coordinates C -1.292315 C 0.197765 C -1.292315 C 0.197765 C -1.093300 0 2.44422 0 3.004516 0 -1.493166 H -3.036633 C -2.079754 H 0.397979 H 0.521166 H 1.155607 H 0.838007 H -0.546877 H -1.874076 H -1.874076 H -1.874076 H -1.874076 H -1.874076 Z5.4172 170.7876 287.8662 406.9443 604.6082	<pre>(Hartree): 0.13956 (Hartree): -421.44 A (Angs):</pre>	-0.066637 -0.007600 0.038772 0.262716 0.503280 -0.590800 -0.122603 -0.068602 0.012289 0.850752 -0.878264 -0.603865 1.162625 -0.268205 -0.268205 -0.040197 0.921577 -0.832066 1.1150700	0.8728000 123.7774 227.9818 343.9952 574.1455 883.9768
Zero-point correction HOCHCCH3CH2CH2O0.Zetp 	<pre>(Hartree): 0.13956 ((Hartree): -421.44 (Angs): 0.702111 -0.49834 -0.675928 0.522071 0.069257 -0.383378 1.984059 0.701284 -1.732002 -1.381335 -1.176700 1.183685 1.076985 2.014117 -1.546910 -2.368020 (GHz): 3.2170000 frequencies (cm-1): 78.3647 166.9246 320.1712 474.0316 791.2435 975.5759</pre>	-0.066637 -0.007600 0.038772 0.262716 0.503280 -0.508800 -0.122603 -0.068602 0.012289 0.850752 -0.878264 -0.603865 1.162625 -0.268205 -0.268205 -0.040197 0.921577 -0.832066 1.1150700	0.8728000 123.7774 227.9818 343.9952 574.1455 883.9768 1005.4773
Zero-point correction HOCHCCH3CH2CH2O0.Zctp E(UM062X/Aug-CC-pUT2) Electronic state : 22- Cartesian coordinates C -1.954737 C -1.929316 C 0.197766 C 1.099300 O 2.448422 O 3.004518 O -1.493168 H -3.036633 C -2.079754 H 0.399797 H 0.521166 H -1.874077 H -1.874077	<pre>(Hartree): 0.13956 ((Hartree): -421.44 (Angs): 0.702111 -0.449834 -0.675928 0.522071 0.069257 -0.353378 1.984059 0.701284 -1.732002 -1.381335 -1.176700 1.183685 1.076985 2.014117 -1.546910 -2.368020 (GHz): 3.2170000 frequencies (cm-1):</pre>	-0.066637 -0.007600 0.038772 0.262716 0.503280 -0.508800 -0.122603 -0.068602 0.012289 0.850752 -0.878264 -0.603865 1.162625 -0.268205 -0.268205 -0.040197 0.921577 -0.832066 1.1150700	0.8728000 123.7774 227.9818 343.9952 574.1455 883.9768 1005.4773 1123.9663
Zero-point correction HOCHCCH3CH2CH2O0.Zetp 	<pre>(Hartree): 0.13956 ((Hartree): -421.44 (Angs): 0.702111 -0.49834 -0.675928 0.522071 0.069257 -0.383378 1.984059 0.701284 -1.732002 -1.381335 -1.176700 1.183685 1.076985 2.014117 -1.546910 -2.368020 (GHz): 3.2170000 frequencies (cm-1): 78.3647 166.9246 320.1712 474.0316 791.2435 975.5759</pre>	-0.066637 -0.007600 0.038772 0.262716 0.503280 -0.508800 -0.122603 -0.068602 0.012289 0.850752 -0.878264 -0.603865 1.162625 -0.268205 -0.268205 -0.040197 0.921577 -0.832066 1.1150700	0.8728000 123.7774 227.9818 343.9952 574.1455 883.9768 1005.4773
Zero-point correction HOCHCCH3CH2CH2O0.Zctp ECUM062X/Aug-CC-PUT2) Electronic state : 2- Cartesian coordinates C -1.954737 C -1.92316 C 0.197761 C 1.09300 O 2.448422 O 3.004518 O -1.493166 H -3.036633 C -2.079756 H 0.399797 H 0.521166 H 1.155677 H -3.150677 H -0.548672 H -1.874071 H -1.87471 H -1.8747	<pre>(Hartree): 0.13956 (</pre>	-0.066637 -0.007600 0.038772 0.262716 0.503280 -0.508800 -0.122603 -0.068602 0.012289 0.850752 -0.878264 -0.603865 1.162625 -0.268205 -0.268205 -0.040197 0.921577 -0.832066 1.1150700	0.8728000 123.7774 227.9818 343.9952 574.1455 883.9768 1005.4773 1123.9663 1246.7477 1346.0534 1419.2780
Zero-point correction HOCHCCH3CH2CH2O0.Zctp E-COMMO62X/Aug-CC-PVTZ) Electronic state : 2 Cartesian coordinates C -1.292315 C 0.197765 C -1.292315 C 0.197765 C -1.093300 D 2.448422 D 3.004516 D -1.493166 H -3.036633 C -2.079754 H 0.393791 H 0.521164 H 1.155607 H 0.330677 H -3.150674 H -1.874077 H -1.874077 H -1.874077 H -1.874077 H -1.874077 H -1.874077 H -1.874077 H -1.874077 H -1.874076 287.8662 406.9443 604.6082 921.8576 1051.2166 1173.5548 1278.9744 1355.9993	<pre>(Hartree): 0.13956 (</pre>	515262 -0.066637 -0.007600 0.038772 0.262716 0.503280 -0.590800 -0.122603 -0.068602 0.012289 0.850752 -0.878264 -0.603865 1.162625 -0.268205 -0.268205 -0.040197 0.921577 -0.832066 1.1150700	0.8728000 123.7774 227.9818 343.9952 574.1455 883.9768 1005.4773 1123.9663 1246.7477 1346.0534 1419.2780 1487.6386
Zero-point correction HOCHCCH3CH2CH2O0.Zetp 	<pre>(Hartree): 0.13956 ((Hartree): -421.44 (Angs): 0.702111 -0.449334 -0.675928 0.522071 -0.353378 1.984059 0.701284 -1.732002 -1.381335 -1.176700 1.183685 1.076985 2.014117 -1.546910 -2.36020 (GHz): 3.2170000 frequencies (cm-1): 78.3647 196.9246 320.1712 474.0316 791.2435 975.5759 1083.7976 1183.692 1303.1522 1411.8816 1483.0102 1515.7753</pre>	-0.066637 -0.007600 0.038772 0.262716 0.503280 -0.508800 -0.122603 -0.068602 0.012289 0.850752 -0.878264 -0.603865 1.162625 -0.268205 -0.268205 -0.040197 0.921577 -0.832066 1.1150700	0.8728000 123.7774 227.9818 343.9952 574.1455 883.9768 1005.4773 1123.9663 1246.7477 1346.0534 1419.2780 1487.6386 1777.0413
Zero-point correction HOCHCCH3CH2CH2O0.Zctp E-COMMO62X/Aug-CC-PVTZ) Electronic state : 2 Cartesian coordinates C -1.292315 C 0.197765 C -1.292315 C 0.197765 C -1.093300 D 2.448422 D 3.004516 D -1.493166 H -3.036633 C -2.079754 H 0.393791 H 0.521164 H 1.155607 H 0.330677 H -3.150674 H -1.874077 H -1.874077 H -1.874077 H -1.874077 H -1.874077 H -1.874077 H -1.874077 H -1.874077 H -1.874076 287.8662 406.9443 604.6082 921.8576 1051.2166 1173.5548 1278.9744 1355.9993	<pre>(Hartree): 0.13956 (</pre>	-0.066637 -0.007600 0.038772 0.262716 0.503280 -0.508800 -0.122603 -0.068602 0.012289 0.850752 -0.878264 -0.603865 1.162625 -0.268205 -0.268205 -0.040197 0.921577 -0.832066 1.1150700	0.8728000 123.7774 227.9818 343.9952 574.1455 883.9768 1005.4773 1123.9663 1246.7477 1346.0534 1419.2780 1487.6386
Zero-point correction HOCHCCH3CH2CH2O0.Zetp 	<pre>(Hartree): 0.13956 ((Hartree): -421.44 (Angs): 0.702111 -0.449834 -0.675928 0.522071 -0.353378 1.984059 0.701284 -1.732002 -1.381335 -1.7732002 -1.381335 -1.176700 1.183685 1.076985 2.014117 -1.546910 -2.368020 (GHz): 3.2170000 frequencies (cm-1): 78.3647 196.9246 320.1712 474.0316 791.2435 975.5759 1083.7976 1183.692 1303.1522 1411.8816 1443.0102 1515.7753 3047.0036 3095.3128 3213.1117</pre>	-0.066637 -0.007600 0.038772 0.262716 0.503280 -0.508800 -0.122603 -0.068602 0.012289 0.850752 -0.878264 -0.603865 1.162625 -0.268205 -0.268205 -0.040197 0.921577 -0.832066 1.1150700	0.8728000 123.7774 227.9818 343.9952 574.1455 883.9768 1005.4773 1123.9663 1246.7477 1346.0534 1419.2780 1487.6386 1779.0413 3065.3448
Zero-point correction HOCHCCH3CH2CH2O0.Zctp E-COMMO62X/Aug-CC-PVTZ) Electronic state : 2 Cartesian coordinates C -1.292315 C 0.197765 C 1.093300 D 2.448422 D 3.004516 D -1.493166 H -3.036633 C -2.079754 H 0.521164 H 1.155607 H 0.330707 H 0.838007 H -0.546877 H -1.874077 H -1.87477 H -1.874777 H -1.874777 H -1.874777 H -1.87477777777777777777777777777777777777	<pre>(Hartree): 0.13956 ((Hartree): -421.44 (Angs): 0.702111 -0.449834 -0.675928 0.522071 -0.353378 1.984059 0.701284 -1.732002 -1.381335 -1.7732002 -1.381335 -1.176700 1.183685 1.076985 2.014117 -1.546910 -2.368020 (GHz): 3.2170000 frequencies (cm-1): 78.3647 196.9246 320.1712 474.0316 791.2435 975.5759 1083.7976 1183.692 1303.1522 1411.8816 1443.0102 1515.7753 3047.0036 3095.3128 3213.1117</pre>	-0.066637 -0.007600 0.038772 0.262716 0.503280 -0.508800 -0.122603 -0.068602 0.012289 0.850752 -0.878264 -0.603865 1.162625 -0.268205 -0.268205 -0.040197 0.921577 -0.832066 1.1150700	0.8728000 123.7774 227.9818 343.9952 574.1455 883.9768 1005.4773 1123.9663 1246.7477 1346.0534 1419.2780 1487.6386 1779.0413 3065.3448 3140.2386

HOCHCCH3CH2CH200.Zctpt

E(UM062X/Aug-CC-pVTZ) (Hartree): -421.44961874 Electronic state : 2-A Cartesian coordinates (Angs):

C	-1.910461	0.687968	-0.132568	
С	-1.279218	-0.468402	0.020212	
С	0.193008	-0.658194	0.265105	
С	1.080153	0.569106	0.189292	
0	2.452055	0.165698	0.416055	
0	2.935128		-0.603425	
0	-1.293149	1.911294	-0.076811	
Н	-2.980286	0.712591	-0.304352	
C	-2.063894	-1.748177	-0.033569	
Н	0.327699	-1.125570	1.246155	
н	0.572150	-1.379256	-0.464639	
Н	1.037631	1.055505	-0.781581	
Н	0.876641	1.290249	0.974713	
Н	-1.926284	2.602984	-0.272360	
Н	-3.124880	-1.566021	-0.195353	
Н	-1.952764	-2.308170	0.897707	
н	-1.699699	-2.390990	-0.837673	
		Hz): 3.189220		0.8959600
		requencies (cm-1)		0.0333000
	7291			133.3168
		89.354		
	8388	185.668		216.9190
	2060	311.715		345.4390
	6089	456.979		567.6594
	5898	790.820		878.8482
888.	6487	966.659	19	1004.5028
1046.	3952	1088.071	.8	1117.8057
1174.	1608	1201.128	30	1238.9297
1268.	2535	1294.471	.7	1332.8919
1353.	3483	1407.430	6	1422.2608
1431.	8591	1481.963	8	1483.7375
1493.	8845	1504.674	5	1803.5656
3037.		3048.173	8	3074.2592
3098.		3123.777		3140.1703
3183.		3189.762		3920.7129
		(Hartree): 0.1395		
	2CH2OO.Zgmmc			
~~~~~~~	~ ~ ~ ~ ~ ~ ~ ~ ~ ~ ~ ~ ~ ~ ~			
		Hartree): -421.4	5072057	
E(UM062X/A	ug-CC-pVTZ)	(Hartree): -421.4	5072057	
E(UM062X/A Electronic	ug-CC-pVTZ) ( state : 2-A		5072057	
E(UM062X/A Electronic Cartesian	ug-CC-pVTZ) state : 2-A coordinates	(Angs):		
E(UMO62X/A Electronic Cartesian C	ug-CC-pVTZ) state : 2-A coordinates 1.989804	(Angs): 0.208706	-0.313793	
E(UMO62X/A Electronic Cartesian C C	ug-CC-pVTZ) state : 2-A coordinates 1.989804 0.826097	(Angs): 0.208706 0.596713	-0.313793 0.196926	
E(UMO62X/A Electronic Cartesian C C C	ug-CC-pVTZ) ( state : 2-A coordinates ( 1.989804 0.826097 -0.065618	(Angs): 0.208706 0.596713 -0.359934	-0.313793 0.196926 0.947609	
E(UM062X/A Electronic Cartesian C C C C C C	ug-CC-pVTZ) ( state : 2-A coordinates ( 1.989804 0.826097 -0.065618 -0.945036	(Angs): 0.208706 0.596713 -0.359934 -1.198469	-0.313793 0.196926 0.947609 0.032037	
E(UM062X/A Electronic Cartesian C C C C C C C O	ug-CC-pVTZ) ( state : 2-A coordinates ( 1.989804 0.826097 -0.065618 -0.945036 -1.823393	(Angs): 0.208706 0.596713 -0.359934 -1.198469 -0.354934	-0.313793 0.196926 0.947609 0.032037 -0.746128	
E(UM062X/A Electronic Cartesian C C C C C C C O 0 0	ug-CC-pVTZ) ( state : 2-A coordinates ( 1.989804 0.826097 -0.065618 -0.945036 -1.823393 -2.718326	(Angs): 0.208706 0.596713 -0.359934 -1.198469 -0.354934 0.210818	-0.313793 0.196926 0.947609 0.032037 -0.746128 0.003761	
E(UM062X/A Electronic Cartesian C C C C C C 0 0 0 0	ug-CC-pVTZ) ( state : 2-A coordinates ( 1.989804 0.826097 -0.065618 -0.945036 -1.823393 -2.718326 2.543784	<pre>(Angs): 0.208706 0.596713 -0.359934 -1.198469 -0.354934 0.210818 -1.034946</pre>	-0.313793 0.196926 0.947609 0.032037 -0.746128 0.003761 -0.234980	
E(UM062X/A Electronic Cartesian C C C C C C O O O H	ug-CC-pVT2) state : 2-A coordinates ( 1.989804 0.826097 -0.065618 -0.945036 -1.823393 -2.718326 2.543784 2.629282	<pre>(Angs): 0.208706 0.596713 -0.355934 -1.198469 -0.354934 0.210818 -1.034946 0.883352</pre>	-0.313793 0.196926 0.947609 0.032037 -0.746128 0.003761 -0.234980 -0.866545	
E(UM062X/A Electronic Cartesian C C C C C C 0 0 0 H C	ug-CC-pVT2) ( state : 2-A coordinates ( 1.98804 0.826097 -0.065618 -0.945036 -1.823393 -2.718326 2.543784 2.62982 0.339780	<pre>(Angs): 0.208706 0.596713 -0.359934 -1.198469 -0.354934 0.210818 -1.034946 0.883352 2.005975</pre>	-0.313793 0.196926 0.947609 0.032037 -0.746128 0.003761 -0.234980 -0.866545 0.026131	
E(UM062X/A Electronic Cartesian C C C C C C O O O H C H H	ug-CC-pVT2) ( state : 2-A coordinates ( 1.989804 0.826097 -0.065618 -0.945036 -1.823393 -2.718326 2.543784 2.629282 0.339780 0.509180	<pre>(Angs):</pre>	-0.313793 0.196926 0.947609 0.032037 -0.746128 0.003761 -0.234980 -0.866545 0.026131 1.575217	
E(UM062X/A Electronic Cartesian C C C C C C O O O H H C C H H	ug-CC-pVT2) ( state : 2-A coordinates ( 1.989804 0.826097 -0.065618 -0.945036 -1.823393 -2.718326 2.543764 2.629282 0.339780 0.509180 -0.716760	<pre>(Angs): 0.208706 0.596713 -0.359934 -1.198469 -0.354934 0.210818 -1.034946 0.883352 2.005975 -1.048759 0.191344</pre>	-0.313793 0.196926 0.947609 0.032037 -0.746128 0.003761 -0.234980 -0.866545 0.026131 1.575217 1.626975	
E(UM062X/A Electronic Cartesian C C C C C C C O O O H C C H H H H	ug-CC-pVT2) ( state : 2-A coordinates ( 1.989804 0.826097 -0.045618 -0.945036 -1.823393 -2.718326 2.543784 2.629282 0.339780 0.509180 -0.716760 -0.361834	<pre>[Angs): 0.208706 0.596713 -0.359934 -1.198469 -0.354934 0.210818 -1.034946 0.883352 2.005975 -1.048789 0.191344 -1.730557</pre>	-0.313793 0.196926 0.947609 0.032037 -0.746128 0.003761 -0.234980 -0.866545 0.026131 1.575217 1.626975 -0.718451	
E(UM062X/A Electronic Cartesian C C C C C C C O O O H C H H H H H	ug-CC-pVT2) ( state : 2-A coordinates : 1.989804 0.826097 -0.066618 -0.945036 -1.823393 -2.718326 2.543784 2.629282 0.339780 0.509180 -0.716760 -0.361834 -1.574360	<pre>(Angs): 0.208706 0.596713 -0.359934 -1.198469 -0.354934 0.210818 -1.034946 0.883352 2.005975 -1.048789 0.191344 -1.730557 -1.891379</pre>	-0.313793 0.196926 0.947609 0.032037 -0.746128 0.003761 -0.234980 -0.866545 0.026131 1.575217 1.626975 -0.718451 0.589167	
E(UM062X/A Electronic Cartesian C C C C C C C C C O O H H C H H H H H	ug-CC-pVT2) ( state : 2-A coordinates ( 1.989804 0.826097 -0.065618 -0.945036 -1.823393 -2.718326 2.543784 2.629282 0.339780 0.509180 -0.716760 -0.361834 -1.574360 2.003592	<pre>(Angs): 0.208706 0.596713 -0.359934 -1.198469 -0.354934 0.210818 -1.034946 0.883352 2.005975 -1.048769 0.191344 -1.730557 -1.891379 -1.606928</pre>	-0.313793 0.196926 0.947609 0.032037 -0.746128 0.003761 -0.234980 -0.866545 0.026131 1.575217 1.626975 -0.718451 0.589167 0.316729	
E(UM062X/A Electronic Cartesian C C C C C C C O O O H C C H H H H H H H	ug-CC-pVT2) ( state : 2-A coordinates ( 1.989804 0.826097 -0.065618 -0.945036 -1.823393 -2.718326 2.543784 2.62282 0.339780 0.509180 -0.716760 -0.361834 -1.574360 2.003592 -0.624440	<pre>(Angs): 0.208706 0.599713 -0.359934 -1.198469 -0.354934 0.210818 -1.034946 0.883352 2.005975 -1.048789 0.191344 -1.730557 -1.891379 -1.606928 2.029662</pre>	-0.313793 0.196926 0.947609 0.032037 -0.746128 0.003761 -0.234980 -0.866545 0.026131 1.575217 1.626975 -0.718451 0.589167 0.316729 -0.484220	
E(UM062X/A Electronic Cartesian C C C C C C C C C C U O O H H H H H H H H H H	ug-CC-pVT2) ( state : 2-A coordinates : 1.989804 0.826097 -0.066618 -0.945036 -1.823393 -2.718326 2.543784 2.629282 0.339780 0.509180 -0.716760 -0.361834 -1.574360 2.03592 -0.624440 1.047187	<pre>(Angs): 0.208706 0.596713 -0.359934 -1.198469 -0.354934 0.210818 -1.034946 0.883352 2.005975 -1.048789 0.191344 -1.730557 -1.891379 -1.606928 2.029662 2.600169</pre>	-0.313793 0.196926 0.947609 0.032037 -0.746128 0.003761 -0.234980 -0.866545 0.026131 1.575217 1.626975 -0.718451 0.589167 0.316729 -0.484220 -0.550200	
E(UM062X/A Electronic Cartesian C C C C C C C O O O H H C H H H H H H H	ug-CC-pVT2) ( state : 2-A coordinates ( 1.959804 0.826097 -0.065618 -0.945036 -1.823393 -2.718326 2.543784 2.629282 0.339780 0.509180 -0.716760 -0.361834 -1.574360 2.003592 -0.624440 1.047187 0.201475	<pre>Angs): 0.208706 0.596713 -0.359934 -1.198469 -0.354934 0.210818 -1.034946 0.883352 2.005975 -1.048789 0.191344 -1.730557 -1.84789 2.029662 2.600169 2.487689</pre>	-0.313793 0.196926 0.947609 0.032037 -0.746128 0.003761 -0.234980 -0.866545 0.026131 1.575217 1.626975 -0.718451 0.589167 0.316729 -0.484220 -0.550200 0.996649	
E(UM062X/A Electronic Cartesian C C C C C C C O O O H C C H H H H H H H	ug-CC-pVT2) ( state : 2-A coordinates ( 1.989804 0.826097 -0.065618 -0.945036 -1.823393 -2.718326 2.543764 2.629282 0.339780 0.509180 0.509180 0.509180 0.509180 -0.716760 -0.361834 -1.574360 2.003592 -0.624440 1.047187 0.201475 constants ((	<pre>[Angs): 0.208706 0.596713 -0.359934 -1.198469 -0.354934 0.210818 -1.034946 0.883352 2.005975 -1.048789 0.191344 -1.730557 -1.881379 -1.606928 2.029662 2.600169 2.487689 SHz): 3.355960</pre>	-0.313793 0.196926 0.947609 0.032037 -0.746128 0.03761 -0.234980 -0.266545 0.026131 1.575217 1.626975 -0.718451 0.316729 -0.484220 -0.550200 0.996649 00 1.2984200	1.0556100
E(UM062X/A Electronic Cartesian C C C C C C C C C C C C C C H H H H H	ug-CC-pVT2) ( state : 2-A coordinates : 1.989804 0.826097 -0.065618 -0.945036 -1.823393 -2.718326 2.543784 2.629282 0.339780 0.509180 -0.718760 2.03592 -0.624440 1.047187 0.201475 constants (( 1 harmonic fi	<pre>[Angs): 0.208706 0.596713 -0.359934 -1.198469 -0.354934 0.210818 -1.034946 0.883352 2.005975 -1.048789 0.191344 -1.730557 -1.891379 -1.606928 2.029662 2.600169 2.487689 Hz): 3.35596( equencies (cm-1)</pre>	-0.313793 0.196926 0.947609 0.032037 -0.746128 0.003761 -0.234980 -0.866545 0.026131 1.575217 1.626975 -0.718451 0.589167 0.316729 -0.484220 -0.550200 0.996649 01.2984200 :	
E(UM062X/A Electronic Cartesian C C C C C C C C O O O H H C H H H H H H	ug-CC-pVT2) ( state : 2-A coordinates ( 1.989804 0.826097 -0.065618 -0.945036 -1.823393 -2.718326 2.543784 2.629282 0.339780 0.509180 -0.716760 -0.361834 -1.574360 2.003592 -0.624440 0.201475 constants (C 1 harmonic fi 3933	<pre>(Angs): 0.208706 0.596713 -0.359934 -1.198469 -0.354934 0.210818 -1.034946 0.883352 2.005975 -1.048789 0.191344 -1.730557 -1.84789 0.191344 -1.730557 -1.84789 2.029662 2.600169 2.487689 (H2): 3.35596( requencies (cm-1) 66.72(</pre>	-0.313793 0.196926 0.947609 0.032037 -0.746128 0.003761 -0.234980 -0.866545 0.026131 1.575217 1.626975 -0.718451 0.589167 0.316729 -0.484220 -0.550200 0.996649 00 1.2984200 :	142.3623
E(UM062X/A Electronic Cartesian C C C C C C O O O H C C H H H H H H H H	ug-CC-pVT2) ( state : 2-A coordinates ( 1.989804 0.826097 -0.065618 -0.945036 -1.823393 -2.718326 2.543764 2.629282 0.339780 0.509180 -0.716760 -0.361834 -1.574360 2.003592 -0.624440 1.047187 0.201475 constants (( 1 harmonic fi 9393	<pre>(Angs): 0.208706 0.596713 -0.359934 -1.198469 -0.354934 0.210818 -1.034946 0.883352 2.005975 -1.048789 0.191344 -1.730557 -1.048789 0.191344 -1.730557 -1.606928 2.029662 2.600169 2.487689 (Hz): 3.355960 requencies (cm-1) 66.722 193.388</pre>	-0.313793 0.196926 0.947609 0.032037 -0.746128 0.003761 -0.234980 -0.866545 0.026131 1.575217 1.626975 -0.718451 0.589167 0.316729 -0.484220 -0.550200 0.996649 00 1.2984200 :	142.3623 289.2887
E(UM062X/A Electronic Cartesian C C C C C C C O O O H H H H H H H H H H	ug-CC-pVT2) ( state : 2-A coordinates : 0.989804 0.826097 -0.06661 -0.945036 -1.823393 -2.718326 2.543784 2.629282 0.339780 0.509180 -0.718760 0.361834 -1.574360 2.03592 -0.624440 1.047187 0.201475 constants (C 1 harmonic fi 9393 5363	<pre>[Angs): 0.208706 0.596713 -0.359934 -1.198469 -0.354934 0.210818 -1.034946 0.883352 2.005975 -1.048789 0.191344 -1.730557 -1.891379 -1.606928 2.029662 2.600169 2.487689 SH2): 3.355966 requencies (cm-1) 66.722 (193.385</pre>	-0.313793 0.196926 0.947609 0.032037 -0.746128 0.003761 -0.234980 -0.266545 0.026131 1.575217 1.626975 -0.718451 0.589167 0.316729 -0.484220 -0.550200 0.996649 01.2984200 : 1.2984200 : 33	142.3623 289.2887 387.9733
E(UM062X/A Electronic Cartesian C C C C C C C C C C C C C C C C C C C	ug-CC-pVT2) ( state : 2-A coordinates ( 1.959804 0.826097 -0.065618 -0.945036 -1.823393 -2.718326 2.543784 2.629282 0.339780 0.509180 -0.716760 -0.361834 -1.574360 2.003592 -0.624440 1.047187 0.201475 constants (C 1 harmonic fi 9393 4739 2621	<pre>(Angs): 0.208706 0.596713 -0.359934 -1.198469 -0.354934 0.210818 -1.034946 0.883352 2.005975 -1.048789 0.191344 -1.730557 -1.048789 0.191344 -1.730557 -1.84789 2.029662 2.600169 2.487689 2.487689 (mequencies (cm-1) 66.720 193.388 332.515 534.273</pre>	-0.313793 0.196926 0.947609 0.032037 -0.746128 0.003761 -0.24980 -0.866545 0.026131 1.575217 1.626975 -0.718451 0.316729 -0.484220 0.316729 -0.484220 0.996649 00 1.2984200 1.2984200 1.2984200 1.2984200 1.2984200 1.2984200 1.2984200 1.2984200 1.2984200 1.2984200 1.2984200 1.2984200 1.2984200 1.2984200 1.2984200 1.2984200 1.2984200 1.2984200 1.2984200 1.2984200 1.2984200 1.2984200 1.2984200 1.2984200 1.2984200 1.2984200 1.2984200 1.2984200 1.2984200 1.2984200 1.2984200 1.2984200 1.2984200 1.2984200 1.2984200 1.2984200 1.2984200 1.2984200 1.2984200 1.2984200 1.2984200 1.2984200 1.2984200 1.2984200 1.2984200 1.2984200 1.2984200 1.2984200 1.2984200 1.2984200 1.2984200 1.2984200 1.2984200 1.2984200 1.2984200 1.2984200 1.2984200 1.2984200 1.2984200 1.2984200 1.2984200 1.2984200 1.2984200 1.2984200 1.2984200 1.2984200 1.2984200 1.2984200 1.2984200 1.2984200 1.2984200 1.2984200 1.2984200 1.2984200 1.2984200 1.2984200 1.2984200 1.2984200 1.2984200 1.2984200 1.2984200 1.2984200 1.2984200 1.2984200 1.2984200 1.2984200 1.2984200 1.2984200 1.2984200 1.2984200 1.2984200 1.2984200 1.2984200 1.2984200 1.2984200 1.2984200 1.2984200 1.2984200 1.2984200 1.2984200 1.2984200 1.2984200 1.2984200 1.2984200 1.2984200 1.2984200 1.2984200 1.2984200 1.2984200 1.2984200 1.298420 1.298420 1.298420 1.298420 1.298420 1.298420 1.298420 1.298420 1.298420 1.298420 1.298420 1.298420 1.298420 1.298420 1.298420 1.298420 1.298420 1.298420 1.298420 1.298420 1.298420 1.298420 1.298420 1.298420 1.298420 1.298420 1.298420 1.298420 1.298420 1.298420 1.298420 1.298420 1.298420 1.298420 1.298420 1.298420 1.298420 1.298420 1.298420 1.298420 1.298420 1.298420 1.298420 1.298420 1.298420 1.298420 1.298420 1.298420 1.298420 1.298420 1.298420 1.298420 1.298420 1.298420 1.298420 1.298420 1.298420 1.298420 1.298420 1.298420 1.298420 1.298420 1.298420 1.298420 1.298420 1.2984	142.3623 289.2887 387.9733 570.9138
E(UM062X/A Electronic Cartesian C C C C C C C 0 0 H H C H H H H H H H H	ug-CC-pVT2) ( state : 2-A coordinates ( 1.989804 0.826097 -0.065618 -0.945036 -1.823393 -2.718326 2.543764 2.629282 0.339780 0.509180 -0.716760 -0.361834 -1.574360 2.003592 -0.624440 1.047187 0.201475 constants (( 1 harmonic fi 9393 4739 5363 2621 4048	<pre>(Angs): 0.208706 0.596713 -0.359934 -1.198469 -0.354934 0.210818 -1.034946 0.883352 2.005975 -1.048789 0.191544 -1.730557 -1.891379 -1.606928 2.029662 2.600169 2.487689 Hz): 3.355960 requencies (cm-1) 66.720 (193.388 332.515 534.277 790.215</pre>	-0.313793 0.196926 0.947609 0.032037 -0.746128 0.003761 -0.234980 -0.866545 0.026131 1.575217 1.626975 -0.718451 0.589167 0.316729 -0.484220 -0.550200 0.996649 00 1.2984200 : 33 10 15 55 20 12 12 12 12 12 12 12 12 12 12	142.3623 289.2887 387.9733 570.9138 848.8792
E(UM062X/A Electronic Cartesian C C C C C C C C C C C C C C C C C C C	ug-CC-pVT2) ( state : 2-A coordinates : 0.989804 0.826097 -0.06661 -0.945036 -1.823393 -2.718326 2.543784 2.629282 0.339780 0.509180 -0.718760 0.361834 -1.574360 2.03592 -0.624440 1.047187 0.201475 constants (C 1 harmonic fi 93933 2821 4048 2283	<pre>[Angs): 0.208706 0.596713 -0.359934 -1.198469 -0.354934 0.210818 -1.034946 0.883352 2.005975 -1.048789 0.191344 -1.730557 -1.048789 0.191344 -1.730557 -1.891379 -1.606928 2.029662 2.600169 2.487689 2.487689 2.487689 3.355960 requencies (cm-1) 66.720 (193.388 332.519 534.277 790.213 948.138</pre>	-0.313793 0.196926 0.947609 0.032037 -0.746128 0.003761 -0.234980 -0.266545 0.026131 1.575217 1.626975 -0.718451 0.316729 -0.484220 -0.550200 0.996649 01.2984200 : 44 33 05 55 52 33	142.3623 289.2887 387.9733 570.9138
E(UM062X/A Electronic Cartesian C C C C C C C C C C C C C C C C C C C	ug-CC-pVT2) ( state : 2-A coordinates ( 1.999804 0.826097 -0.065618 -0.945036 -1.823393 -2.718326 2.543784 2.629282 0.339780 0.509180 -0.716760 0.509180 -0.716760 2.003592 -0.62440 1.047187 0.201475 constants (C 1 harmonic fr 9393 4739 2621 4048 2383 0112	<pre>[Angs): 0.208706 0.596713 -0.359934 -1.198469 -0.354934 0.210818 1.034946 0.883352 2.005975 -1.048789 0.191344 -1.730557 -1.84789 0.191344 -1.730557 -1.84789 2.029662 2.600169 2.487689 2.487689 2.487689 2.487689 3.355966 requencies (cm=1) 66.720 193.388 332.515 534.273 790.213 948.133 1071.834</pre>	-0.313793 0.196926 0.947609 0.032037 -0.746128 0.003761 -0.24980 -0.866545 0.026131 1.575217 1.626975 -0.718451 0.316729 -0.484220 0.316729 -0.484220 0.996649 00 1.2984200 1.2984200 1.2984200 1.2984200 1.2984200 1.2984200 1.2984200 1.2984200 1.2984200 1.2984200 1.2984200 1.2984200 1.2984200 1.2984200 1.2984200 1.2984200 1.2984200 1.2984200 1.2984200 1.2984200 1.2984200 1.2984200 1.2984200 1.2984200 1.2984200 1.2984200 1.2984200 1.2984200 1.2984200 1.2984200 1.2984200 1.2984200 1.2984200 1.2984200 1.2984200 1.2984200 1.2984200 1.2984200 1.2984200 1.2984200 1.2984200 1.2984200 1.2984200 1.2984200 1.2984200 1.2984200 1.2984200 1.2984200 1.2984200 1.2984200 1.2984200 1.2984200 1.2984200 1.2984200 1.2984200 1.2984200 1.2984200 1.2984200 1.2984200 1.2984200 1.2984200 1.2984200 1.2984200 1.2984200 1.2984200 1.2984200 1.2984200 1.2984200 1.2984200 1.2984200 1.2984200 1.2984200 1.2984200 1.2984200 1.2984200 1.2984200 1.2984200 1.2984200 1.2984200 1.2984200 1.2984200 1.2984200 1.2984200 1.2984200 1.2984200 1.2984200 1.2984200 1.2984200 1.2984200 1.2984200 1.2984200 1.2984200 1.2984200 1.2984200 1.2984200 1.2984200 1.2984200 1.2984200 1.2984200 1.2984200 1.2984200 1.2984200 1.2984200 1.2984200 1.2984200 1.2984200 1.2984200 1.2984200 1.2984200 1.2984200 1.2984200 1.2984200 1.298420 1.298420 1.298420 1.298420 1.298420 1.298420 1.298420 1.298420 1.298420 1.298420 1.298420 1.298420 1.298420 1.298420 1.298420 1.298420 1.298420 1.298420 1.298420 1.298420 1.298420 1.298420 1.298420 1.298420 1.298420 1.298420 1.298420 1.298420 1.298420 1.298420 1.298420 1.298420 1.298420 1.298420 1.298420 1.298420 1.298420 1.298420 1.298420 1.298420 1.298420 1.298420 1.298420 1.298420 1.298420 1.298420 1.298420 1.298420 1.298420 1.298420 1.298420 1.298420 1.298420 1.298420 1.298420 1.298420 1.298420 1.298420 1.298420 1.298420 1.298420 1.298420 1.298420 1.29	142.3623 289.2887 387.9733 570.9138 848.8792 1009.7677 1097.2237
E(UM062X/A Electronic Cartesian C C C C C C C C C C C C C C C C H H H H H H H H H H H H H H H H H H H H	ug-CC-pVT2) ( state : 2-A coordinates ( 1.989804 0.826097 -0.065618 -0.945036 -1.823393 -2.718326 2.543764 2.629282 0.339780 0.509180 -0.716760 -0.361834 -1.574360 2.003592 -0.624440 1.047187 0.201475 constants (( 1 harmonic fi 9393 4739 5363 2621 4048 2383 0112 1280	<pre>[Angs): 0.208706 0.596713 -0.359934 -1.198469 -0.354934 0.210818 -1.034946 0.883352 2.005975 -1.048789 0.191344 -1.730557 -1.891379 -1.606928 2.029662 2.600169 2.487689 Hz): 3.35596( requencies (cm-1) 6.722 193.388 332.511 534.277 790.213 948.133 1071.834 1189.866</pre>	-0.313793 0.196926 0.947609 0.032037 -0.746128 0.003761 -0.234980 -0.866545 0.026131 1.575217 1.626975 -0.718451 0.589167 0.316729 -0.484220 -0.550200 0.996649 00 1.2984200 : 33 44 50 50 50 50 50 50 50 50 50 50	142.3623 289.2887 387.9733 570.9138 848.8792 1009.7677 1097.2237 1239.8074
E(UM062X/A Electronic Cartesian C C C C C C C C C C C C C C C C C C C	ug-CC-pVT2) ( state : 2-A coordinates : 0.989804 0.826097 -0.06661 -0.945036 -1.823393 -2.718326 2.543784 2.629282 0.339780 0.509180 -0.718760 0.361834 -1.574360 2.03592 -0.624440 1.047187 0.201475 constants (C 1 harmonic fi 9393 4739 5363 2621 4048 2283 0112 1280 6471	<pre>[Angs): 0.208706 0.596713 -0.359934 -1.198469 -0.354934 0.210818 -1.034946 0.883352 2.005975 -1.048789 0.191344 -1.730557 -1.048789 0.191344 -1.730557 -1.891379 -1.606928 2.029662 2.600169 2.487689 3.355960 (requencies (cm-1) 66.720 (193.388 332.515 534.273 7700.213 948.135 1071.834 1189.866 1299.351</pre>	-0.313793 0.196926 0.947609 0.032037 -0.746128 0.003761 -0.234980 -0.266545 0.026131 1.575217 1.626975 -0.718451 0.316729 -0.484220 -0.550200 0.996649 01.2984200 : 1.2984200 : 33 -0.200 -0.996649 -0.200 -0.200 -0.200 -0.200 -0.200 -0.200 -0.200 -0.200 -0.200 -0.200 -0.200 -0.200 -0.200 -0.200 -0.200 -0.200 -0.200 -0.200 -0.200 -0.200 -0.200 -0.200 -0.200 -0.200 -0.200 -0.200 -0.200 -0.200 -0.200 -0.200 -0.200 -0.200 -0.200 -0.200 -0.200 -0.200 -0.200 -0.200 -0.200 -0.200 -0.200 -0.200 -0.200 -0.200 -0.200 -0.200 -0.200 -0.200 -0.200 -0.200 -0.200 -0.200 -0.200 -0.200 -0.200 -0.200 -0.200 -0.200 -0.200 -0.200 -0.200 -0.200 -0.200 -0.200 -0.200 -0.200 -0.200 -0.200 -0.200 -0.200 -0.200 -0.200 -0.200 -0.200 -0.200 -0.200 -0.200 -0.200 -0.200 -0.200 -0.200 -0.200 -0.200 -0.200 -0.200 -0.200 -0.200 -0.200 -0.200 -0.200 -0.200 -0.200 -0.200 -0.200 -0.200 -0.200 -0.200 -0.200 -0.200 -0.200 -0.200 -0.200 -0.200 -0.200 -0.200 -0.200 -0.200 -0.200 -0.200 -0.200 -0.200 -0.200 -0.200 -0.200 -0.200 -0.200 -0.200 -0.200 -0.200 -0.200 -0.200 -0.200 -0.200 -0.200 -0.200 -0.200 -0.200 -0.200 -0.200 -0.200 -0.200 -0.200 -0.200 -0.200 -0.200 -0.200 -0.200 -0.200 -0.200 -0.200 -0.200 -0.200 -0.200 -0.200 -0.200 -0.200 -0.200 -0.200 -0.200 -0.200 -0.200 -0.200 -0.200 -0.200 -0.200 -0.200 -0.200 -0.200 -0.200 -0.200 -0.200 -0.200 -0.200 -0.200 -0.200 -0.200 -0.200 -0.200 -0.200 -0.200 -0.200 -0.200 -0.200 -0.200 -0.200 -0.200 -0.200 -0.200 -0.200 -0.200 -0.200 -0.200 -0.200 -0.200 -0.200 -0.200 -0.200 -0.200 -0.200 -0.200 -0.200 -0.200 -0.200 -0.200 -0.200 -0.200 -0.200 -0.200 -0.200 -0.200 -0.200 -0.200 -0.200 -0.200 -0.200 -0.200 -0.200 -0.200 -0.200 -0.200 -0.200 -0.200 -0.200 -0.200 -0.200 -0.200 -0.200 -0.200 -0.200 -0.200 -0.200 -0.200 -0.200 -0.200 -0.200 -0.200 -0.200 -0.200 -0.	142.3623 289.2887 387.9733 570.9138 848.8792 1009.7677 1097.2237
E(UM062X/A Electronic Cartesian C C C C C C C C C C C C C C C C H H H H H H H H H H H H H H H H H H H H	ug-CC-pVT2) ( state : 2-A coordinates : 0.989804 0.826097 -0.06661 -0.945036 -1.823393 -2.718326 2.543784 2.629282 0.339780 0.509180 -0.718760 0.361834 -1.574360 2.03592 -0.624440 1.047187 0.201475 constants (C 1 harmonic fi 9393 4739 5363 2621 4048 2283 0112 1280 6471	<pre>[Angs): 0.208706 0.596713 -0.359934 -1.198469 -0.354934 0.210818 -1.034946 0.883352 2.005975 -1.048789 0.191344 -1.730557 -1.891379 -1.606928 2.029662 2.600169 2.487689 Hz): 3.35596( requencies (cm-1) 6.722 193.388 332.511 534.277 790.213 948.133 1071.834 1189.866</pre>	-0.313793 0.196926 0.947609 0.032037 -0.746128 0.003761 -0.234980 -0.266545 0.026131 1.575217 1.626975 -0.718451 0.316729 -0.484220 -0.550200 0.996649 01.2984200 : 1.2984200 : 33 -0.200 -0.996649 -0.200 -0.200 -0.200 -0.200 -0.200 -0.200 -0.200 -0.200 -0.200 -0.200 -0.200 -0.200 -0.200 -0.200 -0.200 -0.200 -0.200 -0.200 -0.200 -0.200 -0.200 -0.200 -0.200 -0.200 -0.200 -0.200 -0.200 -0.200 -0.200 -0.200 -0.200 -0.200 -0.200 -0.200 -0.200 -0.200 -0.200 -0.200 -0.200 -0.200 -0.200 -0.200 -0.200 -0.200 -0.200 -0.200 -0.200 -0.200 -0.200 -0.200 -0.200 -0.200 -0.200 -0.200 -0.200 -0.200 -0.200 -0.200 -0.200 -0.200 -0.200 -0.200 -0.200 -0.200 -0.200 -0.200 -0.200 -0.200 -0.200 -0.200 -0.200 -0.200 -0.200 -0.200 -0.200 -0.200 -0.200 -0.200 -0.200 -0.200 -0.200 -0.200 -0.200 -0.200 -0.200 -0.200 -0.200 -0.200 -0.200 -0.200 -0.200 -0.200 -0.200 -0.200 -0.200 -0.200 -0.200 -0.200 -0.200 -0.200 -0.200 -0.200 -0.200 -0.200 -0.200 -0.200 -0.200 -0.200 -0.200 -0.200 -0.200 -0.200 -0.200 -0.200 -0.200 -0.200 -0.200 -0.200 -0.200 -0.200 -0.200 -0.200 -0.200 -0.200 -0.200 -0.200 -0.200 -0.200 -0.200 -0.200 -0.200 -0.200 -0.200 -0.200 -0.200 -0.200 -0.200 -0.200 -0.200 -0.200 -0.200 -0.200 -0.200 -0.200 -0.200 -0.200 -0.200 -0.200 -0.200 -0.200 -0.200 -0.200 -0.200 -0.200 -0.200 -0.200 -0.200 -0.200 -0.200 -0.200 -0.200 -0.200 -0.200 -0.200 -0.200 -0.200 -0.200 -0.200 -0.200 -0.200 -0.200 -0.200 -0.200 -0.200 -0.200 -0.200 -0.200 -0.200 -0.200 -0.200 -0.200 -0.200 -0.200 -0.200 -0.200 -0.200 -0.200 -0.200 -0.200 -0.200 -0.200 -0.200 -0.200 -0.200 -0.200 -0.200 -0.200 -0.200 -0.200 -0.200 -0.200 -0.200 -0.200 -0.200 -0.200 -0.200 -0.200 -0.200 -0.200 -0.200 -0.200 -0.200 -0.200 -0.200 -0.200 -0.200 -0.200 -0.200 -0.200 -0.200 -0.200 -0.200 -0.200 -0.200 -0.200 -0.200 -0.200 -0.200 -0.	142.3623 289.2887 387.9733 570.9138 848.8792 1009.7677 1097.2237 1239.8074
E(UM062X/A Electronic Cartesian C C C C C C C C C C C C C C C C C C C	ug-CC-pVT2) ( state : 2-A coordinates ( 1.999804 0.826097 -0.065618 -0.945036 -1.823393 -2.718326 2.543784 2.629282 0.339780 0.509180 -0.716760 -0.361834 -1.574360 2.003592 -0.624440 1.047187 0.201475 constants (C 1 harmonic fr 9393 4739 2621 4048 2383 0112 1280 6471 8695	<pre>[Angs): 0.208706 0.596713 -0.359934 -1.198469 -0.354934 0.210818 -1.034946 0.883352 2.005975 -1.048789 0.191344 -1.730557 -1.048789 0.191344 -1.730557 -1.891379 -1.606928 2.029662 2.600169 2.487689 3.355960 (requencies (cm-1) 66.720 (193.388 332.515 534.273 7700.213 948.135 1071.834 1189.866 1299.351</pre>	-0.313793 0.196926 0.947609 0.032037 -0.746128 0.003761 -0.24980 -0.866545 0.026131 1.575217 1.626975 -0.718451 0.316729 -0.484220 0.316729 -0.484220 0.996649 00 1.2984200 1.2984200 1.2984200 1.2984200 1.2984200 1.2984200 1.2984200 1.2984200 1.2984200 1.2984200 1.2984200 1.2984200 1.2984200 1.2984200 1.2984200 1.2984200 1.2984200 1.2984200 1.2984200 1.2984200 1.2984200 1.2984200 1.2984200 1.2984200 1.2984200 1.2984200 1.2984200 1.2984200 1.2984200 1.2984200 1.2984200 1.2984200 1.2984200 1.2984200 1.2984200 1.2984200 1.2984200 1.2984200 1.2984200 1.2984200 1.2984200 1.2984200 1.2984200 1.2984200 1.2984200 1.2984200 1.2984200 1.2984200 1.2984200 1.2984200 1.2984200 1.2984200 1.2984200 1.2984200 1.2984200 1.2984200 1.2984200 1.2984200 1.2984200 1.2984200 1.2984200 1.2984200 1.2984200 1.2984200 1.2984200 1.2984200 1.2984200 1.2984200 1.2984200 1.2984200 1.2984200 1.2984200 1.2984200 1.2984200 1.2984200 1.2984200 1.2984200 1.2984200 1.2984200 1.2984200 1.2984200 1.2984200 1.2984200 1.2984200 1.2984200 1.2984200 1.2984200 1.2984200 1.2984200 1.2984200 1.2984200 1.2984200 1.2984200 1.2984200 1.2984200 1.2984200 1.2984200 1.2984200 1.2984200 1.2984200 1.2984200 1.2984200 1.2984200 1.2984200 1.2984200 1.2984200 1.2984200 1.2984200 1.2984200 1.2984200 1.2984200 1.2984200 1.2984200 1.2984200 1.2984200 1.2984200 1.2984200 1.2984200 1.2984200 1.2984200 1.2984200 1.2984200 1.2984200 1.2984200 1.2984200 1.2984200 1.2984200 1.2984200 1.2984200 1.2984200 1.2984200 1.2984200 1.2984200 1.2984200 1.2984200 1.2984200 1.2984200 1.2984200 1.2984200 1.2984200 1.2984200 1.2984200 1.2984200 1.2984200 1.2984200 1.2984200 1.2984200 1.2984200 1.2984200 1.2984200 1.2984200 1.2984200 1.2984200 1.2984200 1.2984200 1.2984200 1.2984200 1.2984200 1.2984200 1.2984200 1.2984200 1.2984200 1.2984200 1.2984200 1.2984200 1.2984200 1.2984200 1.2984200 1.2984200 1.29840	142.3623 289.2887 387.9733 570.9138 848.8792 1009.7677 1097.2237 1239.8074 1313.3219
E(UM062X/A Electronic Cartesian C C C C C C C C C C C C C C C C C C C	ug-CC-pVT2) ( state : 2-A coordinates ( 1.989804 0.826097 -0.065618 -0.945036 -1.823393 -2.718326 2.543764 2.629282 0.339780 0.509180 -0.716760 -0.361834 -1.574360 2.003592 -0.624440 1.047187 0.201475 constants (( 1 harmonic fi 9393 4739 5363 2621 4048 2383 0112 1280 6471 1880 5471	<pre>(Angs): 0.208706 0.596713 -0.359934 -1.198469 -0.354934 0.210818 1.034946 0.883352 2.005975 -1.048789 0.191344 -1.730557 -1.948789 0.191344 -1.730557 -1.84789 2.029662 2.600169 2.487689 2.487689 2.487689 2.487689 3.355966 crequencies (cm=1) 66.720 193.388 332.515 534.273 790.213 948.138 1071.834 1189.866 1299.351 1399.954</pre>	-0.313793 0.196926 0.947609 0.032037 -0.746128 0.003761 -0.234980 -0.866545 0.026131 1.575217 1.626975 -0.718451 0.589167 0.316729 -0.484220 -0.484220 0.996649 01.2984200 : 1.2984200 : 33 44 10 10 10 10 10 10 10 10 10 10	142.3623 289.2887 387.9733 570.9138 848.8792 1009.7677 1097.2237 1239.8074 1313.3219 1410.5359
E(UM062X/A Electronic Cartesian C C C C C C C C C C C C C C C C C C C	ug-CC-pVT2) ( state : 2-A coordinates : 0.989804 0.826097 -0.06661 -0.945036 -1.823393 -2.718326 2.543784 2.629282 0.339780 0.509180 -0.716760 0.361834 -1.574360 2.03592 -0.624440 1.047187 0.201475 constants (C 1 harmonic fi 9393 2821 4048 2283 2021 4048 2283 2021 200 6471 8895 9707 7835	<pre>(Angs): 0.208706 0.596713 -0.359934 -1.198469 -0.354934 0.210818 -1.034946 0.883352 2.005975 -1.048789 0.191344 -1.730557 -1.891379 -1.606928 2.029662 2.600169 2.487689 Hz): 3.35596( requencies (cm-1) 6.722 193.388 332.511 534.277 790.213 948.133 1071.834 1189.866 1299.351 139.954</pre>	-0.313793 0.196926 0.947609 0.032037 -0.746128 0.003761 -0.234980 -0.266545 0.026131 1.575217 1.626975 -0.718451 0.589167 0.316729 -0.484220 -0.550200 0.996649 00 1.2984200 1.2984200 1.2984200 1.2984200 1.2984200 1.2984200 1.2984200 1.2984200 1.2984200 1.2984200 1.2984200 1.2984200 1.2984200 1.2984200 1.2984200 1.2984200 1.2984200 1.2984200 1.2984200 1.2984200 1.2984200 1.2984200 1.2984200 1.2984200 1.2984200 1.2984200 1.2984200 1.2984200 1.2984200 1.2984200 1.2984200 1.2984200 1.2984200 1.2984200 1.2984200 1.2984200 1.2984200 1.2984200 1.2984200 1.2984200 1.2984200 1.2984200 1.2984200 1.2984200 1.2984200 1.2984200 1.2984200 1.2984200 1.2984200 1.2984200 1.2984200 1.2984200 1.2984200 1.2984200 1.2984200 1.2984200 1.2984200 1.2984200 1.2984200 1.2984200 1.2984200 1.2984200 1.2984200 1.2984200 1.2984200 1.2984200 1.2984200 1.2984200 1.2984200 1.2984200 1.2984200 1.2984200 1.2984200 1.2984200 1.2984200 1.2984200 1.2984200 1.2984200 1.2984200 1.2984200 1.2984200 1.2984200 1.2984200 1.2984200 1.2984200 1.2984200 1.2984200 1.2984200 1.2984200 1.2984200 1.2984200 1.2984200 1.2984200 1.2984200 1.2984200 1.2984200 1.2984200 1.2984200 1.2984200 1.2984200 1.2984200 1.2984200 1.2984200 1.2984200 1.2984200 1.2984200 1.2984200 1.2984200 1.2984200 1.2984200 1.2984200 1.2984200 1.2984200 1.2984200 1.2984200 1.2984200 1.2984200 1.2984200 1.2984200 1.2984200 1.2984200 1.2984200 1.2984200 1.2984200 1.2984200 1.2984200 1.2984200 1.2984200 1.2984200 1.2984200 1.2984200 1.2984200 1.2984200 1.2984200 1.2984200 1.2984200 1.2984200 1.2984200 1.2984200 1.2984200 1.2984200 1.2984200 1.2984200 1.2984200 1.2984200 1.2984200 1.2984200 1.2984200 1.2984200 1.2984200 1.2984200 1.2984200 1.2984200 1.2984200 1.2984200 1.2984200 1.2984200 1.2984200 1.2984200 1.2984200 1.2984200 1.2984200 1.2984200 1.2984200 1.2984200 1.2984200 1.2984200 1.2984200 1.2984200 1.2984	142.3623 289.2887 387.9733 570.9138 848.8792 1009.7677 1097.2237 1239.8074 1313.3219 1410.5359 1488.0521
E(UM062X/A Electronic Cartesian C C C C C C C C C C C C C C C C C C C	ug-CC-pVT2) ( state : 2-A coordinates ( 1.999804 0.826097 -0.065618 -0.945036 -1.823393 -2.718326 2.543784 2.629282 0.339780 0.509180 -0.716760 -0.361834 -1.574360 2.003592 -0.624440 1.047187 0.201475 constants (C 1 harmonic fr 9393 4739 2833 2621 1 harmonic fr 9393 2621 1 harmonic fr 9393 2621 2833 0112 1280 6471 8695 9707 7835	<pre>[Angs): 0.208706 0.596713 -0.359934 -1.198469 -0.354934 0.210818 -1.034946 0.883352 2.005975 -1.048789 0.191344 -1.730557 -1.048789 0.191344 -1.730557 -1.881379 -1.606928 2.029662 2.600169 2.487689 8Hz): 3.355960 requencies (cm-1) 66.720 193.386 332.511 534.277 790.213 948.138 1071.89 1199.856 1299.351 1399.955 1399.955 1399.955</pre>	-0.313793 0.196926 0.947609 0.032037 -0.746128 0.003761 -0.24980 -0.866545 0.026131 1.575217 1.626975 -0.718451 0.316729 -0.484220 0.996649 0.1.2984200 1.2984200 1.2984200 1.2984200 1.2984200 1.2984200 1.2984200 1.2984200 1.2984200 1.2984200 1.2984200 1.2984200 1.2984200 1.2984200 1.2984200 1.2984200 1.2984200 1.2984200 1.2984200 1.2984200 1.2984200 1.2984200 1.2984200 1.2984200 1.2984200 1.2984200 1.2984200 1.2984200 1.2984200 1.2984200 1.2984200 1.2984200 1.2984200 1.2984200 1.2984200 1.2984200 1.2984200 1.2984200 1.2984200 1.2984200 1.2984200 1.2984200 1.2984200 1.2984200 1.2984200 1.2984200 1.2984200 1.2984200 1.2984200 1.2984200 1.2984200 1.2984200 1.2984200 1.2984200 1.2984200 1.2984200 1.2984200 1.2984200 1.2984200 1.2984200 1.2984200 1.2984200 1.2984200 1.2984200 1.2984200 1.2984200 1.2984200 1.2984200 1.2984200 1.2984200 1.2984200 1.2984200 1.2984200 1.2984200 1.2984200 1.2984200 1.2984200 1.2984200 1.2984200 1.2984200 1.2984200 1.2984200 1.2984200 1.2984200 1.2984200 1.2984200 1.2984200 1.2984200 1.2984200 1.2984200 1.2984200 1.2984200 1.2984200 1.2984200 1.2984200 1.2984200 1.2984200 1.2984200 1.2984200 1.2984200 1.2984200 1.2984200 1.2984200 1.2984200 1.2984200 1.2984200 1.2984200 1.2984200 1.2984200 1.2984200 1.2984200 1.2984200 1.2984200 1.2984200 1.2984200 1.2984200 1.2984200 1.2984200 1.2984200 1.2984200 1.2984200 1.2984200 1.2984200 1.2984200 1.2984200 1.2984200 1.2984200 1.2984200 1.2984200 1.2984200 1.2984200 1.2984200 1.2984200 1.2984200 1.2984200 1.2984200 1.2984200 1.2984200 1.2984200 1.2984200 1.2984200 1.2984200 1.2984200 1.2984200 1.2984200 1.2984200 1.2984200 1.2984200 1.2984200 1.2984200 1.2984200 1.2984200 1.2984200 1.2984200 1.2984200 1.2984200 1.2984200 1.2984200 1.2984200 1.2984200 1.2984200 1.2984200 1.2984200 1.2984200 1.2984200 1.2984200 1.2984200 1.2984200 1.2984200 1.2984200 1.2984200 1.298420	142.3623 289.2887 387.9733 570.9138 848.8792 1009.7677 1239.8074 1313.3219 1410.5359 1488.0521 1772.4866
E(UM062X/A Electronic Cartesian C C C C C C C C C C C C C C C C C C C	ug-CC-pVT2) ( state : 2-A coordinates / -0.965036 -0.945036 -1.823393 -2.718326 2.543784 2.629282 0.339780 0.509180 -0.716760 0.361834 -1.574360 2.035922 -0.624440 1.047187 0.201475 constants (C 1 harmonic fi 9393 4739 5363 2621 4048 2383 0112 1280 6471 8895 9707 7835 5945 0248	<pre>(Angs): 0.208706 0.596713 -0.359934 -1.198469 -0.354934 0.210818 -1.034946 0.883352 2.005975 -1.048789 0.191344 -1.730557 -1.048789 0.191344 -1.730557 -1.891379 -1.606928 2.029662 2.600169 2.487689 (Hz): 3.355960 (requencies (cm-1) 66.722 193.388 332.511 534.277 790.213 948.133 1071.834 1189.866 1299.351 1399.954 1481.655 1504.022 3051.160 3108.307 3219.944</pre>	-0.313793 0.196926 0.947609 0.032037 -0.746128 0.003761 -0.234980 -0.866545 0.026131 1.575217 1.626975 -0.718451 0.589167 0.316729 -0.484220 -0.550200 0.996649 00 1.2984200 : 1.2984200 : 44 13 1.575217 1.2984200	$\begin{array}{c} 142.3623\\ 289.2887\\ 387.9733\\ 570.9138\\ 848.8792\\ 1009.7677\\ 1097.2237\\ 1239.8074\\ 1313.3219\\ 1410.5359\\ 1488.0521\\ 1772.4866\\ 3087.2260\\ \end{array}$
E(UM062X/A Electronic Cartesian C C C C C C C C C C C C C C C C C C C	ug-CC-pVT2) ( state : 2-A coordinates / -0.965036 -0.945036 -1.823393 -2.718326 2.543784 2.629282 0.339780 0.509180 -0.716760 0.361834 -1.574360 2.035922 -0.624440 1.047187 0.201475 constants (C 1 harmonic fi 9393 4739 5363 2621 4048 2383 0112 1280 6471 8895 9707 7835 5945 0248	<pre>Angs): 0.208706 0.596713 -0.359934 -0.359934 0.210818 -1.038469 -0.354934 0.210818 -1.034946 0.883352 2.005975 -1.048759 0.191344 -1.730557 -1.891379 -1.606928 2.029662 2.600169 2.487689 HB2): 3.35596 erequencies (cm-1) 66.722 193.388 332.511 534.273 790.213 948.133 1071.834 1189.866 1299.351 1399.954 1481.655 1504.022 3051.186 3108.307</pre>	-0.313793 0.196926 0.947609 0.032037 -0.746128 0.003761 -0.234980 -0.866545 0.026131 1.575217 1.626975 -0.718451 0.589167 0.316729 -0.484220 -0.550200 0.996649 00 1.2984200 : 1.2984200 : 44 13 1.575217 1.2984200	142.3623 289.2887 387.9733 570.9138 848.8792 1009.7677 1097.2237 1239.8074 1313.3219 1410.5359 1488.0521 1772.4866 3087.2260 3140.4678

носиссизси	I2CH200.Zgmmt		
100110011001	12011200.250		
D/IDMOCOV /			45050000
	• •	Hartree): -421.	45252662
Electronic	: state : 2-A		
Cartesian	coordinates (A	Angs):	
С	1.937512	-0.188903	-0.323205
С	0.805674	-0.633427	0.203909
С	-0.070602	0.296764	1.002205
С	-0.912154	1.199539	0.117663
0	-1.770587	0.420154	-0.748972
0	-2.692514	-0.194761	-0.074327
0	2.332130	1.115667	-0.158502
Н	2.592745	-0.818658	-0.913257
С	0.345735	-2.044789	0.001752
Н	-0.736259	-0.273491	1.650451
Н	0.540127	0.946490	1.631171

Vibrationa 42. 167. 288. 391. 617. 878. 1028. 1182. 1262. 1362. 1423. 1491. 3050. 3105. 3163.	8964 1418 6729 2909 5566 3959 4883 1118 8379 3503 0941 8754 6164 4278 0238	1.859637 1.773311 1.243071 -2.554679 -2.611123 -2.066941 GHz): 3.2226000 requencies (cm-1): 65.6193 189.3145 320.2290 531.7092 798.6739 950.0970 1072.7596 1197.7530 1299.1358 1390.7542 1474.4708 1503.0181 3075.4455 3124.1288 3188.8317 (Hartree): 0.133590		1.0889800 142.7389 227.3757 354.3743 574.5252 848.1971 1009.2751 1100.3847 1226.2701 1318.7714 1407.4201 1481.9141 1794.6668 3095.1329 3136.8179 3919.8657
unquaquaqu	00000 7			
	2CH2OO.Zgmpc			
		(Hartree): -421.449	933493	
	state : 2-A coordinates			
С		0.110969	-0.461481	
C	0.787914		0.293452	
C C	-0.004858 -1.119576	-0.353506 -1.100004	1.188551 0.464262	
Ō	-2.097280		-0.034011	
0	-1.863617 2.230116	0.176104 -1.173930	-1.265665 -0.541764	
Н	2.351128		-1.113582	
C	0.402348	2.013945	0.272419	
H H	0.633315 -0.447622	-1.104711 0.220846	1.666413 2.003959	
H	-0.752162	-1.663208	-0.392318	
H H	-1.670244 1.742706	-1.749300 -1.737215	1.143820 0.064959	
Н	1.019339	2.575114	-0.427427	
H	0.518723	2.460585	1.262732	
H Rotational	-0.641492 constants (	2.138175 GHz): 2.7294700	-0.020258 1.4523500	1.2564800
	compoundb (		1.1020000	112001000
	l harmonic f	requencies (cm-1):		
Vibrationa 48.	7034	88.8848		105.7465
Vibrationa 48. 169.	7034 7326	88.8848 194.4482		263.3324
Vibrationa 48.	7034 7326 1944	88.8848		
Vibrationa 48. 169. 294. 420. 604.	7034 7326 1944 1903 0069	88.8848 194.4482 342.2144 528.8116 779.9811		263.3324 378.2690 569.2579 872.6524
Vibrationa 48. 169. 294. 420. 604. 918.	7034 7326 1944 1903 0069 2761	88.8848 194.4482 342.2144 528.8116 779.9811 938.0512		263.3324 378.2690 569.2579 872.6524 1019.9914
Vibrationa 48. 169. 294. 420. 604.	7034 7326 1944 1903 0069 2761 1814	88.8848 194.4482 342.2144 528.8116 779.9811		263.3324 378.2690 569.2579 872.6524
Vibrationa 48. 169. 294. 420. 604. 918. 1036. 1177. 1258.	7034 7326 1944 1903 2761 1814 5739 3935	88.8848 194.4482 342.2144 528.8116 779.9811 938.0512 1069.0318 1191.8773 1300.3856		263.3324 378.2690 569.2579 872.6524 1019.9914 1087.0051 1236.3051 1329.8438
Vibrationa 48. 169. 294. 420. 604. 918. 1036. 1177. 1258. 1370.	7034 7326 1944 1903 0069 2761 1814 5739 3935 3998	88.8848 194.4482 342.2144 528.8116 779.9811 938.0512 1069.0318 1191.8773 1300.3856 1391.7892		263.3324 378.2690 569.2579 872.6524 1019.9914 1087.0051 1236.3051 1329.8438 1410.7006
Vibrationa 48. 169. 294. 420. 604. 918. 1036. 1177. 1258.	7034 7326 1944 1903 0069 2761 1814 5739 3935 3935 3998 2240	88.8848 194.4482 342.2144 528.8116 779.9811 938.0512 1069.0318 1191.8773 1300.3856		263.3324 378.2690 569.2579 872.6524 1019.9914 1087.0051 1236.3051 1329.8438
Vibrationa 48. 169. 294. 420. 604. 918. 1036. 1177. 1258. 1370. 1423. 1491. 3036.	7034 7326 1944 1903 0069 2761 1814 5739 3935 3998 2240 9566 0261	88.8848 194.4482 342.2144 528.8116 779.9811 938.0512 1069.0318 1191.8773 1300.3856 1391.7892 1481.1253 1502.5607 3048.8346		$\begin{array}{c} 263.3324\\ 378.2690\\ 569.2579\\ 872.6524\\ 1019.9914\\ 1087.0051\\ 1236.3051\\ 1329.8438\\ 1410.7006\\ 1483.1346\\ 1774.5235\\ 3086.6194 \end{array}$
Vibrationa 48. 169. 294. 420. 604. 918. 1036. 1177. 1258. 1370. 1423. 1491. 3036. 3098.	7034 7326 1944 1903 0069 2761 1814 5739 3935 3998 2240 9566 0261 1440	88.8848 194.4482 342.2144 528.8116 779.9811 938.0512 1069.0318 1191.8773 1300.3856 1391.7892 1481.1253 1502.5607 3048.8346 3104.4574		$\begin{array}{c} 263.3324\\ 378.2690\\ 569.2579\\ 872.6524\\ 1019.9914\\ 1087.0051\\ 1236.3051\\ 1329.8438\\ 1410.7006\\ 1483.1346\\ 1774.5235\\ 3086.6194\\ 3141.0885 \end{array}$
Vibrationa 48. 169. 294. 420. 604. 918. 1036. 1177. 1258. 1370. 1423. 1491. 3036. 3098. 3151.	7034 7326 1944 1903 0069 2761 1814 5739 3935 3998 2240 9566 0261 1440 2493	88.8848 194.4482 342.2144 528.8116 779.9811 938.0512 1069.0318 1191.8773 1300.3856 1391.7892 1481.1253 1502.5607 3048.8346	5	$\begin{array}{c} 263.3324\\ 378.2690\\ 569.2579\\ 872.6524\\ 1019.9914\\ 1087.0051\\ 1236.3051\\ 1329.8438\\ 1410.7006\\ 1483.1346\\ 1774.5235\\ 3086.6194 \end{array}$
Vibrationa 48. 169. 294. 420. 604. 918. 1036. 1177. 1258. 1370. 1423. 1491. 3036. 3098. 3151. Zero-point	7034 7326 1944 1903 0069 2761 1814 5739 3935 3998 2240 9566 0261 1440 2493 correction	88.8848 194.4482 342.2144 528.8116 779.9811 938.0512 1069.0318 1191.8773 1300.3856 1391.7892 1481.1253 1502.5607 3048.8346 3104.4574 3221.7205 (Hartree): 0.139695	5	$\begin{array}{c} 263.3324\\ 378.2690\\ 569.2579\\ 872.6524\\ 1019.9914\\ 1087.0051\\ 1236.3051\\ 1329.8438\\ 1410.7006\\ 1483.1346\\ 1774.5235\\ 3086.6194\\ 3141.0885 \end{array}$
Vibrationa 48. 169. 294. 420. 604. 918. 1036. 1177. 1258. 1370. 1423. 1491. 3036. 3098. 3151. Zero-point HOCHCCH3CH	7034 7326 1944 1903 0069 2761 1814 5739 3935 3998 2240 9566 0261 1440 2493 correction 20H200.Zgmpt	88.8848 194.4482 342.2144 528.8116 779.9811 938.0512 1069.0318 1191.8773 1300.3856 1391.7892 1481.1253 1502.5607 3048.8346 3104.4574 3221.7205 (Hartree): 0.139695	5	$\begin{array}{c} 263.3324\\ 378.2690\\ 569.2579\\ 872.6524\\ 1019.9914\\ 1087.0051\\ 1236.3051\\ 1329.8438\\ 1410.7006\\ 1483.1346\\ 1774.5235\\ 3086.6194\\ 3141.0885 \end{array}$
Vibrationa 48. 169. 294. 420. 604. 918. 1036. 1177. 1258. 1370. 1423. 1491. 3036. 3098. 3151. Zero-point HOCHCCH3CH	7034 7326 1944 1903 0069 2761 1814 5739 3935 3998 2240 9566 0261 1440 2493 correction 2CH200.Zgmpt 2CH200.Zgmpt	88.8848 194.4482 342.2144 528.8116 779.9811 938.0512 1069.0318 1191.8773 1300.3856 1391.7892 1481.1253 1500.5807 3048.8346 3104.4574 3221.7205 (Hartree): -421.453		$\begin{array}{c} 263.3324\\ 378.2690\\ 569.2579\\ 872.6524\\ 1019.9914\\ 1087.0051\\ 1236.3051\\ 1329.8438\\ 1410.7006\\ 1483.1346\\ 1774.5235\\ 3086.6194\\ 3141.0885 \end{array}$
Vibrationa 48. 169. 294. 420. 604. 918. 1036. 1177. 1258. 1370. 1423. 1491. 3036. 3098. 3151. Zero-point HOCHCCH3CH 	7034 7326 1944 1903 0069 2761 1814 5739 3935 3938 2240 9566 0261 1440 2493 correction 2CH200.Zgmpt 	88.848 194.4482 342.2144 528.8116 779.9811 938.0512 1069.0318 1191.8773 1300.3856 1391.7892 1481.1253 1502.5607 3048.8346 3104.4574 3221.7205 (Hartree): -421.453		$\begin{array}{c} 263.3324\\ 378.2690\\ 569.2579\\ 872.6524\\ 1019.9914\\ 1087.0051\\ 1236.3051\\ 1329.8438\\ 1410.7006\\ 1483.1346\\ 1774.5235\\ 3086.6194\\ 3141.0885 \end{array}$
Vibrationa 48. 169. 294. 420. 604. 918. 1036. 1177. 1258. 1370. 1423. 1491. 3036. 3098. 3151. Zero-point HOCHCCH3CH 	7034 7326 1944 1903 0069 2761 1814 5739 3935 3998 2240 9566 0261 1440 2493 correction 2CH200.Zgmpt zch200.Zgmpt ug-CC-pVTZ) state : 2-A coordinates	88.8848 194.4482 342.2144 528.8116 779.9811 938.0512 1069.0318 1191.8773 1300.3856 1391.7892 1481.1253 1502.5607 3048.8346 3104.4574 3221.7205 (Hartree): -421.453 (Angs):		$\begin{array}{c} 263.3324\\ 378.2690\\ 569.2579\\ 872.6524\\ 1019.9914\\ 1087.0051\\ 1236.3051\\ 1329.8438\\ 1410.7006\\ 1483.1346\\ 1774.5235\\ 3086.6194\\ 3141.0885 \end{array}$
Vibrationa 48. 169. 294. 420. 604. 918. 1036. 1177. 1258. 1370. 1423. 1491. 3036. 3098. 3151. Zero-point HOCHCCH3CH Electronic Cartesian C	7034 7326 1944 1903 0069 2761 1814 5739 3935 3998 2240 9566 0261 1440 2493 correction 2CH200.Zgmpt zch200.Zgmpt ug-CC-pVTZ) state : 2-A coordinates	88.8848 194.4482 342.2144 528.8116 779.9811 938.0512 1069.0318 1191.8773 1300.3856 1391.7892 1481.1253 1502.5607 3048.8346 3104.4574 3221.7205 (Hartree): -421.453 (Angs):	143242 -0.456171 0.284741	$\begin{array}{c} 263.3324\\ 378.2690\\ 569.2579\\ 872.6524\\ 1019.9914\\ 1087.0051\\ 1236.3051\\ 1329.8438\\ 1410.7006\\ 1483.1346\\ 1774.5235\\ 3086.6194\\ 3141.0885 \end{array}$
Vibrationa 48. 169. 294. 420. 604. 918. 1036. 1177. 1258. 1370. 1423. 1491. 3036. 3151. Zero-point HOCHCCH3CH 	7034 7326 1944 1903 0069 2761 1814 5739 3935 3998 2240 9566 0261 1440 2493 correction 2CH200.Zgmpt zch200.Zgmpt ug-CC-pVTZ) state : 2-A coordinates	88.8848 194.4482 342.2144 528.8116 779.9811 938.0512 1069.0318 1191.8773 1300.3856 1391.7892 1481.1253 1502.5607 3048.8346 3104.4574 3221.7205 (Hartree): -421.453 (Angs):	-0.456171 0.284741 1.230502	$\begin{array}{c} 263.3324\\ 378.2690\\ 569.2579\\ 872.6524\\ 1019.9914\\ 1087.0051\\ 1236.3051\\ 1329.8438\\ 1410.7006\\ 1483.1346\\ 1774.5235\\ 3086.6194\\ 3141.0885 \end{array}$
Vibrationa 48. 169. 294. 420. 604. 918. 1036. 1177. 1258. 1370. 1423. 1491. 3036. 3098. 3151. Zero-point HOCHCCH3CH Electronic Cartesian C	7034 7326 1944 1903 0069 2761 1814 5739 3935 3998 2240 9566 0261 1440 2493 correction 2CH200.Zgmpt 2C+200.Zgmpt 1440 2CH200.Zgmpt 1440 2CH200.Zgmpt 1440 2CH200.Zgmpt 1.737121 0.779185 -0.011417 -1.095726	88.8848 194.4482 342.2144 528.8116 779.9811 938.0512 1069.0318 1191.8773 1300.3856 1391.7892 1481.1253 1502.5607 3048.8346 3104.4574 3221.7205 (Hartree): -421.453 (Angs): 0.063987 0.601911 -0.262962 -1.067273	-0.456171 0.284741 1.230502 0.528296 -0.047689	$\begin{array}{c} 263.3324\\ 378.2690\\ 569.2579\\ 872.6524\\ 1019.9914\\ 1087.0051\\ 1236.3051\\ 1329.8438\\ 1410.7006\\ 1483.1346\\ 1774.5235\\ 3086.6194\\ 3141.0885 \end{array}$
Vibrationa 48. 169. 294. 420. 604. 918. 1036. 1177. 1258. 1370. 1423. 1491. 3098. 3151. Zero-point HOCHCCH3CH 	7034 7326 1944 1903 0069 2761 1814 5739 3935 3998 2240 9566 0261 1440 2493 correction 2CH200.Zgmpt 2C+200.Zgmpt 1440 2CH200.Zgmpt 1440 2CH200.Zgmpt 1440 2CH200.Zgmpt 1.737121 0.779185 -0.011417 -1.095726	88.8848 194.4482 342.2144 528.8116 779.9811 938.0512 1069.0318 1191.8773 1300.3856 1391.7892 1481.1253 1502.5607 3048.8346 3104.4574 3221.7205 (Hartree): -421.453 (Angs): 0.063987 0.601911 -0.262962 -1.067273	-0.456171 0.284741 1.230502 0.528296 -0.047689 -1.286838	$\begin{array}{c} 263.3324\\ 378.2690\\ 569.2579\\ 872.6524\\ 1019.9914\\ 1087.0051\\ 1236.3051\\ 1329.8438\\ 1410.7006\\ 1483.1346\\ 1774.5235\\ 3086.6194\\ 3141.0885 \end{array}$
Vibrationa 48. 169. 294. 420. 604. 918. 1036. 1177. 1258. 1370. 1423. 3036. 3038. 3151. Zero-point HOCHCCH3CH 	7034 7326 1944 1903 0069 2761 1814 5739 3935 3998 2240 9566 0261 1440 2493 correction 2CH200.Zgmpt 2C+200.Zgmpt 1440 2CH200.Zgmpt 1440 2CH200.Zgmpt 1440 2CH200.Zgmpt 1.737121 0.779185 -0.011417 -1.095726	88.8848 194.4482 342.2144 528.8116 779.9811 938.0512 1069.0318 1191.8773 1300.3856 1391.7892 1481.1253 1502.5607 3048.8346 3104.4574 3221.7205 (Hartree): -421.453 (Angs): 0.063987 0.601911 -0.262962 -1.067273	-0.456171 0.284741 1.230502 0.528296 -0.047689 -1.286838 -0.377320	$\begin{array}{c} 263.3324\\ 378.2690\\ 569.2579\\ 872.6524\\ 1019.9914\\ 1087.0051\\ 1236.3051\\ 1329.8438\\ 1410.7006\\ 1483.1346\\ 1774.5235\\ 3086.6194\\ 3141.0885 \end{array}$
Vibrationa 48. 169. 294. 420. 604. 918. 1036. 1177. 1258. 1370. 1423. 1491. 3098. 3151. Zero-point HOCHCCH3CH 	7034 7326 1944 1903 0069 2761 1814 5739 3935 3998 2240 9566 0261 1440 2493 correction 2CH200.Zgmpt 2C+200.Zgmpt 1440 2CH200.Zgmpt 1440 2CH200.Zgmpt 1440 2CH200.Zgmpt 1.737121 0.779185 -0.011417 -1.095726	88.8848 194.4482 342.2144 528.8116 779.9811 938.0512 1069.0318 1191.8773 1300.3856 1391.7892 1481.1253 1502.5607 3048.8346 3104.4574 3221.7205 (Hartree): -421.453 (Angs): 0.063987 0.601911 -0.262962 -1.067273 -0.182475 0.105465 -1.274731 0.642226	-0.456171 0.284741 1.230502 0.528296 -0.047689 -1.286838	$\begin{array}{c} 263.3324\\ 378.2690\\ 569.2579\\ 872.6524\\ 1019.9914\\ 1087.0051\\ 1236.3051\\ 1329.8438\\ 1410.7006\\ 1483.1346\\ 1774.5235\\ 3086.6194\\ 3141.0885 \end{array}$
Vibrationa 48. 169. 294. 420. 604. 918. 1036. 1177. 1258. 1370. 1423. 3036. 3098. 3151. Zero-point HOCHCCH3CH Cartesian C C C C C C C C C C C C C C C C C C C	7034 7326 1944 1903 0069 2761 1814 5739 3935 3398 2240 9566 0261 1440 2493 correction 2CH200.Zgmpt 2CH200.Zgmpt 2CH200.Zgmpt 1440 2CH200.Zgmpt 5tate : 2-A coordinates 1.737121 0.779185 -0.011417 -1.095726 -2.080353 -1.816170 2.025882 2.322426 0.431283 0.645789	88.8848 194.4482 342.2144 528.8116 779.9811 938.0512 1069.0318 1191.8773 1300.3856 1391.7892 1481.1253 1502.5607 3048.8346 3104.4574 3221.7205 (Hartree): -421.453 (Angs): 0.063987 0.601911 -0.262962 -1.067273 -0.182475 0.105465 -1.274731 0.642226 2.055253 -0.982963	-0.456171 0.284741 1.230502 0.528296 -0.047689 -1.266838 -0.377320 -1.160931 0.184803 1.721704	$\begin{array}{c} 263.3324\\ 378.2690\\ 569.2579\\ 872.6524\\ 1019.9914\\ 1087.0051\\ 1236.3051\\ 1329.8438\\ 1410.7006\\ 1483.1346\\ 1774.5235\\ 3086.6194\\ 3141.0885 \end{array}$
Vibrationa 48. 169. 294. 420. 604. 918. 1036. 1177. 1258. 1370. 1423. 1491. 3036. 3098. 3151. Zero-point HOCHCCH3CH Electronic Cartesian C C C C C C C C C C C C C C C C C C C	7034 7326 1944 1903 0069 2761 1814 5739 3935 3398 2240 9566 0261 1440 2493 correction 2CH200.Zgmpt 2CH200.Zgmpt 2CH200.Zgmpt 1440 2CH200.Zgmpt 5tate : 2-A coordinates 1.737121 0.779185 -0.011417 -1.095726 -2.080353 -1.816170 2.025882 2.322426 0.431283 0.645789	88.8848 194.4482 342.2144 528.8116 779.9811 938.0512 1069.0318 1191.8773 1300.3856 1391.7892 1481.1253 1502.5607 3048.8346 3104.4574 3221.7205 (Hartree): -421.453 (Angs): 0.063987 0.601911 -0.262962 -1.067273 -0.182475 0.105465 -1.274731 0.642226 2.055253 -0.982963	-0.456171 0.284741 1.230502 0.528296 -0.047689 -1.286838 -0.377320 -1.160931 0.184803 1.721704 2.006168	$\begin{array}{c} 263.3324\\ 378.2690\\ 569.2579\\ 872.6524\\ 1019.9914\\ 1087.0051\\ 1236.3051\\ 1329.8438\\ 1410.7006\\ 1483.1346\\ 1774.5235\\ 3086.6194\\ 3141.0885 \end{array}$
Vibrationa 48. 169. 294. 420. 604. 918. 1036. 1177. 1258. 1370. 1423. 3036. 3098. 3151. Zero-point HOCHCCH3CH Cartesian C C C C C C C C C C C C C C C C C C C	7034 7326 1944 1903 0069 2761 1814 5739 3935 3398 2240 9566 0261 1440 2493 correction 2CH200.Zgmpt 2CH200.Zgmpt 2CH200.Zgmpt 1440 2CH200.Zgmpt 5tate : 2-A coordinates 1.737121 0.779185 -0.011417 -1.095726 -2.080353 -1.816170 2.025882 2.322426 0.431283 0.645789	88.8848 194.4482 342.2144 528.8116 779.9811 938.0512 1069.0318 1191.8773 1300.3856 1391.7892 1481.1253 1502.5607 3048.8346 3104.4574 3221.7205 (Hartree): -421.453 (Angs): 0.063987 0.601911 -0.262962 -1.067273 -0.182475 0.105465 -1.274731 0.642226 2.055253 -0.982963	-0.456171 0.284741 1.320502 0.528296 -0.047689 -1.286838 -0.377320 -1.160931 0.184803 1.721704 2.006168 -0.278096 1.232423	$\begin{array}{c} 263.3324\\ 378.2690\\ 569.2579\\ 872.6524\\ 1019.9914\\ 1087.0051\\ 1236.3051\\ 1329.8438\\ 1410.7006\\ 1483.1346\\ 1774.5235\\ 3086.6194\\ 3141.0885 \end{array}$
Vibrationa 48. 169. 294. 420. 604. 918. 1036. 1177. 1258. 1370. 1423. 1491. 3036. 3098. 3151. Zero-point HOCHCCH3CH 	7034 7326 1944 1903 0069 2761 1814 5739 3935 3935 3935 2240 2240 2240 22493 correction 22H200.Zgmpt 	88.8848 194.4482 342.2144 528.8116 779.9811 938.0512 1069.0318 1191.8773 1300.3856 1391.7892 1481.1253 1502.5607 3048.8346 3104.4574 3221.7205 (Hartree): -421.453 (Angs): 0.063987 0.601911 -0.262962 -1.067273 -0.182475 0.105465 -1.274731 0.642226 2.055253 -0.982963 0.351282 -1.672298 -1.683368 -1.48578	-0.456171 0.284741 1.320502 0.528296 -0.047689 -1.286838 -0.377320 -1.160931 0.184803 1.721704 2.006168 -0.278096 1.232423	$\begin{array}{c} 263.3324\\ 378.2690\\ 569.2579\\ 872.6524\\ 1019.9914\\ 1087.0051\\ 1236.3051\\ 1329.8438\\ 1410.7006\\ 1483.1346\\ 1774.5235\\ 3086.6194\\ 3141.0885 \end{array}$
Vibrationa 48. 169. 294. 420. 604. 918. 1036. 1177. 1258. 1370. 1425. 1370. 1425. 1370. 1425. 1370. 1425. 1370. 1425. 1370. 1425. 1370. 1425. 1370. 1425. 1370. 1425. 1370. 1425. 1370. 1425. 1370. 1425. 1370. 1425. 1370. 1425. 1370. 1425. 1370. 1425. 1370. 1425. 1370. 1425. 1370. 1425. 1370. 1425. 1425. 1425. 1425. 1425. 1425. 1425. 1425. 1425. 1425. 1425. 1425. 1425. 1425. 1425. 1425. 1425. 1425. 1425. 1425. 1425. 1425. 1425. 1425. 1425. 1425. 1425. 1425. 1425. 1425. 1425. 1425. 1425. 1425. 1425. 1425. 1425. 1425. 1425. 1425. 1425. 1425. 1425. 1425. 1425. 1425. 1425. 1425. 1425. 1425. 1425. 1425. 1425. 1425. 1425. 1425. 1425. 1425. 1425. 1425. 1425. 1425. 1425. 1425. 1425. 1425. 1425. 1425. 1425. 1425. 1425. 1425. 1425. 1425. 1425. 1425. 1425. 1425. 1425. 1425. 1425. 1425. 1425. 1425. 1425. 1425. 1425. 1425. 1425. 1425. 1425. 1425. 1425. 1425. 1425. 1425. 1425. 1425. 1425. 1425. 1425. 1425. 1425. 1425. 1425. 1425. 1425. 1425. 1425. 1425. 1425. 1425. 1425. 1425. 1425. 1425. 1425. 1425. 1425. 1425. 1425. 1425. 1425. 1425. 1425. 1425. 1425. 1425. 1425. 1425. 1425. 1425. 1425. 1425. 1425. 1425. 1425. 1425. 1425. 1425. 1425. 1425. 1425. 1425. 1425. 1425. 1425. 1425. 1425. 1425. 1425. 1425. 1425. 1425. 1425. 1425. 1425. 1425. 1425. 1425. 1425. 1425. 1425. 1425. 1425. 1425. 1425. 1425. 1425. 1425. 1425. 1425. 1425. 1425. 1425. 1425. 1425. 1425. 1425. 1425. 1425. 1425. 1425. 1425. 1425. 1425. 1425. 1425. 1425. 1425. 1425. 1425. 1425. 1455. 1455. 1455. 1455. 1455. 1455. 1455. 1455. 1455. 1455. 1455. 1455. 1455. 1455. 1455. 1455. 1455. 1455. 1455. 1455. 1455. 1455. 1455. 1455. 1455. 1455. 1455. 1455. 1455. 1455. 1455. 1455. 1455. 1455. 1455. 1455. 1455. 1455. 1455. 1455. 1455. 1455. 1455. 1455. 1455. 1455. 1455. 1455. 1455. 1455. 1455. 1455. 1455. 1455. 1455. 1455. 1455. 1455. 1455. 1455. 1455. 1455. 1455. 1455. 1455. 1455. 1455. 1455. 1455. 1455. 1455. 1455. 1455. 1455. 1455. 1455. 1455. 1455. 1455. 1455. 1455. 1455. 1455. 1455. 1455. 1455. 1455. 1455. 1455. 1455. 1455. 1455. 1455. 1455. 1455. 1455. 1455. 1455. 1455. 14	7034 7326 1944 1903 0069 2761 1814 5739 3935 3935 2240 9566 0261 1440 22493 correction 2CH200.Zgmpt 	88.8848 194.4482 342.2144 528.8116 779.9811 938.0512 1069.0318 1191.8773 1300.3856 1391.7892 1481.1253 1502.5607 3048.8346 3104.4574 3221.7205 (Hartree): -421.453 (Angs): 0.063987 0.601911 -0.262962 -1.067273 -0.182475 0.105465 -1.274731 0.642226 2.055253 -0.982963 0.351282 -1.683368 -1.485878 2.565317 2.565317 2.565317 2.565317 2.565317 2.565317 2.565317 2.565317 2.565317 3.5225 3.55257 3.55257 3.55257 3.55257 3.55257 3.55257 3.55257 3.55257 3.55257 3.55257 3.55257 3.55257 3.55257 3.55257 3.55257 3.55257 3.55257 3.55257 3.55257 3.55257 3.55257 3.55257 3.55257 3.55257 3.55257 3.55257 3.55257 3.55257 3.55257 3.55257 3.55257 3.55257 3.55257 3.55257 3.55257 3.55257 3.55257 3.55257 3.55257 3.55257 3.55257 3.55257 3.55257 3.55257 3.55257 3.55257 3.55257 3.55257 3.55257 3.55257 3.55257 3.55257 3.55257 3.55257 3.55257 3.55257 3.55257 3.55257 3.55257 3.55257 3.55257 3.55257 3.55257 3.55257 3.55257 3.55257 3.55257 3.55257 3.55257 3.55257 3.55257 3.55257 3.55257 3.55257 3.55257 3.55257 3.55257 3.55257 3.55257 3.55257 3.55257 3.55257 3.55257 3.55257 3.55257 3.55257 3.55257 3.55257 3.55257 3.55257 3.55257 3.55257 3.55257 3.55257 3.55257 3.55257 3.55257 3.55257 3.55257 3.55257 3.55257 3.55257 3.55257 3.55257 3.55257 3.55257 3.55257 3.55257 3.55257 3.55257 3.55257 3.55257 3.55257 3.55257 3.55257 3.55257 3.55257 3.55257 3.55257 3.55257 3.55257 3.55257 3.55257 3.55257 3.55257 3.55257 3.55257 3.55257 3.55257 3.55257 3.55257 3.55257 3.55257 3.55257 3.55257 3.55257 3.55257 3.55257 3.55257 3.55257 3.55257 3.55257 3.55257 3.55257 3.55257 3.55257 3.55257 3.55257 3.55257 3.55257 3.55257 3.55257 3.55257 3.55257 3.55257 3.55257 3.55257 3.55257 3.55257 3.55257 3.55257 3.55257 3.55257 3.55257 3.55257 3.55257 3.55257 3.55257 3.55257 3.55257 3.55257 3.55257 3.55257 3.55257 3.55257 3.55257 3.55257 3.55257 3.55257 3.55257 3.5	-0.456171 0.284741 1.230502 0.528296 -0.047689 -1.286838 -0.377320 -1.160931 0.184803 1.721704 2.006168 -0.278096 1.232423 -0.951833 -0.546653 1.40007	$\begin{array}{c} 263.3324\\ 378.2690\\ 569.2579\\ 872.6524\\ 1019.9914\\ 1087.0051\\ 1236.3051\\ 1329.8438\\ 1410.7006\\ 1483.1346\\ 1774.5235\\ 3086.6194\\ 3141.0885 \end{array}$
Vibrationa 48. 169. 294. 420. 604. 918. 1036. 1177. 1258. 1370. 1423. 1491. 3036. 3098. 3151. Zero-point HOCHCCH3CH 	7034 7326 1944 1903 0069 2761 1814 5739 3935 3935 2240 9566 0261 1440 22493 correction 2CH200.Zgmpt 	88.8848 194.4482 342.2144 528.8116 779.9811 938.0512 1069.0318 1191.8773 1300.3856 1391.7892 1481.1253 1502.5607 3048.8346 3104.4574 3221.7205 (Hartree): -421.455 (Angs): 0.063987 0.601911 -0.262962 -1.067273 -0.182475 0.105465 -1.274731 0.642226 2.055253 -0.982963 0.351282 -1.672298 -1.683368 -1.485678 2.565317	-0.456171 0.284741 1.230502 0.528296 -0.047689 -1.286838 -0.377320 -1.160931 0.184803 1.721704 2.006168 -0.278096 1.232423 -0.951833 -0.546653 1.40007	$\begin{array}{c} 263.3324\\ 378.2690\\ 569.2579\\ 872.6524\\ 1019.9914\\ 1087.0051\\ 1236.3051\\ 1329.8438\\ 1410.7006\\ 1483.1346\\ 1774.5235\\ 3086.6194\\ 3141.0885 \end{array}$
Vibrationa 48. 169. 294. 420. 604. 918. 1036. 1177. 1258. 1370. 1423. 1491. 3098. 3151. Zero-point HOCHCCH3CH 	7034 7326 1944 1903 0069 2761 1814 5739 3935 3998 2240 9566 0261 1440 22493 correction 2CH200.Zgmpt 	88.8848 194.4482 342.2144 528.8116 779.9811 938.0512 1069.0318 1191.8773 1300.3856 1391.7892 1481.1253 1502.5607 3048.8346 3104.4574 3221.7205 (Hartree): -421.452 (Angs): 0.063987 0.601911 -0.262962 -1.067273 -0.182475 0.105465 -1.274731 0.642226 2.055253 -0.982963 0.351282 -1.672298 -1.683368 -1.485878 2.551269 2.182851 CHz): 2.6594900	-0.456171 0.284741 1.230502 0.528296 -0.047689 -1.286838 -0.377320 -1.160931 0.184803 1.721704 2.006168 -0.278096 1.232423 -0.951833 -0.546653 1.149607 -0.110643	263.3324 378.2690 569.2579 872.6524 1019.9914 1087.0051 1236.3051 1329.8438 1410.7006 1483.1346 1774.5235 3086.6194 3141.0885 3877.9113
Vibrationa 48. 169. 294. 420. 604. 918. 1036. 1177. 1258. 1370. 1423. 3098. 3151. Zero-point HOCHCCH3CH 	7034 7326 1944 1903 0069 2761 1814 5739 3935 3998 2240 9566 0261 1440 2493 correction 2CH200.Zgmpt correction 2CH200.Zgmpt 	88.8848 194.4482 342.2144 528.8116 779.9811 938.0512 1069.0318 1191.8773 1300.3856 1391.7892 1481.1253 1502.5607 3048.8346 3104.4574 3221.7205 (Hartree): -421.45: (Angs): 0.063987 0.603987 0.603987 0.603987 0.603987 0.603987 0.603987 0.603987 0.603987 0.603987 0.603987 0.603987 0.605253 -0.82475 0.105465 -1.274731 0.642226 2.055253 -0.982963 0.351282 -1.683368 -1.485878 2.565317 2.551269 2.182851 GHz): 2.6594900	-0.456171 0.284741 1.230502 0.528296 -0.047689 -1.286838 -0.377320 -1.160931 0.184803 1.721704 2.006168 -0.278096 1.232423 -0.951833 -0.546653 1.149607 -0.110643	263.3324 378.2690 569.2579 872.6524 1019.9914 1087.0051 1236.3051 1329.8438 1410.7006 1483.1346 1774.5235 3086.6194 3141.0885 3877.9113
Vibrationa 48. 169. 294. 420. 604. 918. 1036. 1177. 1258. 1370. 1423. 3098. 3151. Zero-point HOCHCCH3CH 	7034 7326 1944 1903 0069 2761 1814 5739 3935 3998 2240 2493 correction 2CH200.Zgmpt 2CH200.Zgmpt 2CH200.Zgmpt 2CH200.Zgmpt 2CH200.Zgmpt 5tate: 2-A coordinates 1.737121 0.777185 -0.011417 -1.095726 -2.080353 -1.816170 2.025822 2.322426 0.431283 0.645789 -0.471362 -0.687958 -1.653186 2.762741 1.056551 0.559200 -0.611754 constants ( 1 harmonic f 6868	88.8848 194.4482 342.2144 528.8116 779.9811 938.0512 1069.0318 1191.8773 1300.3856 1391.7892 1481.1253 1502.5607 3048.8346 3104.4574 3221.7205 (Hartree): -421.452 (Angs): 0.063987 0.601911 -0.262962 -1.067273 -0.182475 0.105465 -1.274731 0.642226 2.055253 -0.982963 0.351282 -1.672298 -1.683368 -1.485878 2.551269 2.182851 GHz): 2.6594900	-0.456171 0.284741 1.230502 0.528296 -0.047689 -1.286838 -0.377320 -1.160931 0.184803 1.721704 2.006168 -0.278096 1.232423 -0.951833 -0.546653 1.149607 -0.110643	263.3324 378.2690 569.2579 872.6524 1019.9914 1087.0051 1236.3051 1329.8438 1410.7006 1483.1346 1774.5235 3086.6194 3141.0885 3877.9113
Vibrationa 48. 169. 294. 420. 604. 918. 1036. 1177. 1258. 1370. 1423. 1491. 3036. 3098. 3151. Zero-point HOCHCCH3CH Electronic Cartesian C C C C C C C C C C C C C C C C C C C	7034 7326 1944 1903 0069 2761 1814 5739 3935 3935 3935 2240 2240 2240 2240 2240 2240 2240 224	88.8848 194.4482 342.2144 528.8116 779.9811 938.0512 1069.0318 1191.8773 1300.3856 1391.7892 1481.1253 1502.5607 3048.8346 3104.4574 3221.7205 (Hartree): -421.45: (Angs): 0.063987 0.601911 -0.262962 -1.067273 -0.182475 0.105465 -1.274731 0.642226 2.055253 -0.982963 0.351282 -1.672298 -1.672298 -1.683368 -1.485878 2.565317 2.551269 2.182851 CH2: 2.6594900 requencies (cm-1): 87.5472	-0.456171 0.284741 1.230502 0.528296 -0.047689 -1.286838 -0.377320 -1.160931 0.184803 1.721704 2.006168 -0.278096 1.232423 -0.951833 -0.546653 1.149607 -0.110643	263.3324 378.2690 569.2579 872.6524 1019.9914 1087.0051 1236.3051 1329.8438 1410.7006 1483.1346 1774.5235 3086.6194 3141.0885 3877.9113

607.	3737	787.0443	3	870.6459
876.	5100	939.9320	0	1016.1217
1035.	2074	1070.4997	7	1088.9494
1183.	0382	1198.285	7	1234.1057
1242.	8935	1310.500	7	1325.2313
1366.	3777	1382.6238	3	1408.4118
1421.	3718	1472.8623	3	1481.4155
1485.	9827	1501.6823	3	1796.0196
3048.	6422	3067.6456	5	3095.2545
3103.	2459	3114.5449	Ð	3137.1026
3164.	9746	3192.337	1	3920.0508
Zero-point	correction (	Hartree): 0.13952	21	
HOCHCCH3CH	2CH2OO.Zgmtc			
~~~~~~~~				
E(UM062X/A	ug-CC-pVTZ) (Hartree): -421.44	1965828	
Electronic	state : 2-A			
Cartesian	coordinates (Angs):		
С	1.939070	-0.129593	-0.510460	
С	1.011908	0.552033	0.154141	
~				

526.6332

570.6983

С	1.011908	0.552033	0.154141	
С	0.089828	-0.124896	1.137626	
С	-1.102311	-0.796531	0.478876	
0	-1.901160	0.241346	-0.129589	
0	-2.928763	-0.251629	-0.747865	
0	2.204870	-1.462661	-0.411107	
Н	2.596994	0.343679	-1.226528	
С	0.832012	2.025207	-0.065783	
Н	0.613282	-0.886342	1.724394	
н	-0.277367	0.604850	1.861275	
н	-0.805748	-1.479880	-0.317169	
Н	-1.739491	-1.315071	1.194778	
н	1.645233	-1.868477	0.256231	
н	-0.181116	2.248067	-0.403871	
н	1.532750	2.401156	-0.809499	
н	0.992846	2.578250	0.862484	
Rotationa	l constants (GH	lz): 3.01036	00 1.2180800	1.0238900
Vibration	al harmonic fre	quencies (cm-1)):	
41	.4082	75.514	42	119.9922
173	.6373	195.75	65	273.3382
284	.5693	314.92	11	381.6568
392	.4674	489.284	44	577.5848
622	.5919	786.12	80	841.5853
921	.7769	977.94	75	1025.9881
1049	.6434	1070.32	87	1087.9050
1176	.7408	1196.418	85	1244.8787
1276	.7479	1294.60	12	1306.7742
1367	.8364	1402.76	77	1410.5180
1422	.6055	1481.93	38	1491.9293
1499	.3863	1505.29	94	1775.1273
3043	.9052	3050.12	55	3078.3368
3098	.5812	3105.78	77	3137.3926
3141	.1266	3219.18	18	3876.0556
Zero-poin	t correction (H	lartree): 0.1390	670	

397.9300

HOCHCCH3CH2CH2O0.Zgmtt E(UM062X/Aug-CC-pVTZ) (Hartree): -421.45153725 Electronic state : 2-A Generative complete (here):

FIECCIONIC		A		
	coordinates			
С	1.880460		-0.506354	
C	1.011983		0.144584	
C	0.096187		1.170887	
С	-1.088956		0.542855	
0	-1.874325	0.247915	-0.150741	
0	-2.889016	-0.281038	-0.759924	
0	1.966358	-1.535761	-0.260800	
Н	2.549319	0.206647	-1.261521	
С	0.889736	2.038765	-0.135028	
Н	0.635776	-0.789604	1.756667	
Н	-0.265876	0.721474	1.859021	
Н	-0.775125	-1.488032	-0.193238	
Н	-1.741217	-1.213280	1.282420	
Н	2.681224	-1.918254	-0.771152	
Н	-0.121915	2.284581	-0.462218	
Н	1.588769	2.357583	-0.907021	
Н	1.088445	2.621573	0.767096	
Rotational	L constants	(GHz): 2.9146800	1.2701200	1.0549900
Vibrationa	al harmonic	frequencies (cm-1):		
42.	.7504	72.7486		117.7732
178.	.3161	198.3964		245.1979
285.	.7025	300.6185		347.4777
375.	.8057	479.9849		582.0684
623.	. 8398	794.2295		840.9293
877.	.0195	983.2028		1025.2759
1042.	4252	1075.1355		1088.8214
1181.	7763	1199.4183		1228.8308
1269.	4839	1298.6573		1317.1769
1362.	. 1365	1396.8202		1406.5667
1421.	.5974	1473.6656		1482.2938
1502.	4534	1505.0698		1794.8735
3050.	.0418	3071.5608		3089.2414
3105.	2245	3118.0648		3137.4365

3152.1171 Zero-point correcti	3190.2015 on (Hartree): 0.13954	1	3919.1491
HOCHCCH3CH2CH2OO.Zg	pmc		
E(UM062X/Aug-CC-pVTZ) (Hartree): -421.45240759			
Electronic state : Cartesian coordinat			
C 1.2244 C 1.0937		0.115225	
C 1.0937 C 0.1001		-0.098039 -1.085588	
C -1.2526	578 -1.100586	-0.463721	
0 -1.8467 0 -1.6263		0.018775	
0 -1.6263 0 0.5016		1.289588 -0.462038	
Н 1.9724		0.792974	
C 1.9141		0.668231	
H -0.0542 H 0.4865		-1.913673 -1.522661	
Н -1.9532		-1.200553	
Н -1.1743		0.385619	
Н -0.3596 Н 1.2766		-0.737933 1.259108	
Н 2.5977	27 -0.732283	1.354866	
	-1.858654		
	s (GHz): 2.4124700		1.3808600
53.2250	c frequencies (cm-1): 92.8312		110.8594
190.7603	202.6129		259.5484
307.3685	344.1491		378.7662
437.9692 602.7792	526.9002 774.7668		582.3746 862.8993
918.0243	979.9982		993.6932
1030.2699	1066.0743		1084.6708
1184.8261	1199.6995		1224.5053
1269.9523 1366.7961	1306.9516 1384.1554		1323.5696 1411.7458
1422.4428	1479.2083		1487.6470
1488.9137	1500.8396		1764.8020
3040.9682 3091.9236	3056.5544 3100.8731		3088.9997 3138.8295
3159.6501	3206.2195		3848.4104
Zero-point correcti	on (Hartree): 0.13976	3	
HOCHCCH3CH2CH2OO.Zg	mnc		
~~~~~~~~~~~~~~~~~~~~~~~~~~~~~~~~~~~~~~~			
	TZ) (Hartree): -420.8		
E(CCSD/Aug-CC-pVTZ)	(Hartree): -420.7753		
		0000	
T1 diagnostic:	0.021002		
T1 diagnostic: E(MP2/Aug-CC-pVTZ) E(MP3/Aug-CC-pVTZ)	0.021002 (Hartree): -420.72348 (Hartree): -420.76218	730 978	
T1 diagnostic: E(MP2/Aug-CC-pVTZ) E(MP3/Aug-CC-pVTZ) E(PMP2/Aug-CC-pVTZ)	0.021002 (Hartree): -420.72348 (Hartree): -420.76218 (Hartree): -420.7267	730 978 3939	
T1 diagnostic: E(MP2/Aug-CC-pVTZ) E(MP3/Aug-CC-pVTZ) E(PMP2/Aug-CC-pVTZ) E(PMP3/Aug-CC-pVTZ)	0.021002 (Hartree): -420.72348 (Hartree): -420.76218 (Hartree): -420.7667 (Hartree): -420.7640	730 978 3939 8756	
T1 diagnostic: E(MP2/Aug-CC-pVTZ) E(MP3/Aug-CC-pVTZ) E(PMP2/Aug-CC-pVTZ) E(PMP3/Aug-CC-pVTZ) E(PUHF/Aug-CC-pVTZ)	0.021002 (Hartree): -420.72348 (Hartree): -420.76218 (Hartree): -420.7267	730 978 3939 8756 6550	
T1 diagnostic: E(MP2/Aug-CC-pVTZ) E(MP3/Aug-CC-pVTZ) E(PMP2/Aug-CC-pVTZ) E(PMP3/Aug-CC-pVTZ) E(UHF/Aug-CC-PVTZ) E(UHF/Aug-CC-PVTZ) E(UM62X/Aug-CC-PVTZ)	0.021002 (Hartree): -420.72348 (Hartree): -420.76218 (Hartree): -420.7640 (Hartree): -420.7640 (Hartree): -419.17484 (Hartree): -419.17484 (Z) (Hartree): -421.45	730 978 3939 8756 6550 935	
T1 diagnostic: E(MP2/Aug-CC-pVT2) E(MP3/Aug-CC-pVT2) E(PMP2/Aug-CC-pVT2) E(PMP3/Aug-CC-pVT2) E(UMF/Aug-CC-pVT2) E(UMF/Aug-CC-pVT2) E(UMF/Aug-CC-pVT2) E(UM62X/Aug-CC-pVT2) Electronic state :	0.021002 (Hartree): -420.72348 (Hartree): -420.76218 (Hartree): -420.7670 (Hartree): -420.7640 (Hartree): -419.17484 2) (Hartree): -419.17484 2) (Hartree): -421.45	730 978 3939 8756 6550 935	
T1 diagnostic: E(MP2/Aug-CC-pVTZ) E(MP3/Aug-CC-pVTZ) E(PMP2/Aug-CC-pVTZ) E(PMP3/Aug-CC-pVTZ) E(UHF/Aug-CC-PVTZ) E(UHF/Aug-CC-PVTZ) E(UM62X/Aug-CC-PVTZ)	0.021002 (Hartree): -420.72348 (Hartree): -420.76218 (Hartree): -420.7667 (Hartree): -420.7640 (Hartree): -419.1801 (Hartree): -419.17484 Z) (Hartree): -421.45 2-A (Hes (Angs):	730 978 3939 8756 6550 935	
T1 diagnostic: E(MP2/Aug-CC-pVTZ) E(MP3/Aug-CC-pVTZ) E(PMP3/Aug-CC-pVTZ) E(PMP3/Aug-CC-pVTZ) E(UMF/Aug-CC-pVTZ) E(UMF/Aug-CC-pVTZ) E(UM62X/Aug-CC-pVTZ) Electronic state : Cartesian coordinat C -1.2124 C -1.1614	0.021002 (Hartree): -420.72348 (Hartree): -420.76218 (Hartree): -420.7667 (Hartree): -420.7667 (Hartree): -419.1801 (Hartree): -419.17484 (Z) (Hartree): -419.17484 (Z) (Hartree): -421.45 2-A tes (Angs): 194 1.178878 120 -0.120390	730 978 3939 8756 6550 935 480404 -0.172259 0.111263	
T1 diagnostic: E(MP2/Aug-CC-pVT2) E(PMP3/Aug-CC-pVT2) E(PMP3/Aug-CC-pVT2) E(PMP3/Aug-CC-pVT2) E(UHF/Aug-CC-pVT2) E(UHF/Aug-CC-pVT2) E(UHF/Aug-CC-pVT2) Electronic state : Cartesian coordinat C -1.2124 C -1.1614 C -0.0632	0.021002 (Hartree): -420.72348 (Hartree): -420.76218 (Hartree): -420.7667 (Hartree): -420.7660 (Hartree): -419.1801 (Hartree): -419.17484 Z) (Hartree): -421.45 2-A (Hartree): -421.45	730 978 3939 8756 6550 935 480404 -0.172259 0.111263 0.948967	
T1 diagnostic: E(MP2/Aug-CC-pVTZ) E(MP3/Aug-CC-pVTZ) E(PMP3/Aug-CC-pVTZ) E(PMP3/Aug-CC-pVTZ) E(UMF/Aug-CC-pVTZ) E(UMF/Aug-CC-pVTZ) E(UM62X/Aug-CC-pVTZ) Electronic state : Cartesian coordinat C -1.2124 C -1.1614	0.021002 (Hartree): -420.72348 (Hartree): -420.76218 (Hartree): -420.7640 (Hartree): -420.7640 (Hartree): -419.17464 (Z) (Hartree): -419.17464 (Z) (Hartree): -421.45 2-A (Hartree): -421.45 2-4 (Hartree): -421.45 2-4 (Hartree): -421.45 2-4 (Hartree): -421.45 2-4 (Hartree): -421.45 2-4 (Hartree): -421.45 2-4 (Hartree): -421.45 2-4 (Hartree): -421.45 2-4 (Hartree): -421.45 2-4 2-4 (Hartree): -420.764 (Hartree): -420.7764 (Har	730 978 3939 8756 6550 935 480404 -0.172259 0.111263	
T1 diagnostic: E(MP2/Aug-CC-pVT2) E(PMP3/Aug-CC-pVT2) E(PMP3/Aug-CC-pVT2) E(PMP3/Aug-CC-pVT2) E(UHF/Aug-CC-pVT2) E(UHF/Aug-CC-pVT2) E(UHF/Aug-CC-pVT2) E(UM662X/Aug-CC-pVT2) Electronic state : Cartesian coordinat C -1.2124 C -1.1614 C -0.0632 C 1.0387 0 1.6965 0 2.1676	0.021002 (Hartree): -420.72348 (Hartree): -420.76218 (Hartree): -420.7667 (Hartree): -420.7640 (Hartree): -419.1801 (Hartree): -419.17484 Z) (Hartree): -419.17484 Z) (Hartree): -419.17484 Z) (Hartree): -421.45 Z-A ces (Angs): 94 1.178878 120 -0.120390 102 -0.717029 780 -1.369346 11 -0.421967 04 0.596960	730 978 3939 8756 6550 935 480404 -0.172259 0.111263 0.948967 0.134278 -0.746504 -0.102567	
T1 diagnostic: E(MP2/Aug-CC-pVT2) E(PMP3/Aug-CC-pVT2) E(PMP3/Aug-CC-pVT2) E(PMP3/Aug-CC-pVT2) E(PMF/Aug-CC-pVT2) E(UMF/Aug-CC-pVT2) E(UMF/Aug-CC-pVT2) E(UM62X/Aug-CC-pVT2) E(Cartesian coordinat C -1.2124 C -1.2124 C -1.2124 C -1.6164 C -0.0632 C 1.0387 0 1.6965 0 2.1676 0 -0.3253	0.021002 (Hartree): -420.72348 (Hartree): -420.76218 (Hartree): -420.7640 (Hartree): -420.7640 (Hartree): -419.17464 (Z) (Hartree): -419.17464 (Z) (Hartree): -419.17464 (Z) (Hartree): -421.45 2-A (Hartree): -421.45 2-A (Hartree): -421.45 2-A (Hartree): -421.45 2-A (Hartree): -421.45 (Hartree): -42	730 978 3939 8756 6550 935 480404 -0.172259 0.111263 0.943967 0.134278 -0.746504 -0.102567 0.186655	
T1 diagnostic: E(MP2/Aug-CC-pVT2) E(PMP3/Aug-CC-pVT2) E(PMP3/Aug-CC-pVT2) E(PMP3/Aug-CC-pVT2) E(UHF/Aug-CC-pVT2) E(UHF/Aug-CC-pVT2) E(UHF/Aug-CC-pVT2) E(UM662X/Aug-CC-pVT2) Electronic state : Cartesian coordinat C -1.2124 C -1.1614 C -0.0632 C 1.0387 0 1.6965 0 2.1676	0.021002 (Hartree): -420.76218 (Hartree): -420.76218 (Hartree): -420.7640 (Hartree): -420.7640 (Hartree): -419.1801 (Hartree): -419.1801 (Hartree): -419.1801 (Z) (Hartree): -421.45 2-A (Z) (Hartree): -421.45 2-	730 978 3939 8756 6550 935 480404 -0.172259 0.111263 0.948967 0.134278 -0.746504 -0.102567	
T1 diagnostic: E(MP2/Aug-CC-pVT2) E(PMP3/Aug-CC-pVT2) E(PMP3/Aug-CC-pVT2) E(PMP3/Aug-CC-pVT2) E(UHF/Aug-CC-pVT2) E(UHF/Aug-CC-pVT2) E(UM62X/Aug-CC-pVT2) Electronic state: Cartesian coordinat C -1.2124 C -1.1614 C -0.0632 C 1.0387 0 1.6965 0 2.1676 0 -0.3253 H -2.0366 C -2.2166 H 0.3826	0.021002 (Hartree): -420.72348 (Hartree): -420.76218 (Hartree): -420.7667 (Hartree): -420.7667 (Hartree): -420.7640 (Hartree): -419.1801 (Hartree): -419.17484 Z) (Hartree): -421.45 Z-A (ess (Angs): 194 1.178878 120 -0.120390 102 -0.717029 780 -1.369346 111 -0.421967 144 0.596960 113 2.138965 173 1.595904 124 -1.058983 127 0.021461	730 978 3939 8756 6550 935 480404 -0.172259 0.111263 0.948967 0.134278 -0.746504 -0.102567 0.186655 -0.737046 -0.394807 1.615150	
T1 diagnostic: E(MP2/Aug-CC-pVTZ) E(MP3/Aug-CC-pVTZ) E(PMP3/Aug-CC-pVTZ) E(PMP3/Aug-CC-pVTZ) E(PUHF/Aug-CC-pVTZ) E(UHF/Aug-CC-pVTZ) E(UHF/Aug-CC-pVTZ) E(UHCAug-CC-PVTZ) E(UHCAug-CC-PVTZ) E(UHCAUG-CC-PVTZ) E(UHCAUG-CC-PVTZ) E(UHCAUG-CC-PVTZ) E(UHCAUG-CC-PVTZ) E(UHCAUG-CC-PVTZ) E(UHCAUG-CC-PVTZ) E(UHCAUG-CC-PVTZ) E(UHCAUG-CC-PVTZ) E(UHCAUG-CC-PVTZ) E(UHCAUG-CC-PVTZ) E(UHCAUG-CC-PVTZ) E(UHCAUG-CC-PVTZ) E(UHCAUG-CC-PVTZ) E(UHCAUG-CC-PVTZ) E(UHCAUG-CC-PVTZ) E(UHCAUG-CC-PVTZ) E(UHCAUG-CC-PVTZ) E(UHCAUG-CC-PVTZ) E(UHCAUG-CC-PVTZ) E(UHCAUG-CC-PVTZ) E(UHCAUG-CC-PVTZ) E(UHCAUG-CC-PVTZ) E(UHCAUG-CC-PVTZ) E(UHCAUG-CC-PVTZ) E(UHCAUG-CC-PVTZ) E(UHCAUG-CC-PVTZ) E(UHCAUG-CC-PVTZ) E(UHCAUG-CC-PVTZ) E(UHCAUG-CC-PVTZ) E(UHCAUG-CC-PVTZ) E(UHCAUG-CC-PVTZ) E(UHCAUG-CC-PVTZ) E(UHCAUG-CC-PVTZ) E(UHCAUG-CC-PVTZ) E(UHCAUG-CC-PVTZ) E(UHCAUG-CC-PVTZ) E(UHCAUG-CC-PVTZ) E(UHCAUG-CC-PVTZ) E(UHCAUG-CC-PVTZ) E(UHCAUG-CC-PVTZ) E(UHCAUG-CC-PVTZ) E(UHCAUG-CC-PVTZ) E(UHCAUG-CC-PVTZ) E(UHCAUG-CC-PVTZ) E(UHCAUG-CC-PVTZ) E(UHCAUG-CC-PVTZ) E(UHCAUG-CC-PVTZ) E(UHCAUG-CC-PVTZ) E(UHCAUG-CC-PVTZ) E(UHCAUG-CC-PVTZ) E(UHCAUG-CC-PVTZ) E(UHCAUG-CC-PVTZ) E(UHCAUG-CC-PVTZ) E(UHCAUG-CC-PVTZ) E(UHCAUG-CC-PVTZ) E(UHCAUG-CC-PVTZ) E(UHCAUG-CC-PVTZ) E(UHCAUG-CC-PVTZ) E(UHCAUG-CC-PVTZ) E(UHCAUG-CC-PVTZ) E(UHCAUG-CC-PVTZ) E(UHCAUG-CC-PVTZ) E(UHCAUG-CC-PVTZ) E(UHCAUG-CC-PVTZ) E(UHCAUG-CC-PVTZ) E(UHCAUG-CC-PVTZ) E(UHCAUG-CC-PVTZ) E(UHCAUG-CC-PVTZ) E(UHCAUG-CC-PVTZ) E(UHCAUG-CC-PVTZ) E(UHCAUG-CC-PVTZ) E(UHCAUG-CC-PVTZ) E(UHCAUG-CC-PVTZ) E(UHCAUG-CC-PVTZ) E(UHCAUG-CC-PVTZ) E(UHCAUG-CC-PVTZ) E(UHCAUG-CC-PVTZ) E(UHCAUG-CC-PVTZ) E(UHCAUG-CC-PVTZ) E(UHCAUG-CC-PVTZ) E(UHCAUG-CC-PVTZ) E(UHCAUG-CC-PVTZ) E(UHCAUG-CC-PVTZ) E(UHCAUG-CC-PVTZ) E(UHCAUG-CC-PVTZ) E(UHCAUG-CC-PVTZ) E(UHCAUG-CC-PVTZ) E(UHCAUG-CC-PVTZ) E(UHCAUG-CC-PVTZ) E(UHCAUG-CC-PVTZ) E(UHCAUG-CC-PVTZ) E(UHCAUG-CC-PVTZ) E(UHCAUG-CC-PVTZ) E(UHCAUG-CC-PVTZ) E(UHCAUG-CC-PVTZ) E(UHCAUG-CC-PVTZ) E(UHCAUG-CC-PVTZ) E(UHCAUG-CC-PVTZ) E(UHCAUG-CC-PVTZ) E(UHCAUG-CC-PVTZ) E(UHCAUG-CC-PVTZ) E(UHCAUG-CC-PVTZ) E(UHCAUG-CC-PVTZ) E(UHC	0.021002 (Hartree): -420.76218 (Hartree): -420.76218 (Hartree): -420.7640 (Hartree): -420.7640 (Hartree): -419.17464 (Z) (Hartree): -419.17464 (Z) (Hartree): -419.17464 (Z) (Hartree): -421.45 2-A (2) (Hartree): -421.45 2-A 2-A (2) (Hartree): -421.45 2-A 2-A (2) (Hartree): -421.45 2-A 2-A 2-A (2) (Hartree): -421.45 2-A 2-A 2-A 2-A 2-A 2-A 2-A 2-A 2-A 2-A	730 978 3939 8756 6550 935 480404 -0.172259 0.111263 0.948967 0.134278 -0.746504 -0.746504 -0.102567 0.186655 -0.737046 -0.394807 1.615150 1.590496	
T1 diagnostic: E(MP2/Aug-CC-pVT2) E(PMP3/Aug-CC-pVT2) E(PMP3/Aug-CC-pVT2) E(PMP3/Aug-CC-pVT2) E(UHF/Aug-CC-pVT2) E(UHF/Aug-CC-pVT2) E(UHF/Aug-CC-pVT2) E(UM62X/Aug-CC-pVT2) Electronic state : Cartesian coordinat C -1.2124 C -1.1244 C -1.0387 0 1.6965 0 2.1676 03253 H -2.0369 C -2.2168 H 0.3826 H 0.3826 H 0.4802 H 1.8138	0.021002 (Hartree): -420.72348 (Hartree): -420.76218 (Hartree): -420.766218 (Hartree): -420.7640 (Hartree): -419.1801 (Hartree): -419.1801 (Hartree): -419.17484 Z) (Hartree): -419.17484 Z) (Hartree): -421.45 Z-A ces (Angs): 1.178878 120 -0.120390 102 -0.717029 180 -1.369346 11 -0.421967 14 0.596960 113 2.138965 13 1.595904 124 -1.058983 127 0.021461 187 -1.497923 110 -1.800446	730 978 3939 8756 6550 935 480404 -0.172259 0.111263 0.948967 0.134278 -0.746504 -0.102567 0.186655 -0.737046 -0.394807 1.615150 1.590496 0.767521	
T1 diagnostic: E(MP2/Aug-CC-pVTZ) E(MP3/Aug-CC-pVTZ) E(PMP3/Aug-CC-pVTZ) E(PMP3/Aug-CC-pVTZ) E(PUHF/Aug-CC-pVTZ) E(UHF/Aug-CC-pVTZ) E(UHF/Aug-CC-pVTZ) E(UHCAug-CC-PVTZ) E(UHCAug-CC-PVTZ) E(UHCAUG-CC-PVTZ) E(UHCAUG-CC-PVTZ) E(UHCAUG-CC-PVTZ) E(UHCAUG-CC-PVTZ) E(UHCAUG-CC-PVTZ) E(UHCAUG-CC-PVTZ) E(UHCAUG-CC-PVTZ) E(UHCAUG-CC-PVTZ) E(UHCAUG-CC-PVTZ) E(UHCAUG-CC-PVTZ) E(UHCAUG-CC-PVTZ) E(UHCAUG-CC-PVTZ) E(UHCAUG-CC-PVTZ) E(UHCAUG-CC-PVTZ) E(UHCAUG-CC-PVTZ) E(UHCAUG-CC-PVTZ) E(UHCAUG-CC-PVTZ) E(UHCAUG-CC-PVTZ) E(UHCAUG-CC-PVTZ) E(UHCAUG-CC-PVTZ) E(UHCAUG-CC-PVTZ) E(UHCAUG-CC-PVTZ) E(UHCAUG-CC-PVTZ) E(UHCAUG-CC-PVTZ) E(UHCAUG-CC-PVTZ) E(UHCAUG-CC-PVTZ) E(UHCAUG-CC-PVTZ) E(UHCAUG-CC-PVTZ) E(UHCAUG-CC-PVTZ) E(UHCAUG-CC-PVTZ) E(UHCAUG-CC-PVTZ) E(UHCAUG-CC-PVTZ) E(UHCAUG-CC-PVTZ) E(UHCAUG-CC-PVTZ) E(UHCAUG-CC-PVTZ) E(UHCAUG-CC-PVTZ) E(UHCAUG-CC-PVTZ) E(UHCAUG-CC-PVTZ) E(UHCAUG-CC-PVTZ) E(UHCAUG-CC-PVTZ) E(UHCAUG-CC-PVTZ) E(UHCAUG-CC-PVTZ) E(UHCAUG-CC-PVTZ) E(UHCAUG-CC-PVTZ) E(UHCAUG-CC-PVTZ) E(UHCAUG-CC-PVTZ) E(UHCAUG-CC-PVTZ) E(UHCAUG-CC-PVTZ) E(UHCAUG-CC-PVTZ) E(UHCAUG-CC-PVTZ) E(UHCAUG-CC-PVTZ) E(UHCAUG-CC-PVTZ) E(UHCAUG-CC-PVTZ) E(UHCAUG-CC-PVTZ) E(UHCAUG-CC-PVTZ) E(UHCAUG-CC-PVTZ) E(UHCAUG-CC-PVTZ) E(UHCAUG-CC-PVTZ) E(UHCAUG-CC-PVTZ) E(UHCAUG-CC-PVTZ) E(UHCAUG-CC-PVTZ) E(UHCAUG-CC-PVTZ) E(UHCAUG-CC-PVTZ) E(UHCAUG-CC-PVTZ) E(UHCAUG-CC-PVTZ) E(UHCAUG-CC-PVTZ) E(UHCAUG-CC-PVTZ) E(UHCAUG-CC-PVTZ) E(UHCAUG-CC-PVTZ) E(UHCAUG-CC-PVTZ) E(UHCAUG-CC-PVTZ) E(UHCAUG-CC-PVTZ) E(UHCAUG-CC-PVTZ) E(UHCAUG-CC-PVTZ) E(UHCAUG-CC-PVTZ) E(UHCAUG-CC-PVTZ) E(UHCAUG-CC-PVTZ) E(UHCAUG-CC-PVTZ) E(UHCAUG-CC-PVTZ) E(UHCAUG-CC-PVTZ) E(UHCAUG-CC-PVTZ) E(UHCAUG-CC-PVTZ) E(UHCAUG-CC-PVTZ) E(UHCAUG-CC-PVTZ) E(UHCAUG-CC-PVTZ) E(UHCAUG-CC-PVTZ) E(UHCAUG-CC-PVTZ) E(UHCAUG-CC-PVTZ) E(UHCAUG-CC-PVTZ) E(UHCAUG-CC-PVTZ) E(UHCAUG-CC-PVTZ) E(UHCAUG-CC-PVTZ) E(UHCAUG-CC-PVTZ) E(UHCAUG-CC-PVTZ) E(UHCAUG-CC-PVTZ) E(UHCAUG-CC-PVTZ) E(UHCAUG-CC-PVTZ) E(UHCAUG-CC-PVTZ) E(UHCAUG-CC-PVTZ) E(UHCAUG-CC-PVTZ) E(UHCAUG-CC-PVTZ) E(UHCAUG-CC-PVTZ) E(UHCAUG-CC-PVTZ) E(UHC	0.021002 (Hartree): -420.76218 (Hartree): -420.76218 (Hartree): -420.7627 (Hartree): -420.7640 (Hartree): -419.1801 (Hartree): -419.1801 (Hartree): -419.17484 Z) (Hartree): -421.45 2-A uses (Angs): 194 1.178878 20 -0.120390 202 -0.717029 80 -1.369346 31 -0.421967 34 0.596960 31 2.138965 32 1.058980 32 0.021461 32 -1.458983 32 0.021461 36 -1.497923 310 -1.800446 36 2 -2.124151	730 978 3939 8756 6550 935 480404 -0.172259 0.111263 0.948967 0.134278 -0.746504 -0.746504 -0.102567 0.186655 -0.737046 -0.394807 1.615150 1.590496	
T1 diagnostic: E(MP2/Aug-CC-pVTZ) E(PMP3/Aug-CC-pVTZ) E(PMP3/Aug-CC-pVTZ) E(PMP3/Aug-CC-pVTZ) E(UHF/Aug-CC-pVTZ) E(UHF/Aug-CC-pVTZ) E(UHF/Aug-CC-pVTZ) E(UM62X/Aug-CC-pVTZ) Electronic state : Cartesian coordinat C -1.2124 C -1.1244 C -1.0387 O 1.6965 O 2.1676 O -0.3253 H -2.0369 C -2.2168 H 0.3826 H 0.3826 H 0.3826 H 1.8138 H 0.6565 H 0.5234 H -2.9615	0.021002 (Hartree): -420.72348 (Hartree): -420.76218 (Hartree): -420.7627 (Hartree): -420.7640 (Hartree): -419.1801 (Hartree): -419.1801 (Hartree): -419.17484 Z) (Hartree): -419.17484 Z) (Hartree): -421.45 Z-A es (Angs): 94 1.178878 120 -0.120390 102 -0.717029 180 -1.369346 111 -0.421967 144 0.596960 113 2.138965 113 2.138965 113 2.138965 114 0.595994 124 -1.058983 127 0.021461 1267 -1.497923 101 -1.800446 162 -2.124151 187 1.748654 155 -0.533786	730 978 3939 8756 6550 935 480404 -0.172259 0.111263 0.948967 0.134278 -0.746504 -0.102567 0.186655 -0.737046 -0.394807 1.615150 1.590496 0.767521 -0.542973 0.428011 -0.990435	
T1 diagnostic: E(MP2/Aug-CC-pVT2) E(PMP3/Aug-CC-pVT2) E(PMP3/Aug-CC-pVT2) E(PMP3/Aug-CC-pVT2) E(UHF/Aug-CC-pVT2) E(UHF/Aug-CC-pVT2) E(UM62X/Aug-CC-pVT2) Electronic state : Cartesian coordinat C -1.2124 C -1.1614 C -0.0632 C 1.0387 O 1.6965 O 2.1676 O -0.3253 H -0.3826 H -0.3826 H 0.3826 H 0.3826 H 0.5234 H 0.5555 H 0.5234 H -2.9615 H -2.7290	0.021002 (Hartree): -420.76248 (Hartree): -420.76218 (Hartree): -420.7627 (Hartree): -420.7667 (Hartree): -421.45 2-A (Hartree): -419.17484 (Hartree): -419.17484 (Hartree): -421.45 2-A (Hartree): -421.45 2-A 2-A (Hartree): -421.45 2-A 2-A (Hartree): -421.45 2-A 2-A 2-A (Hartree): -421.45 2-A 2-A 2-A (Hartree): -421.45 2-A 2-A 2-A 2-A 2-A 2-A 2-A 2-A 2-A 2-A	730 978 3939 8756 6550 935 480404 -0.172259 0.111263 0.948967 0.134278 -0.746504 -0.102567 0.186655 -0.737046 -0.394807 1.615150 1.590496 0.767521 -0.549973 0.428011 -0.990435 0.433194	
T1 diagnostic: E(MP2/Aug-CC-pVT2) E(PMP3/Aug-CC-pVT2) E(PMP3/Aug-CC-pVT2) E(PMP3/Aug-CC-pVT2) E(UHF/Aug-CC-pVT2) E(UHF/Aug-CC-pVT2) E(UHF/Aug-CC-pVT2) E(UM62X/Aug-CC-pVT2) Electronic state : Cartesian coordinat C -1.2124 C -1.1244 C -0.0632 C -1.2124 C -1.0387 0 1.6965 0 2.1676 0 -0.3253 H -2.0369 C -2.2168 H 0.3826 H 0.3826 H 0.3826 H 0.5234 H -0.4802 H 1.8138 H 0.5234 H -2.7290 H -1.7894 Rotational constant	0.021002 (Hartree): -420.72348 (Hartree): -420.76218 (Hartree): -420.76218 (Hartree): -420.7640 (Hartree): -419.1801 (Hartree): -419.1801 (Hartree): -419.17484 Z) (Hartree): -419.17484 Z) (Hartree): -421.45 Z-A es (Angs): 94 1.178878 120 -0.120390 102 -0.717029 180 -1.369346 111 -0.421967 144 0.596960 113 2.138965 113 2.138965 113 2.138965 114 0.595904 124 -1.058983 127 0.021461 167 -1.497923 100 -1.800446 162 -2.124151 187 1.74854 150 -0.533786 156 -1.555064 107 -1.845085 15 (GHz): 2.6040800	730 978 3939 8756 6550 935 480404 -0.172259 0.111263 0.948967 0.134278 -0.746504 -0.746504 -0.394807 1.615150 1.590496 0.767521 -0.549973 0.428011 -0.990435 0.433194 -1.022259 1.7509900	1.2063500
T1 diagnostic: E(MP2/Aug-CC-pVT2) E(PMP3/Aug-CC-pVT2) E(PMP3/Aug-CC-pVT2) E(PMP3/Aug-CC-pVT2) E(UHF/Aug-CC-pVT2) E(UHF/Aug-CC-pVT2) E(UHF/Aug-CC-pVT2) E(UM62X/Aug-CC-pVT2) Electronic state : Cartesian coordinat C -1.2124 C -1.1614 C -0.0632 C 1.0387 0 1.6965 0 2.1676 0 -0.3253 H -2.3563 H -2.3563 H 0.3826 H 0.3826 H 0.3826 H 0.5234 H 0.5234 H -2.9615 H -2.7290 H -1.7844 Rotational constant Vibrational harmoni	0.021002 (Hartree): -420.76218 (Hartree): -420.76218 (Hartree): -420.76218 (Hartree): -420.7627 (Hartree): -420.7640 (Hartree): -419.17847 2) (Hartree): -419.17847 2) (Hartree): -419.17847 2) (Hartree): -421.45 2-A res (Angs): 94 1.178878 120 -0.120390 102 -0.717029 130 -1.369346 131 2.138965 131 2.138965 133 1.595904 144 0.596960 113 2.138965 131 1.595904 124 -1.058883 127 0.021461 1662 -2.124151 187 1.748654 1650 -0.533786 165 -1.555064 107 -1.845085 15 (GHz): 2.6040800 16 fequencies (cm-1):	730 978 3939 8756 6550 935 480404 -0.172259 0.111263 0.948967 0.134278 -0.746504 -0.102567 0.186655 -0.737046 -0.394807 1.615150 1.590496 0.767521 -0.549973 0.428011 -0.990435 0.433194 -1.022259 1.7509900	
T1 diagnostic: E(MP2/Aug-CC-pVT2) E(PMP3/Aug-CC-pVT2) E(PMP3/Aug-CC-pVT2) E(PMP3/Aug-CC-pVT2) E(PUHF/Aug-CC-pVT2) E(UHF/Aug-CC-pVT2) E(UM62X/Aug-CC-pVT2) Electronic state: Cartesian coordinat C -1.2124 C -1.1614 C -0.0632 C 1.0387 O 1.6965 O 2.1676 O -0.3253 H -0.3826 H -0.3826 H -0.3826 H -0.4802 H 1.8138 H 0.6565 H 0.5234 H -2.7290 H -1.7884 Rotational constant Vibrational harmoni 44.7648	0.021002 (Hartree): -420.76218 (Hartree): -420.76218 (Hartree): -420.76218 (Hartree): -420.7620 (Hartree): -420.7640 (Hartree): -419.1801 (Hartree): -419.1801 (Hartree): -419.17887 2-A (ess (Angs): 94 1.178878 120 -0.120390 102 -0.717029 180 -1.369346 111 -0.421967 144 0.596960 113 2.138965 173 1.595904 124 -1.058983 127 0.021461 167 -1.497923 100 -1.800446 162 -2.124151 187 1.748654 107 -1.855064 107 -1.855064 107 -1.855064 107 -1.855064 107 -1.845085 15 (GHz): 2.6040800 c. frequencies (cm-1): 126.1924	730 978 3939 8756 6550 935 480404 -0.172259 0.111263 0.948967 0.134278 -0.746504 -0.102567 0.186655 -0.737046 -0.394807 1.615150 1.590496 0.767521 -0.549973 0.428011 -0.990435 0.433194 -1.022259 1.7509900	134.7356
T1 diagnostic: E(MP2/Aug-CC-pVT2) E(PMP3/Aug-CC-pVT2) E(PMP3/Aug-CC-pVT2) E(PMP3/Aug-CC-pVT2) E(UHF/Aug-CC-pVT2) E(UHF/Aug-CC-pVT2) E(UHF/Aug-CC-pVT2) E(UM62X/Aug-CC-pVT2) Electronic state : Cartesian coordinat C -1.2124 C -1.1614 C -0.0632 C 1.0387 0 1.6965 0 2.1676 0 -0.3253 H -2.3563 H -2.3563 H 0.3826 H 0.3826 H 0.3826 H 0.5234 H 0.5234 H -2.9615 H -2.7290 H -1.7844 Rotational constant Vibrational harmoni	0.021002 (Hartree): -420.76218 (Hartree): -420.76218 (Hartree): -420.76218 (Hartree): -420.7627 (Hartree): -420.7640 (Hartree): -419.17847 2) (Hartree): -419.17847 2) (Hartree): -419.17847 2) (Hartree): -421.45 2-A res (Angs): 94 1.178878 120 -0.120390 102 -0.717029 130 -1.369346 131 2.138965 131 2.138965 133 1.595904 144 0.596960 113 2.138965 131 1.595904 124 -1.058883 127 0.021461 1662 -2.124151 187 1.748654 1650 -0.533786 165 -1.555064 107 -1.845085 15 (GHz): 2.6040800 16 fequencies (cm-1):	730 978 3939 8756 6550 935 480404 -0.172259 0.111263 0.948967 0.134278 -0.746504 -0.102567 0.186655 -0.737046 -0.394807 1.615150 1.590496 0.767521 -0.549973 0.428011 -0.990435 0.433194 -1.022259 1.7509900	
T1 diagnostic: E(MP2/Aug-CC-pVT2) E(PMP3/Aug-CC-pVT2) E(PMP3/Aug-CC-pVT2) E(PMP3/Aug-CC-pVT2) E(UHF/Aug-CC-pVT2) E(UHF/Aug-CC-pVT2) E(UM62X/Aug-CC-pVT2) Electronic state: Cartesian coordinat C -1.2124 C -1.1614 C -0.0632 C 1.0387 O 2.1676 O -0.3253 H -0.3826 C -2.2166 H 0.3826 H 0.3826 H 0.3826 H 0.3826 H 0.5234 H 0.6565 H 0.5234 H -1.7884 Rotational constant Vibrational harmoni 44.7648 191.5450 313.8253 453.1138	0.021002 (Hartree): -420.72348 (Hartree): -420.76218 (Hartree): -420.76218 (Hartree): -420.7627 (Hartree): -420.7640 (Hartree): -419.1801 (Hartree): -419.17484 Z) (Hartree): -419.17484 Z) (Hartree): -421.45 Z-A (ses (Angs): 194 1.178878 120 -0.120390 102 -0.717029 180 -1.369346 111 -0.421967 144 0.596960 113 2.138965 173 1.595904 124 -1.058983 127 0.021461 167 -1.497923 110 -1.800446 162 -2.124151 187 1.748654 155 -0.533786 156 -1.555064 107 -1.845085 15 (GHz): 2.6040800 c frequencies (cm-1): 126.1924 199.3966 352.8731 531.0890	730 978 3939 8756 6550 935 480404 -0.172259 0.111263 0.948967 0.134278 -0.746504 -0.102567 0.186655 -0.737046 -0.394807 1.615150 1.590496 0.767521 -0.549973 0.428011 -0.990435 0.433194 -1.022259 1.7509900	134.7356 275.1822 395.9432 580.7217
T1 diagnostic: E(MP2/Aug-CC-pVTZ) E(MP3/Aug-CC-pVTZ) E(PMP3/Aug-CC-pVTZ) E(PMP3/Aug-CC-pVTZ) E(UHF/Aug-CC-pVTZ) E(UHF/Aug-CC-pVTZ) E(UHF/Aug-CC-pVTZ) E(UM62X/Aug-CC-pVTZ) Electronic state : Cartesian coordinat C -1.2124 C -1.1214 C -0.0632 C -1.0387 0 1.6966 0 2.1676 0 -0.3253 H -2.0369 C -2.2168 H 0.3826 H 0.3826 H 0.3826 H 0.5234 H -2.7290 H 1.8138 H 0.5524 H -2.7290 H -1.7894 H -2.7290 H -1.7894 H -2.7290 H -1.7894 H -1.7894 H -2.7290 H -1.7894 H -1	0.021002 (Hartree): -420.72348 (Hartree): -420.76218 (Hartree): -420.7627 (Hartree): -420.7647 (Hartree): -421.7640 (Hartree): -419.1801 (Hartree): -419.17484 Z) (Hartree): -419.17484 Z) (Hartree): -419.17484 Z) (Hartree): -421.45 Z-A es (Angs): 94 1.178878 120 -0.120390 102 -0.717029 80 -1.369346 111 -0.421967 134 0.596960 113 2.138965 113 2.138965 113 2.138965 114 -0.421967 124 -1.058983 127 0.021461 1267 -1.497923 120 -1.85054 126 -1.555064 107 -1.845085 126 (GHZ): 2.6040800 c. frequencies (cm-1): 126.1924 199.3966 352.8731 531.0890 769.4751	730 978 3939 8756 6550 935 480404 -0.172259 0.111263 0.948967 0.134278 -0.746504 -0.102567 0.186655 -0.737046 -0.394807 1.615150 1.590496 0.767521 -0.549973 0.428011 -0.990435 0.433194 -1.022259 1.7509900	134.7356 275.1822 395.9432 580.7217 848.0543
T1 diagnostic: E(MP2/Aug-CC-pVT2) E(PMP3/Aug-CC-pVT2) E(PMP3/Aug-CC-pVT2) E(PMP3/Aug-CC-pVT2) E(UHF/Aug-CC-pVT2) E(UHF/Aug-CC-pVT2) E(UM62X/Aug-CC-pVT2) Electronic state: Cartesian coordinat C -1.2124 C -1.1614 C -0.0632 C 1.0387 O 2.1676 O -0.3253 H -0.3826 C -2.2166 H 0.3826 H 0.3826 H 0.3826 H 0.3826 H 0.5234 H 0.6565 H 0.5234 H -1.7884 Rotational constant Vibrational harmoni 44.7648 191.5450 313.8253 453.1138	0.021002 (Hartree): -420.72348 (Hartree): -420.76218 (Hartree): -420.76218 (Hartree): -420.7627 (Hartree): -420.7640 (Hartree): -419.1801 (Hartree): -419.17484 Z) (Hartree): -419.17484 Z) (Hartree): -421.45 Z-A (ses (Angs): 194 1.178878 120 -0.120390 102 -0.717029 180 -1.369346 111 -0.421967 144 0.596960 113 2.138965 173 1.595904 124 -1.058983 127 0.021461 167 -1.497923 110 -1.800446 162 -2.124151 187 1.748654 155 -0.533786 156 -1.555064 107 -1.845085 15 (GHz): 2.6040800 c frequencies (cm-1): 126.1924 199.3966 352.8731 531.0890	730 978 3939 8756 6550 935 480404 -0.172259 0.111263 0.948967 0.134278 -0.746504 -0.102567 0.186655 -0.737046 -0.394807 1.615150 1.590496 0.767521 -0.549973 0.428011 -0.990435 0.433194 -1.022259 1.7509900	134.7356 275.1822 395.9432 580.7217
T1 diagnostic: E(MP2/Aug-CC-pVTZ) E(MP3/Aug-CC-pVTZ) E(PMP3/Aug-CC-pVTZ) E(PUH7/Aug-CC-pVTZ) E(UHF/Aug-CC-pVTZ) E(UHF/Aug-CC-pVTZ) E(UHF/Aug-CC-pVTZ) E(UH62X/Aug-CC-pVTZ) Electronic state : Cartesian coordinat C -1.2124 C -1.1614 C -0.0632 C -1.0387 0 1.6965 0 2.1676 0 -0.3253 H -2.0366 C -2.2168 H 0.3826 C -2.2168 H 0.3826 H 0.3826 H 0.5234 H -0.4802 H 1.8138 H 0.6565 H -2.7290 H -1.7844 Rotational constant Vibrational harmoni 44.7648 191.5450 313.8253 453.1138 633.5081 928.5450	0.021002 (Hartree): -420.72348 (Hartree): -420.767 (Hartree): -420.767 (Hartree): -420.767 (Hartree): -419.1801 (Hartree): -419.1801 (Hartree): -419.17484 Z) (Hartree): -419.17484 Z) (Hartree): -419.17484 Z) (Hartree): -419.17484 Z) (1artree): -419.1748 Z) (1	730 978 3939 8756 6550 935 480404 -0.172259 0.111263 0.948967 0.134278 -0.746504 -0.102567 0.186655 -0.737046 -0.394807 1.615150 1.590496 0.767521 -0.549973 0.428011 -0.990435 0.433194 -1.022259 1.7509900	134.7356 275.1822 395.9432 580.7217 848.0543 982.7232 1091.7482 1249.2238
T1 diagnostic: E(MP2/Aug-CC-pVT2) E(PMP3/Aug-CC-pVT2) E(PMP3/Aug-CC-pVT2) E(PMP3/Aug-CC-pVT2) E(UHF/Aug-CC-pVT2) E(UHF/Aug-CC-pVT2) E(UHF/Aug-CC-pVT2) Electronic state : Cartesian coordinat C -1.2124 C -1.1614 C -0.0632 C 1.0387 0 1.6965 0 2.1676 0 -0.3253 H -2.0369 C -2.2168 H 0.3826 H 0.3826 H 0.4805 H 0.5234 H -2.9615 H -2.7290 H -1.7844 H -2.9615 H -2.7290 H -1.7848 191.5450 313.8253 453.1138 633.5081 928.5450	0.021002 (Hartree): -420.76218 (Hartree): -420.76218 (Hartree): -420.76218 (Hartree): -420.7627 (Hartree): -419.1801 (Hartree): -419.1801 (Hartree): -419.17887 2-A es (Angs): 94 1.178878 120 -0.120390 102 -0.717029 100 -1.369346 111 -0.421967 144 0.596960 113 2.138965 113 2.138965 113 2.138965 1144 0.596960 113 2.138965 115 0.021461 167 -1.497923 110 -1.800446 162 -2.124151 187 1.748654 155 -0.533786 156 -1.555064 197 1.845085 158 (GHz): 2.6040800 15 (requencies (cm-1): 126.1924 199.3966 352.8731 531.0890 769.4751 971.3108 1072.3501 1205.0560 1304.4794	730 978 3939 8756 6550 935 480404 -0.172259 0.111263 0.948967 0.134278 -0.746504 -0.102567 0.186655 -0.737046 -0.394807 1.615150 1.590496 0.767521 -0.549973 0.428011 -0.990435 0.433194 -1.022259 1.7509900	$134.7356\\275.1822\\395.9432\\580.7217\\848.0543\\982.7232\\1091.7482\\1249.2238\\1327.1191$
T1 diagnostic: E(MP2/Aug-CC-pVT2) E(PMP3/Aug-CC-pVT2) E(PMP3/Aug-CC-pVT2) E(PMP3/Aug-CC-pVT2) E(UHF/Aug-CC-pVT2) E(UHF/Aug-CC-pVT2) E(UM62X/Aug-CC-pVT2) Electronic state: Cartesian coordinat C -1.2124 C -1.1614 C -0.0632 C 1.0387 O 2.1676 O -0.3253 H -0.3826 H -0.3826 H -0.3826 H 0.3826 H 0.3826 H 0.5234 H -2.9616 H -2.9616 H -2.7290 H 1.8138 H 0.6565 H 0.5234 H -2.9616 H -2.7290 H -1.7844 Rotational constant Vibrational harmoni 44.7648 191.5450 313.8253 453.1138 633.5081 928.5450 1032.1058 1189.0619 1274.8693	0.021002 (Hartree): -420.72348 (Hartree): -420.76218 (Hartree): -420.76218 (Hartree): -420.7627 (Hartree): -421.450 (Hartree): -419.17484 Z) (Hartree): -419.17484 Z) (Hartree): -419.17484 Z) (Hartree): -421.450 2-A (ess (Angs): 194 1.178878 120 -0.120390 102 -0.717029 80 -1.369346 131 2.138965 133 2.138965 133 2.138965 133 2.138965 133 2.138965 134 1.058983 127 0.021461 1267 -1.497923 100 -1.800446 1262 -2.124151 187 1.748654 1556 -1.555064 107 -1.845085 156 (GHz): 2.6040800 c. frequencies (cm-1): 126.1924 199.3966 352.8731 531.0890 769.4751 971.3108 1072.3501 1205.0560	730 978 3939 8756 6550 935 480404 -0.172259 0.111263 0.948967 0.134278 -0.746504 -0.102567 0.186655 -0.737046 -0.394807 1.615150 1.590496 0.767521 -0.549973 0.428011 -0.990435 0.433194 -1.022259 1.7509900	134.7356 275.1822 395.9432 580.7217 848.0543 982.7232 1091.7482 1249.2238 1327.1191 1416.6370
T1 diagnostic: E(MP2/Aug-CC-pVT2) E(PMP3/Aug-CC-pVT2) E(PMP3/Aug-CC-pVT2) E(PMP3/Aug-CC-pVT2) E(UHF/Aug-CC-pVT2) E(UHF/Aug-CC-pVT2) E(UHF/Aug-CC-pVT2) Electronic state : Cartesian coordinat C -1.2124 C -1.1614 C -0.0632 C 1.0387 0 1.6965 0 2.1676 0 -0.3253 H -2.0369 C -2.2168 H 0.3826 H 0.3826 H 0.4805 H 0.5234 H -2.9615 H -2.7290 H -1.7844 Notational constant Vibrational harmoni 44.7648 191.5450 313.8253 453.1138 633.5081 928.5450	0.021002 (Hartree): -420.76218 (Hartree): -420.76218 (Hartree): -420.76218 (Hartree): -420.7627 (Hartree): -419.1801 (Hartree): -419.1801 (Hartree): -419.17887 2-A es (Angs): 94 1.178878 120 -0.120390 102 -0.717029 100 -1.369346 111 -0.421967 144 0.596960 113 2.138965 113 2.138965 113 2.138965 1144 0.596960 113 2.138965 115 0.021461 167 -1.497923 110 -1.800446 162 -2.124151 187 1.748654 155 -0.533786 156 -1.555064 197 1.845085 158 (GHz): 2.6040800 15 (requencies (cm-1): 126.1924 199.3966 352.8731 531.0890 769.4751 971.3108 1072.3501 1205.0560 1304.4794	730 978 3939 8756 6550 935 480404 -0.172259 0.111263 0.948967 0.134278 -0.746504 -0.102567 0.186655 -0.737046 -0.394807 1.615150 1.590496 0.767521 -0.549973 0.428011 -0.990435 0.433194 -1.022259 1.7509900	$134.7356\\275.1822\\395.9432\\580.7217\\848.0543\\982.7232\\1091.7482\\1249.2238\\1327.1191$
T1 diagnostic: E(MP2/Aug-CC-pVT2) E(PMP3/Aug-CC-pVT2) E(PMP3/Aug-CC-pVT2) E(PMP3/Aug-CC-pVT2) E(UHF/Aug-CC-pVT2) E(UHF/Aug-CC-pVT2) E(UMF/Aug-CC-pVT2) E(UMF/Aug-CC-pVT2) Electronic state : Cartesian coordinat C -1.2124 C -1.1614 C -0.0632 C 1.0387 O 1.6965 O 2.1676 O -0.3253 H -2.3656 H 0.3826 H 0.3826 H 0.3826 H 0.5234 H -2.9615 H 0.5234 H -2.9615 H -2.7290 H 1.18138 H 0.6565 H 0.5234 H -2.9615 H -2.7290 H -1.7884 Notational constant Vibrational harmoni 44.7648 191.5450 313.8253 453.1138 633.5081 928.5450 1032.1058 1189.0619 1274.8693 1372.8944 1424.7850	0.021002 (Hartree): -420.72348 (Hartree): -420.76218 (Hartree): -420.76218 (Hartree): -420.7627 (Hartree): -421.450 2-A (Hartree): -419.17484 Z) (Hartree): -419.17484 Z) (Hartree): -419.17484 Z) (Hartree): -421.450 2-A (Hartree): -421.450 2-A (Ha	730 978 3939 8756 6550 935 480404 -0.172259 0.111263 0.948967 0.134278 -0.746504 -0.102567 0.186655 -0.737046 -0.394807 1.615150 1.590496 0.767521 -0.549973 0.428011 -0.990435 0.433194 -1.022259 1.7509900	$\begin{array}{c} 134.7356\\ 275.1822\\ 395.9432\\ 580.7217\\ 848.0543\\ 982.7232\\ 1091.7482\\ 1249.2238\\ 1327.1191\\ 1416.6370\\ 1492.7890\\ 1770.9465\\ 3085.6176\end{array}$
T1 diagnostic: E(MP2/Aug-CC-pVT2) E(PMP3/Aug-CC-pVT2) E(PMP3/Aug-CC-pVT2) E(PMP3/Aug-CC-pVT2) E(UHF/Aug-CC-pVT2) E(UHF/Aug-CC-pVT2) E(UHF/Aug-CC-pVT2) E(UHF/Aug-CC-pVT2) Electronic state : Cartesian coordinat C -1.2124 C -1.1614 C -0.0632 C 1.0387 0 1.6965 0 2.1676 0 -0.3253 H -2.0363 H -2.0363 H -2.0363 H -2.0365 H 0.3826 H 0.5234 H -0.4802 H 1.8138 H 0.6566 H 0.5234 H -2.9615 H -2.7290 H -1.7884 Stational constant Vibrational harmoni 44.7648 191.5450 313.8253 453.1138 633.5081 928.5450 1032.1058 1189.0619 1274.8693 1372.8944 1424.7850	0.021002 (Hartree): -420.76218 (Hartree): -420.76218 (Hartree): -420.76218 (Hartree): -420.7627 (Hartree): -419.1801 (Hartree): -419.1801 (Hartree): -419.17887 2-A ies (Angs): 94 1.178878 120 -0.120390 102 -0.717029 180 -1.369346 111 -0.421967 144 0.596960 113 2.138965 113 2.138965 113 2.138965 1144 0.596960 113 2.138965 115 0.021461 127 0.021461 1267 -1.497923 100 -1.800446 1267 -1.845085 1267 -1.845085 126 (GHz): 2.6040800 12 frequencies (cm-1): 126.1924 199.3966 352.8731 531.0880 769.4751 971.3108 1072.3501 1205.0560 1304.4794 1403.2116 1480.5896 1502.5296	730 978 3939 8756 6550 935 480404 -0.172259 0.111263 0.948967 0.134278 -0.746504 -0.102567 0.186655 -0.737046 -0.394807 1.615150 1.590496 0.767521 -0.549973 0.428011 -0.990435 0.433194 -1.022259 1.7509900	$\begin{array}{c} 134.7356\\ 275.1822\\ 395.9432\\ 580.7217\\ 848.0543\\ 982.7232\\ 1091.7452\\ 1249.2238\\ 1327.1191\\ 1416.6370\\ 1492.7890\\ 1770.9465\end{array}$

Zero-point correction (Hartree): 0.140187

HOCHCCH3CH2CH2O0.Zgppt E(UM062X/Aug-CC-pVTZ) (Hartree): -421.45053934 Electronic state : 2-A Cartesian coordinates (Angs): 0.979163 -0.222332 0.103488 -1.451259 С -1.140884 С -0.571021 0.992191 0.235921 C C 0.033012 1.204235 0 1.720483 2.350518 -0.246319 0.735054 -0.742162 -0.172919 -0.750905 -2.292076 2.051340 1.204611 0.251475 O H -1.948873 0.381536 C H -1.422287 -0.410435 0.331125 1.491996 н -0.260136 -1.2891961.763415 н 2.025859 -1.431021 0.902989 -0.351916 -0.193360 н 0.917013 -2.045772 -1.030789 2.852096 Η н -2.767359 -1.083959 -1.044064 -2.374184 -1.998170 0.415019 H н -1.338005 -2.110464 -0.999191 Rotational constants (GHz): 2.5793500 1.6307200 1.1579300 Vibrational harmonic frequencies (cm-1): 23.6969 58.4108 132.3345 199.0826 164.5839 216.6921 280.8366 320.5261 381.6193 386 6381 528 8669 572 3737 614.8579 776.2974 854.9305 893,9685 973,2870 992,2028 1030.1971 1072.2597 1095.1143 1184.1722 1200.4864 1231.9331 1262.4902 1303.4023 1328.5719 1356.8879 1397.4897 1415.4413 1472.9296 1502.2582 1423.4672 1483.7819 1495.5237 1800.5278 3044.4417 3056.4649 3090.8389 3096.1945 3134,4264 3134.7851 3154.8935 3177.6820 3922.3740 Zero-point correction (Hartree): 0.139516 HOCHCCH3CH2CH2OO.Zgptc E(UM062X/Aug-CC-pVTZ) (Hartree): -421.45306200 Electronic state : 2-A Cartesian coordinates (Angs): С -1.3714591.110287 -0.2124600.039897 -1.279054 -0.192751 С 0.970525 С -0.238619-0.760398 1.076458 -1.083310 С ō -0.031864 -0.699848 1.692400 0.187561 0 2.794303 0.047624 O H -0.5659692.095075 0.262908 -0.839848 -2.159874 1.507199 C H -2.218373 -1 170693 -0.601847 -0.038244 -0.078086 1.801032 1.412400 0.936960 Н -0.616913 -1.684079 Н 1.770432 -1.617850 н 0.946632 -1.624807-0.646736 H 0.302756 1.738926 0.479120 н -2.920348-0.670727-1.267018-2.789432 -1.717126 0.152526 H -1.914337 ): 2.8029500 н -1.674596-1.190851 Rotational constants (GHz): 1.4171900 1.0897600 Vibrational harmonic frequencies (cm-1): 57.3231 80.2590 130.1165 196.3217 214.8427 249.4889 312.0548 331.1202 492.9681 379.1148 419.9506 589.0586 621.0146 776.7252 853.3318 924.1319 978.4966 1023.9317 1044.5439 1072.3649 1089.5633 1187.7336 1201.8755 1242.6615 1288.0289 1375.5354 1295.5147 1395.8599 1324.7652 1414.3787 1424.0857 1499.6902 1485.3804 1768.9913 1480.8590 1502.5269 3039.1369 3086.1935 3057.5259 3085.6433 3104.6398 3138.6926 3146.6525 3200.4163 3835.2996 Zero-point correction (Hartree): 0.139922 HOCHCCH3CH2CH2O0.Zgtmt

E(UM062X/Aug-CC-pVTZ) (Hartree): -421.45141848 Electronic state : 2-A Cartesian coordinates (Angs):

С	1.910795	0.759196	0.121764
С	1.289882	-0.377677	-0.163657
С	-0.151579	-0.373830	-0.595839
С	-1.058966	-0.353502	0.623931
0	-2.443031	-0.497986	0.240163

0	-2.891044	0.578278	-0.330829	
0	1.269773	1.963812	0.025290	
Н	2.943778	0.787010	0.449125	
C	1.978439	-1.700807	-0.021869	
Н	-0.376871	0.502971	-1.201488	
н	-0.368963	-1.266471	-1.184824	
Н	-0.873423	-1.199722	1.283912	
H	-0.959773	0.582450	1.170849	
Н	1.885295	2.681120	0.181772	
Н	2.995821	-1.587669	0.349828	
H	2.019433	-2.220512	-0.981357	
H	1.437702	-2.352289	0.669216	0.0400000
	constants (	Hz): 3.124940 requencies (cm-1)		0.9183300
	1 narmonic ii 1009			115 9720
		58.228		115.8739
165.0 252.1		197.036 310.357		238.2868 332.7529
401.: 594.:		536.171 790.677		573.7785 875.4494
885.		963.320		1008.2226
1055.				1084.4082
1192.0		1071.913 1201.134		1234.1893
1192.0		1303.681		1323.4556
1342.		1394.484		1404.8444
1422.0				
		1481.054		1484.2054
1496.0		1504.670		1794.8701 3094.3677
3045.		3073.929		
3096.		3130.589		3137.3229
3160.9		3185.767		3918.9888
Zero-point	correction	(Hartree): 0.1395	57	
nocneensen	2CH2OO.Zgtpc			
	2CH2UU.2gtpc			
		(II	E1E2060	
	state : 2-A	(Hartree): -421.4	0100209	
		(Amora) .		
Cartesian (	coordinates -2.172461	-0.321246	0.095284	
c c	-1.165908	0.518131	-0.127722	
c	0.187291 1.068171	0.041686	-0.584998 0.612972	
		-0.279022		
0	2.385520	-0.687902	0.189328	
	3.064743	0.317159	-0.272783	
0	-2.164945	-1.672241	-0.066668	
H C	-3.137976	0.022345	0.441649	
	-1.322705	1.991198	0.109069	
H H	0.126622 0.680113	-0.838889 0.819819	-1.230495 -1.169329	
н				
	1.185360	0.584699	1.265590	
H H	0.686718 -1.320539	-1.124351 -1.962562	1.183673 -0.423113	
н	-2.308195	2.227326	0.506967	
Н	-1.184559	2.550868	-0.818376	
н	-0.576415	2.360131	0.816786	
	constants (			0.8774500
		requencies (cm-1)		0.0174300
	0904	59.359		123.6889
170.		199.361		262.7582
289.		348.567		378.5753
401.8		542.579		582.9100
584.9		790.743		859.8135
922.9		969.404		1012.0313
1055.9		1070.738		1080.7951
1181.8		1203.123		1241.7774
1275.		1203.123		1326.6449
1338.0		1396.857		1407.5070
1424.		1482.079		1488.2826
1500.		1517.070		1774.5180
3046.0		3051.193		3094.0154
3095.3		3107.201		3139.8687
3155.		3215.619		3868.0294
		(Hartree): 0.1398		
point				
НОСИССИЗСИ	2CH2OO.Zgtpt			
	~~~~~~~~~~~~~~~~~~			
		(Hartree): -421.4	5212613	
	state : 2-A			
	coordinates	(Angs):		
Cartesian	2.127603	-0.341528	-0.095140	
c	1.165326	0.542943	0.129471	
č	-0.187364	0.093080	0.611583	

С	2.127603	-0.341528	-0.095140
С	1.165326	0.542943	0.129471
С	-0.187364	0.093080	0.611583
С	-1.043209	-0.328801	-0.571457
0	-2.372897	-0.693155	-0.141944
0	-3.062456	0.351967	0.198994
0	1.924794	-1.681023	0.107142
Н	3.108102	-0.051935	-0.454980
С	1.367680	2.004129	-0.131708
Н	-0.093737	-0.750153	1.295365
Н	-0.694026	0.907621	1.130262
Н	-1.146821	0.470655	-1.304120
Н	-0.647740	-1.226149	-1.042759
Н	2.747212	-2.160115	-0.002551
Н	2.358161	2.207788	-0.536103
Н	1.245541	2.581101	0.787141

Н 0.62756	3 2.379937	-0.842295	
Rotational constants	(GHz): 3.3237100	1.1223700	0.8913600
Vibrational harmonic	frequencies (cm-1):		
44.5717	62.7876		124.9787
165.7322	198.6336		247.3023
251.3303	323.5266		341.8888
388.0639	534.2879		585.8553
590.3510	792.7493		869.2410
883.3122	966.9106		1011.3992
1053.3917	1076.6941		1081.4453
1191.2637	1199.1809		1233.0549
1281.3985	1292.1512		1332.3943
1337.5528	1393.4216		1403.6697
1422.3264	1480.7076		1484.0234
1495.7953	1503.7741		1794.3768
3046.1018	3078.2855		3095.8321
3096.8492	3128.8474		3136.0435
3162.9429	3187.1175		3917.9089
Zero-point correction	n (Hartree): 0.139628	3	

HOCHCCH3CH2CH2O0.Zgttc

E(UM062X/Aug-CC-pVTZ) (Hartree): -421.45042784

Electronic	c state : 2-A			
Cartesian	coordinates (Angs):		
С	2.104641	-0.568463	-0.240010	
C	1.312290	0.440597	0.107703	
C	-0.027993	0.218210	0.760028	
С	-1.112626	0.082160	-0.291915	
0	-2.377396	-0.051830	0.392218	
0	-3.360089	-0.181256	-0.444657	
0	1.870417	-1.896168	-0.060880	
н	3.059988	-0.404822	-0.720364	
С	1.705336	1.861328	-0.170639	
Н	-0.036159	-0.666473	1.402354	
Н	-0.266928	1.063845	1.407142	
Н	-1.175497	0.961918	-0.931327	
н	-0.976950	-0.802550	-0.913781	
Н	1.034099	-2.032532	0.393316	
н	2.655471	1.914321	-0.699395	
Н	1.798883	2.428605	0.757942	
Н	0.953749	2.368736	-0.780328	
Rotational	L constants (G		1.0160900	0.8374500
			1.0160900	0.8374500
Vibrationa		Hz): 3.329400	00 1.0160900):	0.8374500 94.8878
Vibrationa 38	al harmonic fr	Hz): 3.329400 equencies (cm-1)	00 1.0160900): 42	
Vibrationa 38 139	al harmonic fr .7932	Hz): 3.329400 requencies (cm-1) 77.64	00 1.0160900): 42 08	94.8878
Vibrationa 38 139 290	al harmonic fr .7932 .8178	Hz): 3.329400 equencies (cm-1) 77.644 200.950	00 1.0160900): 42 08 53	94.8878 250.4780
Vibration 38 139 290 417	al harmonic fr .7932 .8178 .2145	Hz): 3.329400 requencies (cm-1) 77.64 200.950 327.83	00 1.0160900): 42 53 92	94.8878 250.4780 372.3155
Vibrationa 38 139 290 417 592	al harmonic fr .7932 .8178 .2145 .0661	Hz): 3.329400 requencies (cm-1) 77.64 200.950 327.83 482.900	00 1.0160900): 42 08 53 92 12	94.8878 250.4780 372.3155 583.9397
Vibrationa 38 139 290 417 592 925	al harmonic fr .7932 .8178 .2145 .0661 .0907	Hz): 3.329400 requencies (cm-1) 77.64 200.950 327.83 482.900 785.29	00 1.0160900): 42 53 92 12 03	94.8878 250.4780 372.3155 583.9397 855.9910
Vibrationa 38 139 290 417 592 925 1060	al harmonic fr 7932 .8178 .2145 .0661 .0907 .0215	Hz): 3.329400 equencies (cm-1) 77.64 200.950 327.830 482.900 785.290 1001.120	00 1.0160900): 42 53 92 12 03 13	94.8878 250.4780 372.3155 583.9397 855.9910 1021.6723
Vibrationa 38 139 290 417 592 925 1060 1179	al harmonic fr 7932 .8178 .2145 .0661 .0907 .0215 .4102	Hz): 3.32940 equencies (cm-1 77.64 200.95 327.83 482.90 785.29 1001.12 1069.21	00 1.0160900): 42 53 53 92 12 53 53 92 12 53 53 77	94.8878 250.4780 372.3155 583.9397 855.9910 1021.6723 1106.8713
Vibrationa 38 139 290 417 592 925 1060 1179 1286	al harmonic fr 7932 .8178 .2145 .0661 .0907 .0215 .4102 .7885	Hz): 3.32940 equencies (cm-1) 77.64 200.955 327.83 482.90 785.29 1001.120 1069.21 1189.04	00 1.0160900 1.22 122 123 123 123 133 137 1.0160900 1.0160000 1.0160000 1.0160000 1.016000000000000000000000000000000000	94.8878 250.4780 372.3155 583.9397 855.9910 1021.6723 1106.8713 1240.3022
Vibrationa 38 139 290 417 592 925 1060 1179 1286 1338	al harmonic fr 7932 8178 22145 00661 0907 0215 4102 7885 .7704	Hz): 3.329400 equencies (cm-1] 77.64 200.955 327.833 482.900 785.29 1001.122 1069.21 1189.04 1294.322	00 1.0160900): 42 42 53 53 52 12 13 13 77 75	94.8878 250.4780 372.3155 583.9397 855.9910 1021.6723 1106.8713 1240.3022 1310.4366
Vibrationa 38 139 2900 417 592 925 1060 1179 1286 1338 1425	al harmonic fr 7932 8178 22145 0.0661 .0907 .0215 .4102 .7885 .7704 .5068	Hz): 3.329400 equencies (cm-1) 77.64 200.956 327.830 482.900 785.299 1001.120 1069.21 1189.04 1294.322 1401.12	00 1.0160900 1: 42 12 12 12 12 13 13 13 13 13 15 15 15 15 15 15 15 15 15 15	94.8878 250.4780 372.3155 583.9397 855.9910 1021.6723 1106.8713 1240.3022 1310.4366 1410.1341
Vibrationa 38 139 2900 417 592 925 1060 1179 1286 1338 1425 1503	al harmonic fr 7932 8178 2145 .0661 .0907 .0215 .4102 .7885 .7704 .5068 .0838	Hz): 3.329401 equencies (cm=1) 77.64 200.956 327.83 482.900 785.29 1001.12 1069.21 1189.04 1294.32 1401.12 1483.400	00 1.0160900 1. 42 42 53 53 53 54 52 52 53 53 54 55 55 56 57 57 57 57 57 57 57 57 57 57	$\begin{array}{r} 94.8878\\ 250.4780\\ 372.3155\\ 583.9397\\ 855.9910\\ 1021.6723\\ 1106.8713\\ 1240.3022\\ 1310.4366\\ 1410.1341\\ 1498.2418 \end{array}$
Vibrationa 38 139 290 417 592 925 1060 1179 1286 1338 1425 1503 3045	al harmonic fr 7932 8178 2145 00661 0907 0215 4102 77885 7704 5068 0838 4465	Hz): 3.329400 equencies (cm=1. 77.64 200.955 327.83 482.900 785.29 1001.12 1069.22 1069.22 1483.400 1294.322 1401.12 1483.400 1519.310	00 1.0160900 1.2 12 12 12 12 13 13 13 13 13 13 13 13 13 13	$\begin{array}{c} 94.8878\\ 250.4780\\ 372.3155\\ 583.9397\\ 855.9910\\ 1021.6723\\ 1106.8713\\ 1240.3022\\ 1310.4366\\ 1410.1341\\ 1498.2418\\ 1774.2744 \end{array}$
Vibrationa 38 139 290 417 592 925 1060 1179 1286 1338 1425 1503 3045 3093	al harmonic fr 7932 8178 2145 00661 0907 0215 4102 77885 77704 5068 0838 4465 0.0797	Hz): 3.329400 equencies (cm=1. 77.64 200.956 327.83 482.900 785.29 1001.122 1069.21 1189.04 1294.322 1401.12 1483.400 1519.311 3053.47	00 1.0160900 1: 12 12 12 12 12 13 13 13 13 13 15 15 15 15 15 15 15 15 15 15	94.8878 250.4780 372.3155 583.9397 855.9910 1021.6723 1106.8713 1240.3022 1310.4366 1410.1341 1498.2418 1774.2744 3085.9181
Vibrationa 38 139 290 417 592 925 1060 1179 1286 1338 1425 1503 3045 3093 3143	al harmonic fr 7932 8178 2145 00661 0907 0215 4102 77885 7704 5068 0838 04465 0797 3019 5995	Hz): 3.329401 equencies (cm-1 77.64 200.956 327.83 482.900 785.29 1001.12 1069.21 1189.04 1294.32 1401.12 1483.400 1519.31 3058.427 3098.822	00 1.0160900 1.22 122 123 124 125 125 125 125 125 137 137 137 137 137 137 137 137	94.8878 250.4780 372.3155 583.9397 855.9910 1021.6723 1106.8713 1240.3022 1310.4366 1410.1341 1498.2418 1774.2744 3055.9181 3140.5612

HOCHCCH3CH2CH2OD.Zgttt E(UM062X/Aug-CC-pVTZ) (Hartree): -421.45104760 Electronic state : 2-A Cartesian coordinates (Angs): -2.051929 0.550009 -0.225

С	-2.053189	0.599099	-0.225343	
С	-1.317933	-0.453371	0.106343	
С	0.021659	-0.269816	0.769411	
С	1.093315	-0.063957	-0.283016	
0	2.369121	0.010541	0.392306	
0	3.344002	0.172234	-0.447333	
0	-1.626086	1.874716	0.028101	
Н	-3.014937	0.501082	-0.715376	
С	-1.764448	-1.849604	-0.202493	
Н	0.006837	0.594417	1.432625	
Н	0.267704	-1.151374	1.363568	
Н	1.148329	-0.892628	-0.988741	
Н	0.949566	0.869895	-0.824176	
Н	-2.309986	2.504765	-0.202678	
Н	-2.716664	-1.859774	-0.730790	
Н	-1.874359	-2.432432	0.714363	
Н	-1.029221	-2.367983	-0.822790	
Rotational	constants (G	Hz): 3.3026200	1.0414100	0.8528300
Vibrational	harmonic fr	equencies (cm-1):		
35.2	380	76.3247	,	96.6421
134.4	576	191.2049)	232.7439
239.3	380	307.2442	2	337.3690
392.6	337	476.7409)	587.3282
593.6	222	784.7065	5	865.6428
884.6	5411	1000.0943	3	1019.4168
1061.7	149	1066.9938		1109.0101
1185.1	.855	1197.6959)	1224.3470

1291.	9015	1296.4355		1313.5955
1338.		1394.3958		1409.3311
1422.		1481.1256		1490.5724
1501.		1505.9176		1795.8774
3045.		3073.8538		3087.7664
3095.		3123.9218		3137.3848
3150.		3187.7628		3918.4496
		(Hartree): 0.13933		001011100
Loro point	0011000100	(
HOCHCCH3CH	2CH2OO.Zlpmt			
E(UM062X/A	ug-CC-pVTZ)	(Hartree): -421.45	151641	
	state : 2-A			
	coordinates			
С			-0.323255	
C	0.795301		0.149026	
c	-0.135776	0.198069	1.251049	
c	-1.593007	0.117408	0.813127	
0	-1.758911		-0.205799	
0	-1.500924		-1.388435	
0	1.864615		0.166624	
Н	2.384572		-1.120454	
C	0.651378		-0.417397	
H	0.163263		1.658631	
н	-0.093554		2.064129	
н	-2.229950		1.632958	
н	-1.960679		0.405589	
н	2.506297		-0.360311	
Н	-0.318260		-0.904269	
Н	1.422064	2.196291	-1.158778	
Н	0.725858		0.368080	
		(GHz): 2.4927700		1.3619900
		requencies (cm-1):		1.3013300
	5354	95.0414		105.8187
171.		201.3511		235.2032
		319.9738		379.0078
277.				
387.		530.7926		560.7205
611.		778.5857		863.2415
888.		973.1139		999.1345
1033.		1072.5724		1078.9874
1185.		1204.4895		1233.3178
1243.	8367	1315.2524		1326.5390
1359.	1635	1393.7535		1416.5175
1419.	5859	1471.0735		1483.8980
				1704 0054
1491.	5533	1505.6461		1794.0954
1491. 3046.		1505.6461 3048.6438		3096.0378
	5267			
3046.	5267 3892	3048.6438		3096.0378
3046. 3101. 3157.	5267 3892 4578	3048.6438 3132.5287		3096.0378 3136.3074
3046. 3101. 3157.	5267 3892 4578	3048.6438 3132.5287 3183.7466		3096.0378 3136.3074
3046. 3101. 3157. Zero-point HOCHCCH3CH	5267 3892 4578 correction 2CH200.Zlppt	3048.6438 3132.5287 3183.7466 (Hartree): 0.13959		3096.0378 3136.3074
3046. 3101. 3157. Zero-point HOCHCCH3CH	5267 3892 4578 correction	3048.6438 3132.5287 3183.7466 (Hartree): 0.13959		3096.0378 3136.3074
3046. 3101. 3157. Zero-point HOCHCCH3CH	5267 3892 4578 correction 2CH200.Zlppt	3048.6438 3132.5287 3183.7466 (Hartree): 0.13959	0	3096.0378 3136.3074
3046. 3101. 3157. Zero-point HOCHCCH3CH E(UM062X/A	5267 3892 4578 correction 2CH200.Zlppt	3048.6438 3132.5287 3183.7466 (Hartree): 0.13959 (Hartree): -421.45	0	3096.0378 3136.3074
3046. 3101. 3157. Zero-point HOCHCCH3CH ELCUM062X/A Electronic	5267 3892 4578 correction 2CH200.Zlppt ug-CC-pVTZ)	3048.6438 3132.5287 3183.7466 (Hartree): 0.13959 (Hartree): -421.45	0	3096.0378 3136.3074
3046. 3101. 3157. Zero-point HOCHCCH3CH ELCUM062X/A Electronic	5267 3892 4578 correction 2CH200.Zlppt ug-CC-pVTZ) state : 2-A	3048.6438 3132.5287 3183.7466 (Hartree): 0.13959 (Hartree): -421.45 (Angs):	0	3096.0378 3136.3074
3046. 3101. 3157. Zero-point HOCHCCH3CH E(UM062X/A Electronic Cartesian	5267 3892 4578 correction 2CH200.Zlppt ug-CC-pVTZ) state : 2-A coordinates	3048.6438 3132.5287 3183.7466 (Hartree): 0.13959 (Hartree): -421.45 (Angs):	0 063142	3096.0378 3136.3074
3046. 3101. 3157. Zero-point HOCHCCH3CH E(UM062X/A Electronic Cartesian C	5267 3892 4578 correction 2CH200.2lppt ug-CC-pVTZ) state : 2-A coordinates 1.819552	3048.6438 3132.5287 3183.7466 (Hartree): 0.13959 (Hartree): -421.45 (Angs): -0.330908 0.556593	0 063142 -0.295792	3096.0378 3136.3074
3046. 3101. 3157. Zero-point HOCHCCH3CH E(UM062X/A Electronic Cartesian C C	5267 3892 4578 correction 2CH200.Zlppt 	3048.6438 3132.5287 3183.7466 (Hartree): 0.13959 (Hartree): -421.45 (Angs): -0.330908 0.556593 0.204237	0 063142 -0.295792 0.077349	3096.0378 3136.3074
3046. 3101. 3157. Zero-point HOCHCCH3CH E(UM062X/A Electronic Cartesian C C C	5267 3892 4578 correction 2CH200.Zlppt state : 2-A coordinates 1.819552 0.907450 -0.151373	3048.6438 3132.5287 3183.7466 (Hartree): 0.13959 (Hartree): -421.45 (Angs): -0.330908 0.556593 0.204237	0 063142 -0.295792 0.077349 1.084539	3096.0378 3136.3074
3046. 3101. 3157. Zero-point HOCHCCH3CH ELUMO62X/A Electronic Cartesian C C C C	5267 3892 4578 correction 2CH200.Zlppt state : 2-A coordinates 1.819552 0.907450 -0.151373 -1.554601	3048.6438 3132.5287 3183.7466 (Hartree): 0.13959 (Hartree): -421.45 (Angs): -0.330908 0.556593 0.204237 0.556428	0 063142 -0.295792 0.077349 1.084539 0.624112	3096.0378 3136.3074
3046. 3101. 3157. Zero-point HOCHCCH3CH Electronic Cartesian C C C C C C C C C C C C C	5267 3892 4578 correction 2CH200.Zlppt state: 2-A coordinates 1.819552 0.907450 -0.151373 -1.554601 -1.857585	3048.6438 3132.5287 3183.7466 (Hartree): 0.13959 (Hartree): -421.45 (Angs): -0.330908 0.556593 0.204237 0.5565428 -0.056339	0 063142 -0.295792 0.077349 1.084539 0.624112 -0.648478	3096.0378 3136.3074
3046. 3101 3167 Zero-point HOCHCCH3CH Electronic Cartesian C C C C C C 0 0	5267 3892 4578 correction 2CH200.Zlppt state: 2-A coordinates 1.819552 0.907450 -0.151373 -1.554601 -1.857585 -1.921103	3048.6438 3132.5287 3183.7466 (Hartree): 0.13959 (Hartree): -421.45 (Angs): -0.330908 0.556593 0.204237 0.556428 -0.056339 -1.348537	0 063142 -0.295792 0.077349 1.084539 0.624112 -0.648478 -0.548453	3096.0378 3136.3074
3046. 3101. 3167. Zero-point HOCHCCH3CH ELCUM062X/A Electronic Cartesian C C C C C 0 0 0	5267 3892 4578 correction 2CH200.Zlppt state : 2-A coordinates 1.819552 0.907450 -0.151373 -1.554601 -1.857585 -1.921103 1.866143	3048.6438 3132.5287 3183.7466 (Hartree): 0.13959 (Hartree): -421.45 (Angs): -0.330908 0.556593 0.204237 0.556428 -0.056339 -1.348537 -1.596525	0 063142 -0.295792 0.077349 1.084539 0.624112 -0.648478 -0.548453 0.219269	3096.0378 3136.3074
3046. 3101. 3157. Zero-point HOCHCCH3CH Electronic Cartesian C C C C C C C C C C C C C C C C C C C	5267 3892 4578 correction 2CH200.Zlppt state: 2-A coordinates 1.819552 0.907450 -0.151373 -1.554601 -1.857585 -1.921103 1.866143 2.588540	3048.6438 3132.5287 3183.7466 (Hartree): 0.13959 (Hartree): -421.45 (Angs): -0.330908 0.556593 0.204237 0.556428 -0.056339 -1.348537 -1.586525 -0.082635	0 063142 -0.295792 0.077349 1.084539 0.624112 -0.648478 -0.548453 0.219269 -1.018835	3096.0378 3136.3074
3046. 3101. 3157. Zero-point HOCHCCH3CH Electronic Cartesian C C C C C C C C C C C C C C C C C C C	5267 3892 4578 correction 2CH200.Zlppt state : 2-A coordinates 1.819552 0.907450 -0.151373 -1.554601 -1.857585 -1.921103 1.866143 2.588540 0.908945 -0.110448	3048.6438 3132.5287 3183.7466 (Hartree): 0.13959 (Hartree): -421.45 (Angs): -0.330908 0.556593 0.204237 0.556428 -0.056539 -1.348537 -1.596525 -0.082635 1.941423 -0.857348	0 063142 -0.295792 0.077349 1.084539 0.624112 -0.648478 0.219269 -1.018835 -0.49872 1.317768	3096.0378 3136.3074
3046. 3101 3167 Zero-point HOCHCCH3CH Electronic Cartesian C C C C C C 0 0 H K C	5267 3892 4578 correction 2CH200.Zlppt state: 2-A coordinates 1.819552 -0.907450 -0.151373 -1.554601 -1.857585 -1.921103 1.866143 2.588540 0.908945	3048.6438 3132.5287 3183.7466 (Hartree): 0.13959 (Hartree): -421.45 (Angs): -0.330908 0.556593 0.204237 0.556428 -0.056339 -1.348537 -1.596525 -0.082635 1.941423	0 063142 -0.295792 0.077349 1.084539 0.624112 -0.648478 -0.548453 0.219269 -1.018835 -0.497872	3096.0378 3136.3074
3046. 3101 3167 Zero-point HOCHCCH3CH Electronic Cartesian C C C C C C 0 0 0 H C C H H H	5267 3892 4578 correction 2CH200.21ppt state: 2-A coordinates 1.819552 0.90740 -0.151373 -1.554601 1.866143 2.588540 0.908945 -0.110448 0.020190 -2.305341	3048.6438 3132.5287 3183.7466 (Hartree): 0.13959 (Hartree): -421.45 (Angs): -0.330908 0.556593 0.204237 0.556428 -0.056339 -1.348537 -1.596525 -0.082635 1.941423 -0.857348 0.753581 0.217826	0 063142 -0.295792 0.077349 1.084539 0.624112 -0.648478 -0.548453 0.219269 -1.018835 -0.497872 1.317768 2.016356 1.336218	3096.0378 3136.3074
3046. 3101. 3157. Zero-point HOCHCCH3CH Electronic Cartesian C C C C C C C C C C C C C C C C C C C	5267 3892 4578 correction 2CH200.21ppt state : 2-A coordinates 1.819552 0.907450 -0.151373 -1.554601 -1.857585 -1.921103 1.866143 2.588540 0.908945 -0.110448 0.020190 -2.305341 -1.677583	3048.6438 3132.5287 3183.7466 (Hartree): 0.13959 (Hartree): -421.45 (Angs): -0.330908 0.556593 0.204237 0.556428 -0.056339 -1.348537 -1.596525 -0.082635 1.941423 -0.857348 0.753881 0.217826 1.621621	0 063142 -0.295792 0.077349 1.084539 0.624112 -0.648478 -0.548453 0.219269 -1.018835 -0.497872 1.317768 2.016356 1.336218 0.436252	3096.0378 3136.3074
3046. 3101. 3157. Zero-point HOCHCCH3CH Electronic Cartesian C C C C C C C C C C C C C C C C C C C	5267 3892 4578 correction 2CH200.Zlppt state: 2-A coordinates 1.819552 0.907450 -0.151373 -1.554601 -1.857585 -1.921103 1.866143 2.588540 0.908945 -0.110448 0.020190 -2.305341 -1.677583 2.486993	3048.6438 3132.5287 3183.7466 (Hartree): 0.13959 (Hartree): -421.45 (Angs): -0.330908 0.556593 0.204237 0.556428 -0.056339 -1.348537 -1.596525 -0.082635 1.941423 0.257348 0.753581 0.217826 1.621621 -2.129793	0 063142 -0.295792 0.077349 1.084539 0.624112 -0.648478 -0.548453 0.219269 -1.018835 -0.497872 1.317768 2.016356 1.336218 0.436252 -0.278425	3096.0378 3136.3074
3046. 3101 3167. Zero-point HOCHCCH3CH ECUM062X/A Electronic Cartesian C C C C C C C C C C C C C C H H H H H	5267 3892 4578 correction 2CH200.21ppt state: 2-A coordinates 1.819552 0.90740 -0.151373 -1.554601 1.866143 2.588540 0.908945 -0.110448 0.020190 -2.305341 -1.677583 2.486993 1.785546	3048.6438 3132.5287 3183.7466 (Hartree): 0.13959 (Hartree): 0.13959 (Angs): -0.330908 0.556593 0.204237 0.556428 -0.056339 -1.348537 -1.596525 -0.082635 1.941423 -0.857348 0.75381 0.217826 1.621621 -2.129793 2.109178	0 063142 -0.295792 0.077349 1.084539 0.624112 -0.648478 -0.548453 0.219269 -1.018835 -0.497872 1.317768 2.016356 1.336218 0.436252 -0.278425 -1.121442	3096.0378 3136.3074
3046. 3101. 3157. Zero-point HOCHCCH3CH Electronic Cartesian C C C C C C C C C C C C C C C C C C C	5267 3892 4578 correction 2CH200.21ppt state:2-A coordinates 1.819552 0.907450 -0.151373 -1.554601 -1.857585 -1.921103 1.866143 2.588540 0.908945 -0.110448 0.020190 -2.305341 -1.677583 2.486993 1.785546 0.908141	3048.6438 3132.5287 3183.7466 (Hartree): 0.13959 (Hartree): 0.13959 (Angs): -0.330908 0.556593 0.204237 0.556428 -0.056339 -1.348537 -1.596525 -0.082635 1.941423 -0.857348 0.753581 0.217826 1.621621 -2.129793 2.109178 2.695031	0 063142 -0.295792 0.077349 1.084539 0.624112 -0.648478 0.219269 -1.018835 -0.497872 1.317768 2.016356 1.336218 0.436252 -0.278425 -1.121442 0.293948	3096.0378 3136.3074
3046. 3101. 3167. Zero-point HOCHCCH3CH Electronic Cartesian C C C C C C C C C C C C C C C C C C C	5267 3892 4578 correction 2CH200.Zlppt state: 2-A coordinates 1.819552 0.907450 -0.151373 -1.554601 -1.857585 -1.921103 1.866143 2.588540 0.908945 -0.110448 0.020190 -2.305341 -1.677583 2.486993 1.785546 0.908141 0.024480	3048.6438 3132.5287 3183.7466 (Hartree): -421.45 (Angs): -0.330908 0.556593 0.204237 0.556428 -0.056339 -1.348537 -1.596525 -0.082635 1.941423 0.217826 1.621621 -2.129793 2.109178 2.695031 2.117110	0 063142 -0.295792 0.077349 1.084539 0.624112 -0.648478 -0.548453 0.219269 -1.018355 -0.497872 1.317768 2.016356 1.336218 0.436252 -0.278425 -1.121442 0.293948 -1.114549	3096.0378 3136.3074 3922.8972
3046. 3101 3167 Zero-point HOCHCCH3CH ECUM062X/A Electronic Cartesian C C C C C C C C C C C C C C C H H H H	5267 3892 4578 correction 2CH200.Zlppt correction 2CH200.Zlppt state: 2-A coordinates 1.819552 0.90740 -0.151373 -1.554601 1.866143 2.588540 0.908945 -0.110448 0.020190 -2.305341 -1.677583 2.486993 1.785546 0.908141 0.024480 constants (3048.6438 3132.5287 3183.7466 (Hartree): 0.13959 (Hartree): 0.13959 (Angs): -0.330908 0.556593 0.204237 0.556428 -0.056339 -1.348537 -1.596525 -0.082635 1.941423 -0.857348 0.757348 0.217826 1.621621 -2.129793 2.109178 2.695031 2.117110 GHz): 2.5875400	0 063142 -0.295792 0.077349 1.084539 0.624112 -0.648478 -0.548453 0.219269 -1.018835 -0.497872 1.317768 2.016356 1.336218 0.436252 -0.278425 -1.121442 0.293948 -1.114549 1.5287200	3096.0378 3136.3074
3046. 3101. 3157. Zero-point HOCHCCH3CH Electronic Cartesian C C C C C C C C C C C C C C C C C C H	5267 3892 4578 correction 2CH200.Zlppt correction 2CH200.Zlppt state: 2-A coordinates 1.819552 0.90740 -0.151373 -1.554601 1.866143 2.588540 0.908945 -0.110448 0.020190 -2.305341 -1.677583 2.486993 1.785546 0.908141 0.024480 constants (3048.6438 3132.5287 3183.7466 (Hartree): -421.45 (Angs): -0.330908 0.556593 0.204237 0.556428 -0.056339 -1.348537 -1.596525 -0.082635 1.941423 0.217826 1.621621 -2.129793 2.109178 2.695031 2.117110	0 063142 -0.295792 0.077349 1.084539 0.624112 -0.648478 -0.548453 0.219269 -1.018835 -0.497872 1.317768 2.016356 1.336218 0.436252 -0.278425 -1.21442 0.293948 -1.114549 1.5287200	3096.0378 3136.3074 3922.8972
3046. 3101. 3157. Zero-point HOCHCCH3CH Electronic Cartesian C C C C C C C C C C C C C C C C C C H	5267 3892 4578 correction 2CH200.Zlppt state : 2-A coordinates 1.819552 0.907450 -0.151373 -1.554601 -1.857585 -1.921103 1.866143 2.588540 0.908945 -0.110448 0.020190 -2.305341 -1.677583 2.486993 1.785546 0.908141 0.024480 constants (1 harmonic f 7644	3048.6438 3132.5287 3183.7466 (Hartree): 0.13959 (Hartree): 0.13959 (Angs): -0.330908 0.556593 0.204237 0.556428 -0.056339 -1.348537 -1.596525 -0.082635 1.941423 -0.857348 0.753581 0.217826 1.621621 -2.129793 2.109178 2.695031 2.117110 GHz): 2.5875400 GHz): 2.5875400	0 063142 -0.295792 0.077349 1.084539 0.624112 -0.648478 0.219269 -1.018335 -0.497872 1.317768 2.016356 1.336218 0.436252 -0.278425 -1.121442 0.23948 -1.114549 1.5287200	3096.0378 3136.3074 3922.8972 1.1667400
3046. 3101. 3167. Zero-point HOCHCCH3CH ECUM062X/A Electronic Cartesian C C C C C C C C C C C C C C C C C C C	5267 3892 4578 correction 2CH200.Zlppt state: 2-A coordinates 1.819552 0.90740 -0.151373 -1.554601 1.866143 2.588540 0.908945 -0.110448 0.020190 -2.305341 -1.677583 1.785546 0.908141 0.024480 constants (1 harmonic f 7644	3048.6438 3132.5287 3183.7466 (Hartree): 0.13959 (Hartree): 0.13959 (Martree): -421.45 (Angs): -0.330908 0.556593 0.204237 0.556428 -0.056339 -1.348537 -1.596525 -0.082635 1.941423 -0.857348 0.753581 0.217826 1.621621 -2.129793 2.109178 2.695031 2.117110 GHz): 2.5875400 requencies (cm-1): 49.2800	0 063142 -0.295792 0.077349 1.084539 0.624112 -0.648478 -0.548453 0.219269 -1.01835 -0.497872 1.317768 2.016356 1.336218 0.436252 -0.278425 -1.121442 0.293948 -1.1124549 1.5287200	3096.0378 3136.3074 3922.8972 1.1667400 143.5286 236.4249
3046. 3101. 3167. Zero-point HOCHCCH3CH Electronic C C C C C C C C C C C C C C C C C C C	5267 3892 4578 correction 2CH200.Zlppt state:2-A coordinates 1.819552 0.907450 -0.151373 -1.554601 -1.857585 -1.921103 1.866143 2.588540 0.908945 -0.110448 0.020190 -2.305341 -1.677583 2.486993 1.785546 0.908141 0.024800 0.024800 0.024800 0.024800 0.024800 0.024800 0.024800 0.02480000000000000000000000000000000000	3048.6438 3132.5287 3183.7466 (Hartree): 0.13959 (Hartree): 0.13959 (Angs): -0.330908 0.556593 0.204237 0.556428 -0.056339 -1.348537 -1.596525 -0.082635 1.941423 -0.857348 0.753581 0.217826 1.621621 -2.129793 2.109178 2.695031 2.117110 (Hz): 2.5875400 (Hz): 3.5875400 (Hz): 3.58754000 (0 063142 -0.295792 0.077349 1.084539 0.624112 -0.648478 0.219269 -1.018835 -0.497872 1.317768 2.016356 1.336218 0.436252 -0.278425 -1.21442 0.293948 -1.114549 1.5287200	3096.0378 3136.3074 3922.8972 1.1667400 143.5286 236.4249 362.1245
3046. 3101. 3157. Zero-point HOCHCCH3CH Electronic Cartsian C C C C C C C C C C C C C C C C C C C	5267 3892 4578 correction 2CH200.Zlppt state:2-D coordinates 1.819552 0.907450 -0.151373 -1.554601 -1.857585 -1.921103 1.866143 2.588540 0.908945 -0.110448 0.020190 -2.305341 -1.677583 2.486993 1.785546 0.908141 0.024480 constants (1 harmonic f 7644 9971 4320	3048.6438 3132.5287 3183.7466 (Hartree): 0.13959 (Hartree): 0.13959 (Hartree): 0.13959 (Angs): -0.330908 0.556593 0.204237 0.556428 -0.056339 -1.348537 -1.596525 -0.082635 1.941423 -0.857348 0.753881 0.217826 1.621621 -2.129793 2.109178 2.695031 2.117110 GHz): 2.5875400 requencies (cm-1): 49.2800 194.1854 313.8739 512.5127	0 063142 -0.295792 0.077349 1.084539 0.624112 -0.648478 0.52455 -1.018835 -0.497872 1.317768 2.016356 1.336218 0.436252 -0.278425 -1.121442 0.293948 -1.114549 1.5287200	3096.0378 3136.3074 3922.8972 1.1667400 143.5286 236.4249 362.1245 567.3335
3046. 3101 3157 Zero-point HOCHCCH3CH 	5267 3892 4578 correction 2CH200.Zlppt state: 2-A coordinates 1.819552 0.90740 -0.151373 -1.554601 1.866143 2.588540 0.908945 -0.110448 0.020190 -2.305341 -1.677583 1.785546 0.908141 0.024480 constants (1 harmonic f 7644 0971 4320	3048.6438 3132.5287 3183.7466 (Hartree): 0.13959 (Hartree): 0.13959 (Angs): -0.330908 0.556593 0.204237 0.556428 -0.056339 -1.348537 -1.596525 -0.082635 1.941423 -0.857348 0.757348 0.757348 0.217826 1.621621 -2.129793 2.109178 2.695031 2.117110 GHz): 2.5875400 requencies (cm-1): 49.2800 194.1854 313.8739 512.5127 775.2516	0 063142 -0.295792 0.077349 1.084539 0.624112 -0.548453 0.219269 -1.018835 -0.497872 1.317768 2.016356 1.336218 0.436252 -0.278425 -1.121442 0.293948 -1.114549 1.5287200	3096.0378 3136.3074 3922.8972 1.1667400 143.5286 236.4249 362.1245 567.3335 848.2362
3046. 3101 3167 Zero-point HOCHCCH3CH Electronic C C C C C C C C C C C C C C C C C C C	5267 3892 4578 correction 2CH200.Zlppt state:2-A coordinates 1.819552 0.907450 -0.151373 -1.554601 -1.857585 -1.921103 1.866143 2.588540 0.908945 -0.110448 0.020190 -2.305341 -1.677583 2.486993 1.785546 0.908141 0.024480 0.02480 0.02480 1.785546 1.98546 0.908141 1.024480 2.305341 -1.677583 2.486993 1.785546 0.908141 0.02480 2.305341 -1.677583 2.486993 1.785546 0.908141 0.02480 2.305341 -1.677583 2.486993 1.785546 0.908141 0.02480 2.305341 -1.677583 2.486993 1.785546 0.908141 0.02480 1.785546 0.9071 1.785546 0.9071 1.785546 0.9071 1.785546 0.90714 0.7648 0.90714 0.7648 0.90714 0.7748 0.7749 0.7749 0.77577 0.77577 0.77577 0.77577 0.77577 0.77577 0.77577 0.77577 0.77577 0.775777 0.775777 0.775777 0.7757777 0.7757777 0.7757777777777	3048.6438 3132.5287 3133.7466 (Hartree): 0.13959 (Hartree): 0.13959 (Angs): -0.330908 0.556593 0.204237 0.556428 -0.056339 -1.348537 -1.596525 -0.082635 1.941423 -0.857348 0.753581 0.217826 1.621621 -2.129793 2.109178 2.695031 2.117110 GHz): 2.5875400 requencies (cm-1): 49.2800 194.1854 313.8739 512.5127 775.2516 976.0122	0 063142 -0.295792 0.077349 1.084539 0.624112 -0.648478 0.219269 -1.018835 -0.497872 1.317768 2.016356 1.336218 0.436252 -0.278425 -1.21442 0.293948 -1.114549 1.5287200	3096.0378 3136.3074 3922.8972 1.1667400 143.5286 236.4249 362.1245 567.3335 848.2362 984.2137
3046. 3101. 3157. Zero-point HOCHCCH3CH Electronic C C C C C C C C C C C C C C C C C C C	5267 3892 4578 correction 2CH200.2lppt state : 2-A coordinates 1.819552 0.907450 -0.151373 -1.554601 -1.857585 -1.921103 1.866143 2.588540 0.908945 -0.110448 0.020190 0.908945 -0.110448 0.020190 2.305341 -1.677583 2.486993 1.785546 0.908141 0.024480 constants (1 harmonic f 7644 0971 14320 11 harmonic f 7644 1476 7903 8415	3048.6438 3132.5287 3183.7466 (Hartree): 0.13959 (Hartree): 0.13959 (Hartree): 0.13959 (Angs): -0.330908 0.556593 0.204237 0.556428 -0.05633 0.204237 -1.348537 -1.596525 -0.082635 1.941423 -0.857348 0.753581 0.217826 1.621621 -2.129793 2.109178 2.695031 2.117110 (GHz): 2.5875400 requencies (cm-1): 49.2800 194.1854 313.8739 512.5127 775.2516 976.0122 1070.1423	0 063142 -0.295792 0.077349 1.084539 0.624112 -0.648478 -0.548453 0.219269 -1.018835 -1.497872 1.317768 2.016356 1.336218 0.436252 -0.278425 -1.121442 0.293948 -1.114549 1.5287200	3096.0378 3136.3074 3922.8972 1.1667400 143.5286 236.4249 362.1245 567.3335 848.2362 984.2137 1099.5314
3046. 3101 3157 Zero-point HOCHCCH3CH 	5267 3892 4578 correction 2CH200.Zlppt state: 2-A coordinates 1.819552 0.90740 -0.151373 -1.554601 1.866143 2.588540 0.908945 -0.110448 0.020190 -2.305341 -1.677583 1.785546 0.908141 0.024480 constants (1 harmonic f 7644 0971 4320 1788 1476 7903 8415 5226	3048.6438 3132.5287 3183.7466 (Hartree): 0.13959 (Hartree): 0.13959 (Angs): -0.330908 0.556593 0.204237 0.556428 -0.056339 -1.348537 -1.596525 -0.082635 1.941423 -0.857348 0.75381 0.217826 1.621621 -2.129793 2.109178 2.695031 2.117110 GHz): 2.5875400 requencies (cm-1): 49.2800 194.1854 313.8739 512.5127 775.2516 976.0122 1070.1423 1205.5319	0 063142 -0.295792 0.077349 1.084539 0.624112 -0.648478 -0.548453 0.219269 -1.018835 -0.497872 1.317768 2.016356 1.336218 0.436252 -0.278425 -1.121442 0.293948 -1.115287200	3096.0378 3136.3074 3922.8972 1.1667400 143.5286 236.4249 362.1245 567.335 848.2362 984.2137 1099.5314 1235.7481
3046. 3101 3157 Zero-point HOCHCCH3CH Electronic Cartesian C C C C C C C C C C C C C C C C C C C	5267 3892 3892 3678 correction 2CH200.Zlppt state: 2-A coordinates 1.819552 0.907450 -0.151373 -1.554601 -1.857585 -1.921103 1.866143 2.588540 0.908945 -0.110448 0.020190 -2.305341 -1.677583 2.486993 1.785546 0.908141 0.024480 0.024800 1.785546 0.908141 0.024480 0.908141 1.024480 0.902140 1.785546 0.908141 1.024480 0.902140 1.785546 0.908141 1.024480 0.02480 0.0071 1.78556 0.02480 0.02480 0.02480 0.02480 0.02480 0.02480 0.0071 0.02480 0.0071 0.02480 0.0071 0.02480 0.0071 0.02480 0.0071 0.02480 0.0071 0.02480 0.0071 0.02480 0.0071 0.02480 0.0071 0.02480 0.0071 0.02480 0.0071 0.02480 0.0071 0.02480 0.0071 0.02480 0.0071 0.02480 0.0071 1.78556 0.0071 1.78556 0.0071 1.78556 0.0071 1.78556 0.0071 1.78556 0.0071 1.78556 0.0071 1.78556 0.0071 1.78556 0.0071 1.78556 0.0071 1.78556 0.0071 0.02480 0.0071 0.	3048.6438 3132.5287 3133.7466 (Hartree): 0.13959 (Hartree): 0.13959 (Hartree): 0.13959 (Angs): -0.330908 0.556593 0.204237 0.556428 -0.056339 -1.348537 -1.596525 -0.082635 1.941423 -0.857348 0.753581 0.217826 1.621621 -2.129793 2.109178 2.695031 2.117110 GHz): 2.5875400 requencies (cm-1): 49.2800 194.1854 313.8739 512.5127 775.2516 976.0122 1070.1423 1205.5319	0 063142 -0.295792 0.077349 1.084539 0.624112 -0.648478 -0.648478 0.219269 -1.018835 -0.497872 1.317768 2.016356 1.336218 0.436252 -0.278425 -1.121442 0.293948 -1.114549 1.5287200	3096.0378 3136.3074 3922.8972
3046. 3101 3157 Zero-point HOCHCCH3CH 	5267 3892 4578 correction 2CH200.2lppt state : 2-A coordinates 1.819552 0.907450 -0.151373 -1.554601 -1.857585 -1.921103 1.866143 2.588540 0.908945 -0.110448 0.020190 -2.305341 -1.677583 2.486993 1.785546 0.908141 0.024480 constants (1 harmonic f 7644 0971 4320 1788 1476 7903 8415 0526	3048.6438 3132.5287 3133.7466 (Hartree): 0.13959 (Hartree): 0.13959 (Hartree): 0.13959 (Angs): -0.330908 0.556593 0.204237 0.556428 -0.056339 -1.348537 -1.596525 -0.082635 1.941423 -0.857348 0.753581 0.217826 1.621621 -2.129793 2.109178 2.695031 2.117110 GHz): 2.5875400 (GHz): 2.5875400 (194.1854 313.8739 512.5127 775.2516 976.0122 1070.1423 1205.5319	0 063142 -0.295792 0.077349 1.084539 0.624112 -0.648478 0.548453 0.219269 -1.018835 -0.497872 1.317768 2.016356 1.336218 0.436252 -0.278425 -1.121442 0.293948 -1.114549 1.5287200	3096.0378 3136.3074 3922.8972
3046. 3101 3157. Zero-point HOCHCCH3CH 	5267 3892 34578 correction 2CH200.Zlppt 	3048.6438 3132.5287 3183.7466 (Hartree): 0.13959 (Hartree): 0.13959 (Angs): -0.330908 0.556593 0.204237 0.556428 -0.056339 -1.348537 -1.596525 -0.082635 1.941423 -0.857348 0.75381 0.217826 1.621621 -2.129793 2.109178 2.695031 2.117110 GHz): 2.5875400 requencies (cm-1): 49.2800 194.1854 313.8739 512.5127 775.2516 976.0122 1070.1423 1205.5319 1295.7444 1401.9563 1472.1631	0 063142 -0.295792 0.077349 1.084539 0.624112 -0.648478 -0.548453 0.219269 -1.01835 -0.497872 1.317768 2.016356 1.336218 0.436252 -0.278425 -1.121442 0.293948 -1.115287200	3096.0378 3136.3074 3922.8972
3046. 3101 3157. Zero-point HOCHCCH3CH Cartesian C C C C C C C C C C C C C C C C C C C	5267 3892 3892 34578 correction 2CH200.Zlppt correction 2tate: 2-A coordinates 1.819552 0.90740 -0.151373 -1.554601 -1.857585 -1.921103 1.866143 2.588540 0.908945 -0.110448 0.902940 -2.305341 -1.677583 2.486993 1.785546 0.908141 0.024480 0.902140 1.785546 0.908141 0.02480 1.785546 0.908141 0.02480 1.785546 0.908141 1.024480 0.9071 4320 1788 1476 7903 8415 0526 3822 1006 4405	3048.6438 3132.5287 3133.7466 (Hartree): 0.13959 (Hartree): 0.13959 (Angs): -0.330908 0.556533 0.204237 0.556428 -0.056339 -1.348537 -1.596525 -0.082635 1.941423 -0.857348 0.753581 0.217826 1.621621 -2.129793 2.109178 2.695031 2.117110 GHz): 2.5875400 requencies (cm-1): 49.2800 194.1854 313.8739 512.5127 775.2516 976.0122 1070.1423 1295.7444 1401.9553 1472.1631	0 063142 -0.295792 0.077349 1.084539 0.624112 -0.648478 -0.548453 0.219269 -1.018835 -0.497872 1.317768 2.016356 1.336218 0.436252 -0.278425 -1.21442 0.293948 -1.114549 1.5287200	3096.0378 3136.3074 3922.8972 3922.8972 3922.8972 1.1667400 143.5286 236.4249 362.1245 567.335 567.335 567.335 548.2362 984.2137 1099.5314 1235.7481 1330.1128 1418.2209 1484.9152 1800.8498
3046. 3101 3157. Zero-point HOCHCCH3CH 	5267 3892 3892 4578 correction 2CH200.21ppt state:2-A 0.907450 -0.151373 -1.554601 -1.857585 -1.921103 1.866143 2.588540 0.908945 -0.110448 0.020190 0.908945 -0.110448 0.020190 -2.305341 -1.677583 2.486993 1.785586 0.908141 0.024480 constants (1 harmonic f 7644 0971 4320 1788 1476 7903 8415 0526 3822 1006 4405	3048.6438 3132.5287 3183.7466 (Hartree): 0.13959 (Hartree): 0.13959 (Hartree): 0.13959 (Angs): -0.330908 0.556593 0.204237 0.556428 -0.056339 -1.348537 -1.596525 -0.082635 1.941423 -0.857348 0.753581 0.217826 1.621621 -2.129793 2.109178 2.695031 2.117110 GHz): 2.5875400 194.1854 313.8739 512.5127 775.2516 976.0122 1070.1423 1205.5319 1295.7444 1401.9563 1472.1631 1509.2736	0 063142 -0.295792 0.077349 1.084539 0.624112 -0.648478 0.5248453 0.219269 -1.018835 -0.497872 1.317768 2.016356 1.336218 0.436252 -0.278425 -1.212442 0.293948 -1.114549 1.5287200	3096.0378 3136.3074 3922.8972 3922.8972 1.1667400 143.5286 236.4249 362.1245 567.3335 848.2362 984.2137 1099.5314 1235.7481 1330.1128 1418.2209 1484.9152 1800.8498 3091.0038
3046. 3101 3157. Zero-point HOCHCCH3CH 	5267 3892 34578 correction 2CH200.Zlppt 52462.2.2.2.2.2.2.2.2.2.2.2.2.2.2.2.2.2.2	3048.6438 3132.5287 3183.7466 (Hartree): 0.13959 (Hartree): 0.13959 (Angs): -0.330908 0.556593 0.204237 0.556428 -0.056339 -1.348537 -1.596525 -0.082635 1.941423 -0.857348 0.75381 0.217826 1.621621 -2.129793 2.109178 2.695031 2.117110 GHz): 2.5875400 requencies (cm-1): 49.2800 194.1854 313.8739 512.5127 775.2516 976.0122 1070.1423 1205.5319 1295.7444 1401.9563 1472.1631 1509.2736 3043.3968 3136.7252	0 063142 -0.295792 0.077349 1.084539 0.624112 -0.648478 -0.548453 0.219269 -1.01835 -0.497872 1.317768 2.016356 1.336218 0.436252 -0.278425 -1.121442 0.293948 -1.115287200	3096.0378 3136.3074 3922.8972 3922.8972 3922.8972 1.1667400 143.5286 236.4249 362.1245 567.335 848.2362 984.2137 1099.5314 1235.7481 1330.1128 1418.2209 1484.9152 1800.8498 3091.0038 3141.4738
3046. 3101 3157 Zero-point HOCHCCH3CH CCCCACCACC CCCCCCCCCCCCCCCCCCCC	5267 3892 3892 34578 correction 2CH200.Zlppt state:2-A coordinates 1.819552 0.907450 -0.151373 -1.554601 -1.857585 -1.921103 1.866143 2.588540 0.908945 -0.110448 0.020190 -2.305341 -1.677583 2.486993 1.785546 0.908141 0.024480 0.024800 1.785546 0.908141 0.02480 0.9071 4320 1788 1476 7903 8415 0526 3822 1006 4405 54410 9735 1414	3048.6438 3132.5287 3133.7466 (Hartree): 0.13959 (Hartree): 0.13959 (Hartree): 0.13959 (Angs): -0.330908 0.556593 0.204237 0.556428 -0.056339 -1.348537 -1.596525 -0.082635 1.941423 -0.857348 0.753581 0.217826 1.621621 -2.129793 2.109178 2.695031 2.117110 GHz): 2.5875400 requencies (cm-1): 49.2800 194.1854 313.8739 512.5127 775.2516 976.0122 1070.1423 1205.5319 1295.7444 1401.9563 1472.1631 1509.2736 3043.3968 3136.7252 3179.4653	0 063142 -0.295792 0.077349 1.084539 0.624112 -0.648478 -0.648478 0.219269 -1.018835 -0.497872 1.317768 2.016356 1.336218 0.436252 -0.278425 -1.121442 0.293948 -1.114549 1.5287200	3096.0378 3136.3074 3922.8972 3922.8972 1.1667400 143.5286 236.4249 362.1245 567.3335 848.2362 984.2137 1099.5314 1235.7481 1330.1128 1418.2209 1484.9152 1800.8498 3091.0038
3046. 3101 3157 Zero-point HOCHCCH3CH CCCCACCACC CCCCCCCCCCCCCCCCCCCC	5267 3892 3892 34578 correction 2CH200.Zlppt state:2-A coordinates 1.819552 0.907450 -0.151373 -1.554601 -1.857585 -1.921103 1.866143 2.588540 0.908945 -0.110448 0.020190 -2.305341 -1.677583 2.486993 1.785546 0.908141 0.024480 0.024800 1.785546 0.908141 0.02480 0.9071 4320 1788 1476 7903 8415 0526 3822 1006 4405 54410 9735 1414	3048.6438 3132.5287 3183.7466 (Hartree): 0.13959 (Hartree): 0.13959 (Angs): -0.330908 0.556593 0.204237 0.556428 -0.056339 -1.348537 -1.596525 -0.082635 1.941423 -0.857348 0.75381 0.217826 1.621621 -2.129793 2.109178 2.695031 2.117110 GHz): 2.5875400 requencies (cm-1): 49.2800 194.1854 313.8739 512.5127 775.2516 976.0122 1070.1423 1205.5319 1295.7444 1401.9563 1472.1631 1509.2736 3043.3968 3136.7252	0 063142 -0.295792 0.077349 1.084539 0.624112 -0.648478 -0.648478 0.219269 -1.018835 -0.497872 1.317768 2.016356 1.336218 0.436252 -0.278425 -1.121442 0.293948 -1.114549 1.5287200	3096.0378 3136.3074 3922.8972 3922.8972 3922.8972 1.1667400 143.5286 236.4249 362.1245 567.335 848.2362 984.2137 1099.5314 1235.7481 1330.1128 1418.2209 1484.9152 1800.8498 3091.0038 3141.4738

HOCHCCH3CH2CH2O0.Zlptt

E(UM062X/				
		Hartree): -421.	45028605	
	c state : 2-A coordinates ((n		
Cartesian	-1.999039	0.048185	-0.452034	
C	-0.949007	-0.534742	0.109762	
С	-0.098358	0.197613	1.112093	
C	1.387094	0.049875	0.860514	
0	1.669237	0.580826	-0.453851	
0	2.902767 -2.371765	0.373239 1.330853	-0.795236 -0.154412	
Н	-2.623033	-0.474901	-1.167680	
С	-0.587990	-1.950106	-0.229491	
Н	-0.365097	1.252916	1.129000	
Н	-0.285842	-0.197648	2.115933	
H H	1.981323 1.718042	0.618614 -0.987696	1.574282 0.863734	
Н	-3.072826	1.612212	-0.743375	
Н	-1.339358	-2.404120	-0.873313	
Н	-0.502860	-2.560579	0.673214	
Н		-2.003091		
			00 1.1632600	1.0333300
		equencies (cm-1		100 7061
	.1387	57.48 213.32		108.7861 241.8764
	.4807	312.91		337.6982
	.8865	470.84		561.6418
	.8962	777.31		841.8577
886	.3631	973.25	80	1014.9300
	.7805	1075.90		1095.4822
	. 3439	1204.60		1236.3738
	.4945 .8018	1298.63 1401.36		1322.9877 1418.2395
	.0884	1470.82		1485.0320
	.3576	1514.28		1801.0893
3043	.5390	3045.91	27	3091.0014
	.0292	3129.73		3138.1720
	.3095	3183.16		3920.9824
Zero-born	t correction (Hartree): 0.139	403	
НОСНССНЗС	H2CH2OO.Zpmtc			
		Hartree): -421.	44892315	
	c state : 2-A coordinates (
C				
			0.077346	
c		Angs): 1.208723 -0.105668	0.077346 -0.028430	
C C	1.225893 1.410632 0.343809	1.208723		
C C C	1.225893 1.410632 0.343809 -1.005756	1.208723 -0.105668 -1.167296 -0.923354	-0.028430 -0.161927 0.481733	
С С О	1.225893 1.410632 0.343809 -1.005756 -1.808500	1.208723 -0.105668 -1.167296 -0.923354 -0.110126	-0.028430 -0.161927 0.481733 -0.414995	
С С О О	1.225893 1.410632 0.343809 -1.005756 -1.808500 -3.030709	1.208723 -0.105668 -1.167296 -0.923354 -0.110126 0.014428	-0.028430 -0.161927 0.481733 -0.414995 0.005569	
С С О О	1.225893 1.410632 0.343809 -1.005756 -1.808500 -3.030709 0.073591	1.208723 -0.105668 -1.167296 -0.923354 -0.110126 0.014428 1.925072	-0.028430 -0.161927 0.481733 -0.414995 0.005569 0.060217	
С С О О	1.225893 1.410632 0.343809 -1.005756 -1.808500 -3.030709	1.208723 -0.105668 -1.167296 -0.923354 -0.110126 0.014428	-0.028430 -0.161927 0.481733 -0.414995 0.005569	
C C O O H	1.225893 1.410632 0.343809 -1.005756 -1.808500 -3.030709 0.073591 2.079423	$\begin{array}{c} 1.208723\\ -0.105668\\ -1.167296\\ -0.923354\\ -0.110126\\ 0.014428\\ 1.925072\\ 1.862132 \end{array}$	-0.028430 -0.161927 0.481733 -0.414995 0.005569 0.060217 0.207285	
С С О Н С	$\begin{array}{c} 1.225893\\ 1.410632\\ 0.343809\\ -1.005756\\ -1.808500\\ -3.030709\\ 0.073591\\ 2.079423\\ 2.814589\end{array}$	1.208723 -0.105668 -1.167296 -0.923354 -0.110126 0.014428 1.925072 1.862132 -0.644409	-0.028430 -0.161927 0.481733 -0.414995 0.005569 0.060217 0.207285 -0.047855	
С С О О Н С Н Н Н Н	1.225893 1.410632 0.343809 -1.005756 -1.808500 0.073591 2.079423 2.814589 0.183558 0.736846 -1.558074	$\begin{array}{c} 1.208723\\ -0.105668\\ -1.167296\\ -0.923354\\ -0.110126\\ 0.014428\\ 1.925072\\ 1.862132\\ -0.644409\\ -1.430688\\ -2.074807\\ -1.849666\end{array}$	$\begin{array}{c} -0.028430\\ -0.161927\\ 0.481733\\ -0.414995\\ 0.005569\\ 0.060217\\ 0.207285\\ -0.047855\\ -1.213029\\ 0.302965\\ 0.622762\end{array}$	
С С О О Н С Н Н Н Н Н	1.225893 1.410632 0.343809 -1.005756 -1.808500 -3.030709 0.073591 2.079423 2.814589 0.183558 0.736846 -1.558074 -0.932562	$\begin{array}{c} 1.208723\\ -0.105668\\ -1.167296\\ -0.923354\\ -0.110126\\ 0.014428\\ 1.925072\\ 1.862132\\ -0.644409\\ -1.430688\\ -2.074807\\ -1.430668\\ -2.074807\\ -0.385217 \end{array}$	$\begin{array}{c} -0.028430\\ -0.161927\\ 0.481733\\ -0.414995\\ 0.005569\\ 0.060217\\ 0.207285\\ -1.047855\\ -1.213029\\ 0.302965\\ 0.622762\\ 1.426376\end{array}$	
С С О О Н С Н Н Н Н Н Н	1.225893 1.410632 0.343809 -1.005756 -1.808500 -3.030709 0.073591 2.079423 2.814589 0.183558 0.736846 -1.558074 -0.932562 -0.657800	$\begin{array}{c} 1.208723\\ -0.105668\\ -1.167296\\ -0.923354\\ -0.110126\\ 0.011428\\ 1.925072\\ 1.862132\\ -0.644409\\ -1.430688\\ -2.074807\\ -1.849666\\ -0.385217\\ 1.417526 \end{array}$	$\begin{array}{c} -0.028430\\ -0.161927\\ 0.481733\\ -0.414995\\ 0.005569\\ 0.060217\\ 0.207285\\ -0.047855\\ -1.213029\\ 0.302965\\ 0.622762\\ 1.426376\\ -0.308304 \end{array}$	
С С О О И Н Н Н Н Н Н Н Н	$\begin{array}{c} 1.225893\\ 1.410632\\ 0.343809\\ -1.005756\\ -1.808500\\ -3.030709\\ 0.073591\\ 2.079423\\ 2.814589\\ 0.183558\\ 0.736846\\ -1.558074\\ -0.932562\\ -0.657800\\ 3.551357\end{array}$	$\begin{array}{c} 1.208723\\ -0.105668\\ -1.167296\\ -0.923354\\ -0.110126\\ 0.014428\\ 1.925072\\ 1.862132\\ -0.644409\\ -1.430688\\ -2.074807\\ -1.849666\\ -0.385217\\ 1.417526\\ 0.153489\end{array}$	$\begin{array}{c} -0.028430\\ -0.161927\\ 0.481733\\ -0.414995\\ 0.005569\\ 0.060217\\ 0.207285\\ -0.047855\\ -1.213029\\ 0.302965\\ 0.622762\\ 1.426376\\ -0.308304\\ 0.021877\end{array}$	
С С О О Н С Н Н Н Н Н Н	1.225893 1.410632 0.343809 -1.005756 -1.808500 -3.030709 0.073591 2.079423 2.814589 0.183558 0.736846 -1.558074 -0.932562 -0.657800	$\begin{array}{c} 1.208723\\ -0.105668\\ -1.167296\\ -0.923354\\ -0.110126\\ 0.014428\\ 1.925072\\ 1.862132\\ -0.644409\\ -1.430688\\ -2.074807\\ -1.849666\\ -0.385217\\ 1.417526\\ 0.153489\\ -1.197355\end{array}$	$\begin{array}{c} -0.028430\\ -0.161927\\ 0.481733\\ -0.414995\\ 0.005569\\ 0.060217\\ 0.207285\\ -1.213029\\ 0.302965\\ 0.622762\\ 1.426376\\ -0.308304\\ 0.021877\\ -0.971065\end{array}$	
C C C O O H C H H H H H H H H H Rotationa	1.225893 1.410632 0.343809 -1.005756 -1.808500 -3.030709 0.073591 2.079423 2.814589 0.183558 0.736846 -1.558074 -0.932562 -0.657800 3.551357 3.006202 2.980993 1 constants (G	1.208723 -0.105668 -1.167296 -0.923354 -0.110126 0.014428 1.925072 1.862132 -0.644409 -1.430688 -2.074807 -1.430668 -0.385217 1.417526 0.153489 -1.197355 -1.338376 122: 3.63613	-0.028430 -0.161927 0.481733 -0.414995 0.005569 0.060217 0.207285 -0.047855 -1.213029 0.302965 0.622762 1.426376 -0.308304 0.021877 -0.971065 0.779600 00 1.2623400	0.9796100
C C C O O H C H H H H H H H H H Rotationa	1.225893 1.410632 0.343809 -1.005756 -1.808500 -3.030709 0.073591 2.079423 2.814589 0.183558 0.736846 -1.558074 -0.932562 -0.657800 3.551357 3.006202 2.980993 1 constants (G	$\begin{array}{c} 1.208723\\ -0.105668\\ -1.167296\\ -0.923354\\ -0.110126\\ 0.014428\\ 1.925072\\ 1.862132\\ -0.644409\\ -1.430688\\ -2.074807\\ -1.849666\\ -0.385217\\ 1.417526\\ 0.153489\\ -1.197355\\ -1.338376\end{array}$	-0.028430 -0.161927 0.481733 -0.414995 0.005569 0.060217 0.207285 -0.047855 -1.213029 0.302965 0.622762 1.426376 -0.308304 0.021877 -0.971065 0.779600 00 1.2623400	0.9796100
C C C O H C H H H H H H H H N Tation 19	1.225893 1.410632 0.343809 -1.005756 -1.808500 -3.030709 0.073591 2.079423 2.814589 0.183558 0.736846 -1.558074 -0.932562 -0.657800 3.551357 3.006202 2.980993 l constants (G al harmonic fru-	1.208723 -0.105668 -1.167296 -0.923354 -0.110126 0.014428 1.925072 1.862132 -0.644409 -1.430688 -2.074807 -1.849666 -0.385217 1.417526 0.153489 -1.197355 -1.338376 -1.33857 -1.338376 -1.33857	-0.028430 -0.161927 0.481733 -0.414995 0.005569 0.060217 0.207285 -1.213029 0.302965 0.622762 1.426376 -0.308304 0.021877 -0.971065 0.779600 00 1.2623400):	145.2685
C C C O H H H H H H H H H Kotationa Vibration 207	1.225893 1.410632 0.343809 -1.005756 -1.808500 -3.030709 0.073591 2.079423 2.814589 0.183558 0.736846 -1.558074 -0.932562 -0.657800 3.551357 3.006202 2.980993 1 constants (G al harmonic fru- .6519 .5452	1.208723 -0.105668 -1.167296 -0.923354 -0.110126 0.014428 1.925072 1.862132 -0.644409 -1.430688 -2.074807 -1.849666 -0.385217 1.417526 0.153489 -1.197355 -1.338376 dz): 3.63613 squencies (cm-1 76.29 220.54	-0.028430 -0.161927 0.481733 -0.414995 0.005569 0.060217 0.207285 -0.047855 -1.213029 0.302965 0.622762 1.426376 -0.308304 0.021877 -0.971065 0.779600 00 1.2623400): 84	145.2685 267.3857
C C C O H C H H H H H H H H H H H Stationa 19 207 294	1.226893 1.410632 0.343809 -1.005756 -1.808500 -3.030709 0.073591 2.079423 2.814589 0.183558 0.736846 -1.558074 -0.932562 -0.657800 3.551357 3.006202 2.980993 1 constants (G al harmonic fr. .6519 .5452 .9970	1.208723 -0.105668 -1.167296 -0.923354 -0.110126 0.014428 1.925072 1.862132 -0.644409 -1.430688 -2.074807 -1.849666 -0.385217 1.417526 0.153489 -1.197355 -1.338376 iz): 3.63613 squencies (cm-1 76.29 220.54 345.49	-0.028430 -0.161927 0.481733 -0.414995 0.005569 0.060217 0.207285 -0.047855 -1.213029 0.302965 0.622762 1.426376 -0.308304 0.021877 -0.971065 0.779600 00 1.2623400): 84 82	145.2685 267.3857 349.8160
C C C O H H H H H H H H H H N totationa 19 207 294 448	1.225893 1.410632 0.343809 -1.005756 -1.808500 -3.030709 0.073591 2.079423 2.814589 0.183558 0.736846 -1.558074 -0.932562 -0.657800 3.551357 3.006202 2.980993 1 constants (G al harmonic fru- .6519 .5452	1.208723 -0.105668 -1.167296 -0.923354 -0.110126 0.014428 1.925072 1.862132 -0.644409 -1.430688 -2.074807 -1.849666 -0.385217 1.417526 0.153489 -1.197355 -1.338376 -1.338376 -1.338376 -20.544 345.49 518.06	-0.028430 -0.161927 0.481733 -0.414995 0.005569 0.00217 0.207285 -1.213029 0.302965 0.622762 1.426376 -0.308304 0.021877 -0.971065 0.779600 00 1.2623400): 84 82 88 48	145.2685 267.3857 349.8160 563.8675
C C C O H C H H H H H H H H H H Sotationa Vibration 207 294 448 624	1.225893 1.410632 0.343809 -1.005756 -1.808500 -3.030709 0.073591 2.079423 2.814589 0.183558 0.736846 -1.558074 -0.932562 -0.657800 3.551357 3.006202 2.980993 1 constants (G al harmonic from .6519 .5452 .9970	1.208723 -0.105668 -1.167296 -0.923354 -0.110126 0.014428 1.925072 1.862132 -0.644409 -1.430688 -2.074807 -1.849666 -0.385217 1.417526 0.153489 -1.197355 -1.338376 iz): 3.63613 squencies (cm-1 76.29 220.54 345.49	-0.028430 -0.161927 0.481733 -0.414995 0.005569 0.060217 0.207285 -0.047855 -1.213029 0.302965 0.622762 1.426376 -0.308304 0.021877 -0.971065 0.779600 00 1.2623400): 84 82 88	145.2685 267.3857 349.8160
C C C O H H H H H H H H H H H H H H H 2077 294 448 2925	1.225893 1.410632 0.343809 -1.005756 -1.808500 -3.030709 0.073591 2.079423 2.814589 0.183558 0.736846 -1.558074 -0.932562 -0.657800 3.551357 3.006202 2.980993 1 constants (G al harmonic fr. .6519 .5452 .9970 .1732	1.208723 -0.105668 -1.167296 -0.923354 -0.110126 0.014428 1.925072 1.862132 -0.644409 -1.430688 -2.074807 -1.849666 -0.385217 1.417526 0.153489 -1.197355 -1.338376 Hz): 3.63613 squencies (cm) 76.29 220.54 345.49 518.06 787.76	-0.028430 -0.161927 0.481733 -0.414995 0.005569 0.060217 0.207285 -0.047855 -1.213029 0.302965 0.622762 1.426376 -0.308304 0.021877 -0.971065 0.779600 00 1.2623400): 84 82 38 48 58 63	145.2685 267.3857 349.8160 563.8675 832.0384
C C C O H C H H H H H H H H H H H Sotationa 207 294 448 624 925 1036 624 925 1184	1.225893 1.410632 0.343809 -1.005756 -1.808500 -3.030709 0.073591 2.079423 2.814589 0.183558 0.736846 -1.558074 -0.932562 -0.657800 3.551357 3.006202 2.980993 1 constants (G al harmonic fr. .6519 .5452 .9970 .9702 .1732 .1017 .8728 .7616	1.208723 -0.105668 -1.167296 -0.923354 -0.110126 0.014428 1.925072 1.862132 -0.644409 -1.430688 -2.074807 -1.849666 -0.385217 1.417526 0.153489 -1.197355 -1.338376 12.): 3.63613 sequencies (cm=1 76.29 220.54 345.49 518.06 787.76 1004.34 1075.04 1207.40	-0.028430 -0.161927 0.481733 -0.414995 0.005569 0.060217 0.207285 -0.047855 -1.213029 0.302965 0.622762 1.426376 -0.308304 0.021877 -0.971065 0.779600 00 1.2623400): 84 82 88 84 85 86 84 87 77	145.2685 267.3857 349.8160 563.8675 832.0384 1016.8289 1108.9520 1234.1039
C C C C U U U U U U U U U U U U U U U U	1.225893 1.410632 0.343809 -1.005756 -1.808500 -3.030709 0.073591 2.079423 2.814589 0.183558 0.736846 -1.5558074 -0.932562 -0.657800 3.551357 3.006202 2.980993 1 constants (G al harmonic fr. .6519 .5452 .9970 .9702 .1732 .1017 .8728 .7616 .7706	1.208723 -0.105668 -1.167296 -0.923354 -0.110126 0.014428 1.925072 1.862132 -0.644409 -1.430688 -2.074807 -1.430688 -2.074807 -1.430688 -2.074807 -1.849666 -0.385217 1.417526 0.153489 -1.197355 -1.338376 -1.338376 -1.338376 -1.338376 -1.338376 -1.338376 -1.338376 -1.338376 -1.020.54 345.49 518.06 787.76 1004.34 1075.04 1207.40 1305.73	-0.028430 -0.161927 0.481733 -0.414995 0.005569 0.060217 0.207285 -0.047855 -1.213029 0.302965 0.622762 1.426376 -0.308304 0.021877 -0.971065 0.779600 00 1.2623400): 84 82 88 82 88 84	$\begin{array}{c} 145.2685\\ 267.3857\\ 349.8160\\ 563.8675\\ 832.0384\\ 1016.8289\\ 1108.9520\\ 1234.1039\\ 1323.5230\end{array}$
C C C O O H H H H H H H H H H H H H 207 207 294 448 624 9255 1036 1184 1184 1184 1281	1.225893 1.410632 0.343809 -1.005756 -1.808500 -3.030709 0.073591 2.079423 2.814589 0.183558 0.736846 -1.558074 -0.932562 -0.657800 3.551357 3.006202 2.980993 1 constants (G al harmonic fr. -6519 .5452 .9970 2.9702 .1732 .1017 .8728 .7616 .7706 .9311	1.208723 -0.105668 -1.167296 -0.923354 -0.110126 0.014428 1.925072 1.862132 -0.644409 -1.430688 -2.074807 -1.849666 -0.385217 1.417526 0.153489 -1.197355 -1.338376 -1.338577 -1.338376 -1.338577 -1.338376 -1.338577 -1.338376 -1.338376 -1.338376 -1.338376 -1.338376 -1.338376 -1.338376 -1.338376 -1.338376 -1.338376 -1.338376 -1.338376 -1.338376 -1.338376 -1.338376 -1.338577 -1.338376 -1.338577 -1.338576 -1.338577 -1.338576 -1.338577 -1.338576 -1.338576 -1.338576 -1.338576 -1.338576 -1.338576 -1.338577 -1.338576 -1.338576 -1.338576 -1.338576 -1.338576 -1.338576 -1.338576 -1.338576 -1.338576 -1.338576 -1.338576 -1.338576 -1.338577 -1.338576 -1.338576 -1.338577 -1.338576 -1.338576 -1.338577 -1.338576 -1.338576 -1.338576 -1.338576 -1.338576 -1.338576 -1.338576 -1.338576 -1.338576 -1.338576 -1.338576 -1.338576 -1.338577 -1.338576 -1.3385777 -1.338576 -1.338576 -1.3385776 -1.3385777 -1.338576 -1.	-0.028430 -0.161927 0.481733 -0.414995 0.005569 0.00217 0.207285 -1.213029 0.302965 0.622762 1.426376 -0.308304 0.021877 -0.971065 0.779600 00 1.2623400): 84 82 83 84 85 85 84 85 84 85 85 84 85 85 85 84 85 85 85 85 85 85 85 85 85 85	$\begin{array}{c} 145.2685\\ 267.3857\\ 349.8160\\ 563.8675\\ 832.0384\\ 1016.8289\\ 1108.9520\\ 1234.1039\\ 1323.5230\\ 1419.7006 \end{array}$
C C C C C C C C C H H H H H H H H H H H	1.225893 1.410632 0.343809 -1.005756 -1.808500 -3.030709 0.073591 2.079423 2.814589 0.183558 0.736846 -1.558074 -0.932562 -0.657800 3.551357 3.006202 2.980993 1 constants (G al harmonic from .6519 .5452 .99702 .1732 .1017 .8728 .77616 .7706 .9311 .22566	1.208723 -0.105668 -1.167296 -0.923354 -0.110126 0.014428 1.925072 1.862132 -0.644409 -1.430688 -2.074807 -1.430686 -0.385217 1.417526 0.153499 -1.197355 -1.338376 diz): 3.63613 equencies (cm-1 76.29 220.54 345.49 518.06 787.76 1004.34 1075.04 1207.40 1305.73 1412.27 1463.86	-0.028430 -0.161927 0.481733 -0.414995 0.005569 0.060217 0.207285 -0.047855 -1.213029 0.302965 0.622762 1.426376 -0.308304 0.021877 -0.971065 0.779600 00 1.2623400): 84 82 88 83 84 85 86 83 84 85 86 84 85 86 84 85 86 84 85 86 84 85 86 84 85 86 84 85 86 84 85 86 84 85 86 84 85 86 86 86 86 86 87 86 86 86 86 86 86 86 86 86 86	$\begin{array}{c} 145.2685\\ 267.3857\\ 349.8160\\ 563.8675\\ 832.0384\\ 1016.8289\\ 1108.9520\\ 1234.1039\\ 1323.5230\\ 1419.7006\\ 1485.3120\\ \end{array}$
C C C C C C C C C C H H H H H H H H H H	1.225893 1.410632 0.343809 -1.005756 -1.808500 -3.030709 0.073591 2.079423 2.814589 0.183558 0.736846 -1.5558074 -0.932562 -0.657800 3.551357 3.006202 2.980993 1 constants (G al harmonic fr .6519 .5452 .9970 .9702 .1732 .1017 .8728 .7766 .7706 .9311 .2856	1.208723 -0.105668 -1.167296 -0.923354 -0.110126 0.014428 1.925072 1.862132 -0.644409 -1.430688 -2.074807 -1.430686 -0.385217 1.417526 0.153489 -1.197355 -1.338376 -1.338376 -1.338376 -1.338376 -1.338376 -1.338376 -1.020.54 345.49 518.06 787.76 1004.34 1075.04 1207.40 1305.73 1412.27 1463.86 1503.72	-0.028430 -0.161927 0.481733 -0.414995 0.005569 0.060217 0.207285 -0.047855 -1.213029 0.302965 0.622762 1.426376 -0.308304 0.021877 -0.971065 0.779600 00 1.2623400): 84 82 38 48 58 63 45 77 84 69 43 61	145.2685 267.3857 349.8160 563.8675 832.0384 1016.8289 1108.9520 1234.1039 1323.5230 1419.7006 1485.3120
C C C C C C C C C C C C C C C C C C C	1.225893 1.410632 0.343809 -1.005756 -1.808500 -3.030709 0.073591 2.079423 2.814589 0.183558 0.736846 -1.558074 -0.932562 -0.657800 3.551357 3.006202 2.980993 1 constants (G al harmonic from .6519 .5452 .99702 .1732 .1017 .8728 .77616 .7706 .9311 .22566	1.208723 -0.105668 -1.167296 -0.923354 -0.110126 0.014428 1.925072 1.862132 -0.644409 -1.430688 -2.074807 -1.430686 -0.385217 1.417526 0.153499 -1.197355 -1.338376 diz): 3.63613 equencies (cm-1 76.29 220.54 345.49 518.06 787.76 1004.34 1075.04 1207.40 1305.73 1412.27 1463.86	-0.028430 -0.161927 0.481733 -0.414995 0.005569 0.00217 0.207285 -1.213029 0.302965 0.622762 1.426376 -0.308304 0.021877 -0.971065 0.779600 00 1.2623400): 84 82 83 84 85 85 83 84 85 84 85 84 85 84 85 86 84 85 86 84 86 84 85 86 84 85 86 84 86 86 86 86 86 86 86 86 86 86	$\begin{array}{c} 145.2685\\ 267.3857\\ 349.8160\\ 563.8675\\ 832.0384\\ 1016.8289\\ 1108.9520\\ 1234.1039\\ 1323.5230\\ 1419.7006\\ 1485.3120\\ \end{array}$
C C C C C H H H H H H H H H H H H H H H	1.225893 1.410632 0.343809 -1.005756 -1.808500 -3.030709 0.073591 2.079423 2.814589 0.183558 0.736846 -1.5558074 -0.932562 -0.657800 3.551357 3.006202 2.980993 1 constants (G al harmonic fr .6519 .5452 .9970 .9702 .1732 .1017 .8728 .7766 .77706 .9311 .2856 .8632 .4061 .7320 .4912	1.208723 -0.105668 -1.167296 -0.923354 -0.110126 0.014428 1.925072 1.862132 -0.644409 -1.430688 -2.074807 -1.849666 -0.385217 1.417526 0.153489 -1.197355 -1.338376 -1.338376 -1.338376 -2.2054 -3.63613 -2.2054 -3.63613 -2.2054 -3.63613 -2.2054 -3.63613 -2.2054 -3.63613 -2.2054 -3.63613 -2.2054 -3.63613 -2.2054 -3.63613 -2.2054 -3.63613 -3.2054	-0.028430 -0.161927 0.481733 -0.414995 0.005569 0.060217 0.207285 -1.213029 0.302965 0.622762 1.426376 -0.308304 0.021877 -0.971065 0.779600 00 1.2623400): 84 82 88 48 58 63 45 77 84 69 69 61 96 01 34	145.2685 267.3857 349.8160 563.8675 832.0384 1016.8289 1108.9520 1234.1039 1323.5230 1419.7006 1485.3120 1772.1061 3077.8754

3087.7320 3095.2801 3155.4912 3200.5034 Zero-point correction (Hartree): 0.139977

HOCHCCH3C	H2CH2OO.Zptpc		
E(UM062X/	Aug-CC-pVTZ) (H	Hartree): -421.4	45311898
Electroni	c state : 2-A		
Cartesian	coordinates (A	Angs):	
С	-1.337776	1.167113	0.144008
С	-1.356078	-0.137348	-0.121298
С	-0.086233	-0.827402	-0.549217
С	0.933326	-0.932568	0.592911
0	2.279812	-0.698882	0.113257
0	2.414009	0.523274	-0.297511
0	-0.265061	1.992419	0.069056
Н	-2.225219	1.700550	0.458868

С	-2.610523	-0.947993	0.004703	
Н	-0.305186	-1.817407	-0.945692	
Н	0.390244	-0.264818	-1.356330	
Н	0.747120	-0.187308	1.364677	
Н	0.975110	-1.922479	1.039906	
Н	0.546981	1.524914	-0.173442	
Н	-2.881161	-1.403777	-0.950454	
H	-3.446566 -2.487689	-0.332927 -1.762045	0.334061 0.723351	
	l constants (GH			1.0409300
		quencies (cm-1)		1.0409300
	.9878	75.40		181.5667
	.5113	214.07		295.3972
	.6820	349.58		401.9228
527	. 4069	567.36	44	592.9057
606	.8148	804.71	00	871.8093
930	.0972	964.89	76	1014.9382
	.8493	1073.47		1075.2889
	.6918	1213.19		1246.7772
	.4881	1302.61		1325.8487
	.4561	1398.80		1406.8098
	.7255	1482.51		1494.0460
	.4373 .6950	1508.80 3059.08		1762.0564 3090.0887
	.2097	3121.80		3137.0446
	.2918	3210.15		3747.9121
		(artree): 0.140		011110121
1				
		IOCHCCH3CH2CH2O		
		Hartree): -420		
		tree): -420.74	780200	
	iagnostic: 0.0		50600	
		ree): -420.689 ree): -420.727		
		tree): -420.70		
		tree): -420.74		
		tree): -419.15		
		ree): -419.135		
		artree): -421.4		
Electroni	c state : 2-A			
Cartesian	coordinates (A			
С		1.261185	-0.046634	
C	-1.014997	0.183361	0.288575	
C	-0.363531	-0.892676 -1.572693	1.084760	
C D	0.671914 1.553838	-0.605444	0.150479 -0.371589	
0	0.868505	0.186239	-1.267089	
Ö	0.726247	1.683063	0.817033	
Н	-0.561307	1.977356	-0.789752	
С	-2.230068	-0.138468	-0.510283	
Н	0.163980	-0.494518	1.949035	
Н	-1.084801	-1.640822	1.415571	
Н	1.293669	-2.278879	0.700038	
Н	0.165493	-2.081734	-0.672729	
H H	1.456220	2.067705	0.320778	
н	-2.071248	-1.044599	-1.103181	
н	-2.493173 -3.084554	0.669297 -0.328926	-1.190938 0.142964	
	l constants (GH			1.6981700
		quencies (cm-1)		110001100
	.7865	138.56		158.4735
	. 2502	238.62		275.5832
	.6091	378.71	76	434.5920
	.6917	493.61		596.9295
	.7035	804.22		874.7583
	.7996	979.40		996.0024
	.2363	1035.34		1071.6900
	.2220 .7452	1187.93 1263.30		1218.4413
	.9079	1364.10		1313.8985 1396.5419
	.4615	1474.05		1476.2740
	.8078	1494.48		1580.6759
	.2683	3061.86		3082.5547
	.4816	3128.03		3140.5013
	.2336	3165.69	29	3852.5523
Zero-noin	t correction (H	artree): 0.138	936	
Dero poin				

TS.HOCHCCH3CH2CH2OO.cycHOCHCCH3CH2CH2OO.Zp

E(CCSD(T)/Aug-CC-pVTZ) (Hartree): -420.82459295 E(CCSD/Aug-CC-pVTZ) (Hartree): -420.74901814 T1 diagnostic: 0.026545 E(MP2/Aug-CC-pVTZ) (Hartree): -420.69314458 E(MP2/Aug-CC-pVTZ) (Hartree): -420.7006351 E(PMP2/Aug-CC-pVTZ) (Hartree): -420.71010883 E(PMP3/Aug-CC-pVTZ) (Hartree): -420.74269577 E(PUHF/Aug-CC-pVTZ) (Hartree): -419.15379424 E(UHF/Aug-CC-pVTZ) (Hartree): -419.15379424 E(UHF/Aug-CC-pVTZ) (Hartree): -421.42980062 Electronic state : 2-A Cartesian coordinates (Angs):

 $\mathbf{270}$

C 0.264881 1.272855 -0.006594 C 1.007221 0.142346 -0.318909 C 0.312532 -0.947264 -1.060958 C -0.752561 1.742482 0.318909 O -0.752451 1.742482 0.416411 O -0.751392 0.238666 1.299738 O -0.752451 1.742482 -0.753344 H 0.699749 2.032966 0.632045 C 2.234549 -0.182746 0.460105 H -0.185913 -0.568288 -1.954860 H 1.007489 -1.731098 -1.3602977 H -0.278491 -2.076997 0.713862 H -1.439278 -2.204613 -0.639172 H -0.278491 -2.076997 0.713862 H -1.439278 -2.204613 -0.639172 H -0.278491 -2.076997 0.713862 H -1.441245 1.040399 -0.847075 H 2.049751 -1.019782 1.140764 H 2.049751 -1.019782 1.140764 H 3.046561 -0.481714 -0.206128 Rotational constant GHz): 2.5474400 2.2040800 1.7088700 Yibrational harmonic frequencies (cm-1): i589.2412 148.4698 166.7360 186.3656 2244.1548 319.1700 376.0619 425.6069 442.8246 467.7017 500.0235 595.2848 466.7367 881.5022 903.5041 973.4984 995.6179 1005.8630 1031.3427 1069.6499 1007.5617 1184.2861 1214.3732 1240.3860 1369.4256 1399.6655 1416.7420 1475.8834 1481.4894 1487.0234 1499.0715 1554.8259 3035.0817 3069.2795 3071.9588 3088.6041 3120.4220 3135.5229 3141.8760 3197.3187 3731.1289 2ero-point correction (Hartree): 0.139182 TS.H0CHCCH3CH2CH200.1-6Hshift.a.2C CTMOM2X/Aug-CC-PVTZ) (Hartree): -421.41388538 Electronic state : 2-A CTMM2X/Aug-CC-PVTZ) (Hartree): -0.43474 H -1.081665 1.382104 -0.240421 C -0.08042 1.598713 0.548536 C -1.10227 -1.286597 -0.09729 C 0.035660 -0.943160 0.07739 C 0.035660 -0.943160 0.07739 C 0.035660 -0.94316 0.77530 H -0.637455 -0.52068 1.46536 H 0.370454 2.537415 0.253653 C 1.930202 0.689202 -0.211669 0 2.178092 -0.520931 -0.504677 H 2.344672 1.445286 -0.502068 H -0.79005 -1.73300 -1.147986 H -0.370454 2.537415 0.253653 C 1.930202 0.689202 -0.211669 H -0.260605 -0.221483 1.807747 H 2.344672 1.445286 -0.502068 H -0.79099 H -0.267799 Rotational constants (Hg2): 3.565300 1.3311700 1.1265500 1320.4967 779 -1.13656340 1.29779 Rotational constants (Kg2): 3.565300 1.3311700 1.1265500 1326.4466 1223.3923 1.283.2037 1326.0488 142					
C 1.007221 0.142348 -0.318909 C 0.312532 -0.947264 -1.060958 C -0.752520 -1.543270 -0.111180 0 -1.643094 -0.494526 0.416411 0 -0.753451 1.742482 -0.753384 H 0.698749 2.032966 0.632045 C 2.234649 -0.182764 0.460105 H -0.185913 -0.668288 -1.954880 H 1.007499 -1.731098 -1.362977 H -1.433278 -2.204613 -0.6639172 H -0.278491 -2.076997 0.713862 H 3.046541 -0.481714 -0.206128 Rotational constants (GR2): 2.547400 2.2040800 1.7088700 Vibrational harmonic frequencies (cm-1): i589.2412 148.4698 166.7360 186.3656 224.1548 319.1700 376.0619 425.6069 442.8246 467.7017 500.0325 555.2845 635.0796 735.4367 881.5022 903.5541 973.4984 999.5179 1005.8630 1031.3427 1066.4642 H 3.046541 242.6069 442.8246 467.7017 500.0325 555.2845 635.0796 735.4367 881.5022 903.5541 973.4984 999.5179 1005.8630 1031.3427 1066.4639 1073.5617 1184.2861 1214.3732 1262.1894 1269.6616 1312.832 1340.3680 1369.4256 1385.465 1346.7420 1475.834 1481.4894 1447.0234 1449.0715 1545.4257 3035.0617 3069.2795 3071.3588 3088.6041 3120.4220 3135.5229 3141.8760 3197.3167 3731.1289 Zero-point correction (Hartree): 0.139182 TS.HOCHCCH3CH2CH2D0.1-6Hshift.a.ZC TS.HOCHCCH3CH	с	0 264881	1 272855	-0.006594	
C 0.312532 -0.947264 -1.060958 C -0.752580 -1.543270 -0.111180 0 -1.543094 -0.494526 0.416411 0 -0.752461 1.742452 -0.753344 H 0.699749 2.032966 0.632045 C 2.234549 -0.182746 0.460105 H -0.185913 -0.565238 -1.954860 H 1.007499 -1.731098 -1.362977 H -0.778491 -2.076997 0.713862 H -1.439278 -2.204613 -0.639172 H -0.778491 -2.076997 0.713862 H -1.439278 -2.204613 -0.639172 H -0.778491 -2.076997 0.713862 H -1.414245 1.040369 -0.847075 H 2.049751 -1.013782 1.140764 H 3.046541 -0.481714 -0.206128 Rotational constant (GHz): 2.5474400 2.2040800 1.7088700 Yibrational harmonic frequencies (cm-1): 1559.2412 148.4698 166.7360 186.3656 2244.1548 319.1700 736.0619 425.6069 442.8246 467.7017 500.0235 595.2845 636.0796 795.4367 881.5022 903.5941 973.4984 998.5179 1005.6830 1031.3427 1066.6499 1003.680 1369.4256 1395.9655 1416.7420 1475.8334 1481.4894 1487.0234 1499.715 1554.4259 3035.0617 3069.2795 3071.9588 3088.6041 3120.4220 3135.5229 3141.8760 3137.3187 3731.1289 Zero-point correction (Hartree): 0.139182 TS.H0CHCCH3CH2CH200.1-6Hshift.a.Zc TC.CUMO22X/Aug-CC-pVT2) (Hartree): -421.41388538 Electronic state: 2-A Cartesian coordinates (Angs): 0 -1.953200 0.709729 -0.843874 H -1.081665 1.382104 -0.240421 H -0.639485 1.655303 1.485836 Electronic state: 2-A Cartesian coordinates (Angs): 0 -1.953200 0.709729 -0.843874 H -1.081665 1.382104 -0.240421 H -0.639485 1.655303 1.485836 Electronic state: 2-A Cartesian coordinates (Angs): 0 -0.726041 0.401034 0.371658 C -1.110227 -1.286587 -0.097239 C 0.033660 -0.903716 0.7775320 H -0.637485 1.655303 1.485836 H 0.370492 0.489202 -0.211689 0 2.779922 -0.520931 -0.5045777 H 2.344672 1.445266 -0.502068 H -0.637485 1.655303 1.485836 H 0.370495 -1.733092 0.760909 H -0.632768 2.022743 1.807747 H 2.39131 -1.377320 -1.147986 H 0.79005 5.173102 5.22740 348.6658 402.9211 444.6438 252.2949 254.3888 295.2003 348.6658 402.9211 444.6438 252.2949 254.3888 295.2003 348.6658 402.9211 448.64897 142.4588 252.2949 254.3888 295.2003 348.6658 402.92					
C -0.752520 -1.543270 -0.111180 0 -1.543094 -0.494526 0.416411 0 -0.752451 1.742482 -0.753384 H 0.698749 2.032960 0.632045 C 2.234549 -0.182764 0.460105 H -0.185913 -0.56228 -1.954860 H 1.007499 -1.731096 -1.362977 H 1.439276 -2.204613 -0.6839172 H -0.277491 -2.076997 0.713862 H -0.277491 -2.076997 0.713862 H -0.277491 -2.076997 0.713862 H -0.277491 -2.076997 0.713862 H 2.570915 0.664760 1.054642 H 3.046541 -0.481714 -0.206128 Rotational constants (GHz): 2.5474400 2.2040800 'Librational harmonic frequencies (c=1): 1589.2412 148.4698 166.7360 1866.3656 244.1548 19.1700 376.0619 425.6069 442.2246 467.7017 500.0235 595.2845 636.0796 795.4357 881.8022 903.5941 973.4984 996.517 1005.8630 1031.3427 1066.4649 1073.5617 1184.2861 1214.3722 1262.1894 1269.6616 1312.4327 1065.4630 1031.3427 1068.4499 1073.5617 1184.2861 1214.3732 1262.1894 1269.6616 1312.4332 1340.3680 1369.4256 1395.6439 1353.5021 1369.4256 1395.6439 1467.7021 4175.8834 1481.4894 1487.0234 1499.0715 1554.8259 3035.0817 3069.2795 3071.8683 1364.3120.4220 3135.5229 3141.8760 3197.3187 3731.1289 Zero-point correction (Hartree): 0.139182 TS.HOHCC13CH2CH200.1-6Hshift.a.2C TS.HOHCC13CH2CH200.1-6Hshi					
$ \begin{array}{cccccc} 0 & -1.643094 & -0.494526 & 0.416411 \\ 0 & -0.761392 & 0.238666 & 1.296738 \\ 0 & -0.752451 & 1.742482 & -0.753344 \\ H & 0.699749 & 2.032966 & 0.632045 \\ C & 2.234549 & -0.182764 & 0.460105 \\ H & -0.185913 & -0.568238 & -1.954860 \\ H & 1.007489 & -1.731096 & -1.362977 \\ H & -0.277491 & -2.07697 & 0.713862 \\ H & -1.414245 & 1.040369 & -0.847075 \\ H & 2.049751 & -1.019782 & 1.140764 \\ H & 2.049751 & -1.019782 & 1.140764 \\ H & 3.046541 & -0.481714 & -0.206128 \\ Rotational constants (GR12) : 2.5474400 & 2.2040800 \\ Yibrational harmonic frequencies (cm-1): \\ i E89.242 & 1.644.698 & 166.7360 \\ 186.3656 & 244.1548 & 319.1700 \\ 376.0619 & 425.6069 & 442.8246 \\ 647.7017 & 500.0235 & 5594.285 \\ 636.0796 & 795.4367 & 881.5022 \\ 903.5941 & 973.4984 & 995.5179 \\ 1005.8630 & 1031.3427 & 1069.6499 \\ 1073.5617 & 1184.2861 & 1214.3722 \\ 1262.1894 & 1269.6616 & 1312.932 \\ 140.3680 & 1369.4256 & 1395.9655 \\ 3146.7420 & 1475.8834 & 1481.4894 \\ 1487.0234 & 1499.0715 & 1554.3259 \\ 3035.0617 & 3069.2795 & 3077.1958 \\ 3035.0617 & 3069.2795 & 3077.19588 \\ 3088.6041 & 3120.4220 & 3135.5229 \\ 3141.8760 & 3197.3187 & 3731.1289 \\ 3035.0617 & 3069.2795 & 3077.19588 \\ 3088.6041 & 3120.4220 & 3135.529 \\ 3141.876 & 3197.3187 & 3731.1289 \\ 22ro-point correction (Hartree): -0.139182 \\ TS.HOCHCCH3CH2CH200.1-6Hshift.a.2C \\$					
0 -0.761392 0.238666 1.298738 0 -0.752451 1.742482 -0.753344 H 0.699749 2.032966 0.632045 C 2.234549 -0.182764 0.460105 H -0.185913 -0.56828 -1.954360 H 1.007489 -1.731098 -1.362977 H -1.439278 -2.204613 -0.639172 H -0.278491 -2.076997 0.713862 H -0.278491 -2.076997 0.713862 H -0.278491 -2.076997 0.713862 H 2.049751 -1.019782 1.140764 H 2.049751 -0.64766 1.056422 H 3.046541 -0.481714 -0.206128 Rotational constants (GRz): 2.5474400 2.2040800 1.7088700 Vibrational harmonic frequencies (cm-1): i559.2412 148.4698 166.7360 186.3656 244.1548 319.1700 376.0619 425.6069 442.8246 467.7017 500.0235 595.2845 636.0796 795.4367 881.5022 903.5941 973.4984 995.5179 1005.8630 1031.3427 1068.4499 1073.5617 1184.2861 1214.3732 1262.1994 1269.6616 1312.9322 1340.3680 1369.4256 1385.6654 239.1567 3035.041 3120.4220 3135.5229 3035.041 3120.4220 3135.5229 3035.041 3120.4220 3135.5229 3035.041 3120.4220 3135.5229 3035.041 3120.4220 3135.5229 3035.047 3069.2795 3071.9588 3088.6041 3120.4220 3135.5229 3134.8760 0.709729 -0.843874 H -1.081665 1.382104 -0.240421 C -0.083042 1.598713 0.548536 C -1.10227 -1.286587 -0.09729 3731.1289 Zero-point correction (Hartree): -0.139182 TS.HOCKCC3CH2CH200.1-6Hshift.a.2c 					
0 -0.752451 1.742482 -0.753384 H 0.689749 2.032966 0.632045 C 2.234549 -0.182764 0.460105 H -0.185913 -0.568286 -1.954860 H 1.007489 -1.731098 -1.962977 H -1.414245 1.040369 -0.847775 H -0.277491 -2.076997 0.713862 H 1.04724 1.040369 -0.847075 H 2.079715 0.664760 1.054642 H 2.570915 0.664760 1.054642 H 3.046541 -0.81714 -0.206128 Rotational constants (GHz): 2.5474400 2.2040800 1.7088700 Vibrational constants (GHz): 2.5474400 2.2040800 1.7088700 Vibrational constants (GHz): 2.5474400 2.2040800 1.7088700 903.5561 1.973.4984 998.5179 1005.8630 1031.3427 1066.6499 1073.5617 1184.2861 1214.3732 1262.1894 1269.6616 1312.8932 1340.3860 1369.4256 1395.9655 1416.7420 1475.8334 1481.8494 1487.0234 1499.0715 1554.8259 3035.0817 3069.2795 3071.9588 3088.6041 3120.4220 3135.5229 3141.8760 3197.3187 3731.1289 2ero-point correction (Hartree): -0.139182 TS.H0CHCCH3CH2CH200.1-6Hshift.a.2C TES.H0CHCCH3CH2CH200.1-6Hshift.a.2C TS.H0CHCCH3CH2CH200.1-6Hshift.a.2C TS.H0CHCCH3CH2CH200.1-6Hshift.a.2C TS.H0CHCCH3CH2CH200.1-6Hshift.a.2C TS.H0CHCCH3CH2CH200.1-6Hshift.a.2C TS.H0CHCCH3CH2CH200.1-6Hshift.a.2C TS.H0CHCCH3CH2CH200.1-6Hshift.a.2C TS.H0CHCCH3CH2CH200.1-6Hshift.a.2C TS.H0CHCCH3CH2CH200.1-6Hshift.a.2C TS.H0CHCCH3CH2CH200.1-6Hshift.a.2C TS.H0CHCCH3CH2CH200.1-6Hshift.a.2C TS.H0CHCCH3CH2CH200.1-6Hshift.a.2C TS.H0CHCCH3CH2CH200.1-6Hshift.a.2C TS.H0CHCCH3CH2CH200.1-6Hshift.a.2C TS.H0CHCCH3CH2CH200.1-6Hshift.a.2C TS.H0CHCCH3CH22H200.1-6Hshift.a.2C TS.H0CHCCH3CH22H200.1-6Hshift.a.2C TS.H0CHCCH3CH22H200.1-6Hshift.a.2C TS.H0CHCCH3CH22H200.1-6Hshift.a.2C TS.H0CHCCH3CH22H200.1-6Hshift.a.2C TS.H0CHCCH3CH22H200.1-6Hshift.a.2C TS.H0CHCCH3CH22H200.1-6Hshift.a.2C TS.H0CHCCH3CH22H200.1-6Hshift.a.2C TS.H0CHCCH3CH22H200.1-6Hshift.a.2C TS.H0CHCCH3CH22H200.1-6Hshift.a.2C TS.H0CHCCH3CH22H200.1-6Hshift.a.2C TS.H0CHCCH3CH22H200.1-6Hshift.a.2C TS.H0CHCCH3CH22H200.1-6Hshift.a.2C TS.H0C					
H 0.682749 2.032966 0.632045 C 2.234549 -0.182764 0.460105 H -1.097489 -1.362977 H -1.439278 -2.204613 -0.639172 H -0.1734691 -2.076997 0.713862 H -1.414245 1.040369 -0.847075 H 2.049751 -1.019782 1.40764 H 2.570915 0.664760 1.054642 H 3.046541 -0.481714 -0.205128 Rotational Larmonic frequencies (cm-1): 1589.2412 144.4698 166.7360 1585.2412 144.4693 166.7360 319.170 376.0619 425.6069 442.8246 467.7017 500.0235 558.2845 636.0796 795.4367 881.8022 903.5941 973.4984 995.5179 1005.8630 1031.3427 1069.6499 1073.5617 1184.2861 1218.9322 1262.1894 1269.6616 1312.8932 1360.230 1.399.4755 3071.958 3035.0817 3069.2795 30					
C 2.234549 -0.182764 0.460105 H -0.185913 -0.568288 -1.954860 H 1.007489 -1.731089 -1.362977 H -1.439278 -2.204613 -0.639172 H -0.278491 -2.07697 0.713862 H -1.414245 1.040369 -0.447075 H 2.579015 0.664760 1.054642 H 3.046541 -0.481714 -0.206128 Rotational constants (GHz): 2.5474400 2.2040800 1.7088700 Vibrational harmonic frequencies (cm-1): i559.2412 148.4698 166.7360 136.3656 244.1548 319.1700 376.0619 425.6069 442.8246 467.7017 500.0235 595.2845 636.0796 795.4367 881.5022 903.5941 973.4994 995.5179 1005.8630 1031.3427 1069.6449 1073.5617 1184.2861 1214.3732 1262.1894 1269.6616 1312.8932 1340.3680 1369.4256 1326.995.537 1360.3680 1369.4256 1326.995.537 3035.0817 3069.2795 3071.9588 3088.6041 3120.4220 3135.5229 3141.8760 3197.3187 373.1289 Zero-point correction (Hartree): -421.4138538 Electronic state : 2-A Cartesian coordinates (Angs): 0 -1.953200 0.709729 -0.843874 H -1.081665 1.382104 -0.240421 C -0.088042 1.598713 0.548536 Electronic state : 2-A Cartesian coordinates (Angs): 0 -1.953200 0.709729 -0.843874 H -1.081665 1.382104 -0.240421 C -0.083642 1.598713 0.548536 Electronic correction (Hartree): 0.139182 TS.HOCHCCH3CH2CH200.1-6Hshift.a.2C 					
H -0.185913 -0.568288 -1.554860 H 1.007489 -1.731088 -1.362977 H -1.439278 -2.204613 -0.639172 H -0.278491 -2.076997 0.713862 H -1.414245 1.040369 -0.847075 H 2.049751 -1.019782 1.140764 H 2.649751 -0.684760 1.054642 H 3.046541 -0.481714 -0.206128 Rotational constants (GH2): 2.5474400 2.2040800 1.7088700 Vibrational harmonic frequencies (cm-1): ib599.2412 148.4698 166.7360 376.0619 425.6069 442.8246 467.7017 500.0235 556.2845 636.0796 795.4367 881.5022 903.5941 973.4984 995.5179 1005.8630 1031.3427 1069.6499 1073.5617 1184.2861 1214.3732 1262.1894 1269.6616 1312.8932 1340.3680 1369.4256 1369.4656 1340.3680 1369.4256 1365.4655 1416.7420 1475.8834 1481.4894 1487.0234 1499.0715 1554.8259 3035.0817 3069.2795 3071.9588 3088.6041 3120.4220 3135.5229 3141.8760 3197.3187 3731.1289 Zero-point correction (Hartree): -421.41388538 Electronic state : 2-A Cartesian coordinates (Angs): 0 -1.953200 0.709729 -0.843874 H -1.081665 1.382104 -0.240421 C -0.088042 1.598713 0.548536 0 -2.176009 -0.349107 0.009137 C 0.083660 -0.03718 0.775320 H -0.639485 1.655303 1.48538 Electronic state : 2-4 Cartesian coordinates (Angs): 0 -2.176009 -0.349107 0.009137 C 0.083660 -0.03718 0.775320 H -0.639485 1.655303 1.48583 H 0.370484 2.537415 0.253553 C -1.110227 -1.286587 -0.097239 C 0.083660 -0.03718 0.775320 H -0.639485 1.655303 1.485836 H 0.370484 2.537415 0.253553 C 1.1930220 0.489202 -0.211689 0 2.779922 -0.520931 -0.504577 H 2.34677 73.3864 144.2458 252.2448 264.3888 295.603 348.6658 4022.9211 446.3422 498.5905 550.7781 530.7781 530.77832 H -0.239485 42.028777 H 2.34677 73.3864 144.2458 252.2448 264.3888 295.603 348.6658 4022.9211 446.3422 498.5905 550.7781 530.7781 530.7773 H 2.34677 73.3864 144.2458 252.2448 264.3888 295.603 348.6658 4022.9211 446.3422 498.5905 550.7781 550.7781 12099.6467 73.3864 1421.0353 1.461.7722 1014.4730 1019.6854 1.050.7670 1305.9488 1421.0353 1461.7722 1480.6497 14499.5087 1522.7000 1708.9601 3049.8736 3067.4355 3097.7423 3096.8544 3127.7348 3191.0					
H 1.007489 -1.731098 -1.362977 H -1.439278 -2.204613 -0.639172 H -0.278491 -2.076997 0.713862 H -1.414245 1.040369 -0.847075 H 2.049751 -1.019782 1.140764 H 2.570915 0.664760 1.054642 H 3.046541 -0.481714 -0.206123 Rotational constants (GHz): 2.5474400 2.2040800 1.7088700 Vibrational harmonic frequencies (cm-1): i539.2412 148.4698 166.7360 186.3656 244.1548 319.1700 376.0619 425.6069 442.8246 467.7017 500.0235 595.2845 636.0796 735.4367 881.5022 903.5941 973.4984 995.5179 1005.8630 1031.3427 1069.6499 1073.5617 1184.2861 1214.3732 1262.1894 1269.6616 1312.9322 1340.3680 1369.4256 1395.9655 1416.7420 1475.8834 1481.4894 1487.0234 1499.0715 1554.8259 3088.6041 3120.4220 3135.5229 3141.8760 3197.3187 3731.1289 Zero-point correction (Hartree): 0.139182 TS.HOCHCCH3CH2CH2OL.1-6Hshift.a.Zc 					
$ \begin{array}{cccccccccccccccccccccccccccccccccccc$					
H -0.278491 -2.076997 0.713862 H -1.414245 1.040369 -0.847075 H 2.049751 -1.019782 1.140764 H 2.049751 -0.664760 1.054642 H 3.046541 -0.431714 -0.205128 Rotational constants (GH2): 2.5474400 2.2040800 1.7088700 Vibrational harmonic frequencies (cm-1): 1589.2412 148.4698 166.7360 1366.3656 244.1548 319.1700 376.619 442.5246 467.7017 500.0235 555.2845 555.2845 636.0796 795.4367 881.5022 903.5941 973.4984 995.5179 1005.8630 1031.3427 1069.6499 11214.3732 1242.3246 1343.95655 1416.7420 1475.8334 1481.4894 1487.0234 1499.0715 1554.8259 3035.0817 3069.2795 3071.9588 3071.9588 3071.9588 3071.9588 20000 1.708173 1373.1289 373.1289 373.1289 20011 correction (Hartree): -421.41388538 Electronic state : 2-A 2					
H -1.412245 1.040369 -0.447075 H 2.049751 -1.019782 1.140764 H 3.046541 -0.481714 -0.206128 Rotational constants (GR2): 2.5474400 2.2040800 1.7088700 Vibrational harmonic frequencies (cm-1): i589.2412 148.4698 166.7360 376.0619 425.6069 442.8246 467.7017 500.0235 555.2845 636.0796 795.4367 881.8022 903.5941 973.4984 995.5179 1005.8630 1031.3427 1069.6499 1073.5617 1184.2861 1214.3732 1262.1894 1269.6616 1312.8932 1340.3680 1369.4256 1395.9655 1416.7420 1475.8834 1481.4894 1487.0234 1499.0715 1554.8259 3035.0817 3069.2795 3071.9588 3088.6041 3120.4220 3135.5229 3141.8760 3197.3187 3731.1289 Zero-point correction (Hartree): 0.139182 TS.H0CHCCH3CH2CH200.1-6Hshift.a.Zc 					
H 2.04751 -1.019782 1.140764 H 2.570915 0.664760 1.0564421 H 3.046541 -0.481714 -0.205128 Rotational constants (GHz): 2.5474400 2.2040800 1.708700 Vibrational harmonic frequencies (cm-1): 1589.2412 148.4698 166.7360 136.3656 244.1548 319.1700 376.0619 425.6069 442.8246 467.7017 500.0235 555.2845 636.0796 795.4367 881.6022 903.5941 973.4994 995.5179 1005.8630 1031.3427 1069.6499 1073.5617 1184.2861 1214.3732 1262.1894 1269.6616 1312.9322 1340.3680 1369.2795 3017.9588 3035.0817 3069.2795 3017.9588 3048.6041 3120.4220 3135.5229 3041.8760 3197.3187 3731.1289 Zero-point correction (Hartree): -0.139182 731.1289 Cartesian coordinates (Angs): -0.24421 -0.24421 C -0.083045 -0.654856 -0.97723 </td <td></td> <td></td> <td></td> <td></td> <td></td>					
$ \begin{array}{cccccc} H & 2.570915 & 0.664760 & 1.054642 \\ H & 3.046541 & -0.481714 & -0.206128 \\ \hline \\ \begin{tabular}{lllllllllllllllllllllllllllllllllll$					
H 3.046541 -0.481714 -0.206128 Rotational constants (GHz): 2.5474400 2.2040800 1.7088700 Vibrational harmonic frequencies (cm-1): 168.3656 244.1548 319.1700 376.0619 425.6069 442.8246 467.7017 500.0235 555.2845 636.0796 795.4367 881.5022 903.5941 973.4984 995.5179 1005.8630 1031.3427 1069.6499 1073.5617 1184.2861 1214.3732 1262.1894 1269.6616 1312.9325 1340.3680 1369.4256 1355.654 1416.7420 1475.8834 1481.4894 1487.0234 1499.0715 1554.8259 3088.6041 3120.4220 3155.5229 3141.8760 3197.3187 3731.1289 Zero-point correction (Hartree): -0.139182 731.1289 Cartesian cordinates (Angs): 0 -1.953200 0.709729 -0.843874 H -1.081665 1.382104 -0.240421 C C -0.080421 1.598713 0.548536 0 <t< td=""><td></td><td></td><td></td><td></td><td></td></t<>					
Rotational constants (CHE): 2.547400 2.2040800 1.7088700 Vibrational harmonic frequencies (cm-1): 1589.2412 148.4698 166.7360 186.3656 244.1548 319.1700 376.0619 425.6069 442.8204 467.7017 500.0235 595.2845 636.0796 795.4367 881.5029 903.5941 973.4984 995.5179 1005.8630 1031.3427 1069.6499 1073.5617 1184.2861 1214.3732 1262.1894 1269.6616 1312.8932 1340.3680 1369.4256 1395.8655 1416.7420 1475.8834 1481.495.8615 1416.7420 1475.8834 1481.495.8615 1416.7420 1475.8834 1481.495.8615 1416.7420 1475.8834 1481.495.8655 1416.7420 1475.8834 1481.495.8655 1416.7420 1475.8834 1481.495.8655 1416.7420 1475.8834 1481.495.8655 1416.7420 1475.8834 1481.495.8655 1416.7420 1475.8834 1481.495.8655 1416.7420 1475.8834 1481.495.8755 3035.0817 3069.2795 3071.9588 3038.8041 3120.4220 3135.5229 3141.8760 3197.3187 3731.1289 Zero-point correction (Hartree): 0.139182 TS.HOCHCCH3CH2CH200.1-6Hshift.a.Zc TS.HOCHCCH3CH2CH200.1-6Hshift.a.Zc TS.HOCHCCH3CH2CH200.1-6Hshift.a.Zc TS.HOCHCCH3CH2CH200.1-6Hshift.a.Zc TS.HOCHCCH3CH2CH200.1-6Hshift.a.Zc TS.HOCHCCH3CH2CH200.1-6Hshift.a.Zc TS.HOCHCCH3CH2CH200.1-6Hshift.a.Zc TS.HOCHCCH3CH2CH200.1-6Hshift.a.Zc TS.HOCHCCH3CH2CH200.1-6Hshift.a.Zc TS.HOCHCCH3CH2CH200.1-6Hshift.a.Zc TS.HOCHCCH3CH2CH200.1-6Hshift.a.Zc TS.HOCHCCH3CH2CH200.1-6Hshift.a.Zc TS.HOCHCCH3CH2CH200.1-6Hshift.a.Zc TS.HOCHCCH3CH2CH200.1-6Hshift.a.Zc TS.HOCHCCH3CH2CH200.0.1-6Hshift.a.Zc TS.HOCHCCH3CH2CH200.0.1-6Hshift.a.Zc TS.HOCHCCH3CH2CH200.0.1-6Hshift.a.Zc TS.HOCHCCH3CH2CH200.0.709729 -0.843874 H -0.850465 1.55033 1.48536 C -1.110227 -1.286587 -0.097239 C 0.083466 -0.903718 0.775320 H -0.639455 1.655303 1.48536 H 0.370484 2.537415 0.253653 C 1.930202 0.489202 -0.211669 0 2.779922 -0.520931 -0.504577 H 2.391381 -1.367862 -0.267779 Rotational constants (GH2): 3.5653900 H -0.266065 -0.221483 1.807747 H 2.391381 -1.367842 -0.267779 Rotational constants (GH2): 3.5653903 1.3311700 1.1269500 Vibrational harmonic frequencies (cm-1): 12089.6467 73.3864 144.2458 252.2848 254.3888 295.563 3			-0 481714	-0.206128	
Vibrational harmonic frequencies (cm-1): i589.2412 148.4698 166.7360 186.3656 244.1548 319.1700 376.0619 425.6069 422.8246 467.7017 500.0235 555.2845 636.0796 795.4367 881.5022 903.5941 973.4984 995.517 1005.8630 1031.3427 1069.694 1262.1894 1269.6616 1312.8932 1263.0630 1369.4266 1395.9655 1416.7420 1475.8834 1481.4894 1487.0234 1499.0715 1554.829 3035.0817 3069.2795 3071.9588 3088.6041 3120.4220 3135.5229 3141.8760 3197.3187 3731.1289 Zero-point correction (Hartree): -0.139182 TS.HOCHCCH3CH2CH200.1-6Hshift.a.Zc Correction cordinates (Angs): 0 -1.953200 0.70972 -0.843874 0 -1.953200 0.709729 -0.843874 14 C -0.08042 1.599713 0.545536 0 <t< td=""><td></td><td></td><td></td><td></td><td>1 7088700</td></t<>					1 7088700
$\begin{array}{cccccccccccccccccccccccccccccccccccc$					1.7000700
186.3656244.1548319.1700376.0619425.6069442.82464467.7017500.0235595.2845636.0796795.4367881.5022903.5941973.4984995.5171005.86301031.34271069.64991073.56171184.28611214.37321262.18941269.66161312.89321340.36601369.42561335.96551416.74201475.88341481.48941487.02341499.07151554.82593035.08173069.27953071.95883088.60413120.42203135.52293141.87603197.31873731.1289Zero-point correction (Hartree): 0.139182 TS.HOCHCCH3CH2CH200.1-6Hshift.a.ZcCurtesian coordinates (Angs):0-1.953200 0.709729 -0.843874 H-1.0816651.382104 -0.240421 C 0.083660 -0.903718 0.775320 C 0.083660 -0.903718 0.775320 C 0.639485 1.65533 1.485836 H 0.370464 2.537415 0.253653 C 1.930202 0.489202 -0.211689 0 2.779922 -0.520931 -0.504577 H 2.344672 1.445266 -0.502068 H -0.36045 -0.87424 0.267779 Rotational constants (CH2): 3.565300 1.3311700 1.1269500 Vibrational harmonic frequencies (cm-1): 1203.6467 144.2458 252.2					166 7260
376.0619 425.6069 442.8246 467.7017 500.0235 595.2845 636.0796 795.4367 81.5022 903.5941 973.4984 995.5179 1005.8630 1031.3427 1069.6499 1073.5517 1184.2861 1214.3732 1262.1894 1269.6616 1312.8332 1340.3680 1369.4256 1395.9655 1416.7420 1475.8834 1481.4894 1487.0234 1499.0715 1554.8259 3035.0817 3069.2795 3071.9588 3088.6041 3120.4220 3135.5229 3141.8760 3197.3187 3731.1289 Zero-point correction (Hartree): -0.139182 -0.843874 H -1.051625 1.382104 -0.843874 H -1.05465 1.382104 -0.843874 H -1.0665 1.382104 -0.843874 H -1.0665 1.382104 -0.843874 C -0.86802 -0.50913 0.548536 D -2.176009 -0.240421 C C 0.083660 -0.903718					
467.7017 500.0235 595.2843 636.0796 795.4367 881.5022 903.5941 973.4984 995.5179 1005.8630 1031.3427 1069.6499 1073.5617 1184.2861 1214.3732 1262.1894 1269.6616 1312.8322 1340.3680 1369.4256 1335.9655 1416.7420 1475.8834 1481.4894 1487.0234 1499.0715 1554.8259 3038.6041 3120.4220 3135.5229 3141.8760 3197.3187 3731.1289 Zero-point correction (Hartree): -421.41388538 Electronic state: : 2-A Cartesian coordinates (Angs): 0 -1.953200 0.709729 -0.843874 H -1.081665 1.382104 -0.240421 C C -0.08042 1.598713 0.548536 0 D -1.110227 -1.286587 -0.097239 C C 0.033660 -0.903718 0.775320 H 0.370484 2.537415 0.253653					
636.0796 795.4367 881.5022 903.5941 973.4984 995.517 1005.8630 1031.3427 1069.6499 1073.5617 1184.2861 1214.3732 1262.1894 1269.6616 1312.8932 1340.3680 1369.4256 1395.9655 1416.7420 1475.8834 1481.4894 1487.0234 1499.0715 1554.8259 3035.0817 3069.2795 3071.9588 3088.6041 3120.4220 3135.5229 3141.8760 3197.3187 3731.1289 Zero-point correction (Hartree): -0.139182					
903.5941 973.4984 995.517 1005.8630 1031.3427 1069.6499 1073.5617 1184.2861 1214.3732 1262.1894 1269.6616 1312.8932 1340.3680 1369.4256 1395.9655 1416.7420 1475.8834 1481.4894 1487.0234 1499.0715 1554.8259 3038.0817 3069.2795 3071.9588 3088.6041 3120.4220 3135.5229 3141.8760 3197.3187 3731.1289 Zero-point correction (Hartree): 0.139182 TS.HOCHCCH3CH2CH2OU.1-6Hshift.a.Zc 					
1005.8630 1031.3427 1069.6499 1073.5617 1184.2861 1214.3732 1262.1894 1269.6616 1312.8332 1340.3680 1369.4256 1395.9655 1416.7420 1475.8834 1481.4894 1487.0234 1499.0715 1554.8259 3035.0817 3069.2795 3071.9588 3088.6041 3120.4220 3135.5229 3141.8760 3197.3187 3731.1289 Zero-point correction (Hartree): 0.139182 TS.HOCHCCH3CH2CH2OO.1-6Hshift.a.Zc Curtesian coordinates (Angs): 0 -1.953200 0.709729 -0.843874 H -1.081665 1.382104 -0.240421 C -0.088042 1.598713 0.548536 C -1.10227 -1.286587 -0.097239 C 0.083660 -0.903718 0.77658 C -1.10227 -1.286587 -0.097239 C 0.083660 -0.903718 0.77658 C -1.10227 -1.286587 -0.097239 H -0.639485 1.655303 1.485836 H 0.370484 2.537415 0.253653 C 1.393020 0.489202 -0.211689 0 2.779922 -0.520931 -0.504577 H 2.344672 1.445286 -0.50266 H -1.537182 -2.229748 0.245099 H -0.827718 -1.372330 -1.147986 H 0.790085 -1.738092 0.760909 H -0.266085 -0.821483 1.807747 H 2.391381 -1.367842 -0.267779 Rotational harmonic frequencies (cm-1): 12089.6467 73.3864 144.2458 255.2848 254.3888 295.2603 348.6658 402.9211 446.4342 498.5905 580.1781 589.5122 631.7255 644.0132 781.62500 1.3311700 1.1269500 70157474 H 2.391381 -1.367842 -0.267779 Rotational harmonic frequencies (cm-1): 12089.6467 73.3864 144.2458 255.2848 254.3888 295.2603 348.6658 402.9211 446.4342 498.5905 580.1781 589.5122 631.7255 644.0132 781.6250 877.4454 914.9174 977.1782 1014.4730 1019.6854 1050.7670 1089.1779 1119.6484 1187.556 10205.4486 1238.3923 1283.2037 1302.1902 1329.7816 1360.7501 1395.0488 1421.0353 1461.2732 1480.4697 1489.5087 1522.7000 1708.9601 3049.8736 3067.4395 3089.7423 3096.8584 3127.03402 3669.7027					
1073.5617 1184.2861 1214.3732 1262.1894 1269.6616 1312.8932 1340.3680 1369.4256 1336.9655 1416.7420 1475.8834 1481.4894 1487.0234 1499.0715 1554.8259 3035.0617 3069.2795 3071.9588 3088.6041 3120.4220 3135.5229 3141.8760 3197.3187 3731.1289 Zero-point correction (Hartree): -0.139182					
1262.1894 1269.6616 1312.8932 1340.3680 1369.4256 1395.9655 1416.7420 1475.8834 1481.4894 1487.0234 1499.0715 1554.8259 3038.0817 3069.2795 3071.9588 3088.6041 3120.4220 3135.5229 3141.8760 3197.3187 3731.1289 Zero-point correction (Hartree): 0.139182					
1340.3680 1369.4256 1395.9655 1416.7420 1475.8834 1481.4894 1487.0234 1499.0715 1554.8259 3035.0817 3069.2795 3071.9588 3088.6041 3120.4220 3135.5229 3141.8760 3197.3187 3731.1289 Zero-point correction (Hartree): 0.139182 3731.1289 Zero-point correction (Hartree): 0.139182					
1416.7420 1475.8834 1481.4894 1487.0234 1499.0715 1554.8259 3035.0817 3069.2795 3071.9588 3088.6041 3120.4220 3135.5229 3141.8760 3197.3187 3731.1289 Zero-point correction (Hartree): 0.139182 3731.1289 Zero-point correction (Hartree): -0.139182					
1487.0234 1499.0715 1554.8259 3038.0817 3069.2795 3071.9588 3088.6041 3120.4220 3135.5229 3141.8760 3197.3187 3731.1289 Zero-point correction (Hartree): 0.139182 3731.1289 TS.HOCHCCH3CH2CH2C0.1-6Hshift.a.Zc					
3035.0817 3069.2795 3071.9588 3088.6041 3120.4220 3135.5229 3141.8760 3197.3187 3731.1289 Zero-point correction (Hartree): 0.139182 3731.1289 TS.HOCHCCH3CH2CH2CD0.1-6Hshift.a.Zc					
3088.6041 3120.4220 3135.5229 3141.8760 3197.3187 3731.1289 Zero-point correction (Hartree): 0.139182 3731.1289 TS.HOCHCCH3CH2CH200.1-6Hshift.a.Zc 57.139182 TS.HOCHCCH3CH2CH200.1-6Hshift.a.Zc 5.421.41388538 Electronic state : 2-A 5.421.41388538 Cartesian coordinates (Angs): 0 0 -1.953200 0.709729 0 -1.953200 0.709729 0 -2.176009 -0.349107 0 -2.176009 -0.349107 0 -1.10227 -1.286587 0 -2.176009 -0.3718 0 -1.10227 -1.286587 0 -2.176009 -0.097239 C 0.083660 -0.903718 0 2.779922 -0.520931 1 -0.520931 -0.504577 H 2.34672 1.445286 0 2.779922 -0.26073 1 -1.373092 0.760909 H -0.266085 -0.821483					
3141.8760 3197.3187 3731.1289 Zero-point correction (Hartree): 0.139182 3731.1289 TS.HOCHCCH3CH2CH200.1-6Hshift.a.Zc					
Zero-point correction (Hartree): 0.139182 TS.H0CHCCH3CH2CH2O0.1-6Hshift.a.Zc TS.H0CHCCH3CH2CH2O0.1-6Hshift.a.Zc CUM062X/Aug-CC-pVTZ) (Hartree): -421.41388538 Electronic state : 2-A Cartesian coordinates (Angs): 0 -1.953200 0.709729 -0.843874 H -1.081665 1.382104 -0.240421 C -0.088042 1.598713 0.548536 0 -2.176009 -0.349107 0.009137 C 0.726041 0.401034 0.371658 C -1.110227 -1.286587 -0.097239 C 0.083660 -0.903718 0.775320 H -0.639485 1.655303 1.485836 H 0.370484 2.537415 0.253653 C 1.930202 0.489202 -0.211689 0 2.779922 -0.520931 -0.504577 H 2.344672 1.445286 -0.502068 H -1.537182 -2.229748 0.245099 H -0.827718 -1.373309 -1.147986 H 0.790085 -1.738092 0.760909 H -0.266085 -0.821483 1.807747 H 2.391381 -1.367842 -0.267779 Rotational constants (GHz): 3.5653900 1.3311700 1.1269500 Vibrational harmonic frequencies (cm-1): i2089.6467 73.3864 144.2458 252.2848 254.3888 295.2603 348.6658 402.9211 446.342 498.5905 580.1781 589.5122 G31.7255 644.0132 781.6250 877.4454 914.9174 957.1782 1014.4730 1019.6854 1050.7670 1089.1779 1119.6484 1157.5560 1205.4486 1238.3923 1283.2037 1302.1902 1329.7816 1360.7501 1395.0488 1421.0353 1461.2732 1480.4697 1489.5087 1522.7000 1708.9601 3049.8736 3067.4395 3089.7423 3096.8584 3127.0348 3191.0539 3217.8402 3869.7027					
TS.HOCHCCH3CH2CH2OO.1-6Hshift.a.Zc TS.HOCHCCH3CH2CH2OO.1-6Hshift.a.Zc ECUMO6ZX/Aug-CC-pVTZ) (Hartree): -421.41388538 Electronic state: $2-A$ Cartesian coordinates (Angs): 0 -1.953200 0.709729 -0.843874 H -1.081665 1.382104 -0.240421 C -0.088042 1.598713 0.548536 0 -2.176009 -0.349107 0.009137 C 0.726041 0.401034 0.371658 C -1.110227 -1.286587 -0.097239 C 0.083660 -0.903718 0.775320 H -0.639485 1.655303 1.485836 H 0.370484 2.537415 0.253653 C 1.930202 0.489202 -0.211689 0 2.779922 -0.520931 -0.504577 H 2.344672 1.445286 -0.502068 H -1.537182 -2.229748 0.245099 H -0.266085 -0.821483 1.807747 H 2.391381 -1.378302 0.760909 H -0.266085 -0.821483 1.807747 H 2.391381 -1.367842 -0.267779 Rotational constants (GHz): 3.565300 1.3311700 1.1269500 Vibrational harmonic frequencies (cm-1): 12008.6467 73.3864 144.2458 252.2848 254.3888 295.2603 348.6658 402.9211 446.4342 498.5905 580.1781 589.5122 (31.7255 644.0132 781.6250 877.4454 914.9174 957.1782 1014.4730 1019.6854 1050.7670 1089.1779 1119.6484 1187.5560 1205.4486 1238.3923 1283.2037 1302.1902 1329.7816 1360.7501 1395.0488 1421.0353 1461.2732 146.4322 146.4597 1489.5087 1522.7000 1708.9601 3049.8736 3067.4395 3089.7423 3096.8584 3127.0348					3731.1289
E(UM062X/Aug-CC-pVTZ) (Hartree): -421.41388538 Electronic state: 2-A Cartesian coordinates (Angs): 0 -1.953200 0.709729 -0.843874 H -1.061665 1.382104 -0.240421 C -0.088042 1.598713 0.548536 0 -2.176009 -0.349107 0.009137 C 0.726041 0.401034 0.371658 C -1.110227 -1.286587 -0.097239 C 0.083660 -0.903718 0.775320 H -0.639485 1.655303 1.485836 C 1.930202 0.489202 -0.211689 0 2.779922 -0.520931 -0.504577 H 2.344672 1.445286 -0.502068 H -1.537182 -2.229748 0.245099 H -0.827718 -1.372330 -1.147986 H 0.370085 -1.738092 0.760909 H -0.266085 -0.821483 1.807747 H 2.391381 -1.367842 -0.267779 Rotational constants (GHz): 3.5653900 1.3311700 1.1269500 Vibrational harmonic frequencies (cm-1): 12009.6467 73.3864 144.2458 252.2484 254.3888 295.2603 348.6658 402.9211 446.4342 498.5905 580.1781 589.5122 631.7255 644.0132 781.6250 877.4454 914.9174 957.1782 1014.4730 1019.6854 1050.7670 1089.1779 1119.6484 1187.5560 1205.4486 1238.3923 1283.2037 1302.1902 1329.7816 1360.7501 1335.0488 1421.0353 1461.2732 1480.4697 1489.5087 1522.7004 1708.9601 3049.8736 3067.748 3127.0348 3127.0348	Zero-point	correction (artree): 0.139	102	
C -0.088042 1.598713 0.548536 0 -2.176009 -0.349107 0.009137 C 0.726041 0.401034 0.371658 C -1.110227 -1.286587 -0.097239 C 0.083660 -0.903718 0.775320 H -0.639485 1.655303 1.485836 H 0.370484 2.537415 0.253653 C 1.930202 0.489202 -0.211689 O 2.779922 -0.520931 -0.504577 H 2.344672 1.445286 -0.502068 H -1.537182 -2.229748 0.245099 H -0.266085 -0.821483 1.807747 H 2.391381 -1.367842 -0.267779 Rotational constants (GHz): 3.5653900 1.3311700 1.1269500 Vibrational harmonic frequencies (cm-1): 12089.6467 73.3864 144.2458 252.2848 254.388 292.2603 348.6658 402.9211 446.4342 498.5905	Electronic		laitiee). 421.	1388538	
0 -2.176009 -0.349107 0.009137 C 0.726041 0.401034 0.371658 C -1.11027 -1.286587 -0.097239 C 0.083660 -0.903718 0.775320 H -0.639485 1.655303 1.485836 C 1.930202 0.489202 -0.211689 O 2.779922 -0.520931 -0.504577 H -1.537182 -2.229748 0.245099 H -1.537182 -2.229748 0.245099 H -0.266085 -0.821483 1.807747 H 2.391381 -1.367842 -0.267779 Rotational constants (GHz): 3.5653900 1.3311700 1.1269500 Vibrational harmonic frequencies (cm-1): 12089.6467 73.3864 144.2458 252.2848 254.3888 295.2603 348.6558 402.9211 446.4342 498.5905 580.1781 589.5122 781.6250 677.1782 1014.4730 1019.6854 1055.7670 1089.1779 <	Cartesian O	state : 2-A coordinates (-1.953200	Angs): 0.709729	-0.843874	
C 0.726041 0.401034 0.371658 C -1.110227 -1.286587 -0.097239 C 0.603660 -0.903718 0.775320 H -0.639485 1.655303 1.485836 H 0.370484 2.537415 0.253653 C 1.930202 0.489202 -0.211689 O 2.779922 -0.520931 -0.504577 H 2.344672 1.445286 -0.502068 H -1.537182 -2.229748 0.245099 H -0.827718 -1.372330 -1.147986 H 0.790085 -1.738092 0.760909 H -0.266085 -0.827779 807433 Rotational constants (GHz): 3.5653900 1.3311700 1.1269500 Vibrational harmonic frequencies (cm-1): 12089.6467 73.3864 144.2458 252.2848 254.3888 295.2603 348.6658 402.9211 446.4342 498.5905 580.1781 589.5122 631.7255 644.0132 781.6250 </td <td>Cartesian O H</td> <td>state : 2-A coordinates () -1.953200 -1.081665</td> <td>Angs): 0.709729 1.382104</td> <td>-0.843874 -0.240421</td> <td></td>	Cartesian O H	state : 2-A coordinates () -1.953200 -1.081665	Angs): 0.709729 1.382104	-0.843874 -0.240421	
C -1.11027 -1.286587 -0.097239 C 0.08360 -0.903718 0.775320 H -0.639485 1.655303 1.485836 H 0.370484 2.537415 0.253653 C 1.930202 0.489202 -0.211689 O 2.779922 -0.502081 -0.604577 H 2.344672 1.445286 -0.502068 H -1.537182 -2.229748 0.245099 H -0.827718 -1.372330 -1.147986 H 0.709085 -1.738092 0.267779 Rotational constants (GHz): 3.6653900 1.311700 1.1269500 Wibrational harmonic frequencies (cm-1): 12089.6467 73.3864 144.2458 252.248 254.3388 295.2603 348.6658 402.9211 446.4342 498.5905 580.1781 589.5122 7816 16250 877.4454 914.9174 957.1782 1014.4730 1019.6854 1050.7670 1089.1779 1119.6484 11	Cartesian O H C	state : 2-A coordinates (1 -1.953200 -1.081665 -0.088042	Angs): 0.709729 1.382104 1.598713	-0.843874 -0.240421 0.548536	
C 0.083660 -0.903718 0.775320 H -0.639485 1.655303 1.488336 H 0.370484 2.537415 0.253653 C 1.930202 0.489202 -0.211689 O 2.779922 -0.520931 -0.504677 H 2.344672 1.445266 -0.502068 H -1.537182 -2.229748 0.245099 H -0.827718 -1.372330 -1.147986 H 0.790085 -1.738092 0.760909 H -0.266085 -0.821483 1.807747 H 2.391381 -1.367842 -0.267779 Kotational constants (GHz): 3.5653900 1.311700 1.1269500 Vibrational harmonic frequencies (cm-1): 12089.6467 73.3864 144.2458 2525.2848 254.3888 295.5630 3348.6558 402.9211 446.4342 498.5905 580.1781 589.5122 7816 1350.7670 1014.4730 1019.6854 1050.7670 1089.1779	Cartesian O H C O	state : 2-A coordinates (1 -1.953200 -1.081665 -0.088042 -2.176009	Angs): 0.709729 1.382104 1.598713 -0.349107	-0.843874 -0.240421 0.548536 0.009137	
$\begin{array}{cccccccccccccccccccccccccccccccccccc$	Cartesian O H C O C	<pre>state : 2-A coordinates (A -1.953200 -1.081665 -0.088042 -2.176009 0.726041</pre>	Angs): 0.709729 1.382104 1.598713 -0.349107 0.401034	-0.843874 -0.240421 0.548536 0.009137 0.371658	
H 0.370484 2.537415 0.253653 C 1.930202 0.489202 -0.211689 O 2.77992 -0.5020931 -0.604577 H 2.344672 1.445286 -0.502068 H -1.537182 -2.229748 0.245099 H -0.827718 -1.373300 -1.147986 H 0.790085 -1.738092 0.760909 H -0.266085 -0.821483 1.807747 H 2.391381 -1.367842 -0.267779 Rotational constants (GHz): 3.5653900 1.311700 1.1269500 Vibrational harmonic frequencies (cm-1): 10289.6467 73.3864 144.2458 252.248 254.3388 295.2603 348.6658 402.9211 446.4342 498.5905 580.1781 589.5122 781.6250 877.4454 914.9174 957.1782 1014.4730 1019.6854 1050.7670 1089.1779 1119.6484 1187.5560 1205.4486 1238.3923 1283.2037 13302.1902	Cartesian O H C O C C C	<pre>state : 2-A coordinates (-1.953200 -1.081665 -0.088042 -2.176009 0.726041 -1.110227</pre>	Angs): 0.709729 1.382104 1.598713 -0.349107 0.401034 -1.286587	-0.843874 -0.240421 0.548536 0.009137 0.371658 -0.097239	
C 1.930202 0.489202 -0.211689 O 2.779922 -0.520931 -0.504577 H 2.344672 1.445286 -0.502068 H -1.537182 -2.229748 0.245099 H -0.827718 -1.372330 -1.147986 H 0.730055 -1.738092 0.760909 H -0.266085 -0.821483 1.807747 H 2.391381 -1.367842 -0.267779 Rotational constants (GHz): 3.5653900 1.311700 1.1269500 Vibrational harmonic frequencies (cm-1): 1208.6467 73.3864 144.2458 252.2848 254.3888 295.5203 348.6658 402.9211 446.4342 498.5905 580.1781 589.5122 7816.6250 877.1782 1014.4730 1019.6854 1050.7670 1089.1779 1119.6484 1187.5560 1205.4486 1238.3923 1228.2037 1320.2037 1320.2037 1320.2037 1302.1902 1329.7816 1360.7561 1360.7561	Cartesian O H C O C C C C	<pre>state : 2-A coordinates (A -1.953200 -1.081665 -0.088042 -2.176009 0.726041 -1.110227 0.083660</pre>	Angs): 0.709729 1.382104 1.598713 -0.349107 0.401034 -1.286587 -0.903718	-0.843874 -0.240421 0.548536 0.009137 0.371658 -0.097239 0.775320	
$ \begin{array}{cccccccccccccccccccccccccccccccccccc$	Cartesian O H C O C C C H	: state : 2-A coordinates (1 -1.953200 -1.081665 -0.088042 -2.176009 0.726041 -1.110227 0.083660 -0.639485	<pre>lngs): 0.709729 1.382104 1.598713 -0.349107 0.401034 -1.286587 -0.903718 1.655303</pre>	-0.843874 -0.240421 0.548536 0.009137 0.371658 -0.097239 0.775320 1.4455836	
$\begin{array}{c ccccccccccccccccccccccccccccccccccc$	Cartesian O H C O C C C H H H	: state : 2-A coordinates (1 -1.953200 -1.081665 -0.088042 -2.176009 0.726041 -1.110227 0.083660 -0.639485 0.370484	Angs): 0.709729 1.382104 1.598713 -0.349107 0.401034 -1.286587 -0.903718 1.665303 2.537415	-0.843874 -0.240421 0.548536 0.009137 0.371658 -0.097239 0.775320 1.485836 0.253653	
$\begin{array}{c c c c c c c c c c c c c c c c c c c $	Cartesian O H C O C C C C H H H C	: state : 2-A coordinates () -1.953200 -1.081665 -0.088042 -2.176009 0.726041 -1.110227 0.083660 -0.639485 0.370484 1.930202	Angs): 0.709729 1.382104 1.598713 -0.349107 0.401034 -1.286587 -0.903718 1.655303 2.537415 0.489202	-0.843874 -0.240421 0.548536 0.009137 0.371658 -0.097239 0.775320 1.485836 0.253653 -0.211689	
$\begin{array}{c ccccccccccccccccccccccccccccccccccc$	Cartesian O H C O C C C C H H H C O	<pre>state : 2-A coordinates () -1.953200 -1.081665 -0.088042 -2.176009 0.726041 -1.110227 0.083660 -0.639485 0.370484 1.930202 2.7779922</pre>	Angs): 0.709729 1.382104 1.598713 -0.349107 0.401034 -1.286587 -0.903718 1.655303 2.537415 0.489202 -0.520931	-0.843874 -0.240421 0.548536 0.009137 0.371658 -0.097239 0.775320 1.485836 0.253653 -0.211689 -0.504577	
$\begin{array}{c c c c c c c c c c c c c c c c c c c $	Cartesian O H C O C C C H H H C O H	<pre>state : 2-A coordinates (/ -1.953200 -1.081665 -0.088042 -2.176009 0.726041 -1.110227 0.083660 -0.639485 0.370484 1.930202 2.779922 2.344672</pre>	Angs): 0.709729 1.382104 1.598713 -0.349107 0.401034 -1.286587 -0.903718 1.655303 2.537415 0.489202 -0.520931 1.445286	-0.843874 -0.240421 0.548536 0.009137 0.371658 -0.097239 0.775320 1.485836 0.253653 -0.211689 -0.504577 -0.502068	
$\begin{array}{cccccccccccccccccccccccccccccccccccc$	Cartesian O H C C C C C H H C O H H H	<pre>state : 2-A coordinates () -1.953200 -1.081665 -0.088042 -2.176009 0.726041 -1.110227 0.083660 -0.639485 0.370484 1.930202 2.779922 2.344672 -1.537182</pre>	Angs): 0.709729 1.382104 1.598713 -0.349107 0.401034 -1.286587 -0.903718 1.655303 2.537415 0.489202 -0.520931 1.445286 -2.229748	-0.843874 -0.240421 0.548536 0.009137 0.371658 -0.097239 0.775320 1.485836 0.253653 -0.211689 -0.504577 -0.502068 0.245099	
$\begin{array}{c c c c c c c c c c c c c c c c c c c $	Cartesian O H C C C C C H H C O H H H H	<pre>state : 2-A coordinates () -1.953200 -1.081665 -0.088042 -2.176009 0.726041 -1.110227 0.083660 -0.639485 0.370484 1.930202 2.779922 2.344672 -1.537182 -0.827718</pre>	Angs): 0.709729 1.382104 1.598713 0.349107 0.401034 -1.286587 -0.903718 1.655303 2.537415 0.489202 -0.520931 1.445286 -2.229748 -1.372330	-0.843874 -0.240421 0.548536 0.009137 0.371658 -0.097239 0.775320 1.485836 0.253653 -0.211689 -0.504577 -0.502068 0.245099 -1.147986	
Rotational constants (GHz): 3.6653900 1.3311700 1.1269500 Vibrational harmonic frequencies (cm-1): 12089.6467 73.3864 144.2458 252.2848 254.3888 295.2603 348.6658 402.9211 446.4342 498.5905 580.1781 589.5122 631.7255 644.0132 781.6250 877.4454 914.9174 957.1782 1016.7670 1089.1779 1119.6484 1187.5560 1205.4486 1238.3923 1283.2037 1302.1902 1329.7816 1360.7670 1395.0488 1421.0353 1461.2732 1480.4697 1522.7000 1708.9601 3049.8736 3067.4395 3067.4395 3089.7423 3096.8584 3127.0348	Cartesian O H C C C C C H H C O H H H H H H	<pre>state : 2-A coordinates () -1.953200 -1.081665 -0.088042 -2.176009 0.726041 -1.110227 0.083660 -0.639485 0.370484 1.930202 2.779922 2.344672 -1.537182 -0.827718 0.790085</pre>	Angs): 0.709729 1.382104 1.598713 -0.349107 0.401034 -1.286587 -0.903718 1.655303 2.537415 0.489202 -0.520931 1.445286 -2.229748 -1.372330 -1.738092 -1.738092	-0.843874 -0.240421 0.548536 0.009137 0.371658 -0.097239 0.775320 1.488836 0.253653 -0.211689 -0.504577 -0.502068 0.245099 -1.147986 0.760909	
$\begin{tabular}{ c c c c c c c } \hline $$Vibrational harmonic frequencies (cm-1):$$$12089.6467 $$73.3864 $$144.2458 $$252.2848 $$254.3888 $$295.2603 $$348.6658 $$402.9211 $$446.4342 $$498.5905 $$50.1781 $$589.5122 $$631.7255 $$644.0132 $$781.6250 $$77.4454 $$914.9174 $$957.1782 $$1014.4730 $$1019.6854 $$1050.7670 $$1089.1779 $$1119.6484 $$1187.5560 $$1205.4486 $$1238.3923 $$1283.2037 $$1302.1902 $$1329.7816 $$1360.7501 $$1395.0488 $$1421.0353 $$1461.2732 $$1480.4697 $$1489.5087 $$1522.7000 $$1708.9601 $$3049.8736 $$3067.4395 $$3089.7423 $$3096.8584 $$3127.0348 $$312$	Cartesian O H C C C C C H H C O H H H H H H H H	<pre>state : 2-A coordinates () -1.953200 -1.081665 -0.088042 -2.176009 0.726041 -1.110227 0.083660 -0.639485 0.370484 1.930202 2.779922 2.344672 -1.537182 -0.827718 0.790085</pre>	Angs): 0.709729 1.382104 1.598713 -0.349107 0.401034 -1.286587 -0.903718 1.655303 2.537415 0.489202 -0.520931 1.445286 -2.229748 -1.372330 -1.738092 -1.738092	-0.843874 -0.240421 0.548536 0.009137 0.371658 -0.097239 0.775320 1.488836 0.253653 -0.211689 -0.504577 -0.502068 0.245099 -1.147986 0.760909	
i2089.6467 73.3864 144.2458 252.2848 254.3886 295.2633 348.6658 402.9211 446.4342 498.5905 580.1781 589.5122 631.7255 644.0132 781.6250 877.4454 914.9174 957.1782 1014.4730 1019.6854 1050.7670 1089.1779 1119.6484 1187.5560 1205.4486 1238.3923 1283.2037 1302.1902 1329.7816 1360.7501 1395.0488 1421.0353 1461.2732 1480.4697 1489.5087 1522.7000 1708.9601 3049.8736 3367.338 3089.7423 3096.6584 3127.0348 3191.0539 3217.8402 3869.7027	Cartesian 0 H C 0 C C C H H C 0 H H H H H H H	<pre>state : 2-A coordinates () -1.953200 -1.081665 -0.088042 -2.176009 0.726041 -1.110227 0.083660 -0.639485 0.370484 1.930202 2.779922 2.344672 -0.827718 0.790085 -0.260085 2.391381</pre>	Angs): 0.709729 1.382104 1.598713 0.349107 0.401034 -1.286587 -0.903718 1.655303 2.537415 0.489202 -0.520931 1.445286 -2.229748 -1.372330 -1.738092 -0.821483 -1.367842	-0.843874 -0.240421 0.548536 0.099137 0.371658 -0.097239 0.775320 1.485836 0.253653 -0.211689 -0.504577 -0.502068 0.245099 -1.147986 0.760909 1.807747 -0.267779	1 1269500
252.2848 254.3888 295.2603 348.6658 402.9211 446.4342 498.5905 580.1781 589.5122 631.7255 644.0132 781.6250 877.4454 914.9174 957.1782 1014.4730 1019.6854 1050.7670 1205.4486 1238.3923 1283.2037 1302.1902 1329.7816 1360.7501 1395.0488 1421.0353 1461.2732 1480.4697 1489.5087 1522.7000 1708.9601 3049.8736 3367.4385 3089.7423 3096.8584 3127.0348	Cartesian O H C C C C H H C O H H H H H H H H H H	<pre>state : 2-A coordinates () -1.953200 -1.081665 -0.088042 -2.176009 0.726041 -1.110227 0.083660 -0.639485 0.370484 1.930202 2.779922 2.344672 -1.537182 -0.827718 0.790085 -0.266085 -0.266085 2.391381 constants (GI</pre>	Angs): 0.709729 1.382104 1.598713 -0.349107 0.401034 -1.286587 -0.903718 1.655303 2.537415 0.489202 -0.520931 1.445286 -2.229748 -1.372300 -1.738092 -0.821483 -1.367842 2: 3.56539(-0.843874 -0.240421 0.548536 0.009137 0.371658 -0.097239 0.775320 1.485836 0.253653 -0.211689 -0.504577 -0.502068 0.245099 -1.147986 0.760909 1.807747 -0.267779 00 1.3311700	1.1269500
$\begin{array}{cccccccccccccccccccccccccccccccccccc$	Cartesian O H C C C C C H H C C H H H H H H H H H	: state : 2-A coordinates (/ -1.953200 -1.081665 -0.088042 -2.176009 0.726041 -1.110227 0.083660 -0.639485 0.370484 1.930202 2.779922 2.344672 -1.537182 -0.827718 0.790085 -0.266085 2.391381 .constants (G]	Angs): 0.709729 1.382104 1.598713 -0.349107 0.401034 -1.286587 -0.903718 1.655303 2.537415 0.489202 -0.520931 1.445286 -2.229748 -1.372330 -1.738092 -0.821483 -1.367842 iz): 3.565394 gquencies (cm-1)	-0.843874 -0.240421 0.548536 0.009137 0.371658 -0.097239 0.775320 1.485836 0.253653 -0.211689 -0.504577 -0.502068 0.245099 -1.147986 0.760909 1.807747 -0.267779 0.3311700	
498.5905 580.1781 589.5122 631.7255 644.0132 781.6250 877.4454 914.9174 957.1782 1014.4730 1019.6854 1050.7670 1089.1779 1119.6484 1187.5560 1205.4486 1238.3923 1283.2037 1302.1902 1329.7816 1360.7501 1395.0448 1421.0353 1461.2732 1480.4697 1489.5087 1522.7000 1708.9601 3049.8736 3067.4395 3089.7423 3096.6584 3127.0348 3191.0539 3217.8402 3869.7027	Cartesian O H C O C C C C H H C O H H H H H H H H	: state : 2-A coordinates () -1.953200 -1.081665 -0.088042 -2.176009 0.726041 -1.110227 0.083660 -0.639485 0.370484 1.930202 2.779922 2.344672 -0.827718 0.790085 -0.266085 2.391381 constants (GI l harmonic fre	Angs): 0.709729 1.382104 1.598713 0.349107 0.401034 -1.286587 0.903718 1.655303 2.537415 0.489202 -0.520931 1.445286 -2.229748 -1.372330 -1.738092 -0.821483 -1.367842 i.3.565399 equencies (cm-1) 73.380	-0.843874 -0.240421 0.548536 0.099137 0.371658 -0.097239 0.775320 1.485836 0.253653 -0.211689 -0.504577 -0.502068 0.245099 -1.147986 0.760909 1.807747 -0.267779 0.3311700):	144.2458
631.7255 644.0132 781.6250 877.4454 914.9174 957.1782 1014.4730 1019.6854 1050.7670 1089.1779 1119.6484 1187.5560 1205.4486 1238.3923 1283.2037 1302.1902 1329.7816 1360.7501 1395.0488 1421.0353 1461.2732 1480.4697 1489.5087 1522.7000 1708.9601 3049.8736 3067.4395 3089.7423 3096.8584 3127.0348 3191.0539 3217.8402 3869.7027	Cartesian 0 H C C C C C C H H C C H H H H H H H H	<pre>: state : 2-A coordinates () -1.953200 -1.081665 -0.088042 -2.176009 0.726041 -1.110227 0.083660 -0.639485 0.370484 1.930202 2.779922 2.344672 -1.537182 -0.827718 0.790085 -0.266085 2.391381 . constants (G) 1 harmonic fro 6467 2848</pre>	Angs): 0.709729 1.382104 1.598713 -0.349107 0.401034 -1.286587 -0.903718 1.655303 2.537415 0.489202 -0.520931 1.445286 -2.229748 -1.372330 -1.738092 -0.821483 -1.367842 iz): 3.56539 aquencies (cm-1] 7.3.387 254.388	-0.843874 -0.240421 0.548536 0.009137 0.371658 -0.097239 0.775320 1.485836 0.253653 -0.211689 -0.504577 -0.502068 0.245099 -1.147986 0.760909 1.807747 -0.267779 00 1.3311700 1: 34	144.2458 295.2603
877.4454 914.9174 957.1782 1014.4730 1019.6854 1050.7670 1089.1779 1119.6484 1187.5560 1205.4486 1238.3923 1233.2037 1302.1902 1329.7816 1360.7501 1395.0488 1421.0353 1461.2732 1480.4697 1489.5067 1522.7000 1708.9601 3049.8736 3067.4395 3089.7423 3096.8584 3127.0348 3191.0539 3217.8402 3669.7027	Cartesian O H C C C C C C C H H C C O H H H H H H	<pre>: state : 2-A coordinates () -1.953200 -1.081665 -0.088042 -2.176009 0.726041 -1.110227 0.083660 -0.639485 0.370484 1.930202 2.779922 2.344672 -1.537182 -0.827718 0.790085 -0.266085 2.391381 : constants (GI) harmonic fre 6467 2848</pre>	Angs): 0.709729 1.382104 1.598713 -0.349107 0.401034 -1.286587 -0.903718 1.655303 2.537415 0.489202 -0.520931 1.445286 -2.229748 -1.372330 -1.738092 -0.821483 -1.367842 12): 3.565399 equencies (cm-1) 73.388 254.386 402.92	-0.843874 -0.240421 0.548536 0.009137 0.371658 -0.097239 0.775320 1.485836 0.253653 -0.211689 -0.504577 -0.502068 0.245099 -1.147986 0.760909 1.807747 -0.267779 00 1.3311700 0:	144.2458 295.2603 446.4342
1014.4730 1019.6854 1050.7670 1089.1779 1119.6484 1187.5560 1205.4486 1238.3923 1238.2037 1302.1902 1329.7816 1360.7501 1395.0488 1421.0353 1461.2732 1480.4697 1498.5087 1522.7000 1708.9601 3049.8736 3067.4395 3096.8584 3127.0348 3191.0539	Cartesian 0 H C 0 C C C C H H H H H H H H H H H H H	<pre>state : 2-A coordinates () -1.953200 -1.081665 -0.088042 -2.176009 0.726041 -1.110227 0.083660 -0.639485 0.370484 1.930202 2.777922 2.344672 -0.827718 0.790085 -0.266085 2.391381 . constants (GI 1.harmonic fre 6467 2848 6658 5905</pre>	Angs): 0.709729 1.382104 1.598713 0.349107 0.401034 -1.286587 0.903718 1.655303 2.537415 0.489202 -0.520931 1.445286 -2.229748 -1.372330 -1.738092 -0.86399 equencies (cm-1 73.380 254.381 402.922 580.177	-0.843874 -0.240421 0.548536 0.099137 0.371658 -0.097239 0.775320 1.485836 0.253653 -0.211689 -0.504577 -0.502068 0.245099 -1.147986 0.760909 1.807747 -0.267779 1.3311700):	144.2458 295.2603 446.4342 589.5122
1089.1779 1119.6484 1187.5560 1205.4486 1238.3923 1283.2037 1302.1902 1329.7816 1360.7501 1395.0488 1421.0353 1461.2732 1480.4697 1489.5087 1522.7000 1708.9601 3049.8736 3067.4395 3090.7423 3096.8584 3127.0348 3191.0539 3217.8402 3869.7027	Cartesian 0 H C C C C C C H H C C C H H H H H H H	<pre>state : 2-A coordinates () -1.953200 -1.081665 -0.088042 -2.176009 0.726041 -1.110227 0.083660 -0.639485 0.370484 1.930202 2.779922 2.344672 -1.537182 -0.827718 0.790085 -0.266085 2.391381 constants (G) 1 harmonic from 6467 2848 6658 5905 7255</pre>	Angs): 0.709729 1.382104 1.598713 -0.349107 0.401034 -1.286587 -0.903718 1.655303 2.537415 0.489202 -0.520931 1.445286 -2.229748 -1.372330 -1.738092 -0.821483 -1.367842 iz): 3.56539 aquencies (cm-1] 73.384 402.92; 580.177 644.013	-0.843874 -0.240421 0.548536 0.009137 0.371658 -0.097239 0.775320 1.488836 0.253653 -0.211689 -0.50268 0.245099 -1.147986 0.760909 1.807747 -0.267779 00 1.3311700 1.3311700	144.2458 295.2603 446.4342 589.5122 781.6250
1205.4486 1238.3923 1283.2037 1302.1902 1329.7816 1360.7501 1395.0488 1421.0353 1461.2732 1480.4697 1489.5087 1522.7000 1708.9601 3049.8736 3067.4395 3089.7423 3096.8584 3127.0348 3191.0539 3217.8402 3869.7024	Cartesian 0 H C C C C C C C H H C C C H H H H H H	<pre>: state : 2-A coordinates () -1.953200 -1.081665 -0.088042 -2.176009 0.726041 -1.110227 0.083660 -0.639485 0.370484 1.930202 2.779922 2.344672 -1.537182 -0.827718 0.790085 -0.266085 2.391381 : constants (GI) h harmonic fro 6467 2848 6658 5905 7255</pre>	Angs): 0.709729 1.382104 1.598713 -0.349107 0.401034 -1.286587 -0.903718 1.655303 2.537415 0.489202 -0.520931 1.445286 -2.229748 -1.372300 -1.738092 -0.821483 -1.367842 sequencies (cm-1] 73.388 254.388 402.922 580.177 644.011 914.911	-0.843874 -0.240421 0.548536 0.009137 0.371658 -0.097239 0.775320 1.485836 0.253653 -0.211689 -0.504577 -0.502068 0.245099 -1.147986 0.760909 1.807747 -0.267779 00 1.3311700): 54 35 36 37 37 37 37 37 37 37 37 37 37	144.2458 295.2603 446.4342 589.5122 781.6250 957.1782
1302.1902 1329.7816 1360.7501 1395.0488 1421.0353 1461.2732 1480.4697 1489.5087 1522.7000 1708.9601 3049.8736 3067.4395 3089.7423 3096.8584 3127.0348 3191.0539 3217.8402 3869.7027	Cartesian 0 H C 0 C C C C H H C 0 H H H H H H H H H H H H H	<pre>state : 2-A coordinates () -1.953200 -1.081665 -0.088042 -2.176009 0.726041 -1.110227 0.083660 -0.639485 0.370484 1.930202 2.777922 2.344672 -0.827718 0.790085 -0.266085 2.391381 constants (GI 1.harmonic fro 6467 2848 6658 5905 7255 4454 4730</pre>	Angs): 0.709729 1.382104 1.598713 0.349107 0.401034 -1.286587 0.903718 1.655303 2.537415 0.489202 -0.520931 1.445286 -2.229748 -1.372330 -1.738092 -0.821483 -1.367842 i.3.565399 equencies (cm=1 73.388 402.922 580.177 644.011 914.917 1019.688	-0.843874 -0.240421 0.548536 0.099137 0.371658 -0.097239 0.775320 1.485836 0.253653 -0.211689 -0.504577 -0.502068 0.245099 -1.147986 0.760909 1.807747 -0.267779 00 1.3311700) 1.3311700)	144.2458 295.2603 446.4342 589.5122 781.6250 957.1782 1050.7670
1395.0488 1421.0353 1461.2732 1480.4697 1489.5087 1522.7000 1708.9601 3049.8736 3067.4395 3089.7423 3096.8584 3127.0348 3191.0539 3217.8402 3869.7027	Cartesian 0 H C C C C C C H H C C C H H H H H H H	<pre>state : 2-A coordinates () -1.953200 -1.081665 -0.088042 -2.176009 0.726041 -1.110227 0.083660 -0.639485 0.370484 1.930202 2.779922 2.344672 -1.537182 -0.827718 0.790085 -0.266085 2.391381 . constants (G) 1 harmonic fro 6467 2848 6658 5905 7255 4454 4730 1779</pre>	Angs): 0.709729 1.382104 1.598713 -0.349107 0.401034 -1.286587 -0.903718 1.655303 2.537415 0.489202 -0.520931 1.445286 -2.229748 -1.372330 -1.738092 -0.821483 -1.367842 iz): 3.565399 iquencies (cm-1) 73.384 402.922 580.177 644.013 914.917 1019.684 1119.644	-0.843874 -0.240421 0.548536 0.009137 0.371658 -0.097239 0.775320 1.485836 0.253653 -0.211689 -0.502068 0.245099 -1.147986 0.760909 1.807747 -0.562068 0.245099 -1.147986 0.760909 1.3311700 1.3311700 1.3311700 -24599 -1.3311700 -24599 -245977 -2459 -24	144.2458 295.2603 446.4342 589.5122 781.6250 957.1782 1050.7670 1187.5560
1480.4697 1489.5087 1522.7000 1708.9601 3049.8736 3067.4395 3089.7423 3096.8584 3127.0348 3191.0539 3217.8402 3869.7027	Cartesian 0 H C C C C C C C H H C C C H H H H H H	<pre>: state : 2-A coordinates () -1.953200 -1.081665 -0.088042 -2.176009 0.726041 -1.110227 0.083660 -0.639485 0.370484 1.930202 2.779922 2.344672 -1.537182 -0.827718 0.790085 -0.266085 2.391381 constants (G) 1 harmonic fro 6467 2848 6658 5905 7255 4454 4730 1779 4486</pre>	Angs): 0.709729 1.382104 1.598713 -0.349107 0.401034 -1.286587 -0.903718 1.655303 2.537415 0.489202 -0.520931 1.445286 -2.229748 -1.372300 -1.738092 -0.821483 -1.367842 Sequencies (cm-1] 73.380 254.388 402.922 580.177 644.011 914.911 1019.688 1119.644 11238.393	-0.843874 -0.240421 0.548536 0.09137 0.371658 -0.097239 0.775320 1.485836 0.253653 -0.211689 -0.504577 -0.502068 0.245099 -1.147986 0.760909 1.807747 -0.267779 00 1.3311700): 54 35 45 45 45 45 45 45 45 45 45 4	$144.2458\\295.2603\\446.4342\\589.5122\\781.6250\\957.1782\\1050.7670\\1187.5560\\1283.2037$
1708.9601 3049.8736 3067.4395 3089.7423 3096.8584 3127.0348 3191.0539 3217.8402 3869.7027	Cartesian 0 H C 0 C C C C C C H H C 0 H H H H H H H H H H H H H	<pre>state : 2-A coordinates () -1.953200 -1.081665 -0.088042 -2.176009 0.726041 -1.110227 0.083660 -0.639485 0.370484 1.930202 2.779922 2.344672 -0.827718 0.790085 -0.266085 2.391381 constants (GI 1 harmonic fro 6467 2848 6658 5905 7255 4454 4730 1779 4486</pre>	Angs): 0.709729 1.382104 1.598713 -0.349107 0.401034 -1.286587 -0.903718 1.655303 2.537415 0.489202 -0.520931 1.445286 -2.229748 -1.372330 -1.738092 -0.821483 -1.367842 -1.367844 -1.367844 -1.367844 -1.367844 -1.367844 -1.367844	-0.843874 -0.240421 0.548536 0.099137 0.371658 -0.097239 0.775320 1.485836 0.253653 -0.211689 -0.504577 -0.502068 0.245099 -1.147986 0.760909 -1.147986 0.760909 1.807747 -0.267779 1.3311700 1.3311700 54 54 54 54 54 54 54 54 54 54 54 54 54	144.2458 295.2603 446.4342 589.5122 781.6250 957.1782 1050.7670 1187.5560 1283.2037 1360.7501
3089.7423 3096.8584 3127.0348 3191.0539 3217.8402 3869.7027	Cartesian 0 H C C C C C C C C H H C C C H H H H H	<pre>state : 2-A coordinates () -1.953200 -1.081665 -0.088042 -2.176009 0.726041 -1.110227 0.083660 -0.639485 0.370484 1.930202 2.779922 2.344672 -1.537182 -0.827718 0.790085 -0.266085 2.391381 constants (G) 1 harmonic fre 6467 2848 6658 5905 7255 4454 4730 1779 4486 1902 0488</pre>	Angs): 0.709729 1.382104 1.598713 -0.349107 0.401034 -1.286587 -0.903718 1.655303 2.537415 0.489202 -0.520931 1.445286 -2.229748 -1.372330 -1.738092 -0.821483 -1.367842 iz): 3.565399 igquencies (cm-1) 73.388 402.922 580.177 644.013 914.911 1019.688 1119.644 1238.399 1329.785 1421.033	-0.843874 -0.240421 0.548536 0.009137 0.371658 -0.097239 0.775320 1.485836 0.253653 -0.211689 -0.504577 -0.502068 0.245099 -1.147986 0.760909 1.807747 -0.267779 20 1.3311700 1.3311700 24 38 31 32 34 34 34 35 35 35 35 35 35 37 36 37 37 38 38 39 30 30 30 30 30 30 30 30 30 30	144.2458 295.2603 446.4342 589.5122 781.6250 957.1782 1050.7670 1187.5560 1283.2037 1360.7501 1461.2732
3191.0539 3217.8402 3869.7027	Cartesian 0 H C C C C C C C C H H C C C C H H H H	<pre>: state : 2-A coordinates () -1.953200 -1.081665 -0.088042 -2.176009 0.726041 -1.110227 0.083660 -0.639485 0.370484 1.930202 2.779922 2.344672 -1.537182 -0.827718 0.790085 -0.266085 -0.266085 2.391381 constants (G) 1 harmonic fro 6467 2848 6658 5905 7255 4454 4730 1779 4486 1902 0488</pre>	Angs): 0.709729 1.382104 1.598713 -0.349107 0.401034 -1.286587 -0.903718 1.655303 2.537415 0.489202 -0.520931 1.445286 -2.229748 -1.372330 -1.738092 -0.821483 -1.367842 Hz): 3.56539 -24.384 402.922 580.177 644.011 914.911 1019.688 1119.644 1238.392 1329.788 1429.500 -2.29748	-0.843874 -0.240421 0.548536 0.009137 0.371658 -0.097239 0.775320 1.488336 0.253653 -0.211689 -0.504577 -0.502068 0.245099 1.807747 -0.267779 00 1.3311700 1.3311700 1.3314 34 35 35 37	144.2458 295.2603 446.4342 589.5122 781.6250 957.1782 1050.7670 1187.5560 1283.2037 1360.7501 1461.2732 1522.7000
	Cartesian 0 H C 0 C C C C C H H C 0 H H H H H H H H H H H H H	<pre>state : 2-A coordinates () -1.953200 -1.081665 -0.088042 -2.176009 0.726041 -1.110227 0.083660 -0.639485 0.370484 1.930202 2.779922 2.344672 -1.537182 -0.827718 0.790085 -0.266085 2.391381 constants (GI 1) harmonic fro 6467 2848 6658 5905 7255 4454 4730 1779 4456 1902 0488 4697</pre>	Angs): 0.709729 1.382104 1.598713 -0.349107 0.401034 -1.286587 -0.903718 1.655303 2.537415 0.489202 -0.520931 1.445286 -2.229748 -1.372330 -1.738092 -0.821483 -1.367842 -1.36784 -1.367842 -1.36784 -1.36784 -1.36784 -1.36784 -1.36784 -1.36784 -1.36784 -1.36784 -1.36784 -1.36784 -1.378844 -1.378844 -1.	-0.843874 -0.240421 0.548536 0.099137 0.371658 -0.097239 0.775320 1.485836 0.253653 -0.211689 -0.504577 -0.502068 0.245099 -1.147986 0.760909 -1.147986 0.760909 -1.3311700 1.3311700 54 38 31 32 34 35 36 37 36	144.2458 295.2603 446.4342 589.5122 781.6250 957.1782 1050.7670 1187.5560 1283.2037 1360.7501 1461.2732 1522.7000 3067.4395
Lero-point correction (martree): 0.134600	Cartesian 0 H C 0 C C C C C C C C H H H H H H H H H H H H H	<pre>state : 2-A coordinates () -1.953200 -1.081665 -0.088042 -2.176009 0.726041 -1.110227 0.083660 -0.639485 0.370484 1.930202 2.779922 2.344672 -1.537182 -0.827718 0.790085 -0.266085 2.391381 constants (G) 1h armonic fre 6467 2848 6658 5905 7255 4454 4730 1779 4486 1902 00488 4697 9601 7423</pre>	Angs): 0.709729 1.382104 1.598713 -0.349107 0.401034 -1.286587 -0.903718 1.655303 2.537415 0.489202 -0.520931 1.445286 -2.229748 -1.372330 -1.738092 -0.821483 -1.367842 iz): 3.565399 igquencies (cm.) 73.388 254.388 402.922 580.177 644.013 914.911 1019.688 1119.644 11298.399 1329.785 1429.103 1489.500 3049.875 3096.855	-0.843874 -0.240421 0.548536 0.009137 0.371658 -0.097239 0.775320 1.485836 0.253653 -0.211689 -0.504577 -0.502068 0.245099 -1.147986 0.760909 1.807747 -0.267779 20 1.3311700 1.3311700 24 38 31 32 34 34 35 36 36 36 36 34	144.2458 295.2603 446.4342 589.5122 781.6250 957.1782 1050.7670 1187.5560 1283.2037 1360.7501 1461.2732 1522.7000 3067.4395 3127.0348
	Cartesian 0 H C 0 C C C C C C H H C 0 0 H H H H H H H H H H H H H	<pre>: state : 2-A coordinates () -1.953200 -1.081665 -0.088042 -2.176009 0.726041 -1.110227 0.083660 -0.639485 0.370484 1.930202 2.779922 2.344672 -1.537182 -0.827718 0.790085 -0.266085 2.391381 constants (GI) 1 harmonic fre 6467 2848 6658 5905 7255 4454 4730 1779 4486 1902 0488 4697 9601 7423 0539</pre>	Angs): 0.709729 1.382104 1.598713 -0.349107 0.401034 -1.286587 -0.903718 1.655303 2.537415 0.489202 -0.520931 1.445286 -2.229748 -1.372330 -1.738092 -0.821483 -1.367842 Hz): 3.56539 -2.54.384 402.922 580.174 644.013 914.911 1019.688 1119.644 1238.393 1329.78 1421.033 1439.500 3049.877 3096.855 3217.844	-0.843874 -0.240421 0.548536 0.009137 0.371658 -0.097239 0.775320 1.488336 0.253653 -0.211689 -0.504577 -0.502068 0.245099 -1.147986 0.760909 1.807747 -0.267779 00 1.3311700 1.3311700 34 35 34 35 35 37 36 37 36 37 36 37 36 37 36 37 36 37 36 37 36 37 36 37 36 37 37 36 37 37 37 37 37 37 37 37 37 37	144.2458 295.2603 446.4342 589.5122 781.6250 957.1782 1050.7670 1187.5560 1283.2037 1360.7501 1461.2732 1522.7000 3067.4395 3127.0348
	Cartesian 0 H C C C C C C C H H C C C H H H H H H	<pre>: state : 2-A coordinates () -1.953200 -1.081665 -0.088042 -2.176009 0.726041 -1.110227 0.083660 -0.639485 0.370484 1.930202 2.779922 2.344672 -1.537182 -0.827718 0.790085 -0.266085 2.391381 constants (GI) 1 harmonic fre 6467 2848 6658 5905 7255 4454 4730 1779 4486 1902 0488 4697 9601 7423 0539</pre>	Angs): 0.709729 1.382104 1.598713 -0.349107 0.401034 -1.286587 -0.903718 1.655303 2.537415 0.489202 -0.520931 1.445286 -2.229748 -1.372330 -1.738092 -0.821483 -1.367842 iz): 3.565393 -2.229748 -1.367842 iz): 3.565393 -1.367842 iz): 3.565393 -1.367842 iz): 3.565393 -1.367842 iz): 3.565393 -1.367842 iz): 3.565393 -1.367842 iz): 3.565393 -1.367842 iz): 3.565393 -1.367842 iz): 3.565393 -1.367842 -1.37884 -1.37884 -1.37884 -1.37884 -1.37884 -1.37844 -1.37884	-0.843874 -0.240421 0.548536 0.009137 0.371658 -0.097239 0.775320 1.488336 0.253653 -0.211689 -0.504577 -0.502068 0.245099 -1.147986 0.760909 1.807747 -0.267779 00 1.3311700 1.3311700 34 35 34 35 35 37 36 37 36 37 36 37 36 37 36 37 36 37 36 37 36 37 36 37 36 37 37 36 37 37 37 37 37 37 37 37 37 37	144.2458 295.2603 446.4342 589.5122 781.6250 957.1782 1050.7670 1187.5560 1283.2037 1360.7501 1461.2732 1522.7000 3067.4395 3127.0348

E(CCSD(T)/Aug-CC-pVTZ) (Hartree): -420.80534605 E(CCSD)/Aug-CC-pVTZ) (Hartree): -420.73022356 T1 diagnostic: 0.025215 E(MP2/Aug-CC-pVTZ) (Hartree): -420.67701734 E(MP3/Aug-CC-pVTZ) (Hartree): -420.6726327 E(PMP2/Aug-CC-pVTZ) (Hartree): -420.8250327 E(PMP2/Aug-CC-pVTZ) (Hartree): -420.72444558 E(PUHF/Aug-CC-pVTZ) (Hartree): -420.72444558 E(UHF/Aug-CC-pVTZ) (Hartree): -419.13115853 E(UHF/Aug-CC-pVTZ) (Hartree): -419.13115853 E(UHF/Aug-CC-pVTZ) (Hartree): -419.11271414 E(UM062X/Aug-CC-pVTZ) (Hartree): -419.11271414 E(UM062X/Aug-CC-pVTZ) (Hartree): -421.41444056 Electronic state: 2-A Cartesian coordinates (Angs): 0 -1.958174 0.689970 -0.8521

-0.852131

Н	-1.100700	1.371563	-0.255314	
C	-0.107906	1.612556	0.537761	
Ō	-2.173687	-0.365790	0.004806	
c	0.708535	0.416080	0.378459	
c	-1.093869	-1.293638	-0.088837	
c	0.092307	-0.898487	0.784797	
н	-0.666306	1.675348	1.470149	
Н	0.342921	2.551728	0.231718	
C	1.910845	0.483199		
			-0.203602	
0	2.663257	-0.627244	-0.435099	
Н	2.336862	1.429326	-0.517010	
Н	-1.514879	-2.238742	0.254936	
H	-0.805100	-1.382272	-1.137196	
Н	0.835255	-1.693932	0.735464	
Н	-0.255891	-0.826943	1.818525	
Н	3.517194	-0.379830	-0.793344	
Rotational	constants (G	Hz): 3.557000	0 1.3494100	1.1376500
Vibrationa	l harmonic fr	equencies (cm-1)	:	
i2125.	9030	73.825	58	144.8234
242.	5021	249.748	39	277.2143
327.	3942	345.979	2	434.1601
488.		585.149	94	591.6852
631.		647.174		787.8479
874.		885.464		959.9891
1010.		1018.815		1048.2654
1086.		1119.028		1196.7306
1207.		1240.550		1248.2845
1207.		1342.544		1356.1230
1389.		1421.151		1460.2205
1479.		1483.175		1522.4986
1730.		3059.494		3072.5546
3098.		3125.979		3131.2908
3185.		3190.108		3913.8734
Zero-point	correction (Hartree): 0.1343	375	
	3CH2CH2O0.1-6			
	~~~~~~~~			
E(UM062X/A	ug-CC-pVTZ) (	Hartree): -421.4	1379943	
Electronic	state : 2-A			
Cartesian	coordinates (	Angs):		
0	-2.172289	0.392037	-0.380920	
Н	-1.317307	1.295368	-0.178889	
С	-0.206735	1.814036	0.262017	
0	-1.391242	-0.629704	-0.865925	
C	0.611405	0.617457	0.350430	
С	-0.866227	-1.382095	0.221721	
c	0.006509	-0.517110	1.144415	
н	-0.575528	2.200157	1.210717	
н	0.132768	2.587840	-0.419221	
c	1.731349	0.477639	-0.376591	
õ	2.518254	-0.619024	-0.430998	
н		1.275673	-0.997117	
н	2.115330		0.769799	
	-1.684337	-1.853060		
Н	-0.276027	-2.153903	-0.274322	
н	0.755735	-1.145670	1.632699	
Н	-0.605105	-0.096046	1.941020	
H	2.158878	-1.316387	0.126103	
	constants (G			1.3050800
		equencies (cm-1)		
i2020.	1929	84.232	23	122.3046
255.	4016	284.131		331.6035
358.	5807	390.218	38	436.0733
500.	3482	540.905	57	592.0663
625.	1512	680.861	.8	806.0707
858.	9725	915.198	9	955.7221
1018.	3961	1026.948	39	1073.6031
1080.	3392	1124.409	3	1184.5750
1219.		1273.127		1280.3392
1294.		1322.896		1362.4060
1385.		1413.302		1475.8292
1489.		1497.702		1511.2492
1696.		3056.375		3066.6361
3098.		3108.607		3127.2132
3098.		3221.284		
		3221.204 Hartree): 0.1348		3857.8356
Pero .horur	COLLECTION (	nurtree/: 0.1340		
TS HOCHCON	3CH2CH200.1-6	Wahift h 7t		

TS.HOCHCCH3CH2CH200.1-6Hshift.b.Zt

# E(UM062X/Aug-CC-pVTZ) (Hartree): -421.41432079 Electronic state : 2-A Cartesian coordinates (Angs):

restan	coordinates	(Auga).	
0	-2.168964	0.339083	-0.413326
н	-1.346566	1.264500	-0.213022
С	-0.251609	1.827108	0.230581
0	-1.354748	-0.671518	-0.861320
С	0.581625	0.646906	0.357829
С	-0.820534	-1.388581	0.250952
С	0.004495	-0.482768	1.174198
Н	-0.642849	2.226174	1.164337
н	0.078148	2.591364	-0.466420
С	1.697711	0.483597	-0.364566
0	2.402750	-0.677734	-0.310386
Н	2.081282	1.259780	-1.015882

Н	-1.633378	-1.880493	0.788119	
Н	-0.184189	-2.137160	-0.219485	
Н	0.785654	-1.075760	1.647731	
Н	-0.630097	-0.067457	1.955818	
Н	3.189563	-0.617176	-0.854909	
Rotational	L constants (GH	z): 3.109560	0 1.6159400	1.3292500
Vibrationa	al harmonic fre	quencies (cm-1)	:	
i2067	. 2203	80.726	59	124.9799
250	.6726	266.161	17	300.6704
356	.4600	362.914	15	392.0901
485	.5641	539.604	14	596.8966
623	.0864	686.195	59	811.2804
863	. 2249	869.458	37	959.7051
1018	.4655	1026.559	92	1065.5672
1082	.7047	1121.811	13	1197.6638
1225	.5901	1247.196	34	1275.1394
1282	. 8936	1324.165	50	1362.3878
1380	.6641	1412.340	04	1475.0907
1485	.7310	1494.020	01	1503.3449
1716	. 2163	3068.895	58	3089.5693
3101	. 5952	3126.897	4	3144.1488
3189	. 2682	3192.618	31	3910.7707
Zero-point	t correction (H	artree): 0.1346	319	

# **Appendix B**

# Supporting Information: Rosanka et al. (2020)

In the following, the supplemental material of Rosanka et al. (2020) (here Chapter 4) is presented.

Supplement of Atmos. Chem. Phys., 20, 6671–6686, 2020 https://doi.org/10.5194/acp-20-6671-2020-supplement © Author(s) 2020. This work is distributed under the Creative Commons Attribution 4.0 License.



Supplement of

# Atmospheric chemical loss processes of isocyanic acid (HNCO): a combined theoretical kinetic and global modelling study

Simon Rosanka et al.

Correspondence to: Hue M. T. Nguyen (hue.nguyen@hnue.edu.vn) and Domenico Taraborrelli (d.taraborrelli@fz-juelich.de)

The copyright of individual parts of the supplement might differ from the CC BY 4.0 License.

#### Contents

Additional modifications to chemical mechanism in EMAC	2
a. Gas phase	2
b. Aqueous phase	2
HNCO + OH potential energy surface	3
a. M06-2X/aug-cc-pVTZ PES and reaction diagram	3
b. Geometries obtained using M06-2X/aug-cc-pVTZ	4
HNCO + Cl potential energy surface	5
a. CCSD(T)/aVTZ//B3LYP/aVTZ extended PES and reaction diagram	5
b. Geometries obtained using B3LYP/aug-cc-pVTZ	7
c. Geometries obtained using M06-2X/aug-cc-pVTZ1	1
d. Energetic and entropic data1	2
HNCO + NO ₃ potential energy surface	5
a. M06-2X/aug-cc-pVTZ PES and reaction diagram1	5
b. Geometries obtained using M06-2X/aug-cc-pVTZ1	6
$HNCO + O_3$ potential energy surface	7
a. CCSD(T)/aVTZ//M06-2X/aVTZ extended PES and reaction diagram	7
b. Geometries obtained using M06-2X/aug-cc-pVTZ1	9
c. Energetic and entropic data2	4
Raw quantum chemical data2	8

# Additional modifications to chemical mechanism in EMAC

#### a. Gas phase

Reaction	Rate coefficient and branching ratio	Reference	
$NH_2CHO + OH \rightarrow HNCO + HO_2 + H_2O$	$4.47 \times 10^{-12}$	Bunkan et al., 2016	
$CH_3NO_2 + OH \rightarrow HCHO + NO_2 + H_2O$	$5.8 \times 10^{-13} \times exp(-1102/T)$	Calvert et al., 2008	
$CH_3NO_2 + hv \rightarrow CH_3 + NO_2$	-	Taylor et al., 1980	
$CH_3NH_2 + OH \rightarrow CH_2NH + H_2O + HO_2$	$1.97 \times 10^{-11}$	Nielsen et al., 2012	
$(CH_3)_2NH + OH \rightarrow CH_2NCH_3 + HO_2$	0.42×6.71×10 ⁻¹¹	Nielsen et al., 2012	
$(CH_3)_2NH + OH \rightarrow CH_3NHCH_2 + H_2O$	$0.58 \times 6.71 \times 10^{-11}$	Nielsen et al., 2012	
$CH_3NHCH_2 \rightarrow CH_2NCH_3 + HO_2$	$0.55 \times 1.0 \times 10^{6}$	Nielsen et al., 2012	
$CH_3NHCH_2 \rightarrow CH_3NHCH_2O_2$	$0.45 \times 1.0 \times 10^{6}$	Nielsen et al., 2012	
$CH_3NHCH_2O_2 + NO \rightarrow CH_3NHCHO + NO_2 + HO_2$	$0.5 \times 2.54 \times 10^{12} \times \exp(360/T)$	Nielsen et al., 2012	
$CH_3NHCH_2O_2 + NO \rightarrow CH_2NH + HCHO + NO_2 + HO_2$	$0.5 \times 2.54 \times 10^{12} \times \exp(360/T)$	Nielsen et al., 2012	
$(CH_3)_3N + OH \rightarrow (CH_3)_2NCH_2O_2 + H_2O$	4.50×10 ⁻¹¹	Nielsen et al., 2012	
$(CH_3)_2NCH_2O_2 + NO \rightarrow (CH_3)_2NCHO + NO_2 + HO_2$	$0.4 \times 2.54 \times 10^{12} \times \exp(360/T)$	Nielsen et al., 2012	
$(CH_3)_2NCH_2O_2 + NO \rightarrow CH_2NCH_3 + HCHO + NO_2 + HO_2$	$0.6 \times 2.54 \times 10^{12} \times \exp(360/T)$	Nielsen et al., 2012	

Table 1: Reactions added to MOM supplementing reactions presented in main text

# b. Aqueous phase

Table 2: Reactions added to aqueous phase mechanism in the submodel SCAV of EMAC

Reaction	Rate coefficient Reference	
$HNCO + H^+ \rightarrow NH_3 + CO_2 + H^+$	$4.4 \times 10^7 \times \exp(-6000/T)$	Borduas et al., 2016b
$HNCO \rightarrow NH_3 + CO2$	8.9×10 ⁶ ×exp(-6770/T)	Borduas et al., 2016b
$NCO^{-} \rightarrow NH_3 + HCO_3^{-}$	$7.2 \times 10^8 \times \exp(-10900/T)$	Borduas et al., 2016b
$NH_2CHO + OH \rightarrow HNCO + H_2O + HO_2$	$5.0 \times 10^{8}$	Barnes et al., 2010
$CN^- + OH \rightarrow HNCO + HO_2$	7.35×10 ⁹	Behar 1974
$HCN + OH \rightarrow H_2O + product$	$6.00 \times 10^7$	Buechler et al., 1976

HNCO + OH potential energy surface

a. M06-2X/aug-cc-pVTZ PES and reaction diagram

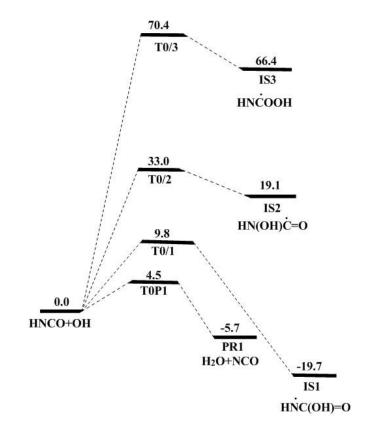


Figure 1: OH addition and hydrogen abstraction pathways of the HNCO + OH reaction calculated at the M06-2X/ aug-cc-pVTZ level of theory


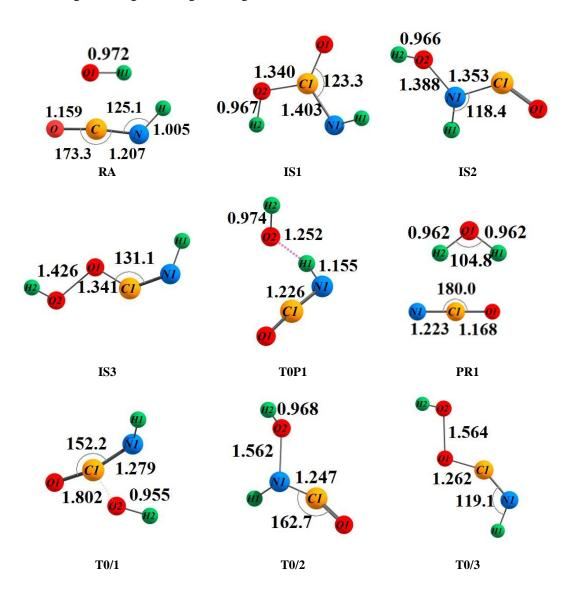


Figure 2: Diagram of the HNCO + OH reaction

#### b. Geometries obtained using M06-2X/aug-cc-pVTZ

Bond lengths in Ångstrom, angles in degrees



#### HNCO + Cl potential energy surface

#### a. CCSD(T)/aVTZ//B3LYP/aVTZ extended PES and reaction diagram

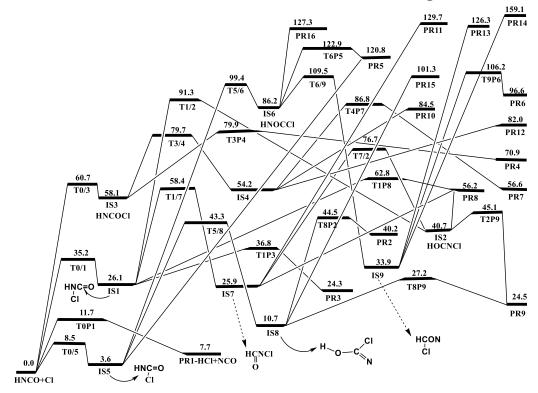


Figure 3: Detailed potential energy surface of the HNCO + Cl reaction based on ZPE-corrected CCSD(T)/aug-cc-pVTZ//B3LYP/aug-cc-pVTZ energies. The intermediates are depicted below.

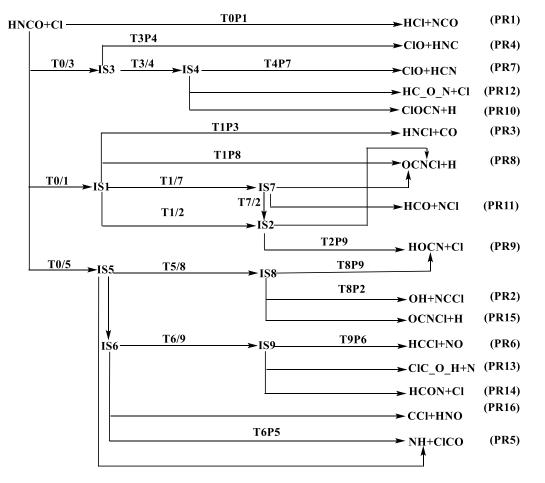
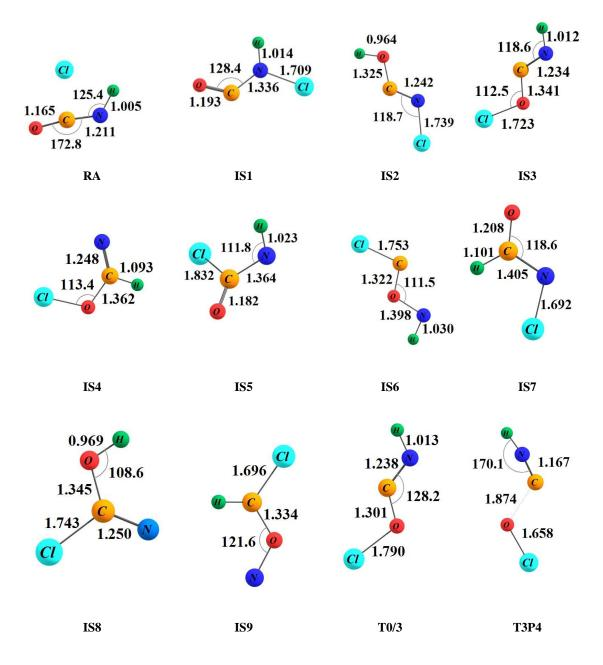


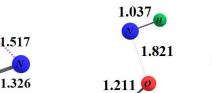
Figure 4: Diagram of the HNCO + Cl reaction

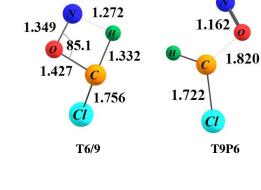
Bond lengths in Ångstrom, angles in degrees

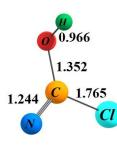


7

 $\boldsymbol{C}$ 149.4 1.168 )73 1.821 1.246 1.177 1.179 1.809 1.155 1.281 1.221 124.6 69.1 1.284 1.833 1.407 1.651 1.946 **Cl** 1.400 С Cl T0P1 T1P8 T1/7 T4P7 Cl 1.631 1.140 1.248 1.846 1.237 H C 1.010 92.2 H 1.155 1.263 1.884 1.359 1.024 146.0 2.075 1.684 1.734 1.193 Cl C Cl T0/1 T1P3 T3P4 T1/2 1.233 0.966 1.301 H 1.911 Cl. 1.534 1.292 1.298 1.310 2.096 1.207 147.8 1.162 1.259 1.768 1.731 1.936 C Cl Cl T7/2 T2P9 T0/5 T5/6







T5/8

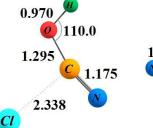
1.199

1.293

Cl


112.4

1.717



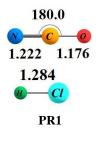
1.791

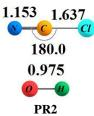
**Cl** T6P5



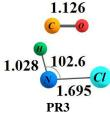
T8P9

PR9





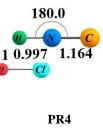
**T8P2** 



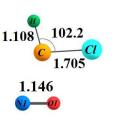
1.590

0---<u>Cl</u>

PR7

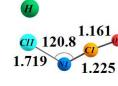


1.039 1.039 129.4 1.155 PR5

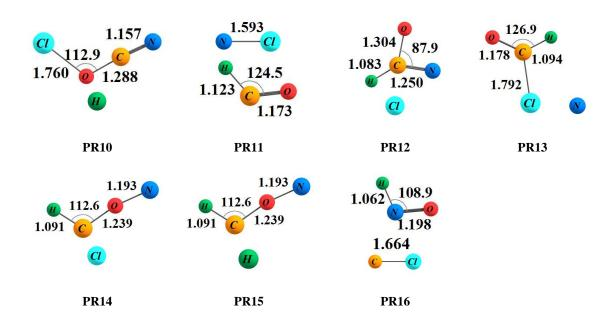


PR6

 $\begin{array}{c}
102.6 \\
1.695 \\
PR3 \\
180.0 \\
\hline
0.66 \\
1.146 \\
\hline
\end{array}$ 




PR8



# c. Geometries obtained using M06-2X/aug-cc-pVTZ

Bond lengths in Ångstrom, angles in degrees



# d. Energetic and entropic data

Table 3: Gibbs free energies $(\Delta G^{\theta})$ and entropies $(\Delta S^{\theta})$ for the Cl + HNCO reaction products at the CCSD(T)//B3LYP/aug-cc-pVTZ level of theory
A

Species	(∆G ⁰ ) (298.15 K) (kcal mol ⁻¹ )	$(\Delta S^0)$ (298.15 K) (cal mol ⁻¹ K ⁻¹ )
PR1 (HCl + NCO)	6.9	3.7
PR2 (OH + NCCl)	39.6	3.9
PR3 (HNCl + CO)	21.9	10.0
PR4 (OCl + HNC)	69.2	7.0
PR5 (NH + ClCO)	118.7	9.3
PR6 (HCCl + NO)	94.1	10.2
PR7 (HCN + OCl)	92.6	-0.5
PR8 (OCNCl + H)	56.8	-0.7
PR9 (HOCN + Cl)	24.3	0.7
PR10 (ClOCN + H)	92.6	-0.5
PR11 (HCO + NCl)	118.3	9.8
PR12 (HC(O)N + Cl)	88.7	1.7
PR13 (HC(O)Cl + NCl)	125.62	2.2
PR14 (HCON + Cl)	158.9	0.6
PR15 (ClC(O)N + H)	102.0	-1.1
PR16 (CCl + HNO)	124.7	10.1

Species	B3LYP	CCSD(T)	Literature
PR1 (HCl + NCO)	7.6	8.01	8.7
PR2 (OH + NCCl)	49.6	39.6	
PR3 (HNCl + CO)	26.3	24.7	
PR4 (OCl + HNC)	70.0	84.5	
PR5 (NH + ClCO)	127.3	121.4	123.4
PR6 (HCCl + NO)	129.2	127.6	
PR7 (ClO+HCN)	56.6	52.4	
PR8 (OCNCl + H)	58.2	56.8	
PR9 (HOCN + Cl)	28.4	24.3	21.4
PR10 (ClOCN + H)	96.7	92.4	
PR11 (HCO + NCl)	120.4	118.3	
PR12 (HC(O)N + Cl)	95.1	84.5	
PR13 (HC(O)Cl + NCl)	136.9	126.3	
PR14 (HCON + Cl)	165.5	159.0	
PR15 (ClC(O)N + H)	109.9	101.9	
PR16 (CCl + HNO)	129.2	127.6	

Table 4: Comparison of calculated heats of reaction (kcal mol¹) of the products of the HNCO + Cl reaction, against available literature data at 298.15 K. Levels of theory used are B3LYP/aug-cc-pVTZ (designated as B3LYP) and CCSD(T)/aug-cc-pVTZ (CCSD(T). Literature data is from NIST (webbook.nist.gov).

Species	B3LYP	CCSD(T)
RA(HNCO+Cl)	0.0	0.0
IS1	26.1	26.1
IS2	41.3	40.7
IS3	58.8	58.1
IS4	55.6	54.2
IS5	3.9	3.6
IS6	70.7	86.2
IS7	26.5	25.9
IS8	12.5	10.7
IS9	87.3	33.9
T0P1	6.7	11.7
Т0/1	30.6	35.2
T1P3	39.0	36.8
Τ1/2	93.3	91.3
T1/7	55.2	56.4
T2P9	43.6	45.1
T1P8	62.1	62.8
T2/7	76.3	76.7
Т0/3	58.6	60.7
T3/4	75.3	79.7
T3P4	78.4	79.9
T0/5	5.7	8.5
T5/8	65.6	43.3
T5/6	99.9	99.4
T6P5	104.2	122.9
Тб/9	114.8	109.5
T9P6	105.4	106.2
T8P2	47.9	44.5
T8P9	28.3	28.4
PR1 (HCl + NCO)	7.2	7.7
PR2 (OH + NCCI)	45.3	40.2
PR3 (HNCl + CO)	28.7	24.3
PR4 (Ocl + HNC)	71.7	70.9
PR5 (NH + ClCO)	129.3	120.8
PR6 (HCCl + NO)	101.0	96.6
PR7 (ClO + HCl)	96.1	82.0
PR8 (OCNCl + H)	57.6	56.2
PR9 (HOCN $+$ Cl)	28.5	24.5
PR10 (ClOCN+H)	96.1	82.0
PR11 (HCO+NCl)	122.8	120.7
PR12 (HC(O)N+Cl)	90.9	84.5
PR13 (HC(O)Cl+N)	137.6	126.3
PR14 (HCON+Cl)	165.6	159.1
PR15 (ClC(O)N+H)	109.2	101.3
PR16 (CCl+HNO)	131.7	127.3

Table 5: Theoretical predication of relative energies $\Delta E$ (kcal/mol) for reactants, intermediates, transition
states and products of the Cl + HNCO reaction. Levels of theory used are B3LYP/aug-cc-pVTZ (designated
as B3LYP) and CCSD(T)/aug-cc-pVTZ//B3LYP (CCSD(T))

HNCO + NO₃ potential energy surface

a. M06-2X/aug-cc-pVTZ PES and reaction diagram

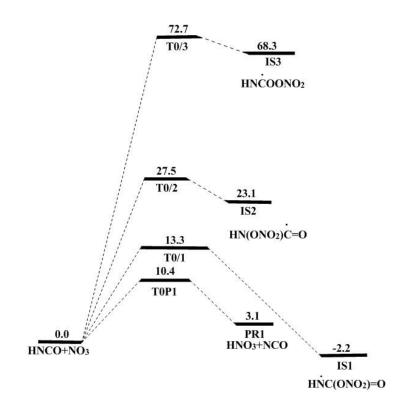


Figure 5: NO₃ addition and hydrogen abstraction pathways of the HNCO + NO₃ reaction calculated at the M06-2X/ aug-cc-pVTZ level of theory

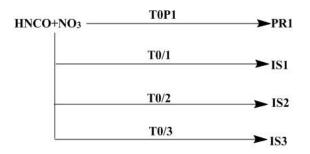
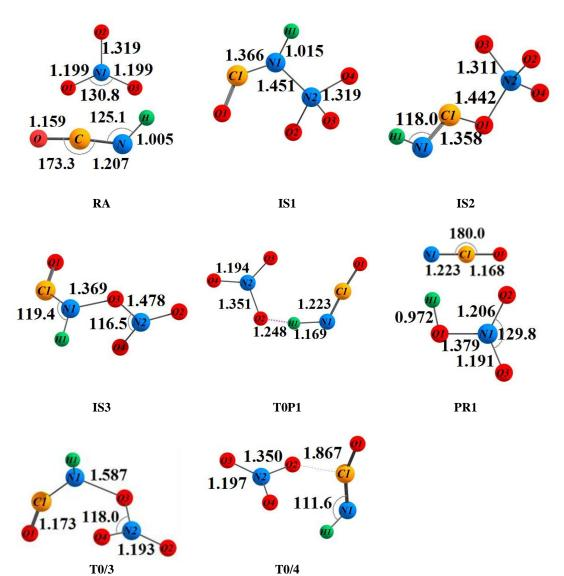


Figure 6: Diagram of the HNCO + NO₃ reaction

### b. Geometries obtained using M06-2X/aug-cc-pVTZ

Bond lengths in Ångstrom, angles in degrees





# HNCO + O₃ potential energy surface

#### a. CCSD(T)/aVTZ//M06-2X/aVTZ extended PES and reaction diagram

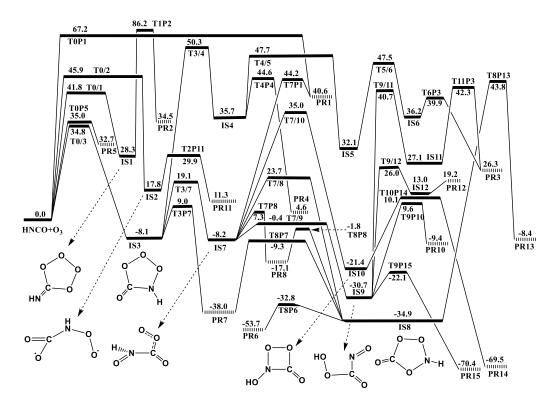


Figure 7: Detailed potential energy surface of the HNCO +  $O_3$  reaction based on ZPE-corrected CCSD(T)/aug-cc-pVTZ//M06-2X/aug-cc-pVTZ energies. The intermediates are depicted below.

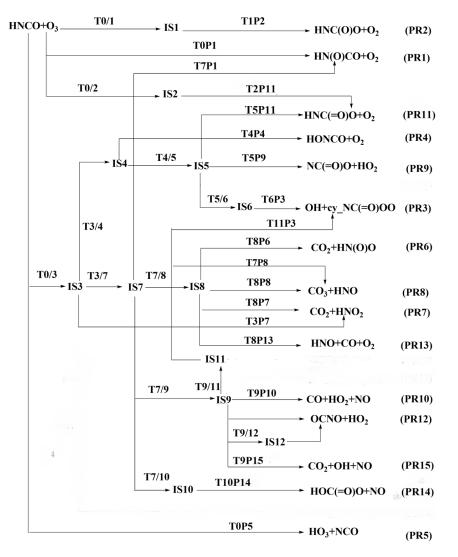
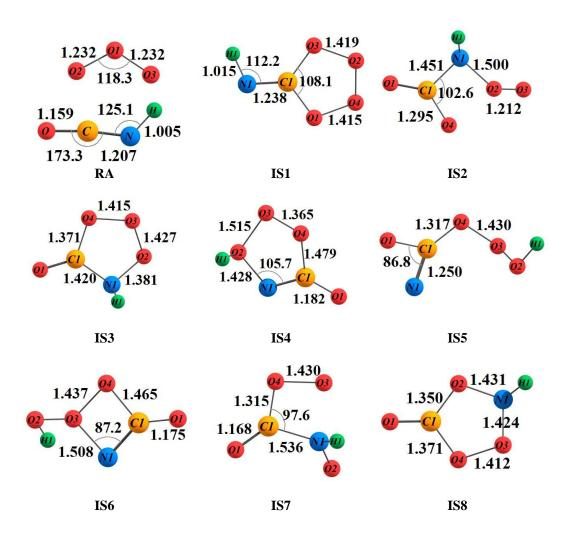


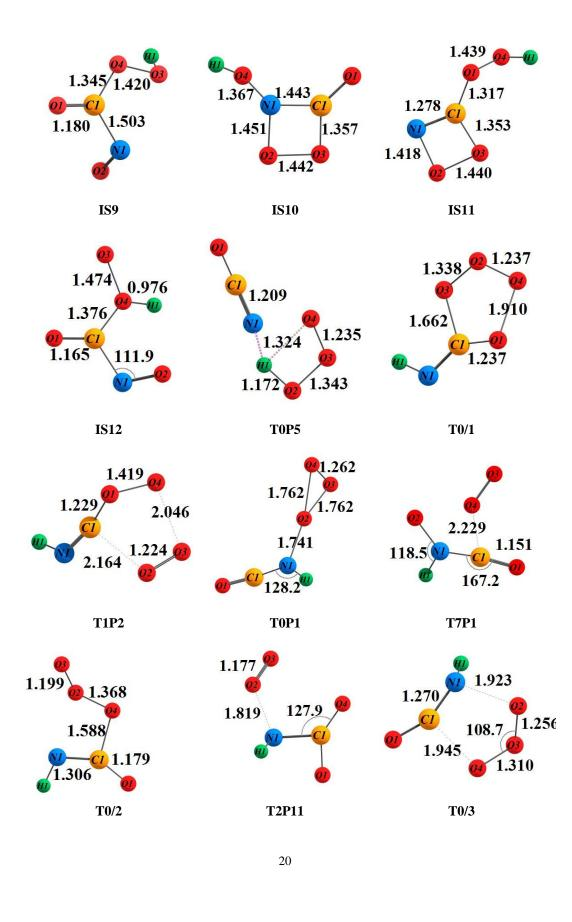
Figure 8: Diagram of the HNCO +  $O_3$  reaction

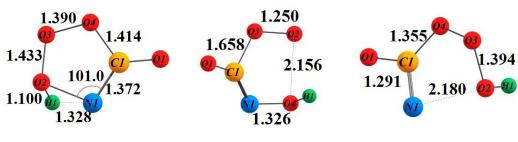
#### b. Geometries obtained using M06-2X/aug-cc-pVTZ

Bond lengths in Ångstrom, angles in degrees



 $\mathbf{295}$ 

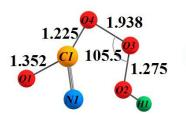


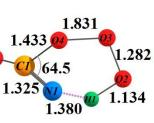


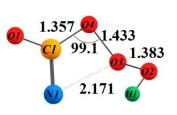








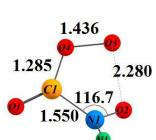




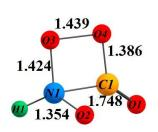


1.99

1.270



T5P11



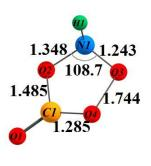
T7/8

T5/6



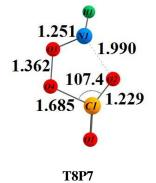
96.3

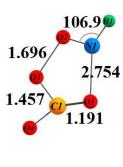
1.413



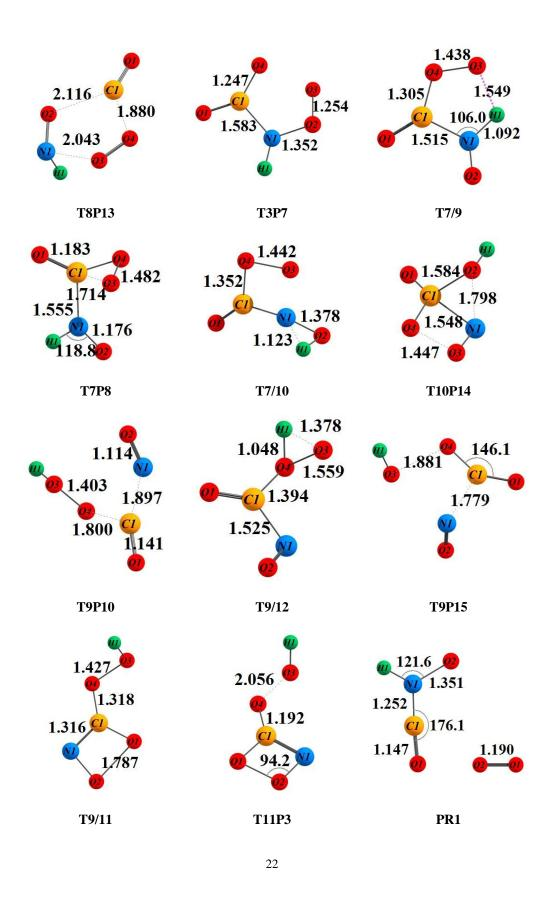
**T8P6** 

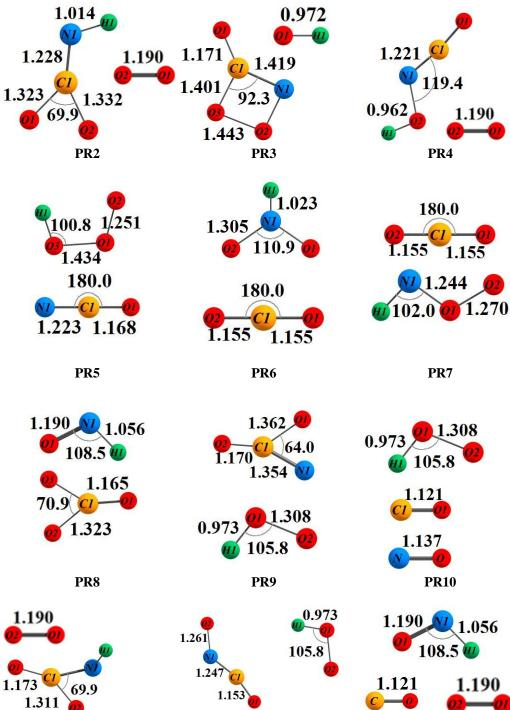
T3/7





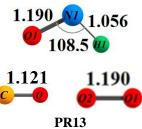
**T8P8** 

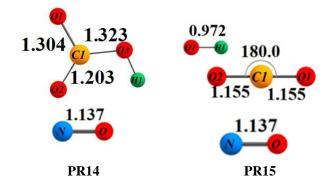




**PR12** 

**PR11** 





# c. Energetic and entropic data

Energies	(ΔG°) (298.15 K)	(ΔS°) (298.15 K)	
Species	(kcal mol ⁻¹ )	$(cal mol^{-1}K^{-1})$	
$PR1 (HN(O)CO + O_2)$	41.7	-3.1	
PR2 (HNC(=O)O + $O_2$ )	34.5	-5.5	
PR3 (cy_NC(=O)OO + OH)	22.8	-5.2	
PR4 (HONCO $+$ O ₂ )	5.6	-2.4	
PR5 (HO3 + NCO)	29.5	1.8	
$PR6 (HN(O)O + CO_2)$	-60.3	-2.3	
PR7 (HNOO + $CO_2$ )	-41.7	-5.4	
PR8 (HNO $+$ CO ₃ )	-21.7	-1.6	
PR9 (NC(=O)O + HO ₂ )	15.7	2.9	
$PR10 (HO_2 + CO + NO)$	-23.3	34.7	
PR11 (HNC(=O)O + O ₂ )	12.7	-5.8	
PR12 $(HO_2 + ONCO)$	13.2	4.2	
$PR13 (HNO + O_2 + CO)$	-21.8	32.8	
PR14 (HOC(=O)O + NO)	-74.4	-0.4	
$PR15 (HO_2 + CO + NO)$	-82.1	26.7	

Table 6: Gibbs free energies  $(\Delta G_0)$  and entropies  $(\Delta S_0)$  for the  $O_3$  + HNCO reaction<br/>products at the CCSD(T)//M06-2X /aug-cc-pVTZ level of theory

Species	M06-2X	CCSD(T)	Reference ^{a,b,c}
PR1 (HN(O)CO + $O_2$ )	34.4	40.8	
PR2 (HNC(=O)O + $O_2$ )	37.1	41.0	
PR3 (cy_NC(=O)OO + OH)	14.0	21.2	
PR4 (HONCO $+$ O ₂ )	-2.1	4.9	
PR5 ( $HO_3 + NCO$ )	29.5	30.1	30.4
$PR6 (HN(O)O + CO_2)$	-61.0	-56.1	
PR7 (HNOO + $CO_2$ )	-45.6	-43.3	
PR8 (HNO $+$ CO ₃ )	-27.9	-22.2	
PR9 (NC(=O)O + HO ₂ )	5.9	16.6	
$PR10 (HO_2 + CO + NO)$	-19.8	-13.0	-11.3
PR11 (HNC(=O)O + O ₂ )	6.4	11.0	
PR12 (HO ₂ + ONCO)	1.3	14.5	
PR13 (HNO + $O_2$ + CO)	-18.5	-12.0	-10.4
PR14 (HOC(=O)O + NO)	-84.5	-74.5	
$PR15 (HO_2 + CO + NO)$	-82.0	-74.1	-72.9

Table 7: Comparison of calculated heats of reaction (kcal mol⁻¹) of the products of the  $O_3$  + HNCOreaction, against available literature data at 298.15 K. Levels of theory used are M06-2X/aug-cc-pVTZ(designated as M06-2X) and CCSD(T)/aug-cc-pVTZ (CCSD(T)

^a Ruscic, B. and Bross, D. H.: Active Thermochemical Tables (ATcT) values based on ver. 1.122g of the Thermochemical Network (2019); available at ATcT.anl.gov, Argonne National Laboratory Active Thermochemical Tables [online] Available from: <u>http://atct.anl.gov/</u>, 2019.

^b Ruscic, B., Pinzon, R. E., von Laszewski, G., Kodeboyina, D., Burcat, A., Leahy, D., Montoya, D. and Wagner, A. F.: Active Thermochemical Tables: thermochemistry for the 21st century, in SciDAC 2005: Scientific Discovery Through Advanced Computing, vol. 16, edited by A. Mezzacappa, pp. 561–570, Iop Publishing Ltd, Bristol., 2005.

Species	M06-2X	CCSD(T)
RA(HNCO+O ₃ )	0.0	0.0
IS1	13.0	28.3
IS2	20.7	17.8
IS3	-23.8	-8.1
IS4	21.8	35.7
IS5	31.4	32.1
IS6	25.7	36.2
IS7	-18.7	-8.2
IS8	-44.9	-34.9
IS9	-45.3	-30.7
IS10	-36.5	-21.4
IS11	13.6	27.1
IS12	9.5	13.0
T0P5	27.6	35.0
T0/1	37.9	41.8
T1P2	75.4	86.2
Г0/2	43.2	45.9
Г2Р11	25.9	29.9
Г0Р1	62.4	67.2
Г7Р1	31.7	44.2
Γ0/3	29.4	34.8
Γ3/4	37.1	50.3
Г4Р4	15.4	44.6
Γ4/5	39.2	47.7
Г5Р9	50.1	46.7
T5P11	30.1	37.1
Т5/б	40.1	47.5
Г6Р3	50.3	39.9
ГЗР7	-1.5	9.0
Γ3/7	10.6	19.1
Г7Р8	-4.0	7.25
Γ7/8	8.7	23.7
Г8Р6	-44.4	-32.8
Г8Р7	-20.4	-9.3
T8P8	-7.1	-1.8
T7/9	-10.4	-0.4
Т7/10	21.1	35.0
Г8Р13	37.4	43.8

Table 8: Theoretical predication of relative energies $\Delta E$ (kcal/mol) for reactants, intermediates,
transition states and products of the $O_3$ + HNCO reaction. Levels of theory used are
M06-2X/aug-cc-pVTZ (designated as M06-2X) and CCSD(T)/aug-cc-pVTZ (CCSD(T)

35.3

14.3

1.3

-8.3

57.1

40.7

26.0

9.6

-22.1

42.3

T9/11

T9/12

T9P10

T9P15

T11P3

		10.1
T10P14	-0.5	10.1
$PR1 (HN(O)CO + O_2)$	34.3	40.6
$PR2 (HNC(=O)O + O_2)$	28.3	34.5
PR3 (cy_NC(=O)OO + OH)	14.0	26.3
$PR4 (HONCO + O_2)$	-2.4	4.6
PR5 ( $HO_3 + NCO$ )	29.6	32.7
PR6 (HN(O)O + $CO_2$ )	-60.8	-53.7
PR7 (HNOO $+$ CO ₂ )	-45.3	-38.0
PR8 (HNO $+$ CO ₃ )	-27.9	-17.1
PR9 (NC(= $O$ ) $O$ + H $O_2$ )	5.9	21.6
$PR10 (HO_2 + CO + NO)$	-21.2	-9.4
PR11 (HNC(=O)O + $O_2$ )	6.7	11.3
PR12 (HO ₂ + ONCO)	1.0	19.2
$PR13 (HNO + O_2 + CO)$	-19.9	-8.4
PR14 (HOC(=O)O + NO)	-84.4	-69.5
$PR15 (HO_2 + CO + NO)$	-83.3	-70.4

### Raw quantum chemical data

**** HNCO + OH : M06-2X/aug-cc-pVTZ geometry Fragments Н2О E(CCSD(T)/Aug-CC-pVDZ) (Hartree): -76.27379178 E(CCSD/Aug-CC-pVDZ) (Hartree): -76.26857150 T1 diagnostic: 0.012291 E(MP2/Aug-CC-pVDZ) (Hartree): -76.26080866 E (MP2/Aug-CC-pVD2) (Hartree): -76.26080866 E (MP3/Aug-CC-pVD2) (Hartree): -76.26554049 E (RHF/Aug-CC-pVD2) (Hartree): -76.34229785 E (CCSD (T)/Aug-CC-pVT2) (Hartree): -76.33365392 T1 diagnostic: 0.010020 E (MP2/Aug-CC-pVT2) (Hartree): -76.33365392 E (CCSD (T)/Aug-CC-pVT2) (Hartree): -76.33161488 E (RHF/Aug-CC-pVT2) (Hartree): -76.06047622 E (CCSD (T)/Aug-CC-pVQ2) (Hartree): -76.35418141 T1 diagnostic: 0.009322 E (MP2/Aug-CC-pVQ2) (Hartree): -76.35189638 E (MF3/Aug-CC-pVQ2) (Hartree): -76.35263788 E (MF3/Aug-CC-pVQ2) (Hartree): -76.35263788 E (MF3/Aug-CC-pVQ2) (Hartree): -76.3658061 E (RHF/Aug-CC-pVQ2) (Hartree): -76.43010625 E (RM062X/Aug-CC-pVTZ) (Hartree): -76.43010625 Point group : C2V Electronic state : 1-A1 Cartesian coordinates (Angs): H 0.000000 0.762173 H -0.000000 -0.762173 -0.466394 -0.466394 0 0.000000 0.00000 0.116598 Rotational constants (GHz): 830.6570700 431.6138700 284.0302400 Vibrational harmonic frequencies (cm-1): 1621.7919 3864.9482 3966.9566 Zero-point correction (Hartree): 0.021537 HNCO ----E(CCSD(T)/Aug-CC-pVDZ) (Hartree): -168.30258465 E(CCSD/Aug-CC-pVDZ) (Hartree): -168.28124890 T1 diagnostic: 0.018038 E(MP2/Aug-CC-pVDZ) (Hartree): -168.27384689 E(MP2/Aug-CC-pVDZ) (Hartree): -168.27384035 E(RHF/Aug-CC-pVDZ) (Hartree): -168.41561675 T1 diagnostic: 0.017532 E(CCSD(T)/Aug-CC-pVTZ) (Hartree): -168.41561675 T1 diagnostic: 0.017532 E(MP2/Aug-CC-pVTZ) (Hartree): -168.41955710 E(MP3/Aug-CC-pVTZ) (Hartree): -168.41062749 E(RHF/Aug-CC-pVTZ) (Hartree): -168.48067842 E(CCSD(T)/Aug-CC-pVQZ) (Hartree): -168.48667842 E(CCSD(Aug-CC-pVQZ) (Hartree): -168.48667842 E(CCSD(Aug-CC-pVQZ) (Hartree): -168.4658212 E(MP2/Aug-CC-pVQZ) (Hartree): -168.46658212 E(MP2/Aug-CC-pVQZ) (Hartree): -168.46658212 E(MP3/Aug-CC-pVQZ) (Hartree): -168.4665305 E(RM062X/Aug-CC-pVQZ) (Hartree): -168.68730418 Electronic state: 1-A Cartesian coordinates (Angs): 0.0000 E(CCSD(T)/Aug-CC-pVDZ) (Hartree): -168.30258465 Electronic state : 1-A Cartesian coordinates (Angs): N 1.154202 -0. C -0.045116 0. O -1.204025 0. H 1.823480 0 -0.122224 0.016799 0.015866 0.000000 0.000000 H 1.823480 ( Rotational constants (GHz): 0.627848 : 879.6416200 0.000002 11.0472300 11.1877300 Vibrational harmonic frequencies (cm-1): 565.6997 1369.4348 656.9786 786.0660 630.2 2362.7298 - 02150 3698.6854 Zero-point correction (Hartree): 0.021505 NCO E(CCSD(T)/Aug-CC-pVDZ) (Hartree): -167.62691510 E(CCSD/Aug-CC-pVDZ) (Hartree): -167.60765916

```
T1 diagnostic: 0.026290
E(MP2/Aug-CC-pVD2) (Hartree): -167.58945819
E(MP3/Aug-CC-pVD2) (Hartree): -167.59640402
E(PMP2/Aug-CC-pVD2) (Hartree): -167.59849852
```

E(PMP3/Aug-CC-pVDZ) (Hartree): -167.60212188 E(PUHF/Aug-CC-pVDZ) (Hartree): -167.16611850 E(UHF/Aug-CC-pVDZ) (Hartree): -167.15459686 E(CCSD(T)/Aug-CC-pVTZ) (Hartree): -167.76182535 E(CCSD/Aug-CC-pVTZ) (Hartree): -167.73450406 T1 diagnostic: 0.025897 E(MP2/Aug-CC-pVT2) (Hartree): -167.72247683 E(MP3/Aug-CC-pVT2) (Hartree): -167.72587006 E(MF3/Aug-CC-pVT2) (Hartree): -167.72587006 E(PMP2/Aug-CC-pVT2) (Hartree): -167.73164060 E(PMP3/Aug-CC-pVT2) (Hartree): -167.73164486 E(PUHF/Aug-CC-pVT2) (Hartree): -167.20496466 E(UHF/Aug-CC-pVT2) (Hartree): -167.19327287 E(CCSD/T)/Aug-CC-pVQ2) (Hartree): -167.80302538 E(CCSD/Aug-CC-pVQ2) (Hartree): -167.77384889 T1 diagnostic: 0.025889 T1 diagnostic: 0.025899 T1 diagnostic: 0.025899 E(MP2/Aug-CC-pVQZ) (Hartree): -167.76694762 E(MP3/Aug-CC-pVQZ) (Hartree): -167.76640616 E(PMP2/Aug-CC-pVQZ) (Hartree): -167.77617939 E(PMP3/Aug-CC-pVQZ) (Hartree): -167.77220396 E(PUHF/Aug-CC-pVQZ) (Hartree): -167.21556437 E(UHF/Aug-CC-pVQZ) (Hartree): -167.20379254 E(UM062X/Aug-CC-pVTZ) (Hartree): -168.00175758 Point group : C*V Cartesian coordinates (Angs): 0.000000 N 0.000000 -1.2598100.000000 -0.037198 С 0.000000 00000 1.130232 0.0000000 11.8429381 0 0.000000 0.000000 Rotational constants (GHz): 0.0000000 Vibrational harmonic frequencies (cm-1): 11.8429381 614.6584 ( PI) 533.0069 ( PI) 2040.1488 ( SG) 1326.9293 ( SG) Zero-point correction (Hartree): 0.010285 OH E(CCSD(T)/Aug-CC-pVDZ) (Hartree): -75.58402 E(CCSD/Aug-CC-pVDZ) (Hartree): -75.58066382 T1 diagnostic: 0.012130 -75.58402897 E(CCSD/AUG-CC-PVDZ) (Hartree): -75.58066382 T1 diagnostic: 0.012130 E(MP2/Aug-CC-PVDZ) (Hartree): -75.56736301 E(MP3/Aug-CC-PVDZ) (Hartree): -75.56732488 E(PMP3/Aug-CC-PVDZ) (Hartree): -75.56732488 E(MP3/Aug-CC-PVDZ) (Hartree): -75.40358239 E(CCSD(T)/Aug-CC-PVTZ) (Hartree): -75.40358239 E(CCSD(T)/Aug-CC-PVTZ) (Hartree): -75.63969553 T1 diagnostic: 0.010033 E(MP2/Aug-CC-PVTZ) (Hartree): -75.62833093 E(MP3/Aug-CC-PVTZ) (Hartree): -75.62833093 E(MP3/Aug-CC-PVTZ) (Hartree): -75.62832174 E(PMP3/Aug-CC-PVTZ) (Hartree): -75.63903909 E(PMP2/Aug-CC-PVTZ) (Hartree): -75.62832174 E(MP3/Aug-CC-PVTZ) (Hartree): -75.62832174 E(MP3/Aug-CC-PVTZ) (Hartree): -75.628309309 E(CCSD(T)/Aug-CC-PVTZ) (Hartree): -75.628309309 E(CCSD(T)/Aug-CC-PVTZ) (Hartree): -75.628009309 E(CCSD/Aug-CC-PVZ2) (Hartree): -75.66449303 E(CCSD/Aug-CC-PVQ2) (Hartree): -75.6461096 E(MP2/Aug-CC-PVZ2) (Hartree): -75.6461096 T1 diagnostic: 0.009515 E(MP2/Aug-CC-pVQ2) (Hartree): -75.64661096 E(MP3/Aug-CC-pVQ2) (Hartree): -75.65671803 E(MP2/Aug-CC-pVQ2) (Hartree): -75.6578601 E(PMP3/Aug-CC-pVQ2) (Hartree): -75.6578601 E(PUHF/Aug-CC-pVQ2) (Hartree): -75.42993312 E(UHF/Aug-CC-pVQ2) (Hartree): -75.42654255 E(UHF/Aug-CC-pVQZ) (Hartree): -75.42654255 E(UM062X/Aug-CC-pVTZ) (Hartree): -75.73381015 Point group : C*V Cartesian coordinates (Angs): 0.000000 0.000000 0.000000 0.000000 о н 0.108007 00000 -0.864057 0.0000000 564.1304540 564.1304540 Rotational constants (GHz): 0.0000000 Vibrational harmonic frequencies (cm-1): 3767.8625 ( SG) Zero-point correction (Hartree): 0.008584 Adducts HNC_OH_O (HNC(OH)O) E(CCSD(T)/Aug-CC-pVDZ) (Hartree): -243.92382876 E(CCSD/Aug-CC-pVDZ) (Hartree): -243.89930153 T1 diagnostic: 0.024293 TI dlagnostic: 0.024293 E(MP2/Aug-CC-pVD2) (Hartree): -243.87662636 E(MP3/Aug-CC-pVD2) (Hartree): -243.88756468 E(MP2/Aug-CC-pVD2) (Hartree): -243.88095809 E(MP3/Aug-CC-pVD2) (Hartree): -243.89045477 E(PUHF/Aug-CC-pVD2) (Hartree): -243.22614352 E(UHF/Aug-CC-pVDZ) (Hartree): -243.22051292 E(CCSD(T)/Aug-CC-pVTZ) (Hartree): -244.12846223 E(CCSD/Aug-CC-pVTZ) (Hartree): -244.09269439

```
T1 diagnostic: 0.022869
 E(MP2/Aug-CC-pVTZ) (Hartree): -244.07895732
E(MP3/Aug-CC-pVTZ) (Hartree): -244.08473400
 E(PMP2/Aug-CC-pVTZ) (Hartree): -244.08346168
E(PMP3/Aug-CC-pVTZ) (Hartree): -244.08772099
 E(PUHF/Aug-CC-pVTZ) (Hartree): -243.28345339
E(UHF/Aug-CC-pVTZ) (Hartree): -243.287757772
E (UHF/Aug-CC-pVT2) (Hartree): -243.27757772
E (CCSD(T)/Aug-CC-pVQ2) (Hartree): -244.19131662
E (CCSD/Aug-CC-pVQ2) (Hartree): -244.15292312
T1 diagnostic: 0.022449
E (MP2/Aug-CC-pVQ2) (Hartree): -244.14678585
E (MP3/Aug-CC-pVQ2) (Hartree): -244.14678585
E (PMP3/Aug-CC-pVQ2) (Hartree): -244.14978746
E (PHP3/Aug-CC-pVQ2) (Hartree): -243.24927308
 E(PUHF/Aug-CC-pVQ2) (Hartree): -244.149/6/46
E(PUHF/Aug-CC-pVQ2) (Hartree): -243.29922308
E(UHF/Aug-CC-pVQ2) (Hartree): -243.29329855
E(UM062X/Aug-CC-pVT2) (Hartree): -244.45951097
Electronic state : 2-A
Cartesian coordinates (Angs):
                                0.743463
0.046336
                                                                   -1.106842
0.104153
             Ν
                                                                                                         -0.077404
                                                                                                            0.008487
              0
                                 0.584355
                                                                      1.174896
                                                                                                         -0.020002
                               1.608817
-1.282325
                                                                   -1.002616
-0.037661
                                                                                                           0.455638
              H
O
              н
                               -1.507315
                                                                  -0.972286
                                                                                                         -0.050459
 Rotational constants (GHz): 12.1530700
Vibrational harmonic frequencies (cm-1):
                                                                             12.1530700 11.2949100
                                                                                                                                                  5.8946200
                300.4381
                                                                                  467.4051
                                                                                                                                                     532.8139
                                                                                   710.4215
                596.1793
                                                                                                                                                      942.0890
              1108.7750
                                                                               1237.2313
                                                                                                                                                  1383 4561
                                                                                3481.9335
              1796.0740
                                                                                                                                                  3838.1229
 Zero-point correction (Hartree): 0.037350
 HNCOOH
 E(CCSD(T)/Aug-CC-pVDZ) (Hartree): -243.78233506
 E(CCSD/Aug-CC-pVDZ) (Hartree): -243.75491909
T1 diagnostic: 0.026100
 TI diagnostic: 0.026100
E(MP2/Aug-CC-pVD2) (Hartree): -243.73146131
E(MP3/Aug-CC-pVD2) (Hartree): -243.74087503
E(PMP2/Aug-CC-pVD2) (Hartree): -243.74364239
E(PMP3/Aug-CC-pVD2) (Hartree): -243.74364239
E(PUHF/Aug-CC-pVD2) (Hartree): -243.74364239
 E(UHF/Aug-CC-pVDZ) (Hartree): -243.05626195
E(CCSD(T)/Aug-CC-pVTZ) (Hartree): -243.98861061
E(CCSD(T)/Aug-CC-pVTZ) (Hartree): -243.98861061
E(CCSD/Aug-CC-pVTZ) (Hartree): -243.94932749
T1 diagnostic: 0.025325
E(MP2/Aug-CC-pVTZ) (Hartree): -243.939572757
E(MP3/Aug-CC-pVTZ) (Hartree): -243.93964602
E(PMP3/Aug-CC-pVTZ) (Hartree): -243.94204334
E(PUHF/Aug-CC-pVTZ) (Hartree): -243.94204334
E(UHF/Aug-CC-pVTZ) (Hartree): -243.11508675
E(CCSD(T)/Aug-CC-pVZ) (Hartree): -243.11508675
E(CCSD(T)/Aug-CC-pVZ) (Hartree): -244.005073026
E(CCSD/Aug-CC-pVZ) (Hartree): -244.00869547
T1 diagnostic: 0.025161
E(MP2/Aug-CC-pVZ) (Hartree): -244.00290066
 T1 diagnostic: 0.025161
E(MP2/Aug-CC-pVQ2) (Hartree): -244.00290066
E(MP3/Aug-CC-pVQ2) (Hartree): -244.00047998
E(PMP2/Aug-CC-pVQ2) (Hartree): -244.00329641
E(PMP3/Aug-CC-pVQ2) (Hartree): -244.00329641
E(PUHF/Aug-CC-pVQ2) (Hartree): -243.13527996
 E(UHF/Aug-CC-pVQZ) (Hartree): -243.13051368
E(UM062X/Aug-CC-pVTZ) (Hartree): -244.32029053
Electronic state : 2-A
 Cartesian coordinates (Angs):

N 1.813840 -0.146658

C 0.608771 -0.337989
                                                                                                            0.011359
                                                                                                           0.012316
              0
                               -0.421905
                                                                      0.511006
                                                                                                         -0.001847
              Н
                                2.186714
                                                                     0.801214
                                                                                                         -0.040014
              0
                               -1.646548
-1.988594
                                                                   -0.211644
                                                                                                         -0.111112
              Н
                                                                   -0.141571
                                                                                                           0.790283
 Rotational constants (GHz): 63.3231200
Vibrational harmonic frequencies (cm-1):
                                                                                                                 4.7501100
                                                                                                                                                  4.4807800
                150.3017
                                                                                  198 5905
                                                                                                                                                    334 4188
                                                                                                                                                  822.9540
1427.1535
                568.7742
                                                                                  641.7866
              1026.4883
                                                                               1087.9781
              1908.5495
                                                                                3461.5976
                                                                                                                                                   3811.7931
 Zero-point correction (Hartree): 0.035176
 HN_OH_CO (HN (OH) CO)
E (CCSD(T)/Aug-CC-pVDZ) (Hartree): -243.85940138
E (CCSD/Aug-CC-pVDZ) (Hartree): -243.83350296
T1 diagnostic: 0.020302
E (MP2/Aug-CC-pVDZ) (Hartree): -243.81648757
E (MP3/Aug-CC-pVDZ) (Hartree): -243.82183243
E (PMP2/Aug-CC-pVDZ) (Hartree): -243.81865224
E (PMP3/Aug-CC-pVDZ) (Hartree): -243.82300490
```

E(PUHF/Aug-CC-pVDZ) (Hartree): -243.14380357 E(UHF/Aug-CC-pVDZ) (Hartree): -243.14024635 E(CCSD(T)/Aug-CC-pVTZ) (Hartree): -244.06455049 E(CCSD/Aug-CC-pVTZ) (Hartree): -244.02691558 T1 diagnostic: 0.019122 T1 diagnostic: 0.019122 E(MP2/Aug-CC-pVTZ) (Hartree): -244.01957063 E(MP3/Aug-CC-pVTZ) (Hartree): -244.01903430 E(PMP2/Aug-CC-pVTZ) (Hartree): -244.02183232 E(PMP3/Aug-CC-pVTZ) (Hartree): -244.02183232 E(PUHF/Aug-CC-pVTZ) (Hartree): -243.20150770 E(UHF/Aug-CC-pVTZ) (Hartree): -243.19780057 E(CCSD(T)/Aug-CC-pV22) (Hartree): -244.02736004 E(CCSD/Aug-CC-pVQ2) (Hartree): -244.08736004 T1 diagnostic: 0.018637 E(ME2/Aug-CC-pVQ2) (Hartree): -244.08779258 E(MP2/Aug-CC-pVQ2) (Hartree): -244.08779258 E(MP2/Aug-CC-pVQ2) (Hartree): -244.08137288 E(MP2/Aug-CC-pVQ2) (Hartree): -244.0803707903 E(PMP3/Aug-CC-pVQ2) (Hartree): -244.08257494 E(UUHF/Aug-CC-pVQ2) (Hartree): -243.21743084 E(UHF/Aug-CC-pVQZ) (Hartree): -243.21368737 E(UM062X/Aug-CC-pVTZ) (Hartree): -244.39804484 Electronic state : 2-A Cartesian coordinates (Angs): N 0.424721 0. 0.402442 0.106287 0.402442 -0.356372 -0.010756 -0.680317 С 0.010537 õ -1.813431 Н 0.399400 1.365332 -0.210956 -0.204754 1.645538 0 -0.146319 2.052605 Н 0.718790 Rotational constants (GHz): 67.5754300 Vibrational harmonic frequencies (cm-1): 4.6229100 4 4025200 340.4888 223.6267 511.6656 1243.7149 385,1750 1116.2621 1440.5571 3838.4925 623.8900 1415.2825 1901.1431 3529.1986 Zero-point correction (Hartree): 0.037748 Transition states TS.HNCO+OH.H2O+NCO E(CCSD(T)/Aug-CC-pVDZ) (Hartree): -243.87640877 E(CCSD/Aug-CC-pVDZ) (Hartree): -243.84637161 T1 diagnostic: 0.041435 T1 diaqnostic: 0.041435 E(ME2/Aug-CC-pVDZ) (Hartree): -243.82696477 E(MP3/Aug-CC-pVDZ) (Hartree): -243.82696477 E(MP3/Aug-CC-pVDZ) (Hartree): -243.83016369 E(PMP3/Aug-CC-pVDZ) (Hartree): -243.83016369 E(PMF3/Aug-CC-pVDZ) (Hartree): -243.15841045 E(UHF/Aug-CC-pVDZ) (Hartree): -243.15841045 E(CSD(T)/Aug-CC-pVTZ) (Hartree): -244.03918090 T1 diagnostic: 0.039727 E(MP2/Aug-CC-pVTZ) (Hartree): -244.02932519 E(MP3/Aug-CC-pVTZ) (Hartree): -244.02932519 E(MP3/Aug-CC-pVTZ) (Hartree): -244.02604766 E(PMP2/Aug-CC-pVTZ) (Hartree): -244.02604765 E(PMF3/Aug-CC-pVTZ) (Hartree): -244.02812029 E(PUHF/Aug-CC-pVTZ) (Hartree): -243.21704552 E(UHF/Aug-CC-pVTZ) (Hartree): -243.21704552 E(UHF/Aug-CC-pVZ) (Hartree): -244.0281022 E(CCSD/Aug-CC-pVQZ) (Hartree): -244.03850032 T1 diagnostic: E(CCSD(T)/Aug-CC-pVQ2) (Hartree): -244.14280 E(CCSD/Aug-CC-pVQ2) (Hartree): -244.09850032 T1 diagnostic: 0.039304 E(MP2/Aug-CC-pVQ2) (Hartree): -244.09648655 E(MP3/Aug-CC-pVQ2) (Hartree): -244.09988037 E(PMP3/Aug-CC-pVQ2) (Hartree): -244.09988037 E(PMP3/Aug-CC-pVQ2) (Hartree): -244.08929603 E(PUHF/Aug-CC-pVQ2) (Hartree): -243.223263004 E(UHF/Aug-CC-pVQ2) (Hartree): -243.22334742 E(UMM62/Aug-CC-pVQ2) (Hartree): -244.123670 E(UM062X/Aug-CC-pVTZ) (Hartree): -244.41296055 Electronic state : 2-A Cartesian coordinates (Angs): N -0.094447 0. H -1.165667 0. 0.925704 0.027832 0.532358 -0.191323 0.846001 0.151877 0.000427 -0.501425 0 1.803466 -0.003313 -1.948555 0 -0.103876 -0.521868 -2.088502 0.851450 Н Rotational constants (GHz): 24.4700100 Vibrational harmonic frequencies (cm-1): 3 9486100 3 4420400 111.8064 i1687.0870 421.0194 199.5012 616.6612 643.1380 1324.9759 739.1833 1086.3718 1545.1352 2262.3379 3789.7463 Zero-point correction (Hartree): 0.029024

TS.HNCO+OH.HNC_OH_.O (TS.HNCO+OH.HNC(OH)O)

```
E(CCSD(T)/Aug-CC-pVDZ) (Hartree): -243.87677763
 E(CCSD/Aug-CC-pVDZ) (Hartree): -243.84725316
T1 diagnostic: 0.029780
B(CGSD/Aug-CC-pVZ2) (Hartree): -243.04725310
T1 diagnostic: 0.029780
E(MP2/Aug-CC-pVD2) (Hartree): -243.82584727
E(MP3/Aug-CC-pVD2) (Hartree): -243.83068568
E(PMP2/Aug-CC-pVD2) (Hartree): -243.83432126
E(PMP3/Aug-CC-pVD2) (Hartree): -243.83432126
E(PMP3/Aug-CC-pVD2) (Hartree): -243.16356505
E(CCSD(T)/Aug-CC-pVT2) (Hartree): -243.15356505
T1 diagnostic: 0.028672
E(MP2/Aug-CC-pVT2) (Hartree): -244.02716550
E(MP3/Aug-CC-pVT2) (Hartree): -244.02716550
E(MP3/Aug-CC-pVT2) (Hartree): -244.02716570
E(MP3/Aug-CC-pVT2) (Hartree): -244.02716570
E(MP3/Aug-CC-pVT2) (Hartree): -244.03280683
E(PUHF/Aug-CC-pVT2) (Hartree): -243.22231964
E(UHF/Aug-CC-pVT2) (Hartree): -243.2115223
E(CCSD(T)/Aug-CC-pVQ2) (Hartree): -244.029039
E(CCSD/Aug-CC-pVQ2) (Hartree): -244.09916704
E(CCSD(T)/Aug-CC-pVQZ) (Hartree): -244.14299039
E(CCSD/Aug-CC-pVQZ) (Hartree): -244.09916704
T1 diagnostic: 0.028459
E(ME2/Aug-CC-pVQZ) (Hartree): -244.09500706
E(ME3/Aug-CC-pVQZ) (Hartree): -244.0369237
E(PME3/Aug-CC-pVQZ) (Hartree): -244.10369237
E(PME3/Aug-CC-pVQZ) (Hartree): -244.03414998
E(PUHF/Aug-CC-pVQZ) (Hartree): -243.23796533
E(UHF/Aug-CC-pVQZ) (Hartree): -243.22674277
E(UM062X/Aug-CC-pVTZ) (Hartree): -244.40918730
Electronic state: 2-A
Cartesian coordinates (Angs):
 Cartesian coordinates (Angs):
N -0.247355 1.
                                                                                         1.225121
                                                                                                                                           0.108835
                                          0.432564
1.369730
                                                                                     0.170639
-0.504604
                                                                                                                                       -0.020970
-0.002494
                  С
                  0
                 Н
                                        -0.895532
                                                                                         1.447530
                                                                                                                                       -0.637603
                  0
                                        -1.176170
                                                                                      -0.781380
                                                                                                                                       -0.098383
                                                                                      -0.759339
                  Η
                                                                                                                                          0.808596
  Rotational constants (GHz): 12.8674800
Vibrational harmonic frequencies (cm-1):
                                                                                                  12.8674800
                                                                                                                                                  8.4791500
                                                                                                                                                                                            5.2517000
                 1592.4667
480.6795
                                                                                                          258 4603
                                                                                                                                                                                               368 8116
                                                                                                          541.8280
                                                                                                                                                                                                 609.1365
                     837.0991
                                                                                                          936.0857
                                                                                                                                                                                            1233.2469
                  2194.2622
                                                                                                      3598.6215
                                                                                                                                                                                             3804.3947
  Zero-point correction (Hartree): 0.033860
  TS.HNCO+OH.HNCOOH
E(CCSD(T)/Aug-CC-pVDZ) (Hartree): -243.77589344
E(CCSD/Aug-CC-pVDZ) (Hartree): -243.74600542
T1 diagnostic: 0.044717
E(MP2/Aug-CC-pVDZ) (Hartree): -243.70055619
E(MP2/Aug-CC-pVDZ) (Hartree): -243.70259663
E(MP2/Aug-CC-pVDZ) (Hartree): -243.73245491
E(PUHF/Aug-CC-pVDZ) (Hartree): -243.73245491
E(PUHF/Aug-CC-pVDZ) (Hartree): -243.045984628
E(UHF/Aug-CC-pVDZ) (Hartree): -243.04523126
E(CCSD(T)/Aug-CC-pVDZ) (Hartree): -243.04523126
E(UHF/Aug-CC-pVDZ) (Hartree): -243.04523126
E(CCSD(T)/Aug-CC-pVTZ) (Hartree): -243.98133797
E(CCSD/Aug-CC-pVTZ) (Hartree): -243.93945759
T1 diagnostic: 0.043971
E(MP2/Aug-CC-pVTZ) (Hartree): -243.90342200
E(MP3/Aug-CC-pVTZ) (Hartree): -243.91345485
E(PMP2/Aug-CC-pVTZ) (Hartree): -243.92578064
E(PMP3/Aug-CC-pVTZ) (Hartree): -243.92578064
E(PMF/Aug-CC-pVTZ) (Hartree): -243.12918491
E(UHF/Aug-CC-pVTZ) (Hartree): -243.10400968
E(CCSD(T)/Aug-CC-PVZ) (Hartree): -244.04311992
 E(CCSD(T)/Aug-CC-pVQZ) (Hartree): -244.04311
E(CCSD/Aug-CC-pVQZ) (Hartree): -243.99841112
T1 diagnostic: 0.043940
                                                                                                                 -244 04311992
 T1 diagnostic: 0.043940
E(MP2/Aug-CC-pVQ2) (Hartree): -243.96997477
E(MP3/Aug-CC-pVQ2) (Hartree): -243.97422933
E(PMP2/Aug-CC-pVQ2) (Hartree): -243.99244577
E(PMP3/Aug-CC-pVQ2) (Hartree): -243.99158068
E(PUHF/Aug-CC-pVQ2) (Hartree): -243.14467688
E(UHF/Aug-CC-pVQ2) (Hartree): -243.1138158
 E(UM062X/Aug-CC-pVTZ) (Hartree): -244.31155642
Electronic state : 2-A
Cartesian coordinates (Angs):
                                        -1.827379
-0.607169
                                                                                      -0.239308
-0.174829
                 Ν
                                                                                                                                          0 027687
                                                                                                                                          0.001920
                  С
                                       0.403230
-2.385121
                  0
                                                                                          0 572612
                                                                                                                                       -0 045794
                  Н
                                                                                          0.616043
                                                                                                                                           0.017677
                  0
                                          1.677342
2.175214
                                                                                      -0.327151
                                                                                                                                       -0.060064
                                                                                         0.144395
                                                                                                                                          0.623854
                  Н
  Rotational constants (GHz):
                                                                                                   56.2899800
                                                                                                                                                                                            4.2892900
                                                                                                                                                 4.6032400
  Vibrational harmonic frequencies (cm-1):
i1173.0904 135.4402
                                                                                                                                                                                               272.2672
                     327.4267
908.7694
                                                                                                          606.7060
994.1114
                                                                                                                                                                                             685.8963
1260.8447
                  1987.5535
                                                                                                      3421.4460
                                                                                                                                                                                            3801.0214
```

Zero-point correction (Hartree): 0.032809

TS.HNCO+OH.HN_OH_CO (TS.HNCO+OH.HN(OH)CO) E(CCSD(T)/Aug-CC-pVDZ) (Hartree): -243.83209726 E(CCSD/Aug-CC-pVDZ) (Hartree): -243.80301942 T1 diagnostic: 0.028702 T1 diagnostic: 0.028702 E(MP2/Aug-CC-pVDZ) (Hartree): -243.78291892 E(MP3/Aug-CC-pVDZ) (Hartree): -243.78606807 E(MP2/Aug-CC-pVDZ) (Hartree): -243.79152814 E(PMP3/Aug-CC-pVDZ) (Hartree): -243.79156463 E(PUHF/Aug-CC-pVDZ) (Hartree): -243.09470552 E(UGF/Aug-CC-pVDZ) (Hartree): -243.09470552 E(UHF/Aug-CC-pVDZ) (Hartree): -243.09470552 E(CCSD(T)/Aug-CC-pVTZ) (Hartree): -244.038372 E(CCSD/Aug-CC-pVTZ) (Hartree): -243.99718277 T1 diagnostic: 0.027961 E(MP2/Aug-CC-pVTZ) (Hartree): -243.98704695 E(MP2/Aug-CC-pVTZ) (Hartree): -243.989593536 E(PMP2/Aug-CC-pVTZ) (Hartree): -243.989593536 E(PMP3/Aug-CC-pVTZ) (Hartree): -243.9887896 E(PUHF/Aug-CC-pVTZ) (Hartree): -243.16430656 E(UHF/Aug-CC-pVTZ) (Hartree): -243.15309912 E(CCSD(T)/Aug-CC-pVZ) -244.03837288 E(UHF/Aug-CC-pVZ) (Hartree): -243.15309912 E(CCSD(T)/Aug-CC-pVQ2) (Hartree): -244.10111173 E(CCSD/Aug-CC-pVQ2) (Hartree): -244.05713802 T1 diagnostic: 0.027825 E(MP2/Aug-CC-pVQ2) (Hartree): -244.05482845 E(MP2/Aug-CC-pVQ2) (Hartree): -244.06377796 E(PMP2/Aug-CC-pVQ2) (Hartree): -244.05163759 E(PUHF/Aug-CC-pVQ2) (Hartree): -243.17992715 E(UMF/Aug-CC-pVQ2) (Hartree): -243.1864636 E(UMM62/Aug-CC-pVZ2) (Hartree): -243.1864638 E(UM062X/Aug-CC-pVTZ) (Hartree): -244.37283905 Electronic state : 2-A Cartesian coordinates (Angs): N 0.413433 0.524216 0.07 0.524216 0.077387 -0.694245 -0.003000 С 0 -1.862626 -0.206939 -0.0150091.468582 0.720615 -0.107214 Н -0 333478 0 1 699234 -0 132226 1.857954 -0.662708 0.761388 Н Rotational constants (GHz): 51.2302800 Vibrational harmonic frequencies (cm-1): 1882.6904 194.5410 4.4080000 4.1174500 310.3632 669.5841 1250.7705 352.8994 522.7920 1125.8480 1183.7050 2177.7008 3552.7436 3826.8909 Zero-point correction (Hartree): 0.034555

## HNCO + Cl : M06-2X/aug-cc-pVTZ geometry

#### Fragments

_____

#### Cl

E(CCSD(T)/Aug-CC-pVDZ) (Hartree): -459.601222148 E(CCSD/Aug-CC-pVDZ) (Hartree): -459.6093098 T1 diagnostic: 0.006428 E(MP2/Aug-CC-pVDZ) (Hartree): -459.60854055 E(PMP2/Aug-CC-pVDZ) (Hartree): -459.60854055 E(PMP2/Aug-CC-pVDZ) (Hartree): -459.60915212 E(PUHF/Aug-CC-pVDZ) (Hartree): -459.47549404 E(UHF/Aug-CC-pVDZ) (Hartree): -459.47549404 E(UHF/Aug-CC-pVDZ) (Hartree): -459.47549404 E(UHF/Aug-CC-pVDZ) (Hartree): -459.47549404 E(CSD(T)/Aug-CC-pVTZ) (Hartree): -459.67621572 E(CCSD/Aug-CC-pVTZ) (Hartree): -459.6705135 T1 diagnostic: 0.006592 E(MP2/Aug-CC-pVTZ) (Hartree): -459.664733174 E(MP3/Aug-CC-pVTZ) (Hartree): -459.664733174 E(MP3/Aug-CC-pVTZ) (Hartree): -459.664733174 E(MP3/Aug-CC-pVTZ) (Hartree): -459.6692113 E(PMP3/Aug-CC-pVTZ) (Hartree): -459.6692113 E(CSD[7)/Aug-CC-pVTZ) (Hartree): -459.6696474301 E(CCSD[7)/Aug-CC-pVZ2) (Hartree): -459.66974301 E(CCSD/Aug-CC-pVQZ) (Hartree): -459.668742578 T1 diagnostic: 0.007068 E(MP2/Aug-CC-pVQZ) (Hartree): -459.66768698 E(MP2/Aug-CC-pVQZ) (Hartree): -459.66768698 E(MP2/Aug-CC-pVQZ) (Hartree): -459.66768698 E(PMP3/Aug-CC-pVQZ) (Hartree): -459.66768698 E(PMP3/Aug-CC-pVQZ) (Hartree): -459.667768098 E(PMP3/Aug-CC-pVQZ) (Hartree): -459.667768098 E(PMP3/Aug-CC-pVQZ) (Hartree): -459.667768098 E(PMP3/Aug-CC-pVQZ) (Hartree): -459.6877850 E(PMP3/Aug-CC-pVQZ) (Hartree): -459.6877850 E(PUHF/Aug-CC-pVQZ) (Hartree): -459.68778409 E(UMF/Aug-CC-pVQZ) (Hartree): -459.6877850 E(PUHF/Aug-CC-pVQZ) (Hartree): -459.68778780 E(UM062X/Aug-CC-PVZZ) (Hartree): -459.48917948 E(UM062X/Aug-CC-PVZZ) (Hartree): -459.48917948

Cartesian coordinates (Angs):

0.000000 0.000000 Cl 0.000000 Zero-point correction (Hartree): 0.000000 HC1 E(CCSD(T)/Aug-CC-pVDZ) (Hartree): -460.27219722 E(CCSD/Aug-CC-pVDZ) (Hartree): -460.26823945 T1 diagnostic: 0.006710 E(MP2/Aug-CC-pVDZ) (Hartree): -460.26801920 E(RHF/Aug-CC-pVDZ) (Hartree): -460.26801920 E(RHF/Aug-CC-pVTZ) (Hartree): -460.34324107 E(CCSD/Aug-CC-pVTZ) (Hartree): -460.33472154 T1 diagnostic: 0.006078 E(MP2/Aug-CC-pVTZ) (Hartree): -460.33511908 E(MP3/Aug-CC-pVTZ) (Hartree): -460.33545761 E(RHF/Aug-CC-pVTZ) (Hartree): -460.305415655 E(CCSD(T)/Aug-CC-pVDZ) (Hartree): -460.27219722 E(CCSD(T)/Aug-CC-pVQZ) (Hartree): -460.36416565 E(CCSD/Aug-CC-pVQZ) (Hartree): -460.35437945 E(CCSD/Aug-CC-pVQ2) (Hartree): -460.3543/945 T1 diagnostic: 0.006303 E(MP2/Aug-CC-pVQ2) (Hartree): -460.33607995 E(MP3/Aug-CC-pVQ2) (Hartree): -460.35570430 E(RHF/Aug-CC-pVQ2) (Hartree): -460.80750704 Point group: C*V Electronic state : 1-SG Cartosian coordinates (Apres): Cartesian coordinates (Angs): 0.000000 0.000000 H Cl -1.207931 0.071055 0.0000000 315.3843834 315.3843834 Rotational constants (GHz): 0.0000000 Vibrational harmonic frequencies (cm-1): 2988.5153 ( SG) Zero-point correction (Hartree): 0.006808 HNCO HNCO ----E (CCSD(T)/Aug-CC-pVDZ) (Hartree): -168.30258139 E (CCSD/Aug-CC-pVDZ) (Hartree): -168.28124581 T1 diagnostic: 0.018038 E (MP2/Aug-CC-pVDZ) (Hartree): -168.27383710 E (RHF/Aug-CC-pVDZ) (Hartree): -168.27383710 E (RHF/Aug-CC-pVDZ) (Hartree): -168.41352500 E (CCSD(T)/Aug-CC-pVTZ) (Hartree): -168.44532500 E (CCSD(T)/Aug-CC-pVTZ) (Hartree): -168.41561572 T1 diagnostic: 0.017532 E (MP2/Aug-CC-pVTZ) (Hartree): -168.41062627 E (MP2/Aug-CC-pVTZ) (Hartree): -168.41062627 E (RHF/Aug-CC-pVTZ) (Hartree): -168.41062627 E (RHF/Aug-CC-pVTZ) (Hartree): -168.4524184 E (CCSD/I)/Aug-CC-pVQZ) (Hartree): -168.45707130 T1 diagnostic: 0.017338 E (MP2/Aug-CC-pVQZ) (Hartree): -168.46658210 E (MP3/Aug-CC-pVQZ) (Hartree): -168.46658210 E (MP3/Aug-CC-pVQZ) (Hartree): -168.46658210 E (MP3/Aug-CC-pVQZ) (Hartree): -168.46658210 E (RMP3/Aug-CC-pVQZ) (Hartree): -168.46658210 E (RMP3/Aug-CC-pVQZ) (Hartree): -168.466730197 Point group : CS Electronic state : 1-A' Cartesian coordinates (Apge): Electronic state : 1-A' Cartesian coordinates (Angs): H 1.224195 -1.490249 N 0.287949 -1.124328 -0.000000 -0.000000 -0.000000 0.048088 0.000000 0 -0.404979 1.134003 0.000000 
 Gold (GHZ)
 11:34003
 (Charles (GHZ))

 Rotational constants (GHZ):
 880.1178000

 Vibrational harmonic frequencies (cm-1):
 560.3477 (A')
 656.2172 (1369.4169 (A'))

 1369.4169 (A')
 2362.5435 (1569.4169 (A'))
 2362.5435 (1569.4169 (A'))
 11.1877600 11.0473300 783.0612 ( A') 3698.8989 ( A') A") A') Zero-point correction (Hartree): 0.021484 NCO ---E (CCSD(T)/Aug-CC-pVDZ) (Hartree): -167.62690657 E (CCSD/Aug-CC-pVDZ) (Hartree): -167.60765264 T1 diagnostic: 0.026292 E (MP2/Aug-CC-pVDZ) (Hartree): -167.59639592 E (MP2/Aug-CC-pVDZ) (Hartree): -167.59639592 E (PMP2/Aug-CC-pVDZ) (Hartree): -167.60211632 E (PUHF/Aug-CC-pVDZ) (Hartree): -167.16612650 E (UHF/Aug-CC-pVDZ) (Hartree): -167.16612650 E (UHF/Aug-CC-pVDZ) (Hartree): -167.1612650 E (CCSD(T)/Aug-CC-pVTZ) (Hartree): -167.73450254 T1 diagnostic: 0.025900 E (MP2/Aug-CC-pVTZ) (Hartree): -167.73460254 E (MP3/Aug-CC-pVTZ) (Hartree): -167.73163653 E (PMP3/Aug-CC-pVTZ) (Hartree): -167.73163653 E (PMF3/Aug-CC-pVTZ) (Hartree): -167.73164444 E (PUHF/Aug-CC-pVTZ) (Hartree): -167.20497544 E (UHF/Aug-CC-pVTZ) (Hartree): -167.19327769 E(CCSD(T)/Aug-CC-pVDZ) (Hartree): -167.62690657

```
E(CCSD(T)/Aug-CC-pVOZ) (Hartree): -167.80302270
 E(CCSD/Aug-CC-pVQZ) (Hartree): -167.77384835
T1 diagnostic: 0.025902
E(MP2/Aug-CC-pVQ2) (Hartree): -167.76693975
E(MP2/Aug-CC-pVQ2) (Hartree): -167.76640405
E(MP2/Aug-CC-pVQ2) (Hartree): -167.77617611
E(MP3/Aug-CC-pVQ2) (Hartree): -167.77220449
E(PUHF/Aug-CC-pVQ2) (Hartree): -167.21557545
E(UHF/Aug-CC-pVQ2) (Hartree): -167.20379764
E(UMM62X/Aug-CC-pVTZ) (Hartree): -168.001757'
 E(UM062X/Aug-CC-pVZ) (Hartree): -167.20379704
E(UM062X/Aug-CC-pVZ) (Hartree): -168.00175757
Point group : C*V
Cartesian coordinates (Angs):
                                                                               0.000000
                                                                                                                       -1.259735
               Ν
                                      0.000000
                                                                                                                   -0.037247
               С
                                       0.000000
                                                                               0.000000

        0
        0.000000
        1.130203

        Rotational constants (GHz):
        0.0000000
        11.8439475

        Vibrational harmonic frequencies (cm-1):
        532.8259 ( PT)
        7.1

                                                                                                                                                                   11.8439475
              532.8259 ( PI)
2040.2979 ( SG)
                                                                                                                                                                      1327.2296 ( SG)
 Zero-point correction (Hartree): 0.010286
 Adducts
 HNCC10
 E(CCSD(T)/Aug-CC-pVDZ) (Hartree): -627.91079551
E(CCSD/Aug-CC-pVDZ) (Hartree): -627.88596678
T1 diagnostic: 0.020530
 T1 dlagnostLC: 0.020550
E(MP2/Aug-CC-pVDZ) (Hartree): -627.86017243
E(MP3/Aug-CC-pVDZ) (Hartree): -627.87734760
 E(PMP2/Aug-CC-pVDZ) (Hartree): -627.86242980
E(PMP3/Aug-CC-pVDZ) (Hartree): -627.87875690
 E(PUHF/Aug-CC-pVDZ) (Hartree): -627.25504247
E(UHF/Aug-CC-pVDZ) (Hartree): -627.25504247
E(CCSD(T)/Aug-CC-pVTZ) (Hartree): -628.11725074
 E(CCSD/Aug-CC-pVTZ) (Hartree): -628.07962712
T1 diagnostic: 0.019532
T1 diagnostic: 0.019532
E(MP2/Aug-CC-pVT2) (Hartree): -628.05736701
E(MP3/Aug-CC-pVT2) (Hartree): -628.07491336
E(MP2/Aug-CC-pVT2) (Hartree): -628.07639035
E(MP2/Aug-CC-pVT2) (Hartree): -628.07639035
E(PUFF/Aug-CC-pVT2) (Hartree): -627.30784514
 E(UHF/Aug-CC-pVTZ) (Hartree): -627.30403301
E(CCSD(T)/Aug-CC-pVQZ) (Hartree): -628.18028414
E(CCSD(T)/Aug-CC-pVQZ) (Hartree): -628.18028414
E(CCSD/Aug-CC-pVQZ) (Hartree): -628.13940542
T1 diagnostic: 0.019233
E(MP2/Aug-CC-pVQZ) (Hartree): -628.1286077
E(MP3/Aug-CC-pVQZ) (Hartree): -628.13673622
E(PMP2/Aug-CC-pVQZ) (Hartree): -628.13821508
E(PMP3/Aug-CC-pVQZ) (Hartree): -628.13821508
E(UHF/Aug-CC-pVQZ) (Hartree): -627.32219808
E(UHF/Aug-CC-pVQZ) (Hartree): -627.31835427
E(UM062X/Aug-CC-pVTZ) (Hartree): -628.82407848
Electronic state : 2-A
Cartesian coordinates (Apros):
 Cartesian coordinates (Angs):
0 1.148609 -1.
                                                                        -1.122831
1.176217
-0.103751
                                                                                                                          0.023782
               Ν
                                      1.057393
0.558457
                                                                                                                       -0.127494
-0.001324
               С
Cl -1.227290 -U.UESSI
H 0.922561 1.694309
Rotational constants (GH2): 11.6787100
Vibrational harmonic frequencies (cm-1):
276.3917 346.4679
658.2736
            C1
                                  -1.227290
                                                                        -0.018981
                                                                                                                       -0.002037
                                                                                                                          0.744767
                                                                                                                                                                     3.7009200
                                                                                                                                5.3326900
                                                                                                                                                                          457.8337
                                                                                                                                                                       1037.3322 3462.7109
                  604 5605
                                                                                              658.2736
               1115.1290
                                                                                           1903.9291
 Zero-point correction (Hartree): 0.022469
 HNCLCO
 E(CCSD(T)/Aug-CC-pVDZ) (Hartree): -627.87076054
E(CCSD(T)/Aug-CC-pVD2) (Hartree): -627.87076054
E(CCSD/Aug-CC-pVD2) (Hartree): -627.84567500
T1 diagnostic: 0.019731
E(MP2/Aug-CC-pVD2) (Hartree): -627.8255213
E(MP3/Aug-CC-pVD2) (Hartree): -627.83579822
E(MP4/Aug-CC-pVD2) (Hartree): -627.8359785
E(PMP3/Aug-CC-pVD2) (Hartree): -627.20484593
E(PMP4/Aug-CC-pVD2) (Hartree): -627.20484593
E(UHF/Aug-CC-pVD2) (Hartree): -627.20124831
E(CCSD(T)/Aug-CC-pVD2) (Hartree): -628.034156646
E(CCSD/Aug-CC-pVD2) (Hartree): -628.034156646
 E(CCSD/Aug-CC-pVTZ) (Hartree): -628.04345225
T1 diagnostic: 0.018870
T1 diagnostic: 0.018870
E(MP2/Aug-CC-pVT2) (Hartree): -628.02512472
E(MP3/Aug-CC-pVT2) (Hartree): -628.03734726
E(PMP2/Aug-CC-pVT2) (Hartree): -628.0387493
E(PUHF/Aug-CC-pVT2) (Hartree): -627.2612357
E(UHF/Aug-CC-pVT2) (Hartree): -627.25749827
```

```
E(CCSD(T)/Aug-CC-pVOZ) (Hartree): -628.14526549
 E(CCSD/Aug-CC-pVQZ) (Hartree): -628.10387436
T1 diagnostic: 0.018467
T1 diagnostic: 0.018467

E(MP2/Aug-CC-pVQZ) (Hartree): -628.09241495

E(MP2/Aug-CC-pVQZ) (Hartree): -628.09933458

E(PMP2/Aug-CC-pVQZ) (Hartree): -628.09473433

E(PMP3/Aug-CC-pVQZ) (Hartree): -628.10106225

E(PUHF/Aug-CC-pVQZ) (Hartree): -627.27245768

E(UM62X/Aug-CC-pVZ) (Hartree): -627.27245768

E(UM662X/Aug-CC-pVZ) (Hartree): -628.79192110

Electronic state: 2-A

Cartesian coordinates (Angs):

N 0.070682 0.471152 -0.025

C 1 126466 -0.350678 -0.011
                                                                                                               -0.025534
               С
                                   1.126466
                                                                       -0.350678
                                                                                                               -0.011114
              Н
                                  0.159634
                                                                         1.476968
                                                                                                                 0.053741
                                                                       -0.070216
                                                                                                                 0.012158
              0
                                  2.278003
                               -1.508072
                                                                       -0.124073
           Cl
 Rotational constants (GHz): 68.4372500
Vibrational harmonic frequencies (cm-1):
                                                                                                                      2.8418200
                                                                                                                                                          2 7290000
                                                 286.5276
                 79.6325
507.8972
                                                                                                                                                             437.3775
                                                                                       906.1193
                                                                                                                                                           1229.6722
               1341.8952
                                                                                   1884.4775
                                                                                                                                                          3545.6281
 Zero-point correction (Hartree): 0.023281
 HNCOC1
 E(CCSD(T)/Aug-CC-pVDZ) (Hartree): -627.81925657
 E(CCSD/Aug-CC-pVDZ) (Hartree): -627.79293620
T1 diagnostic: 0.024842
T1 diagnostic: 0.024842

E(MP2/Aug-CC-pVD2) (Hartree): -627.76533217

E(MP3/Aug-CC-pVD2) (Hartree): -627.76810515

E(PMP2/Aug-CC-pVD2) (Hartree): -627.7886903

E(PMP3/Aug-CC-pVD2) (Hartree): -627.78369047

E(PUHF/Aug-CC-pVD2) (Hartree): -627.14697118

E(UHF/Aug-CC-pVD2) (Hartree): -627.14251767

E(CCSD(7)/Aug-CC-pVT2) (Hartree): -627.99004904

T1 diagnostic: 0.024486

E(MP2/Aug-CC-pVT2) (Hartree): -627.98193546

E(PM2/Aug-CC-pVT2) (Hartree): -627.98193546

E(PM2/Aug-CC-pVT2) (Hartree): -627.99460763

E(PMP3/Aug-CC-pVT2) (Hartree): -627.20310242

E(UHF/Aug-CC-pVT2) (Hartree): -627.19847540
E (PUHF/Aug-CC-pVTZ) (Hartree): -627.20310242
E(UHF/Aug-CC-pVTZ) (Hartree): -627.19847540
E(CCSD(T)/Aug-CC-pVQZ) (Hartree): -628.09234067
E(CCSD/Aug-CC-pVQZ) (Hartree): -628.04960159
T1 diagnostic: 0.024391
E(MP2/Aug-CC-pVQZ) (Hartree): -628.03288502
E(MP3/Aug-CC-pVQZ) (Hartree): -628.04349862
E(PMP2/Aug-CC-pVQZ) (Hartree): -628.04549862
E(PMP3/Aug-CC-pVQZ) (Hartree): -628.04518843
E(PUHF/Aug-CC-pVQZ) (Hartree): -627.21781166
E(UHF/Aug-CC-pVQZ) (Hartree): -627.21781166
E(UHF/Aug-CC-pVQZ) (Hartree): -627.21314037
E(UM062X/Aug-CC-pVTZ) (Hartree): -628.73800888
Electronic state: 2-A
Cartesian coordinates (Angs):
 Cartesian coordinates (Angs):

N 2.230960 0.

H 2.912786 -0.
                                                                         0.016153
                                                                                                                  0.000075
                                                                      0.016153
-0.732335
-0.293556
               H
C
                                                                                                                 0.000017
                                    1.042338
              0
                                  0.039600
                                                                       0.596248
                                                                                                                 0.000083
                                 -1.476490
                                                                      -0.140552
                                                                                                               -0.000074
           Cl

        Rotational constants (GHz):
        63.8396400

        Vibrational harmonic frequencies (cm-1):
        115.1707

        283.2697

                                                                                                                       3.0201100
                                                                                                                                                         2.8836800
                                                                                                                                                            509.9345
                                                                                   792.2196
                 651.8376
                                                                                                                                                              957 8781
               1161.5138
                                                                                                                                                          3592.7023
 Zero-point correction (Hartree): 0.022524
 Transition states
 TS.HNCO+Cl.HCl+NCO
 E(CCSD(T)/Aug-CC-pVDZ) (Hartree): -627.89122699
E(CCSD/Aug-CC-pVDZ) (Hartree): -627.86447772
               T1 diagnostic:
                                                         0.027862
 E(MP2/Aug-CC-pVDZ) (Hartree): -627.83565345
E(MP3/Aug-CC-pVDZ) (Hartree): -627.85215352
 E(PMP2/Aug-CC-pVDZ) (Hartree): -627.84439346
E(PMP3/Aug-CC-pVDZ) (Hartree): -627.85766445
 E(PUHF/Aug-CC-pVDZ) (Hartree): -627.23064752
E(UHF/Aug-CC-pVDZ) (Hartree): -627.21937647
E(CCSD(T)/Aug-CC-pVTZ) (Hartree): -628.09755192
 E(CCSD/Aug-CC-pVTZ) (Hartree): -628.05756114
T1 diagnostic: 0.027168
 E (MP2/Aug-CC-pVTZ) (Hartree): -628.03250374
E (MP3/Aug-CC-pVTZ) (Hartree): -628.04917496
E (PMP2/Aug-CC-pVTZ) (Hartree): -628.04136194
```

E(PMP3/Aug-CC-pVTZ) (Hartree): -628.05474096 E(PUHF/Aug-CC-pVTZ) (Hartree): -627.28338540 E(UHF/Aug-CC-pVTZ) (Hartree): -627.27194483 E(CCSD(T)/Aug-CC-pVQZ) (Hartree): -628.15968091 E(CCSD/Aug-CC-pVQZ) (Hartree): -628.11644606 T1 diagnostic: 0.026792 E(MP2/Aug-CC-pVQZ) (Hartree): -628.09812154 E(MP3/Aug-CC-pVQZ) (Hartree): -628.11005328 E(PMP2/Aug-CC-pVQ2) (Hartree): -628.10704285 E(PMP2/Aug-CC-pVQ2) (Hartree): -628.10704285 E(PMP3/Aug-CC-pVQ2) (Hartree): -627.28589721 E(UHF/Aug-CC-pVQ2) (Hartree): -627.28589721 E(UM062X/Aug-CC-pVTZ) (Hartree): -628.80562943 Electronic state: 2-A Cartesian coordinates (Angs): -0.598765 1.068778 0.150445 N 0 000040 С -0.000019 -0.665122 0.744631 0 -2 233770 -0 000072 Н 0.728758 0.000059 Cl 1.752972 -0.223987 Rotational constants (GHz): 19.7103300 Vibrational harmonic frequencies (cm-1): 0.000021 19.7103300 2.3320000 2.0852800 i1200.1648 422.5687 89.923, 619.3701 385.7978 645.0230 1234.8766 1348.7962 2137.3940 Zero-point correction (Hartree): 0.015682 TS.HNCO+Cl.HNCClO E(CCSD/T)/Aug-CC-pVDZ) (Hartree): -627.90145327 E(CCSD/Aug-CC-pVDZ) (Hartree): -627.87371363 T1 diagnostic: 0.027968 E(MP2/Aug-CC-pVDZ) (Hartree): -627.84856911 E(MP2/Aug-CC-pVDZ) (Hartree): -627.8508783 E(PMP2/Aug-CC-pVDZ) (Hartree): -627.8560122 E(PUHF/Aug-CC-pVDZ) (Hartree): -627.23844719 E(UEF/Aug-CC-pVDZ) (Hartree): -627.23844719 E(CCSD/T)/Aug-CC-pVTZ) (Hartree): -627.22990453 E(CCSD(T)/Aug-CC-pVTZ) (Hartree): -628.10871220 E(CCSD/Aug-CC-pVTZ) (Hartree): -628.06770704 E(CCSD/Aug-CC-pVTZ) (Hartree): -628.06770704 E(CCSD/Aug-CC-pVT2) (Hartree): -628.06//0/04 T1 diagnostic: 0.027260 E(ME2/Aug-CC-pVT2) (Hartree): -628.04611547 E(ME3/Aug-CC-pVT2) (Hartree): -628.05316565 E(PMP2/Aug-CC-pVT2) (Hartree): -628.05316565 E(PMP3/Aug-CC-pVT2) (Hartree): -627.29178549 E(UHF/Aug-CC-pVT2) (Hartree): -627.28259311 E(CCSD(T)/Aug-CC-pV22) (Hartree): -628.17141825 E(CCSD(T)/Aug-CC-pV22) (Hartree): -628.17141825 E(CCSD/Aug-CC-pVQZ) (Hartree): -628.12709127 0.026797 T1 diagnostic: 0.026797 E(MP2/Aug-CC-pVQZ) (Hartree): -628.11227108 E(MP2/Aug-CC-pVQZ) (Hartree): -628.12146359 E(PMP2/Aug-CC-pVQZ) (Hartree): -628.12617315 E(PMP2/Aug-CC-pVQZ) (Hartree): -627.30580219 E(PMF/Aug-CC-pVQZ) (Hartree): -627.30580219 E(UMF/Aug-CC-pVQZ) (Hartree): -627.30580219 E(UMF/Aug-CC-pVQZ) (Hartree): -628.81589008 Electronic state: 2-A Cartesian coordinates (Angs): N 0.734479 1.287760 -0.123 T1 diagnostic: 1.287760 Ν 0.734479 -0.1214180.000933 С 0.795582 0.021703 0.016133 -0.975980 1.784654 -0.176278 0 1.413462 0.675425 Н 0.341536 Cl -0.004987 Rotational constants (GHz): 11.6517300 Vibrational harmonic frequencies (cm-1): 11.6517300 4 8549300 3 4568000 351.7867 604.2081 416.7688 i506.0835 457.4830 951.3182 2119.0894 3540.9621 Zero-point correction (Hartree): 0.021823 TS.HNCO+Cl.HNClCO E(CCSD(T)/Aug-CC-pVDZ) (Hartree): -627.85424253 E(CCSD/Aug-CC-pVDZ) (Hartree): -627.82737184 T1 diagnostic: 0.028762 E(MP2/Aug-CC-pVDZ) (Hartree): -627.80306103 E(MP3/Aug-CC-pVDZ) (Hartree): -627.81570831 E(PMP2/Aug-CC-pVDZ) (Hartree): -627.80667665 E(PMP3/Aug-CC-pVDZ) (Hartree): -627.81790532 E(PUHF/Aug-CC-pVDZ) (Hartree): -627.18017620 E(UHF/Aug-CC-pVDZ) (Hartree): -627.17510707 E(CCSD(T)/Aug-CC-pVTZ) (Hartree): -628.06431547 E(CCSD/Aug-CC-pVTZ) (Hartree): -628.02414402 T1 diagnostic: 0.028110 E(MP2/Aug-CC-pVT2) (Hartree): -628.00384687 E(MP3/Aug-CC-pVT2) (Hartree): -628.01641242 E(PMP2/Aug-CC-pVT2) (Hartree): -628.00754998

E(PMP3/Aug-CC-pVTZ) (Hartree): -628.01864920 E(PUHF/Aug-CC-pVTZ) (Hartree): -627.23559239 E(UHF/Aug-CC-pVTZ) (Hartree): -627.23039303 E(CCSD(T)/Aug-CC-pVQZ) (Hartree): -628.12739577 E(CCSD/Aug-CC-pVQZ) (Hartree): -628.08386200 T1 diagnostic: 0.028439 T1 diagnostic: 0.028439 E(MP2/Aug-CC-pVQ2) (Hartree): -628.07041661 E(MP3/Aug-CC-pVQ2) (Hartree): -628.07809640 E(MP2/Aug-CC-pVQ2) (Hartree): -628.07413253 E(PMP3/Aug-CC-pVQ2) (Hartree): -628.08032758 E(PUHF/Aug-CC-pVQ2) (Hartree): -627.24478905 E(UMF/Aug-CC-pVQ2) (Hartree): -627.24478905 E(UMF/Aug-CC-pVQ2) (Hartree): -628.777576 E(UM062X/Aug-CC-pVTZ) (Hartree): -628.77757623 Electronic state: 2-A Cartesian coordinates (Angs): 0.119302 0.584078 Ν -0.003340 0.010454 Н C 1.150096 -0 130437 -0 000612 0 2.330955 -0.230820 0.001057 Cl -1.551615 -0.179164 Rotational constants (GHz): 53.4607900 Vibrational harmonic frequencies (cm-1): 0.000479 53.4607900 2.7005800 2.5707300 i1019.5189 463.6429 114.5305 725.6795 269.4452 997.8335 1214.9774 2066.3541 3548.4561 Zero-point correction (Hartree): 0.021417 TS.HNCO+Cl.HNCOCl E(CCSD(T)/Aug-CC-pVDZ) (Hartree): -627.81525783 E(CCSD/Aug-CC-pVD2) (Hartree): -627.78722485 T1 diagnostic: 0.036320 E(MP2/Aug-CC-pVD2) (Hartree): -627.75025656 E(MP2/Aug-CC-pVD2) (Hartree): -627.76884155 E(MP2/Aug-CC-pVD2) (Hartree): -627.77728087 E(PVB/Aug-CC-pVD2) (Hartree): -627.174636933 E(UFF/Aug-CC-pVD2) (Hartree): -627.1318093 E(CCSD(T)/Aug-CC-pVT2) (Hartree): -628.02313037 E (UHF/Aug-CC-pVDZ) (Hartree): -627.13318093 E(CCSD(T)/Aug-CC-pVTZ) (Hartree): -628.02313037 E(CCSD/Aug-CC-pVTZ) (Hartree): -627.98187847 T1 diagnostic: 0.035675 E(MP2/Aug-CC-pVTZ) (Hartree): -627.94881603 E(MP3/Aug-CC-pVTZ) (Hartree): -627.96748822 E(PMP2/Aug-CC-pVTZ) (Hartree): -627.96748821 E(PMP3/Aug-CC-pVTZ) (Hartree): -627.96745574 E(PUHF/Aug-CC-pVTZ) (Hartree): -627.20079411 E(UHF/Aug-CC-pVTZ) (Hartree): -627.18730280 E(CCSD(T)/Aug-CC-pVZ2) (Hartree): -628.08546760 E(CCSD/Aug-CC-pVZ2) (Hartree): -628.04082319 T1 diagnostic: 0.035697 T1 diagnostic: 0.035697 E(MP2/Aug-CC-pVQ2) (Hartree): -628.01477985 E(MP3/Aug-CC-pVQ2) (Hartree): -628.02853381 E(PMP2/Aug-CC-pVQ2) (Hartree): -628.02640123 E(PMP3/Aug-CC-pVQ2) (Hartree): -628.03709087 E(PUHF/Aug-CC-pVQ2) (Hartree): -627.21499731 E(UHF/Aug-CC-pVQ2) (Hartree): -627.21499731 E(UHF/Aug-CC-pVQ2) (Hartree): -627.2149731 E(UM62X/Aug-CC-pV72) (Hartree): -628.73214784 Electronic state: 2-A Cartesian coordinates (Angs): N 2.282495 -0.058189 0.000 H 2.836872 -0.906779 0.000 C 1.056965 -0.183169 0.000 0.035697 T1 diagnostic: 0.000092 0.000007 С 1.056965 -0.183169 0.000024 0 0.090294 0.646267 0.000091 Cl -0.000089 Rotational constants (GHz): 57.2747400 Vibrational harmonic frequencies (cm-1): 57.2747400 2 8805400 2 7426000 218.9565 i1240.3388 270.9608 714.8489 852.1748 650.4230 1016.2749 1851.1572 3560.1427 Zero-point correction (Hartree): 0.020811

### HNCO + NO3 : M06-2X/aug-cc-pVTZ geometry

Fragments

HNCO

E(CCSD(T)/Aug-CC-pVDZ) (Hartree): -168.30258465 E(CCSD/Aug-CC-pVDZ) (Hartree): -168.28124890 Tl diagnostic: 0.018038 E(MP2/Aug-CC-pVDZ) (Hartree): -168.27834689 E(MP3/Aug-CC-pVDZ) (Hartree): -168.27384035

E(RHF/Aug-CC-pVDZ) (Hartree): -167.79177923 E(CCSD(T)/Aug-CC-pVTZ) (Hartree): -168.44532616 E(CCSD/Aug-CC-pVTZ) (Hartree): -168.41561675 T1 diagnostic: 0.017532 E(MP2/Aug-CC-pVT2) (Hartree): -168.41955710 E(MP3/Aug-CC-pVT2) (Hartree): -168.41062749 E(RHF/Aug-CC-pVT2) (Hartree): -167.83284283 E(RHF/Aug-CC-pVTZ) (Hartree): -167.83284283 E(CCSD(T)/Aug-CC-pVQ2) (Hartree): -168.48867842 E(CCSD/Aug-CC-pVQ2) (Hartree): -168.45707212 T1 diagnostic: 0.017338 E(MP2/Aug-CC-pVQ2) (Hartree): -168.4658212 E(MP3/Aug-CC-pVQ2) (Hartree): -168.45326510 E(RHF/Aug-CC-pVQ2) (Hartree): -167.84366530 E(RM062X/Aug-CC-pVTZ) (Hartree): -168.68730418 Electronic state : 1-A Cartesian coordinates (Angs): N 1.154202 -0.122224 0.0000 C -0.045116 0.016799 0.0000 O -1.204025 0.015866 -0.0000 H 1.823480 0.627848 0.0000 0.000000 0 000000 -0.000000 H 1.823480 0.627848 Rotational constants (GHz): 879.6416200 Vibrational harmonic frequencies (cm-1): 565 6997 0.000002 11.1877300 11.0472300 565.6997 656.9786 786.0660 565.6997 656.9786 1369.4348 2362.7298 3698.6854 Zero-point correction (Hartree): 0.021505 HNO3 E(CCSD(T)/Aug-CC-pVDZ) (Hartree): -280.30992814 E(CCSD/Aug-CC-pVDZ) (Hartree): -280.27671910 T1 diagnostic: 0.018872 E(CCSD/Aug-CC-pVDZ) (Hartree): -280.27671910 T1 diagnostic: 0.018872 E(MP2/Aug-CC-pVDZ) (Hartree): -280.26419787 E(RHF/Aug-CC-pVDZ) (Hartree): -280.26419787 E(RHF/Aug-CC-pVDZ) (Hartree): -280.5039771 E(CCSD(T)/Aug-CC-pVTZ) (Hartree): -280.49739612 T1 diagnostic: 0.018110 E(MP2/Aug-CC-pVTZ) (Hartree): -280.51317150 E(MP3/Aug-CC-pVTZ) (Hartree): -280.4824374 E(RHF/Aug-CC-pVTZ) (Hartree): -280.4824374 E(RHF/Aug-CC-pVTZ) (Hartree): -280.4824374 E(RHF/Aug-CC-pVZ) (Hartree): -280.5681902 E(CCSD(T)/Aug-CC-pVQZ) (Hartree): -280.5681902 E(CCSD(T)/Aug-CC-pVQZ) (Hartree): -280.56824782 T1 diagnostic: 0.017859 E(MP2/Aug-CC-pVQZ) (Hartree): -280.56115931 E(RHF/Aug-CC-pVQZ) (Hartree): -280.56115931 E(RHF/Aug-CC-pVQZ) (Hartree): -280.85131717 E(RM62X/Aug-CC-pVQZ) (Hartree): -280.85131717 E(RM62X/Aug-CC-pVQZ) (Hartree): -280.89733052 Electronic state : 1-A Cartesian coordinates (Angs): H 1.716795 0.178522 0.0000 0 1.098616 -0.568576 0.0000 N -0.140829 0.035612 0.0000 O -0.136825 1.236669 -0.0000 O -1.053165 -0.721569 -0.0000 Cortaional constants (GHZ): 13.3089300 12.45 0.000001 0.000001 0.000000 -0.000000 0 -1.053165 -0. Rotational constants (GHz): 721569 -0.000001 13.3089300 12.4524700 6.4332300 Rotational constants (GH2): 15.303500 Vibrational harmonic frequencies (cm-1): 505.5130 621.6476 825.2542 983.4229 706.5789 1358.6868 3782.0136 1808.8840 1416.0974 Zero-point correction (Hartree): 0.027356 NCO E(CCSD(T)/Aug-CC-pVDZ) (Hartree): -167.62797128 E(CCSD/Aug-CC-pVDZ) (Hartree): -167.60844012 T1 diagnostic: 0.026892 T1 diagnostic: 0.026892 E(MP2/Aug-CC-pVDZ) (Hartree): -167.59017232 E(MP3/Aug-CC-pVDZ) (Hartree): -167.59683207 E(PMP2/Aug-CC-pVDZ) (Hartree): -167.69948361 E(PMP3/Aug-CC-pVDZ) (Hartree): -167.16572546 E(UHF/Aug-CC-pVDZ) (Hartree): -167.15393031 E(CCSD(T)/Aug-CC-pVTZ) (Hartree): -167.76225014 E(CCSD(T)/Aug-CC-pVTZ) (Hartree): -167.76225014 E(CCSD/A)/Aug-CC-pVT2) (Hartree): -167.76225( E(CCSD/Aug-CC-pVT2) (Hartree): -167.73461730 T1 diagnostic: 0.026506 E(MP2/Aug-CC-pVT2) (Hartree): -167.72258397 E(MP3/Aug-CC-pVT2) (Hartree): -167.72563789 E(PMP2/Aug-CC-pVT2) (Hartree): -167.73202135 E(PMP3/Aug-CC-pVT2) (Hartree): -167.73163223 E(PMP3/Aug-CC-pVT2) (Hartree): -167.73163223 E(UHF/Aug-CC-pVT2) (Hartree): -167.20420545 E(PUHF/Aug-CC-pVTZ) (Hartree): -167.20420545 E(UHF/Aug-CC-pVTZ) (Hartree): -167.19223761 E(CCSD(T)/Aug-CC-pVQZ) (Hartree): -167.80328045 E(CCSD/Aug-CC-pVQZ) (Hartree): -167.77378740 T1 diagnostic: 0.026521 E(MP2/Aug-CC-pVQZ) (Hartree): -167.76689329 E(MP3/Aug-CC-pVQZ) (Hartree): -167.77640225 E(PMP3/Aug-CC-pVQZ) (Hartree): -167.77201636

E(PUHF/Aug-CC-pVQZ) (Hartree): -167.21474443 E(UHF/Aug-CC-pVQ2) (Hartree): -167.20269276 E(UHF/Aug-CC-pVQ2) (Hartree): -167.20269276 E(UM062X/Aug-CC-pVTZ) (Hartree): -168.00175758 Point group: C*V Cartesian coordinates (Angs): 0.000000 Ν 0.000000 -1.259810 -0.037198 С 0.000000 0.00000 0 0.000000 0.000000 1.130232 Rotational constants (GHz): 0.0000000 11.8429381 Vibrational harmonic frequencies (cm-1): 533.0069 ( PI) 614.6584 ( PI) 11.8429381 533.0069 ( PI) 2040.1488 ( SG) 1326.9293 ( SG) Zero-point correction (Hartree): 0.010285 NO3 E(CCSD(T)/Aug-CC-pVDZ) (Hartree): -279.63880313 E(CCSD/Aug-CC-pVDZ) (Hartree): -279.60369390 T1 diagnostic: 0.040113 T1 diagnostic: 0.040113 E(MP2/Aug-CC-pVD2) (Hartree): -279.59508373 E(MP3/Aug-CC-pVD2) (Hartree): -279.5933011 E(PMP2/Aug-CC-pVD2) (Hartree): -279.59729565 E(PMP3/Aug-CC-pVD2) (Hartree): -279.58485291 E(PUHF/Aug-CC-pVD2) (Hartree): -278.86753216 E(CCSD(T)/Aug-CC-pVT2) (Hartree): -279.86753216 E(CCSD/Aug-CC-pVT2) (Hartree): -279.8155238 T1 diagnostic: 0.039912 E(MP3/Aug-CC-pVT2) (Hartree): -279.81685032 E(MP3/Aug-CC-pVT2) (Hartree): -279.8055759 E(PMP2/Aug-CC-pVT2) (Hartree): -279.82105102 E(PMP2/Aug-CC-pVT2) (Hartree): -279.82105102 E(PMP2/Aug-CC-pVT2) (Hartree): -279.82105102 E(PMP3/Aug-CC-pVT2) (Hartree): -279.80355269 E (PMP2/Aug-CC-pVT2) (Hartree): -279.82105102 E (PMP3/Aug-CC-pVT2) (Hartree): -279.80355269 E (PUHF/Aug-CC-pVT2) (Hartree): -278.93836722 E (UHF/Aug-CC-pVT2) (Hartree): -278.93836722 E (CCSD(T)/Aug-CC-pVQ2) (Hartree): -279.83655503 T1 diagnostic: 0.037108 E (MP2/Aug-CC-pVQ2) (Hartree): -279.88655503 E (MP2/Aug-CC-pVQ2) (Hartree): -279.8806323 E (PMP2/Aug-CC-pVQ2) (Hartree): -279.8806323 E (PMP3/Aug-CC-pVQ2) (Hartree): -279.87267534 E (PMP3/Aug-CC-pVQ2) (Hartree): -279.87267648 E (PUHF/Aug-CC-pVQ2) (Hartree): -278.95617416 E (UMP62X/Aug-CC-pVQ2) (Hartree): -278.95221601 E (UM062X/Aug-CC-pVQ2) (Hartree): -278.95221601 E (UM062X/Aug-CC-pVQ2) (Hartree): -280.21367243 E(UM062X/Aug-CC-pVTZ) (Hartree): -280.21367243 Electronic state: 2-A Cartesian coordinates (Angs): N -0.000003 0. 0 -1.085665 0. 0.087298 0.581007 0.000018 -0.000006 -0.000004 -0.000006 0.000028 0 -1.238446 0 1.085659 0.000 Rotational constants (GHz): 14.2607200 Vibrational harmonic frequencies (cm-1): 000.1049 677.6175 14.2607200 13.4036900 6.9094600 330.1049 677.6175 862.2603 1378.4575 816.5198 1670.6793 Zero-point correction (Hartree): 0.013067 Adducts HNCONO2 E(CCSD(T)/Aug-CC-pVDZ) (Hartree): -447.83468679 E(CCSD/Aug-CC-pVDZ) (Hartree): -447.77549766 T1 diagnostic: 0.025098 T1 diagnostic: 0.025098 E(ME2/Aug-CC-pVD2) (Hartree): -447.77207128 E(MP2/Aug-CC-pVD2) (Hartree): -447.77572976 E(MP2/Aug-CC-pVD2) (Hartree): -447.77533899 E(PUHF/Aug-CC-pVD2) (Hartree): -446.51216620 E(CSDS)(T)/Aug-CC-pVT2) (Hartree): -446.51216620 E(CCSD/Aug-CC-pVT2) (Hartree): -448.12308628 T1 diagnostic: 0.032066 E(MP2/Aug-CC-pVT2) (Hartree): -448.12639062 E(CESD/Aug-CC-pVI2) (Hartree): 440.1200000 E(M2/Aug-CC-pVT2) (Hartree): -448.12639062 E(MP2/Aug-CC-pVT2) (Hartree): -448.09954983 E(PM2/Aug-CC-pVT2) (Hartree): -448.13648150 E(PM2/Aug-CC-pVT2) (Hartree): -448.1370909 E(CCSD/Aug-CC-pVT2) (Hartree): -446.61786079 E(CCSD/Aug-CC-pVQ2) (Hartree): -448.31799009 E(CCSD/Aug-CC-pVQ2) (Hartree): -448.2194010 T1 diagnostic: 0.032119 E(MP2/Aug-CC-pVQ2) (Hartree): -448.24856992 E(M2/Aug-CC-pVQ2) (Hartree): -448.24856992 E(M2/Aug-CC-pVQ2) (Hartree): -448.21932756 E(PW13/Aug-CC-pVQ2) (Hartree): -448.21932756 E(PU1F/Aug-CC-pVQ2) (Hartree): -446.65854174 E(UHF/Aug-CC-pVQ2) (Hartree): -446.6483372

E(UM062X/Aug-CC-pVTZ) (Hartree): -448.79629090 Electronic state : 2-A Cartesian coordinates (Angs): N -2.757495 -1.602251 0.298347 -0.145477 -0.042522 -0.359750 0 -0.798307 -0.575633 0.587582 Н -3.299825 0.710171 -0.894335 Ν 1.319140 0.180919 -0.014666 0 0.410265 -0.959951 0.013442 2.380458 0 -0.401242 O 0.880311 Rotational constants (GHz): 1.222925 0.321948 8.5695600 1.5081300 1.6797800 Vibrational harmonic frequencies (cm-1): 82.9604 96.5466 186.9753 469.2427 750.6646 892.3273 363.3217 377.1206 636.1642 784.8460 656 5788 856.6373 1064 6767 1138 2196 1402 3818 1846.0096 1851.0918 3596.2795 Zero-point correction (Hartree): 0.038847 ни со иоз E(CCSD/T)/Aug-CC-pVDZ) (Hartree): -447.76835173 E(CCSD/Aug-CC-pVDZ) (Hartree): -447.71304249 T1 diagnostic: 0.047193 TI dlagnostle: 0.04/193 E(MP2/Aug-CC-pVD2) (Hartree): -447.66653071 E(MP3/Aug-CC-pVD2) (Hartree): -447.67274132 E(MP2/Aug-CC-pVD2) (Hartree): -447.67249384 E(MP3/Aug-CC-pVD2) (Hartree): -447.67646134 E(PUHF/Aug-CC-pVD2) (Hartree): -446.50570535 E(PHF/Aug-CC-pVDZ) (Hartree): -446.50570535
E(UHF/Aug-CC-pVDZ) (Hartree): -446.49656152
E(CCSD(T)/Aug-CC-pVTZ) (Hartree): -448.13053096
E(CCSD/Aug-CC-pVTZ) (Hartree): -448.05382276
T1 diagnostic: 0.045372
E(MP2/Aug-CC-pVTZ) (Hartree): -448.02384648
E(MP3/Aug-CC-pVTZ) (Hartree): -448.02125753
E(PMP2/Aug-CC-pVTZ) (Hartree): -448.0212510184
E(PUHF/Aug-CC-pVTZ) (Hartree): -448.02510184
E(UHF/Aug-CC-pVTZ) (Hartree): -446.60759149
E(UHF/Aug-CC-pVTZ) (Hartree): -446.59803703
E(CCSD(T)/Aug-CC-PVZ2) (Hartree): -448.126105421 E(UHF/Aug-CC-pVZ2) (Hartree): -446.59803703 E(CCSD(T)/Aug-CC-pVQ2) (Hartree): -448.242866 E(CCSD/Aug-CC-pVQ2) (Hartree): -448.16105421 T1 diagnostic: 0.044852 E(ME2/Aug-CC-pVQ2) (Hartree): -448.14455877 E(ME2/Aug-CC-pVQ2) (Hartree): -448.13223172 E(ME2/Aug-CC-pVQ2) (Hartree): -448.13608043 E(PUHF/Aug-CC-pVQ2) (Hartree): -448.13608043 E(PUHF/Aug-CC-pVQ2) (Hartree): -446.63651358 E(UHF/Aug-CC-pVQ2) (Hartree): -446.62688475 E(UMF/Aug-CC-pVZ2) (Hartree): -446.7196262 E(UMF/Aug-CC-pVQ2) (Hartree): -446.62688475 E(UM62X/Aug-CC-pVT2) (Hartree): -448.71962621 Electronic state : 4-A Cartesian coordinates (Angs): N -0.384171 0.961601 -0.200 C -1.671425 0.598486 0.022 -0.202182 0.025383 0.598486 -0.460608 1.873792 -0.004732 -1.026977 0 -2.173123 0.109653 -0.054355 0.082741 Н N 0.691783 -0.073050 0.516326 0 -0.911695 0 0.792143 -0.6385021.093561 1.855856 0.605737 -0.080070 Rotational constants (GHz): 5.8233600 Vibrational harmonic frequencies (cm-1): 75.2213 171.2716 5.8233600 2.2909400 2.1002500 284.2731 315.6095 523.9130 422.3125 448.5183 538.7488 601.2211 740.0396 834.2998 911.2036 1002.4201 1148.7603 1073.6435 1412.2611 1949.9249 3615.5994 Zero-point correction (Hartree): 0.036608 HNCONO3 E(CCSD(T)/Aug-CC-pVDZ) (Hartree): -447.71948766 E(CCSD/Aug-CC-pVDZ) (Hartree): -447.66302906 T1 diagnostic: 0.048308 T1 diagnostic: 0.048308 E(MP2/Aug-CC-pVDZ) (Hartree): -447.61083942 E(MP3/Aug-CC-pVDZ) (Hartree): -447.62118579 E(PMP2/Aug-CC-pVD2) (Hartree): -447.61774234 E(PMP3/Aug-CC-pVD2) (Hartree): -447.62600374 E(PUHF/Aug-CC-pVDZ) (Hartree): -446.45484460 E(UHF/Aug-CC-pVDZ) (Hartree): -446.44569926 E(CCSD(T)/Aug-CC-pVTZ) (Hartree): -448.08253458 E(CCSD/Aug-CC-pVTZ) (Hartree): -448.00488096 T1 diagnostic: 0.046578 E(MP2/Aug-CC-pVT2) (Hartree): -447.96946120 E(MP3/Aug-CC-pVT2) (Hartree): -447.97097428 E(PMP2/Aug-CC-pVT2) (Hartree): -447.97670530

E(PMP3/Aug-CC-pVTZ) (Hartree): -447.97599035 E(PUHF/Aug-CC-pVTZ) (Hartree): -446.55823885 E(UHF/Aug-CC-pVTZ) (Hartree): -446.54864135 E(CCSD(T)/Aug-CC-pVQZ) (Hartree): -448.1141030 T1 diagnostic: 0.046141 TI diagnostic: 0.046141 E(MP2/Aug-CC-pVQ2) (Hartree): -448.08945257 E(MP3/Aug-CC-pVQ2) (Hartree): -448.08119131 E(MP2/Aug-CC-pVQ2) (Hartree): -448.08623184 E(PMF3/Aug-CC-pVQ2) (Hartree): -446.08623184 E(PUHF/Aug-CC-pVQ2) (Hartree): -446.57718416 E(UMF62/Aug-CC-pVQ2) (Hartree): -446.57718416 E(UM062X/Aug-CC-pVTZ) (Hartree): -448.67121076 Electronic state : 4-A Cartesian coordinates (Angs): 2.667881 -0.132886 0.181169 Ν 0.011696 0.067340 С 0 0 473604 -0 688004 -0 146387 Н 3.369909 0.572135 0.202021 -0.794964 -0.874473 Ν -0.010742-0.053140 1.024623 0.534385 0 -0.844577 -1.050496 0 1.108466 0 -1.724342 -0.952723 Rotational constants (GHz): 6.6207900 -0.156996 1.9483000 1.8589500 Vibrational harmonic frequencies (cm-1): 96.4498 173.0601 211.8487 294.7894 411.7617 431.5474 670.2045 517.5092 573.0284 674.5736 808.0994 924.7908 966.8306 1055 2107 1176.4688 1865.6046 3586.7681 Zero-point correction (Hartree): 0.034962 HNC O ONO2 E(CCSD(T)/Aug-CC-pVDZ) (Hartree): -447.94832392 E(CCSD/Aug-CC-pVDZ) (Hartree): -447.89290147 T1 diagnostic: 0.022259 TI diagnostic: 0.022259 E(MP2/Aug-CC-pVD2) (Hartree): -447.88988692 E(MP3/Aug-CC-pVD2) (Hartree): -447.87073151 E(PMP2/Aug-CC-pVD2) (Hartree): -447.82263145 E(PMP3/Aug-CC-pVD2) (Hartree): -447.87252243 E(PMF2/Aug-CC-pVD2) (Hartree): -446.65738325 E(UHF/Aug-CC-pVDZ) (Hartree): -446.65347647 E(CCSD(T)/Aug-CC-pVTZ) (Hartree): -448.31706238 E(CCSD(T)/Aug-CC-pVTZ) (Hartree): -448.31706238 E(CCSD/Aug-CC-pVTZ) (Hartree): -448.24040623 T1 diagnostic: 0.021370 E(MP2/Aug-CC-pVTZ) (Hartree): -448.25402507 E(MP3/Aug-CC-pVTZ) (Hartree): -448.25692364 E(PMP3/Aug-CC-pVTZ) (Hartree): -448.25692364 E(PMP3/Aug-CC-pVTZ) (Hartree): -448.2623760 E(UHF/Aug-CC-pVTZ) (Hartree): -446.76209278 E(UHF/Aug-CC-pVTZ) (Hartree): -446.75793113 E(CCSD(T)/Aug-CC-pVQ2) (Hartree): -448.34963327 T1 diagnostic: 0.038117 E(MP2/Aug-CC-pVQ2) (Hartree): -448.35002173 T1 diagnostic: 0.038117 E(MP2/Aug-CC-pVQZ) (Hartree): -448.35002173 E(MP3/Aug-CC-pVQZ) (Hartree): -448.32397019 E(PMP2/Aug-CC-pVQZ) (Hartree): -448.36764194 E(PMP3/Aug-CC-pVQZ) (Hartree): -448.33776349 E(PUHF/Aug-CC-pVQZ) (Hartree): -446.80913087 E(UHF/Aug-CC-pVQZ) (Hartree): -446.78966266 E(UM062X/Aug-CC-pVTZ) (Hartree): -448.90882469 Electronic state : 2-A Cartesian coordinates (Angs): N -2.333561 -0. C -1.110459 0. -0.545724 -0.124297 0.101049 -0.000263 0 -0.948077 1.281000 0.057406 -0.248089 Н -2.938819 0.644571 Ν 1.197157 -0.105784 -0.145941 -0.002173 -0.818213 -0.056135 1.630512 1.617899 0 0.123252 -1.063727 -0.025608 1.092744 0 Rotational constants (GHz): 6.3354100 Vibrational harmonic frequencies (cm-1): 56.2533 104.8318 201 4836 201 0256 1 9693700 1 9394400 185.0609 211.4836 593.2440 571.1414 381.0355 695.0646 823.8631 853 2956 994.6111 1087.1537 1285.2453 1429.9387 1829.4751 1850.6685 3471.4383 Zero-point correction (Hartree): 0.039017 OCN_H_ONO2

E(CCSD(T)/Aug-CC-pVDZ) (Hartree): -447.90744407 E(CCSD/Aug-CC-pVDZ) (Hartree): -447.84962528 T1 diagnostic: 0.021784

E(MP2/Aug-CC-pVDZ) (Hartree): -447.85265821 E(MP3/Aug-CC-pVDZ) (Hartree): -447.82659963 E(PMP2/Aug-CC-pVDZ) (Hartree): -447.85509292 E (PMP3/Aug-CC-pVD2) (Hartree): -447.82790131 E (PUHF/Aug-CC-pVD2) (Hartree): -446.59663831 E (UHF/Aug-CC-pVD2) (Hartree): -446.59271211 E (CCSD(T)/Aug-CC-pVT2) (Hartree): -448.27566368 E(CCSD/Aug-CC-pVT2) (Hartree): -448.2/5603 E(CCSD/Aug-CC-pVT2) (Hartree): -448.19626493 T1 diagnostic: 0.028753 E(MP2/Aug-CC-pVT2) (Hartree): -448.20675557 E(MP3/Aug-CC-pVT2) (Hartree): -448.17476340 E(MP2/Aug-CC-pVT2) (Hartree): -448.1518263 E(PMF3/AUg-CC-pVT2) (Hartree): -448.18118264 E(PUHF/Aug-CC-pVT2) (Hartree): -446.70733666 E(UHF/Aug-CC-pVT2) (Hartree): -446.70733666 E(CCSD(T)/Aug-CC-pVQ2) (Hartree): -448.39062739 E(CCSD/Aug-CC-pVQ2) (Hartree): -448.30609762 T1 diagnostic: 0.028749 E(MP2/Aug-CC-pVQ2) (Hartree): -448.32981074 E(MF2/Aug-CC-pVQ2) (Hartree): -448.228610/4 E(MF2/Aug-CC-pVQ2) (Hartree): -448.28785958 E(PMP2/Aug-CC-pVQ2) (Hartree): -448.33892683 E(PMP3/Aug-CC-pVQ2) (Hartree): -446.73695388 E(UHF/Aug-CC-pVQ2) (Hartree): -446.73695388 E(UM062X/Aug-CC-pVTZ) (Hartree): -448.86994197 Electronic state : 2-A Cartesian coordinates (Angs): -0.925881 0.949977 Ν 0.300677 С 0.189420 0 -1.902514 -0.926618 -0.580818 -0.840380 1.461634 Н 1.165351 Ν 1.163888 -0.114496 0.061872 -0.191725 0 2.109801 -0.636093 0 0.220434 0.901700 -0.446897-0.669164 ): 5.9077000 0.850099 1.058843 0 Rotational constants (GHz): 2.0240300 1.9181300 Vibrational harmonic frequencies (cm-1): 83.9815 87.7485 242.4385 510.6740 789.2816 304.6657 434 4910 526.2356 686.7446 1051.4098 1467.2479 3630.6724 840.9261 848.8429 1400.9113 1934.4903 1118 2884 1846.8035 Zero-point correction (Hartree): 0.040565 Transition states TS.HN_CO_NO3.HNCONO3 IRC pathway available
E(CCSD(T)/Aug-CC-pVDZ) (Hartree): -447.71626493
E(CCSD/Aug-CC-pVDZ) (Hartree): -447.65699461
T1 diagnostic: 0.047928
E(MP2/Aug-CC-pVDZ) (Hartree): -447.6058475
E(MP3/Aug-CC-pVDZ) (Hartree): -447.61367308
E(PMP3/Aug-CC-pVDZ) (Hartree): -447.6203564
E(PMP3/Aug-CC-pVDZ) (Hartree): -446.43415028
E(CCSD(T)/Aug-CC-pVTZ) (Hartree): -446.43415028
E(CCSD(T)/Aug-CC-pVTZ) (Hartree): -447.9840413
T1 diagnostic: 0.046298
E(MP2/Aug-CC-pVTZ) (Hartree): -447.96496710
E(MP3/Aug-CC-pVTZ) (Hartree): -447.98406710
E(MP3/Aug-CC-pVTZ) (Hartree): -447.97827284
E(MP3/Aug-CC-pVTZ) (Hartree): -447.97827284
E(MP3/Aug-CC-pVTZ) (Hartree): -447.97300892
E(PUHF/Aug-CC-pVTZ) (Hartree): -446.53722591
E(UHF/Aug-CC-pVTZ) (Hartree): -446.53722591
E(UHF/Aug-CC-pVTZ) (Hartree): -446.53722591
E(CCSD(T)/Aug-CC-pVZ2) (Hartree): -446.53722591
E(UTF/Aug-CC-pVTZ) (Hartree): -446.53722591
E(CCSD(T)/Aug-CC-pVZ2) (Hartree): -446.53722591 IRC pathway available E(UHF/Aug-CC-pVZ) (Hartree): -446.53722591 E(CCSD(T)/Aug-CC-pVQ2) (Hartree): -448.190243 E(CCSD/Aug-CC-pVQ2) (Hartree): -448.08460211 E(MP2/Aug-CC-pVQ2) (Hartree): -448.08460211 E(MP2/Aug-CC-pVQ2) (Hartree): -448.08460211 E(MP2/Aug-CC-pVQ2) (Hartree): -448.0820275 E(PMP2/Aug-CC-pVQ2) (Hartree): -448.08202476 E(PUHF/Aug-CC-pVQ2) (Hartree): -446.58153865 E(UHF/Aug-CC-pVQ2) (Hartree): -446.56859512 E(UMF/Aug-CC-pVZ2) (Hartree): -448.6869902 -448.19024300 E(UM062X/Aug-CC-pVTZ) (Hartree): -448.66809056 Electronic state : 4-A Cartesian coordinates (Angs): N -2.721579 0. C -1.500662 -0. 0.061092 0.025259 -0.081773 0.022743 -0.061156 0.119737 O H -0 533874 0.765421 -0.768552 -3.295926 N 0 859402 -0.029047 -0.032234 0 0.865638 -0.890029

0

1.083737

-0.614337

1.083480

0         1.751391         0.961755         -0.158215           Rotational constants (GHz):         6.4524000         1.8835500           Vibrational harmonic frequencies (cm-1):         i638.6682         76.9447           230.8149         327.9030         469.0494           469.0494         546.8272         661.2569           933.5951         1001.6425         1173.7211           1872.7839         Zero-point correction (Hartree):         0.033510	1.7874600 192.9219 373.4452 621.8592 872.8815 1074.9399 3567.9279
TS.HNCO+NO3.HN_CO_NO3	
<pre>IRC pathway available E(CCSD(T)/Aug-CC-pVDZ) (Hartree): -447.76324348 E(CCSD/Aug-CC-pVDZ) (Hartree): -447.76324348 E(CCSD/Aug-CC-pVDZ) (Hartree): -447.6594248 E(MP2/Aug-CC-pVDZ) (Hartree): -447.6681732 E(MP3/Aug-CC-pVDZ) (Hartree): -447.66842366 E(PUHF/Aug-CC-pVDZ) (Hartree): -447.66842366 E(PUHF/Aug-CC-pVDZ) (Hartree): -446.49142843 E(CCSD(T)/Aug-CC-pVTZ) (Hartree): -448.12572772 E(CCSD/Aug-CC-pVTZ) (Hartree): -448.0123102 E(MP2/Aug-CC-pVTZ) (Hartree): -448.0123102 E(PM2/Aug-CC-pVTZ) (Hartree): -448.0123102 E(PM2/Aug-CC-pVTZ) (Hartree): -448.01736901 E(PUHF/Aug-CC-pVTZ) (Hartree): -448.01736901 E(PUHF/Aug-CC-pVTZ) (Hartree): -448.13779972 E(CCSD(T)/Aug-CC-pVTZ) (Hartree): -448.13779972 E(CCSD(T)/Aug-CC-pVZ) (Hartree): -448.1379598 E(MP2/Aug-CC-pVZ) (Hartree): -448.13792598 E(MP3/Aug-CC-pVQZ) (Hartree): -448.12803783 E(PM2/Aug-CC-pVQZ) (Hartree): -448.12803783 E(PM2/Aug-CC-pVQZ) (Hartree): -448.12803783 E(PUHF/Aug-CC-PVZ) (Hartree): -448.12803783 E(PUHF/Aug-CC-PVZ) (Hartree): -446.61250016 E(UHF/Aug-CC-PVZ) (Hartree): -448.12803783 E(PUHF/Aug-CC-PVZ) (Hartree): -448.12803783 ELectron c stat : 4-A</pre>	
Cartesian coordinates (Angs): N -0.529247 0.925686 -0.118820	
C -1.745074 0.510892 0.021737 O -2.408703 -0.454413 0.085945 H -0.220318 1.861990 0.103323 N 0.793681 -0.029074 -0.053147 O 0.577435 -1.112890 -0.800707 O 1.081322 -0.526621 1.122279 O 1.854912 0.693471 -0.286264 Rotational constants (GHz): 5.8814300 1.9952900	1.8374000
Vibrational harmonic frequencies (cm-1): i666.3535 42.5926	142.5663
240.8409         292.7199           391.2660         507.6311           607.5437         704.5381           934.3876         1081.1172           1243.7209         2033.9099	355.1398 536.5005 904.8785 1171.2339 3623.1896
Zero-point correction (Hartree): 0.033748 TS.HNCO+NO3.HNC O ONO2	
<pre>IS.HCUHAUS.HNC_U_UNU2 IS.HCUHAUS.HNC_U_UNU2 E(CCSD(T)/Aug-CC-pVDZ) (Hartree): -447.86355987 T1 diagnostic: 0.029199 E(MP2/Aug-CC-pVDZ) (Hartree): -447.85997336 E(MP3/Aug-CC-pVDZ) (Hartree): -447.86712231 E(PMP3/Aug-CC-pVDZ) (Hartree): -447.86712231 E(PMP3/Aug-CC-pVDZ) (Hartree): -447.86712231 E(PMP3/Aug-CC-pVDZ) (Hartree): -446.61270241 E(CCSD(T)/Aug-CC-pVDZ) (Hartree): -446.61270241 E(CCSD(T)/Aug-CC-pVTZ) (Hartree): -448.2031431 T1 diagnostic: 0.028168 E(MP3/Aug-CC-pVTZ) (Hartree): -448.2031431 E(PM3/Aug-CC-pVTZ) (Hartree): -448.2037490 E(PM2/Aug-CC-pVTZ) (Hartree): -448.18846245 E(PM2/Aug-CC-pVTZ) (Hartree): -448.19353743 E(PMP3/Aug-CC-pVTZ) (Hartree): -446.72553910 E(UHF/Aug-CC-pVTZ) (Hartree): -446.71568752 E(CCSD(T)/Aug-CC-PVQZ) (Hartree): -448.31882795 T1 diagnostic: 0.027763 E(MP2/Aug-CC-pVQZ) (Hartree): -448.30145743 E(PM2/Aug-CC-pVQZ) (Hartree): -448.30145743</pre>	

E(PMP3/Aug-CC-pVOZ) (Hartree): -448.30657471 E(PUHF/Aug-CC-pVQZ) (Hartree): -446.75486771 E(UHF/Aug-CC-pVQZ) (Hartree): -446.74492411 E(UM062X/Aug-CC-pVTZ) (Hartree): -448.88247734 Electronic state : 2-A Cartesian coordinates (Angs): -1.526240 1.045070 Ν -0.570242 С 0.012972 -1.851016 -1.018372 1.733458 0.569351 -0.883559 Η 0.015407 Ν 1.186958 0.032640 -0.401018 -0.779455 0 0.190168 0 2.239437 -0.5010390 0.918650 0.848205 Rotational constants (GHz): 5.9327800 Vibrational harmonic frequencies (cm-1): i654.3013 61.8303 0.869730 5.9327800 1.9461700 1.8006700 80.6348 415.1662 689.5620 218 8012 351 0109 544.4675 608.7446 724.5802 991.1491 949.2871 1357.2151 828.0938 1167.0884 2183.2506 1706.5101 3483.8702 Zero-point correction (Hartree): 0.037274 TS.HNCO+NO3.HNCOONO2 E(CCSD(T)/Aug-CC-pVDZ) (Hartree): -447.82771064 E(CCSD/Aug-CC-pVDZ) (Hartree): -447.76594976 T1 diagnostic: 0.038074 T1 diagnostic: 0.038074 E(MP2/Aug-CC-pVDZ) (Hartree): -447.73981763 E(MP3/Aug-CC-pVDZ) (Hartree): -447.72532444 E(PMP2/Aug-CC-pVDZ) (Hartree): -447.76014779 E(PMP3/Aug-CC-pVDZ) (Hartree): -447.74073410 E(PUHF/Aug-CC-pVDZ) (Hartree): -446.52299449 E(UHF/Aug-CC-pVDZ) (Hartree): -446.50001310 E(CCSD(T)/Aug-CC-pVTZ) (Hartree): -446.19634354 E(CCSD(T)/Aug-CC-pVTZ) (Hartree): -448.19634354 E(CCSD/Aug-CC-pVTZ) (Hartree): -448.11273690 T1 diagnostic: 0.042515 T1 diagnostic: 0.042515 E(MP2/Aug-CC-pVT2) (Hartree): -448.09375724 E(MP3/Aug-CC-pVT2) (Hartree): -448.07410674 E(MP2/Aug-CC-pVT2) (Hartree): -448.07410574 E(MP3/Aug-CC-pVT2) (Hartree): -448.03583193 E(PUHF/Aug-CC-pVT2) (Hartree): -446.03647192 E(MP3/Aug-CC-pVT2) (Hartree): -446.03647192 E(UHF/Aug-CC-pVTZ) (Hartree): -446.60562779 E(CCSD(T)/Aug-CC-pVQZ) (Hartree): -448.30992974 E(CCSD(T)/Aug-CC-pVQZ) (Hartree): -448.30992974 E(CCSD/Aug-CC-pVQZ) (Hartree): -448.22113198 T1 diagnostic: 0.043740 E(MP2/Aug-CC-pVQZ) (Hartree): -448.21270023 E(MP3/Aug-CC-pVQZ) (Hartree): -448.18453917 E(PMP2/Aug-CC-pVQZ) (Hartree): -448.24301501 E(PMP3/Aug-CC-pVQZ) (Hartree): -448.20847499 E(PUHF/Aug-CC-pVQZ) (Hartree): -446.63445559 E(UHF/Aug-CC-pVQZ) (Hartree): -446.63495559 E(UM662X/Aug-CC-pVTZ) (Hartree): -448.78719036 Electronic state : 2-A Cartesian coordinates (Apros): Cartesian coordinates (Angs): N 2.773889 0. 0.349330 -0.069751 -0.613513 -0.244432 С 0 1.622629 -0.229917 0.633305 0.864174 Н 3.141205 0.751528 -1.099107 -1.323335 0.171797 N -0.015485 0 -0.471550 -0.965974 -0.043033 Ó -0.878948 1.191833 0.391312 -2.392534 -0.444331 0 Rotational constants (GHz): 8.2482700 Vibrational harmonic frequencies (cm-1): 8.2482700 1.6415600 1.4872700 74.1346 81.0958 i1276.1019 253.7342 319.1771 361.5089 558.2201 634.4485 701.7712 719.0916 792.0341 899.9476 1390.0042 1056.5823 988.9351 1804.1552 1904.3414 3562.9273 Zero-point correction (Hartree): 0.036683 TS.HNCO+NO3.HNO3+NCO E(CCSD(T)/Aug-CC-pVDZ) (Hartree): -447.92365964 E(CCSD/Aug-CC-pVDZ) (Hartree): -447.85365836 T1 diagnostic: 0.120771 E(MP2/Aug-CC-pVDZ) (Hartree): -447.83549404

E(MF2/Aug-CC-pVD2) (Hartree): -447.83349404 E(MF3/Aug-CC-pVD2) (Hartree): -447.82060313 E(PMP2/Aug-CC-pVD2) (Hartree): -447.82741244 E(PUHF/Aug-CC-pVD2) (Hartree): -446.62136780 E(UHF/Aug-CC-pVD2) (Hartree): -446.62136780 E(UHF/Aug-CC-pVD2) (Hartree): -446.62136780 E(CSD/T)/Aug-CC-pVT2) (Hartree): -448.29164641 E(CSD/UAg-CC-pVT2) (Hartree): -448.20001143 T1 diagnostic: 0.108144

E(MP2/Aug-CC-pVTZ) (Hartree): -448.19962777 E(MP3/Aug-CC-pVTZ) (Hartree): -448.17429081 E(PM2/Aug-CC-pVTZ) (Hartree): -448.18121597 E(PM3/Aug-CC-pVTZ) (Hartree): -448.18121597 E(PUHF/Aug-CC-pVTZ) (Hartree): -446.72559306	
E(UHF/Aug-CC-pVTZ) (Hartree): -446.71191794 E(CCSD(T)/Aug-CC-pVQZ) (Hartree): -448.40533852 E(CCSD/Aug-CC-pVQZ) (Hartree): -448.30933524	
T1 diagnostic: 0.103260 E(MP2/Aug-CC-pVQ2) (Hartree): -448.32270412 E(MP3/Aug-CC-pVQ2) (Hartree): -448.28734611 E(PMP2/Aug-CC-pVQ2) (Hartree): -448.33368324 E(PMP3/Aug-CC-pVQ2) (Hartree): -448.29430092 E(PUHF/Aug-CC-pVQ2) (Hartree): -446.75504145 E(UHF/Aug-CC-pVQ2) (Hartree): -446.74117411	
E(UM062X/Aug-CC-pVTZ) (Hartree): -448.88170942 Electronic state: 2-A	
Cartesian coordinates (Angs): N -1.407432 1.169833 0.260627	
C -1.956590 0.108300 0.000399	
C -1.956590 0.108300 0.000399 O -2.567458 -0.846103 -0.224116 H -0.241296 1.224465 0.198501	
N 1.384187 -0.187370 0.011315 O 0.922966 1.061707 -0.217704	
0 0.590669 -1.049432 0.262667	
Rotational constants (GHz): 6.9002700 1.5096500	1.2619700
Vibrational harmonic frequencies (cm-1): i1946.8251 45.3896	72.4187
96.0041 204.2822	377.7978
588.9523         622.5818           721.7630         813.9969	672.1903 915.3122
945.5214 1255.0150 1400.5051 1698.6268	1362.1822 2171.7913
Zero-point correction (Hartree): 0.031813	
TS.HNCO+NO3.OCN_H_ONO2	
E(CCSD(T)/Aug-CC-pVDZ) (Hartree): -447.89950221 E(CCSD/Aug-CC-pVDZ) (Hartree): -447.83959913	
T1 diagnostic: 0.026509 E(MP2/Aug-CC-pVDZ) (Hartree): -447.83631380	
E(MP3/Aug-CC-pVDZ) (Hartree): -447.81128996 E(PMP2/Aug-CC-pVDZ) (Hartree): -447.84584321	
E(PMP3/Aug-CC-pVDZ) (Hartree): -447.81725656 E(PUHF/Aug-CC-pVDZ) (Hartree): -446.58848884	
E(UHF/Aug-CC-pVDZ) (Hartree): -446.57639678	
E(CCSD(T)/Aug-CC-pVTZ) (Hartree): -448.26829089 E(CCSD/Aug-CC-pVTZ) (Hartree): -448.18634090	
T1 diagnostic: 0.025967 E(MP2/Aug-CC-pVTZ) (Hartree): -448.20026303	
E(MP3/Aug-CC-pVTZ) (Hartree): -448.16420237	
E(PMP2/Aug-CC-pVTZ) (Hartree): -448.21010983 E(PMP3/Aug-CC-pVTZ) (Hartree): -448.17035903	
E(PUHF/Aug-CC-pVTZ) (Hartree): -446.69305243 E(UHF/Aug-CC-pVTZ) (Hartree): -446.68056857	
E(CCSD(T)/Aug-CC-pVQZ) (Hartree): -448.38294999	
E(CCSD/Aug-CC-pVQZ) (Hartree): -448.29584621 T1 diagnostic: 0.025809	
E(MP2/Aug-CC-pVQZ) (Hartree): -448.32334721 E(MP3/Aug-CC-pVQZ) (Hartree): -448.27708364	
E(PMP2/Aug-CC-pVQZ) (Hartree): -448.33324380	
E(PMP3/Aug-CC-pVQZ) (Hartree): -448.28325237 E(PUHF/Aug-CC-pVQZ) (Hartree): -446.72223346	
E(UHF/Aug-CC-pVQZ) (Hartree): -446.70968788 E(UM062X/Aug-CC-pVTZ) (Hartree): -448.86066721	
Electronic state : 2-A	
Cartesian coordinates (Angs): N -0.973736 0.926014 0.396251	
C -1.854685 0.031639 0.132271 O -2.204819 -0.809361 -0.598411	
H -0.796890 1.232188 1.340981 N 1.224962 -0.128510 0.031841	
0 2.238771 -0.166526 -0.585161	
0 0.403353 0.934154 -0.371532 0 0.833497 -0.833836 0.913698	
Rotational constants (GHz): 6.2592400 1.8134600 Vibrational harmonic frequencies (cm-1):	1.6972900
i813.3798 49.4042	73.7675
214.0136         302.5979           542.7230         572.4193	464.2818 693.8503
779.8991 811.6935 1154.2011 1257.5356	913.0002 1392.5106
1770.0088 2091.3030	3650.1056
Zero-point correction (Hartree): 0.038121	

**** HNCO + O3 : M06-2X/aug-cc-pVTZ geometry Fragments HNCO E(CCSD(T)/Aug-CC-pVDZ) (Hartree): -168.30258903 E(CCSD/Aug-CC-pVDZ) (Hartree): -168.28125135 T1 diagnostic: 0.018041 E (MP2/Aug-CC-pVDZ) (Hartree): -168.27835301 E (MP3/Aug-CC-pVDZ) (Hartree): -168.27835301 E (RHF/Aug-CC-pVDZ) (Hartree): -167.79177355 E (CCSD (T)/Aug-CC-pVTZ) (Hartree): -168.44533015 E(CCSD/Aug-CC-pVT2) (Hartree): -168.445561850 E(CCSD/Aug-CC-pVT2) (Hartree): -168.41561850 E(MP2/Aug-CC-pVT2) (Hartree): -168.41956259 E(MP3/Aug-CC-pVT2) (Hartree): -167.76545219 E(RHF/Aug-CC-pVT2) (Hartree): -167.76545219 E(RHF/Aug-CC-pVT2) (Hartree): -167.83283656 E(RHF/Aug-CC-pVTZ) (Hartree): -167.83283656 E(CCSD(T)/Aug-CC-pVQZ) (Hartree): -168.48868126 E(CCSD/Aug-CC-pVQZ) (Hartree): -168.45707276 T1 diagnostic: 0.017340 E(ME2/Aug-CC-pVQZ) (Hartree): -168.46558688 E(MP3/Aug-CC-pVQZ) (Hartree): -168.45326396 E(RHF/Aug-CC-pVQZ) (Hartree): -167.84365842 E(RM662X/Aug-CC-pVTZ) (Hartree): -168.68730523 Driet enverse - 000 Point group : CS Electronic state : 1-A' Point group . Electronic state : 1-A' Cartesian coordinates (Angs): N 0.289904 -1.123860 H 1.226714 -1.488086 0.00000 0.048082 - 133277 0.000000 0.000000 0.000000 -0.407005 0.00000 0 1.133327 
 Constants
 CH2
 C 11.1871200 11.0467000 782.7913 ( A') 3706.3649 ( A') Zero-point correction (Hartree): 0.021519 HN_O_CO E(CCSD(T)/Aug-CC-pVDZ) (Hartree): -243.23568465 E(CCSD/AUg-CC-pVD2) (Hartree): -243.235647 E(CCSD/AUg-CC-pVD2) (Hartree): -243.20564724 T1 diagnostic: 0.024289 E(MP2/Aug-CC-pVD2) (Hartree): -243.19209173 E(MP3/Aug-CC-pVD2) (Hartree): -243.19254550 E(RHF/Aug-CC-pVD2) (Hartree): -242.51533725 E(RHF/Aug-CC-pVD2) (Hartree): -242.51533725 E(CCSD(T)/Aug-CC-pVT2) (Hartree): -243.43870340 E(CCSD/Aug-CC-pVT2) (Hartree): -243.39658695 E(MP2/Aug-CC-pVT2) (Hartree): -243.40004390 E(MP3/Aug-CC-pVT2) (Hartree): -242.46936665 E(RHF/Aug-CC-pVT2) (Hartree): -242.57275756 E(CCSD(T)/Aug-CC-pVQ2) (Hartree): -243.45050850 T1 diagnostic: 0.022614 E(MP2/Aug-CC-pVQ2) (Hartree): -243.46773727 T1 diagnostic: 0.022614 E (MP2/Aug-CC-pVQ2) (Hartree): -243.46773727 E (MP3/Aug-CC-pVQ2) (Hartree): -243.44907503 E (RHF/Aug-CC-pVQ2) (Hartree): -242.58839770 E (RM062X/Aug-CC-pVT2) (Hartree): -243.77249424 Point group: CS Ploctronic state : 1-0! Electronic state : 1-A' Cartesian coordinates (Angs): N 0.616198 -0. -0.460388 0.6200 0.000000 С 0.000000 0.629903 0.000000 0.000000 0 -0.630978 1.634338 -0.478560 0.000000 Н -0.112488 0.000000 -1.597506 0 Rotational constants (GHz): 48.3078300 Vibrational harmonic frequencies (cm-1): 5.4242000 4.8766300 424.8644 ( A") 971.9498 ( A') 206.3218 ( A') 671.7966 ( A') 1402.2747 ( A') 551.2151 ( A") 971.9498 ( A') 2345.0872 ( A') 1222.3629 ( A') 3444.4356 ( A') Zero-point correction (Hartree): 0.025607 NCO E(CCSD(T)/Aug-CC-pVDZ) (Hartree): -167.62693028 E(CCSD/Aug-CC-pVDZ) (Hartree): -167.60767126 T1 diagnostic: 0.026310 E(MP2/Aug-CC-pVDZ) (Hartree): -167.58945443 E(MP3/Aug-CC-pVDZ) (Hartree): -167.59640341 E(MP2/Aug-CC-pVD2) (Hartree): -167.59851147 E(PMP2/Aug-CC-pVD2) (Hartree): -167.60213246 E(PUHF/Aug-CC-pVD2) (Hartree): -167.16612982

```
E(UHF/Aug-CC-pVDZ) (Hartree): -167.1545842
E(CCSD(T)/Aug-CC-pVTZ) (Hartree): -167.76183039
E(CCSD/Aug-CC-pVTZ) (Hartree): -167.73450689
E(MP2/Aug-CC-pVTZ) (Hartree): -167.72586224
E(MP2/Aug-CC-pVTZ) (Hartree): -167.73164695
E(MP3/Aug-CC-pVTZ) (Hartree): -167.73164844
E(PUHF/Aug-CC-pVTZ) (Hartree): -167.20497190
E(UHF/6-316(d,p)) (Hartree): -167.12855965
E(UHF/Aug-CC-pVTZ) (Hartree): -167.8303120
 E(UHF/Aug-CC-pVZ) (Hartree): -167.19326003
E(CCSD(T)/Aug-CC-pVQ2) (Hartree): -167.80303120
E(CCSD/Aug-CC-pVQ2) (Hartree): -167.77385078
T1 diagnostic: 0.025921
E(MP2/Aug-CC-pVQ2) (Hartree): -167.76693421
E(MP2/Aug-CC-pVQ2) (Hartree): -167.77618313
E(PMP2/Aug-CC-pVQ2) (Hartree): -167.772618313
E(PMP2/Aug-CC-pVQ2) (Hartree): -167.7726480
E(PUHF/Aug-CC-pVQ2) (Hartree): -167.21557056
E(UMF/Aug-CC-pVQ2) (Hartree): -167.20377852
E(UMF/Aug-CC-pVQ2) (Hartree): -167.026748
  E\left(UM062X/Aug-CC-pVTZ\right) (Hartree): -168.00176764 Point group : C*V
   Cartesian coordinates (Angs):
                                       0.000000
                                                                                 0.000000
                                                                                                                         1.130345
-0.037292
                 0
C
 C 0.000000 -1.2550
N 0.000000 0.000000 -1.2550
Rotational constants (GHz): 0.0000000 11.84
Vibrational harmonic frequencies (cm-1):
545 5037 ( PI) 619.5696 ( PI)
                                                                                                                         -1.259859
                                                                                            0.0000000 11.8412931
                                                                                                                                                                    11.8412931
                 545.5037 ( PI)
2052.4724 ( SG)
                                                                                                                                                                         1329.1219 ( SG)
   Zero-point correction (Hartree): 0.010358
02 (triplet)
                       0.000000
0.000000
                                                                            0.000000
                                                                                                                             0 594953
                                                                                                                         -0.594953
  Rotational constants (GHz): 0.0000000
Vibrational harmonic frequencies (cm-1):
                                                                                           0.0000000
                                                                                                                                44.6313876
                                                                                                                                                                    44.6313876
                 1757.6183 ( SGG)
   Zero-point correction (Hartree): 0.004004
   02 (singlet)
   E(CCSD(T)/Aug-CC-pVDZ) (Hartree): -149.96951201
  E(CCSD/II)/AUg-CC-pVD2) (Hartree): -149.9535.

E(CCSD/AUg-CC-pVD2) (Hartree): -149.95369083

T1 diagnostic: 0.015546

E(MP2/Aug-CC-pVD2) (Hartree): -149.95020430

E(MP3/Aug-CC-pVD2) (Hartree): -149.95343179

E(RHF/Aug-CC-pVD2) (Hartree): -149.55943179
 E(RHF/Aug-CC-pVD2) (Hartree): -149.593431/9
E(CCSD[T)/Aug-CC-pVT2) (Hartree): -150.09177700
E(CCSD/Aug-CC-pVT2) (Hartree): -150.06904109
T1 diagnostic: 0.014672
E(MP2/Aug-CC-pVT2) (Hartree): -150.07077477
E(MP3/Aug-CC-pVT2) (Hartree): -150.06086175
E(RHF/Aug-CC-pVT2) (Hartree): -149.59507488
E(CCSD[T)/Aug-CC-pVQ2) (Hartree): -150.13032570
E(CCSD/Aug-CC-pVQ2) (Hartree): -150.10602219
```

E(UHF/Aug-CC-pVDZ) (Hartree): -167.15458842

```
T1 diagnostic: 0.014546
TI dlagnostle: 0.014546

E(MP2/Aug-CC-pVQ2) (Hartree): -150.11192750

E(MP3/Aug-CC-pVQ2) (Hartree): -150.09907027

E(RHF/Aug-CC-pVQ2) (Hartree): -150.26570483

Point group : D*H

Cartesian coordinates (Angs):

0 0.000000 0.0533
Control (HIGS):

O 0.000000 0.000000 0.593979

O 0.000000 0.000000 -0.593979

Rotational constants (GHz): 0.0000000 44.7778544 44.7778544

Vibrational harmonic frequencies (cm-1):

1749.4267 (SGG)

Zero-point correction ("
 03
 E(CCSD(T)/Aug-CC-pVDZ) (Hartree): -224.96402704
E(CCSD/Aug-CC-pVDZ) (Hartree): -224.93019226
E (CCSD/Aug-CC-pVD2) (Hartree): -224.93019226

T1 diagnostic: 0.025459

E (MP2/Aug-CC-pVD2) (Hartree): -224.95076976

E (MP3/Aug-CC-pVD2) (Hartree): -224.95083494

E (RHF/Aug-CC-pVD2) (Hartree): -224.95083494

E (CCSD/T)/Aug-CC-pVT2) (Hartree): -225.14987055

E (CCSD/Aug-CC-pVT2) (Hartree): -225.10453547

E (MP2/Aug-CC-pVT2) (Hartree): -225.03297192

E (MP3/Aug-CC-pVT2) (Hartree): -225.032971033

E (RHF/6-31G(d,p)) (Hartree): -224.35728323

E (CCSD/T) /Aug-CC-pVZ2) (Hartree): -224.35728323

E (CCSD/T) /Aug-CC-pVZ2) (Hartree): -225.0810633
 E(HHF/Aug-CC-pVI2) (Hartree): -224.35/28323
E(CCSD[7)/Aug-CC-pVQ2) (Hartree): -225.20316633
E(CCSD/Aug-CC-pVQ2) (Hartree): -225.16016260
T1 diagnostic: 0.024377
E(MP2/Aug-CC-pVQ2) (Hartree): -225.15066922
E(MP3/Aug-CC-pVQ2) (Hartree): -225.15039623
E(RHF/Aug-CC-pVQ2) (Hartree): -225.4054703
 E(RM062X/Aug-CC-pVTZ) (Hartree): -225.40547093
 Point group : CS
Electronic state : 1-A'
 Cartesian coordinates (Angs):

0 0.000000 0.
                                                                0.421186
-0.210593
                                                                                                               0.000000
              0
                                   1.057275
                                                                                                               0.000000
0 -1.05/2/5 -0.210595 0.0000

0 -1.057275 -0.210593 0.0000

Rotational constants (GHz): 118.7400400 14.12

Vibrational harmonic frequencies (cm-1):

792.9313 ( A') 1363.1357 ( A')
                                                                                                                0.000000
                                                                                                                  14.1328300
                                                                                                                                                 12.6296200
                                                                                                                                                      1363.5294 ( A')
 Zero-point correction (Hartree): 0.008018
 Adducts
 cy_C_NH_0000
 E(CCSD(T)/Aug-CC-pVDZ) (Hartree): -393.23257589
 E(CCSD/Aug-CC-pVDZ) (Hartree): -393.18514800
E(CSD/AUG=CC=PVIZ) (Hartree): -393.16314000
T1 diagnostic: 0.019538
E(MP2/Aug=CC=pVDZ) (Hartree): -393.16993467
E(MP3/Aug=CC=PVDZ) (Hartree): -393.16982322
E(RHF/Aug=CC=PVDZ) (Hartree): -392.08454011
E(CCSD(T)/Aug=CC=PVTZ) (Hartree): -393.56421032
E(CCSD/Aug-CC-pVTZ) (Hartree): -393.49769124
E(CCSD/Aug-CC-pVTZ) (Hartree): -393.49839338
E(MP2/Aug-CC-pVTZ) (Hartree): -393.4846082
E(RHF/6-31G(d,p)) (Hartree): -392.02093361
E(RHF/Aug-CC-pVTZ) (Hartree): -392.18068073
 E(CCSD/T)/Aug-CC-pVQZ) (Hartree): -393.66421183
E(CCSD/Aug-CC-pVQZ) (Hartree): -393.59317121
T1 diagnostic: 0.018153
 EIM2/Aug-CC-pVQ2) (Hartree): -393.60599534
E(MP2/Aug-CC-pVQ2) (Hartree): -393.58718362
E(RHF/Aug-CC-pVQ2) (Hartree): -392.20527405
 E(RM062X/Aug-CC-pVTZ) (Hartree): -394.07807221
 Electronic state : 1-A
Cartesian coordinates (Angs):
                                                                   -0.131572
0.774423
             N
                                  2.009276
                                                                                                               0 002917
              Н
                                   2.464916
                                                                                                                0.036954
              С
                                   0.775058
                                                                     -0.034441
                                                                                                             -0.003242
                                                                    -1.103550
0.665231
              0
                               -0.060921
                                                                                                             -0.167808
              0
                               -1.283738
                                                                                                             -0.268091
              0
                                0 004223
                                                                       1 090601
                                                                                                               0 148365
                              -1.307088
                                                                   -0.608128
              0
                                                                                                               0.282794

        O
        -1.507088
        -0.606128

        Rotational constants (GH2):
        9.1005400

        Vibrational harmonic frequencies (cm-1):
        173.3041
        451.9977

        694.4502
        726.9493
        802.0077
        912.6836

                                                                                                                   3,9846800
                                                                                                                                                       2.8731400
                                                                                                                                                          465.0206
                                                                                                                                                           797.1010
942.0971
                980.4905
                                                                                  1025.4069
                                                                                                                                                       1043.3074
3559.9118
             1272.3421
                                                                                  1862.0364
 Zero-point correction (Hartree): 0.035788
```

```
cy_N_H_C_0_000
 E(CCSD(T)/Aug-CC-pVDZ) (Hartree): -393.29336201
E(CCSD/Aug-CC-pVDZ) (Hartree): -393.24730186
T1 diagnostic: 0.019248
E(CLSD/AUG-CC-PVZ) (Hartree): -393.24/30186
T1 diagnostic: 0.019248
E(ME2/Aug-CC-PVZ) (Hartree): -393.23124254
E(RHF/Aug-CC-PVZ) (Hartree): -393.23124254
E(CSD(T)/Aug-CC-PVTZ) (Hartree): -393.62318191
E(CCSD(Aug-CC-PVTZ) (Hartree): -393.56113073
E(MP2/Aug-CC-PVTZ) (Hartree): -393.56113073
E(MP2/Aug-CC-PVTZ) (Hartree): -393.56113073
E(RHF/6-316(d,P)) (Hartree): -393.5613073
E(RHF/4)aug-CC-PVTZ) (Hartree): -393.24768499
E(CCSD(T)/Aug-CC-PVZ) (Hartree): -393.72378873
E(CCSD/Aug-CC-PVZ) (Hartree): -393.72378873
E(CCSD/Aug-CC-PVQZ) (Hartree): -393.663431251
T1 diagnostic: 0.017762
E(MP2/Aug-CC-PVQZ) (Hartree): -393.66745748
E(RHF/Aug-CC-PVQZ) (Hartree): -393.64745748
E(RHF/Aug-CC-PVQZ) (Hartree): -392.2725234
E(RH662X/Aug-CC-PVTZ) (Hartree): -394.13765090
 E(NM02X/Aug-CC-PVZ) (Hartree): -392.27232394
E(NM02X/Aug-CC-PVTZ) (Hartree): -394.13765090
Electronic state : 1-A
Cartesian coordinates (Angs):
N -0.070709 1.128511 0.03
C 0.811905 0.016759 -0.022
                                                                                                                         0.031724
                                                                                                                        -0.021234
                0
                                     1.990015
                                                                               0.016242
                                                                                                                         0.004440
                                   -0.086374
                                                                               1.532911
                Н
                                                                                                                          0.969066
                0
                                                                              0.607948
                                                                                                                      -0.279911
                0
                                  -1.253486
0.038788
                                                                           -0.705461
                                                                                                                         0 275587
                                                                           -1.110360
                                                                                                                        -0.133082
                0
 Rotational constants (GHz): 8.7917500
Vibrational harmonic frequencies (cm-1):
                                                                                                                               3.9586600
                                                                                                                                                                    2.8420600
                  187.5161
                                                                                             392.8537
                                                                                                                                                                       513.3355
                   646.3573
                                                                                             722.7067
                                                                                                                                                                         786.8801
               863.6550
1029.4235
                                                                                                                                                                        952.1559
                                                                                             878.6671
                                                                                         1099.5336
                                                                                                                                                                    1200.9928
                1408.3970
                                                                                          1977.3872
                                                                                                                                                                     3439.9504
 Zero-point correction (Hartree): 0.036678
 OC O N H OO
 E(CCSD(T)/Aug-CC-pVDZ) (Hartree): -393.25629555
E(CCSD(T)/Aug-CC-pVDZ) (Hartree): -393.25629555
E(CCSD/Aug-CC-pVDZ) (Hartree): -393.18873036
T1 diagnostic: 0.035006
E(MP2/Aug-CC-pVDZ) (Hartree): -393.20425933
E(MP3/Aug-CC-pVDZ) (Hartree): -393.16099520
E(RHF/Aug-CC-pVDZ) (Hartree): -393.40291826
E(CCSD/T)/Aug-CC-pVTZ) (Hartree): -393.49291826
E(MP2/Aug-CC-pVTZ) (Hartree): -393.49291826
E(MP2/Aug-CC-pVTZ) (Hartree): -393.47125663
E(MP3/Aug-CC-pVTZ) (Hartree): -393.47125663
E(RHF/6-31G(d,p)) (Hartree): -391.47125663
E(RHF/Aug-CC-pVTZ) (Hartree): -392.13686092
E(CCSD(T)/Aug-CC-pVQ2) (Hartree): -393.58823743
T1 diagnostic: 0.033554
E(MP2/Aug-CC-pVQ2) (Hartree): -393.63347143
E(CCSD/Aug-CC-pVQ2) (Hartree): -393.588/23/43
Tl diagnostic: 0.033554
E(MP2/Aug-CC-pVQ2) (Hartree): -393.63347143
E(MP3/Aug-CC-pVQ2) (Hartree): -393.66991710
E(RHF/Aug-CC-pVQ2) (Hartree): -392.16203706
E(RM062X/Aug-CC-pVT2) (Hartree): -394.06519495
Electronic state : 1-A
Cartesian coordinates (Angs):
C 0.987419 0.051038 -0.032
                                                                                                                        -0.034199
                                                                           -0.965433
                                                                                                                      -0.049990
0.710555
               N
                                   -0.047579
                                     0.010912
                Н
                0
                                     2.150525
                                                                           -0.164691
                                                                                                                      -0.143843
                0
                                   -1.112674
                                                                           -0.012041
                                                                                                                         0.404086
                0
                                   -2.045010
                                                                            0.042428
                                                                                                                      -0.368664
 0 0.306863 1.146428
Rotational constants (GHz): 11.73
                                                                                                                         0.088991

        Rotational constants (GHz):
        11.7353900

        Vibrational harmonic frequencies (cm-1):
        135.5822
        256.7675

                                                                                                                               2.8130200
                                                                                                                                                                    2.3927000
                                                                                                                                                                       458.8756
                  507.1398
719.9268
                                                                                             601 0420
                                                                                                                                                                        642 0171
                                                                                              824.4984
                                                                                                                                                                         884.9283
                1009.1998
                                                                                         1232.3274
                                                                                                                                                                     1335.4959
                1452.6617
                                                                                         1924.3081
                                                                                                                                                                     3455.9903
 Zero-point correction (Hartree): 0.035177
 Transition states
```

TS.HNCO+O3.cy_C_NH_0000 ______E(CCSD(T)/Aug-CC-pVDZ) (Hartree): -393.21425434 E(CCSD/Aug-CC-pVDZ) (Hartree): -393.15060335 T1 diagnostic: 0.038429 E(MP2/Aug-CC-pVDZ) (Hartree): -393.15547870

E(MP3/Aug-CC-pVDZ) (Hartree): -393.12359387 E(RHF/Aug-CC-pVDZ) (Hartree): -392.01073158 E(CCSD(T)/Aug-CC-pVTZ) (Hartree): -393.53998104 E(CCSD/Aug-CC-pVT2) (Hartree): -393.45626749 E(CCSD/Aug-CC-pVT2) (Hartree): -393.45626749 E(MF2/Aug-CC-pVT2) (Hartree): -393.47810321 E(MF3/Aug-CC-pVT2) (Hartree): -393.43547331 E(RHF/A)19(4) (Hartree): -392.10325578 E(RHF/Aug-CC-pVT2) (Hartree): -392.10325578 E(CCSD(T)/Aug-CC-pVQ2) (Hartree): -393.64005897 E(CCSD/Aug-CC-pVQ2) (Hartree): -393.55168392 T1 diagnostic: 0.037145 E(MP2/Aug-CC-pVQ2) (Hartree): -393.58592336 E(MP3/Aug-CC-pVQ2) (Hartree): -393.53419946 E(RHF/Aug-CC-pVQ2) (Hartree): -392.12850051 E(RM062x/Aug-CC-pVZ2) (Hartree): -394.03578149 Electronic state : 1-A Cartesian coordinates (Angs): N -2.068268 -0.128887 0.1072 -2.068268 -2.188556 -0.128887 -1.132308 N 0 107236 Н 0.187122 С -0.883750 0.214754 -0.032124 ō -0.194667 1.225384 -0.218626 1.329088 0.1507 -0.538218 0 -0.290278 0 0.150511 1.461184 -1.084198 0.490281 0 030757 0.385019 0 Rotational constants (GHz): 8.7143200 Vibrational harmonic frequencies (cm-1): i641.4321 137.7413 8.7143200 3.5539500 2,6489200 333.7787 481.1350 527.5903 681.6602 826.6644 733.9279 683.5741 1015.7604 1084.3039 1214.5230 1306.8747 1875.3845 3572.2633 Zero-point correction (Hartree): 0.032977 TS.HNCO+O3.cy_N_H_C_O_OOO E(CCSD(T)/Aug-CC-pVDZ) (Hartree): -393.22437247 E(CCSD/Muq-CC-pVD2) (Hartree): -393.12243/ E(CCSD/Muq-CC-pVD2) (Hartree): -393.16215473 T1 diagnostic: 0.037450 E(MP2/Aug-CC-pVD2) (Hartree): -393.17527172 E(MP3/Aug-CC-pVD2) (Hartree): -393.13731545 E(RH/Aug-CC-pVD2) (Hartree): -392.02240764 E(RHF/Aug-CC-pVDZ) (Hartree): -392.02240764 E(CCSD(T)/Aug-CC-pVTZ) (Hartree): -393.55036463 E(CCSD/Aug-CC-pVTZ) (Hartree): -393.46786571 E(MP2/Aug-CC-pVTZ) (Hartree): -393.44910008 E(MP3/Aug-CC-pVTZ) (Hartree): -393.44904786 E(RHF/6-31G(d,p)) (Hartree): -391.455560007 E(RHF/Aug-CC-pVTZ) (Hartree): -392.11467745 E(CCSD(T)/Aug-CC-pVZ2) (Hartree): -393.65053184 E(CCSD(T)/Aug-CC-pVZ2) (Hartree): -393.65053184 E(CCSD/Aug-CC-pVQZ) (Hartree): -393.56334578 T1 diagnostic: 0.036147 Tl diagnostic: 0.036147 E(MP2Aug-CC=PVQ2) (Hartree): -393.60598779 E(MP3/Aug-CC-pVQ2) (Hartree): -393.54778370 E(RHF/Aug-CC-pVQ2) (Hartree): -392.13992146 E(RM062X/Aug-CC-PVT2) (Hartree): -394.04850529 Electronic state : 1-A Cartesian coordinates (Angs): 0.314593 1.241803 1.795062 0.204167 -0.011267 Ν H C 0.196104 0.826679 1.045997 0 2.054624 -0.370033 -0.020763-1.466176 0.573237 0 -0.295167 -0.500825 0 -1.346726 0.345430 O -0.326003 -1 Rotational constants (GHz): -1.166465 -0.135978 8.0451000 3.3375700 2.4564200 Vibrational harmonic frequencies (cm-1): i643.5327 119.5269 271.6102 546.7089 809.7450 393.1549 463.2466 641.8543 657.1761 1087.3114 1214.0559 910.5677 1272.3605 2142.7675 3600.1179 Zero-point correction (Hartree): 0.032191 TS.HNCO+O3.HN_O_CO+O2 E(CCSD(T)/Aug-CC-pVDZ) (Hartree): -393.16933291 E(CCSD/Aug-CC-pVDZ) (Hartree): -393.11130194 T1 diagnostic: 0.030142 E(MP2/Aug-CC-pVDZ) (Hartree): -393.10696261 E(MP3/Aug-CC-pVDZ) (Hartree): -393.08271719 E(RHF/Aug-CC-pVDZ) (Hartree): -391.99696427 E(CCSD/I)/Aug-CC-pVT2) (Hartree): -393.49562738 E(CCSD/Aug-CC-pVT2) (Hartree): -393.44562738 E(CCSD/Aug-CC-pVT2) (Hartree): -393.41807532 E(MP2/Aug-CC-pVT2) (Hartree): -393.43045920 E(MP3/Aug-CC-pVT2) (Hartree): -393.39601167 E(RHF/6-31G(d,p)) (Hartree): -391.93435226 E(RHF/Aug-CC-pVTZ) (Hartree): -392.09173481 E(CCSD(T)/Aug-CC-pVQZ) (Hartree): -393.59493902 E(CCSD/Aug-CC-pVQZ) (Hartree): -393.51284851

T1 diagnostic: 0.028433 TI diagnostic: 0.028433 E(MP2/Aug-CC-pVQ2) (Hartree): -393.53756286 E(MP3/Aug-CC-pVQ2) (Hartree): -393.49413683 E(RHF/Aug-CC-pVQ2) (Hartree): -392.11652776 E(RM062X/Aug-CC-pVT2) (Hartree): -393.99287981 Electronic state: 1-A Cartesian coordinates (Angs): 0.923071 0.056515 -0.831640 -0.992644 -1.853225 -2.578412 -0.000157 Ν -0.000003 0 1.921663 0.279333 Н -1.115518 -0.001329 0 0.624660 -0.000050 0 2.175961 -0.2684320.631090 0 2.175714 -0.269543 -0.630992 Rotational constants (GHz): 11.7530100 Vibrational harmonic frequencies (cm-1): i816.7682 60.8409 11.7530100 1.5175000 1.4416500 85.2170 115.8623 405.4050 154.6666 313.1689 639.0544 1357.0847 610.2117 642.9089 1402.7476 930.9578 2371.7850 3680.7108 Zero-point correction (Hartree): 0.029094 TS.HNCO+O3.HO3+NCO E(CCSD(T)/Aug-CC-pVDZ) (Hartree): -393.21947422 E(CCSD/AUg-CC-pVD2) (Hartree): -393.15650943 E(CCSD/AUg-CC-pVD2) (Hartree): -393.15650943 T1 diagnostic: 0.037799 E(MP2/Aug-CC-pVD2) (Hartree): -393.16888505 E(MP3/Aug-CC-pVD2) (Hartree): -393.13055999 E(RHF/Aug-CC-pVD2) (Hartree): -392.02019818 E (RHF/Aug-CC-pVDZ) (Hartree): -392.02019818 E(CCSD(T)/Aug-CC-pVTZ) (Hartree): -393.54687307 E(CCSD/Aug-CC-pVTZ) (Hartree): -393.46379739 E(MP2/Aug-CC-pVTZ) (Hartree): -393.49295827 E(MP3/Aug-CC-pVTZ) (Hartree): -393.44394106 E(RHF/6-316(d,p)) (Hartree): -391.95401143 E(RHF/Aug-CC-pVZ2) (Hartree): -392.11451023 E(CCSD(T)/Aug-CC-pVQZ) (Hartree): -392.11451023 E(CCSD/Aug-CC-pVQZ) (Hartree): -393.55922155 T1 diagnostic: 0.036144 E(MP2/Aug-CC-pVQZ) (Hartree): -393.6407263 E(MP3/Aug-CC-pVQZ) (Hartree): -393.54259894 E(RHF/Aug-CC-pVQZ) (Hartree): -392.13978898 E(RM062X/Aug-CC-pVZ2) (Hartree): -392.13978898 E(RM062X/Aug-CC-pVTZ) (Hartree): -394.04818822 Electronic state : 1-A Cartesian coordinates (Angs): C 1.575555 -0.219476 N 0.498562 -0.684926 0.062467 0.356175 -0.129684 Η -0.690004 -1.009522 0 2.634664 0.199420 -0.169607 -1.816945 -1.700933 -0.749291 0.457972 ò -0.316422 0 0.261511 0 -0.648444 0.982006 -0.117776 Rotational constants (GHz): 12.0979700 Vibrational harmonic frequencies (cm-1): 12.0979700 1.7600700 1.9757100 i1353.1295 54.7923 100.8968 478.8113 334.2962 556.3274 646.5053 1037.2417 673.3756 1117.5813 811.5787 1303.6615 1422.4970 1861,9079 2301.5000 Zero-point correction (Hartree): 0.028935 TS.HNCO+03.OC_O_N_H_00 E(CCSD(T)/Aug-CC-pVDZ) (Hartree): -393.20755552 E(CCSD/Aug-CC-pVDZ) (Hartree): -393.14157943 T1 diagnostic: 0.043962 T1 diagnostic: 0.043962 E(MP2/Aug-CC-pVD2) (Hartree): -393.14492233 E(MP3/Aug-CC-pVD2) (Hartree): -393.11171907 E(RHF/Aug-CC-pVD2) (Hartree): -393.11171907 E(CSD/Mug-CC-pVT2) (Hartree): -393.4473647 E(MP2/Aug-CC-pVT2) (Hartree): -393.4473647 E(MP2/Aug-CC-pVT2) (Hartree): -393.446716648 E(MP3/Aug-CC-pVT2) (Hartree): -393.4626756 E(RHF/A-31G(d,p)) (Hartree): -391.93659793 E(RHF/Aug-CC-pVT2) (Hartree): -392.09852017 E(CSD/Aug-CC-pVQ2) (Hartree): -393.54284944 T1 diagnostic: 0.042860 E(MP2/Aug-CC-pVQ2) (Hartree): -393.57493448 E(MP3/Aug-CC-pVQ2) (Hartree): -393.57493448 E(MP3/Aug-CC-pVQ2) (Hartree): -393.57293448 E(MP3/Aug-CC-pVQZ) (Hartree): -393.52236092 E(RHF/Aug-CC-pVQZ) (Hartree): -392.12401976 E (RM062X/Aug-CC-pVTZ) (Hartree): -394.02679946 Electronic state : 1-A Cartesian coordinates (Angs): Ν 0.504538 1.064212 1.246251 0.066844 -0 077161 С -0.034212 0 2.099559 -0.496818 -0.021080

Н 1	.171844	1.978391	0.154970	
0 -1	.150520 -	0.034262	0.423369	
0 -2	2.132367	0.032856	-0.260892	
o -0	.202783 -	0.889677	-0.067594	
Rotational con	stants (GHz):	10.8757300	2.6912800	2.2367500
Vibrational ha	rmonic freque	ncies (cm-1):		
i572.5421		114.1327		217.5569
346.5962		499.6931		615.8756
695.1183	5	709.0945		768.5036
975.3033	5	1145.3223		1217.5113
1471.5528	1	1973.7783		3514.2273
Zero-point cor	rection (Hart	ree): 0.03249	6	

## Appendix C

# Supporting Information: Rosanka et al. (2021a)

The supplemental material of Rosanka et al. (2021a) (here Chapter 5) consists of the CAABA/MECCA model code and model output. However, listing the complete code and listing all model data in this thesis is not feasible. Thus only the non code and non data supplemental material is listed here. The model code developed and used in each simulation presented in Rosanka et al. (2021a) (here Chapter 5) is archived at Zenodo (https://doi.org/10.5281/zenodo.4707938; Sander, 2021). The model output of all simulations presented in Rosanka et al. (2021a) (here Chapter 5) is archived at Jülich DATA (https://doi.org/10.26165/JUELICH-DATA/SD9F6B; Rosanka et al., 2021d).

In the following, Tables 1 to 6 provide a summary of the chemical mechanism and are presented as published in caaba/manual/meccanism.pdf in the archived model code (https://doi.org/10.5281/zenodo.4707938; Sander, 2021). Tables 7 and 8 provide the chemical properties (Henry's law and accommodation coefficients) of each species used within CAABA/MECCA. For improved readability, all species for which no values are defined are excluded. The original tables including further species properties are published in caaba/tools/chemprop/chemprop.pdf in the archived model code (https://doi.org/10.5281/zenodo.4707938; Sander, 2021).

### The Chemical Mechanism of MECCA

KPP version: 2.2.3_rs3 MECCA version: 4.5.0 Date: April 21, 2021 Batch file: latex Integrator: rosenbrock_posdef Gas equation file: gas.eqn Replacement file: Selected reactions: **"1**" Number of aerosol phases: 1 Number of species in selected mechanism: Gas phase: 708 Aqueous phase: 481 All species: 1189 Number of reactions in selected mechanism: Gas phase (Gnnn): 1815 Aqueous phase (Annn): 402 Henry (Hnnn): 735 Photolysis (Jnnn): 385 Aqueous phase photolysis (PHnnn): 27Heterogeneous (HETnnn): 21Equilibria (EQnn): 138 Isotope exchange (IEXnnn): 0 Tagging equations (TAGnnn): 0 Dummy (Dnn): 1 All equations: 3524

#	labels	reaction	rate coefficient	reference
G1000	UpStTrG	$0_2 + 0^{(1D)}  o 0^{(3P)} + 0_2$	3.3E-11*EXP(55./temp)	Burkholder et al. (2015)
G1001	UpStTrG	$\mathrm{O}_2 + \mathrm{O}(^3\mathrm{P})  ightarrow \mathrm{O}_3$	6.0E-34*((temp/300.)**(-2.4))	Burkholder et al. $(2015)$
			*cair	
G1002a	UpStG		1.2E-10	Burkholder et al. $(2015)^*$
G1002b	UpG	${ m O}_3 + { m O}(^1{ m D})  ightarrow { m O}_2 + 2 \; { m O}(^3{ m P})$	1.2E-10	Burkholder et al. $(2015)$
G1003	UpStG	$\mathrm{O}_3 + \mathrm{O}(^3\mathrm{P})  ightarrow 2 \ \mathrm{O}_2$	8.0E-12*EXP(-2060./temp)	Burkholder et al. $(2015)$
G1004	UpG	$0_2 + 0^+  o 0_2^+ + 0(^3{ m P})$	$k_0p_02$ (temp,temp_ion)	Fuller-Rowell (1993)
G1101	UpG	$0^+_2 +{ m e}^-  ightarrow 2 { m O}(^3{ m P})$	2.7E-7*(300./temp_elec)**(.7)	Fuller-Rowell (1993)
G2100	UpStTrG	$\rm H + \rm O_2 \rightarrow \rm HO_2$	k_3rd(temp,cair,4.4E-32,1.3,	Burkholder et al. (2015)
			7.5E-11,-0.2,0.6)	
G2101	UpStG	$\rm H + O_3 \rightarrow OH + O_2$	1.4E-10*EXP(-470./temp)	Burkholder et al. $(2015)$
G2102	UpStG	$\mathrm{H_2} + \mathrm{O}^{(1\mathrm{D})}  ightarrow \mathrm{H} + \mathrm{OH}$	1.2E-10	Burkholder et al. $(2015)$
G2103	UpStG	$OH + O(^{3}P) \rightarrow H + O_{2}$	1.8E-11*EXP(180./temp)	-
G2104	UpStTrG	$OH + O_3 \rightarrow HO_2 + O_2$	1.7E-12*EXP(-940./temp)	Burkholder et al. $(2015)$
G2105	UpStTrG	$OH + H_2 \rightarrow H_2O + H$	2.8E-12*EXP(-1800./temp)	Burkholder et al. $(2015)$
G2106	UpStG	$\mathrm{HO}_2 + \mathrm{O}(^3\mathrm{P}) \to \mathrm{OH} + \mathrm{O}_2$	3.E-11*EXP(200./temp)	Burkholder et al. $(2015)$
G2107	UpStTrG	$\mathrm{HO}_2 + \mathrm{O}_3  ightarrow \mathrm{OH} + 2 \ \mathrm{O}_2$	1.E-14*EXP(-490./temp)	Burkholder et al. $(2015)$
G2108a	UpStG	${ m HO}_2 + { m H}  ightarrow 2 { m OH}$	7.2E-11	Burkholder et al. $(2015)$
G2108b	$\mathbf{UpStG}$	${ m HO}_2 + { m H}  ightarrow { m H}_2 + { m O}_2$	6.9E-12	
G2108c	UpStG	$ m HO_2 + H  ightarrow O(^3 P) + H_2 O$	1.6E-12	Burkholder et al. $(2015)$
G2109	UpStTrG	$\mathrm{HO}_2 + \mathrm{OH}  ightarrow \mathrm{H}_2\mathrm{O} + \mathrm{O}_2$	4.8E-11*EXP(250./temp)	Burkholder et al. $(2015)$
G2110	UpStTrG	$\mathrm{HO}_2 + \mathrm{HO}_2 \rightarrow \mathrm{H}_2\mathrm{O}_2 + \mathrm{O}_2$	k_H02_H02	Burkholder et al. $(2015)^*$
G2111	UpStTrG	$ m H_2O$ + $O(^1D)$ $ ightarrow$ 2 $OH$	1.63E-10*EXP(60./temp)	Burkholder et al. $(2015)$
G2112	UpStTrG	$\rm H_2O_2+OH\rightarrowH_2O+HO_2$	1.8E-12	Burkholder et al. $(2015)$
G2113	UpG	${ m H}_2 + { m O}(^3{ m P})  ightarrow { m H} + { m O}{ m H}$	1.60E-11*EXP(-4570./temp)	Roble $(1995)$
G2114a	UpG	$ m OH + OH  ightarrow  m H_2O + O(^3P)$	4.20E-12*EXP(-240./temp)	Sander et al. $(2003)$
G2114b	UpG	$ m OH + OH  ightarrow  m H_2O_2$	k_3rd(temp,cair,6.9E-31,1.0,	Burkholder et al. $(2015)$
			2.6E-11,0.,0.6)	
G2115	UpG	$\rm H + \rm H \rightarrow \rm H_2$	5.7E-32*(300./temp)**(1.6)*cair	Roble $(1995)$
G2116	UpG	$\mathrm{H_2O_2} + \mathrm{O(^3P)}  ightarrow \mathrm{OH} + \mathrm{HO_2}$	1.40E-12*EXP(-2000./temp)	Sander et al. $(2003)$
G2117	UpStTrG	$ m H_2O+H_2O ightarrow( m H_2O)_2$	6.521E-26*temp*EXP(1851.09/temp)	Scribano et al. $(2006)^*$
			*EXP(-5.10485E-3*temp)	
G2118	UpStTrG	$_{0,2} \rightarrow H_{2}O + H_{2}C$	1.EO	see note*
G3001	UpGN	$NO^+ + e^- \rightarrow .15 N + .85 N(^2D) + O(^3P)$	4.2E-7*(300./temp_elec)**(0.85)	Bailey et al. (2002)

Table 1: Gas phase reactions

b.10E-11*(temp/300.)**(-0.0) k_3rd(temp,cair,7.0E-31,2.6
5.10E-11*(temp/300.)**(-0.8)
k_Op_N2(temp,temp_ion)
1.00E-12
3.10E-10
2.60E-10
k_N2_O(temp,temp_ion)
3.66E-11
<pre>k_3rd(temp,cair,2.5E-31,1.8, 2.2E-11,0.7,0.6)</pre>
<pre>k_3rd(temp,cair,9.0E-32,1.5, 3.0E-11,0.0,0.6)</pre>
0.80E-16
6.90E-13
6.20E-12*(temp/300.)
6.70E-11
k_NO3_NO2/(5.8E-27*EXP(10840., temp))
k_NO3_NO2
1.5E-11*EXP(170./temp)
5.8E-12*EXP(220./temp)
•EXP(-2450./t
5.1E-12*EXP(210./temp)
2.1E-11*EXP(100./temp)
3.0E-12*EXP(-1500./temp)
4.641E-11*EXP(20./temp)
7.259E-11*EXP(20./temp)
2.15E-11*EXP(110./temp)
1.5E-11*EXP(-3600./temp)
3.8E-12*(temp_elec)**(.81)
1.8E-7*(temp_elec/300.)**(-0.39)

ယ

reference	Burkholder et al. (2015)	Amedro et al. $(2020)$	Amedro et al. $(2020)$	Burkholder et al. $(2015)^*$	Burkholder et al. $(2015)$	Burkholder et al. (2015)	Dulitz et al. $(2018)^*$	Burkholder et al. $(2015)^*$		Burkholder et al. $(2015)$	Kohlmann and Poppe (1999)	Kohlmann and Poppe (1999)	Kohlmann and Poppe (1999)		Kohlmann and Poppe (1999)		Kohlmann and Poppe (1999)	Kohlmann and Poppe (1999)	Kohlmann and Poppe (1999)	Kohlmann and Poppe (1999)	Kohlmann and Poppe (1999)	Kohlmann and Poppe (1999)	Kohlmann and Poppe (1999)	Kohlmann and Poppe (1999)	Kohlmann and Poppe (1999)	Kohlmann and Poppe (1999)	Kohlmann and Poppe (1999)	Kohlmann and Poppe (1999)	Roble $(1995)$	Sander et al. $(2003)$	see note*		Burkholder et al. $(2015)^*$	Burkholder et al. (2015)
rate coefficient	3.3E-12*EXP(270./temp)	(1alpha_HOONO) * k_NO2_OH	alpha_HOONO * k_NO2_OH	k_NO2_HO2	3.5E-12	1.8E-11*EXP(-390./temp)	k_HNO3_OH	k_NO2_HO2/(2.1E-27*EXP(10900./	temp))	1.3E-12*EXP(380./temp)	1.7E-12*EXP(-710./temp)	4.3E-12*EXP(-930./temp)	4.8E-07*EXP(-628./temp)*(temp)	** (-T.32)	9.4E-09*EXP(-356./temp)*(temp)	** (-1.12)	1.92E-12*((temp/298.)**(-1.5))	1.41E-11*((temp/298.)**(-1.5))	1.2E-11*((temp/298.)**(-2.0))	0.8E-11*((temp/298.)**(-2.0))	1.2E-14	1.3E3	8.0E-11*EXP(-500./temp)	1.66E-12*EXP(-1500./temp)	1.0E-12*EXP(-1000./temp)	1.66E-12	4.13E-11*EXP(-2138./temp)	3.65E-14*EXP(-4600./temp)	5.00E-11	4.00E-10*EXP(-340./temp)	(alpha_HOONO*k_NO2_OH)	/(3.5E-27*EXP(10135./temp))	1.3E-12*EXP(380./temp)	1.75E-10
reaction	$NO + HO_2 \rightarrow NO_2 + OH$	$NO_2 + OH \rightarrow HNO_3$	$NO_2 + OH \rightarrow HOONO$	$NO_2 + HO_2 \rightarrow HNO_4$	$NO_3 + HO_2 \rightarrow NO_2 + OH + O_2$	$\rm HONO + OH \rightarrow NO_2 + H_2O$	$\rm HNO_3 + OH \rightarrow H_2O + NO_3$	$\mathrm{HNO}_4  ightarrow \mathrm{NO}_2 + \mathrm{HO}_2$		$\mathrm{HNO}_4 + \mathrm{OH}  ightarrow \mathrm{NO}_2 + \mathrm{H}_2\mathrm{O}$	$\rm NH_3 + OH  ightarrow \rm NH_2 + H_2O$	$\rm NH_2 + O_3 \rightarrow \rm NH_2O + O_2$	$\rm NH_2 + HO_2 \rightarrow \rm NH_2O + OH$		$ m NH_2 + HO_2  ightarrow HNO + H_2O$		$ m NH_2 +  m NO  ightarrow  m HO_2 +  m OH +  m N_2$	$\rm NH_2 + NO  ightarrow N_2 + H_2O$	$\rm NH_2 + NO_2 \rightarrow N_2O + H_2O$	$\rm NH_2 + NO_2 \rightarrow \rm NH_2O + NO$	$\rm NH_2O+O_3\rightarrow NH_2+O_2$	$\rm NH_2O \rightarrow \rm NHOH$	$\rm HNO + OH \rightarrow \rm NO + H_2O$	$HNO + NHOH \rightarrow NH_2OH + NO$	$HNO + NO_2 \rightarrow HONO + NO$	$\rm NHOH + OH \rightarrow HNO + H_2O$	$\rm NH_2OH + OH \rightarrow \rm NHOH + H_2O$	$HNO + O_2 \rightarrow HO_2 + NO$	$\rm N + OH \rightarrow \rm NO + H$	$\rm NO_2 + H \rightarrow \rm NO + OH$	$HOONO \rightarrow NO_2 + OH$		$ m HOONO + OH  ightarrow  m H_2O + NO_3$	CH ₄ + O ⁽¹ D) → .75 CH ₃ + .75 OH + .25 HCHO + .4 H + .05 H ₂
labels	UpStTrGN	UpStTrGN	UpStTrGN	StTrGN	TrGN	TrGN	StTrGN	StTrGN		StTrGN	TrGN	TrGN	TrGN		TrGN		TrGN	TrGN	TrGN	TrGN	TrGN	TrGN	TrGN	TrGN	TrGN	TrGN	TrGN	TrGN	UpGN	UpGN	UpStTrGN		UpStTrGN	UpStG
#	G3201	G3202a	G3202b	G3203	G3204	G3205	G3206	G3207		G3208	G3209	G3210	G3211		G3212		G3213	G3214	G3215	G3216	G3217	G3218	G3219	G3220	G3221	G3222	G3223	G3224	G3225	G3226	G3227		G3228	G4100

 $\mathbf{335}$ 

G4118	G4117	G4116	G4115	G4114		G4113	G4112	G4111	CTT TO	G4109	G4108	G4107	G4106b	G4106a	G4105	G4104b	G4104a	G4103b	G4103a	G4102	G4101	#
StTrG	StTrGN	StTrGN	StIrGN	StTrGN		UpStG	${ m UpStG}$	IrG	The do	TrGN	m StTrG	StTrG	$\rm StTrG$	StTrG	TrGN	$\rm StTrGN$	StTrGN	$\rm StTrG$	$\rm StTrG$	$\mathrm{TrG}$	StTrG	labels
$CH_3O \rightarrow HO_2 + HCHO$	$CH_3ONO_2 + OH \rightarrow H_2O + HCHO + NO_2$	$CH_3O_2NO_2 + OH \rightarrow HCHO + NO_3 + H_2O$	$\mathrm{CH}_3\mathrm{O}_2\mathrm{NO}_2  ightarrow \mathrm{CH}_3\mathrm{O}_2 + \mathrm{NO}_2$	$CH_3O_2 + NO_2 \rightarrow CH_3O_2NO_2$		$CH_4 + O(^{3}P) \rightarrow .51 CH_3 + .51 OH + .49 CH_3O + .49 H$	$\rm CO + O(^{3}P) \rightarrow \rm CO_{2}$	$\begin{array}{l} HCOOH + OH \rightarrow CO_2 + HO_2 + H_2O \end{array}$	U = U = U = U = U = U = U = U = U = U =	$HCHO + NO_3 \rightarrow HNO_3 + CO + HO_2$	$\rm HCHO + OH \rightarrow \rm CO + \rm H_2O + \rm HO_2$	$CH_3OOH + OH \rightarrow .6 CH_3O_2 + .4 HCHO + .4 OH + H_2O$	$CH_3O_2 \rightarrow .5 HCHO + .5 CH_3OH + .5 O_2$	$CH_3O_2 \rightarrow CH_3O + .5 O_2$	$\mathrm{CH}_3\mathrm{O}_2+\mathrm{NO}_3\rightarrow\mathrm{CH}_3\mathrm{O}+\mathrm{NO}_2+\mathrm{O}_2$	$CH_3O_2 + NO \rightarrow CH_3ONO_2$	$CH_3O_2 + NO \rightarrow CH_3O + NO_2$	$CH_3O_2 + HO_2 \rightarrow HCHO + H_2O + O_2$	$CH_3O_2 + HO_2 \rightarrow CH_3OOH + O_2$	$\label{eq:CH3OH} \begin{array}{l} {\rm CH}_3{\rm OH} \ + \ {\rm OH} \ \rightarrow \ .85 \ {\rm HCHO} \ + \ .85 \ {\rm HO}_2 \ + \ .15 \ {\rm CH}_3{\rm O} \ + \\ {\rm H}_2{\rm O} \end{array}$	$CH_4 + OH \rightarrow CH_3 + H_2O$	reaction
1.3E-14*exp(-663./temp)*c(ind_02)	4.0E-13*EXP(-845./temp)	3.00E-14	k_NU2_CH3U2/(9.5E-29*EXP(11234./ temp))	k_N02_CH302	*EXP(-3619./temp)	6.03E-18*(temp)**(2.17)	6.60E-33*EXP(-1103./temp)	2.94E-14*exp(/86./temp) +9.85E-13*EXP(-1036./temp)		3.4E-13*EXP(-1900./temp)	9.52E-18*EXP(2.03*LOG(temp) +636./temp)	k_CH3OOH_OH	(k_CH302-7.4E-13*EXP(-520./temp)) *R02*2.	7.4E-13*EXP(-520./temp)*R02*2.	1.2E-12	2.3E-12*EXP(360./temp)*beta_ CH3N03	2.3E-12*EXP(360./temp)*(1beta_ CH3N03)	3.8E-13*EXP(780./temp)/(1.+ 498.*EXP(-1160./temp))	3.8E-13*EXP(780./temp)/(1.+1./ 498.*EXP(1160./temp))	6.38E-18*((temp)**2)*EXP(144./ temp)	1.85E-20*EXP(2.82*LOG(temp) -987./temp)	rate coefficient
Chai et al. $(2014)$	Atkinson et al. (2006)	see note*	Burkholder et al. (2015)*	Burkholder et al. (2015)	(2003), Espinosa-Garcia and Garcia-Bernáldez (2000)	Roble (1995), Garton et al.	Roble (1995)	raulot et al. (zuii)	$\frac{1}{2} = \frac{1}{2} + \frac{1}$	Burkholder et al. $(2015)^*$	Sivakumaran et al. (2003)	Wallington et al. (2018)	Atkinson et al. (2006)	Atkinson et al. (2006)	Atkinson et al. (2006)	Atkinson et al. (2006), Butkovskaya et al. (2012), Flocke et al. (1998)*	Atkinson et al. (2006), Butkovskaya et al. (2012), Flocke et al. (1998)	Atkinson et al. (2006)	Atkinson et al. (2006)	Atkinson et al. (2006)	Atkinson (2003)	reference

сл

reference	Atkinson et al. (2006)	Atkinson et al. $(2006)$	Atkinson et al. (2006)	Atkinson et al. $(2006)$	Burkholder et al. (2015)	Nielsen et al. $(1991)$	Atkinson et al. $(2006)$	Atkinson et al. $(2006)$	Atkinson et al. (2006)	Atkinson et al. $(2006)^*$	see note*	Atkinson et al. $(2006)$	Atkinson et al. (2006)	Taraborrelli $(2010)^*$	Taraborrelli $(2010)^*$	Taraborrelli $(2010)^*$	Bossolasco et al. $(2014)^*$	see note*	Ouyang et al. $(2013)^*$	Chao et al. (2015), Lewis et al. (2015)*	Welz et al. $(2012)^*$	Welz et al. (2012), Stone et al.	(2014) 121	VETEECKEIL EU AL. (ZUIZ)	Welz et al. (2014)	Stone et al. $(2014)^*$	Vereecken et al. $(2012)^*$	Vereecken et al. $(2012)^*$	Vereecken et al. $(2012)$
rate coefficient	k_3rd_iupac(temp,cair,8.1E-29, 4.5,2.1E-11,0.,0.44)	9.6E-12*EXP(-1150./temp)	k_3rd_iupac(temp,cair,2.6E-29, 2.8,3.3E-11,0.6,REAL(EXP(-temp/ 900.),SP))	2.3E-12*(temp/300.)**(0.7)	2.9E-16*exp(-1000./temp)	1.E-10*exp(-1764./temp)	9.7E-15*EXP(625./temp)	2.4E12*EXP(-7000./temp)	5.6E-15*EXP(2300./temp)	0.7275*2.3E-12*EXP(360./temp)	1.2E-12	(k_CH302*5.5E-12) ** (0.5) *R02*2.	<pre>(k_CH302*5.7E-14*EXP(750./temp)) **(0.5)*R02*2.</pre>	k_ROOHRO	k_ROHRO + k_s*f_sOOH*f_sOH	2.*k_ROHRO + k_s*f_sOH*f_sOH	1.4E-10	1.124E+14*EXP(-10000./temp)	k_CH200_N02*3.6E-6	5.2E-12	6.E-14	k_CH200_N02		3.0E-14 1 1 10	1.E-10	1.7E-12	5.E-12	5.E-12	5.E-12
reaction	$CH_3O + NO_2 \rightarrow CH_3ONO_2$	$CH_3O + NO_2 \rightarrow HCHO + HONO$		$CH_3O + NO \rightarrow HCHO + HNO$	$CH_3O_2 + O_3 \rightarrow CH_3O + 2 \ O_2$	$CH_3ONO + OH \rightarrow H_2O + HCHO + NO$	$\rm HCHO + HO_2 \rightarrow \rm HOCH_2O_2$		HOCH ₂ O ₂ + HO ₂ $\rightarrow$ .5 HOCH ₂ OOH + .5 HCOOH + .2 OH + .2 HO ₂ + .3 H ₂ O + .8 O ₂	$HOCH_2O_2 + NO \rightarrow NO_2 + HO_2 + HCOOH$	$HOCH_2O_2 + NO_3 \rightarrow NO_2 + HO_2 + HCOOH$	$HOCH_2O_2 \rightarrow HCOOH + HO_2$	$HOCH_2O_2 \rightarrow .5 HCOOH + .5 HOCH_2OH + .5 O_2$	$\rm HOCH_2OOH+OH\rightarrowHOCH_2O_2+H_2O$	$HOCH_2OOH + OH \rightarrow HCOOH + H_2O + OH$	$HOCH_2OH + OH \rightarrow HO_2 + HCOOH + H_2O$	$CH_3O_2 + OH \rightarrow CH_3O + HO_2$	$CH_2OO \rightarrow CO + HO_2 + OH$	$CH_2OO + H_2O \rightarrow HOCH_2OOH$	$\mathrm{CH}_2\mathrm{OO} + (\mathrm{H}_2\mathrm{O})_2  ightarrow \mathrm{HOCH}_2\mathrm{OOH} + \mathrm{H}_2\mathrm{O}$	$CH_2OO + NO \rightarrow HCHO + NO_2$	$CH_2OO + NO_2 \rightarrow HCHO + NO_3$			$CH_2OO + HCOOH \rightarrow 2 HCOOH$	$CH_2OO + HCHO \rightarrow 2 LCARBON$	$ m CH_2OO+CH_3OH ightarrow2LCARBON$	$CH_2OO + CH_3O_2 \rightarrow 2 LCARBON$	$CH_2OO + HO_2 \rightarrow LCARBON$
labels	StTrGN	StTrGN	StTrGN	StTrGN	StTrG	StTrGN	StTrG	StTrG	StTrG	StTrGN	StTrGN	StTrG	StTrG	StTrG	StTrG	StTrG	StTrG	StTrG	StTrG	StTrG	StTrGN	StTrGN		5 JT 10	STIC	StTrG	StTrG	StTrG	StTrG
#	G4119a	G4119b	G4120a	G4120b	G4121	G4122	G4123	G4124	G4125	G4126	G4127	G4129a	G4129b	G4130a	G4130b	G4132	G4133	G4134	G4135	G4136	G4137	G4138	00000	64140	G4141	G4142	G4143	G4144	G4145

337

 $\mathbf{9}$ 

G42001	G42000	0000	G4164	G4163	G4162	G4161	000 T T D	N1160-	G4160b	G4160a	G4159	G4158	G4157	G4156	G4155	G4154	G4153	G4152	G4151	G4150	G4149	G4148	G4147	G4146	#
TrGC	IFGC		TrGN	TrGN	TrGN	TrGN	TLOIN	T-CN	TrGN	TrGN	TrGN	$\mathrm{TrG}$	$\rm StTrG$	StTrG	$\operatorname{StTrG}$	$\rm StTrG$	$\rm StTrG$	$\rm StTrG$	m StTrG	StTrGN	SUITGIN	StTrGN	StTrG	StTrG	labels
$C_2H_4 + O_3 \rightarrow HCHO + CH_2OO^*$	$\bigcirc_2\Pi_6 + \bigcirc\Pi \rightarrow \bigcirc_2\Pi_5 \bigcirc_2 + \Pi_2 \bigcirc$		$NCO + O_2 \rightarrow CO_2 + NO$	$CN + O_2 \rightarrow CO + NO$	$CN + O_2 \rightarrow NCO + O(^{3}P)$	$HCN + O(^{3}P) \rightarrow H + NCO$	$\Pi \ominus \Pi = \prod_{i=1}^{n} (i - i) \rightarrow \Pi$	HCM - O(ID) OH - CM	$HCN + O(^{1}D) \rightarrow H + NCO$	$HCN + O(^{1}D) \rightarrow O(^{3}P) + HCN$	$HCN + OH \rightarrow H_2O + CN$	$\begin{array}{l} {\rm CH}_2{\rm OO}^* \rightarrow .37 \ {\rm CH}_2{\rm OO}  +  .47 \ {\rm CO}  +  .47 \ {\rm H}_2{\rm O}  +  .16 \ {\rm HO}_2 \\ \\ {\rm +  .16 \ {\rm CO}  +  .16 \ {\rm OH} } \end{array}$	HCHO + O( ³ P) $\rightarrow$ .7 OH + .7 CO + .3 H + .3 CO ₂ + HO ₂	$CH_3O_2 + O(^{3}P) \rightarrow CH_3O + O_2$	CH ₃ O + O( ³ P) → .75 CH ₃ + .75 O ₂ + .25 HCHO + .25 OH	$\mathrm{CH}_3\mathrm{O}+\mathrm{O}_3\rightarrow\mathrm{CH}_3\mathrm{O}_2+\mathrm{O}_2$	CH ₃ + O( ³ P) → .83 HCHO + .83 H + .17 CO + .17 H ₂ + .17 H	$\mathrm{CH}_3 + \mathrm{O}_3 \rightarrow .956 \ \mathrm{HCHO} + .956 \ \mathrm{H} + .044 \ \mathrm{CH}_3\mathrm{O} + \mathrm{O}_2$	$\mathrm{CH}_3 + \mathrm{O}_2 \rightarrow \mathrm{CH}_3\mathrm{O}_2$	$\text{HOCH}_2\text{O}_2\text{NO}_2 + \text{OH} \rightarrow \text{HCOOH} + \text{NO}_3 + \text{H}_2\text{O}$	$\Pi \cup \subseteq \Pi_2 \cup Q_2 \land \cup Q_2 \rightarrow \Pi \cup \subseteq \Pi_2 \cup Q_2 + 1 \cup Q_2$	$HOCH_2O_2 + NO_2 \rightarrow HOCH_2O_2NO_2$	$CH_2OO + CH_2OO \rightarrow 2 HCHO + O_2$	$CH_2OO + O_3 \rightarrow HCHO + 2 O_2$	reaction
9.1E-15*EXP(-2580./temp)	1.495-1/*0emp*cemp*EAr(-499./ temp)	1 10E-17*+***********************************	7.E-15	1.2E-11*EXP(210./temp)*0.25	1.2E-11*EXP(210./temp)*0.75	1.0E-11*EXP(-4000./temp)	2.+0.15*EXP(200./temp)))	1 000-10+EVD(10E /+~~~)+(1 - (0 60/	1.08E-10*EXP(105./temp)*0.68/2.	1.08E-10*EXP(105./temp) *0.15*EXP(200./temp)	<pre>k_3rd(temp,cair,4.28E-33,1.0, REAL(4.25E-13*EXP(-1150./temp),SP),1.0,0.8)</pre>	KDEC	3.4E-11*EXP(-1600./temp)	4.3E-11	2.5E-11	2.53E-14	1.3E-10	5.1E-12*exp(-210./temp)	<pre>k_3rd_iupac(temp,cair,7.0E-31, 3.,1.8E-12,-1.1,0.33)</pre>	9.50E-13*EXP(-650./temp)*f_sOH	<pre>k_NU2_CH3U2/(9.5E-29*EAF(11234./ temp))</pre>	k_N02_CH302	6.E-11	1.E-12	rate coefficient
Atkinson et al. $(2006)^*$	Aukinson et al. (2000)	(annot al (annot al	Becker et al. $(2000)^*$	Baulch et al. $(2005)$	Baulch et al. $(2005)$	Burkholder et al. $(2015)^*$	DUTEROWSKI EL al. $(2010)$	C+molecondriver of of (9010)*	Strekowski et al. $(2010)^*$	Strekowski et al. (2010)	Kleinböhl et al. (2006)	Atkinson et al. (2006)	Burkholder et al. (2015)	Zellner et al. (1988)	Baulch et al. (2005)	Albaladejo et al. $(2002)^*$	Atkinson et al. (2006)	Albaladejo et al. (2002), Ogryzlo et al. (1981)	Atkinson et al. (2006)	see note*	Darnes et al. (1960)	see note*	Buras et al. $(2014)$	Vereecken et al. $(2014)$	reference

#	labels	reaction	rate coefficient	reference
G42002	TrGC	$C_2H_4 + OH \rightarrow HOCH_2CH_2O_2$	k_3rd_iupac(temp,cair,8.6E-29,	Atkinson et al. (2006), Rickard
	5		3.1,9.E-12,0.85,0.48)	and Pascoe (2009)
G42003	TrGC	$\mathrm{C_2H_5O_2} + \mathrm{HO_2}  ightarrow \mathrm{C_2H_5OOH}$	7.5E-13*EXP(700./temp)	I.(2015)
G42004a	TrgCN	$C_2H_5O_2 + NO \rightarrow CH_3CHO + HO_2 + NO_2$	2.55E-12*EXP(380./temp)*(1beta_	Atkinson et al. $(2006)$ ,
			C2H5NO3)	al. (2010)
G42004b	TrgCN	$\mathrm{C_2H_5O_2} + \mathrm{NO}  ightarrow \mathrm{C_2H_5ONO_2}$	2.55E-12*EXP(380./temp)*beta_	Atkinson et al. (2006),
			C2H5N03	Butkovskaya et al. $(2010)$
G42005	TrGCN	$\mathrm{C_2H_5O_2} + \mathrm{NO_3}  ightarrow \mathrm{CH_3CHO} + \mathrm{HO_2} + \mathrm{NO_2}$	2.3E-12	Wallington et al. $(2018)$
G42006	TrGC	$C_2H_5O_2 \rightarrow .8 \text{ CH}_3\text{CHO} + .6 \text{ HO}_2 + .2 \text{ C}_2H_5\text{OH}$	2.*(7.6E-14*k_CH302)**(.5)*R02	Sander et al. (2019), Atkinson
				et al. (2006)
G42007a	TrGC	-	k_ROOHRO	Sander et al. $(2019)$
G42007b	TrGC	$C_2H_5OOH + OH \rightarrow CH_3CHO + OH$	k_s*f_sOOH	Sander et al. $(2019)$
G42008a	TrGC	$CH_3CHO + OH \rightarrow CH_3C(O) + H_2O$	4.4E-12*EXP(365./temp)*0.95	Atkinson et al. $(2006)$
G42008b	TrGC	$CH_3CHO + OH \rightarrow HCOCH_2O_2 + H_2O$	4.4E-12*EXP(365./temp)*0.05	Atkinson et al. $(2006)$
G42009	TrGCN	$CH_3CHO + NO_3 \rightarrow CH_3C(O) + HNO_3$	KNO3AL	Rickard and Pascoe (2009)
G42010	TrGC	$CH_3COOH + OH \rightarrow CH_3 + CO_2 + H_2O$	k_CH3C02H_OH	Atkinson et al. $(2006)^*$
G42011a	TrGC		5.20E-13*EXP(980./temp)*1.507*0.61	Groß et al. $(2014)$
G42011b	TrGC		5.20E-13*EXP(980./temp)*1.507*0.23	Groß et al. $(2014)$
G42011c	TrGC	$CH_3C(0)OO + HO_2 \rightarrow CH_3COOH + O_3$	5.20E-13*EXP(980./temp)*1.507*0.16	Groß et al. $(2014)$
G42012	TrGCN	$\mathrm{CH}_3\mathrm{C}(\mathrm{O})\mathrm{OO} + \mathrm{NO} \rightarrow \mathrm{CH}_3 + \mathrm{CO}_2 + \mathrm{NO}_2$	8.1E-12*EXP(270./temp)	Tyndall et al. $(2001a)$
G42013	TrGCN	$\mathrm{CH}_3\mathrm{C}(\mathrm{O})\mathrm{OO} + \mathrm{NO}_2  ightarrow \mathrm{PAN}$	k_CH3C03_N02	Burkholder et al. $(2015)^*$
G42014	TrGCN	$CH_3C(0)OO + NO_3 \rightarrow CH_3 + NO_2 + CO_2$	4.E-12	Canosa-Mas et al. $(1996)$
G42017a	TrGC	$\mathrm{CH}_3\mathrm{C}(\mathrm{O})\mathrm{OO}  ightarrow \mathrm{CH}_3 + \mathrm{CO}_2$	k1_R02RC03*0.9	Sander et al. $(2019)$
G42017b	TrGC		k1_R02RC03*0.1	Sander et al. $(2019)$
G42018	TrGC	$\mathrm{CH}_3\mathrm{C}(\mathrm{O})\mathrm{OOH} + \mathrm{OH} \rightarrow \mathrm{CH}_3\mathrm{C}(\mathrm{O})\mathrm{OO} + \mathrm{H}_2\mathrm{O}$	k_ROOHRO	Rickard and Pascoe $(2009)^*$
G42020	TrGCN	$PAN + OH \rightarrow HCHO + CO + NO_2 + H_2O$	3.00E-14	Rickard and Pascoe (2009)
G42021	TrGCN	$PAN \rightarrow CH_3C(0)OO + NO_2$	k_PAN_M	Burkholder et al. $(2015)^*$
G42022a	TrGC	$C_2H_2 + OH \rightarrow GLYOX + OH$	k_3rd(temp,cair,5.5e-30,0.0, e32-13 -7 06)+071	Burkholder et al. $(2015)^*$
	UUTL			D
077077D	ODIT	$c_{2}$ II2 $\pm$ OII $\rightarrow$ IICOOII $\pm$ CO $\pm$ IIO2	K_JIU(temp, Call, J.38-30,0.0, 8.3e-13,-2.,0.6)*0.29	Durminiae et al. (2010)
G42023a	TrGC	$HOCH_2CHO + OH \rightarrow HOCH2CO + H_2O$	8.00E-12*0.80	Atkinson et al. (2006)
G42023b	TrGC	$HOCH_2CHO + OH \rightarrow HOCHCHO + H_2O$	8.00E-12*0.20	Atkinson et al. $(2006)$
G42024a	TrGC	$HOCH2CO + O_2 \rightarrow HOCH_2CO_3$	5.1E-12*(11./(1+1.85E-18*cair))	Atkinson et al. (2006), Beyers- dorf et al. (2010)*

# G42024b G42025 G42026	labels TrGC TrGC TrGCN
TrGC TrGC TrGC	
н н	TrGC
G42028c	TrGC
G42029 G42030	Trgcn
G42031	TrGCN
G42032	TrGC
G42033a	. TrGC
G42033b G42034	Trace
G42035	TrGCN
G42036	$\operatorname{Tr}GC$
G42037	TrGCN
G42038a	TrGC
G42037b	TrGC
G42037c	TrGC
G42039a	. TrGC
G42039b	

#	labels	reaction	rate coefficient	reference
G42040	TrGC	$\mathrm{HCOCO}_3 + \mathrm{HO}_2 \rightarrow \mathrm{HO}_2 + \mathrm{CO} + \mathrm{CO}_2 + \mathrm{OH}$	KAPHO2	Feierabend et al. (2008), Sander et al. (2019)
G42041	TrGCN	$\mathrm{HCOCO}_3 + \mathrm{NO} \rightarrow \mathrm{HO}_2 + \mathrm{CO} + \mathrm{NO}_2 + \mathrm{CO}_2$	KAPNO	Rickard and Pascoe (2009)
G42042	TrGCN	$\mathrm{HCOCO}_3 + \mathrm{NO}_3 \rightarrow \mathrm{HO}_2 + \mathrm{CO} + \mathrm{NO}_2 + \mathrm{CO}_2$	KR02N03*1.74	Rickard and Pascoe (2009)
G42043	TrGCN	$\rm HCOCO_3 + \rm NO_2 \rightarrow \rm HO_2 + \rm CO + \rm NO_3 + \rm CO_2$	k_CH3CD3_ND2	Orlando and Tyndall (2001), Sander et al. (2019)
G42044	TrGC	$\mathrm{HCOCO_{9}H} + \mathrm{OH} \rightarrow \mathrm{CO} + \mathrm{HO_{9}} + \mathrm{CO_{9}} + \mathrm{H_{9}O}$	k CO2H+k t*f O*f CO2H	Sander et al. $(2019)$
G42045a	TrGC	$HCOCO_{3}H + OH \rightarrow HCOCO_{3} + H_{2}O$	k_ROOHRO	Sander et al. $(2019)$
G42045b	TrGC	$HCOCO_3H + OH \rightarrow CO + CO_2 + H_2O + OH$	k_t*f_0*f_C02H	Sander et al. $(2019)$
G42046	TrGC	HOCH ₂ CH ₂ O ₂ → .6 HOCH ₂ CH ₂ O + .2 HOCH ₂ CHO + .2 ETHGLY	2.*(7.8E-14*EXP(1000./temp) *k_CH302)**(.5)*R02	Atkinson et al. (2006), Rickard and Pascoe (2009)
G42047	TrGCN	HOCH ₂ CH ₂ O ₂ + NO $\rightarrow$ .25 HO ₂ + .5 HCHO + .75 HOCH ₂ CH ₂ O + NO ₂	<pre>KRO2NO*(1alpha_AN(3,1,0,0,0, temp,cair))</pre>	Rickard and Pascoe $(2009)^*$
G42048	TrGCN	$\mathrm{HOCH}_2\mathrm{CH}_2\mathrm{O}_2 + \mathrm{NO} \rightarrow \mathrm{ETHOHNO3}$	<pre>KRO2NO*alpha_AN(3,1,0,0,0,temp, cair)</pre>	Sander et al. (2019)
G42049a	TrGC	$\mathrm{HOCH_2CH_2O_2} + \mathrm{HO_2} \rightarrow \mathrm{HYETHO2H}$	1.53E-13*EXP(1300./temp) *(1r_CHOHCH202_OH)	Rickard and Pascoe (2009)
G42049b	TrGC	$\mathrm{HOCH_2CH_2O_2} + \mathrm{HO_2} \rightarrow \mathrm{HOCH_2CH_2O} + \mathrm{OH}$	1.53E-13*EXP(1300./temp) *r_CHOHCH202_0H	Rickard and Pascoe (2009)
G42050	TrGCN	ETHOHNO3 + OH $\rightarrow$ .93 NO ₃ CH2CHO + .93 HO ₂ + .07 HOCH ₂ CHO + .07 NO ₂ + H ₂ O	k_s*(f_sOH*f_CH2ONO2+f_ONO2*f_ pCH2OH)+k_ROHRO	Sander et al. (2019)
G42051a	TrGC	$\rm HYETHO2H + OH \rightarrow \rm HOCH_2CH_2O_2 + \rm H_2O$	k_ROOHRO	Rickard and Pascoe $(2009)^*$
G42051b	TrGC	$HYETHO2H + OH \rightarrow HOCH_2CHO + OH + H_2O$	k_s*f_s00H*f_pCH20H	Sander et al. $(2019)$
G42051c	TrGC	$HYETHO2H + OH \rightarrow HOOCH2CHO + HO_2 + H_2O$	k_s*f_sOH*f_pCH2OH+k_ROHRO	Sander et al. $(2019)$
G42052a	TrGC	$\mathrm{HOCH_2CH_2O} \rightarrow \mathrm{HO_2} + \mathrm{HOCH_2CHO}$	6.00E-14*EXP(-550./temp) *C(ind_02)	Rickard and Pascoe (2009)
G42052b	TrGC	$HOCH_2CH_2O \rightarrow HO_2 + HCHO + HCHO$	9.50E13*EXP(-5988./temp)	Rickard and Pascoe (2009)
G42053	TrGC	$ETHGLY + OH \rightarrow HOCH_2CHO + HO_2 + H_2O$	2.*k_s*f_s0H*f_pCH20H+2.*k_R0HR0	Sander et al. (2019)
G42054	TrGC	HCOCH ₂ O ₂ → .6 HCHO + .6 CO + .6 HO ₂ + .2 GLYOX + .2 HOCH ₂ CHO	k1_R02p0R02	Sander et al. (2019)
G42055a	TrGC	$HCOCH_2O_2 + HO_2 \rightarrow HOOCH2CHO$	k_R02_H02(temp,2)*r_C0CH202_00H	Sander et al. (2019)
G42055b	TrGC	$HCOCH_2O_2 + HO_2 \rightarrow HCHO + CO + HO_2 + OH$	k_R02_H02(temp,2)*r_C0CH202_0H	Sander et al. (2019)
G42056a	TrgCN	$\rm HCOCH_2O_2 + \rm NO \rightarrow \rm NO_2 + \rm HCHO + \rm CO + \rm HO_2$	KRO2NO*(1alpha_AN(3,1,1,0,0,	Sander et al. (2019)
			temp,cair))	

 $\mathbf{341}$ 

G42074b	G42074a	G42073	G42072	G42071	G42070	G42069		G42068	G42067h	C40067a	G42066	G42065	G42064b	G42064a	G42063b	G42063a	G42062c	G42062b	G42062a	G42061	G42060	G42059	G42058c	G42058b	G42058a	G42057	G42056b	#
TrGCN	TrGCN	TrGCN	TrGCN	$\operatorname{Tr}GC$	$\operatorname{Tr}GC$	IrGC		Trac	Trac	J.CC	$\operatorname{Tr}GC$	$\operatorname{Tr}GC$	$\operatorname{Tr}GC$	$\operatorname{Tr}GC$	$\operatorname{TrGC}$	$\operatorname{TrGC}$	$\operatorname{TrGC}$	$\operatorname{TrGC}$	$\operatorname{TrGC}$	TrGCN	TrGCN	TrGCN	$\operatorname{Tr}GC$	$\operatorname{Tr}GC$	$\operatorname{Tr}GC$	TrGCN	TrGCN	labels
$\rm NO_3CH2CHO + OH \rightarrow \rm NO_3CH2CO_3 + H_2O$	$\mathrm{NO_3CH2CHO} + \mathrm{OH} \rightarrow \mathrm{GLYOX} + \mathrm{NO_2} + \mathrm{H_2O}$	$C_2H_5ONO_2 + OH \rightarrow CH_3CHO + H_2O + NO_2$	$CH3CHOHO2 + NO \rightarrow CH_3 + HCOOH + OH + NO_2$	$CH3CHOHO2 \rightarrow CH_3 + HCOOH + OH$	CH3CHOHO2 + HO ₂ $\rightarrow$ .5 CH3CHOHOOH + .3 CH ₃ COOH + .2 CH ₃ + .2 HCOOH + .2 OH	$D_2 \rightarrow CH3CHOHO2$		$CH3CH0H02 \rightarrow CH_{2}CH0 + H0_{2}$	$CH3CH0H0OH + OH \rightarrow CH3CH0H02$	$CH_3CHOHOOH + OH \rightarrow CH_2COOH + OH$	CH2CO + OH $\rightarrow$ .6 HCHO + .6 HO ₂ + .6 CO + .4 HOOCH9CO2H	$\rm HOOCH2CO2H + OH \rightarrow \rm HCOCO_2H + OH + H_2O$	$\rm HOOCH2CO3H + OH \rightarrow \rm HCOCO_3H + OH + H_2O$	$HOOCH2CO3H + OH \rightarrow HOOCH_2CO_3 + H_2O$	$HOOCH_2CO_3 \rightarrow HOOCH_2CO_2H$	$HOOCH_2CO_3 \rightarrow OH + HCHO + CO_2$	$HOOCH_2CO_3 + HO_2 \rightarrow HOOCH2CO2H + O_3$	$HOOCH_2CO_3 + HO_2 \rightarrow HOOCH2CO3H$	$HOOCH_2CO_3 + HO_2 \rightarrow 2 OH + HCHO + CO_2$	$HOOCH_2CO_3 + NO_3 \rightarrow NO_2 + OH + HCHO + CO_2$	$HOOCH_2CO_3 + NO \rightarrow NO_2 + OH + HCHO + CO_2$	$HOOCH2CHO + NO_3 \rightarrow OH + HCHO + CO + HNO_3$	$HOOCH2CHO + OH \rightarrow GLYOX + OH$	$\rm HOOCH2CHO + OH \rightarrow \rm HCHO + \rm CO + OH$	$\text{HOOCH2CHO} + \text{OH} \rightarrow \text{HCOCH}_2\text{O}_2$	$\text{HCOCH}_2\text{O}_2 + \text{NO}_3 \rightarrow \text{HCHO} + \text{CO} + \text{HO}_2 + \text{NO}_2$	$HCUCH_2O_2 + NO \rightarrow NO_3CH2CHO$	reaction
k_t*f_0*f_CH2ONO2*3.	k_s*f_CH2ONO2*f_CHO	6.7E-13*EXP(-395./temp)	KRO2NO	k1_R02s0R02	5.6E-15*EXP(2300./temp)	3.46±12*±XP(-12500./(1.98*temp)) /(6.34E26*EXP(-14700./ (1.98*temp)))		3.46E12*EXP(-12500./(1.98*temp))		(k +*f +OOH*f +OH + k ROHRO)	2.8E-12*exp(510./temp)	k_s*f_s00H*f_C02H+k_C02H	k_s*f_sOOH*f_CO2H	2.*k_ROOHRO	k1_R02RC03*0.1	k1_R02RC03*0.9	KAPH02*r_C03_03	KAPH02*r_C03_00H	KAPH02*r_C03_OH	KR02N03*1.74	KAPNO	KNO3AL	k_s*f_sOOH*f_CHO	0.8*8.E-12	k_ROOHRO	KRO2NO3	<pre>KRO2NO*alpha_AN(3,1,1,0,0,temp, cair)</pre>	rate coefficient
Paulot et al. (2009a), Sander et al. (2019)*	Paulot et al. $(2009a)$ , Sander et al. $(2019)^*$	Atkinson et al. $(2006)$	Sander et al. $(2019)$	Sander et al. $(2019)$	Sander et al. (2019)	Hermans et al. (2005), Sander et al. (2019)	et al. $(2019)$	Hermans et al. (2005). Sander	Sander et al $(2019)$	Sander et al (2010)	Baulch et al. (2005), Sander et al. (2019)	Sander et al. $(2019)$	Sander et al. $(2019)$	Sander et al. $(2019)$	Sander et al. $(2019)$	Sander et al. $(2019)$	Sander et al. $(2019)$	Sander et al. $(2019)$	Sander et al. $(2019)$	Sander et al. $(2019)$	Sander et al. $(2019)$	Rickard and Pascoe (2009)	Sander et al. $(2019)$	Sander et al. $(2019)^*$	Sander et al. $(2019)$	Sander et al. $(2019)$	Sander et al. (2019)	reference

#	labels	reaction	rate coefficient	reference
G42075	TrGCN	$NO_3CH2CO_3 + HO_2 \rightarrow HCHO + NO_2 + CO_2 + OH$	KAPH02	Rickard and Pascoe $(2009)^*$
G42076	TrGCN	$NO_3CH2CO_3 + NO \rightarrow HCHO + NO_2 + CO_2 + NO_2$	KAPNO	Rickard and Pascoe (2009)
G42077	TrGCN	$NO_3CH2CO_3 + NO_2 \rightarrow NO_3CH2CHO$	k_CH3C03_N02	Rickard and Pascoe (2009)
G42078	TrGCN	$NO_3CH2CO_3 \rightarrow HCHO + NO_2 + CO_2$	k1_R02RC03	Rickard and Pascoe $(2009)^*$
G42079	TrGCN	$NO_3CH2CHO \rightarrow NO_3CH2CO_3 + NO_2$	k_PAN_M	Rickard and Pascoe (2009)
G42080	StTrGCN	$\mathrm{C_2H_5O_2} + \mathrm{NO_2} \rightarrow \mathrm{C_2H_5O_2NO_2}$	k_3rd_iupac(temp,cair,1.3E-29, 6.2.8.8E-12.0.0.0.31)	Atkinson et al. (2006)
G42081	StTrGCN	$C_2H_5O_2NO_2 \rightarrow C_2H_5O_2 + NO_2$	k_3rd_iupac(temp,cair,	Atkinson et al. (2006)
			REAL(4.8E-4*EXP(-9285./temp) ,SP),0.0,REAL(8.8E15*EXP(-10440./ temp).SP).0.0.031)	
G42082	StTrGCN	$C_2H_5O_2NO_2 + OH \rightarrow CH_3CHO + NO_3 + H_2O$	9.50E-13*EXP(-650./temp)	Sander et al. $(2019)^*$
G42083a	TrGC	$\mathrm{CH}_3\mathrm{C}(\mathrm{O})+\mathrm{O}_2 ightarrow\mathrm{CH}_3\mathrm{C}(\mathrm{O})\mathrm{OO}$	5.1E - 12*(1 1./(1. +	Atkinson et al. (2006), Beyers-
			9.4E-18*cair))	dorf et al. $(2010)^*$
G42083b	TrGC	$CH_3C(O) + O_2 \rightarrow OH + HCHO + CO$	5.1E-12*1./(1.+9.4E-18*cair)	Atkinson et al. $(2006)$ , Beyers- dorf et al. $(2010)^*$
G42084	TrGC	$\begin{array}{rcrc} C_2 H_5 OH \ + \ OH \ \rightarrow \ .95 \ C_2 H_5 O_2 \ + \ .95 \ HO_2 \ + \ .05 \\ HOCH_2 CH_2 O_2 \ + H_2 O \end{array}$	3.0E-12*EXP(20./temp)	Sander et al. (2019), Atkinson et al. (2006)
G42085a	TrGCN	$CH_3CN + OH \rightarrow NCCH_2O_2 + H_2O$	8.1E-13*EXP(-1080./temp)*0.40	Atkinson et al. $(2006)$ , Tyndall et al. $(2001b)^*$
G42085b	TrGCN	$CH_3CN + OH \rightarrow OH + CH_3C(O) + NO$	8.1E-13*EXP(-1080./temp)*(10.40)	Atkinson et al. (2006), Tyndall et al. (2001b)*
G42086a	TrGCN	$\mathrm{CH}_3\mathrm{CN}$ + $\mathrm{O}^{(1}\mathrm{D})$ $\rightarrow$ $\mathrm{O}^{(3}\mathrm{P})$ + $\mathrm{CH}_3\mathrm{CN}$	2.54E-10*EXP(-24./temp) *0.0269*EXP(137./temp)	Strekowski et al. (2010)
G42086b	TrGCN	$CH_3CN + O(^1D) \rightarrow 2 H + CO + HCN$	2.54E-10*EXP(-24./temp)*0.16	Strekowski et al. $(2010)^*$
G42086c	TrGCN	CH ₃ CN + O( ¹ D) $\rightarrow$ .5 CH ₃ + .5 NCO + .5 NCCH ₂ O ₂ + .5 OH	2.54E-10*EXP(-24./temp)*(1(0.16+ 0.0269*EXP(137./temp)))	Strekowski et al. $(2010)^*$
G42087	TrGCN	$\mathrm{NCCH}_{2}\mathrm{O}_{2} + \mathrm{NO} \rightarrow \mathrm{HCN} + \mathrm{CO}_{2} + \mathrm{HO}_{2} + \mathrm{NO}_{2}$	KRO2NO	see note*
G42088	TrgCN	$\mathrm{NCCH}_2\mathrm{O}_2 + \mathrm{HO}_2 \rightarrow \mathrm{HCN} + \mathrm{CO}_2 + \mathrm{HO}_2$	k_R02_H02(temp,2)	see note*
G42089a	TrGC	$CH_2CHOH + OH \rightarrow HCOOH + OH + HCHO$	k_CH2CH0H_0H_HC00H	Sander et al. (2019), So et al. (2014)*
G42089b	TrGC	$CH_2CHOH + OH \rightarrow HOCH_2CHO + HO_2$	k_CH2CH0H_0H_ALD	Sander et al. (2019), So et al. (2014)
G42090	TrGC	CH2CHOH + НСООН → CH3CHO + НСООН	k_CH2CH0H_HC00H	Sander et al. $(2019)$ , da Silva $(2010)^*$

G43005a T	G43004 T	G43003 T			G43001b T		G43001a 1		G43000a T	G42098c T	G42098b T	G42098a T	G42097b T	G42097a T	G42096b T	G42096a T	G42095b T	G42095a T	G42094b T	G42094a T	G42093d 1		G42093b T	G42093a T	G42092 T	442091 I	
TrGCN	$\operatorname{Tr}\operatorname{GC}$	IrGCN		TrGC	TrGC		TrGU	TrGC	TrGC	TrGC	$\operatorname{Tr}GC$	$\operatorname{Tr}GC$	TrGC	$\operatorname{Tr}GC$	TrGC	TrGC	TrGC	$\operatorname{Tr}GC$	TrGC	$\operatorname{Tr}GC$	TrGC	TrGC	$\operatorname{Tr}GC$	TrGC	TrGC	IFGC	abels
$iC_3H_7O_2 + NO \rightarrow CH_3COCH_3 + HO_2 + NO_2$	$iC_3H_7O_2 + HO_2 \rightarrow iC_3H_7OOH$	$C_3H_6 + NO_3 \rightarrow PRONO3BO2$		$C_3H_6 + OH \rightarrow HYPROPO2$	$C_3H_6 + O_3 \rightarrow CH_3CHO + CH_2OO^*$	.00 $\text{Incoun}_{2}\text{O2} + .00 \text{ cm}_{2}\text{CO} + .00 \text{ cm}_{3}\text{Om} + .00 \text{ CO} + .2 \text{ CH}_{4} + .2 \text{ CO}_{2}$	$C_3H_6 + C_3 \rightarrow HCHO + .16 CH3CHOHOOH + .50 OH + .50 OH + .50 OH06 CH3CHOHOOH + .50 OH50 OH$	$C_3H_8 + OH \rightarrow C_3H_7O_2 + H_2O$	$C_3H_8 + OH \rightarrow iC_3H_7O_2 + H_2O$	HOOCH ₂ CHOHOH + OH $\rightarrow$ CHOCHOHOH + OH + H ₂ O	$\label{eq:hooch} \begin{array}{l} \text{HOOCH}_2\text{CHOHOH} + \text{OH} \rightarrow \text{HCOOH} + \text{HCHO} + \text{OH} + \\ \text{H}_2\text{O} \end{array}$	$\label{eq:hooch2} \begin{array}{l} \text{HOOCH}_2\text{CHOHOH} + \text{OH} \rightarrow \text{HOOCH2CO2H} + \text{HO}_2 + \\ \text{H}_2\text{O} \end{array}$	$CHOCHOHOH + OH \rightarrow HCOCO_2H + HO_2 + H_2O$	$CHOCHOHOH + OH \rightarrow HCOOH + CO + HO_2 + H_2O$	CHOHOHCHOHOH + OH $\rightarrow$ CHOHOHCOOH + HO ₂ + H ₂ O	$CHOHOHCHOHOH + OH \rightarrow 2 HCOOH + HO_2 + H_2O$	$CHOHOHCOOH + OH \rightarrow HCOOH + CO_2 + HO_2 + H_2O$	$CHOHOHCOOH + OH \rightarrow HOOCCOOH + HO_2 + H_2O$	$CH_3CHOHOH + OH \rightarrow CH_3 + HCOOH + H_2O$	$CH_3CHOHOH + OH \rightarrow CH_3COOH + HO_2 + H_2O$	$\begin{array}{l} \text{Hoch}_2 \text{CHOHOH} + \text{OH} \rightarrow \text{HCHO} + \text{HCOOH} + \text{HO}_2 + \\ \text{H}_2 \text{O} \end{array}$	$HOCH_2CHOHOH + OH \rightarrow HCOOH + HOCH_2O_2 + H_2O$	$HOCH_2CHOHOH + OH \rightarrow CHOCHOHOH + HO_2 + H_2O$	$\rm HOCH_2CHOHOH + OH \rightarrow \rm HOCH_2CO_2H + HO_2 + H_2O$	$\rm HOOCCOOH + OH \rightarrow 2 CO_2 + HO_2 + H_2O$	$Ch_3 \cup HO + H \cup OOH \rightarrow Ch_2 \cup HOH + H \cup OOH$	reaction
2.7E-12*EXP(360./temp)*(1alpha_ AN(3.2.0.0.0.temp.cair))	1.9E-13*EXP(1300./temp)	4.6E-13*EXP(-1155./temp)	3.5, 3.E-11, 1., 0.5)	k_3rd_iupac(temp,cair,8.6E-27,	5.5E-15*EXP(-1880./temp)*.43		5.5E-15*EXP(-1880./temp)*.5/	2.*k_p	k_s	k_s*f_pch2oh*f_sooh	2.0 * k_rohro	k_t*f_toh*f_toh*f_pch2oh	k_t*f_toh*f_toh*f_cho	2.0 * k_rohro + k_t*f_o*f_pch2oh	2.0 * k_t*f_toh*f_toh*f_pch2oh	4.0 * k_rohro	2.0 * k_rohro + k_co2h	k_t*f_toh*f_toh*f_co2h	2.0 * k_rohro	k_t*f_toh*f_toh	k_ronro	2.0 * k_rohro	k_s*f_soh*f_pch2oh	k_t*f_toh*f_toh	2.0 *k_co2h	K_ALU_HCUUH	rate coefficient
Wallington et al. (2018)	Atkinson $(1997)^*$	Wallington et al. (2018)	and Pascoe $(2009)$	Atkinson et al. (2006), Rickard	Atkinson et al. $(2006)^*$		Atkinson et al. (2006)*	Sander et al. $(2019)$	Sander et al. $(2019)$	see note*	see note*	see note*	see note*	see note*	see note*	see note*	see note*	see note*	see note*	see note*	see note.	see note*	see note*	see note*	see note*	Sanger et al. (2019), da Silva (2010)*	reference

#	labels	reaction	rate coefficient	reference	
G43005b	TrGCN	$iC_3H_7O_2 + NO \rightarrow iC_3H_7ONO_2$	2.7E-12*EXP(360./temp)*alpha_	Wallington et al. $(2018)$	
			AN(3,2,0,0,0,temp,cair)		
G43006	TrGC	$iC_3H_7O_2 \rightarrow .8 \text{ CH}_3\text{COCH}_3 + .2 \text{ IPROPOL} + .6 \text{ HO}_2$	2.*(1.6E-12*EXP(-2200./temp)	Rickard and Pascoe (2009),	(09),
			*k_CH302) ** (.5) *R02	Atkinson et al. $(2006)$	
G43007a	TrGC		k_ROOHRO	Sander et al. $(2019)$	
G43007b	TrGC	$iC_3H_7OOH + OH \rightarrow CH_3COCH_3 + H_2O + OH$	k_t*f_t00H	Sander et al. $(2019)$	
G43008	TrGC	$C_3H_7O_2 + HO_2 \rightarrow C_3H_7OOH$	1.9E-13*EXP(1300./temp)	Atkinson $(1997)^*$	
G43009a	TrGCN	$\mathrm{C}_3\mathrm{H_7O_2} + \mathrm{NO}  ightarrow \mathrm{C}_2\mathrm{H_5CHO} + \mathrm{HO_2} + \mathrm{NO_2}$	2.7E-12*EXP(360./temp)*(1alpha_	Wallington et al. (2018)	
			AN(3,1,0,0,0,temp,cair))		
G43009b	TrgCN	$\mathrm{C_3H_7O_2} + \mathrm{NO}  ightarrow \mathrm{C_3H_7ONO_2}$	2.7E-12*EXP(360./temp)*alpha_ AN(3,1,0,0,0,temp,cair)	Wallington et al. (2018)	
G43010	TrGC	$C_3H_7O_2 \rightarrow .8 \text{ CH}_3\text{COCH}_3 + .2 \text{ NPROPOL} + .6 \text{ HO}_2$	2.*(k_CH302*3.E-13)**(.5)*R02	Rickard and Pascoe $(2009)$ , Atkinson et al $(2006)$	09),
643011	UUUU	$CH_{s}COCH_{s} \pm OH \rightarrow CH_{s}COCH_{s}O_{s} \pm H_{s}O$	(8 8F-10*FYD(-1300 /temn)	Atkinson et al (9006)*	
+ + + >	0011		+1.7E-14*EXP(423./temp))		
G43012a	TrGC	$CH_3COCH_2O_2 + HO_2 \rightarrow CH_3COCH_2O_2H$	8.6E-13*EXP(700./temp)*r_COCH202_	Tyndall et al. (2001a), Sander	ıder
			HUU	et al. (2019)	
G43012b	TrGC	$CH_3COCH_2O_2 + HO_2 \rightarrow OH + CH_3C(O) + HCHO$	8.6E-13*EXP(700./temp)*r_C0CH202_ OH	Tyndall et al. (2001a), Sander et al. (2019)	ıder
G43013a	TrGCN	$CH_3COCH_2O_2 + NO \rightarrow CH_3C(O) + HCHO + NO_2$	2.9E-12*EXP(300./temp)*(1alpha_ AN(4.1.1.0.0.temp.cair))	Burkholder et al. $(2015)$	
G43013b	TrGCN	$\rm CH_3COCH_2O_2 + \rm NO  ightarrow \rm NOA$	2.9E-12*EXP(300./temp)*alpha_ AN(4.1.1.0.0.temp.cair)	Burkholder et al. (2015)	
G43014	TrGC	$\label{eq:CH3} \begin{array}{l} \mathrm{CH}_3\mathrm{COCH}_2\mathrm{O}_2 \rightarrow .3 \ \mathrm{CH}_3\mathrm{C}(\mathrm{O}) + .3 \ \mathrm{HCHO} + .5 \ \mathrm{MGLYOX} \\ + .2 \ \mathrm{CH}_3\mathrm{COCH}_2\mathrm{OH} \end{array}$	k1_R02p0R02	Orlando and Tyndall (2012)	
G43015a	TrGC	$CH_3COCH_2O_2H + OH \rightarrow CH_3COCH_2O_2 + H_2O$	k_ROOHRO	see note *	
G43015b	TrGC	$CH_3COCH_2O_2H + OH \rightarrow MGLYOX + OH + H_2O$	k_s*f_s00H*f_CO	Sander et al. $(2019)$	
G43016	TrGC	$CH_3COCH_2OH + OH \rightarrow MGLYOX + HO_2 + H_2O$	1.6E-12*EXP(305./temp)	Atkinson et al. (2006)	
G43017	TrGC		1.9E-12*EXP(575./temp)	Baeza-Romero et al. (2007), Atkinson et al. (2006)	07),
G43020	TrGCN	$iC_3H_7ONO_2 + OH \rightarrow CH_3COCH_3 + NO_2$	6.2E-13*EXP(-230./temp)	Wallington et al. $(2018)$	
G43021	TrGCN	$CH_3COCH_2O_2 + NO_3 \rightarrow CH_3C(O) + HCHO + NO_2$	KR02N03	Rickard and Pascoe (2009)	
G43022	TrGC	$HYPROPO2 \rightarrow CH_3CHO + HCHO + HO_2$	k1_R02s0R02	Rickard and Pascoe (2009)	
G43023a	TrGC	$HYPROPO2 + HO_2 \rightarrow HYPROPO2H$	k_RO2_HO2(temp,3)*(1r_ CHOHCH2O2 OH)	Rickard and Pascoe (2009)	

continued)
÷
reactions
phase
$\mathbf{Gas}$
÷
Table

 $\mathbf{345}$ 

G43044	G43043b	G43043a	G43042	G43041	G43040c	G43040b	G43040a	G43039	G43038b	G43038a	G43037	G43036		G43035	G43034		G43033	G43032	G43031	G43030b	G43030a	G43029	G43028	G43027	G430200	G43026a	G43025		G43024b	G43024a	G4.302.3h	#
TrGCN	$\operatorname{Tr}GC$	TrGC	$\operatorname{Tr}GC$	TrGCN	$\operatorname{Tr}GC$	$\operatorname{Tr}GC$	$\operatorname{Tr}GC$	TrGCN	$\operatorname{Tr}GC$	TrGC	TrGCN	$\mathbf{Tr}\mathbf{GC}$		TrGC	TrGCN		$\operatorname{Tr}GC$	TrGCN	TrGCN	TrGCN	TrGCN	TrGCN	TrGCN	TrGCN	IFGC	TrGC	TrGCN		TrGCN	TrGCN	TrGC	labels
$\rm HOCH2COCH2O2 + NO \rightarrow \rm HCHO + \rm HOCH2CO + \rm NO_2$	$HOCH2COCH2O2 + HO_2 \rightarrow HCHO + HOCH2CO + OH$	$HOCH2COCH2O2 + HO_2 \rightarrow HOCH2COCH2OOH$	$HOCH2COCH2O2 \rightarrow HCHO + HOCH2CO$	$\text{HCOCOCH}_2\text{OOH} + \text{NO}_3 \rightarrow \text{HOOCH}_2\text{CO}_3 + \text{CO} + \text{HNO}_3$	$\text{HCOCOCH}_2\text{OOH} + \text{OH} \rightarrow \text{HCOCOCH}_2\text{O}_2 + \text{H}_2\text{O}$	$\text{HCOCOCH}_2\text{OOH} + \text{OH} \rightarrow \text{HCOCOCHO} + \text{H}_2\text{O} + \text{OH}$	$\mathrm{HC0C0CH_{2}OOH} + \mathrm{OH} \rightarrow \mathrm{H00CH_{2}CO_{3}} + \mathrm{CO} + \mathrm{H_{2}O}$	$\text{HCOCOCH}_2\text{O}_2 + \text{NO}_3 \rightarrow \text{HCOCO} + \text{HCHO} + \text{NO}_2$	$\text{HCOCOCH}_2\text{O}_2 + \text{HO}_2 \rightarrow \text{HCOCO} + \text{HCHO} + \text{OH}$	$\text{HCOCOCH}_2\text{O}_2 + \text{HO}_2 \rightarrow \text{HCOCOCH}_2\text{OOH}$	$\text{HCOCOCH}_2\text{O}_2 + \text{NO} \rightarrow \text{HCOCO} + \text{HCHO} + \text{NO}_2$	HCOCOCH ₂ $O_2 \rightarrow .6$ HCOCO + .6 HCHO + .2 HCOCOCHO + .2 HOCH ₂ COCHO		$CH_{2}COCO_{2}H + OH \rightarrow CH_{2}C(O) + H_{2}O + CO_{2}$	$HOCH2COCHO + NO_3 \rightarrow HOCH2CO + CO + HNO_3$	$+ .1391 \text{ HCOCOCHO} + .1391 \text{ HO}_2$	HOCH2COCHO + OH $\rightarrow$ .8609 HOCH2CO + .8609 CO	$NOA + OH \rightarrow MGLYOX + NO_2$	$MGLYOX + NO_3 \rightarrow CH_3C(O) + CO + HNO_3$	$PR202HNO3 + OH \rightarrow NOA + OH$	$PR2O2HNO3 + OH \rightarrow PRONO3BO2$	$PRONO3BO2 + NO_3 \rightarrow NOA + HO_2 + NO_2$	$PRONO3BO2 + NO \rightarrow NOA + HO_2 + NO_2$	$PRONO3BO2 + HO_2 \rightarrow PR2O2HNO3$	$\Pi I FROPOZH + OH \rightarrow CH_3 COCH_2 OH + OH$	HYPROPO2H + OH $\rightarrow$ HYPROPO2	$HYPROPO2 + NO_3 \rightarrow CH_3CHO + HCHO + HO_2 + NO_2$		$HYPROPO2 + NO \rightarrow PROPOLNO3$	$HYPROPO2 + NO \rightarrow CH_3CHO + HCHO + HO_2 + NO_2$	$HVPROPO2 + HO_{2} \rightarrow CH_{2}CHO + HCHO + HO_{2} + OH$	reaction
KRO2NO	k_RO2_HO2(temp,3)*r_COCH2O2_OH	k_R02_H02(temp,3)*r_C0CH202_00H	k1_R02p0R02	KNO3AL*2.4	k_ROOHRO	k_s*f_sOOH*f_CO	k_t*f_CO*f_O	KRO2NO3	k_RO2_HO2(temp,3)*r_COCH2O2_OH	k_RO2_HO2(temp,3)*r_COCH2O2_OOH	KR02N0	k1_R02p0R02		4.9E-14*EXP(276./temp)	KNO3AL*2.4	sOH*f_CO)	(1.9E-12*EXP(575./temp)+k_s*f_	(k_s*f_CO*f_ONO2+k_p*f_CO)	KNO3AL*2.4	k_t*f_t00H*f_CH20N02	k_ROOHRO	KRO2NO3	KR02N0	k_R02_H02(temp,3)	(k_s*I_sUH*I_pCH2UH+k_C*I_ tOOH*f_pCH2OH)	k_ROOHRO	KRO2NO3	cair)	temp,cair)) KRO2NO*alpha AN(4.1.0.0.0.temp.	KRO2NO*(1alpha_AN(4,1,0,0,0,	k RO2 HO2(temp_3)*r CHOHCH2O2 OH	rate coefficient
Sander et al. $(2019)^*$	Sander et al. (2019)	Sander et al. (2019)	Sander et al. (2019)	Sander et al. (2019)	Sander et al. $(2019)$	Sander et al. $(2019)^*$	Sander et al. $(2019)^*$	Sander et al. (2019)	Sander et al. $(2019)$	Sander et al. (2019)	Sander et al. $(2019)^*$	Sander et al. (2019)	et al. $(2019)$	Mellouki and Mu (2003). Sander	Sander et al. $(2019)$		Sander et al. $(2019)$	Sander et al. (2019)	Rickard and Pascoe (2009)	Sander et al. (2019)	Rickard and Pascoe (2009)	Rickard and Pascoe (2009)	Rickard and Pascoe $(2009)^*$	Rickard and Pascoe (2009)	Sander et al. (2019)	Rickard and Pascoe (2009)	Rickard and Pascoe (2009)		Rickard and Pascoe (2009)	Rickard and Pascoe (2009)	Rickard and Pascoe (2009)	reference

11	labels		rate coemcient	relerence
G43045a	TrGC	$HOCH2COCH2OOH + OH \rightarrow HOCH2COCHO + OH$	k_s*f_s00H*f_CO	Sander et al. $(2019)$
G43045b	TrGC	$HOCH2COCH2OOH + OH \rightarrow HOCH2COCH2O2$	k_ROOHRO	Sander et al. $(2019)$
G43045c	TrGC	$HOCH2COCH2OOH + OH \rightarrow HCOCOCH_2OOH + HO_2$	1.60E-12*EXP(305./temp)	Sander et al. $(2019)^*$
G43046	TrGC	$CH3CHCO + OH \rightarrow .72 \text{ CO} + .72 \text{ CH}_{3}CHO + .72 \text{ HO}_{2} + .72  $	7.6E-11	Hatakeyama et al. (1985),
		.21 $CH_3COCO_2H + .07 CH_3CHO + .07 HO_2 + .07 CO_2$		Sander et al. $(2019)$
G43047	TrGCN	$PROPOLNO3 + OH \rightarrow CH_3COCH_2OH + NO_2$	k_t*f_ONO2*f_pCH2OH+k_s*f_sOH*f_ CH2OND2	Sander et al. (2019)
G43048	TrGCN	$CH_3COCH_2O_2 + NO_2 \rightarrow CH_3COCH_2OONO_2$	2.3E-12*EXP(300./temp)	Tyndall et al. $(2001a)^*$
G43049	TrGCN		1.9E16*EXP(-10830./temp)	Schested et al. $(1998)^*$
G43050	TrGCN	$CH_3COCH_2OONO_2 + OH \rightarrow MGLYOX + NO_3 + H_2O$	9.50E-13*EXP(-650./temp)*f_CO	Sander et al. $(2019)^*$
G43051a	TrGC	$C_3H_7OOH + OH \rightarrow C_3H_7O_2 + H_2O$	k_ROOHRO	Sander et al. $(2019)$
G43051b	TrGC	$C_3H_7OOH + OH \rightarrow C_2H_5CHO + H_2O + OH$	k_s*f_s00H	Sander et al. (2019)
G43051c	TrGC	$C_3H_7OOH + OH \rightarrow C_2H_5CHO + HO_2 + H_2O$	k_s*f_pCH20H	Sander et al. $(2019)^*$
G43052	TrGC	$C_2H_5CHO + OH \rightarrow C_2H_5CO_3 + H_2O$	4.9E-12*EXP(405./temp)	Atkinson et al. $(2006)^*$
G43053	TrGCN	$C_2H_5CHO + NO_3 \rightarrow C_2H_5CO_3 + HNO_3$	6.3E-15	Atkinson et al. $(2006)$
G43054a	TrGC	$\mathrm{C_2H_5CO_3} \rightarrow \mathrm{C_2H_5O_2} + \mathrm{CO_2}$	k1_R02RC03*0.9	Sander et al. $(2019)$
G43054b	TrGC	$\mathrm{C_2H_5CO_3}  ightarrow \mathrm{C_2H_5CO_2H}$	k1_R02RC03*0.1	Sander et al. $(2019)$
G43055a	TrGC	$C_2H_5CO_3 + HO_2 \rightarrow C_2H_5O_2 + CO_2 + OH$	KAPHO2*r_CO3_OH	Sander et al. (2019), Groß et al.
				(2014)
G43055b	TrGC	$\mathrm{C_2H_5CO_3} + \mathrm{HO_2}  ightarrow \mathrm{C_2H_5CO_3H}$	KAPHO2*r_CO3_OOH	Sander et al. (2019), Groß et al.
				(2014)
G43055c	TrGC	$C_2H_5CO_3 + HO_2 \rightarrow C_2H_5CO_2H + O_3$	KAPHO2*r_CO3_O3	Sander et al. (2019), Groß et al. (2014)
G43056	TrGCN	$C_2H_5CO_3 + NO \rightarrow NO_2 + C_2H_5O_2 + CO_2$	KAPNO	Rickard and Pascoe (2009)
G43057	TrGCN	$C_2H_5CO_3 + NO_2 \rightarrow PPN$	k_CH3C03_N02	Rickard and Pascoe (2009)
G43058	TrGCN	$\mathrm{PPN}  ightarrow \mathrm{C_2H_5CO_3} + \mathrm{NO_2}$	k_PAN_M	Rickard and Pascoe (2009)
G43059	TrGC	$C_2H_5CO_2H + OH \rightarrow CH_3CHO + CO_2 + H_2O$	k_CO2H+k_p+k_s*f_CO2H	Sander et al. $(2019)^*$
G43060a	TrGC	$\mathrm{C_2H_5CO_3H}$ + $\mathrm{OH}$ $\rightarrow$ $\mathrm{C_2H_5CO_3}$ + $\mathrm{H_2O}$	k_ROOHRO	Sander et al. (2019)
G43060b	TrGC	$C_2H_5CO_3H + OH \rightarrow CH_3CHO + CO_2 + H_2O$	k_s*f_CO2H+k_p	_
G43061	TrGCN	$\rm PPN+OH\rightarrow CH_3CHO+CO_2+NO_2+H_2O$	k_s*f_cpan+k_p	
G43062	TrGC		k_ROOHRO	
G43063a	TrGC		KAPHO2*r_CO3_OH	
G43063b	TrGC		KAPH02*(r_C03_00H+r_C03_03)	Sander et al. (2019)
G43064	TrGCN	$CH_3COCO_3 + NO \rightarrow CH_3C(O) + CO_2 + NO_2$	KAPNO	Sander et al. $(2019)$
G43065	TrGCN	$CH_3COCO_3 + NO_2 \rightarrow CH_3C(O) + CO_2 + NO_3$	k_CH3C03_N02	Sander et al. $(2019)^*$

#	labels	reaction	rate coefficient	reference
G43066	TrGCN	$\mathrm{CH}_3\mathrm{COCO}_3 + \mathrm{NO}_3 \rightarrow \mathrm{CH}_3\mathrm{C}(\mathrm{O})\mathrm{OO} + \mathrm{CO}_2 + \mathrm{NO}_2$	KR02N03*1.74	Sander et al. (2019)
G43067	TrGC	$CH_3COCO_3 \rightarrow CH_3C(0)OO + CO_2$	k1_R02RC03	Sander et al. (2019)
G43068	TrGC	$HCOCOCHO + OH \rightarrow 3 CO + HO_2$	2.*k_t*f_C0*f_0	Sander et al. (2019)
	TrGC	$IPROPOL + OH \rightarrow CH_3COCH_3 + HO_2 + H_2O$	2.6E-12*EXP(200./temp)	Atkinson et al. (2006)
G43070a	$\mathbf{TrGC}$	$NPROPOL + OH \rightarrow C_2H_5CHO + HO_2 + H_2O$	4.6E-12*EXP(70./temp)*(k_s*f_sOH/	Atkinson et al. (2006), Sander
		NDRODOI $\pm OH \pm HVDRODO3 \pm H-O$	/ & = 13*EXD(70 /+omp)*(/)	et al. $(2019)^*$
00700		$\operatorname{Neriof} OL + OH \rightarrow \operatorname{Hifride} O2 + \operatorname{H2O}$	*.oc-12*cAr('0','0mp)*('%_p*%_ s*f_pCH2OH)/(k_p+k_s*f_pCH2OH+k_ s*f_sOH))	et al. $(2019)^*$
G43071a	TrGC	$\mathrm{CH}_{2}\mathrm{CH}\mathrm{CH}_{2}\mathrm{OH} + \mathrm{OH} \rightarrow \mathrm{HCOOH} + \mathrm{OH} + \mathrm{CH}_{3}\mathrm{CHO}$	k_CH2CH0H_OH_HCOOH	Sander et al. (2019), So et al. $(2014)^*$
G43072	$\operatorname{Tr}GC$	$CH_2CHCH_2OH + HCOOH \rightarrow C_2H_5CHO + HCOOH$	k_CH2CH0H_HC00H	Sander et al. (2019), da Silva $(2010)^*$
G43073	TrGC	$C_2H_5CHO + HCOOH \rightarrow CH_2CHCH_2OH + HCOOH$	k_ALD_HCOOH	Sander et al. (2019), da Silva (2010)*
G43074	TrGC	$HCOCOCH_2OOH + OH \rightarrow HCOCO + CO + HO_2 + OH$	k_s*f_s00H*f_C0+k_R00HR0	Sander et al. $(2019)^*$
G43075a	TrGC	$CH_3COCHOHOH + OH \rightarrow CH_3C(O) + HCOOH + H_2O$	2.0 * k_rohro	see note [*]
G43075b	TrGC	$CH_3COCHOHOH + OH \rightarrow CH_3COCO_2H + H_2O$	k_t*f_toh*f_toh*f_co	see note [*]
G43202	TrGTerC	$HCOCH2CHO + OH \rightarrow HCOCH2CO3$	4.29E-11	Rickard and Pascoe (2009)
G43203	TrGTerCN	$HCOCH2CHO + NO_3 \rightarrow HCOCH2CO3 + HNO_3$	2.*KNO3AL*2.4	<b>Rickard and Pascoe</b>
G43204a	TrGTerC	$\text{HCOCH2CO3} \rightarrow \text{HCOCH}_2\text{O}_2 + \text{CO}_2$	k1_R02RC03*0.9	Sander et al. (2019)
G43204b	TrGTerC	$HCOCH2CO3 \rightarrow HCOCH2CO2H$	k1_R02RC03*0.1	Sander et al. $(2019)$
G43205	TrGTerCN	$\text{HCOCH2CO3} + \text{NO} \rightarrow \text{HCOCH}_2\text{O}_2 + \text{CO}_2 + \text{NO}_2$	KAPNO	Rickard and Pascoe
G43206	TrGTerCN	$HCOCH2CO3 + NO_2 \rightarrow C_3PAN2$	k_CH3CO3_NO2	<b>Rickard and Pascoe</b>
G43207a	TrGTerC	$\text{HCOCH2CO3} + \text{HO}_2 \rightarrow \text{HCOCH2CO3H}$	KAPH02*r_C03_00H	Rickard and Pascoe
G43207b	TrGTerC	$\rm HCOCH2CO3 + HO_2 \rightarrow \rm HCOCH2CO2H + O_3$	KAPH02*r_C03_03	Rickard and Pascoe
G43207c	TrGTerC	$\mathrm{HCOCH2CO3} + \mathrm{HO}_2 \rightarrow \mathrm{HCOCH}_2\mathrm{O}_2 + \mathrm{CO}_2 + \mathrm{OH}$	KAPH02*r_C03_OH	Rickard and Pascoe
G43210	TrGTerCN	$C_3PAN2 \rightarrow HCOCH2CO3 + NO_2$	k_PAN_M	Rickard and Pascoe
G43211	TrGTerCN	$C_3PAN2 + OH \rightarrow GLYOX + CO + NO_2$	2.10E-11	Rickard and Pascoe
G43212	TrGTerC	$\text{HCOCH2CO2H} + \text{OH} \rightarrow \text{HCOCH}_2\text{O}_2 + \text{CO}_2$	2.14E-11	Rickard and Pascoe
G43213a	TrGTerC	$\text{HOC}_2\text{H}_4\text{CO}_3 \rightarrow \text{HOCH}_2\text{CH}_2\text{O}_2 + \text{CO}_2$	k1_R02RC03*0.9	Sander et al. (2019)
G43213b	TrGTerC	$HOC_2H_4CO_3 \rightarrow HOC2H4CO2H$	k1_R02RC03*0.1	Sander et al. (2019)
G43214	TrGTerCN	$HOC_2H_4CO_3 + NO \rightarrow HOCH_2CH_2O_2 + CO_2 + NO_2$	KAPNO	Rickard and Pascoe
G43215a	TrGTerC	$HOC_2H_4CO_3 + HO_2 \rightarrow HOC2H4CO3H$	KAPH02*r_CO3_OOH	Rickard and Pascoe (2009)
G43215b	<b>TrGTerC</b>	$HOC_2H_4CO_3 + HO_2 \rightarrow HOCH_2CH_2O_2 + CO_2 + OH$	KAPH02*r_C03_OH	Rickard and Pascoe (2009)

(2009),(2009),(2009),Rickard and Pascoe (2009)* Rickard and Pascoe (2009)* Rickard and Pascoe (2009)* Rickard and Pascoe  $(2009)^*$ Rickard and Pascoe (2009) Rickard and Pascoe Rickard and Pascoe Rickard and Pascoe Atkinson et al.  $(2006)^*$ Sander et al.  $(2019)^*$ Sander et al. (2019)Sander et al. (2019)reference NN(4,2,0,0,0,temp,cair)))*0.1273 KRO2ND*(1.-(0.1273*alpha_AN(4,1, k_R02_H02(temp,3)*(r_C03_00H+r_ 2.03E-17*temp*temp*EXP(78./temp) ), 0, 0, temp, cair)+0.8727*alpha_ KAPH02*(r_C03_00H+r_C03_03) k_R02_H02(temp,3)*r_C03_0H R02sR02*0.8727) *0.1273 (k1_R02pR02*0.1273+k1_ (k1_R02pR02*0.1273+k1_ R02sR02*0.8727)*0.8727 k_R02_H02(temp,4) KAPHO2*r_CO3_OH KAPH02*r_C03_03 k_CH3C03_N02 cH3C03_N02 rate coefficient KR02N03*1.74 k1_R02s0R02 k1_R02RC03 1.39E-11 4.51E-12 ..36E-10 ..73E-11 2.49E-11 1.44E - 109.82E-11 6.97E-11 K_PAN_M 7.33E-11 K_PAN_M KR02N03 CO3_03) KR02N0 KAPNO  $LC_4H_9O_2 \rightarrow .636 \text{ MEK} + .636 \text{ HO}_2 + .364 \text{ CH}_3CHO +$  $\mathrm{HCOCOHCO3} + \mathrm{NO}_3 \rightarrow \mathrm{GLYOX} + \mathrm{CO}_2 + \mathrm{HO}_2 + \mathrm{NO}_2$  $HCOCOHCO3 + NO \rightarrow GLYOX + CO_2 + HO_2 + NO_2$  $HCOCOHCO3 + HO_2 \rightarrow GLYOX + CO_2 + HO_2 + OH$  $\rm HCOCH2CO3H + OH \rightarrow \rm HCOCH_2O_2 + \rm CO_2 + \rm H_2O$  $C3DIALO2 + NO_3 \rightarrow GLYOX + CO + HO_2 + NO_2$  $C3DIALO2 + NO \rightarrow GLYOX + CO + HO_2 + NO_2$  $C3DIALO2 + HO_2 \rightarrow GLYOX + CO + HO_2 + OH$  $HOC2H4CO2H + OH \rightarrow HOCH_2CH_2O_2 + CO_2$  $HCOCOHPAN + OH \rightarrow GLYOX + CO + NO_2$  $\mathrm{HOC}_{2}\mathrm{H}_{4}\mathrm{CO}_{3} + \mathrm{HO}_{2} \rightarrow \mathrm{HOC}_{2}\mathrm{H}_{4}\mathrm{CO}_{2}\mathrm{H} + \mathrm{O}_{3}$  $C_3PAN1 + OH \rightarrow HOCH_2CHO + CO + NO_2$  $\mathrm{LC}_{4}\mathrm{H}_{9}\mathrm{O}_{2}\,+\,\mathrm{NO}\rightarrow\,\mathrm{NO}_{2}\,+\,\mathrm{C}_{3}\mathrm{H}_{7}\mathrm{CHO}\,+\,\mathrm{HO}_{2}$ C3DIALOOH + OH  $\rightarrow$  HCOCOCHO + OH  $HCOCOHCO3 + HO_2 \rightarrow HCOCOHCO3H$  $HCOCOHCO3 \rightarrow GLYOX + CO_2 + HO_2$  $METACETHO + OH \rightarrow CH_3C(O) + CO_2$  $HCOCOHCO3H + OH \rightarrow HCOCOHCO3$  $HCOCOHCO3 + NO_2 \rightarrow HCOCOHPAN$ HCOCOHPAN → HCOCOHCO3 + NO₂  $HOC2H4CO3H + OH \rightarrow HOC_2H_4CO_3$  $C32OH13CO + OH \rightarrow HCOCOHCO3$  $C3DIALO2 \rightarrow GLYOX + CO + HO_2$  $C3DIALO2 + HO_2 \rightarrow C3DIALOOH$  $C_3PAN1 \rightarrow HOC_2H_4CO_3 + NO_2$  $C_4H_{10} + OH \rightarrow LC_4H_9O_2 + H_2O$  $HOC_2H_4CO_3 + NO_2 \rightarrow C_3PAN1$  $\rm LC_4H_9O_2\,+\,HO_2\,\rightarrow\,LC_4H_9OOH$  $\rm LC_4H_9O_2 \rightarrow C_3H_7CHO + HO_2$  $364 C_2 H_5 O_2$ reaction **IrGAroCN lrGAroCN PGAroCN lrGAroCN lrGTerCN lrGAroCN lrGAroCN lrGAroCN** IrGTerCN **lrGTerCN** TrGAroC **lrGAroC PrGAroC** TrGAroC **lrGAroC PGAroC PGAroC** TrGAroC **TGAroC IrGTerC lrGTerC lrGTerC lrGAroC lrGTerC** TrGCN IrGC TrGC TrGC TrGC labels 344001b G44003a G43215c G43418b G43422a G43418a G43422b ;44001a G43425 G43428 G43219 G43223 G43415 G43419 G44002 G43218 G43220 G43221 G43222 G43420 G43421 G43424 G43426 G43427 343442 343443 343444 343446 344000 #

 Table 1: Gas phase reactions (... continued)

 $\mathbf{349}$ 

G44015a	G44014b		G44014a	G44013		G44012	G44011	G44010b	G44010a	G44009b		G44009a	G44008	G44007		G44006b	G44006a	G44005c	G44005b	G44005a	G44004b		G44004a		G44003c	G44003b	#
TrGC	TrGCN		TrGCN	TrGC		$\operatorname{Tr}GC$	TrGCN	$\operatorname{Tr}GC$	TrGC	TrGCN		TrGCN	$\operatorname{TrGC}$	TrGC		$\operatorname{Tr}GC$	$\operatorname{Tr}GC$	$\operatorname{Tr}GC$	TrGC	$\mathbf{Tr}\mathbf{GC}$	TrGCN		TrGCN		TrGCN	TrGCN	labels
$IC_4H_9OOH + OH \rightarrow IC_4H_9O_2 + H_2O$	$IC_4H_9O_2 + NO \rightarrow IC4H9NO3$		$IC_4H_9O_2 + NO \rightarrow NO_2 + IPRCHO$	$IC_4H_9O_2 + HO_2 \rightarrow IC_4H_9OOH$		$IC_4H_9O_2 \rightarrow IPRCHO$	$TC4H9NO3 + OH \rightarrow CH_3COCH_3 + HCHO + NO_2 + H_2O$	$TC_4H_9OOH + OH \rightarrow CH_3COCH_3 + HCHO + OH + H_2O$	$TC_4H_9OOH + OH \rightarrow TC_4H_9O_2 + H_2O$	$TC_4H_9O_2 + NO \rightarrow TC4H9NO3$		$TC_4H_9O_2 + NO \rightarrow NO_2 + CH_3COCH_3 + CH_3$	$TC_4H_9O_2 + HO_2 \rightarrow TC_4H_9OOH$	$\mathrm{TC}_4\mathrm{H}_9\mathrm{O}_2 \rightarrow \mathrm{CH}_3\mathrm{COCH}_3 + \mathrm{CH}_3$		$iC_4H_{10} + OH \rightarrow IC_4H_0O_2 + H_2O$	$iC_4H_{10} + OH \rightarrow TC_4H_9O_2 + H_2O$	$LC_4H_9OOH + OH \rightarrow MEK + H_2O + OH$	$LC_4H_9OOH + OH \rightarrow C_3H_7CHO + H_2O + OH$	$LC_4H_9OOH + OH \rightarrow LC_4H_9O_2 + H_2O$	$LC_4H_9O_2 + NO_3 \rightarrow NO_2 + .636 \text{ MEK} + .636 \text{ HO}_2 + .364 \text{ CH}_3\text{CHO} + .364 \text{ C}_2H_5O_2$		$LC_4H_0O_7 + NO_3 \rightarrow NO_7 + C_3H_7CHO + HO_7$		$LC_4H_9O_2 + NO \rightarrow LC4H9NO3$	$\begin{array}{l} {\rm LC}_4{\rm H}_9{\rm O}_2 + {\rm NO} \rightarrow {\rm NO}_2 + .636 \ {\rm MEK} + .636 \ {\rm HO}_2 + .364 \\ {\rm CH}_3{\rm CHO} + .364 \ {\rm C}_2{\rm H}_5{\rm O}_2 \end{array}$	reaction
k_ROOHRO	KRO2NO*alpha_AN(4,2,0,0,0,temp, cair)	temp,cair))	KRO2NO*(1alpha_AN(4,2,0,0,0,	k_RO2_HO2(temp,4)		k1_R02sR02	3.*k_p*f_CH20N02	3.*k_p*f_tCH20H	k_ROOHRO	<pre>KRO2NO*alpha_AN(4,3,0,0,0,temp, cair)</pre>	temp, cair))	KRO2NO*(1alpha_AN(4,3,0,0,0,	k_RO2_HO2(temp,4)	k1_R02tR02	*3.*k_p/(3.*k_p+k_t)	1.17E-17*temp*temp*EXP(213./temp)	1.17E-17*temp*temp*EXP(213./temp) *k_t/(3.*k_p+k_t)	$k_t*f_t00H*f_alk*(k_s/(k_p+k_s))$	$k_s*f_t00H*f_alk*(k_p/(k_p+k_s))$	k_ROOHRO	KR02N03*0.8727		KR02N03*0.1273	0,temp,cair)+0.8727*alpha_AN(4, 2.0.0.0.temp.cair))	AN(4,2,0,0,0,temp,cair)))*0.8727 KRO2NO*(0.1273*alpha_AN(4,1,0,0,	KRO2NO*(1(0.1273*alpha_AN(4,1, 0,0,0,temp,cair)+0.8727*alpha_	rate coefficient
Sander et al. (2019)	Rickard and Pascoe (2009)	Sander et al. $(2019)$	Rickard and Pascoe (2009),	Rickard and Pascoe (2009)	Sander et al. $(2019)$	Rickard and Pascoe (2009),	Sander et al. $(2019)^*$	Sander et al. $(2019)^*$	Sander et al. $(2019)$	Rickard and Pascoe (2009)	Sander et al. (2019)	Rickard and Pascoe $(2009)$ ,	Rickard and Pascoe (2009)	Rickard and Pascoe (2009), Sander et al. (2019)		Atkinson (2003)	Atkinson (2003)	Sander et al. $(2019)$	Sander et al. $(2019)$	Sander et al. $(2019)$	Rickard and Pascoe (2009), Sander et al. (2019)	Sander et al. (2019)	Rickard and Pascoe (2009).		Rickard and Pascoe (2009)*	Rickard and Pascoe (2009), Sander et al. (2019)	reference

Z	reaction IC4H9( IC4H91	reaction $IC_4H_9OOH + OH \rightarrow IPRCHO + OH + H_2O$ $IC_4H9NO3 + OH \rightarrow IPRCHO + NO_2 + H_2O$	rate coefficient k_s*f_s00H+2.*k_s+k_t*f_pCH20H k_s*f_0N02+2.*k_p+k_t*f_CH20N02	reference Sander et al. (2019)* Sander et al. (2019)*
$\begin{array}{c} \text{MVK} + \text{O}_3 \rightarrow \text{S7 MM} \\ + .1392 \text{ OH} + .3219 \text{ O} \\ + .04680 \text{ CO} + .07280 \\ \text{CO}_2 + .026 \text{ HCHO} + \\ \text{.02402 H}_2 \text{ O}_2 + .00718 \end{array}$	$\begin{array}{l} \text{MVK} + \ O_3 \rightarrow 37 \ \text{MGLYOM} \\ + \ .1392 \ \text{OH} + \ .3219 \ \text{CH}_2 \text{OO} \\ + \ .04680 \ \text{CO} + \ .07280 \ \text{CH}_3 \text{C} \\ \text{CO}_2 + \ .026 \ \text{HCHO} + \ .026 \ \text{J} \\ \text{.02402} \ \text{H}_2 \text{O}_2 + \ .00718 \ \text{CH}_3 \text{C} \\ \end{array}$	3LYOX + .5481 CO + .1392 HO ₂ 3LYOX + .5481 CO + .1392 HO ₂ 3H ₂ OO + .13 HCHO + .04680 OH CH ₃ C(O) + .026 CH ₃ CHO + .026 .026 HO ₂ + .02402 MGLYOX + CH ₃ COCO ₂ H	8.5E-16*EXP(-1520./temp)	Sander et al. (2019)
	$MVK + OH \rightarrow LHMVKABO2$		2.6E-12*EXP(610./temp)	Sander et al. (2019), Atkinson et al. $(2006)^*$
	$\rm MEK + OH \rightarrow \rm LMEKO2 + H_2O$		1.5E-12*EXP(-90./temp)	Atkinson et al. $(2006)$ , Sander et al. $(2019)^*$
	$LMEKO2 + HO_2 \rightarrow LMEKOOH$		k_R02_H02(temp,4)	Sander et al. $(2019)$
TrGCN LMEKO2 + NO $\rightarrow$ .62 CH ₃ CHO + .62 CH ₃ C(O) + .38 HCHO + .38 CO ₂ + .38 HOCH ₂ CH ₂ O ₂ + NO ₂	$LMEKO2 + NO \rightarrow .62 CH_3CHO$ $HCHO + .38 CO_2 + .38 HOCH_2CI$	$+ .62 \text{ CH}_3\text{C}(\text{O}) + .38$ $\text{H}_2\text{O}_2 + \text{NO}_2$	<pre>KRO2NO*(1(.62*alpha_AN(4,2,1, 0,0,temp,cair)+.38*alpha_AN(4,1, 0,1,0,temp,cair)))</pre>	Sander et al. $(2019)^*$
TrGCN $LMEKO2 + NO \rightarrow LMEKNO3$	$LMEKO2 + NO \rightarrow LMEKNO3$		<pre>KRO2NO*(.62*alpha_AN(4,2,1,0,0, temp.cair)+.38*alpha_AN(4,1,0,1, 0,temp.cair))</pre>	Sander et al. (2019)
TrGC $LMEKOOH + OH \rightarrow LMEKO2 + H_2O$	$LMEKOOH + OH \rightarrow LMEKO2 + H_{2}$	20	k_ROOHRO	Sander et al. (2019)
$LMEKOOH + OH \rightarrow .$ + .38 HOCH ₂ CH ₂ O ₂ -	$\label{eq:linear} \begin{split} \text{LMEKOOH} + \text{OH} \rightarrow .62 \text{ BIACET} + \\ \text{H}.38 \text{ HOCH}_2\text{CH}_2\text{O}_2 + \text{H}_2\text{O} + \text{OH} \end{split}$	.38 HCHO + .38 CO ₂	(.62*k_t*f_t00H*f_CO+.38*k_s*f_ s00H)	Sander et al. (2019)
TrGCN $LC4H9NO3 + OH \rightarrow MEK + NO_2 + H_2O$		+ H ₂ O	<pre>(k_t*f_ONO2*f_alk+k_p*f_alk+k_ s*f_CH2ONO2+k_p)*(k_s/(k_p+k_s))</pre>	Sander et al. $(2019)^*$
	$LC4H9NO3 + OH \rightarrow C_3H_7CHO +$	$NO_2 + H_2O$	(k_p+k_s*(1.f_CH2ONO2+f_ONO2) *f_alk)*(k_p/(k_p+k_s))	Sander et al. $(2019)^*$
$MPAN + OH \rightarrow CH_3$	$MPAN + OH \rightarrow CH_3COCH_2OH +$	$CO + NO_2$	3.2E-11	Orlando et al. $(2002)$
-33 + 32	$\mathrm{MPAN}  ightarrow \mathrm{MACO3} + \mathrm{NO_2}$		k_PAN_M	see note *
TrGC LMEK02 $\rightarrow$ .538 HCH0 + HOCH ₂ CH ₂ O ₂ + .079 C ₂ H ₅ O ₂ - .462 CH ₃ CH0	.538 + .0'	$\begin{array}{rrrrrrrrrrrrrrrrrrrrrrrrrrrrrrrrrrrr$	(.62*k1_R02s0R02+.38*k1_R02p0R02)	Rickard and Pascoe (2009)*
TrGC MACR + $OH \rightarrow .45$ MACO3 + .55 MACRO2	MACR + OH $\rightarrow$ .45 MACO3 + .55	MACR02	8.E-12*EXP(380./temp)	Orlando et al. (1999b), Sander et al. (2019)
TrGC MACR + $0_3 \rightarrow .5481$ CO + $.1392$ HO ₂ + $.1392$ OH + $.3219$ CH ₂ OO + $.87$ MGLYOX + $.13$ HCHO + $.13$ OH + $.065$ HCOCOCH ₂ O ₂ + $.065$ CO + $.065$ CH ₃ C(O)	$ \begin{array}{l} {\rm MACR} + {\rm O}_3 \rightarrow .5481  {\rm CO} + .139 \\ .3219  {\rm CH}_2 {\rm OO} + .87  {\rm MGLYOX} + . \\ .065  {\rm HCOCOCH}_2 {\rm O}_2 + .065  {\rm CO} + \end{array} $	1 CO + .1392 HO ₂ + .1392 OH + IGLYOX + .13 HCHO + .13 OH + 065 CO + .065 CH ₃ C(O)	1.36E-15*EXP(-2112./temp)	Sander et al. (2019)

G44045b	G44045a	G44044	č	-	β	G44042	G44041	G44040	G44039c	G44039b	G44039a	G44038		G44037b	G44037a	G44036b	Ľ		G44035	G44034	G44033	G44032	G44031c	G44031b	G44031a	G44030b	G44030a	G44029	#
TrGC	TrGC	Tree		T-GC	TrGC	THEC	TrGC	$\operatorname{Tr}GC$	TrGC	TrGC	TrGC	TrGCN		TrGCN	TrGCN	TrGC	TrGC		TrGC	TrGCN	TrGCN	TrGCN	$\operatorname{TrGC}$	$\operatorname{Tr}GC$	TrGC	$\operatorname{Tr}GC$	$\operatorname{Tr}GC$	TrGCN	labels
LHMVKABO2 + $HO_2 \rightarrow LHMVKABOOH$	$LHMVKABO2 + HO_2 \rightarrow OH + HOCH_2CHO + CH_3C(O)$	LHMVKABOZ $\rightarrow$ .024 COZH3CHO + .072 MGLYOA + .072 HO ₂ + .072 HCHO + .5280 CH ₃ C(O) + .5280 HOCH ₂ CHO + .176 BIACETOH + .2 HO12CO3C4	TIMUTTADON ON CONTROLIO I OTO MOTIVOV	$MACO3H + OH \rightarrow MACO3$	$MACO3H + OH \rightarrow CH_3COCH_3OH + CO_3 + OH$	MACO2H + OH $\rightarrow$ CH ₂ COCH ₂ OH + HO ₂ + CO ₂	$\begin{array}{rcl} \mathrm{MACRO} & \rightarrow .885 \ \mathrm{CH}_3\mathrm{COCH}_2\mathrm{OH} \ + \ .885 \ \mathrm{CO} \ + \ .115 \\ \mathrm{MGLYOX} \ + \ .115 \ \mathrm{HCHO} \ + \ \mathrm{HO}_2 \end{array}$	$MACROH + OH \rightarrow CH_3COCH_2OH + CO + HO_2$	$MACROOH + OH \rightarrow CO + MGLYOX + HO_2$	$MACROOH + OH \rightarrow CO + CH_3COCH_2OH + OH$	$MACROOH + OH \rightarrow MACRO2$	$MACRO2 + NO_3 \rightarrow MACRO + NO_2$		$MACRO2 + NO \rightarrow MACRNO3$	$MACRO2 + NO \rightarrow MACRO + NO_2$	$MACRO2 + HO_2 \rightarrow MACROOH$	$MACRO2 + HO_2 \rightarrow MACRO + OH$	.3 MACROH	MACRO2 $\rightarrow$ .7 CH ₃ COCH ₉ OH + .7 HCHO + .7 HO ₉ +	$MACO3 + NO_3 \rightarrow MACO2 + NO_2$	$MACO3 + NO_2 \rightarrow MPAN$	$MACO3 + NO \rightarrow MACO2 + NO_2$	$MACO3 + HO_2 \rightarrow MACO2H + O_3$	$MACO3 + HO_2 \rightarrow MACO3H$	$MACO3 + HO_2 \rightarrow MACO2 + OH$	$MACO3 \rightarrow MACO2H$	$MACO3 \rightarrow CH_3C(O) + HCHO + CO_2$	$MACR + NO_3 \rightarrow MACO3 + HNO_3$	reaction
k_RO2_HO2(temp,4)*(.12+.88*r_ COCH2O2 00H)	k_RO2_HO2(temp,4)*.88*r_COCH2O2_ OH	(.12*K1_KUZpUKUZ+.88*K1_KUZSUKUZ)		k BUUHBU	(k adt+k adp)*a CO2H	((k adt+k adn)*a CN2H+k CN2H)	KDEC	k_t*f_0*f_tCH20H*f_alk	(k_s*f_sOH*f_pCH2OH + k_ROHRO)	k_t*f_0*f_tCH20H*f_alk	k_ROOHRO	KRO2NO3	cair)	KRO2NO*alpha_AN(6,3,1,0,0,temp,	KRO2NO*(1alpha_AN(6,3,1,0,0,	k_R02_H02(temp,4)*r_C0CH202_00H	k_RO2_HO2(temp,4)*r_COCH2O2_OH		k1 RO2tORO2	KR02N03*1.74	k_CH3CO3_NO2	8.70E-12*EXP(290./temp)	KAPH02*r_CO3_O3	KAPHO2*r_CO3_OOH	KAPH02*r_CO3_OH	k1_R02RC03*0.1	k1_R02RC03*0.9	KNO3AL*2.0	rate coefficient
Sander et al. $(2019)$	Sander et al. (2019)	Sander et al. (2019)	(1 - 1 - 1 - 1) = (0 - 10)			Sander et al. $(2019)$	Sander et al. (2019)	Sander et al. $(2019)$	Sander et al. $(2019)$	Sander et al. $(2019)$	Sander et al. $(2019)$	Sander et al. $(2019)$	~	Sander et al. (2019)	Sander et al. $(2019)$	Sander et al. (2019)	Sander et al. $(2019)$		Rickard and Pascoe $(2009)^*$	Sander et al. (2019)	Rickard and Pascoe (2009)	Sander et al. $(2019)$	Sander et al. $(2019)$	Sander et al. $(2019)$	Sander et al. $(2019)$	Sander et al. $(2019)$	Sander et al. $(2019)$	Rickard and Pascoe (2009)	reference

#	labels	reaction	rate coefficient	reference
G44046a	TrGCN	LHMVKABO2 + NO $\rightarrow$ .12 MGLYOX + .12 HO2 + .88 HOCH ₂ CHO + .88 CH ₃ C(O) + .12 HCHO + NO ₂	<pre>KRO2ND*(1(.12*alpha_AN(6,1,0, 1,0,temp,cair)+.88*alpha_AN(6,2, 1,0,0,temp,cair)))</pre>	Sander et al. (2019)
G44046b	TrGCN	$\rm LHMVKABO2 + NO \rightarrow MVKNO3$	<pre>KRD2ND*(.12*alpha_AN(6,1,0,1,0, temp,cair)+.88*alpha_AN(6,2,1,0, 0,temp.cair))</pre>	Sander et al. $(2019)^*$
G44047	TrGCN	$\label{eq:LHMVKABO2} \begin{array}{l} {\rm LHMVKABO2} + {\rm NO}_3 \rightarrow .12 \ {\rm MGLYOX} + .12 \ {\rm HO}_2 + .88 \\ {\rm HOCH}_2 {\rm CHO} + .88 \ {\rm CH}_3 {\rm C(O)} + .12 \ {\rm HCHO} + .12 \ {\rm HO}_2 + \\ {\rm NO}_2 \end{array}$	KR02N03	Sander et al. (2019)
G44048a	TrGC	$LHMVKABOOH + OH \rightarrow LHMVKABO2$	k_ROOHRO	Sander et al. $(2019)$
G44048b	TrGC	LHMVKABOOH + OH $\rightarrow$ .12 CO2H3CHO + .88 BIACETOH + OH	(.12*k_s*f_s00H*f_pCH20H+.88*k_ t*f_t00H*f_pCH20H*f_C0)	Sander et al. (2019)
G44049a	TrGC	$CO2H3CHO + OH \rightarrow CO2H3CO3$	k_t*f_0*f_alk	Sander et al. (2019)
G44049b	TrGC	$CO2H3CHO + OH \rightarrow CH_3COCOCHO + HO_2 + H_2O$	k_t*f_CO*f_tOH*f_CHO	Sander et al. $(2019)$
G44050	TrgCN	$CO2H3CHO + NO_3 \rightarrow CO2H3CO3 + HNO_3$	KND3AL*4.0	Rickard and Pascoe (2009)
G44051	TrGC	$CO2H3CO3 \rightarrow MGLYOX + HO_2 + CO_2$	k1_R02RC03	Sander et al. $(2019)$
G44052a	TrGC		KAPHO2*r_CO3_OH	Sander et al. $(2019)$
G44052b	TrGC	$\rm CO2H3CO3 + HO_2 \rightarrow \rm CO2H3CO2H + O_3$	KAPHO2*r_CO3_O3	
G44052c	TrGC	$CO2H3CO3 + HO_2 \rightarrow CO2H3CO3H$	KAPHO2*r_CO3_OOH	
G44053	TrgCN	$CO2H3CO3 + NO \rightarrow MGLYOX + HO_2 + NO_2 + CO_2$	KAPNO	Sander et al. $(2019)$
G44054	TrGCN		KR02N03*1.74	
G44055a	TrGC	$CO2H3CO3H + OH \rightarrow CO2H3CO3$	k_ROOHRO	
G44055b	TrGC	*	(k_t*f_C02H*f_C0*f_t0H)	
G44056	TrGC		k_t*f_C02H*f_C0*f_t0H+k_C02H	Sander et al. $(2019)$
G44057a	TrGC		k_t*f_tOH*f_alk*f_CO	
G44057b	TrGC	$HO12CO3C4 + OH \rightarrow CO2H3CHO + HO_2$	k_s*f_sOH*f_alk	Sander et al. $(2019)$
G44058	TrGC	$\label{eq:MACO2} \begin{array}{l} MACO2 \rightarrow .65 \ {\rm CH}_3 + .65 \ {\rm CO} + .65 \ {\rm HCHO} + .35 \ {\rm OH} + .35 \ {\rm CH}_335 \ {\rm CH}_3 \ {\rm COH}_2 \ {\rm OZ}_2 + {\rm CO}_2 \end{array}$	KDEC	Sander et al. (2019)
G44059	TrGC	LHMVKABO2 $\rightarrow$ .88 MGLYOX + .88 HCHO + .12 HOOCH2CHO + .12 CH ₃ C(O) + OH	k_hsd	Sander et al. (2019)
G44060	TrGC	$MACR02 \rightarrow MGLYOX + HCH0 + OH$	k_hsb	Sander et al. (2019)
G44061a	TrGCN	$MVKNO3 + OH \rightarrow MGLYOX + CO_2 + HO_2 + NO_2 + H_2O$	k_s*f_s00H*f_CH20N02+k_R0HR0	Sander et al. $(2019)^*$
G44061b	TrGCN	$MVKNO3 + OH \rightarrow BIACETOH + NO_2 + H_2O$	k_t*f_ONO2*f_CO*f_pCH2OH	Sander et al. $(2019)^*$

G44087	G44086	G44085	G44084	G44083	G44082	G44081	G44080	G44079	G44078	G44077	G44076	G44075	G44074	G44073	G44072	G44071	G44070	G44069	G44068	G44067	G44066	G44065	G44064	G44063	G44062b	G44062a	#
TrGC	TrGCN	$\operatorname{Tr}GC$	TrGC	TrGCN	$\operatorname{Tr}GC$	TrGCN	$\operatorname{Tr}GC$	$\operatorname{Tr}GC$	$\operatorname{TrGC}$	TrGCN	TrGCN	$\operatorname{TrGC}$	$\operatorname{TrGC}$	$\operatorname{TrGC}$	TrGCN	$\operatorname{TrGC}$	TrGCN	$\operatorname{TrGC}$	$\operatorname{TrGC}$	TrGCN	TrGCN	$\operatorname{TrGC}$	IIGC	TrGC	TrGCN	TrGCN	labels
$MEPROPENE + OH \rightarrow IBUTOLBO2$	LMEKNO3 + OH $\rightarrow$ .62 MGLYOX + .62 HCHO + .62 HO ₂ + .62 NO ₂ + .38 CH ₂ C(O) + .38 NO ₃ CH2CHO	$CH_3COCHCO + OH \rightarrow CO + MGLYOX + HO_2$	$\rm HCOCCH_3CO + OH \rightarrow CO + MGLYOX + HO_2$	$\label{eq:hcoco2} \begin{split} \mathrm{HC0CO_2CH_3CHO} + \mathrm{NO}_3 \rightarrow \mathrm{MGLYOX} + \mathrm{CO} + \mathrm{HO}_2 + \\ \mathrm{NO}_2 \end{split}$	$\begin{array}{l} \mathrm{HCOCO_2CH_3CHO}+\mathrm{HO_2}\rightarrow\mathrm{MGLYOX}+\mathrm{CO}+\mathrm{HO_2}+\\ \mathrm{OH} \end{array}$	$\label{eq:holocol} \begin{array}{l} \mathrm{HCOCO_2CH_3CHO}+\mathrm{NO}\rightarrow\mathrm{MGLYOX}+\mathrm{CO}+\mathrm{HO}_2+\\ \mathrm{NO}_2 \end{array}$	$HCOCO_2CH_3CHO \rightarrow MGLYOX + CO + HO_2$	$CH_3COCHO_2CHO \rightarrow CH_3C(O) + GLYOX$	$CH_3COCHO_2CHO + HO_2 \rightarrow CH_3C(O) + GLYOX + OH$	$\rm CH_3COCHO_2CHO + NO_3 \rightarrow CH_3C(O) + GLYOX + NO_2$	$CH_3COCHO_2CHO + NO \rightarrow CH_3C(O) + GLYOX + NO_2$	$HCOCCH_3CHOOH \rightarrow HCOCO_2CH_3CHO + OH$	$CH_3COOHCHCHO \rightarrow CH_3COCHO_2CHO + OH$	$EZCHOCCH3CHO2 \rightarrow HCOCO_2CH_3CHO$	$EZCHOCCH3CHO2 + NO_3 \rightarrow HCOCO_2CH_3CHO + NO_2$	$EZCHOCCH3CHO2 + HO_2 \rightarrow HCOCCH_3CHOOH$	$EZCHOCCH3CHO2 + NO \rightarrow HCOCO_2CH_3CHO + NO_2$	$EZCHOCCH3CHO2 \rightarrow HCOCCH_3CO + OH$	$EZCH3CO2CHCHO \rightarrow CH_3COCHO_2CHO$	$EZCH3CO2CHCHO + NO_3 \rightarrow CH_3COCHO_2CHO + NO_2$	$EZCH3CO2CHCHO + NO \rightarrow CH_3COCHO_2CHO + NO_2$	$EZCH3CO2CHCHO + HO_2 \rightarrow CH_3COOHCHCHO$	$10 \text{ GLYOX} + .18 \text{ CO} + .09 \text{ HO}_2 + \text{ OH}$	MACRO2 $\rightarrow$ CH ₃ COCH ₂ OH + OH + CO	$MACRNO3 + OH \rightarrow MGLYOX + CO + NO_2 + H_2O$	$\begin{array}{l} \mathrm{MACRNO3} + \mathrm{OH} \rightarrow \mathrm{CH}_3\mathrm{COCH}_2\mathrm{OH} + \mathrm{CO}_2 + \mathrm{NO}_2 + \\ \mathrm{H}_2\mathrm{O} \end{array}$	reaction
9.4E-12*EXP(505./temp)	.62*(k_p*(f_CO+f_CH2ONO2)) +.38*(k_s*f_CH2ONO2*f_CO)	7.6E-11*a_COCH3	1E-10*a_CHO	KRO2NO3	k_RO2_HO2(temp,4)	KRO2NO	k1_RO2tORO2	k1_R02s0R02	k_R02_H02(temp,4)	KRO2NO3	KRO2NO	k_hydec	k_hydec	k1_R02p0R02	KRO2NO3	k_R02_H02(temp,4)	KRO2NO	k_15hs24vynal	k1_R02s0R02	KRO2NO3	KR02N0	k_R02_H02(temp,4)	k_ibnsz4vynai	k_14hsal	k_ROHRO+k_s*f_sOOH*f_CH2ONO2	k_t*f_0*f_CH2ONO2	rate coefficient
Atkinson et al. (2006)	Sander et al. $(2019)^*$	Hatakeyama et al. (1985), Sander et al. (2019)*	Hatakeyama et al. (1985), Sander et al. (2019)	Sander et al. (2019)	Sander et al. $(2019)^*$	Sander et al. $(2019)^*$	Sander et al. $(2019)$	Sander et al. $(2019)$	Sander et al. $(2019)^*$	Sander et al. $(2019)$		Sander et al. $(2019)$	Sander et al. $(2019)$	Sander et al. $(2019)$		Sander et al. $(2019)$	Sander et al. $(2019)^*$	Sander et al. $(2019)$	Sander et al. $(2019)$	Sander et al. $(2019)$	Sander et al. $(2019)^*$	Sander et al. $(2019)$	Sander et al. (2019)	Sander et al. $(2019)$	Sander et al. $(2019)^*$	Sander et al. $(2019)^*$	reference

<pre>15*EXP(-1630./temp)*0.33 15*EXP(-1630./temp)*0.67 13 22tORO2 C+HO2(temp,4)*r_COCH202_00H CHO2(temp,4)*r_COCH202_0H COCH202_0H COCH202_0H COCH202_0H COCH202_0H*f_pCH20H COCH202_0H*f_pCH20H COCH202_00H*f_pCH20H C_S00H*f_pCH20H C_S000P+f_pCH20H COCH202_00H COCH202_0H COCH202_0H CO*(1-alpha_AN(5,2,0,0,0,temp, cair)) C*alpha_AN(5,2,0,0,0,temp, cair)) C*alpha_AN(5,2,0,0,0,temp, cair)) </pre>	#	labels	reaction	rate coefficient	reference
$ \begin{array}{llllllllllllllllllllllllllllllllllll$	G44088a	TrGC		2.7E-15*EXP(-1630./temp)*0.33	Atkinson et al. (2006), Sander et al. (2019)
$ \begin{array}{llllllllllllllllllllllllllllllllllll$	G44088b	TrGC	$MEPROPENE + O_3 \rightarrow CH_3COCH_2O_2 + OH + HCHO$	2.7E-15*EXP(-1630./temp)*0.67	Atkinson et al. (2006), Sander et al. (2019)
$ \begin{array}{llllllllllllllllllllllllllllllllllll$	G44089	TrGCN		3.4E-13	Atkinson et al. $(2006)$ , Sander et al. $(2019)^*$
$ \begin{array}{llllllllllllllllllllllllllllllllllll$	G44090	TrGC	$IBUTOLB02 \rightarrow CH_3COCH_3 + HCHO + HO_2$	k1_R02t0R02	Sander et al. (2019)
$ \begin{array}{llllllllllllllllllllllllllllllllllll$	G44091a	TrGC	$IBUTOLBO2 + HO_2 \rightarrow IBUTOLBOOH$	k_R02_H02(temp,4)*r_C0CH202_00H	Sander et al. (2019)
$ \begin{array}{llllllllllllllllllllllllllllllllllll$	G44091b	TrGC	$\texttt{TOLB02} + \texttt{H02} \rightarrow \texttt{CH}_3\texttt{COCH}_3 + \texttt{HCH0} + \texttt{H02}$	k_R02_H02(temp,4)*r_C0CH202_0H	Sander et al. (2019)
$ \begin{array}{llllllllllllllllllllllllllllllllllll$	G44092a	TrGCN	$\label{eq:relation} \begin{split} \mathrm{IBUTOLBO2} + \mathrm{NO} &\rightarrow \mathrm{CH}_3\mathrm{COCH}_3 + \mathrm{HCHO} + \mathrm{HO}_2 + \\ \mathrm{NO}_2 \end{split}$	<pre>KR02NO*(1alpha_AN(5,3,0,0,0, temp,cair))</pre>	Sander et al. (2019)
$ \begin{array}{llllllllllllllllllllllllllllllllllll$	G44092b	TrGCN		<pre>KRO2NO*alpha_AN(5,3,0,0,0,temp, cair)</pre>	Sander et al. (2019)
TrGCIBUTOLBOOH + OH $\rightarrow$ IBUTOLBO2k_ROOHROTrGCIBUTOLBOOH + OH $\rightarrow$ CH3COCH3 + HCHO + HO2k_s*f_sooh*f_pCH2OHTrGCIBUTOLBOOH + OH $\rightarrow$ CH3COCH3 + HCHO + HO2k_s*t_sooh*f_pCH2OHTrGCIBUTOLBNO3 + OH $\rightarrow$ CH3COCH3 + HCHO + HO2 +3.*k_pNO3NO3BUT1ENE + O3 $\rightarrow$ HCHO + .5 C2H5CHO + .5 H2O2 +3.*k_pTrGCBUT1ENE + O3 $\rightarrow$ HCHO + .5 C2H5CHO + .5 H2O2 +3.35E-15*EXP(-1745./temp)*.57TrGCBUT1ENE + O3 $\rightarrow$ C2H5CHO + CH2O0*3.35E-15*EXP(-1745./temp)*.57TrGCBUT1ENE + NO3 $\rightarrow$ C2H5CHO + HCHO + NO23.35E-15*EXP(-1745./temp)*.43TrGCBUT1ENE + NO3 $\rightarrow$ C2H5CHO + HCHO + NO23.25E-13*EXP(-1745./temp)*.43TrGCLBUT1ENE + NO3 $\rightarrow$ C2H5CHO + HCHO + NO23.25E-13*EXP(-1745./temp)*.43TrGCLBUT1ENO2 $\rightarrow$ C2H5CHO + HCHO + NO23.25E-13*EXP(-1745./temp)*.67TrGCLBUT1ENO2 $\rightarrow$ C2H5CHO + HCHO + NO23.25E-13*EXP(-1745./temp)*.63TrGCLBUT1ENO2 $\rightarrow$ C2H5CHO + HCHO + NO2k_RO2_HO2(temp, 4)*r_COCH2O2_OHTrGCLBUT1ENO2 $\rightarrow$ C2H5CHO + HCHO + HO2 $\rightarrow$ k_RO2_HO2(temp, 4)*r_COCH2O2_OHTrGCLBUT1ENO2 $\rightarrow$ C2H5CHO + HCHO + HO2 $\rightarrow$ k_RO2_HO2(temp, 4)*r_COCH2O2_OHTrGCLBUT1ENO2 $\rightarrow$ C2H5CHO + HCHO + HO2 $\rightarrow$ k_RO2_HO2(temp, 4)*r_COCH2O2_OHTrGCLBUT1ENO2 $\rightarrow$ NO $\rightarrow$ LBUT1ENO3temp. cair))TrGCNLBUT1ENO2 $\rightarrow$ NO $\rightarrow$ LBUT1ENNO3temp. cair))	G44093	TrGCN	$\label{eq:charge} \begin{split} \mathrm{IBUTOLBO2} + \mathrm{NO}_3 \rightarrow \mathrm{CH}_3\mathrm{COCH}_3 + \mathrm{HCHO} + \mathrm{HO}_2 + \\ \mathrm{NO}_2 \end{split}$	KRO2NO3	Sander et al. (2019)
$ \begin{array}{llllllllllllllllllllllllllllllllllll$	G44094a	TrGC		k_ROOHRO	Sander et al. $(2019)$
TrGCNIBUTOLBN03 + OH $\rightarrow$ CH3COCH3 + HCHO + HO2 + 3.*k_p3.*k_pTrGCBUTIENE + OH $\rightarrow$ LBUT1ENO26.6E-12*EXP(465./temp)*.57TrGCBUT1ENE + O3 $\rightarrow$ HCHO + .5 C2H5CHO + .5 H2O2 + 3.35E-15*EXP(-1745./temp)*.57TrGCBUT1ENE + O3 $\rightarrow$ C2H5CHO + CH2OO*3.35E-15*EXP(-1745./temp)*.57TrGCBUT1ENE + O3 $\rightarrow$ C2H5CHO + HCHO + NO23.35E-15*EXP(-1745./temp)*.57TrGCBUT1ENE + NO3 $\rightarrow$ C2H5CHO + HCHO + NO23.35E-15*EXP(-950./temp)*.43TrGCBUT1ENE + NO3 $\rightarrow$ C2H5CHO + HCHO + NO23.25E-13*EXP(-950./temp)*.43TrGCLBUT1ENO2 $\rightarrow$ HO2HCHO + HO2k1_RO250R02TrGCLBUT1ENO2 $\rightarrow$ C2H5CHO + HCHO + HO2k1_RO22000HTrGCLBUT1ENO2 $\rightarrow$ HO2 $\rightarrow$ C2H5CHO + HCHO + HO2k1_RO2000000000000000000000000000000000000	G44094b	TrGC		k_s*f_s00H*f_pCH20H	Sander et al. (2019)
TrGCBUT1ENE + OH $\rightarrow$ LBUT1ENO26.6E-12*EXP(465./temp)*.57TrGCBUT1ENE + O3 $\rightarrow$ HCHO + .5 $C_2H_5CHO + .5 H_2O_2 +$ 3.35E-15*EXP(-1745./temp)*.57TrGCBUT1ENE + O3 $\rightarrow$ C2H5CHO + CH2O0*3.35E-15*EXP(-1745./temp)*.43TrGCBUT1ENE + NO3 $\rightarrow$ C2H5CHO + HCHO + NO23.35E-15*EXP(-1745./temp)*.43TrGCBUT1ENE + NO3 $\rightarrow$ C2H5CHO + HCHO + NO23.35E-15*EXP(-1745./temp)*.43TrGCLBUT1ENE + NO3 $\rightarrow$ C2H5CHO + HCHO + NO23.35E-15*EXP(-1745./temp)*.43TrGCLBUT1ENE + NO3 $\rightarrow$ C2H5CHO + HCHO + NO2k1.R0250R02TrGCLBUT1ENO2 $\rightarrow$ C2H5CHO + HCHO + HO2k2.13*EXP(-950./temp)TrGCLBUT1ENO2 $\rightarrow$ C2H5CHO + HCHO + HO2k2.R02.H02(temp, 4)*r.C0CH202_0HTrGCLBUT1ENO2 $\rightarrow$ C2H5CHO + HCHO + HO2k2.R02.H02(temp, 4)*r.C0CH202_0HTrGCLBUT1ENO2 $\rightarrow$ C2H5CHO + HCHO + HO2k2.R02.H02(temp, 4)*r.C0CH202_0HTrGCLBUT1ENO2 $\rightarrow$ C2H5CHO + HCHO + HO2k2.R02.N0*(1-alpha_AN(5,2,0,0,0,temp), temp, cair))TrGCLBUT1ENO2 $\rightarrow$ NO $\rightarrow$ LBUT1ENNO3KR02N0*(1alpha_AN(5,2,0,0,0,temp), temp, cair))	G44095	TrGCN	TOLBNO3 + OH	3.*k_p	Sander et al. (2019)
TrGCBUT1ENE + $O_3 \rightarrow HCHO + .5 C_2H_5CHO + .5 H_2O_2 + 3.35E-15*EXP(-1745./temp)*.57TrGC.5 CH_3CHO + .5 CO + .5 HO_2TrGCBUT1ENE + O_3 \rightarrow C_2H_5CHO + CH_2OO^*3.35E-15*EXP(-1745./temp)*.43TrGCBUT1ENE + NO_3 \rightarrow C_2H_5CHO + HCHO + NO_23.25E-15*EXP(-950./temp)*.43TrGCBUT1ENE + NO_3 \rightarrow C_2H_5CHO + HCHO + NO_23.25E-13*EXP(-950./temp)*.43TrGCLBUT1ENO2 \rightarrow C_2H_5CHO + HCHO + HO_2K_1 _ RO2SORO2TrGCLBUT1ENO2 \rightarrow C_2H_5CHO + HCHO + HO_2k_1_RO2SORO2TrGCLBUT1ENO2 + HO_2 \rightarrow LBUT1ENOOHTrGCLBUT1ENO2 + HO_2 \rightarrow C_2H_5CHO + HCHO + HO_2 + K_RO2_HO2(temp, 4)*r_COCH2O2_OHTrGCLBUT1ENO2 + HO_2 \rightarrow C_2H_5CHO + HCHO + HO_2 + NO_2 + K_RO2_HO2(temp, 4)*r_COCH2O2_OHTrGCLBUT1ENO2 + NO \rightarrow C_2H_5CHO + HCHO + HO_2 + NO_2 + KRO2NO*(1-alpha_AN(5, 2, 0, 0, 0, 0, 0, 0, 0, 0, 0, 0, 0, 0, 0,$	G44096	TrGC	BUT1ENE + OH $\rightarrow$ LBUT1ENO2	6.6E-12*EXP(465./temp)	Atkinson et al. $(2006)^*$
TrGCBUT1ENE + $O_3 \rightarrow C_2H_5CHO + CH_2OO^*$ $3.35E-15*EXP(-1745./temp)*.43$ TrGCNBUT1ENE + $NO_3 \rightarrow C_2H_5CHO + HCHO + NO_2$ $3.2E-13*EXP(-950./temp)$ TrGCLBUT1ENO2 $\rightarrow C_2H_5CHO + HCHO + HO_2$ $k_1 _ RO2.GRO2$ TrGCLBUT1ENO2 $\rightarrow HO_2 \rightarrow LBUT1ENOOH$ $k_1 _ RO2.HO2(temp, 4)*rCOCH202.00H$ TrGCLBUT1ENO2 $+ HO_2 \rightarrow C_2H_5CHO + HCHO + HO_2 + k_RO2.HO2(temp, 4)*rCOCH202.00H$ TrGCLBUT1ENO2 $+ HO_2 \rightarrow C_2H_5CHO + HCHO + HO_2 + k_RO2.HO2(temp, 4)*rCOCH202.00H$ TrGCLBUT1ENO2 $+ HO_2 \rightarrow C_2H_5CHO + HCHO + HO_2 + NO_2 + k_RO2.HO2(temp, 4)*rCOCH202.00H$ TrGCLBUT1ENO2 $+ NO \rightarrow C_2H_5CHO + HCHO + HO_2 + NO_2 + k_RO2.HO2(temp, 4)*rCOCH202.00H$ TrGCLBUT1ENO2 $+ NO \rightarrow C_2H_5CHO + HCHO + HO_2 + NO_2 + k_RO2.HO2(temp, 4)*rCOCH202.00H$ TrGCLBUT1ENO2 $+ NO \rightarrow C_2H_5CHO + HCHO + HO_2 + NO_2 + k_RO2.HO2(temp, 4)*rCOCH202.00H$ TrGCNLBUT1ENO2 $+ NO \rightarrow C_2H_5CHO + HCHO + HO_2 + NO_2 + k_RO2.HO2(temp, 4)*rCOCH202.00H$ TrGCNLBUT1ENO2 $+ NO \rightarrow C_2H_5CHO + HCHO + HO_2 + NO_2 + k_RO2.HO2(temp, 4)*rCOCH202.00H$ TrGCNLBUT1ENO2 $+ NO \rightarrow C_2H_5CHO + HCHO + HO_2 + NO_2 + k_RO2.HO2(temp, 4)*rCOCH202.00H$ TrGCNLBUT1ENO2 $+ NO \rightarrow C_2H_5CHO + HCHO + HO_2 + NO_2 + k_RO2.HO2(temp, 4)*rCOCH202.00H$	G44097a	TrGC	BUT1ENE + $0_3 \rightarrow$ HCHO + .5 $C_2H_5CHO$ + .5 $H_2O_2$ + .5 $CH_3CHO$ + .5 $CO$ + .5 $HO_2$	3.35E-15*EXP(-1745./temp)*.57	Atkinson et al. $(2006)$ , Sander et al. $(2019)^*$
TrGCNBUT1ENE + NO3 $\rightarrow$ C2H5CHO + HCHO + NO23.2E-13*EXP(-950./temp)TrGCLBUT1ENO2 $\rightarrow$ C2H5CHO + HCHO + HO2k1_R02s0R02TrGCLBUT1ENO2 $\rightarrow$ HO2 $\rightarrow$ LBUT1ENOOHk_R02_H02(temp, 4)*r_C0CH202_00HTrGCLBUT1ENO2 + HO2 $\rightarrow$ C2H5CHO + HCHO + HO2 + K_R02_H02(temp, 4)*r_C0CH202_0HTrGCLBUT1ENO2 + HO2 $\rightarrow$ C2H5CHO + HCHO + HO2 + K_R02_H02(temp, 4)*r_C0CH202_0HTrGCLBUT1ENO2 + NO $\rightarrow$ C2H5CHO + HCHO + HO2 + NO2TrGCNLBUT1ENO2 + NO $\rightarrow$ C2H5CHO + HCHO + HO2 + NO2TrGCNLBUT1ENO2 + NO $\rightarrow$ C2H5CHO + HCHO + HO2 + NO2TrGCNLBUT1ENO2 + NO $\rightarrow$ C2H5CHO + HCHO + HO2 + NO2TrGCNLBUT1ENO2 + NO $\rightarrow$ C2H5CHO + HCHO + HO2 + NO2TrGCNLBUT1ENO2 + NO $\rightarrow$ C2H5CHO + HCHO + HO2 + NO2TrGCNLBUT1ENO2 + NO $\rightarrow$ C2H5CHO + HCHO + HO2 + NO2TrGCNLBUT1ENO2 + NO $\rightarrow$ C2H5CHO + HCHO + HO2 + NO2TrGCNLBUT1ENO2 + NO $\rightarrow$ LBUT1ENNO3TrGCNLBUT1ENO2 + NO $\rightarrow$ LBUT1ENNO3TrGCNLBUT1ENO2 + NO $\rightarrow$ LBUT1ENNO3	G44097b	TrGC	BUT1ENE + $O_3 \rightarrow C_2H_5CHO + CH_2OO^*$	3.35E-15*EXP(-1745./temp)*.43	Atkinson et al. $(2006)$ , Sander et al. $(2019)^*$
$ \begin{array}{llllllllllllllllllllllllllllllllllll$	G44098	TrgCN	BUT1ENE + NO ₃ $\rightarrow$ C ₂ H ₅ CHO + HCHO + NO ₂	3.2E-13*EXP(-950./temp)	Atkinson et al. $(2006)$ , Sander et al. $(2019)^*$
TrGCLBUTIENO2 + HO2 $\rightarrow$ LBUTIENOOHk_R02-H02(temp, 4)*r_C0CH202_00HTrGCLBUTIENO2 + HO2 $\rightarrow$ C2H5CHO + HCHO + HO2 + Kk_R02-H02(temp, 4)*r_C0CH202_0HOHOHNLBUTIENO2 + NO $\rightarrow$ C2H5CHO + HCHO + HO2 + NO2kR02.H02(temp, 4)*r_C0CH202_0HTrGCNLBUTIENO2 + NO $\rightarrow$ C2H5CHO + HCHO + HO2 + NO2kR02.NO*(1-alpha_AN(5, 2, 0, 0, 0, 0, 0, 0, 0, 0, 0, 0, 0, 0, 0,	G44099	TrGC	$LBUTIENO2 \rightarrow C_2H_5CHO + HCHO + HO_2$	k1_R02s0R02	Sander et al. (2019)
$\label{eq:TrGC} \begin{array}{ccc} LBUTIENO2 + HO_2 \rightarrow C_2H_5CHO + HCHO + HO_2 + k_RO2_HO2(temp,4)*r_C0CH202_OH\\ OH\\ TrGCN & LBUTIENO2 + NO \rightarrow C_2H_5CHO + HCHO + HO_2 + NO_2 & KR02N0*(1-alpha_AN(5,2,0,0,0,0,0,0,0,0,0,0,0,0,0,0,0,0,0,0,$	G44100a	TrGC	LBUT1ENO2 + $HO_2 \rightarrow LBUT1ENOOH$	k_R02_H02(temp,4)*r_C0CH202_00H	Sander et al. (2019)
$\label{eq:TrGCN} \begin{array}{cc} \text{LBUTIENO2} + \text{NO} \rightarrow \text{C}_2\text{H}_5\text{CHO} + \text{HCHO} + \text{HO}_2 + \text{NO}_2 & KRO2NO*(1alpha_AN(5,2,0,0,0,0,0,0,0,0,0,0,0,0,0,0,0,0,0,0,$	G44100b	TrGC	$UT1ENO2 + HO_2$	k_R02_H02(temp,4)*r_C0CH202_0H	Sander et al. (2019)
TrGCN LBUT1ENO2 + NO $\rightarrow$ LBUT1ENNO3 KRO2ND*alpha_AN(5,2,0,0,0,temp, 0,0,0,temp, 0,0,0,0,temp, 0,0,0,0,0,temp, 0,0,0,0,0,0,0,0,0,0,0,0,0,0,0,0,0,0,0	G44101a	TrGCN		<pre>KRO2NO*(1alpha_AN(5,2,0,0,0, temp,cair))</pre>	Sander et al. (2019)
	G44101b		$\rm LBUT1ENO2 + \rm NO \rightarrow \rm LBUT1ENNO3$	<pre>KRO2NO*alpha_AN(5,2,0,0,0,temp, cair)</pre>	Sander et al. (2019)

G44121a	G44120	G44119	G44118	G44117	G44116	G44115c	G44115b	G44115a	G44114	G44110D		G44113a	G44112b	G44112a	G44111		G44110		G44109	G44108		G44107		0 1 1 1 0 0	G44106	G44105	G44104	G44103b	G44103a	G44102	#
TrGC	TrGC	TrGCN	TrGC	TrGC	TrGCN	TrGC	TrGC	TrGC	TrGCN	IFGCIN	E-CON	TrGCN	TrGC	TrGC	$\mathbf{TrGC}$		TrGCN		$\operatorname{TrGC}$	TrGC		TrGCN				Trac	TrGCN	TrGC	TrGC	IFGCIN	labels
$IPRCO3 + HO_2 \rightarrow PERIBUACID$	$IPRCO3 \rightarrow iC_3H_7O_2 + CO_2$	$IPRCHO + NO_3 \rightarrow IPRCO3 + HNO_3$	$IPRCHO + OH \rightarrow IPRCO3 + H_2O$	$BUT2OLO + OH \rightarrow BIACET + HO_2$	$BUT2OLNO3 + OH \rightarrow LMEKNO3 + HO_2$	$BUT2OLOOH + OH \rightarrow BUT2OLO + OH$	$BUT2OLOOH + OH \rightarrow LMEKOOH + HO_2$	$BUT2OLOOH + OH \rightarrow BUT2OLO2$	$BUT2OLO2 + NO_3 \rightarrow 2 CH_3CHO + HO_2 + NO_2$	$\frac{1}{2} O T Z O T O Z + W O \rightarrow B O T Z O T O O S$		$BUT2OLO2 + NO \rightarrow 2 CH_3CHO + HO_2 + NO_2$	$BUT2OLO2 + HO_2 \rightarrow 2 CH_3CHO + HO_2 + OH$	$BUT20L02 + HO_2 \rightarrow BUT20L00H$	$BUT2OLO2 \rightarrow C_2H_5CHO + HCHO + HO_2$		TBUT2ENE + NO ₃ $\rightarrow$ 2 CH ₃ CHO + NO ₂	.50 OH + .50 HCOCH ₂ O ₂ + .05 CH2CO + .09 CH ₃ OH + .09 CO + .2 CH ₄ + .2 CO ₂	TBUT2ENE + $O_3 \rightarrow CH_3CHO + .16$ CH3CHOHOOH +	TBUT2ENE + OH $\rightarrow$ BUT2OLO2		CBUT2ENE + $NO_3 \rightarrow 2 CH_3CHO + NO_2$	$.09 \text{ CO} + .2 \text{ CH}_4 + .2 \text{ CO}_9$	$\leq 0$ OH $\pm \leq 0$ HCOCH ² O ⁵ $\pm 0$ U2 CH3CO $\pm 00$ CH ² OH $\pm 1$	CRUTTENE $\pm$ $O_{n} \rightarrow$ CH ₀ CHO $\pm$ 16 CH3CHOHOOH $\pm$	CRUT2ENE $\pm$ OH $\rightarrow$ BUT201.02	$LBUT1ENNO3 + OH \rightarrow C_2H_5CHO + CO + HO_2 + NO_2$	$LBUT1ENOOH + OH \rightarrow C_2H_5CO_3 + HCHO + HO_2$	$LBUT1ENOOH + OH \rightarrow LBUT1ENO2$	$\begin{array}{c} \text{LBUITENUZ} + \text{NO}_3 \rightarrow \text{C}_2\text{H}_5\text{CHO} + \text{HCHO} + \text{HO}_2 + \\ \text{NO}_2 \end{array}$	reaction
KAPH02*r_CO3_OOH	k1_R02RC03	1.67E-12*EXP(-1460./temp)	6.8E-12*EXP(410./temp)	k_t*f_tOH*f_CO	k_t*f_tOH*f_CH2ONO2	k_t*f_t00H*f_pCH20H	k_t*f_tOH*f_pCH2OH	k_ROOHRO	KRO2NO3	ιτηστηστάτη τη τ	temp, cair))	KRO2NO*(1alpha_AN(5,2,0,0,0,	k_RO2_HO2(temp,4)*r_COCH2O2_OH	k_R02_H02(temp,4)*r_C0CH202_00H	k1_R02sORO2	+1.28E-14*EXP(570./temp)	1.78E-12*EXP(-530./temp)	-	6.6E-15*EXP(-1060./temp)	1.0E-11*EXP(553./temp)		3.5E-13			$3.0 \pm 15 \pm 5 \times 10^{-0.05}$	1.1E-11*EXP(485./t.emp)	k_s*f_sOH*f_CH2ONO2	k_t*f_t00H*f_pCH20H	k_ROOHRO	KKUZNU3	rate coefficient
Rickard and Pascoe (2009), Sander et al. (2019)	Rickard and Pascoe (2009)	Atkinson et al. (2006)	Atkinson et al. $(2006)$	Sander et al. $(2019)$	Sander et al. $(2019)$	Sander et al. $(2019)$	Sander et al. $(2019)$	Sander et al. $(2019)$	Sander et al. $(2019)$	Samer et al. (ZUIS)	G	Sander et al. $(2019)$	Sander et al. $(2019)$	Sander et al. $(2019)$	Sander et al. $(2019)$	et al. $(2019)^*$	Atkinson et al. (2006), Sander	et al. (2019)	Atkinson et al. (2006), Sander	Atkinson et al. $(2006)$	et al. $(2019)^*$	Atkinson et al. (2006), Sander	Co cm. (2010)	(2000), $(2010)$	Atkinson et al (2006) Sander	Atkinson et al. $(2006)$	Sander et al. $(2019)^*$	Sander et al. $(2019)^*$	Sander et al. $(2019)$	Sander et al. (2019)	reference

#	labels	reaction	rate coefficient	reference
G44121b	TrGC	$\mathrm{IPRCO3} + \mathrm{HO}_2 \rightarrow \mathrm{iC}_3\mathrm{H}_7\mathrm{O}_2 + \mathrm{CO}_2 + \mathrm{OH}$	KAPHO2*(1r_CO3_OOH)	Rickard and Pascoe (2009),
				Sander et al. $(2019)$
G44122	TrGCN	$\mathrm{IPRCO3} + \mathrm{NO}_2  o \mathrm{PIPN}$	k_CH3CD3_ND2	Rickard and Pascoe (2009)
G44123	TrGCN	$IPRCO3 + NO \rightarrow iC_3H_7O_2 + CO_2 + NO_2$	KAPNO	Rickard and Pascoe (2009)
G44124a	TrGC	$PERIBUACID + OH \rightarrow IPRCO3 + H_2O$	k_ROOHRO	Rickard and Pascoe (2009)
G44124b	TrGC	$PERIBUACID + OH \rightarrow CH_3COCH_3 + H_2O + CO_2$	k_s*f_C02H	Sander et al. $(2019)^*$
G44125	TrGCN	$\text{PIPN} \rightarrow \text{IPRCO3} + \text{NO}_2$	k_PAN_M	Rickard and Pascoe (2009)
G44126	TrGCN	$PIPN + OH \rightarrow CH_3COCH_3 + CO_2 + NO_2$	k_s*f_cpan	Sander et al. $(2019)^*$
G44127	TrGC	MPROPENOL + $OH \rightarrow HCOOH + OH + CH_3COCH_3$	k_CH2CH0H_0H_HC00H	Sander et al. (2019), So et al. (2014)*
G44128	TrGC	MPROPENOL + HCOOH $\rightarrow$ IPRCHO + HCOOH	k_CH2CH0H_HC00H	Sander et al. $(2019)$ , da Silva $(2010)^*$
G44129	TrGC	$IPRCHO + HCOOH \rightarrow MPROPENOL + HCOOH$	k_ALD_HCOOH	Sander et al. $(2019)$ , da Silva $(2010)^*$
G44130	TrGC	BUTENOL + $OH \rightarrow HCOOH + OH + C_2H_5CHO$	к_сн2снон_он_нсоон	Sander et al. (2019), So et al. (2014)*
G44131	TrGC	BUTENOL + HCOOH $\rightarrow C_3H_7CHO + HCOOH$	k_CH2CH0H_HC00H	Sander et al. (2019), da Silva $(2010)^*$
G44132	TrGC	$C_3H_7CHO + HCOOH \rightarrow BUTENOL + HCOOH$	k_ALD_HCOOH	Sander et al. (2019), da Silva (2010)*
G44133	TrGC	$HVMK + OH \rightarrow HCOOH + OH + MGLYOX$	8.8E-11	Sander et al. (2019), So et al. (2014), Messaadia et al. (2015)*
G44134	TrGC	$HVMK + HCOOH \rightarrow CO2C3CHO + HCOOH$	k_CH2CH0H_HC00H	Sander et al. (2019), da Silva (2010)*
G44135	TrGC	$CO2C3CHO + HCOOH \rightarrow HVMK + HCOOH$	k_ALD_HCOOH	Sander et al. $(2019)$ , da Silva $(2010)^*$
G44136	TrGC	$HMAC + OH \rightarrow HCOOH + OH + MGLYOX$	8.8E-11	Sander et al. (2019), So et al. (2014), Messaadia et al. (2015)*
G44137	TrGC	HMAC + HCOOH → IBUTDIAL + HCOOH	k_CH2CH0H_HC00H	Sander et al. $(2019)$ , da Silva $(2010)^*$
G44138	TrGC	$IBUTDIAL + HCOOH \rightarrow HMAC + HCOOH$	k_ALD_HCOOH	Sander et al. $(2019)$ , da Silva $(2010)^*$
G44139 G44140	TrGC TrGCN	$\begin{array}{c} \text{CO2C3CHO} + \text{OH} \rightarrow \text{CH}_3\text{COCH}_2\text{O}_2 + \text{CO}_2 + \text{H}_2\text{O} \\ \text{CO2C3CHO} + \text{NO}_3 \rightarrow \text{CH}_3\text{COCH}_2\text{O}_2 + \text{CO}_2 + \text{HNO}_3 \end{array}$	k_t*f_0*f_alk+k_s*f_CHD*f_CD KNO3AL*4.0	Sander et al. (2019)* Sander et al. (2019)*

G44224b	G44224a	G44223	G44222	G44221	G44220	G44219	G44218	G44217	G44216	G44215b	G44215a	G44214	G44213	G44212	G44211	G44210	G44209	G44208	G44207	G44206	G44205	G44204	G44203b	G44203a	G44202	G44201	G44200	G44142	G44141	#
TrG TerC	<b>TrGTerC</b>	TrGTerC	TrGTerCN	TrGTerC	TrGTerCN	TrGTerCN	TrGTerC	TrGTerCN	TrGTerCN	TrGTerC	TrGTerC	TrGTerC	TrGTerCN	TrGTerC	TrGTerC	TrGTerCN	TrGTerC	TrGTerC	TrGTerC	TrGTerC	TrGTerCN	TrGTerC	TrGTerC	TrGTerC	TrG TerCN	TrGTerC	TrGTerC	TrGCN	$\operatorname{Tr}GC$	labels
$IPRHOCO3 + HO_2 \rightarrow IPRHOCO2H + O_3$	$\mathrm{IPRHOCO3} + \mathrm{HO}_2 \rightarrow \mathrm{CH}_3\mathrm{COCH}_3 + \mathrm{CO}_2 + \mathrm{HO}_2 + \mathrm{OH}_2$	$IBUTALOH + OH \rightarrow IPRHOCO3$	$CH_3COCOCHO + NO_3 \rightarrow CH_3C(O) + 2 CO + HNO_3$	$CH_3COCOCHO + OH \rightarrow CH_3C(O) + 2 CO$	$C312COPAN + OH \rightarrow HCOCOCHO + CO + NO_2$	$C312COPAN \rightarrow C312COCO3 + NO_2$	$C312COCO3H + OH \rightarrow C312COCO3$	$C312COCO3 + NO \rightarrow HCOCOCH_2O_2 + CO_2 + NO_2$	$C312COCO3 + NO_2 \rightarrow C312COPAN$	$C312COCO3 + HO_2 \rightarrow HCOCOCH_2O_2 + CO_2 + OH$	$C312COCO3 + HO_2 \rightarrow C312COCO3H$	$C312COCO3 \rightarrow HCOCOCH_2O_2 + CO_2$	$C4CODIAL + NO_3 \rightarrow C312COCO3 + HNO_3$	$C4CODIAL + OH \rightarrow C312COCO3$	$C413COOOH + OH \rightarrow CHOC3COO2$	$CHOC3COO2 + NO \rightarrow HCOCH2CO3 + HCHO + NO_2$	$CHOC3COO2 + HO_2 \rightarrow C413COOOH$	$CHOC3COO2 \rightarrow HCOCH2CO3 + HCHO$	$C4400H + OH \rightarrow C4402$	$C4402 \rightarrow HCOCH2CHO + CO_2 + HO_2$	$C4402 + NO \rightarrow HCOCH2CHO + CO_2 + HO_2 + NO_2$	$C4402 + HO_2 \rightarrow C4400H$	$CH_3COCOCH_2OOH + OH \rightarrow CH_3COCOCH_2O_2$	$CH_3COCOCH_2OOH + OH \rightarrow CH_3COCOCHO + OH$	$CH_3COCOCH_2O_2 + NO \rightarrow CH_3C(O) + HCHO + CO + NO_2$	$CH_3COCOCH_2O_2 + HO_2 \rightarrow CH_3COCOCH_2OOH$	$CH_3COCOCH_2O_2 \rightarrow CH_3C(O) + HCHO + CO$	$\label{eq:charge} \begin{split} \text{IBUTDIAL} + \text{NO}_3 &\to \text{CH}_3\text{CHO} + \text{CO} + \text{HO}_2 + \text{CO}_2 + \\ \text{HNO}_3 \end{split}$	$\begin{array}{l} \text{IBUTDIAL} + \text{OH} \rightarrow \text{CH}_3\text{CHO} + \text{CO} + \text{HO}_2 + \text{CO}_2 + \\ \text{H}_2\text{O} \end{array}$	reaction
KAPHO2*r_CO3_O3	KAPHO2*r_CO3_OH	1.4E-11	KNO3AL*4.0	8.4E-13*EXP(830./temp)	1.27E-11	k_PAN_M	1.63E-11	KAPNO	k_CH3CO3_NO2	KAPH02*(1r_CO3_00H)	KAPH02*r_CO3_OOH	k1_R02RC03	2.*KNO3AL*4.0	3.39E-11	8.33E-11	KRO2NO	k_R02_H02(temp,4)	k1_R02p0R02	7.46E-11	k1_R02s0R02	KRO2NO	k_R02_H02(temp,4)	k_ROOHRO	k_s*f_CO*f_sOOH	KRO2NO	k_RO2_HO2(temp,4)	k1_R02p0R02	2.*KNO3AL*4.0	2.*k_t*f_0*f_alk+k_t*f_CH0*f_CH0	rate coefficient
Rickard and Pascoe (2009), Sander et al. (2019)	Rickard and Pascoe (2009), Sander et al. (2019)	Rickard and Pascoe (2009)	Rickard and Pascoe (2009)	Sander et al. $(2019)^*$	Rickard and Pascoe (2009)	Rickard and Pascoe (2009)	Rickard and Pascoe (2009)	Rickard and Pascoe (2009)	Rickard and Pascoe (2009)	Rickard and Pascoe (2009)	Rickard and Pascoe (2009)	Rickard and Pascoe (2009)	Rickard and Pascoe (2009)	Rickard and Pascoe (2009)	Rickard and Pascoe (2009)	Rickard and Pascoe $(2009)^*$	Rickard and Pascoe (2009)	Rickard and Pascoe (2009)	Rickard and Pascoe (2009)	Rickard and Pascoe (2009)	Rickard and Pascoe $(2009)^*$	Rickard and Pascoe (2009)	Rickard and Pascoe (2009)	Rickard and Pascoe $(2009)^*$	Rickard and Pascoe (2009)*	Rickard and Pascoe (2009)	Rickard and Pascoe (2009)	Sander et al. $(2019)^*$	Sander et al. $(2019)^*$	reference

#	labels	reaction	rate coefficient	reference
G44224c	TrGTerC	IPRHOCO3 + $HO_2 \rightarrow IPRHOCO3H$	KAPHO2*r_CO3_OOH	Rickard and Pascoe (2009),
				Sander et al. $(2019)$
G44225	TrGTerCN	$IPRHOCO3 + NO \rightarrow CH_3COCH_3 + CO_2 + HO_2 + NO_2$	KAPNO	Rickard and Pascoe (2009)
G44226	TrGTerCN	$IPRHOCO3 + NO_2 \rightarrow C4PAN5$	k_CH3CO3_NO2	Rickard and Pascoe (2009)
G44227	TrGTerCN	$IPRHOCO3 + NO_3 \rightarrow CH_3COCH_3 + CO_2 + HO_2 + NO_2$	KR02N03*1.74	Rickard and Pascoe (2009)
G44228a	TrGTerC	$IPRHOCO3 \rightarrow CH_3COCH_3 + CO_2 + HO_2$	k1_R02RC03*0.7	Rickard and Pascoe (2009)
G44228b	TrGTerC	IPRHOCO3 $\rightarrow$ IPRHOCO2H	k1_R02RC03*0.3	Rickard and Pascoe (2009)
G44229	TrGTerC	$IPRHOC02H + OH \rightarrow CH_3COCH_3 + CO_2 + HO_2 + H_2O$	1.72E-12	Rickard and Pascoe (2009)
G44230	TrGTerC	$OH + IPRHOCO3H \rightarrow IPRHOCO3$	4.80E-12	Rickard and Pascoe (2009)
G44231	TrGTerCN	$C4PAN5 \rightarrow IPRHOCO3 + NO_2$	k_PAN_M	Rickard and Pascoe (2009)
G44232	TrGTerCN	$C4PAN5 + OH \rightarrow CH_3COCH_3 + CO + NO_2$	4.75E-13	Rickard and Pascoe (2009)
G44233a	$\operatorname{TrGTerC}$	$\rm MB000 \rightarrow \rm IPRHOC02H$	1.60E-17*C(ind_H20)*(0.08+0.15)	Rickard and Pascoe (2009),
G44233b	$\operatorname{TrGTerC}$	$MB000 \rightarrow IBUTALOH + H_2O_2$	1.60E-17*C(ind_H20)*0.77	Rickard and Pascoe (2009),
				Sander et al. $(2019)$
G44234	TrGTerC	$MB000 + C0 \rightarrow IBUTALOH + CO_2$	1.20E-15	Rickard and Pascoe (2009)
G44235	TrGTerCN	$MBOOO + NO \rightarrow IBUTALOH + NO_2$	1.00E-14	Rickard and Pascoe (2009)
G44236	TrGTerCN	$MB000 + NO_2 \rightarrow IBUTALOH + NO_3$	1.00E-15	Rickard and Pascoe (2009)
G44400	TrGAroC	MALANHY + OH $\rightarrow$ MALANHYO2	1.4E-12	Rickard and Pascoe (2009)
G44401a	TrGAroC	MALDIALOOH + OH $\rightarrow$ HOCOC4DIAL + OH	1.22E-10	Rickard and Pascoe (2009)
G44401b	TrGAroC		k_ROOHRO	Rickard and Pascoe (2009)
G44402	TrGAroCN	$NC4DC02H + OH \rightarrow MALANHY + NO_2$	k_ROOHRO	Rickard and Pascoe $(2009)^*$
G44403	TrGAroC	$\text{CO14O3CO2H} + \text{OH} \rightarrow \text{HCOCH}_2\text{O}_2 + 2 \text{ CO}_2$	2.19E-11	Rickard and Pascoe (2009)
G44404	TrGAroC	$BZFUOOH + OH \rightarrow BZFUO2$	3.68E-11	Rickard and Pascoe (2009)
G44405	TrGAroC	$HOCOC4DIAL + OH \rightarrow CO2C4DIAL + HO_2$	3.67E-11	Rickard and Pascoe (2009)
G44406a	TrGAroC	MALDIALCO3 + $HO_2 \rightarrow MALDALCO2H + O_3$	KAPH02*r_C03_03	Rickard and Pascoe (2009)
G44406b	TrGAroC	MALDIALCO3 + $HO_2 \rightarrow MALDALCO3H$	KAPHO2*r_CO3_OOH	Rickard and Pascoe (2009)
G44406c	TrGAroC	MALDIALCO3 + HO ₂ $\rightarrow$ .6 MALANHY + HO ₂ + .4 GLYOX + .4 CO + .4 CO ₂ + OH	KAPHO2*r_CO3_OH	Rickard and Pascoe $(2009)^*$
G44407	TrGAroCN	MALDIALCO3 + NO $\rightarrow$ .6 MALANHY + HO ₂ + .4 GIYOX + 4 CO + 4 CO ₂ + NO ₂	KAPNO	Rickard and Pascoe $(2009)^*$
007772		MATDIALCOD - NO - MATDIALDAN	1. MU2MO2 NO2	Didmid and Decore (9000)
G44408	TLGAFOUN	$MALDIALCO3 + NO_2 \rightarrow MALDIALFAN$	K_CH3CU3_NU2	Rickard and Pascoe (2009)
G44409	TLGAroCN	MALDIALCO3 + NO ₃ $\rightarrow$ .6 MALANHY + HO ₂ + .4 CIVOV + A CO + A CO + NO	KRUZNU3*1.74	Kickard and Pascoe (2009) [*]
		GLIUA + .4 CU + .4 CU2 + .4 UU2		

# G44410	labels TrGAroC	reaction MALDIALCO3 $\rightarrow$ .6 MALANHY + HO ₂ + .4 GLYOX + .4 CO + .4 CO ₂	rate k1_F	rate coefficient k1_R02RCO3
G44411	TrGAroCN	$BZFUONE + NO_3 \rightarrow NBZFUO2$	3.00E-13	
G44412	TrGAroC	$\begin{array}{rrrrrrrrrrrrrrrrrrrrrrrrrrrrrrrrrrrr$	2.20E-19	
G44413	TrGAroC	$BZFUONE + OH \rightarrow BZFUO2$	4.45E - 11	
G44414 G44415	TrGAroCN	$NBZFUOOH + OH \rightarrow NBZFUO2$ $MALDALCO3H + OH \rightarrow MALDIALCO3$	6.18E-12 4 00E-11	
G44416	TrGAroC	$EPXDLCO2H + OH \rightarrow C3DIALO2 + CO_2$	2.31E-11	
G44417a	TrGAroC	$EPXDLCO3 + HO_2 \rightarrow C3DIALO2 + CO_2 + OH$	KAPHO2*r_CO3_OH	_C03_0H
G44417b	TrGAroC	$EPXDLCO3 + HO_2 \rightarrow EPXDLCO2H + O_3$	KAPHO2*	KAPH02*r_C03_03
G44417c	TrGAroC	$EPXDLCO3 + HO_2 \rightarrow EPXDLCO3H$	KAPH02*	KAPH02*r_CO3_OOH
G44418	TrGAroCN	$EPXDLCO3 + NO \rightarrow C3DIALO2 + CO_2 + NO_2$	KAPNO	
G44419	TrGAroCN	EPXDLCO3 + NO ₂ $\rightarrow$ EPXDLPAN EPXDLCO3 + NO ₂ $\rightarrow$ C3DIALO3 + CO ₂ + NO ₂	k_CH3CO3_NO2	3_NO2
G44421	TrGAroC	$EPXDLCO3 \rightarrow C3DIALO2 + CO_2$	k1_R02RC03	1003
G44422	TrGAroC	$MALNHYOHCO + OH \rightarrow CO + CO + CO + CO_2 + HO_2$	5.68E-12	
G44423	TrGAroCN	$MALDIAL + NO_3 \rightarrow MALDIALCO3 + HNO_3$	2.*KNO3AL*2.0	L*2.0
G44424	TrGAroC	$ \begin{array}{l} {\rm MALDIAL} + {\rm O}_3 \rightarrow 1.0675 \ {\rm GLYOX} + .125 \ {\rm HCHO} + .1125 \\ {\rm HCOCO}_2 {\rm H} + .0675 \ {\rm H}_2 {\rm O}_2 \ + .82 \ {\rm HO}_2 \ + .57 \ {\rm OH} \ + \ 1.265 \\ {\rm CO} \ + .25 \ {\rm CO}_2 \end{array} $	2.00E-18	
G44425	TrGAroC	$\begin{array}{rrrrrrrrrrrrrrrrrrrrrrrrrrrrrrrrrrrr$	5.20E-11	
G44426	TrGAroC	$MALANHYOOH + OH \rightarrow MALNHYOHCO + OH$	4.66E-11	
G44427	TrGAroCN	$MALDIALPAN + OH \rightarrow GLYOX + CO + CO + NO_2$	3.70E-11	
G44428	TrGAroCN	MALDIALPAN $\rightarrow$ MALDIALCO3 + NO ₂	k_PAN_M	
G44429a	TrGAroC	MALANHYO2 + $HO_2 \rightarrow MALANHYOOH$	k_RO2_H OH-r_CI	k_R02_H02(temp,4)*(1r_C0CH202_ OH-r_CH0HCH202_OH)
G44429b	TrGAroC	$MALANHYO2 + HO_2 \rightarrow HCOCOHCO3 + CO_2 + OH$	k_RO2_I r_CHOH(	k_R02_H02(temp,4)*(r_COCH202_OH+ r_CH0HCH202_OH)
G44430 G44431	TrGAroCN TrGAroCN	$MALANHYO2 + NO \rightarrow HCOCOHCO3 + CO_2 + NO_2$ $MALANHYO2 + NO_3 \rightarrow HCOCOHCO3 + CO_2 + NO_2$	KRO2NO KRO2NO3	u
G44432	TrGAroC	$MALANHYO2 \rightarrow HCOCOHCO3 + CO_2$	k1_R02s0R02	JRO2
G44433	TrGAroC	$EPXDLCO3H + OH \rightarrow EPXDLCO3$	2.62E-11	

#	labels	reaction	rate coefficient	reference
G44434	TrGAroC	$CO2C4DIAL + OH \rightarrow CO + CO + CO + CO + HO_2$	2.45E-11	Rickard and Pascoe (2009)
G44435a	TrGAroCN	$NBZFUO2 + HO_2 \rightarrow NBZFUOOH$	k_R02_H02(temp,4)*(1r_C0CH202_	Rickard and Pascoe $(2009)$ ,
G44435D	TLGAroCIN	NEZFUOZ + HU ₂ $\rightarrow$ .5 UU14U3CHU + .5 NU ₂ + .5 NEZFUONE + .5 HO ₂ + OH	k_ku2_hu2(temp,4)*r_cucH2u2_uH	Kickard and Pascoe (2009), Sander et al. (2019)
G44436	TrGAroCN	NBZFU02 + NO $\rightarrow$ .5 CO1403CHO + .5 NO ₂ + .5 NBZFUONE + .5 HO ₂ + NO ₃	KRO2NO	Rickard and Pascoe $(2009)^*$
G44437	TrGAroCN	NBZFUO2 + NO ₃ $\rightarrow$ .5 CO1403CHO + .5 NO ₂ + .5 NBZFUONE + .5 HO ₂ + NO ₂	KRO2NO3	Rickard and Pascoe $(2009)^*$
G44438	TrGAroCN	NBZFUO2 $\rightarrow$ .5 C01403CHO + .5 NO ₂ + .5 NBZFUONE + .5 HO ₂	k1_R02s0R02	Rickard and Pascoe $(2009)^*$
G44439	TrGAroC	MALDALCO2H + OH $\rightarrow$ .6 MALANHY + HO ₂ + .4 GLYOX + .4 CO + .4 CO ₂	3.70E-11	Rickard and Pascoe $(2009)^*$
G44440	TrGAroCN	$EPXC4DIAL + NO_3 \rightarrow EPXDLCO3 + HNO_3$	2.*KND3AL*4.0	Rickard and Pascoe (2009)
G44441	TrGAroC	$EPXC4DIAL + OH \rightarrow EPXDLCO3$	4.32E-11	Rickard and Pascoe $(2009)$
G44442a	$\operatorname{TrGAroC}$	$MECOACETO2 + HO_2 \rightarrow MECOACEOOH$	k_R02_H02(temp,4)*(1r_C0CH202_ 0H)	Rickard and Pascoe (2009), Sander et al. (2019)
G44442b	$\operatorname{TrGAroC}$	$\label{eq:MECOACETO2} \begin{split} \mathrm{MECOACETO2} + \mathrm{HO}_2 \rightarrow \mathrm{CH}_3\mathrm{C}(\mathrm{O})\mathrm{OO} + \mathrm{HCHO} + \mathrm{CO}_2 \\ + \mathrm{OH} \end{split}$	k_R02_H02(temp,4)*r_C0CH202_0H	Rickard and Pascoe (2009), Sander et al. (2019)
G44443	TrGAroCN	$\label{eq:metric} \begin{split} \text{MECOACETO2} + \text{NO} &\rightarrow \text{CH}_3\text{C}(\text{O})\text{OO} + \text{HCHO} + \text{CO}_2 \\ &+ \text{NO}_2 \end{split}$	KR02N0	Rickard and Pascoe $(2009)^*$
G44444	TrGAroCN	$\label{eq:metric} \begin{split} \text{MECOACETO2} + \text{NO}_3 \rightarrow \text{CH}_3\text{C}(0)\text{OO} + \text{HCHO} + \text{CO}_2 \\ + \text{NO}_2 \end{split}$	KR02N03	Rickard and Pascoe $(2009)^*$
G44445	TrGAroC	$MECOACETO2 \rightarrow CH_3C(0)OO + HCHO + CO_2$	k1_R02p0R02	Rickard and Pascoe $(2009)^*$
G44446	TrGAroCN	$\begin{array}{c} \text{CO1403CHO} + \text{NO}_3 \rightarrow \text{CO} + \text{HCOCH}_2\text{O}_2 + \text{CO}_2 + \\ \text{HNO}_3 \end{array}$	KND3AL*8.0	Rickard and Pascoe (2009)
G44447	TrGAroC	$\rm C01403CHO + OH \rightarrow \rm CO + HCOCH_2O_2 + CO_2$	3.44E-11	Rickard and Pascoe (2009)
G44448	TrGAroCN	NBZFUONE + OH $\rightarrow$ BZFUCO + NO ₂	1.16E-12	Rickard and Pascoe (2009)
G44449a	$\operatorname{TrGAroC}$	$BZFUO2 + HO_2 \rightarrow BZFUOOH$	k_R02_H02(temp,4)*(1r_C0CH202_ 0H-r_CH0HCH202_0H)	Rickard and Pascoe (2009), Sander et al. (2019)
G44449b	$\operatorname{TrGAroC}$	$\mathrm{BZFUO2} + \mathrm{HO_2} \rightarrow \mathrm{CO1403CHO} + \mathrm{HO_2} + \mathrm{OH}$	k_R02_H02(temp,4)*(r_C0CH202_0H+ r_CH0HCH202_0H)	Rickard and Pascoe (2009), Sander et al. (2019)
G44450	TrGAroCN	$BZFUO2 + NO \rightarrow CO1403CHO + HO_2 + NO_2$	KRO2NO	Rickard and Pascoe $(2009)^*$
G44451 G44452	TrGAroCN TrGAroC	BZFU02 + N0 ₃ → CO1403CH0 + H0 ₂ + N0 ₂ BZFU02 → CO1403CH0 + H0 ₂	KRO2NO3 k1_RO2sORO2	Rickard and Pascoe (2009)* Rickard and Pascoe (2009)*

G45010a	G45009b	G45009a	G45008	G45007		G45006	G45005	G45004b	G45004a	G45003b	G45003a	G45002	G45001		G45000	G44462	G44461	G44460	G44459	G44458	G44457	G44456b	G44456a	G44453	#
$\operatorname{Tr}GC$	TrGC	TrGC	TrGC	TrGC	2	TrGC	IrGC	Trucc	TrGC	$\operatorname{Tr}GC$	TrGC	TrGCN	TrGC		$\operatorname{Tr}GC$	TrGAroC	TrGAroCN	<b>TrGAroCN</b>	TrGAroC	TrGAroCN	TrGAroCN	TrGAroC	TrGAroC	TrGAroC	labels
LDISOPACO2 $\rightarrow$ C100HC302C40D	$LISOPACO2 \rightarrow LZCODC23DBCOOH + HO_2$	$LISOPACO2 \rightarrow C10DC202C400H$	$ISOPDO2 \rightarrow LISOPCD + O_2$	$LDISOPACO_2 \rightarrow LISOPCD + O_2$		$ISOPBO2 \rightarrow LISOPAB + O_2$	LISOPACOZ $\rightarrow$ LISOPAB + $O_2$	LISOPCD + $O_2 \rightarrow ISOPDO2$	$LISOPCD + O_2 \rightarrow LDISOPACO2$	$LISOPAB + O_2 \rightarrow ISOPBO2$	$LISOPAB + O_2 \rightarrow LISOPACO2$	$C_5H_8 + NO_3 \rightarrow NISOPO2$	$\rm C_5H_8$ + OH $\rightarrow$ .63 LISOPAB + .30 LISOPCD + .07 LISOPEFO2	$\begin{split} & \text{MVK} + .7085 \text{ HCHO} + .11 \text{ CH}_2\text{OU} + .1275 \text{ C}_3\text{H}_6 + .1575 \\ & \text{CH}_3\text{C}(\text{O}) + .0510 \text{ CH}_3 + .2625 \text{ HO}_2 + .27 \text{ OH} + .09482 \\ & \text{H}_2\text{O}_2 + .255 \text{ CO}_2 + .522 \text{ CO} + .07182 \text{ HCHO} + .03618 \\ & \text{HCOCH}_2\text{O}_2 + .01782 \text{ CO} + 0.05408 \text{ LCARBON} \end{split}$	$C_5H_8 + O_3 \rightarrow .3508 \text{ MACR} + .01518 \text{ MACO2H} + .2440$	$MECOACEOOH + OH \rightarrow MECOACETO2$	$EPXDLPAN \rightarrow EPXDLCO3 + NO_2$	$EPXDLPAN + OH \rightarrow HCOCOCHO + CO + NO_2$	$MALDIALO2 \rightarrow GLYOX + GLYOX + HO_2$	$\begin{array}{l} \text{MALDIALO2} + \text{NO}_3 \rightarrow \text{GLYOX} + \text{GLYOX} + \text{HO}_2 + \\ \text{NO}_2 \end{array}$	$MALDIALO2 + NO \rightarrow GLYOX + GLYOX + HO_2 + NO_2$	$MALDIALO2 + HO_2 \rightarrow GLYOX + GLYOX + HO_2 + OH$	$MALDIALO2 + HO_2 \rightarrow MALDIALOOH$	$BZFUCO + OH \rightarrow CO14O3CHO + HO_2$	reaction
k_16hsz41 * 2./3.*(1f_HPAL)	k_16hsz14 * (2./3.*f_HPAL + 1./3.)	k_16hsz14 * 2./3.*(1f_HPAL)	5.0E14*exp(-10120./temp) +8.25E14*exp(-10220./temp)	5.65E12*exp(-8410./temp) *.42+1.4E14*exp(-9110./temp)*.58	+4.2E14*exp(-9970./temp)	3.7E14*exp(-9570./temp)	3.1±12*exp(-/900./temp)*.0+ 7.8E13*exp(-8600./temp)*.4	3.E-12	6.780E-13	3.E-12	5.530E-13	3.0E-12*EXP(-450./temp)	2.7E-11*EXP(390./temp)		1.03E-14*EXP(-1995./temp)	3.59E-12	k_PAN_M	2.29E-11	k1_R02s0R02	KRO2NO3	KRO2NO	k_RO2_HO2(temp,4)*(r_COCH2O2_OH+ r_CHOHCH2O2_OH)	k_RO2_HO2(temp,4)*(1r_COCH2O2_ OH-r_CHOHCH2O2_OH)	1.78E-11	rate coefficient
Sander et al. $(2019)$	Sander et al. $(2019)$	Sander et al. $(2019)$	Sander et al. (2019)	Sander et al. (2019)		Sander et al. $(2019)$	Sanger et al. (ZU19)	Sander et al. $(2019)$	Sander et al. $(2019)$	Sander et al. $(2019)$	Sander et al. $(2019)$	Atkinson et al. $(2006)$	Atkinson et al. (2006), Sander et al. (2019)	et al. (2019)	Atkinson et al. (2006), Sander	Rickard and Pascoe (2009)	Rickard and Pascoe $(2009)^*$	Rickard and Pascoe (2009)	Rickard and Pascoe $(2009)^*$	Rickard and Pascoe (2009)*	Rickard and Pascoe $(2009)^*$	Rickard and Pascoe (2009)	Rickard and Pascoe (2009)	Rickard and Pascoe (2009)	reference

G45010b		TOWNTOT	TOUC COCINICITI	relerence
	TrGC	$LDISOPACO2 \rightarrow LZCODC23DBCOOH + HO_2$	k_16hsz41 * (2./3.*f_HPAL + 1./3.)	Sander et al. (2019)
G45011	TrGC	LISOPACO2 $\rightarrow$ .9 LISOPACO + .1 ISOPAOH	k1_R02LIS0PAC02	Rickard and Pascoe (2009), Sander et al. (2019)
G45012	TrGC	$LISOPACO2 + HO_2 \rightarrow LISOPACOOH$	$k_RO2_HO2(temp, 5)$	Rickard and Pascoe (2009)
G45013a	TrGCN	$LISOPACO2 + NO \rightarrow LISOPACO + NO_2$	KRO2NO*(1alpha_AN(6,1,0,0,0,	Lockwood et al. (2010), Paulot
			temp,cair))	et al. (2009a), Sander et al. (2019)
G45013b	TrGCN	$LISOPACO2 + NO \rightarrow LISOPACNO3$	KRO2NO*alpha_AN(6,1,0,0,0,temp,	Lockwood et al. (2010), Paulot
			cair)	et al. (2009a), Sander et al. (2019)
G45014	TrGCN	$LISOPACO2 + NO_3 \rightarrow LISOPACO + NO_2$	KR02N03	Rickard and Pascoe (2009)
G45015	TrGC	LDISOPACO2 → .9 LISOPACO + .1 ISOPAOH	k1_R02LISOPAC02	Rickard and Pascoe (2009), Sander et al. (2019)
G45016	TrGC	$LDISOPACO2 + HO_2 \rightarrow LISOPACOOH$	$k_RO2_HO2(temp, 5)$	Rickard and Pascoe (2009)
G45017a	TrGCN	$LDISOPACO2 + NO \rightarrow LISOPACO + NO_2$	KRO2NO*(1alpha_AN(6,1,0,0,0,	Lockwood et al. (2010), Paulot
			temp,cair))	et al. (2009a), Sander et al. (2019)
G45017b	TrGCN	$LDISOPACO2 + NO \rightarrow LISOPACNO3$	KRO2NO*alpha_AN(6,1,0,0,0,temp,	Lockwood et al. (2010), Paulot
			cair)	et al. (2009a), Sander et al. (2019)
G45018	TrGCN	$LDISOPACO2 + NO_3 \rightarrow LISOPACO + NO_2$	KR02N03	Rickard and Pascoe (2009)
G45019a	TrGC	$LISOPACOOH + OH \rightarrow LISOPACO2$	k_ROOHRO	Sander et al. (2019)
G45019b	TrGC	$LISOPACOOH + OH \rightarrow LZCODC23DBCOOH + HO_2$	k_s*f_ally1*f_s0H	Sander et al. (2019)
G45019c	TrGC	$LISOPACOOH + OH \rightarrow LHC4ACCHO + OH$	(k_s*f_sOOH*f_allyl+ k_ROHRO)	Sander et al. (2019)
G45019d	TrGC	$LISOPACOOH + OH \rightarrow LIEPOX + OH$	(k_adt+k_ads)*a_CH20H*a_CH200H	Sander et al. $(2019)^*$
G45020	TrGC	$ISOPAOH + OH \rightarrow LHC4ACCHO + HO_2$	(k_adt+k_ads)*a_CH2OH*a_CH2OH+k_ s*f_sOH*f_allyl+k_ROHRO	Sander et al. (2019)
G45021	TrGCN	$LISOPACNO3 + OH \rightarrow LISOPACNO3O2$	(k_adt+k_ads)*a_CH20N02*a_CH20H	Sander et al. $(2019)^*$
G45022	TrGC	$\mathrm{ISOPB02} \rightarrow .8 \ \mathrm{MVK} + .8 \ \mathrm{HCH0} + .8 \ \mathrm{HO}_2 + .2 \ \mathrm{ISOPB0H}$	k1_R02IS0PB02	Rickard and Pascoe (2009)
G45023a	TrGC	$ISOPBO2 + HO_2 \rightarrow ISOPBOOH$	k_R02_H02(temp,5)*(1r_ CHOHCH202_OH)	Sander et al. (2019)
G45023b	TrGC	$ISOPB02 + HO_2 \rightarrow MVK + HCHO + HO_2 + OH$	k_R02_H02(temp,5)*r_CH0HCH202_0H	Sander et al. $(2019)$
G45024a	TrGCN	$\rm ISOPBO2 + \rm NO \rightarrow \rm MVK + \rm HCHO + \rm HO_2 + \rm NO_2$	KRO2NO*(1alpha_AN(6,3,0,0,0, temp.cair))	Lockwood et al. (2010), Sander et al (2010)

#	labels	reaction	rate coefficient	reference
G45024b	TrGCN	$ISOPBO2 + NO \rightarrow ISOPBNO3$	<pre>KRO2NO*alpha_AN(6,3,0,0,0,temp, cair)</pre>	Lockwood et al. (2010), Sander et al. (2019)
G45025	TrGCN	$\label{eq:source} \begin{split} \mathrm{ISOPBO2} + \mathrm{NO}_3 &\to \mathrm{MVK} + .75 \ \mathrm{HCHO} + .75 \ \mathrm{HO}_2 + .25 \\ \mathrm{CH}_3 + \mathrm{NO}_2 \end{split}$	KRO2NO3	Rickard and Pascoe (2009)
G45026a	TrGC	ISOPBOOH + OH $\rightarrow$ LIEPOX + OH	(k_ads+k_adp)*a_CH200H	Paulot et al. (2009b), Sander et al. (2019)
G45026b	TrGC	$ISOPBOOH + OH \rightarrow ISOPBO2$	k_ROOHRO	Sander et al. (2019)
G45026c	TrGC	$ISOPBOOH + OH \rightarrow MGLYOX + HOCH_2CHO$	k_ROHRO+k_s*f_alk*f_sOH	Sander et al. $(2019)$
G45027	TrGC	$\begin{split} & \text{ISOPBOOH} + \text{O}_3 \rightarrow .1368 \text{ MACROOH} + .1368 \text{ H}_2\text{O}_2 + \\ & .2280 \text{ HO}_2 + .4332 \text{ CH}_3\text{COCH}_2\text{OH} + .2280 \text{ CO}_2 + .6384 \\ & \text{OH} + .2052 \text{ CO} + .57 \text{ HCHO} + .43 \text{ MACROOH} + .06880 \\ & \text{HO}_2 + .06880 \text{ OH} + .2709 \text{ CO} + .1591 \text{ CH}_2\text{OO} \end{split}$	1.E-17	Sander et al. (2019)
G45028	$\operatorname{Tr}GC$	$\label{eq:sopbound} \begin{split} \text{ISOPBOH} + \text{OH} \rightarrow \text{MVK} + .75 \text{ HCHO} + .75 \text{ HO}_2 + .25 \\ \text{CH}_3 \end{split}$	k_s*f_alk*f_sOH+(k_adp+k_ads) *a_CH2OH	Sander et al. (2019)
G45029 G45030	TrGCN TrGC	$\begin{split} & \text{ISOPBNO3} + \text{OH} \rightarrow \text{ISOPBDNO3O2} \\ & \text{ISOPDO2} \rightarrow .8 \text{ MACR} + .8 \text{ HCHO} + .8 \text{ HO}_2 + .1 \text{ HCOC5} \\ & + .1 \text{ ISOPDOH} \end{split}$	(k_adt+k_adp)*f_CH2ONO2 k1_RO2ISOPDO2	Sander et al. (2019) Rickard and Pascoe (2009)
G45031a	TrGC	$\mathrm{ISOPDO2} + \mathrm{HO}_2 \rightarrow \mathrm{ISOPDOOH}$	k_RO2_HO2(temp,5)*(1r_ CHOHCH2O2_OH)	Sander et al. (2019)
G45031b	TrGC	$ISOPDO2 + HO_2 \rightarrow MACR + HCHO + HO_2 + OH$	k_R02_H02(temp,5)*r_CH0HCH202_OH	Sander et al. (2019)
G45032a	TrGCN	$ISOPDO2 + NO \rightarrow MACR + HCHO + HO_2 + NO_2$	<pre>KRO2NO*(1alpha_AN(6,2,0,0,0, temp,cair))</pre>	Lockwood et al. (2010), Sander et al. (2019)
G45032b	TrGCN	$ISOPDO2 + NO \rightarrow ISOPDNO3$	<pre>KRO2NO*alpha_AN(6,2,0,0,0,temp, cair)</pre>	Lockwood et al. (2010), Sander et al. (2019)
G45033	TrGCN	$ISOPDO2 + NO_3 \rightarrow MACR + HCHO + HO_2 + NO_2$	KRO2NO3	Rickard and Pascoe (2009)
G45034a	TrGC	ISOPDOOH + OH $\rightarrow$ LIEPOX + OH	(k_adt+k_adp)*a_CH200H	Paulot et al. (2009b), Sander et al. (2019)
G45034b	$\operatorname{Tr}GC$	$ISOPDOOH + OH \rightarrow ISOPDO2$	k_ROOHRO	Sander et al. (2019)
G45034c	TrGC	$ISOPDOOH + OH \rightarrow HCOC5 + OH$	k_t*f_t00H*f_ally1*f_pCH20H	Sander et al. (2019)
G45034d	$\operatorname{Tr}GC$	$ISOPDOOH + OH \rightarrow CH_3COCH_2OH + GLYOX + OH$	k_s*f_pCH2OH*f_sOH	Sander et al. (2019)
G45035	$\operatorname{Tr}GC$	$\begin{split} & \text{ISOPDOOH} + \text{O}_3 \rightarrow 1.393 \text{ OH} + \text{BIACETOH} + .67 \\ & \text{HCHO} + .05280 \text{ HO}_2 + .2079 \text{ CO} + .1221 \text{ CH}_2\text{OO} \end{split}$	1.E-17	Sander et al. (2019)
G45036	TrGC	$\rm ISOPDOH + OH \rightarrow \rm HCOC5 + \rm HO_2$	2.*k_ROHRO+(k_t*f_tOH*f_allyl+k_ s*f_sOH)*f_pCH2OH+(k_adt+k_adp) *a_CH2OH	Sander et al. (2019)

ယ္သ

G45037	IGUUD	reaction	rate coefficient	reference
	TrGCN	$ISOPDNO3 + OH \rightarrow ISOPBDNO3O2$	(k_adp+k_ads)*a_CH20N02	Sander et al. $(2019)^*$
645038	TrGCN	NISOPO2 $\rightarrow$ .8 NC4CHO + .6 HO ₂ + .2 LISOPACNO3	k1_R02LIS0PAC02	Rickard and Pascoe (2009)
G45039	TrGCN	$NISOPO2 + HO_2 \rightarrow NISOPOOH$	k_R02_H02(temp,5)	Rickard and Pascoe (2009)
G45040	TrGCN	$NISOPO2 + NO \rightarrow NC4CHO + HO_2 + NO_2$	KRO2NO	Rickard and Pascoe $(2009)^*$
G45041	TrGCN	$NISOPO2 + NO_3 \rightarrow NC4CHO + HO_2 + NO_2$	KR02N03	Rickard and Pascoe (2009)
G45042	TrGCN	NISOPOOH + OH $\rightarrow$ NC4CHO + OH	1.03E-10	Rickard and Pascoe (2009)
G45043	TrGCN	$NC4CHO + OH \rightarrow LNISO3$	(k_adt+k_ads)*a_CHO*a_CH20N02	Sander et al. $(2019)^*$
G45044	TrGCN	$\begin{split} \text{NC4CHO} + \text{O}_3 &\to .27 \text{ NOA} + .027 \text{ HCOCO}_2\text{H} + .0162 \\ \text{GLYOX} + .0162 \text{ H}_2\text{O}_2 + .1458 \text{ HCOCO} + .0405 \text{ HCOOH} \\ + .0405 \text{ CO} + .8758 \text{ OH} + .365 \text{ MGLYOX} + .73 \text{ NO}_2 + .0275 \text{ HCHO} + .0025 \text{ HCOOH} \end{split}$	2.40E-17	Sander et al. (2019)
G45045	TrGCN	NC4CHO + NO ₃ $\rightarrow$ LNISO3 + HNO ₃	KNO3AL*4.25	Rickard and Pascoe (2009)
G45046	TrGCN	$LNISO3 + HO_2 \rightarrow LNISOOH$	0.5*k_R02_H02(temp,5)+0.5*KAPH02	Rickard and Pascoe (2009)
G45047	TrGCN	$\label{eq:loss} \begin{split} \text{LNISO3} + \text{NO} &\rightarrow \text{NOA} + .5 \text{ HOCHCHO} + .5 \text{ CO} + .5 \\ \text{HO}_2 + \text{NO}_2 + .5 \text{ CO}_2 \end{split}$	0.5*KAPND+0.5*KRD2ND	Rickard and Pascoe $(2009)^*$
G45048	TrGCN	$\label{eq:loss} \begin{split} \text{LNISO3} + \text{NO}_3 \rightarrow \text{NOA} + .5 \text{ HOCHCHO} + .5 \text{ CO} + .5 \\ \text{HO}_2 + \text{NO}_2 + .5 \text{ CO}_2 \end{split}$	KR02N03*1.37	Rickard and Pascoe (2009)
G45049	TrGCN	$LNISOOH + OH \rightarrow LNISO3$	2.65E-11	Rickard and Pascoe (2009)
G45050a	TrGC	$\rm LHC4ACCHO + OH \rightarrow \rm LC578O2$	(k_adtertprim+k_ads)*a_CH0*a_ CH20H	Sander et al. (2019)
G45050b	TrGC	$LHC4ACCHO + OH \rightarrow LHC4ACCO3$	k_t*f_0	Sander et al. $(2019)$
G45050c	TrGC		k_s*f_sOH*f_allyl	Sander et al. $(2019)$
G45051	TrGC	$ \begin{array}{llllllllllllllllllllllllllllllllllll$	2.40E-17	Rickard and Pascoe (2009)
G45052	TrGCN	$LHC4ACCHO + NO_3 \rightarrow LHC4ACCO3 + HNO_3$	KN03AL*4.25	Rickard and Pascoe (2009)
G45053	TrGC	LC57802 $\rightarrow$ .25 CH ₃ COCH ₂ OH + .75 MGLYOX + .25 HOCHCHO + .75 HOCH ₂ CHO + .75 HO ₂	k1_R02t0R02	Rickard and Pascoe (2009)
G45054a	TrGC	$LC57802 + HO_2 \rightarrow MGLYOX + HOCH_2CHO + OH$	k_R02_H02(temp,5)*r_C0CH202_0H	Rickard and Pascoe (2009)
G45054b	TrGC	$LC57802 + HO_2 \rightarrow LC57800H$	k_R02_H02(temp,5)*r_C0CH202_00H	Rickard and Pascoe (2009)
G45055	TrGCN	LC57802 + NO $\rightarrow$ .25 CH ₃ COCH ₂ OH + .75 MGLYOX + .25 HOCHCHO + .75 HOCH, $\rightarrow$ .76 HOCH, $\rightarrow$ .76 NO, $\rightarrow$ .00, $\rightarrow$ .26 HOCH, $\rightarrow$ .76 HOCH, $\rightarrow$ .77 HOCH, $\rightarrow$ .76 HOCH, $\rightarrow$ .77 HOCH, $\rightarrow$ .76 HOCH, $\rightarrow$ .77 HOCH, $\rightarrow$ .76 HOCH, $\rightarrow$ .77 HOCH, $\rightarrow$ .76 HOCH, $\rightarrow$	KRO2NO	Rickard and Pascoe $(2009)^*$

G45071 TrGCN	G45070b TrGC	G45070a TrGC	G45069 TrGC	G45068 TrGC	G45067 TrGC	G45066 TrGCN	G45065 TrGCN	G45064b TrGC	G45064a TrGC	G45063 TrGCN		G45061 TrGCN	G45060c TrGC	G45060b TrGC	G45060a TrGC	G45059b TrGC	G45059a TrGC	G45058b TrGC	G45058a TrGC	G45057 TrGC	G45056 TrGCN	# labels
$C5902 + NO \rightarrow CH_3COCH_2OH + HOCH2CO + NO_2$				HCOC5 + O ₃ → BIACETOH + .335 $H_2O_2$ + .67 HCHO + .2079 CO + .1221 CH ₂ OO + .05280 OH	$HCOC5 + OH \rightarrow C59O2$		$DN \qquad LC5PAN1719 \rightarrow LHC4ACCO3 + NO_2$			$ \begin{array}{l} \text{In} \qquad \text{LHC4ACCO3} + \text{NO}_3 \rightarrow .5 \text{ MACRO2} + .5 \text{ LHMVKABO2} \\ + \text{NO}_2 + \text{CO}_2 \end{array} $	LHC4ACCO3 + NO ₂ $\rightarrow$ LC5PAN1719				$\begin{array}{cccccccccccccccccccccccccccccccccccc$		$\begin{array}{l} \square \\ \square $	$\rm LC57800H + OH \rightarrow C10DC200HC40D + HO_2$				s reaction
KRO2NO	k_R02_H02(temp,5)*r_C0CH202_00H	k_R02_H02(temp,5)*r_C0CH202_OH	k1_R02tOR02	7.51E-16*EXP(-1521./temp)	3.81E-11	2.52E-11	k_PAN_M	2.88E-11	2.52E-11	KRU2NU3*1.74	k_CH3CU3_NU2	KAPNO	KAPH02*r_CO3_O3	KAPHO2*r_CO3_OOH	KAPH02*r_CO3_OH	k1_R02RC03*0.1	k1_R02RC03*0.9	k_t*f_0*f_tCH20H*f_alk+k_t*f_ t0H*f_pCH20H*f_pCH20H+k_s*f_ s0H*f_pCH20H	k_ROOHRO	k_hsb	KRO2NO3	rate coefficient
Sander et al. $(2019)^*$	Sander et al. $(2019)$	Sander et al. $(2019)$	Sander et al. $(2019)$	Sander et al. (2019)	Rickard and Pascoe (2009)	Rickard and Pascoe (2009)	Rickard and Pascoe (2009)	Rickard and Pascoe (2009)	Sander et al. (2019)	Sander et al. (2019)	Rickard and Pascoe (2009)	Sander et al. $(2019)$	Sander et al. $(2019)$	Sander et al. $(2019)$	Sander et al. (2019)	Sander et al. $(2019)$	Sander et al. (2019)	Sander et al. (2019)	Sander et al. $(2019)$	Sander et al. (2019)	Rickard and Pascoe (2009)	reference

Table 1:
: Gas
phase
reactions
$\widehat{\vdots}$
continued)

#	labels	reaction	rate coefficient	reterence
G45074	TrGC	$LIEPOX + OH \rightarrow DB1O2 + H_2O$	5.78E-11*EXP(-400./temp) *(1.52/3.+0.98*2./3.)/1.51	Paulot et al. (2009b), Bates et al. (2014), Sander et al. (2019)*
G45075	TrGC	$ISOPB02 \rightarrow MVK + HCH0 + OH$	k_hsb	Sander et al. (2019)
G45076	TrGC	$ISOPD02 \rightarrow MACR + HCH0 + OH$	k_hsd	Sander et al. $(2019)$
G45077a	TrGC	LZC0DC23DBC00H + 0H $\rightarrow$ .6 C10DC202C400H + .4 C100HC202C40D	k_adt*a_CHO*a_CH200H	Sander et al. $(2019)$
G45077b	TrGC	LZCODC23DBCOOH + OH $\rightarrow$ .6 C10DC302C40OH + .4 C100HC302C40D	k_ads*a_CH0*a_CH200H	Sander et al. (2019)
G45077c	TrGC	LZCODC23DBCOOH + OH $\rightarrow$ LZCO3HC23DBCOD	k_t*f_0*f_a1k+k_ROOHRO	Sander et al. $(2019)$
G45077d	TrGC	LZC0DC23DBC00H + $OH \rightarrow C4MDIAL + OH$	k_s*f_s00H*f_allyl	Sander et al. $(2019)$
G45078	TrGC	$\begin{array}{rcl} \text{LZCODC23DBCOOH} &+ & O_3 &\rightarrow .4672 & \text{OH} &+ .2336 \\ \text{HCOCOCH}_2\text{O}_2 &+ .2336 & \text{CO} &+ .2336 & \text{CH}_3\text{C}(\text{O}) &+ .4672 \\ \text{HOOCH2CHO} &+ .1728 & \text{MGLYOX} &+ .1901 & \text{OH} &+ .0864 \\ \text{GLYOX} &+ .02765 & \text{HOOCH2CHO} &+ .02765 & \text{H}_2\text{O}_2 &+ .02592 \\ \text{GUYOX} &+ .02765 & \text{HOOCH2CHO} &+ .01027 &\text{H}_2\text{OOC} &+ .01252 \\ \text{GUYOX} &+ .02765 & \text{HOOCH}_2\text{CHO} &+ .02765 & \text{H}_2\text{O}_2 &+ .02592 \\ \text{GUYOX} &+ .02765 & \text{HOOCH}_2\text{CHO} &+ .02765 & \text{H}_2\text{O}_2 &+ .02592 \\ \text{GUYOX} &+ .02765 & \text{HOOCH}_2\text{CHO} &+ .01027 &\text{H}_2\text{O}_2 &+ .02592 \\ \text{GUYOX} &+ .02765 & \text{H}_2\text{O}_2 &+ .01026 \\ \text{GUYOX} &+ .02765 & \text{H}_2\text{O}_2 &+ .01026 \\ \text{GUYOX} &+ .02765 &\text{H}_2\text{O}_2 &+ .01026 \\ \text{H}_2\text{O}_2 &+ .01026 \\ \text{H}_2\text$	2.4E-17	Sander et al. (2019)
		CH ₃ OOH + .02392 CO ₂ + .01037 InCOCO + .012393 CH ₂ OO + .01555 CO + .006908 HOOCH ₂ CO ₃ + .2628 OH + .1314 MGLYOX + .1314 OH + .1314 HCOCOCH ₂ OOH + .2628 GLYOX + .0972 CH ₃ COCH ₂ O ₂ H + .00972 HCOCO ₂ H + .005832 GLYOX + .005832 H ₂ O ₂ + .05249 OH + .05249 HCOCO + .01458 HCHO + .01458 CO ₂ + .01458 HCOOH + .01458 CO ₂ +		
G45079	TrGC	C100HC202C40D → .78 CH ₃ C0CH ₂ O ₂ H + .78 H0CHCHO + .22 C02H3CHO + .22 HCHO + .22 OH	k1_R02t0R02	Sander et al. (2019)
G45080	TrGCN	C100HC202C40D + N0 $\rightarrow$ .78 CH ₃ C0CH ₂ O ₂ H + .78 HOCHCHO + .22 C02H3CHO + .22 HCHO + .22 OH + NO ₂	KRO2NO	Sander et al. $(2019)^*$
G45081a	TrGC	$C100HC202C40D + H0_2 \rightarrow C100HC200HC40D$	k_R02_H02(temp,5)*r_C0CH202_00H	Sander et al. (2019)
G45081b	TrGC	C100HC202C40D + HO ₂ $\rightarrow$ .78 CH ₃ C0CH ₂ O ₂ H + .78 HOCHCHO + .22 C02H3CHO + .22 HCHO + 1.22 OH	k_R02_H02(temp,5)*r_C0CH202_0H	Sander et al. (2019)
G45082	TrGC	$C100HC202C40D \rightarrow CH_3C0CH_2O_2H + GLYOX + OH$	k_hsb	Sander et al. (2019)
G45083	TrGC	*	k_15hsdhb	Sander et al. (2019)
G45084a	Trec	$CIOUHCZOUHC40D + OH \rightarrow CIODCZOUHC40D + OH$	2.*K_s*f_s00H*f_tCH20H	Sander et al. (2019)
G45084b	TrGC	C100HC200HC40D + 0H $\rightarrow$ CH ₃ C0CH ₂ O ₂ H + 2 C0 + 9 HO ₆ + 0H	k_t*f_t0H*f_pCH20H*f_pCH20H	Sander et al. (2019)

#	labels	reaction	rate coefficient	reference
G45084c	$\operatorname{Tr}GC$	$C100HC200HC40D + OH \rightarrow C100HC202C40D$	k_ROOHRO	Sander et al. $(2019)$
G45085	$\operatorname{TrGC}$	C10DC200HC40D + 0H $\rightarrow$ C02H3CH0 + C0 + H ₂ 0 + 0H	k_t*f_0*f_tCH20H+k_t*f_tOH*f_ tOH*f_CH0	Sander et al. (2019)
G45086	$\operatorname{Tr}GC$	C10DC302C400H $\rightarrow$ MGLY0X + H00CH2CH0 + H0 ₂	k1_R02s0R02	Sander et al. $(2019)$
G45087	TrGCN	C10DC302C400H + N0 $\rightarrow$ MGLY0X + H00CH2CH0 + H0 ₂ + N0 ₂	KRO2NO	Sander et al. (2019)
G45088	$\operatorname{Tr}GC$	C10DC302C400H + HO ₂ $\rightarrow$ .5 CH ₃ C(0) + .5 CO + .5 MGLY0X + .5 HO ₂ + HO0CH ₂ CO ₃	k_RO2_HO2(temp,5)	Sander et al. (2019)
G45089	$\operatorname{TrGC}$	$C10DC302C400H \rightarrow MGLY0X + OH + H00CH2CH0$	k_hsd	Sander et al. $(2019)$
G45090	$\operatorname{Tr}GC$	C100HC302C40D $\rightarrow$ .625 MGLY0X + 2 CO + 1.625 HO ₂ + .375 CH ₃ C(O) + .375 CO ₂ + OH	k_15hsdhb	Sander et al. (2019)
G45091	TrGC	$LHC4ACCO3 \rightarrow LZCO3HC23DBCOD + HO_2$	k_16hs	Sander et al. $(2019)$
G45092a	$\operatorname{TrGC}$	$C4MDIAL + OH \rightarrow C1ODC2O2C4OD$	(k_adt+k_ads)*a_CHO*a_CHO	Sander et al. $(2019)^*$
G45092b	$\operatorname{Tr}GC$	$C4MDIAL + OH \rightarrow LZCO3C23DBCOD$	2.*k_t*f_0*f_alk	Sander et al. $(2019)^*$
G45093	TrGCN	$C4MDIAL + NO_3 \rightarrow LZCO3C23DBCOD + HNO_3$	KNO3AL*4.25*2.	Sander et al. $(2019)^*$
G45094a	TrGC	C10DC202C40D + $HO_2 \rightarrow OH + MGLYOX + HOCHCHO$	k_R02_H02(temp,5)*r_C0CH202_OH	Sander et al. (2019)
G45094b	$\operatorname{TrGC}$	$C10DC202C40D + HO_2 \rightarrow C10DC200HC40D$	k_R02_H02(temp,5)*r_C0CH202_00H	Sander et al. $(2019)$
G45095	TrGCN	C10DC202C40D + N0 $\rightarrow$ NO ₂ + MGLY0X + HOCHCHO	KRO2NO	Sander et al. $(2019)^*$
G45096	$\mathbf{TrGC}$	$C10DC202C40D \rightarrow MGLY0X + HOCHCHO$	k1_R02t0R02	Sander et al. $(2019)$
G45097a	$\operatorname{Tr}GC$	$C10DC200HC40D + OH \rightarrow MGLYOX + 2 CO$	(2.*k_t*f_0*f_tCH2OH*f_alk+k_ t*f_tOH*f_CH0*f_pCH2OH)*.5	Sander et al. (2019)
G45097b	TrGC	$C10DC200HC40D + OH \rightarrow MGLYOX + 2 CO + OH$	(2.*k_t*f_0*f_tCH2OH*f_alk+k_ t*f_tOH*f_CH0*f_pCH2OH)*.5	Sander et al. (2019)
G45098	TrGCN	LISOPACNO3O2 + NO $\rightarrow$ .21 NOA + .21 HOCH ₂ CHO + .21 HO ₂ + .49 HO12CO3C4 + .49 HCHO + .49 NO ₂ + .045 MVKNO3 + .045 HCHO + .255 CH ₃ COCH ₂ OH + .255 NO ₃ CH2CHO + .225 H ₂ O ₂ + NO ₂	KRO2NO	Sander et al. (2019)*
G45099	TrGCN	$ \begin{split} & \text{LISOPACNO3O2} \rightarrow .21 \ \text{NOA} + .21 \ \text{HOCH}_2\text{CHO} + .21 \\ & \text{HO}_2 + .49 \ \text{HO12CO3C4} + .49 \ \text{HCHO} + .49 \ \text{NO}_2 + .045 \\ & \text{MVKNO3} + .045 \ \text{HCHO} + .255 \ \text{CH}_3\text{COCH}_2\text{OH} + .255 \\ & \text{NO}_3\text{CH2CHO} + .225 \ \text{H}_2\text{O}_2 \end{split} $	k1_R02t0R02+k_R02_H02(temp,5) *c(ind_H02)	Sander et al. (2019)

#	labels	reaction	rate coefficient	reference
G45100	TrGCN	ISOPBDN0302 + N0 $\rightarrow$ .6 CH ₃ COCH ₂ OH + .6 HOCH ₂ CHO + .26 MACRN03 + .14 MVKN03 + .4 HCHO + .4 HO ₂ + 1.6 NO ₂	KR02ND	Sander et al. (2019)*
G45101	TrGCN	$\begin{split} \text{ISOPBDN0302} &\rightarrow .6 \text{ CH}_3\text{COCH}_2\text{OH} + .6 \text{ HOCH}_2\text{CHO} \\ + .26 \text{ MACRN03} + .14 \text{ MVKN03} + .4 \text{ HCHO} + .4 \text{ HO}_2 \\ + .6 \text{ NO}_2 \end{split}$	k1_R02s0R02+k_R02_H02(temp,5) *c(ind_H02)	Sander et al. (2019)
G45102	Trgcn	$\begin{split} \text{LISOPACNO3} &+ \text{O}_3 &\rightarrow .8704 \text{ OH} &+ .365 \text{ HO}_2 &+ .73 \\ \text{MGLYOX} &+ .4325 \text{ NO}_3\text{CH2CHO} &+ .135 \text{ CH}_3\text{COCH}_2\text{OH} \\ &+ .0675 \text{ GLYOX} &+ .4325 \text{ NO}_2 &+ .0891 \text{ H}_2\text{O}_2 &+ .135 \text{ NOA} \\ &+ .0675 \text{ HOCHCHO} &+ .3866 \text{ HOCH}_2\text{CHO} &+ .0405 \text{ CH}_3\text{OH} \\ &+ .0405 \text{ CO} &+ .0054 \text{ HOCH}2\text{CO} \end{split}$	2.8E-17	Feierabend et al. (2008), Sander et al. (2019)
G45103	TrGC	$DB102 \rightarrow DB102$	k1_R02s0R02	Sander et al. (2019)
G45104a	TrGC	$\text{DB102} + \text{HO}_2 \rightarrow \text{DB100H}$	k_R02_H02(temp,5)*(1r_ CHOHCH202_OH)	Sander et al. $(2019)^*$
G45104b	TrGC	$DB102 + HO_2 \rightarrow DB102 + OH$	k_R02_H02(temp,5)*r_CH0HCH202_0H	Sander et al. $(2019)$
G45105a	TrGCN	$\rm DB1O2 + \rm NO \rightarrow \rm DB1O2 + \rm NO_2$	KRO2NO*(1alpha_AN(7,2,0,0,0,0, temp,cair))	Sander et al. (2019)
G45105b	TrGCN	$\mathrm{DB102} + \mathrm{NO}  ightarrow \mathrm{DB1N03}$	KRO2NO*alpha_AN(7,2,0,0,0,temp, cair)	Sander et al. (2019)
G45106	TrGCN	$\mathrm{DB102} + \mathrm{NO_3}  ightarrow \mathrm{DB102} + \mathrm{NO_2}$	KR02N03	Sander et al. $(2019)$
G45107	TrGC	$DB102 \rightarrow DB102 + OH$	1.E4	Peeters and Nguyen $(2012)^*$
G45108a	TrGC	$DB102 \rightarrow DB102$	KDEC*0.72	see note*
G45108b	TrGC	$DB102 \rightarrow .5 HVMK + .5 HMAC + HCHO + HO_2$	KDEC*0.28	see note*
G45109	TrGC	DB102 $\rightarrow$ .48 CH ₃ COCH ₂ OH + .52 HOCH ₂ CHO + .52 MGLYOX + .48 GLYOX + HO ₂	k1_R02s0R02	Sander et al. (2019)
G45110a	TrGC	$\mathrm{DB102} + \mathrm{HO_2} \rightarrow \mathrm{DB200H}$	k_R02_H02(temp,5)*(1r_ CH0HCH202_0H)	Sander et al. (2019)
G45110b	TrGC	DB102 + HO ₂ $\rightarrow$ .48 CH ₃ COCH ₂ OH + .52 HOCH ₂ CHO + .52 MGLYOX + .48 CLYOX + HO ₂ + OH	k_R02_H02(temp,5)*r_CH0HCH202_0H	Sander et al. (2019)
G45111	TrGCN	DB102 + NO $\rightarrow$ .48 CH ₃ COCH ₂ OH + .52 HOCH ₂ CHO + .52 MGLYOX + .48 GLYOX + HO ₂ + NO ₂	KRO2NO	see note*
G45112	TrGCN	DB102 + NO ₃ $\rightarrow$ .48 CH ₃ COCH ₂ OH + .52 HOCH ₂ CHO + .52 MGLYOX + .48 GLYOX + HO ₂ + NO ₂	KR02N03	Sander et al. (2019)
G45113	TrGC	DB102 $\rightarrow$ .48 MACROOH + .52 LHMVKABOOH + CO k_14hsa1 + OH	k_14hsal	Sander et al. (2019)

G45126a	07TOFD		G45124	G45123	G45122b	G45122a	G45121b	G45121a	G45120	G45119b		G45119a					G45118	G45117	G45116		G45115	G45114b	G45114a	#
TrGC	TTOO		$\operatorname{Tr}GC$	TrGCN	TrGC	TrGC	TrGCN	TrGCN	TrGC	IFGU	22	TrGC					TrGC	TrGC	TrGCN		TrGC	$\operatorname{TrGC}$	$\operatorname{TrGC}$	labels
LISOPACO $\rightarrow$ 3METHYLFURAN + HO ₂	HO2	OH	LISOPEFO2 $\rightarrow$ .7143 MACR + .2857 MVK + HCHO +	$LISOPEFO2 + NO_3 \rightarrow LISOPEFO + NO_2$	$LISOPEFO2 + HO_2 \rightarrow LISOPEFO + OH$	LISOPEFO2 + HO ₂ $\rightarrow$ .7143 ISOPDOOH + .2857 ISOPBOOH	$LISOPEFO2 + NO \rightarrow ISOPDNO3$	LISOPEFUZ + NU $\rightarrow$ LISOPEFU + NU ₂	$LISOPEFO2 \rightarrow LISOPEFO$	$\begin{array}{l} \text{L2CO3HC23DBCOD} + \text{OH} \rightarrow .02 \text{ CH}_3\text{COCO}_3\text{H} + 1.24 \\ \text{CO} + 1.24 \text{ HO}_2 + .38 \text{ MGLYOX} + .38 \text{ HO}_2 + .38 \text{ CO} + \\ .38 \text{ HO}_2 + .38 \text{ OH} + .38 \text{ CO}_2 \end{array}$	+ .62 $CO_2$ + .38 MGLYOX + .38 HCOCO ₃ H + .38 HO ₂	$LZCO3HC23DBCOD + OH \rightarrow .62 CO2H3CHO + .62 OH$	GLYOX + .00324 HCOCO + .3866 HOCH ₂ CHO + .135 CH ₃ COCH ₂ O ₂ H + .0675 HOCHCHO + .0054 HOCH2CO	CU ₂ + .1825 HOCH2CUCH2O2 + .365 MGLYOX + .3866 HOOCH2CHO + .135 CH ₂ COCH ₂ OH + .0675	$CH_2OO + .3704 HCHO + .00405 CH_3OH + .0405$	.0432 $H_2O_2$ + .08422 CO + .2025 CH ₃ OOH + .01215	LISOPACOOH + $O_3 \rightarrow 1.3272$ OH + .36986 HO ₂ +	$DB2OOH + OH \rightarrow DB1O2$	$DB1NO3 + OH \rightarrow HCOOH + NO_2 + CH_3COCHO_2CHO$		$DB100H + HCOOH \rightarrow C10DC200HC40D + HCOOH$	$DB100H + OH \rightarrow HCOOH + HO_2 + CH_3COCHO_2CHO$	$DB1OOH + OH \rightarrow DB1O2$	reaction
KDEC*0.37			0.7143*k_hsd+.2857*k_hsb	KRO2NO3	k_RO2_HO2(temp,5)*r_CHOHCH2O2_OH	k_RO2_HO2(temp,5)*(1r_ CHOHCH2O2_OH)	<pre>KRO2NO*alpha_AN(6,1,0,0,0,temp, cair)</pre>	KKUZNU*(1aLpha_AN(6,1,0,0,0, temp,cair))	k1_R02pORO2	K_ads*a_CHU*a_CUZH		k_adt*a_CHO*a_CO2H					4.829E-16	k_ROOHRO	k_adt	*EXP(4509./(1.987*temp))	4.67E-26*(temp)**(3.286)	k_adt	k_ROOHRO	rate coefficient
Sander et al. (2019), Paulot et al. (2009a), Francisco-Marquez	$\mathcal{O}$ ander ef af $(z_{0,1}z_{1})$	Sandar at al (9010)	Sander et al. $(2019)$	Sander et al. $(2019)$	Sander et al. $(2019)$	Sander et al. (2019)	Sander et al. $(2019)^*$	Sander et al. (2019)	Sander et al. $(2019)$	Sanger et al. (2019)	Gan Jan et al (2010)	Sander et al. $(2019)$					Sander et al. $(2019)$	Sander et al. $(2019)^*$	Sander et al. $(2019)^*$	(2010)*	Sander et al. (2019), da Silva	Sander et al. $(2019)^*$	Sander et al. $(2019)$	reference

#	labels	reaction	rate coefficient	reference
G45126b	TrGC	$LISOPACO \rightarrow .65 LHC4ACCHO + .65 HO_2 + .35 DB102$	KDEC*(10.37)	Sander et al. (2019), Paulot et al. (2009a), Francisco-Marquez et al. (2003)
G45127a	TrGC	LISOPACO $\rightarrow$ 3METHYLFURAN + HO ₂	KDEC*0.37	Sander et al. (2019), Paulot et al. (2009a), Francisco-Marquez et al. (2003)
G45127b	TrGC	LISOPACO $\rightarrow$ .65 LHC4ACCHO + .65 HO ₂ + .35 DB1O2	KDEC*(10.37)	Sander et al. (2019), Paulot et al. (2009a), Francisco-Marquez et al. (2003)
G45128	TrGC	$3METHYLFURAN + OH \rightarrow L3METHYLFURANO2$	3.2E-11*EXP(310./temp)	Sander et al. $(2019)^*$
G45129	TrGCN	$3METHYLFURAN + NO_3 \rightarrow L3METHYLFURANO2 + NO_2$	1.9E-11	Sander et al. (2019), Atkinson et al. (2006)*
G45130	TrGC	L3METHYLFURANO2 $\rightarrow$ C4MDIAL + HO ₂	k1_R02s0R02	Sander et al. (2019)
G45131	TrGCN	$\label{eq:linear} \begin{array}{l} {\rm L3METHYLFURANO2} + {\rm NO} \rightarrow {\rm C4MDIAL} + {\rm HO}_2 + \\ {\rm NO}_2 \end{array}$	KRO2NO	Sander et al. $(2019)^*$
G45132	TrGC	L3METHYLFURANO2 + $HO_2 \rightarrow C4MDIAL + HO_2$	k_R02_H02(temp,5)	Sander et al. $(2019)^*$
G45133	TrGC	$\label{eq:rescaled} \begin{array}{rcl} LZCO3C23DBCOD &\rightarrow .62 & EZCH3CO2CHCHO + .38 \\ EZCHOCCH3CHO2 + CO_2 \\ \end{array}$	k1_R02RC03	Sander et al. (2019)
G45134a	TrGC	$\label{eq:linear} \begin{array}{l} \text{LZCO3C23DBCOD} + \text{HO}_2 \rightarrow .62 \ \text{EZCH3CO2CHCHO} + \\ .38 \ \text{EZCHOCCH3CHO2} + \text{CO}_2 + \text{OH} \\ \end{array}$	KAPHO2*r_CO3_OH	Sander et al. (2019)
G45134b	TrGC	$LZCO3C23DBCOD + HO_2 \rightarrow LZCO3HC23DBCOD$	KAPH02* (r_C03_00H+r_C03_03)	Sander et al. $(2019)^*$
G45135	TrGCN		KAPNO	Sander et al. (2019)
G45136	TrGCN	$LZCO3C23DBCOD + NO_2 \rightarrow LZCPANC23DBCOD$	k_CH3C03_N02	Rickard and Pascoe (2009)
G45137	TrGCN	LZC03C23DBC0D + N0 $_3 \rightarrow$ .62 EZCH3C02CHCH0 + .38 EZCH0CCH3CH02 + C0 $_2$ + N0 $_2$	KR02N03*1.74	Sander et al. (2019)
G45138	TrGCN	$LZCPANC23DBCOD \rightarrow LZCO3C23DBCOD + NO_2$	k_PAN_M	Rickard and Pascoe (2009)
G45139	TrGCN	LZCPANC23DBCOD + OH $\rightarrow$ .62 EZCH3CO2CHCHO + .38 EZCHOCCH3CHO2 + CO ₂ + NO ₂	2.52E-11	Sander et al. $(2019)^*$
G45200	$\operatorname{TrGTerC}$	$C51102 \rightarrow CH_3C(0) + HCOCH2CH0$	k1_R02s0R02	Rickard and Pascoe (2009)
G45201	TrGTerCN	$C51102 + NO \rightarrow CH_3C(O) + HCOCH2CHO + NO_2$	KRO2NO	Rickard and Pascoe $(2009)^*$
G45202a	TrGTerC	$C511O2 + HO_2 \rightarrow C51100H$	k_R02_H02(temp,5)*r_C0CH202_00H	Rickard and Pascoe (2009), Sander et al. (2019)
G45202b	TrGTerC	$C51102 + HO_2 \rightarrow CH_3C(0) + HCOCH2CH0 + OH$	k_R02_H02(temp,5)*r_C0CH202_OH	Rickard and Pascoe (2009), Sander et al. (2019)

G45229 Tr G45230 Tr	G45228b Tr	,	G45228a Tr	G45227 Tr	G45226 Tr	G45225 Tr	G45224 Tr	G45223 Tr	G45222 Tr	G45221 Tr	G45220 Tr	G45219 Tr		G45218b Tr	G45218a Tr	G45217 Tr	G45216 Tr	G45215 Tr	G45214 Tr	G45213 Tr	G45212 Tr	G45211 Tr	G45210 Tr	G45209b Tr	G45209a Tr	G45208 Tr	G45207 Tr	G45206 Tr	G45205 Tr	G45204 Tr	G45203 Tr	# la
TrGTerCN TrGTerC	<b>TrGTerCN</b>		TrGTerCN	IrGTerC	<b>TrGTerC</b>	<b>TrGTerCN</b>	<b>TrGTerCN</b>	<b>TrGTerC</b>	IrGTerC	<b>TrGTerC</b>	IrGTerCN	IrGTerC		TrGTerC	<b>TrGTerC</b>	TrGTerCN	<b>IrGTerC</b>	IrGTerC	<b>TrGTerCN</b>	TrGTerC	<b>TrGTerC</b>	<b>TrGTerCN</b>	TrGTerCN	<b>TrGTerC</b>	IrGTerC	IrGTerCN	<b>TrGTerCN</b>	IrGTerC	<b>TrGTerCN</b>	IrGTerC	IrGTerC	labels
$C514O2 + NO_3 \rightarrow CO13C4CHO + HO_2 + NO_2$ $C514O2 \rightarrow CO13C4CHO + HO_2$	$C514O2 + NO \rightarrow C514NO3$		$C51402 + NO \rightarrow CO13C4CHO + HO_{2} + NO_{2}$	$C514O2 + HO_2 \rightarrow C514OOH$	$C513CO + OH \rightarrow HOC_2H_4CO_3 + CO + CO$	$CHOC3COCO3 + NO \rightarrow CHOC3COO2 + CO_2 + NO_2$	$CHOC3COCO3 + NO_2 \rightarrow CHOC3COPAN$	$CHOC3COCO3 + HO_2 \rightarrow CHOC3COOOH$	$CHOC3COCO3 \rightarrow CHOC3COO2 + CO_2$	$C513OOH + OH \rightarrow C513CO + OH$	$CO13C4CHO + NO_3 \rightarrow CHOC3COCO3 + HNO_3$	$CO13C4CHO + OH \rightarrow CHOC3COCO3$		$C513O2 + HO_2 \rightarrow GLYOX + HOC_2H_4CO_2 + OH$	$C513O2 + HO_2 \rightarrow C513OOH$	$C513O2 + NO \rightarrow GLYOX + HOC_2H_4CO_3 + NO_2$	$C513O2 \rightarrow GLYOX + HOC_2H_4CO_3$	$C51200H + OH \rightarrow CO13C4CHO + OH$	$C512O2 + NO \rightarrow C513O2 + NO_2$	$C51202 + HO_2 \rightarrow C51200H$	$C512O2 \rightarrow C513O2$	$C5PAN9 + OH \rightarrow CH_3COCOCHO + CO + NO_2$	$C5PAN9 \rightarrow CO23C4CO3 + NO_2$	$CO23C4CO3 + HO_2 \rightarrow CH_3COCOCH_2O_2 + CO_2 + OH$	$CO23C4CO3 + HO_2 \rightarrow CO23C4CO3H$	$CO23C4CO3 + NO_2 \rightarrow C5PAN9$	$CO23C4CO3 + NO \rightarrow CH_3COCOCH_2O_2 + CO_2 + NO_2$	$CO23C4CO3 \rightarrow CH_3COCOCH_2O_2 + CO_2$	$CO23C4CHO + NO_3 \rightarrow CO23C4CO3 + HNO_3$	$CO23C4CHO + OH \rightarrow CO23C4CO3$	$C5110OH + OH \rightarrow C511O2$	reaction
KRO2NO3 k1_RO2sRO2	<pre>KRO2NO*alpha_AN(7,2,0,1,0,temp, cair)</pre>	temp,cair))	KRO2NO*(1alpha AN(7.2.0.1.0.	k_R02_H02(temp,5)	2.64E-11	KAPNO	k_CH3CO3_NO2	KAPHO2	k1_R02RC03	9.23E-11	2.*KN03AL*5.5	1.33E-10	**_*****	k RO2 HO2(temp.5)*r COCH2O2 OH	k_R02_H02(temp,5)*r_C0CH202_00H	KRO2NO	k1_R02s0R02	1.01E-10	KRO2NO	k_R02_H02(temp,5)	k1_R02pR02	3.12E-13	k_PAN_M	KAPH02*r_C03_OH	KAPH02*(r_C03_00H+r_C03_03)	k_CH3CO3_NO2	KAPNO	k1_R02RC03	KNO3AL*5.5	6.65E-11	7.49E-11	rate coefficient
Rickard and Pascoe (2009) Rickard and Pascoe (2009)	Rickard and Pascoe (2009), Sander et al. (2019)	Sander et al. (2019)	Rickard and Pascoe (2009).	Rickard and Pascoe (2009)	Rickard and Pascoe (2009)	Rickard and Pascoe $(2009)^*$	Rickard and Pascoe (2009)	Rickard and Pascoe (2009)	Rickard and Pascoe (2009)	Rickard and Pascoe (2009)	Rickard and Pascoe (2009)	Rickard and Pascoe (2009)	Sander et al. $(2019)$	Rickard and Pascoe $(2009)$ .	Rickard and Pascoe (2009), Sander et al. (2019)	Rickard and Pascoe $(2009)^*$	Rickard and Pascoe (2009)	Rickard and Pascoe (2009)	Rickard and Pascoe $(2009)^*$	Rickard and Pascoe (2009)	Rickard and Pascoe (2009)	Rickard and Pascoe (2009)	Rickard and Pascoe (2009)	Rickard and Pascoe (2009)	Rickard and Pascoe (2009)	Rickard and Pascoe (2009)	Rickard and Pascoe $(2009)^*$	Rickard and Pascoe (2009)	Rickard and Pascoe (2009)	Rickard and Pascoe (2009)	Rickard and Pascoe (2009)	reference

#	labels	reaction	rate coefficient	reference	
G45231	TrGTerC	$C51400H + OH \rightarrow C013C4CHO + OH$	1.10E-10	Rickard and Pascoe (2009)	
G45232	TrGTerCN	$C514NO3 + OH \rightarrow CO13C4CHO + NO_2$	4.33E-11	Rickard and Pascoe (2009)	
G45233	TrGTerC	$CHOC3COOOH + OH \rightarrow CHOC3COCO3$	7.55E-11	Rickard and Pascoe (2009)	
G45234	TrGTerCN	$CHOC3COPAN \rightarrow CHOC3COCO3 + NO_2$	k_PAN_M	Rickard and Pascoe (2009)	
G45235	TrGTerCN	$CHOC3COPAN + OH \rightarrow C4CODIAL + CO + NO_2$	7.19E-11	Rickard and Pascoe (2009)	
G45236	$\operatorname{Tr}\operatorname{GTer}\operatorname{C}$	$MBO + OH \rightarrow LMBOABO2$	8.1E-12*EXP(610./temp)	Rickard and Pascoe (200 Sander et al. (2019)*	(2009),
G45237a	TrGTerC	$\label{eq:MBO} \begin{array}{l} \text{MBO} + \ 0_3 \rightarrow \text{HCHO} + .16 \ \text{CH}_3 \text{COCH}_3 + .16 \ \text{HO}_2 + .16 \\ \text{CO} + .16 \ \text{OH} + .84 \ \text{MBOOO} \end{array}$	1.0E-17*0.57	ЭС	(2009),
G45237b	TrGTerC	MBO + $O_3 \rightarrow$ IBUTALOH + .63 CO + .37 HOCH ₂ OOH + .16 OH + .16 HO ₂	1.0E-17*0.43	Rickard and Pascoe (200 Sander et al. (2019)	(2009),
G45238	TrGTerCN	$MBO + NO_3 \rightarrow LNMBOABO2$	4.6E-14*EXP(-400./temp)	Rickard and Pascoe (200 Sander et al. (2019)	(2009),
G45239	$\operatorname{TrGTerC}$	$\rm LMBOABO2 + HO_2 \rightarrow \rm LMBOABOOH$	k_R02_H02(temp,5)	Rickard and Pascoe (200 Sander et al. (2019)	(2009),
G45240a	TrGTerCN	$\rm LMBOABO2 + NO \rightarrow \rm LMBOABNO3$	<pre>KRD2ND*(.67*alpha_AN(7,2,0,0,0, temp,cair)+.33*alpha_AN(7,1,0,0, 0,temp,cair))</pre>	Rickard and Pascoe (200 Sander et al. (2019)	(2009),
G45240b	TrGTerCN	$\label{eq:LMBOABO2} \begin{split} LMBOABO2 + NO \rightarrow HOCH_2CHO + CH_3COCH_3 + HO_2 \\ + NO_2 \end{split}$	<pre>KRD2NO*(1(.67*alpha_AN(7,2,0, 0,0,temp,cair)+.33*alpha_AN(7,1, 0,0,0,temp,cair)))*.67</pre>	Rickard and Pascoe (200 Sander et al. (2019)	(2009),
G45240c	TrGTerCN	$\label{eq:linear} \begin{array}{l} {\rm LMBOABO2} + {\rm NO} \rightarrow {\rm IBUTALOH} + {\rm HCHO} + {\rm HO}_2 + \\ {\rm NO}_2 \end{array}$	<pre>KRD2NO*(1(.67*alpha_AN(7,2,0, 0,0,temp,cair)+.33*alpha_AN(7,1, 0,0,0,temp,cair))*.33</pre>	Rickard and Pascoe (200 Sander et al. (2019)	(2009),
G45241a	TrGTerC	$\rm LMBOABO2 \rightarrow \rm HOCH_2CHO + \rm CH_3COCH_3 + \rm HO_2$	k1_R02s0R02*.67		(2009),
G45241b	TrGTerC	LMBOABO2 → IBUTALOH + HCHO + HO ₂	k1_R02p0R02*.33	Rickard and Pascoe (200 Sander et al. (2019)	(2009),
G45242a	TrGTerC	$LMBOABOOH + OH \rightarrow MBOACO$	0.67*2.93E-11+.33*2.05E-12	Rickard and Pascoe (200 Sander et al. (2019)	(2009),
G45242b	TrGTerC	$LMBOABOOH + OH \rightarrow LMBOABO2$	k_R00HR0	Rickard and Pascoe (200 Sander et al. (2019)	(2009),
G45243	TrGTerCN	$LMBOABNO3 + OH \rightarrow MBOACO + NO_2$	0.67*1.75E-12+.33*2.69E-12	Rickard and Pascoe (200 Sander et al. (2019)	(2009),
G45244	TrGTerC	$MBOACO + OH \rightarrow MBOCOCO + HO_2$	3.79E-12	Rickard and Pascoe (2009)	

1./2±-11 k_RO2_HO2(temp,5)*(
2022
$NC4OHCPAN \rightarrow NC4OHCO3 + NO_2$ $CAMCONO3OH \pm OH \rightarrow CH_{2}COCH_{2} \pm HCHO \pm CO_{2}$
$NC4OHCPAN + OH \rightarrow IBUTALOH + CO + NO_2 + NO_2$
$NC4OHCO3 + NO_3 \rightarrow IBUTALOH + CO_2 + NO_2 + NO_2$
$NC4OHCO3 + NO \rightarrow IBUTALOH + CO_2 + NO_2 + NO_2$
C E
$NCIOHCO3 \pm HO_{2} \rightarrow IRTITATOH \pm CO_{2} \pm NO_{2} \pm OH$
35
$\begin{array}{rrrrrrrrrrrrrrrrrrrrrrrrrrrrrrrrrrrr$
$\begin{array}{c} \text{CH}_{3}\text{COCH}_{3} + .65 \text{ HO}_{2} + .35 \text{ IBUTALOH} + .35 \text{ HCHO} \\ \text{H}_{3}\text{COCH}_{3} + .05 \text{ HO}_{2} + .35 \text{ IBUTALOH} + .35 \text{ HCHO} \\ \end{array}$
۲ م
rate coemcient

#	labels	reaction	rate coefficient	reference
G45404	TrGAroCN	$NTLFUO2 + NO \rightarrow ACCOMECHO + NO_2 + NO_2$	KROZNO	Rickard and Pascoe $(2009)^*$
G45405	TrGAroCN	NTLFUO2 + NO ₃ $\rightarrow$ ACCOMECHO + NO ₂ + NO ₂	KR02N03	Rickard and Pascoe $(2009)^*$
G45406	TrGAroCN	NTLFU02 $\rightarrow$ ACCOMECH0 + N0 ₂	k1_R02t0R02	Rickard and Pascoe $(2009)^*$
G45407	TrGAroC	$C5134CO2OH + OH \rightarrow C54CO + HO_2$	7.48E-11	Rickard and Pascoe (2009)
G45408	TrGAroCN	$C5COO2NO2 + OH \rightarrow MGLYOX + CO + CO + NO_2$	5.43E-11	Rickard and Pascoe (2009)
G45409	TrGAroCN	$\rm C5COO2NO2 \rightarrow C5CO14O2 + NO_2$	k_PAN_M	Rickard and Pascoe $(2009)^*$
G45410	TrGAroC	C5DIALOOH + OH $\rightarrow$ C5DIALCO + OH	7.52E-11	Rickard and Pascoe (2009)
G45411a	TrGAroC	$C4CO2DBCO3 + HO_2 \rightarrow C4CO2DCO3H$	KAPH02* (r_C03_00H+r_C03_03)	Rickard and Pascoe (2009)
G45411b	TrGAroC	$\begin{array}{c} {\rm C4C02DBCO3} + {\rm HO}_2 \rightarrow {\rm HO}_2 + {\rm CO} + {\rm HCOCOCHO} + \\ {\rm CO}_2 + {\rm OH} \end{array}$	KAPHO2*r_CO3_OH	Rickard and Pascoe (2009), Sander et al. (2019)
G45412	TrGAroCN		KAPNO	Rickard and Pascoe (2009)
G45413	TrGAroCN	$C4CO2DBCO3 + NO_2 \rightarrow C4CO2DBPAN$	k_CH3C03_N02	Rickard and Pascoe $(2009)^*$
G45414	TrGAroCN	$\begin{array}{c} \mathrm{C4C02DBC03} + \mathrm{NO_3} \rightarrow \mathrm{HO_2} + \mathrm{C0} + \mathrm{HCOC0CH0} + \\ \mathrm{CO_2} + \mathrm{NO_2} \end{array}$	KR02N03*1.74	Rickard and Pascoe (2009)
G45415	TrGAroC	$C4CO2DBCO3 \rightarrow HO_2 + CO + HCOCOCHO + CO_2$	k1_R02RC03	Rickard and Pascoe (2009)
G45416	$\operatorname{TrGAroC}$	MMALANHY + $OH \rightarrow MMALANHYO2$	1.50E-12	Rickard and Pascoe (2009)
G45421a	$\operatorname{TrGAroC}$	$MMALANHYO2 + HO_2 \rightarrow MMALNHYOOH$	k_R02_H02(temp,5)*(1r_C0CH202_	Rickard and Pascoe (2009),
			OH-r_CHOHCH202_OH)	
G45421b	TrGAroC	$MMALANHYO2 + HO_2 \rightarrow CO2H3CO3 + CO_2 + OH$	k_R02_H02(temp,5)*(r_C0CH202_0H+ r_CH0HCH202_0H)	Rickard and Pascoe (2009), Sander et al. (2019)
G45422	TrGAroCN	$MMALANHYO2 + NO \rightarrow CO2H3CO3 + CO_2 + NO_2$	KRO2NO	Rickard and Pascoe $(2009)^*$
G45423	TrGAroCN	$MMALANHYO2 + NO_3 \rightarrow CO2H3CO3 + CO_2 + NO_2$	KR02N03	Rickard and Pascoe $(2009)^*$
G45424	TrGAroC	$MMALANHYO2 \rightarrow CO2H3CO3 + CO_2$	k1_R02t0R02	Rickard and Pascoe $(2009)^*$
G45428	TrGAroCN	$\begin{array}{l} {\rm C4C02DBPAN} + {\rm OH} \rightarrow {\rm HCOCOCHO} + {\rm CO}_2 + {\rm CO} + \\ {\rm NO}_2 \end{array}$	2.74Е-11	Rickard and Pascoe (2009)
G45429	TrGAroCN	$C4CO2DBPAN \rightarrow C4CO2DBCO3 + NO_2$	k_PAN_M	Rickard and Pascoe (2009)*
G45430a	$\operatorname{TrGAroC}$	C5C01402 + H0 ₂ $\rightarrow$ .83 MALANHY + .83 CH ₃ + .17 MGLYOX + .17 H0 ₂ + .17 CO + .17 CO ₂ + OH	KAPHO2*r_CO3_OH	Rickard and Pascoe $(2009)^*$
G45430b	TrGAroC	$C5C01402 + HO_2 \rightarrow C5C0140H + O_3$	KAPH02*r_C03_03	Rickard and Pascoe (2009)
G45430c	TrGAroC		KAPHO2*r_CO3_OOH	Rickard and Pascoe (2009)
G45431	TrGAroCN		KAPNO	Rickard and Pascoe $(2009)^*$
G45432	TrGAroCN	$C5C01402 + NO_2 \rightarrow C5C002N02$	k_CH3CD3_ND2	Rickard and Pascoe $(2009)^*$

#	lahole	monotion	rate mefficient	rafaranca
	TOLOCIO	TEACHION		TOTOTOTICO
G45433	TrGAroCN	C5C014O2 + NO ₃ $\rightarrow$ .83 MALANHY + .83 CH ₃ + .17 MGLYOX + .17 HO ₂ + .17 CO + .17 CO ₂ + NO ₂	KR02N03*1.74	Rickard and Pascoe $(2009)^*$
G45434	<b>TrGAroC</b>	$\label{eq:C5C01402} \begin{array}{l} .83 \mbox{ MALANHY} + .83 \mbox{ CH}_3 + .17 \mbox{ MGLYOX} \\ \mbox{+}.17 \mbox{ HO}_2 + .17 \mbox{ CO} + .17 \mbox{ CO}_2 \end{array}$	k1_R02RC03	Rickard and Pascoe $(2009)^*$
G45436	<b>TrGAro</b> C	C5C014OH + OH $\rightarrow$ .83 MALANHY + .83 CH ₃ + .17 MGLYOX + .17 HO ₂ + .17 CO + .17 CO ₂	5.44E-11	Rickard and Pascoe $(2009)^*$
G45441	TrGAroCN	$C5DICARB + NO_3 \rightarrow C5CO14O2 + HNO_3$	KN03AL*2.75	Rickard and Pascoe (2009)
G45442	TrGAroC	$ \begin{array}{l} {\rm C5DICARB}\ +\ 0_3\ \rightarrow\ .5338\ {\rm GLYOX}\ +\ .063\ {\rm CH}_3{\rm CHO}\ +\ \\ {\rm .348\ CH}_3{\rm C(O)}{\rm OO}\ +\ .918\ {\rm CO}\ +\ .57\ {\rm OH}\ +\ .473\ {\rm HO}_2\ +\ .0563\ {\rm CH}_3{\rm COCO}_2{\rm H}\ +\ .5338\ {\rm MGLYOX}\ +\ .676\ {\rm H}_2{\rm O}_2\ +\ .063\ {\rm HCHO}\ +\ .0563\ {\rm HCOCO}_2{\rm H}\ +\ .2465\ {\rm CO}_2 \end{array} $	2.00E-18	Rickard and Pascoe (2009)
G45443	TrGAroC	C5DICARB + OH $\rightarrow$ .48 C5CO14O2 + .52 C5DICARBO2	6.2E-11	Rickard and Pascoe $(2009)$
G45444	<b>TrGAroC</b>	MC3ODBCO2H + OH $\rightarrow$ .35 GLYOX + .35 CH ₃ + .35 CO + .35 CO ₂ + .65 MMALANHY + .65 HO ₂	4.38E-11	Rickard and Pascoe $(2009)^*$
G45451	TrGAroCN	TLFUONE + $NO_3 \rightarrow NTLFUO2$	1.00E-12	Rickard and Pascoe $(2009)$
G45452	TrGAroC	$\begin{aligned} & \text{TLFUONE} + \text{O}_3 \rightarrow .5 \text{ CO} + .5 \text{ OH} + .5 \text{ MECOACETO2} \\ & + .3125 \text{ C}24\text{O}3\text{C}\text{C}\text{O}2\text{H} + .1875 \text{ A}\text{C}\text{C}\text{O}\text{MECHO} + .1875 \\ & \text{H}_2\text{O}_2 \end{aligned}$	8.00E-19	see note*
G45453	TrGAroC	$TLFUONE + OH \rightarrow TLFUO2$	6.90E-11	Rickard and Pascoe $(2009)$
G45454a	TrGAroC	$ACCOMECO3 + HO_2 \rightarrow ACCOMECO3H$	KAPH02*(r_CO3_00H+r_CO3_03)	Rickard and Pascoe (2009)
G45454b	TrGAroC	$ACCOMECO3 + HO_2 \rightarrow MECOACETO2 + CO_2 + OH$	KAPH02*r_C03_OH	Rickard and Pascoe (2009)
G45455	TrGAroCN	$ACCOMECO3 + NO \rightarrow MECOACETO2 + CO_2 + NO_2$	KAPNO	Rickard and Pascoe (2009)
G45456	TrGAroCN	$ACCOMECO3 + NO_2 \rightarrow ACCOMEPAN$	k_CH3CO3_NO2	Rickard and Pascoe $(2009)^*$
G45457	TrGAroCN	$\text{ACCOMECO3} + \text{NO}_3 \rightarrow \text{MECOACETO2} + \text{CO}_2 + \text{NO}_2$	KR02N03*1.74	Rickard and Pascoe (2009)
G45458	TrGAroC	$ACCOMECO3 \rightarrow MECOACETO2 + CO_2$	k1_R02RC03	Rickard and Pascoe $(2009)$
G45459	TrGAroC	$C4CO2DCO3H + OH \rightarrow C4CO2DBCO3$	3.06E-11	Rickard and Pascoe (2009)
015104 015105	TIGATOON	ACCOMECTIO + $NO_3 \rightarrow ACCOMECO_3 + IINO_3$	7 00E 11	Dialand and Decese (2009)
G45466	TrGAroC	$MMALNHYOOH + OH \rightarrow MMALANHYO2$	1.69E-11	Rickard and Pascoe (2009)
G45467a	TrGAroC	$C5DICAROOH + OH \rightarrow C5134CO2OH + OH$	1.21E-10	Rickard and Pascoe $(2009)$
G45467b	TrGAroC	$C5DICAROOH + OH \rightarrow C5DICARBO2$	k_ROOHRO	Rickard and Pascoe (2009)
G45468	TrGAroC	$C24O3CCO2H + OH \rightarrow MECOACETO2 + CO_2$	8.76E-13	Rickard and Pascoe (2009)
G45469	TrGAroCN	$NTLFUOOH + OH \rightarrow NTLFUO2$	4.44E-12	Rickard and Pascoe (2009)
G45470	TrGAroCN	ACCOMEPAN + OH $\rightarrow$ METACETHO + CO + CO + NO.	1.00E-14	Rickard and Pascoe (2009)

#	labels	reaction	rate coefficient	reference
G45471	TrGAroCN	ACCOMEPAN $\rightarrow$ ACCOMECO3 + NO ₂	k_PAN_M	Rickard and Pascoe (2009)
G45476a	TrGAroC	$\mathrm{TLFUO2} + \mathrm{HO}_2 \rightarrow \mathrm{TLFUOOH}$	k_R02_H02(temp,5)*(1r_C0CH202_ OH-r_CH0HCH202_OH)	Rickard and Pascoe (2009)
G45476b	TrGAroC	$TLFUO2 + HO_2 \rightarrow ACCOMECHO + HO_2 + OH$	k_R02_H02(temp,5)*(r_C0CH202_0H+ r_CH0HCH202_0H)	Rickard and Pascoe $(2009)^*$
G45477	TrGAroCN	$TLFU02 + NO \rightarrow ACCOMECHO + HO_2 + NO_2$	KRO2NO	Rickard and Pascoe $(2009)^*$
G45478	TrGAroCN	$TLFUO2 + NO_3 \rightarrow ACCOMECHO + HO_2 + NO_2$	KR02N03	Rickard and Pascoe $(2009)^*$
G45479	TrGAroC	$TLFU02 \rightarrow ACCOMECHO + HO_2$	k1_R02t0R02	Rickard and Pascoe $(2009)^*$
G45480	TrGAroC		3.59E-12	Rickard and Pascoe (2009)
G45483	TrGAroC	$TLFUOOH + OH \rightarrow TLFUO2$	2.53E-11	Rickard and Pascoe (2009)
G45485	TrGAroC	ACCOMECO3H + OH $\rightarrow$ ACCOMECO3	3.59E-12	Rickard and Pascoe (2009)
G45486a	TrGAroC	$C5DIALO2 + HO_2 \rightarrow C5DIALOOH$	k_R02_H02(temp,5)*(1r_C0CH202_ OH)	Rickard and Pascoe (2009)
G45486b	TrGAroC	$C5DIALO2 + HO_2 \rightarrow MALDIAL + CO + HO_2 + OH$	k_R02_H02(temp,5)*r_C0CH202_0H	Rickard and Pascoe $(2009)^*$
G45487	TrGAroCN	$C5DIALO2 + NO \rightarrow MALDIAL + CO + HO_2 + NO_2$	KROZNO	Rickard and Pascoe $(2009)^*$
G45488	TrGAroCN	$C5DIALO2 + NO_3 \rightarrow MALDIAL + CO + HO_2 + NO_2$	KR02N03	Rickard and Pascoe $(2009)^*$
G45489	TrGAroC	$C5DIALO2 \rightarrow MALDIAL + CO + HO_2$	k1_R02s0R02	Rickard and Pascoe $(2009)^*$
G45490a	TrGAroC	$C5DICARBO2 + HO_2 \rightarrow C5DICAROOH$	k_R02_H02(temp,5)*(r_C03_00H+r_ C03_03)	Rickard and Pascoe (2009)
G45491b	TrGAroC	C5DICARBO2 + HO ₂ $\rightarrow$ MGLYOX + GLYOX + HO ₂ + OH	k_R02_H02(temp,5)*r_C03_0H	Rickard and Pascoe $(2009)^*$
G45492	TrGAroCN	$\begin{array}{l} C5DICARBO2 + NO \rightarrow MGLYOX + GLYOX + HO_2 + \\ NO_2 \end{array}$	KROZNO	Rickard and Pascoe $(2009)^*$
G45493	TrGAroCN	$\begin{array}{l} C5DICARBO2 + NO_3 \rightarrow MGLYOX + GLYOX + HO_2 + \\ NO_2 \end{array}$	KR02N03	Rickard and Pascoe $(2009)^*$
G45494	TrGAroC	$C5DICARBO2 \rightarrow MGLYOX + GLYOX + HO_2$	k1_R02s0R02	Rickard and Pascoe $(2009)^*$
G46200a	TrGTerC	$\mathrm{CO235C6O2} + \mathrm{HO}_2 \rightarrow \mathrm{CO235C6OOH}$	k_R02_H02(temp,6)*r_C0CH202_00H	Rickard and Pascoe (2009), Sander et al. (2019)
G46200b	TrGTerC	$\mathrm{CO235C602} + \mathrm{HO_2} \rightarrow \mathrm{CO23C4CO3} + \mathrm{HCHO} + \mathrm{OH}$	k_R02_H02(temp,6)*r_C0CH202_0H	Rickard and Pascoe (2009), Sander et al. (2019)
G46201	TrGTerCN	$\text{CO235C6O2} + \text{NO} \rightarrow \text{CO23C4CO3} + \text{HCHO} + \text{NO}_2$	KRO2NO	Rickard and Pascoe $(2009)^*$
G46202	$\operatorname{TrGTerC}$		k1_R02p0R02	Rickard and Pascoe (2009)
G46203	TrGTerC	$\rm CO235C600H + OH \rightarrow \rm CO235C602$	1.01E-11	Rickard and Pascoe (2009)
G46204	TrGTerC	$C61402 \rightarrow C023C4CHO + HCHO + HO_2$	k1_R02s0R02	Rickard and Pascoe (2009)

#	labels	reaction	rate coefficient	reference
G46205a	TrGTerCN	$C614O2 + NO \rightarrow CO23C4CHO + HCHO + HO_2 + NO_2$	<pre>KRO2NO*(1alpha_AN(9,2,0,1,0, temp,cair))</pre>	Rickard and Pascoe (2009)
G46205b	TrGTerCN	$C614O2 + NO \rightarrow C614NO3$	<pre>KRO2NO*alpha_AN(9,2,0,1,0,temp, cair)</pre>	Rickard and Pascoe (2009)
G46206a	TrGTerC	$C614O2 + HO_2 \rightarrow C614OOH$	k_RO2_HO2(temp,6)*(1r_ CHOHCH2O2_OH)	Rickard and Pascoe (2009), Sander et al. (2019)
G46206b	$\operatorname{TrGTerC}$	$\rm C614O2 + HO_2 \rightarrow \rm CO23C4CHO + \rm HCHO + HO_2 + OH$	k_R02_H02(temp,6)*r_CH0HCH202_OH	Rickard and Pascoe (2009), Sander et al. (2019)
G46207	<b>TrGTerCN</b>	$C614NO3 + OH \rightarrow C614CO + NO_2$	7.11E-12	Rickard and Pascoe (2009)
G46208	TrGTerC	$C614OOH + OH \rightarrow C614CO + OH$	8.69E-11	Rickard and Pascoe (2009)
G46209	TrGTerC	$C614CO + OH \rightarrow CO235C5CHO + HO_2$	3.22E-12	Rickard and Pascoe (2009)
G46210	<b>TrGTerC</b>	$CO235C5CHO + OH \rightarrow CO23C4CO3 + CO$	1.33E-11	Rickard and Pascoe (2009)
G46211	<b>TrGTerCN</b>	$\rm CO235C5CHO + NO_3 \rightarrow CO23C4CO3 + CO + HNO_3$	KNO3AL*5.5	Rickard and Pascoe (2009)
G46400	TrGAroC	$PHENOOH + OH \rightarrow PHENO2$	1.16E-10	Rickard and Pascoe (2009)
G46401	TrGAroC	C6CO4DB + OH $\rightarrow$ CO + CO + HO ₂ + CO + HCOCOCHO	7.70E-11	Rickard and Pascoe (2009)
G46402	TrGAroC	$C5CO2DCO3H + OH \rightarrow C5CO2DBCO3$	3.60E-11	Rickard and Pascoe (2009)
G46403	TrGAroCN	$NDNPHENOOH + OH \rightarrow NDNPHENO2$	k_ROOHRO	Rickard and Pascoe (2009)
G46404a	TrGAroC	$C615CO2O2 + HO_2 \rightarrow C615CO2OOH$	k_RO2_HO2(temp,6)*(1r_COCH2O2_ OH)	Rickard and Pascoe (2009)
G46404b	TrGAroC	$C615CO2O2 + HO_2 \rightarrow C5DICARB + CO + HO_2 + OH$	k_R02_H02(temp,6)*r_C0CH202_OH	Rickard and Pascoe $(2009)^*$
G46405	<b>TrGAroCN</b>	$C615CO2O2 + NO \rightarrow C5DICARB + CO + HO_2 + NO_2$	KRO2NO	Rickard and Pascoe (2009)*
G46406	TrGAroCN	$\rm C615CO2O2 + NO_3 \rightarrow \rm C5DICARB + \rm CO + \rm HO_2 + \rm NO_2$	KRO2NO3	Rickard and Pascoe (2009)*
G46407	TrGAroC	$C615CO2O2 \rightarrow C5DICARB + CO + HO_2$	k1_R02s0R02	Rickard and Pascoe (2009)*
G46408	TrGAroCN	$\text{BZEMUCPAN} + \text{OH} \rightarrow \text{MALDIAL} + \text{CO} + \text{CO}_2 + \text{NO}_2$	4.05E-11	Rickard and Pascoe (2009)
G46409	TrGAroCN	$BZEMUCPAN \rightarrow BZEMUCCO3 + NO_2$	k_PAN_M	Rickard and Pascoe (2009)
G46410	TrGAroCN	$BZBIPERNO3 + OH \rightarrow BZOBIPEROH + NO_2$	7.30E-11	Rickard and Pascoe (2009)
G46411	TrGAroCN	$HOC6H4NO2 + NO_3 \rightarrow NPHEN1O + HNO_3$	9.00E-14	Rickard and Pascoe (2009)
G46412	TrGAroCN	$HOC6H4NO2 + OH \rightarrow NPHEN1O$	9.00E-13	Rickard and Pascoe (2009)
G46413a	TrGAroCN	NDNPHENO2 + $HO_2 \rightarrow NDNPHENOOH$	k_RO2_HO2(temp,6)*(1r_ CHOHCH2O2_OH)	Rickard and Pascoe (2009)
G46413b	TrGAroCN	$\label{eq:ndnn} \begin{split} \text{NDNPHENO2} + \text{HO}_2 &\rightarrow \text{NC4DCO2H} + \text{HNO}_3 + \text{CO} + \\ \text{CO} + \text{NO}_2 + \text{OH} \end{split}$	k_RO2_HO2(temp,6)*r_CHOHCH2O2_OH	Rickard and Pascoe (2009)*
G46414	TrGAroCN	$\label{eq:ndnn} \begin{split} \text{NDNPHENO2} + \text{NO} &\rightarrow \text{NC4DCO2H} + \text{HNO}_3 + \text{CO} + \\ \text{CO} + \text{NO}_2 + \text{NO}_2 \end{split}$	KRO2NO	Rickard and Pascoe (2009)*

	-		- - 8	د
#	labels		rate coemcient	reterence
G46415	TrGAroCN	NDNPHENO2 + NO ₃ $\rightarrow$ NC4DCO2H + HNO ₃ + CO + CO + NO ₂ + NO ₂	KR02N03	Rickard and Pascoe $(2009)^*$
G46416	TrGAroCN	NDNPHENO2 $\rightarrow$ NC4DCO2H + HNO ₃ + CO + CO + NO ₂ NO ₂	k1_R02IS0PD02	Rickard and Pascoe $(2009)^*$
G46417	TrGAroC	$PBZQCO + OH \rightarrow C5CO2OHCO3$	6.07E-11	Rickard and Pascoe (2009)
G46418	TrGAroCN	$CATECHOL + NO_3 \rightarrow CATECIO + HNO_3$	9.9E-11	Rickard and Pascoe $(2009)^*$
G46419	TrGAroC	CATECHOL + $O_3 \rightarrow MALDALCO2H + HCOCO_2H + HO_2 + OH$	9.2E-18	Rickard and Pascoe (2009)
G46420	TrGAroC	CATECHOL + OH $\rightarrow$ CATEC10	1.0E-10	Rickard and Pascoe (2009)
G46421	TrGAroC	$C5COOHCO3H + OH \rightarrow C5CO2OHCO3$	8.01E-11	Rickard and Pascoe (2009)
G46422	TrGAroCN		2.60E-12	Rickard and Pascoe (2009)
G46423	TrGAroCN	NCATECHOL + OH $\rightarrow$ NCATECO2	3.47E-12	Rickard and Pascoe (2009)
G46424a	TrGAroC	$C5CO2OHCO3 + HO_2 \rightarrow C5COOHCO3H$	KAPHO2*(r_CO3_00H+r_CO3_03)	Rickard and Pascoe (2009)
G46424b	TrGAroC	$\label{eq:c5CO2OHCO3} C5CO2OHCO3 + HO_2 \rightarrow HOCOC4DIAL + HO_2 + CO + CO_2 + OH$	KAPHO2*r_CO3_OH	Rickard and Pascoe (2009)
G46425	TrGAroCN	CO3 + NO	KAPNO	Rickard and Pascoe (2009)
G46426	TrGAroCN	$C5CO2OHCO3 + NO_2 \rightarrow C5CO2OHPAN$	k_CH3C03_N02	Rickard and Pascoe (2009)*
G46427	TrGAroCN	$C5CO2OHCO3 + NO_3 \rightarrow HOCOC4DIAL + HO_2 + CO + CO_2 + NO_2$	KR02N03*1.74	Rickard and Pascoe (2009)
G46428	$\operatorname{TrGAroC}$	$C5CO2OHCO3 \rightarrow HOCOC4DIAL + HO_2 + CO + CO_2$	k1_R02RC03	Rickard and Pascoe (2009)
G46429	TrGAroCN	$BZEPOXMUC + NO_3 \rightarrow BZEMUCCO3 + HNO_3$	2.*KNO3AL*2.75	Rickard and Pascoe (2009)
G46430	TrGAroC	$\begin{split} & \text{BZEPOXMUC} + \text{O}_3 \rightarrow \text{EPXC4DIAL} + .125 \text{ HCHO} + \\ & \text{.1125 HCOCO}_2\text{H} + .0675 \text{ GLYOX} + .0675 \text{ H}_2\text{O}_2 + .82 \\ & \text{HO}_2 + .57 \text{ OH} + 1.265 \text{ CO} + .25 \text{ CO}_2 \end{split}$	2.00E-18	Rickard and Pascoe $(2009)^*$
G46431	TrGAroC	BZEPOXMUC + OH $\rightarrow$ .31 BZEMUCCO3 + .69 BZEMUCO2	6.08E-11	Rickard and Pascoe (2009)
G46432a	TrGAroCN	$NCATECO2 + HO_2 \rightarrow NCATECOOH$	k_R02_H02(temp,6)*(1r_ CHOHCH202_OH)	Rickard and Pascoe (2009)
G46432b	TrGAroCN	$\label{eq:NCATECO2} \begin{split} \text{NCATECO2} + \text{HO}_2 \rightarrow \text{NC4DCO2H} + \text{HCOCO}_2\text{H} + \text{HO}_2 \\ + \text{OH} \end{split}$	k_R02_H02(temp,6)*r_CH0HCH202_0H	Rickard and Pascoe $(2009)^*$
G46433	TrGAroCN	$\label{eq:ncategory} \begin{split} \text{NCATECO2} + \text{NO} & \rightarrow \text{NC4DCO2H} + \text{HCOCO}_2\text{H} + \text{HO}_2 \\ + \text{NO}_2 \end{split}$	KROZNO	Rickard and Pascoe $(2009)^*$
G46434	TrGAroCN	$\label{eq:calibratic} \begin{split} & \text{NCATECO2} + \text{NO}_3 \rightarrow \text{NC4DCO2H} + \text{HCOCO}_2\text{H} + \text{HO}_2 \\ & + \text{NO}_2 \end{split}$	KR02N03	Rickard and Pascoe $(2009)^*$

# G46435 G46436 G46437a G46437b	labels TrGAroCN TrGAroCN TrGAroCN TrGAroCN
FOCN FOCN FOCN	NPH NPH NPH NPH
TrGAroCN NPHENO2 + HO ₂ $\rightarrow$ MALDALCO2H + GLYOX + NO ₂ + OH TrGAroCN NPHENO2 + NO $\rightarrow$ MALDALCO2H + GLYOX + NO ₂	NPHENO2 + HO ₂ + OH NPHENO2 + NO
	+ 2 + 2
TrGAroCN TrGAroC	C CZ
Tr	TrG AroCN
	TrGAroCN
	<b>TrGAroCN</b>
G46445	TrGAroC
G46446	TrGAroC
G46447a	TrGAroCN
G46447b	TrGAroCN
G46448	<b>TrGAroCN</b>
G46449	TrG AroCN
G46450	TrGAroCN
G46451 G46452	TrGAroCN
G46453	TrGAroCN

#	labels	reaction	rate coefficient	reference
G46454	TrGAroCN	NPHENIO + $O_3 \rightarrow$ NPHEN1O2	k_C6H50_03	Rickard and Pascoe (2009), Tao and Li (1999)
G46455	TrGAroCN	DNPHEN + NO ₃ $\rightarrow$ NDNPHENO2	2.25E-15	Rickard and Pascoe (2009)
G46456	TrGAroCN	DNPHEN + OH $\rightarrow$ DNPHENO2	3.00E-14	Rickard and Pascoe (2009)
G46457	TrGAroCN	PHENOL + NO ₃ $\rightarrow$ .742 C6H5O + .742 HNO ₃ + .258 NPHENO2	3.8E-12	Rickard and Pascoe $(2009)^*$
G46458	$\operatorname{TrGAroC}$	PHENOL + OH $\rightarrow$ .06 C6H5O + .8 CATECHOL + .8 HO ₂ + .14 PHENO2	4.7E-13*EXP(1220./temp)	Rickard and Pascoe $(2009)^*$
G46459	TrGAroCN	$PBZQONE + NO_3 \rightarrow NBZQO2$	3.00E-13	Rickard and Pascoe (2009)
G46460	TrGAroC	$PBZQONE + OH \rightarrow PBZQO2$	4.6E-12	Rickard and Pascoe (2009)
G46461a	TrGAroC	$PHENO2 + HO_2 \rightarrow PHENOOH$	k_R02_H02(temp,6)*(1r_ CHOHCH202_OH)	Rickard and Pascoe (2009)
G46461b	TrGAroC	PHENO2 + HO ₂ $\rightarrow$ .71 MALDALCO2H + .71 GLYOX + .29 PBZQONE + HO ₂ + OH	k_RO2_HO2(temp,6)*r_CHOHCH2O2_OH	Rickard and Pascoe $(2009)^*$
G46462	TrGAroCN	PHENO2 + NO $\rightarrow$ .71 MALDALCO2H + .71 GLYOX + .29 PBZQONE + HO ₂ + NO ₂	KRO2NO	Rickard and Pascoe $(2009)^*$
G46463	TrGAroCN	PHENO2 + NO ₃ $\rightarrow$ .71 MALDALCO2H + .71 GLYOX + .29 PBZQONE + HO ₂ + NO ₂	KR02N03	Rickard and Pascoe $(2009)^*$
G46464	TrGAroC	PHENO2 $\rightarrow$ .71 MALDALCO2H + .71 GLYOX + .29 PBZQONE + HO ₂	k1_R02IS0PD02	Rickard and Pascoe $(2009)^*$
G46465	TrGAroC	$C615CO2OOH + OH \rightarrow C6125CO + OH$	9.42E-11	Rickard and Pascoe (2009)
G46466a	TrGAroC	$C5CO2DBCO3 + HO_2 \rightarrow C5CO2DCO3H$	KAPHO2* (r_CO3_00H+r_CO3_03)	Rickard and Pascoe (2009)
G46466b	TrGAroC	C5C02DBCO3 + HO ₂ $\rightarrow$ CH ₃ C(O) + HCOCOCHO + CO ₂ + OH	KAPHO2*r_CO3_OH	Rickard and Pascoe (2009)
G46467	TrGAroCN	$\begin{array}{l} C5CO2DBCO3 + NO \rightarrow CH_3C(O) + HCOCOCHO + CO_2 \\ + NO_2 \end{array}$	KAPNO	Rickard and Pascoe (2009)
G46468	TrGAroCN	$C5CO2DBCO3 + NO_2 \rightarrow C5CO2DBPAN$	k_CH3C03_N02	Rickard and Pascoe $(2009)^*$
G46469	TrGAroCN	$\begin{array}{l} C5CO2DBCO3 + NO_3 \rightarrow CH_3C(O) + HCOCOCHO + \\ CO_2 + NO_2 \end{array}$	KR02N03*1.74	Rickard and Pascoe (2009)
G46470	TrGAroC	$C5CO2DBCO3 \rightarrow CH_3C(O) + HCOCOCHO + CO_2$	k1_R02RC03	Rickard and Pascoe (2009)
G46471	TrGAroCN		k_RO2_HO2(temp,6)	Rickard and Pascoe (2009)
G46472a	TrGAroCN	NPHEN1O2 + NO $\rightarrow$ NPHEN1O + NO ₂	KROZNO	Rickard and Pascoe (2009)
G46472b	TrGAroCN	NPHEN102 + N0 ₂ $\rightarrow$ NPHEN10 + N0 ₃	k_C6H502_N02	Jagiella and Zabel (2007)*
G46473	TrGAroCN	NPHENIO2 + NO ₃ $\rightarrow$ NPHENIO + NO ₂ MDHENIO3 $\rightarrow$ MDHENIO + NO ₂	KR02N03	Rickard and Pascoe (2009)
6404/4	ILGATOCIN	$NFRENIO2 \rightarrow NFRENIO$	K1_KUZSKUZ	Kickard and Fascoe (2009)

#	lahels	reaction	rate coefficient	reference
G46475	TrGAroCN	$NPHENOOH + OH \rightarrow NPHENO2$	1.07E-10	Rickard and Pascoe (2009)
G46476	TrGAroCN	C6H5O + NO ₂ $\rightarrow$ HOC6H4NO2	k_C6H50_N02	Rickard and Pascoe (2009), Platz et al. (1998)*
G46477	<b>TrGAroC</b>	$\rm C6H5O+O_3\rightarrowC6H5O2$	k_C6H50_03	Rickard and Pascoe (2009), Tao and Li (1999)
G46478	TrGAroCN	$NCATECOOH + OH \rightarrow NCATECO2$	k_ROOHRO	Rickard and Pascoe (2009)
G46479	TrGAroC	$PBZQOOH + OH \rightarrow PBZQCO + OH$	1.23E-10	Rickard and Pascoe (2009)
G46480a	TrGAroC	$PBZQO2 + HO_2 \rightarrow PBZQOOH$	k_RO2_HO2(temp,6)*(1r_ CHOHCH2O2_OH-r_COCH2O2_OH)	Rickard and Pascoe (2009)
G46480b	<b>TrGAro</b> C	$PBZQO2 + HO_2 \rightarrow C5CO2OHCO3 + OH$	k_RO2_HO2(temp,6)*(r_CHOHCH2O2_ OH+r_COCH2O2_OH)	Rickard and Pascoe $(2009)^*$
G46481	TrGAroCN	$PBZQO2 + NO \rightarrow C5CO2OHCO3 + NO_2$	KR02N0	Rickard and Pascoe (2009)*
G46482	TrGAroCN	$PBZQO2 + NO_3 \rightarrow C5CO2OHCO3 + NO_2$	KRO2NO3	Rickard and Pascoe $(2009)^*$
G46483	TrGAroC	$PBZQO2 \rightarrow C5CO2OHCO3$	k1_R02s0R02	Rickard and Pascoe (2009)*
G46484	TrGAroC	$BZOBIPEROH + OH \rightarrow MALDIALCO3 + GLYOX$	8.16E-11	Rickard and Pascoe (2009)
G46485a	<b>TrGAroCN</b>	$DNPHENO2 + HO_2 \rightarrow DNPHENOOH$	k_RO2_HO2(temp,6)*(1r_ CHOHCH2O2_OH)	Rickard and Pascoe (2009)
G46485b	TrGAroCN	$\label{eq:DNPHENO2} \begin{split} \text{DNPHENO2} + \text{HO}_2 \rightarrow \text{NC4DCO2H} + \text{HCOCO}_2\text{H} + \text{NO}_2 \\ + \text{OH} \end{split}$	k_RO2_HO2(temp,6)*r_CHOHCH2O2_OH	Rickard and Pascoe $(2009)^*$
G46486	TrGAroCN	$\label{eq:DNPHENO2} \begin{split} \text{DNPHENO2} + \text{NO} & \rightarrow \text{NC4DCO2H} + \text{HCOCO}_2\text{H} + \text{NO}_2 \\ & + \text{NO}_2 \end{split}$	KRO2NO	Rickard and Pascoe $(2009)^*$
G46487	TrGAroCN	$\label{eq:DNPHENO2} \begin{split} \text{DNPHENO2} + \text{NO}_3 &\rightarrow \text{NC4DCO2H} + \text{HCOCO}_2\text{H} + \text{NO}_2 \\ &+ \text{NO}_2 \end{split}$	KRO2NO3	Rickard and Pascoe $(2009)^*$
G46488	TrGAroCN	$DNPHENO2 \rightarrow NC4DCO2H + HCOCO_2H + NO_2$	k1_R02ISOPD02	Rickard and Pascoe $(2009)^*$
G46489	TrGAroC	$BZBIPEROOH + OH \rightarrow BZOBIPEROH + OH$	9.77E-11	Rickard and Pascoe (2009)
G46490a	TrGAroC	$BZEMUCO2 + HO_2 \rightarrow BZEMUCOOH$	k_R02_H02(temp,6)	Rickard and Pascoe (2009)
G46490b	TrGAroC	$\begin{array}{l} \text{BZEMUCO2} + \text{HO}_2 \rightarrow .5 \text{ EPXC4DIAL} + .5 \text{ GLYOX} + .5 \\ \text{HO}_2 + .5 \text{ C3DIALO2} + .5 \text{ C32OH13CO} + \text{OH} \end{array}$	k_RO2_HO2(temp,6)	Rickard and Pascoe $(2009)^*$
G46491a	<b>TrGAroCN</b>	$BZEMUCO2 + NO \rightarrow BZEMUCNO3$	<pre>KRO2NO*alpha_AN(10,2,0,1,0, temp,cair)</pre>	Rickard and Pascoe (2009)
G46491b	<b>TrGAroCN</b>	$\begin{array}{l} \text{BZEMUCO2} + \text{NO} \rightarrow .5 \text{ EPXC4DIAL} + .5 \text{ GLYOX} + .5 \\ \text{HO}_2 + .5 \text{ C3DIALO2} + .5 \text{ C32OH13CO} + \text{NO}_2 \end{array}$	<pre>KRO2NO*(1alpha_AN(10,2,0,1,0, temp,cair))</pre>	Rickard and Pascoe $(2009)^*$
G46492	TrGAroCN	$\begin{array}{l} \text{BZEMUCO2} + \text{NO}_3 \rightarrow .5 \ \text{EPXC4DIAL} + .5 \ \text{GLYOX} + .5 \\ \text{HO}_2 + .5 \ \text{C3DIALO2} + .5 \ \text{C32OH13CO} + \text{NO}_2 \end{array}$	KRO2NO3	Rickard and Pascoe (2009)*

#	labels	reaction	rate coefficient	reference
G46493	$\operatorname{TrGAroC}$	BZEMUCO2 → .5 EPXC4DIAL + .5 GLYOX + .5 HO ₂ + .5 C3DIALO2 + .5 C32OH13CO	k1_R02s0R02	Rickard and Pascoe $(2009)^*$
G46494	TrGAroCN	$\label{eq:constraint} \begin{array}{l} {\rm C5CO2DBPAN+OH} \rightarrow {\rm HCOCOCHO+CH}_3{\rm CHO+CO}_2 \\ \\ + {\rm NO}_2 \end{array}$	3.28E-11	Rickard and Pascoe (2009)
G46495	TrGAroCN	$C5CO2DBPAN \rightarrow C5CO2DBCO3 + NO_2$	k_PAN_M	Rickard and Pascoe (2009)
G46496	TrGAroCN	$NBZQOOH + OH \rightarrow NBZQO2$	6.68E-11	Rickard and Pascoe (2009)
G46497	TrGAroC		k_ROOHRO	Rickard and Pascoe (2009)
G46498	TrGAroC	$\rm C6125CO+OH\rightarrowC5CO14O2+CO$	6.45E-11	Rickard and Pascoe (2009)
G46499a	TrGAroCN	$ m NBZQO2 + HO_2  ightarrow  m NBZQOOH$	k_RO2_HO2(temp,6)*(1r_COCH2O2_ OH)	Rickard and Pascoe (2009)
G46499b	TrGAroCN	$NBZQO2 + HO_2 \rightarrow C6CO4DB + NO_2 + OH$	k_R02_H02(temp,6)*r_C0CH202_0H	Rickard and Pascoe $(2009)^*$
G46500	TrGAroCN	$NBZQO2 + NO \rightarrow C6CO4DB + NO_2 + NO_2$	KR02N0	Rickard and Pascoe $(2009)^*$
G46501	TrGAroCN	$NBZQO2 + NO_3 \rightarrow C6CO4DB + NO_2 + NO_2$	KR02N03	Rickard and Pascoe $(2009)^*$
G46502	TrGAroCN	$NBZQO2 \rightarrow C6CO4DB + NO_2$	k1_R02s0R02	Rickard and Pascoe $(2009)^*$
G46503	TrGAroCN	DNPHENOOH + OH $\rightarrow$ DNPHENO2	k_ROOHRO	Rickard and Pascoe $(2009)$
G46504	TrGAroC	$CATEC102 + HO_2 \rightarrow CATEC100H$	k_RO2_HO2(temp,6)	Rickard and Pascoe (2009)
G46505a	TrGAroCN	$CATEC1O2 + NO \rightarrow CATEC1O + NO_2$	KR02N0	Rickard and Pascoe (2009)
G46505b	TrGAroCN	$CATEC1O2 + NO_2 \rightarrow CATEC1O + NO_3$	k_C6H502_N02	Jagiella and Zabel $(2007)^*$
G46506	TrGAroCN	$CATEC1O2 + NO_3 \rightarrow CATEC1O + NO_2$	KR02N03	Rickard and Pascoe (2009)
G46507	TrGAroC	$CATEC102 \rightarrow CATEC10$	k1_R02s0R02	Rickard and Pascoe (2009)
G46508	TrGAroC	BZEMUCCO3H + OH $\rightarrow$ BZEMUCCO3	4.37E-11	Rickard and Pascoe (2009)
G46509	TrGAroC	$C6H5OOH + OH \rightarrow C6H5O2$	3.60E-12	Rickard and Pascoe (2009)
G46510	TrGAroC	BZEMUCOOH + OH $\rightarrow$ BZEMUCCO + OH	1.31E-10	Rickard and Pascoe (2009)
G46511a	TrGAroC	$BZEMUCCO3 + HO_2 \rightarrow BZEMUCCO2H + O_3$	KAPHO2*r_CO3_O3	Rickard and Pascoe (2009)
G46511b	TrGAroC	$BZEMUCCO3 + HO_2 \rightarrow BZEMUCCO3H$	KAPHO2*r_CO3_OOH	Rickard and Pascoe (2009)
G46511c	TrGAroC	$BZEMUCCO3 + HO_2 \rightarrow C5DIALO2 + CO_2 + OH$	KAPHO2*r_CO3_OH	Rickard and Pascoe (2009)
G46512	TrGAroCN		KAPNO	Rickard and Pascoe (2009)
G46513	TrGAroCN		k_CH3C03_N02	Rickard and Pascoe (2009)
G46514	TrGAroCN	$BZEMUCCO3 + NO_3 \rightarrow C5DIALO2 + CO_2 + NO_2$	KR02N03*1.74	Rickard and Pascoe (2009)
G46515	TrGAroC		k1_R02RC03	Rickard and Pascoe $(2009)^*$
G46516	TrGAroC	$C6H5O2 + HO_2 \rightarrow C6H5OOH$	$k_RO2_HO2(temp, 6)$	Rickard and Pascoe (2009)
G46517	TrGAroCN	()	KR02N0	Rickard and Pascoe (2009)
G46518	TrGAroCN	$C6H5O2 + NO_3 \rightarrow C6H5O + NO_2$	KR02N03	Rickard and Pascoe (2009)
G46519	TrGAroC	-	k1_RO2sR02	Rickard and Pascoe (2009)
G46520	TrGAroCN	$C6H5O2 + NO_2 \rightarrow C6H5O + NO_3$	k_C6H5O2_NO2	Jagiella and Zabel (2007)

G47218	G47217	G47216	G47215	G47214	G47213	G47212	G47211	G47210		G47209b		G47209a	G47208	G47207	G47206	G47205	G47204	G47203	G47202b	G47202a	G47201	G47200	G46525	G46524		G46523b	G46523a		G46522b	G46522a	G46521	# 1
TrGTerCN	TrGTerC	IrGTerC	IrGTerC	<b>TrGTerCN</b>	TrGTerC	TrGTerC	TrGTerC	<b>IrGTerCN</b>		<b>TrGTerC</b>		IrGTerC	<b>TrGTerCN</b>	IrGTerCN	IrGTerC	IrGTerC	<b>TrGTerCN</b>	IrGTerCN	<b>IrGTerC</b>	IrGTerC	IrGTerC	<b>IrGTerCN</b>	<b>IrGAroC</b>	TrGAroCN		TrGAroCN	TrG AroCN		TrGAroC	<b>TrGAro</b> C	<b>TrGAroCN</b>	labels
$C722O2 + NO \rightarrow CH_3COCH_3 + C44O2 + NO_2$	$C722O2 + HO_2 \rightarrow C722OOH$	$C72100H + OH \rightarrow C72102$	$C72102 \rightarrow C72202$	$C72102 + NO \rightarrow C72202 + NO_2$	$C72102 + HO_2 \rightarrow C72100H$	$C716OOH + OH \rightarrow CO235C6CHO + OH$	$C71602 \rightarrow CO13C4CHO + CH_3C(O)$	$C716O2 + NO \rightarrow CO13C4CHO + CH_3C(O) + NO_2$		$C71602 + HO_2 \rightarrow CO13C4CHO + CH_3C(O) + OH$		$C71602 + HO_2 \rightarrow C71600H$	$C7PAN3 \rightarrow CO235C6CO3 + NO_2$	$C7PAN3 + OH \rightarrow CO235C5CHO + CO + NO_2$	$C235C6CO3H + OH \rightarrow CO235C6CO3$	$\rm CO235C6CO3 \rightarrow CO235C6O2 + CO_2$	$CO235C6CO3 + NO_2 \rightarrow C7PAN3$	$\rm CO235C6CO3 + \rm NO \rightarrow \rm CO235C6O2 + \rm CO_2 + \rm NO_2$	$\rm CO235C6CO3 + HO_2 \rightarrow CO235C6O2 + CO_2 + OH$	$\rm CO235C6CO3 + HO_2 \rightarrow C235C6CO3H$	$CO235C6CHO + OH \rightarrow CO235C6CO3$	$CO235C6CHO + NO_3 \rightarrow CO235C6CO3 + HNO_3$	$BZBIPERO2 \rightarrow GLYOX + HO_2 + BZFUONE$	BZBIPERO2 + NO ₃ $\rightarrow$ NO ₂ + GLYOX + HO ₂ + .5 BZFUONE + .5 BZFUONE	.5 BZFUONE	$\text{BZBIPERO2} + \text{NO} \rightarrow \text{NO}_2 + \text{GLYOX} + \text{HO}_2 + .5$	BZBIPERO2 + NO $\rightarrow$ BZBIPERNO3		BZBIPERO2 + $HO_2 \rightarrow OH + GLYOX + HO_2 + .5$	$BZBIPERO2 + HO_2 \rightarrow BZBIPEROOH$	$BZEMUCNO3 + OH \rightarrow BZEMUCCO + NO_2$	reaction
KRO2NO	k_RO2_HO2(temp,7)	1.27E-11	k1_R02pR02	KR02N0	k_RO2_HO2(temp,7)	1.20E-10	k1_R02sOR02	KR02N0		k_R02_H02(temp,7)*r_C0CH202_OH		k RO2 HO2(temp,7)*r COCH2O2 OOH	k_PAN_M	8.83E-13	4.75E-12	k1_R02RC03	k_CH3CO3_NO2	KAPNO	KAPH02*r_C03_OH	KAPH02*(r_C03_00H+r_C03_03)	6.70E-11	KNO3AL*5.5	k1_R02s0R02	KRO2NO3	temp,cair))	KRO2NO*(1alpha_AN(9,2,0,0,1,	<pre>KR02N0*alpha_AN(9,2,0,0,1,temp, cair)</pre>		k_RO2_HO2(temp,6)*r_BIPERO2_OH	k_RO2_HO2(temp,6)*(1r_BIPERO2_	4.38E-11	rate coefficient
Rickard and Pascoe $(2009)^*$	Rickard and Pascoe (2009)	Rickard and Pascoe (2009)	Rickard and Pascoe (2009)	Rickard and Pascoe $(2009)^*$	Rickard and Pascoe (2009)	Rickard and Pascoe (2009)	Rickard and Pascoe (2009)	Rickard and Pascoe $(2009)^*$	Sander et al. (2019)	Rickard and Pascoe (2009),	Sander et al. (2019)	Rickard and Pascoe (2009).	Rickard and Pascoe (2009)	Rickard and Pascoe (2009)	Rickard and Pascoe (2009)	Rickard and Pascoe (2009)	Rickard and Pascoe (2009)	Rickard and Pascoe (2009)	Rickard and Pascoe (2009)	Rickard and Pascoe (2009)	Rickard and Pascoe (2009)	Rickard and Pascoe (2009)	Rickard and Pascoe (2009)*	Rickard and Pascoe (2009)*		Rickard and Pascoe (2009)*	Rickard and Pascoe (2009)	sall et al. $(2010)^*$	Rickard and Pascoe (2009), Bird-	Rickard and Pascoe (2009)	Rickard and Pascoe (2009)	reference

#	labels	reaction	rate coefficient	reference
G47219	TrGTerC	$C72202 \rightarrow CH_3COCH_3 + C4402$	k1_R02tR02	Rickard and Pascoe (2009)
G47220	TrGTerC	$C72200H + OH \rightarrow C72202$	3.31E-11	Rickard and Pascoe (2009)
G47221	TrGTerC	$ROO6R3O2 \rightarrow ROO6R5O2$	5.68E10*EXP(-8745./temp)	Vereecken and Peeters (2012)
G47222	TrGTerCN	$\rm RO06R302 + N0 \rightarrow \rm RO06R30 + N0_2$	KROZNO	Vereecken and Peeters $(2012)^*$
G47223	TrGTerC	$ROO6R3O2 + HO_2 \rightarrow 7 LCARBON$	k_R02_H02(temp,7)	Vereecken and Peeters $(2012)^*$
G47224	TrGTerC	$RO06R302 \rightarrow RO06R30$	k1_R02sR02	Vereecken and Peeters (2012)
G47225	TrGTerC	$ROO6R30 \rightarrow 7 LCARBON + HO_2$	5.7E10*EXP(-2949./temp)	Vereecken and Peeters $(2012)^*$
G47226	TrGTerC	$ROO6R502 \rightarrow 7 LCARBON + OH$	9.17E10*EXP(-8706./temp)	Vereecken and Peeters $(2012)^*$
G47400	TrGAroC	TOLUENE + OH $\rightarrow$ .07 C6H5CH2O2 + .18 CRESOL + .18 HO ₂ + .65 TLBIPERO2 + .10 TLEPOXMUC + .10 HO ₂	1.8E-12*EXP(340./temp)	Rickard and Pascoe $(2009)^*$
G47401	TrGAroC	$C6H5CH2O2 + HO_2 \rightarrow C6H5CH2OOH$	1.5E-13*EXP(1310./temp)	Rickard and Pascoe (2009)
G47402a	TrGAroCN	$C6H5CH2O2 + NO \rightarrow C6H5CH2NO3$	<pre>KRO2NO*alpha_AN(7,1,0,0,0,temp, cair)</pre>	Rickard and Pascoe $(2009)^*$
G47402b	TrGAroCN	$C6H5CH2O2 + NO \rightarrow BENZAL + HO_2 + NO_2$	KRO2NO*(1alpha_AN(7,1,0,0,0, temp,cair))	Rickard and Pascoe $(2009)^*$
G47403	TrGAroCN	$C6H5CH2O2 + NO_3 \rightarrow BENZAL + HO_2 + NO_2$	KR02N03	Rickard and Pascoe $(2009)^*$
G47404	TrGAroC	$C6H5CH2O2 \rightarrow BENZAL + HO_2$	2.*(k_CH302*2.4E-14*EXP(1620./ temp))**(0.5)*R02	Rickard and Pascoe $(2009)^*$
G47405	TrGAroCN	CRESOL + NO ₃ $\rightarrow$ .103 CRESO2 + .103 HNO ₃ + .506 NCRESO2 + .391 TOL10 + .391 HNO ₃	1.4E-11	Rickard and Pascoe $(2009)^*$
G47406	$\operatorname{TrGAroC}$	CRESOL + OH $\rightarrow$ .2 CRESO2 + .727 MCATECHOL + .727 HO ₂ + .073 TOL10	4.65E-11	Rickard and Pascoe $(2009)^*$
G47407a	G47407a TrGAroC	$\text{TLBIPERO2} + \text{HO}_2 \rightarrow \text{TLBIPEROOH}$	k_R02_H02(temp,7)*(1r_BIPER02_ OH)	Rickard and Pascoe (2009)
G47407b	TrGAroC	TLBIPER02 + HO ₂ → OH + .6 GLYOX + .4 MGLYOX + HO ₂ + .2 C4MDIAL + .2 C5DICARB + .2 TLFUONE + .2 BZFUONE + .2 MALDIAL	k_RO2_HO2(temp,7)*r_BIPERO2_OH	Rickard and Pascoe $(2009)$ , Bird- sall et al. $(2010)^*$
G47408a	TrGAroCN	TLBIPERO2 + NO $\rightarrow$ NO ₂ + .6 GLYOX + .4 MGLYOX + HO ₂ + .2 C4MDIAL + .2 C5DICARB + .2 TLFUONE + .2 BZFUONE + .2 MALDIAL	<pre>KRO2NO*(1alpha_AN(11,2,0,0,1, temp,cair))</pre>	Rickard and Pascoe (2009)*
G47408b	TrGAroCN	$\text{TLBIPERO2} + \text{NO} \rightarrow \text{TLBIPERNO3}$	KRO2NO*alpha_AN(11,2,0,0,1, temp,cair)	Rickard and Pascoe $(2009)^*$

 $\mathbf{385}$ 

#	labels	reaction	rate coefficient
G47409	TrGAroCN	$\label{eq:thm:true} \begin{split} \text{TLBIPERO2} + \text{NO}_3 &\to \text{NO}_2 + .6 \text{ GLYOX} + .4 \text{ MGLYOX} \\ + \text{HO}_2 + .2 \text{ C4MDIAL} + .2 \text{ C5DICARB} + .2 \text{ TLFUONE} \\ + .2 \text{ BZFUONE} + .2 \text{ MALDIAL} \end{split}$	KRO2NO3
G47410	TrGAroC	TLBIPERO2 $\rightarrow$ .6 GLYOX + .4 MGLYOX + HO ₂ + .2 C4MDIAL + .2 C5DICARB + .2 TLFUONE + .2 BZFUONE + .2 MALDIAL	k1_R02s0R02
G47411	<b>TrGAroCN</b>	$\text{TLEPOXMUC} + \text{NO}_3 \rightarrow \text{TLEMUCCO3} + \text{HNO}_3$	KN03AL*2.75
G47412	TrGAroC	$\begin{split} \text{TLEPOXMUC} + \text{O}_3 &\to \text{EPXC4DIAL} + .125 \text{ CH}_3\text{CHO} + \\ .695 \text{ CH}_3\text{C}(\text{O}) + .57 \text{ CO} + .57 \text{ OH} + .125 \text{ HO}_2 + .1125 \\ \text{CH}_3\text{COCO}_2\text{H} + .0675 \text{ MGLYOX} + .0675 \text{ H}_2\text{O}_2 + .25 \text{ CO}_2 \end{split}$	5.00E-18
G47413	TrGAroC	TLEPOXMUC + OH $\rightarrow$ .31 TLEMUCCO3 + .69 TLEMUCO2	7.99E-11
G47414	TrGAroC	$C6H5CH2OOH + OH \rightarrow BENZAL + OH$	2.05E-11
G47415	TrGAroCN	$C6H5CH2NO3 + OH \rightarrow BENZAL + NO_2$	6.03E-12
G47416	TrGAroCN	$BENZAL + NO_3 \rightarrow C6H5CO3 + HNO_3$	2.40E-15
G47417	TrGAroC	$BENZAL + OH \rightarrow C6H5CO3$	5.9E-12*EXP(225./temp)
G47418a	TrGAroC	$CRESO2 + HO_2 \rightarrow CRESOOH$	k_RO2_HO2(temp,7)*(1r_ CHOHCH2O2_OH)
G47418b	TrGAroC	CRESO2 + HO ₂ $\rightarrow$ .68 C5CO14OH + .68 GLYOX + HO ₂ + .32 PTLQONE + OH	k_RO2_HO2(temp,7)*r_CHOHCH2O2_OH
G47419	<b>TrGAroCN</b>	CRESO2 + NO $\rightarrow$ .68 C5CO14OH + .68 GLYOX + HO ₂ + .32 PTLQONE + NO ₂	KRO2NO
G47420	TrGAroCN	$\label{eq:CRESO2} \begin{split} \text{CRESO2} + \text{NO}_3 &\rightarrow .68 \text{ C5CO14OH} + .68 \text{ GLYOX} + \text{HO}_2 \\ + .32 \text{ PTLQONE} + \text{NO}_2 \end{split}$	KRO2NO3
G47421	TrGAroC	$\label{eq:CRESO2} \begin{array}{l} \mbox{CRESO2} \rightarrow .68 \ \mbox{C5CO14OH} + .68 \ \mbox{GLYOX} + \mbox{HO}_2 + .32 \\ \\ \mbox{PTLQONE} \end{array}$	k1_R02IS0PD02
G47422a	<b>TrGAroCN</b>	$NCRESO2 + HO_2 \rightarrow NCRESOOH$	k_RO2_HO2(temp,7)*(1r_ CHOHCH2O2_OH)
G47422b	<b>TrGAroCN</b>	$\label{eq:crescale} \begin{array}{l} \mathrm{NCRESO2} \ + \ \mathrm{HO}_2 \ \rightarrow \ \mathrm{C5CO14OH} \ + \ \mathrm{GLYOX} \ + \ \mathrm{NO}_2 \ + \\ \mathrm{OH} \end{array}$	k_RO2_HO2(temp,7)*r_CHOHCH2O2_OH
G47423	<b>TrGAroCN</b>	$\mathrm{NCRESO2} + \mathrm{NO} \rightarrow \mathrm{C5CO14OH} + \mathrm{GLYOX} + \mathrm{NO}_2 + \mathrm{NO}_2$	KRO2NO
G47424	TrGAroCN	$\label{eq:NCRESO2} \begin{split} \text{NCRESO2} \ + \ \text{NO}_3 \ \rightarrow \ \text{C5CO14OH} \ + \ \text{GLYOX} \ + \ \text{NO}_2 \ + \\ \text{NO}_2 \end{split}$	KRO2NO3
CA7495	TrGAroCN	$NCRESO2 \rightarrow C5CO14OH + GLYOX + NO_{2}$	k1 RO2ISOPDO2

G4745         TicAnGN         TICANGN <thticangn< th=""> <thticangn< th=""> <thti< th=""><th>#</th><th>labels</th><th>reaction</th><th>rate coefficient</th><th>reference</th></thti<></thticangn<></thticangn<>	#	labels	reaction	rate coefficient	reference
$ \begin{array}{cccccccccccccccccccccccccccccccccccc$	G47426	TrGAroCN	$TOL1O + NO_2 \rightarrow TOL1OHNO2$	k_C6H50_N02	Rickard and Pascoe (2009), Platz et al. (1998)*
$ \begin{array}{cccccccccccccccccccccccccccccccccccc$	G47427	$\operatorname{TrGAroC}$	$TOL1O + O_3 \rightarrow OXYL1O2$	k_C6H50_03	Rickard and Pascoe (2009), Tao and Li (1999)
$ \begin{array}{ccccccc} \mbox{IncArtecHoL} & 0_3 \rightarrow \mbox{MC3TEGHOL} & 0_3 \rightarrow \mbox{MC3TEGHOL} & 0_3 \rightarrow \mbox{MC3TEGHOL} & 0_3 \rightarrow \mbox{MC3TEGHOL} & 0_1 \rightarrow \mbox$	G47428	TrGAroCN		1.7E-10*1.0	Rickard and Pascoe (2009)
$ \begin{array}{llllllllllllllllllllllllllllllllllll$	G47429	TrGAroC	$\label{eq:MCATECHOL} \begin{split} \text{MCATECHOL} + \text{O}_3 \rightarrow \text{MC3ODBCO2H} + \text{HCOCO}_2\text{H} + \\ \text{HO}_2 + \text{OH} \end{split}$	2.8E-17	Rickard and Pascoe $(2009)^*$
$ \begin{array}{cccccccccccccccccccccccccccccccccccc$	G47430	TrGAroC		2.0E-10*1.0	Rickard and Pascoe (2009)
$ \begin{array}{cccccccccccccccccccccccccccccccccccc$	G47431	TrGAroC		9.64E-11	Rickard and Pascoe (2009)
$ \begin{array}{cccccccccccccccccccccccccccccccccccc$	G47432	TrGAroCN		7.16E-11	Rickard and Pascoe (2009)
aTicAnoCTLEMUCCO3 + HO2 $\rightarrow$ C615C0202 + CO2 + OHKAPH02*r_C03_0HbTicAnoCTLEMUCCO3 + HO2 $\rightarrow$ TLEMUCCO3HKAPH02*r_C03_0HcTicAnoCTLEMUCCO3 + NO2 $\rightarrow$ TLEMUCCO3HKAPH02*r_C03_0HTicAnoCTLEMUCCO3 + NO2 $\rightarrow$ TLEMUCCO3HKAPH02*r_C03_0HTicAnoCTLEMUCCO3 + NO2 $\rightarrow$ TLEMUCCO3HKAPH02*r_C03_0HTicAnoCTLEMUCCO3 + NO2 $\rightarrow$ TLEMUCCO3HKAPH02*r_C03_0HTicAnoCTLEMUCCO3 + NO2 $\rightarrow$ TLEMUCCO3HKAPH02*r_C03_0DHTicAnoCTLEMUCCO3 + NO2 $\rightarrow$ TLEMUCO0HK_CH3C03_NO2TicAnoCTLEMUCCO2 + HO2 $\rightarrow$ TLEMUCO0HKapcoco3TicAnoCTLEMUCCO2 + HO2 $\rightarrow$ TLEMUCO0HKapcoco3TicAnoCTLEMUCCO2 + HO2 $\rightarrow$ 5 C3D1AL02 + 5 C02H3CHO +K_LD2.R02C02020HTicAnoCTLEMUCO2 + NO $\rightarrow$ TLEMUCNO3K_R02.H02(temp, 7)*(t_CH0HCH202_10H)TicAnoCTLEMUCO2 + 5 C02H3CHO + K_R02.H02(temp, 7)*(t_CH0HCH202_10H)TicAnoCTLEMUCO2 + 5 C02H3CHO + K_R02.H02(temp, 7)*(t_CH0HCH202_10H)TicAnoCTLEMUCO2 + 5 C02H3CHO + K_R02.H02(temp, 7)*(t_CH0HCH202_10H)	G47433	TrGAroC		7.99Е-11	Rickard and Pascoe (2009)
$ \begin{array}{llllllllllllllllllllllllllllllllllll$	G47434a	TrGAroC		KAPHO2*r_CO3_OH	Rickard and Pascoe (2009)
cTrGAroCTLEMUCCO3 + HO2 → TLEMUCCO3HKAPH02*r_C03_OHTrGAroCNTLEMUCCO3 + NO → 7G15C0202 + CO2 + NO2KAPM0TrGAroCNTLEMUCCO3 + NO → 7G15C0202 + CO2 + NO2KAPM0TrGAroCNTLEMUCCO3 + NO2 → 7LEMUCCO3HKAPM0TrGAroCTLEMUCC03 + NO2 → 7LEMUCCO3HKAPM0TrGAroCTLEMUCC03 + NO2 → 7LEMUCO0HKAPC022017 + CO2022 + CO2 + NO2TrGAroCTLEMUCC03 + G15C0202 + CO2 + NO2K1 R020033TrGAroCTLEMUCC02 + HO2 → 5 C3DIAL02 + 5 C02H3CH0k_R02-H02(temp, 7)*(1-r_DTrGAroCTLEMUC02 + NO → TLEMUCN03k_R02-H02(temp, 7)*(1, -r_DTrGAroCTLEMUC02 + NO → TLEMUCN03k_R0200-atr202_0H)DTrGAroCTLEMUC02 + NO → TLEMUCN03k_R0200-atr202_0H)DTrGAroCTLEMUC02 + NO → TLEMUCN03k_R0200-atr202_0H)DTrGAroCTLEMUC02 + NO → 5 C3DIAL02 + 5 C02H3CH0k_R0200-atr202_0H)DTrGAroCNTLEMUC02 + NO → 5 C3DIAL02 + 5 C02H3CH0kR0200-atr200-atr300-atr300-atr300-atr300-atr300-atr300-atr300-atr300-atr300-atr300-atr300-atr300-atr300-atr300-atr300-atr300-atr300-atr300-atr300-atr300-atr300-atr300-atr300-atr300-atr300-atr300-atr300-atr300-atr300-atr300-atr300-atr300-atr300-atr300-atr300-atr300-atr300-atr300-atr300-atr300-atr300-atr300-atr300-atr300-atr300-atr300-atr300-atr300-atr300-atr300-atr300-atr300-atr300-atr300-atr300-atr300-atr300-atr300-atr300-atr300-atr300-atr300-atr300-atr300-atr300-atr300-atr300-atr300-atr300-atr300-atr300-atr300-atr300-atr300-atr300-atr300-atr300-atr300-atr300-atr300-atr300-atr300-atr300-atr300-atr300-atr300-atr300-atr300-atr300-atr300-atr300-atr300-atr300-atr300-atr300-atr300-atr300-atr300-atr300-atr300-atr300-atr300-atr300	G47434b	TrGAroC		KAPHO2*r_CO3_O3	Rickard and Pascoe (2009)
$ \begin{array}{llllllllllllllllllllllllllllllllllll$	G47434c	TrGAroC	$TLEMUCCO3 + HO_2 \rightarrow TLEMUCCO3H$	KAPHO2*r_CO3_OOH	Rickard and Pascoe (2009)
$ \begin{array}{llllllllllllllllllllllllllllllllllll$	G47435	TrGAroCN	$TLEMUCCO3 + NO \rightarrow C615CO2O2 + CO_2 + NO_2$	KAPNO	Rickard and Pascoe (2009)
$ \begin{array}{llllllllllllllllllllllllllllllllllll$	G47436	TrGAroCN	$TLEMUCCO3 + NO_2 \rightarrow TLEMUCPAN$	k_CH3C03_N02	Rickard and Pascoe $(2009)^*$
$ \begin{array}{llllllllllllllllllllllllllllllllllll$	G47437	TrGAroCN	$TLEMUCCO3 + NO_3 \rightarrow C615CO2O2 + CO_2 + NO_2$	KR02N03*1.74	Rickard and Pascoe (2009)
a TrGAroC TLEMUCO2 + HO ₂ $\rightarrow$ TLEMUCOOH k_R02_HO2 (temp, 7)*(1r_ CHORCH202_OH-r_COCH202_OH) CHORCH202_OH-r_COCH202_OH) TrGAroC TLEMUCO2 + HO ₂ $\rightarrow$ 5 C3DIALO2 + 5 C02H3CHO + k_R02_H02(temp, 7)*(r_CHOHCH202_OH) CHORCH202_OH) KR02NO*alpha_AN(11, 2, 1, 0, 0, 0) TrGAroCN TLEMUCO2 + NO $\rightarrow$ 5 C3DIALO2 + 5 C02H3CHO + k_R02NO*alpha_AN(11, 2, 1, 0, 0, 0) TrGAroCN TLEMUCO2 + NO $\rightarrow$ 5 C3DIALO2 + 5 C02H3CHO + k_R02NO*alpha_AN(11, 2, 1, 0, 0, 0) TrGAroCN TLEMUCO2 + NO $\rightarrow$ 5 C3DIALO2 + 5 C02H3CHO + kR02NO*(1alpha_AN(11, 2, 1, 0, 0, 0)) TrGAroCN TLEMUCO2 + NO $\rightarrow$ 5 C3DIALO2 + 5 C02H3CHO + kR02NO*(1alpha_AN(11, 2, 1, 0, 0)) TrGAroCN TLEMUCO2 + NO $\rightarrow$ 5 C3DIALO2 + 5 C02H3CHO + kR02NO*(1alpha_AN(11, 2, 1, 0, 0)) TrGAroCN TLEMUCO2 + NO $\rightarrow$ 5 C3DIALO2 + 5 C02H3CHO + 5 kR02NO*(1alpha_AN(11, 2, 1, 0, 0)) TrGAroCN TLEMUCO2 + NO $\rightarrow$ 5 C3DIALO2 + 5 C02H3CHO + 5 kR02NO*(1alpha_AN(11, 2, 1, 0, 0)) TrGAroC TLEMUCO2 $\rightarrow$ 5 C3DIALO2 + 5 C02H3CHO + 5 kR02NO3 TrGAroC C6H5CO3 + HO ₂ $\rightarrow$ 5 C3DIALO2 + 5 C02H3CHO + 5 k1_R02SORO2 TrGAroC C6H5CO3 + HO ₂ $\rightarrow$ 5 C4DIAL + 5 MGLYON + 5 HO ₂ TrGAroC C6H5CO3 + HO ₂ $\rightarrow$ 5 C6H5CO3H 1.1.1E-11*EXP(364./temp)*0.55 TrGAroC C6H5CO3 + HO ₂ $\rightarrow$ PHCOOH + O ₃ 1.1.1E-11*EXP(364./temp)*0.15 TrGAroCN C6H5CO3 + NO ₂ $\rightarrow$ PBZN kAPNO	G47438	TrGAroC	$\text{TLEMUCCO3} \rightarrow \text{C615CO2O2} + \text{CO}_2$	k1_R02RC03	Rickard and Pascoe $(2009)^*$
bTrGAroCTLEMUCO2 + HO2 → .5 C3DIALO2 + .5 CO2H3CHO + .5 EPXC4DIAL + .5 MGLYOX + .5 HO2 + OHCGHOFC20_HOT R_RO2_HO2(temp, 7)*(r_CGHO20_OH)aTrGAroC.5 EPXC4DIAL + .5 MGLYOX + .5 HO2 + OHR_RO2_HO2(temp, 7)*(r_CGHOFC20_OH)bTrGAroCNTLEMUCO2 + NO → TLEMUCNO3RR02NO*alpha_AN(11, 2, 1, 0, 0, temp, cair)bTrGAroCNTLEMUCO2 + NO → .5 C3DIALO2 + .5 CO2H3CHO + .5 EPXC4DIAL + .5 MGLYOX + .5 HO2 + NO2RR02NO*alpha_AN(11, 2, 1, 0, 0, temp, cair)bTrGAroCNTLEMUCO2 + NO → .5 C3DIALO2 + .5 CO2H3CHO + .5 EPXC4DIAL + .5 MGLYOX + .5 HO2 + NO2RR02NO*(1-alpha_AN(11, 2, 1, 0, 0, temp, cair))TrGAroCNTLEMUCO2 + NO 3 → .5 C3DIALO2 + .5 CO2H3CHO + .5RR02NO*(1-alpha_AN(11, 2, 1, 0, 0, temp, cair))TrGAroCTLEMUCO2 + NO 3 → .5 C3DIALO2 + .5 CO2H3CHO + .5RR02NO*(1-alpha_AN(11, 2, 1, 0, 0, temp, cair))TrGAroCTLEMUCO2 + NO 3 → .5 C3DIALO2 + .5 CO2H3CHO + .5RR02NO*(1-alpha_AN(11, 2, 1, 0, 0, temp, cair))TrGAroCTLEMUCO2 + NO 3 → .5 C3DIALO2 + .5 CO2H3CHO + .5RR02NO*(1-alpha_AN(11, 2, 1, 0, 0, temp, cair))TrGAroCTLEMUCO2 + NO 2 → .5 C3DIALO2 + .5RR02NO*(1-alpha_AN(11, 2, 1, 0, 0, temp, cair))TrGAroCC6H5CO3 + HO2 → O2HO2 + NO2TrGAroCC6H5CO3 + HO2 → O2 + OH1.1E-11*EXP(364./temp)*0.65TrGAroCC6H5CO3 + HO2 → PHCOOH + 031.1E-11*EXP(364./temp)*0.20TrGAroCNC6H5CO3 + NO → C6H5O2 + CO2 + NO21.1E-11*EXP(364./temp)*0.20TrGAroCNC6H5CO3 + NO 2 → PHCOOH + 031.1E-11*EXP(364./temp)*0.20TrGAroCNC6H5CO3 + NO 2 → PHCOOH + 031.1E-11*EXP(364./temp)*0.	G47439a	TrGAroC	$TLEMUCO2 + HO_2 \rightarrow TLEMUCOOH$	$k_R02_H02(temp,7)*(1r_$	Rickard and Pascoe $(2009)$
bTrGAroCTLEMUC02 + H02 → 5 C3DIAL02 + .5 C02H3CH0 +k_R02_H02 (temp, 7)*(r_CH0HCH202_aTrGAroCN.5 EPXC4DIAL + .5 MGLYOX + .5 H02 + 0H $OH+r_{-C0CH202_0H}$ bTrGAroCNTLEMUC02 + NO → TLEMUCNO3 $CH02.10H$ bTrGAroCNTLEMUC02 + NO → .5 C3DIAL02 + .5 C02H3CH0 + $KR02N0*alpha_AN(11, 2, 1, 0, 0, 0, 0)$ trGAroCNTLEMUC02 + NO → .5 C3DIAL02 + .5 C02H3CH0 + $KR02N0*(1alpha_AN(11, 2, 1, 0, 0, 0, 0))$ TrGAroCNTLEMUC02 + NO → .5 C3DIAL02 + .5 C02H3CH0 + $KR02N0*(1alpha_AN(11, 2, 1, 0, 0, 0, 0))$ TrGAroCTLEMUC02 + NO3 → .5 C3DIAL02 + .5 C02H3CH0 + $KR02N0*(1alpha_AN(11, 2, 1, 0, 0, 0, 0))$ TrGAroCTLEMUC02 + NO3 → .5 C3DIAL02 + .5 C02H3CH0 + .5 $KR02N0*(1alpha_AN(11, 2, 1, 0, 0, 0))$ TrGAroCTLEMUC02 + NO3 → .5 C3DIAL02 + .5 C02H3CH0 + .5 $KR02N0*(1alpha_AN(11, 2, 1, 0, 0, 0))$ TrGAroCTLEMUC02 → .5 C3DIAL02 + .5 C02H3CH0 + .5 $KR02N03$ TrGAroCC6H5C03 + H02 → .5 C3DIAL02 + .5 C02H3CH0 + .5 $Kl_1R02N03TrGAroCC6H5C03 + H02 → .5 C3DIAL02 + .5L1.E-11*EXP(364./temp)*0.65TrGAroCC6H5C03 + H02 → PHCO0H + .031.1E-11*EXP(364./temp)*0.20TrGAroCNC6H5C03 + N02 → C6H502 + C02 + N021.1E-11*EXP(364./temp)*0.20TrGAroCNC6H5C03 + N02 → C6H502 + C02 + N021.1E-11*EXP(364./temp)*0.20TrGAroCNC6H5C03 + N02 → C6H502 + C02 + N021.1E-11*EXP(364./temp)*0.15TrGAroCNC6H5C03 + N02 → C6H502 + C02 + N021.1E-11*EXP(364./temp)*0.15TrGAroCNC6H5C03 + N02 → C6H502 + C02 + N021.1E-11*EXP(364./temp$				CHOHCH202_OH-r_COCH202_OH)	
a TrGAroCN TLEMUCO2 + NO $\rightarrow$ TLEMUCNO3 $\rightarrow$ HO2 + OH $_{\rm UH+T-GUCHZU2,UH}$ TrGAroCN TLEMUCO2 + NO $\rightarrow$ 5 C3DIALO2 + .5 C02H3CHO + KR02N0*a1pha_AN(11, 2, 1, 0, 0, temp, cair) TrGAroCN TLEMUCO2 + NO $\rightarrow$ 5 C3DIALO2 + .5 C02H3CHO + KR02N0*(1-a1pha_AN(11, 2, 1, 0, 0, temp, cair)) TrGAroCN TLEMUCO2 + NO $\rightarrow$ 5 C3DIALO2 + .5 C02H3CHO + KR02N0*(1-a1pha_AN(11, 2, 1, 0, 0, temp, cair)) TrGAroCN TLEMUCO2 + NO $\rightarrow$ 5 C3DIALO2 + .5 C02H3CHO + KR02N08*(1-a1pha_AN(11, 2, 1, 0, 0, temp, cair)) TrGAroCN TLEMUCO2 + NO $\rightarrow$ .5 C3DIALO2 + .5 C02H3CHO + .5 temp, cair)) TrGAroC TLEMUCO2 + NO $\rightarrow$ .5 C3DIALO2 + .5 C02H3CHO + .5 temp, cair)) TrGAroC TLEMUCO2 $\rightarrow$ .5 C3DIALO2 + .5 C02H3CHO + .5 timp, cair)) TrGAroC C6H5CO3 + HO2 $\rightarrow$ .5 C3DIALO2 + .5 C02H3CHO + .5 timp, cair)) TrGAroC C6H5CO3 + HO2 $\rightarrow$ .5 C3DIALO2 + .5 C02H3CHO + .5 tilter .11*EXP(364./temp)*0.65 tilter .1.16-11*EXP(364./temp)*0.20 tilter .1.6AroC C6H5CO3 + HO2 $\rightarrow$ C6H5CO2 + CO2 + NO2 $\rightarrow$ .1.16-11*EXP(364./temp)*0.20 tilter .1.6AroC C6H5CO3 + NO2 $\rightarrow$ C6H5CO2 + CO2 + NO2 $\rightarrow$ .1.16-11*EXP(364./temp)*0.15 tilter .1.6AroC C6H5CO3 + NO2 $\rightarrow$ PBZN $k_{C}$ .20 $k_{A}$	G47439b		$TLEMUCO2 + HO_2 \rightarrow .5 C3DIALO2 + .5 CO2H3CHO + $	k_R02_H02(temp,7)*(r_CH0HCH202_	Rickard and Pascoe $(2009)^*$
a TrGAroCN TLEMUCO2 + NO $\rightarrow$ TLEMUCNO3 KR02N0*alpha_AN(11,2,1,0,0, temp, cair) b TrGAroCN TLEMUCO2 + NO $\rightarrow$ 5 C3DIALO2 + .5 C02H3CHO + KR02N0*(11,2,1,0,0, temp, cair)) TrGAroCN TLEMUCO2 + NO $\rightarrow$ .5 C3DIALO2 + .5 C02H3CHO + KR02N0*(1alpha_AN(11,2,1,0,0, temp, cair)) TrGAroCN TLEMUCO2 + NO $\rightarrow$ .5 C3DIALO2 + .5 C02H3CHO + .5 KR02N03 TrGAroC TLEMUCO2 + NO $\rightarrow$ .5 C3DIALO2 + .5 C02H3CHO + .5 k1_R02S0C3 TrGAroC TLEMUCO2 $\rightarrow$ .5 C3DIALO2 + .5 C02H3CHO + .5 k1_R02S0C3 TrGAroC C6H5CO3 + HO ₂ $\rightarrow$ .5 C3DIALO2 + .5 C02H3CHO + .5 k1_R02S0R02 TrGAroC C6H5CO3 + HO ₂ $\rightarrow$ C6H5CO3H O $\rightarrow$ .5 (1.1E-11*EXP(364./temp)*0.65 TrGAroC C6H5CO3 + HO ₂ $\rightarrow$ PHCOOH + .0 $\rightarrow$ 1.1E-11*EXP(364./temp)*0.15 TrGAroC C6H5CO3 + NO $\rightarrow$ C6H5CO2 + CO ₂ + NO ₂ $\rightarrow$ 1.1E-11*EXP(364./temp)*0.15 TrGAroC C6H5CO3 + NO $\rightarrow$ C6H5CO2 + CO ₂ + NO ₂ $\rightarrow$ 1.1E-11*EXP(364./temp)*0.15 TrGAroC C6H5CO3 + NO $\rightarrow$ C6H5CO2 + CO ₂ + NO ₂ $\rightarrow$ 1.1E-11*EXP(364./temp)*0.15 TrGAroC C6H5CO3 + NO $\rightarrow$ C6H5CO2 + CO ₂ + NO ₂ $\rightarrow$ KAPNO			.5 EPXC4DIAL + .5 MGLYOX + .5 $HO_2$ + OH	0H+r_CUCH2U2_0H)	
$ \begin{array}{llllllllllllllllllllllllllllllllllll$	G47440a	TrGAroCN		KRO2NO*alpha_AN(11,2,1,0,0, temp,cair)	Rickard and Pascoe (2009)
$ \begin{array}{c ccccccccccccccccccccccccccccccccccc$	G47440b		$TLEMUCO2 + NO \rightarrow .5 C3DIALO2 + .5 CO2H3CHO +$	KR02NO*(1alpha_AN(11,2,1,0,0,	Rickard and Pascoe $(2009)^*$
$ \begin{array}{c ccccccccccccccccccccccccccccccccccc$			.5 EPXC4DIAL + .5 MGLYOX + .5 $HO_2 + NO_2$	temp,cair))	
$ \begin{array}{c ccccccccccccccccccccccccccccccccccc$	G47441	TrGAroCN	TLEMUCO2 + NO ₃ $\rightarrow$ .5 C3DIALO2 + .5 C02H3CHO + .5 EPXC4DIAL + .5 MGLYOX + .5 HO ₂ + NO ₂	KRO2NO3	Rickard and Pascoe $(2009)^*$
$ \begin{array}{llllllllllllllllllllllllllllllllllll$	G47442	$\operatorname{TrGAroC}$	+	k1_R02s0R02	Rickard and Pascoe $(2009)^*$
$ \begin{array}{llllllllllllllllllllllllllllllllllll$	G47443a	TrGAroC	$C6H5CO3 + HO_2 \rightarrow C6H5CO3H$	1.1E-11*EXP(364./temp)*0.65	Roth et al. $(2010)$
$\label{eq:relation} \begin{array}{llllllllllllllllllllllllllllllllllll$	G47443b	TrGAroC	$C6H5CO3 + HO_2 \rightarrow C6H5O2 + CO_2 + OH$	1.1E-11*EXP(364./temp)*0.20	Roth et al. $(2010)$
$\label{eq:TrGAroCN} \begin{array}{ccc} C6H5CO3 + NO \rightarrow C6H5O2 + CO_2 + NO_2 & \mbox{kAPND} \\ TrGAroCN & C6H5CO3 + NO_2 \rightarrow PBZN & \mbox{k_CH3CO3_NO2} \\ \end{array}$	G47443c	TrGAroC	$C6H5CO3 + HO_2 \rightarrow PHCOOH + O_3$	1.1E-11*EXP(364./temp)*0.15	Roth et al. $(2010)$
TrGAroCN $C6H5CO3 + NO_2 \rightarrow PBZN$ k_CH3CO3_ND2	G47444	TrGAroCN	$C6H5CO3 + NO \rightarrow C6H5O2 + CO_2 + NO_2$	KAPNO	Rickard and Pascoe (2009)
	G47445	TrGAroCN	$C6H5CO3 + NO_2 \rightarrow PBZN$	k_CH3C03_N02	Rickard and Pascoe $(2009)^*$

 $\mathbf{387}$ 

5.03E-12
4.65E-11
k_C6H50_03
K_COHPO_NOZ
2.3E-11
1.00E - 12
k_PAN_M*0.67
1.06E-12
1.10E - 12
4.66E-12
4.06E-11
3.06E-11
7.04E-11
k_PAN_M
5.96E-11
6.29E-11
5.98E-11
k_C6H50_NO2
k1_R02sR02
KRO2NO3
k_C6H502_N02
KRO2NO
k_RO2_HO2(temp,7)
2.8E-12
3.13E-13*1.0
1.07E-10
1.15E - 10
k1_R02RC03
KR02N03*1.74
rate coefficient

#	labels	reaction	rate coefficient	reference
G47477	TrGAroC	$MCATEC102 + HO_2 \rightarrow MCATEC100H$	k_RO2_HO2(temp,7)	Rickard and Pascoe (2009)
G47478	TrGAroCN	$MCATEC1O2 + NO \rightarrow MCATEC1O + NO_2$	KR02N0	Rickard and Pascoe $(2009)$
G47479	TrGAroCN	$MCATEC102 + NO_2 \rightarrow MCATEC10 + NO_3$	k_C6H502_N02	Jagiella and Zabel $(2007)^*$
G47480	TrGAroCN	$MCATEC102 + NO_3 \rightarrow MCATEC10 + NO_2$	KR02N03	Rickard and Pascoe (2009)
G47481	TrGAroC	$MCATEC102 \rightarrow MCATEC10$	k1_R02s0R02	Rickard and Pascoe (2009)
G47482a	TrGAroCN	$NPTLQO2 + HO_2 \rightarrow NPTLQOOH$	k_R02_H02(temp,7)*(1r_C0CH202_	Rickard and Pascoe (2009)
			(HO	
G47482b	TrGAroCN	$NPTLQO2 + HO_2 \rightarrow C7CO4DB + NO_2 + OH$	k_R02_H02(temp,7)*r_C0CH202_0H	Rickard and Pascoe $(2009)^*$
G47483	TrGAroCN	$NPTLQO2 + NO \rightarrow C7CO4DB + NO_2 + NO_2$	KR02N0	Rickard and Pascoe $(2009)^*$
G47484	TrGAroCN	$NPTLQO2 + NO_3 \rightarrow C7CO4DB + NO_2 + NO_2$	KR02N03	Rickard and Pascoe $(2009)^*$
G47485	TrGAroCN	$\text{NPTLQO2} \rightarrow \text{C7CO4DB} + \text{NO}_2$	k1_R02s0R02	Rickard and Pascoe $(2009)^*$
G47486a	TrGAroC	$\rm PTLQO2 + HO_2 \rightarrow \rm PTLQOOH$	k_R02_H02(temp,7)*(1r_ CH0HCH202_0H-r_C0CH202_0H)	Rickard and Pascoe (2009)
G47486b	$\operatorname{TrGAroC}$	$\text{PTLQO2} + \text{HO}_2 \rightarrow \text{C6CO2OHCO3} + \text{OH}$	k_R02_H02(temp,7)*(r_CH0HCH202_	Rickard and Pascoe $(2009)^*$
			OH+r_COCH202_OH)	
G47487	TrGAroCN	$PTLQO2 + NO \rightarrow C6CO2OHCO3 + NO_2$	KRO2NO	Rickard and Pascoe $(2009)^*$
G47488	TrGAroCN	$PTLQO2 + NO_3 \rightarrow C6CO2OHCO3 + NO_2$	KR02N03	Rickard and Pascoe $(2009)^*$
G47489	TrGAroC	$PTLQO2 \rightarrow C6CO2OHCO3$	k1_R02s0R02	Rickard and Pascoe $(2009)^*$
G47490	TrGAroCN	$DNCRES + NO_3 \rightarrow NDNCRESO2$	7.83E-15	Rickard and Pascoe (2009)
G47491	TrGAroCN	$\text{DNCRES} + \text{OH} \rightarrow \text{DNCRESO2}$	5.10E-14	Rickard and Pascoe (2009)
G47492	TrGAroCN	$NCRES102 + HO_2 \rightarrow NCRES100H$	$k_RO2_HO2(temp,7)$	Rickard and Pascoe (2009)
G47493	TrGAroCN	$NCRESIO2 + NO \rightarrow NCRESIO + NO_2$	KR02N0	Rickard and Pascoe (2009)
G47494	TrGAroCN	$NCRES102 + NO_2 \rightarrow NCRES10 + NO_3$	k_C6H502_N02	Jagiella and Zabel $(2007)^*$
G47495	TrGAroCN	$NCRES1O2 + NO_3 \rightarrow NCRES1O + NO_2$	KR02N03	Rickard and Pascoe (2009)
G47496	TrGAroCN	$NCRES102 \rightarrow NCRES10$	k1_R02sR02	Rickard and Pascoe (2009)
G47497a	TrGAroCN	$MNNCATECO2 + HO_2 \rightarrow MNNCATCOOH$	k_RO2_HO2(temp,7)*(1r_	Rickard and Pascoe (2009)
G47497b	TrGAroCN	$ MNNCATECO2 + HO_2 \rightarrow NC4MDCO2HN + HCOCO_2H + NO_2 + OP $	k_R02_H02(temp,7)*r_CH0HCH202_0H	Rickard and Pascoe $(2009)^*$
G47498	TrGAroCN	$\label{eq:mnncatelog} \begin{split} \text{MNNCATECO2} + \text{NO} &\rightarrow \text{NC4MDCO2HN} + \text{HCOCO}_2\text{H} \\ + \text{NO}_2 + \text{NO}_2 \end{split}$	KROZNO	Rickard and Pascoe $(2009)^*$
G47499	TrGAroCN	$MNNCATECO2 + NO_3 \rightarrow NC4MDCO2HN + HCOCO_2H$	KR02N03	Rickard and Pascoe $(2009)^*$
G47500	TrGAroCN	$+ NO_2 + NO_2$ MNNCATECO2 $\rightarrow$ NC4MDCO2HN + HCOCO ₂ H + NO ₂	k1_R02IS0PD02	Rickard and Pascoe (2009)

	# G47501a G47501b G47502
$V + HNO_3 + $	
2	reaction MNCATECO2 + HO ₂ MNCATECO2 + HO ₂ + HO ₂ + OH MNCATECO2 + NO - HO ₂ + NO ₂ MNCATECO2 + NO ₃ + HO ₂ + NO ₂ MNCATECO2 + NO ₃ MNCATECO2 + NO ₃ MNCATECO2 + NO ₄ MNCATECO0H + OH $\rightarrow$ FPTLOOOH + OH $\rightarrow$ F
Rickard and Pascoe (2009)*	$ \begin{array}{llllllllllllllllllllllllllllllllllll$
$\frac{1}{1000}$	G47511
$+ NO_2 + NO_2$	G47511
TrGAroCN NDNCRESO2 + NO $\rightarrow$ NC4MDCO2HN + HNO ₃ + 2 KR02N0 CO + NO $\rightarrow$ NC4MDCO2HN + HNO ₃ + 2 KR02N03	G47512
TrGAroCN NDNCRESO2 $\rightarrow$ NC4MDCO2HN + HNO ₃ + 2 CO ANDZNO CO + NO ₂ + NO ₃ $\rightarrow$ NC4MDCO2HN + HNO ₃ + 2 KR02N03 CO + NO ₂ + NO ₂ TrGAroCN NDNCRESO2 $\rightarrow$ NC4MDCO2HN + HNO ₅ + 2 CO + NO ₅ k1 B02TS0PD02	G47513a
$\label{eq:constraint} \begin{array}{llllllllllllllllllllllllllllllllllll$	G47513b
$ \begin{array}{llllllllllllllllllllllllllllllllllll$	G47514
$ \begin{array}{llllllllllllllllllllllllllllllllllll$	G47515
$ \begin{array}{llllllllllllllllllllllllllllllllllll$	G47516
$ \begin{array}{llllllllllllllllllllllllllllllllllll$	G47517
$ \begin{array}{llllllllllllllllllllllllllllllllllll$	
$ \begin{array}{llllllllllllllllllllllllllllllllllll$	G47518

#	labels	reaction	rate coefficient	reference
G47520	$\operatorname{TrGAroC}$	$\begin{array}{rcl} \text{C7C04DB} &+ & \text{OH} &\rightarrow & \text{C0} &+ & \text{C0} &+ & \text{CH}_3\text{C}(\text{O}) &+ \\ \text{HCOCOCHO} \end{array}$	9.58E-11	Rickard and Pascoe (2009)
G47521a	$\operatorname{TrGAroC}$	$\label{eq:condition} \begin{array}{l} {\rm C6CO2OHCO3 + HO_2 \rightarrow C5134CO2OH + HO_2 + CO + \\ {\rm CO_2 + OH} \end{array}$	KAPHO2*r_CO3_OH	Rickard and Pascoe (2009)
G47521b	TrGAroC	$C6CO2OHCO3 + HO_2 \rightarrow C6COOHCO3H$	KAPH02* (r_C03_00H+r_C03_03)	Rickard and Pascoe (2009)
G47522	TrGAroCN	$\begin{array}{l} \text{C6CO2OHCO3} + \text{NO} \rightarrow \text{C5134CO2OH} + \text{HO}_2 + \text{CO} + \\ \text{CO}_2 + \text{NO}_2 \end{array}$	KAPNO	Rickard and Pascoe (2009)
G47523	TrGAroCN	$C6CO2OHCO3 + NO_2 \rightarrow C6CO2OHPAN$	k_CH3C03_N02	Rickard and Pascoe (2009)
G47524	TrGAroCN	$\begin{array}{c} \text{C6CO2OHCO3} + \text{NO}_3 \rightarrow \text{C5134CO2OH} + \text{HO}_2 + \text{CO} + \\ \text{CO}_2 + \text{NO}_2 \end{array}$	KR02N03*1.74	Rickard and Pascoe (2009)
G47525	TrGAroC	$C6CO2OHCO3 \rightarrow C5134CO2OH + HO_2 + CO + CO_2$	k1_R02RC03	Rickard and Pascoe (2009)
G47526	TrGAroCN		k_ROOHRO	Rickard and Pascoe (2009)
G47527	TrGAroCN	$DNCRESOOH + OH \rightarrow DNCRESO2$	k_ROOHRO	Rickard and Pascoe (2009)
G47528	TrGAroC	$C6COOHCO3H + OH \rightarrow C6CO2OHCO3$	9.29E-11	Rickard and Pascoe (2009)
G47529	TrGAroCN	C6C02OHPAN + OH $\rightarrow$ C5134C02OH + C0 + C0 + NO ₂ NO ₂	8.96E-11	Rickard and Pascoe (2009)
G47530	TrGAroCN	$C6CO2OHPAN \rightarrow C6CO2OHCO3 + NO_2$	k_PAN_M	Rickard and Pascoe (2009)
G48200	TrGTerC	$C8502 \rightarrow C8602$	k1_R02tR02	Rickard and Pascoe (2009)
G48201	TrGTerC	$C8502 + HO_2 \rightarrow C8500H$	k_R02_H02(temp,8)	Rickard and Pascoe (2009)
G48202	TrGTerCN	$\rm C8502 + \rm NO \rightarrow \rm C8602 + \rm NO_2$	KR02N0	Rickard and Pascoe $(2009)^*$
G48203	TrGTerC	m C850OH+OH ightarrow  m C8502	1.29E-11	Rickard and Pascoe (2009)
G48204	TrGTerC	$C8602 \rightarrow C51102 + CH_3COCH_3$	k1_RO2tRO2	Rickard and Pascoe (2009)
G48205	TrGTerCN	$C8602 + NO \rightarrow C51102 + CH_3COCH_3 + NO_2$	KR02N0	Rickard and Pascoe $(2009)^*$
G48206	TrGTerC	$C8602 + HO_2 \rightarrow C8600H$	k_R02_H02(temp,8)	Rickard and Pascoe (2009)
G48207	TrGTerC	m C8600H + OH  ightarrow  m C8602	3.45E-11	Rickard and Pascoe (2009)
G48208	TrGTerC	$C81102 \rightarrow C81202$	k1_R02pR02	Rickard and Pascoe (2009)
G48209	TrGTerC	$C81102 + HO_2 \rightarrow 8 LCARBON$	$k_RO2_HO2(temp, 8)$	Rickard and Pascoe (2009)
G48210	TrGTerCN	$\rm C81102 + \rm NO \rightarrow \rm C81202 + \rm NO_2$	KROZNO	Rickard and Pascoe $(2009)^*$
G48211	TrGTerC	$C81202 \rightarrow C81302$	k1_R02t0R02	Rickard and Pascoe (2009)
G48212	TrGTerCN	$\rm C812O2 + \rm NO \rightarrow \rm C813O2 + \rm NO_2$	KROZNO	Rickard and Pascoe $(2009)^*$
G48213	TrGTerC	$C812O2 + HO_2 \rightarrow C812OOH$	$k_RO2_HO2(temp, 8)$	Rickard and Pascoe $(2009)$
G48214	TrGTerC	m C81200H + 0H  ightarrow  m C81202	1.09E-11	Rickard and Pascoe (2009)
G48215	TrGTerC	$C813O2 \rightarrow CH_3COCH_3 + C512O2$	k1_R02tR02	Rickard and Pascoe (2009)
G48216	TrGTerCN	$\rm C813O2 + \rm NO \rightarrow \rm CH_3\rm COCH_3 + \rm C512O2 + \rm NO_2$	KROZNO	Rickard and Pascoe $(2009)^*$
G48217	TrGTerC	$C81302 + HO_2 \rightarrow C81300H$	k_R02_H02(temp,8)	Rickard and Pascoe (2009)

2.56E-11
KRO2NO*alpha_AN(7,2,0,0,0,temp, cair)
KKU2NU*(1a1pha_AN(7,2,0,0,0, temp,cair))
k_RO2_HO2(temp,8)
k1_R02sR02
KRO2NO*alpha_AN(8,2,0,0,0,temp, cair)
<pre>http://www.co.c.definition.co.definitions/controls/controls/controls/controls/controls/controls/controls/controls/controls/controls/controls/controls/controls/controls/controls/controls/controls/controls/controls/controls/controls/controls/controls/controls/controls/controls/controls/controls/controls/controls/controls/controls/controls/controls/controls/controls/controls/controls/controls/controls/controls/controls/controls/controls/controls/controls/controls/controls/controls/controls/controls/controls/controls/controls/controls/controls/controls/controls/controls/controls/controls/controls/controls/controls/controls/controls/controls/controls/controls/controls/controls/controls/controls/controls/controls/controls/controls/controls/controls/controls/controls/controls/controls/controls/controls/controls/controls/controls/controls/controls/controls/controls/controls/controls/controls/controls/controls/controls/controls/controls/controls/controls/controls/controls/controls/controls/controls/controls/controls/controls/controls/controls/controls/controls/controls/controls/controls/controls/controls/controls/controls/controls/controls/controls/controls/controls/controls/controls/controls/controls/controls/controls/controls/controls/controls/controls/controls/controls/controls/controls/controls/controls/controls/controls/controls/controls/controls/controls/controls/controls/controls/controls/controls/controls/controls/controls/controls/controls/controls/controls/controls/controls/controls/controls/controls/controls/controls/controls/controls/controls/controls/controls/controls/controls/controls/controls/controls/controls/controls/controls/controls/controls/controls/controls/controls/controls/controls/controls/controls/controls/controls/controls/controls/controls/controls/controls/controls/controls/controls/controls/controls/controls/controls/controls/controls/controls/controls/controls/controls/controls/controls/controls/controls/controls/controls/controls/controls/controls/controls/controls/controls/controls/</pre>
k_RO2_HO2(temp,8)
3.04E-12
k_PAN_M
2.96E-12
k1_R02RC03*0.1
k1_R02RC03*0.9
KR02N03*1.74
k_CH3CO3_NO2
KAPH02*r_C03_03
KAPH02*r_CO3_OH
KAPH02*r_CO3_OOH
rate coefficient

Table 1:
1: Gas
; phase
reactions
$\widehat{\vdots}$
continued)

#	labels	reaction	rate coefficient	reference
G48245a	TrGTerCN	$C81002 + NO \rightarrow CH_3COCH_3 + C51402 + NO_2$	<pre>KRO2ND*(1alpha_AN(10,3,0,0,0, temp,cair))</pre>	Rickard and Pascoe (2009)
G48245b	TrGTerCN	$C81002 + NO \rightarrow C810NO3$	KRO2NO*alpha_AN(10,3,0,0,0, temp,cair)	Rickard and Pascoe (2009)
G48246	TrGTerCN	$C81002 + NO_3 \rightarrow CH_3COCH_3 + C51402 + NO_2$	KR02N03	Rickard and Pascoe (2009)
G48247	TrGTerC	$\text{C81002} \rightarrow \text{CH}_3\text{COCH}_3 + \text{C51402}$	k1_R02tR02	Rickard and Pascoe (2009)
G48248	TrGTerC		8.35E-11	Rickard and Pascoe (2009)
G48249	TrGTerCN	$C810NO3 + OH \rightarrow CH_3COCH_3 + CO13C4CHO + NO_2$	4.96E-11	Rickard and Pascoe (2009)
G48400a	TrGAroC	$LXYL + OH \rightarrow TLEPOXMUC + HO_2 + LCARBON$	0.401E-11	Rickard and Pascoe $(2009)^*$
G48400b	TrGAroC	$LXYL + OH \rightarrow C6H5CH2O2 + LCARBON$	0.101E-11	Rickard and Pascoe $(2009)^*$
G48400c	TrGAroC	$LXYL + OH \rightarrow CRESOL + LCARBON$	0.261E-11	Rickard and Pascoe $(2009)^*$
G48400d	TrGAroC	$LXYL + OH \rightarrow TLBIPERO2 + HO_2 + LCARBON$	0.932E-11	Rickard and Pascoe $(2009)^*$
G48401	TrGAroCN	$LXYL + NO_3 \rightarrow C6H5CH2O2 + HNO_3 + LCARBON$	3.9E-16	Rickard and Pascoe $(2009)^*$
G48402	$\operatorname{TrGAroC}$	$EBENZ + OH \rightarrow .10 TLEPOXMUC + .07 C6H5CH2O2 + .07 C6H5CHACH2O2 + .07 CH2O2 + .07 C6H5CH2O2 + $	7.00E-12	Rickard and Pascoe $(2009)^*$
		.18 CRESOL + .65 TLBIPERO2 + .28 $HO_2$ + LCARBON		
G48403	TrGAroCN	$EBENZ + NO_3 \rightarrow C6H5CH2O2 + HNO_3 + LCARBON$	1.20E-16	Rickard and Pascoe $(2009)^*$
G48404	TrGAroCN	$\text{STYRENE} + \text{NO}_3 \rightarrow \text{NSTYRENO2}$	1.50E-12	Rickard and Pascoe (2009)
G48405	TrGAroC	STYRENE + $O_3 \rightarrow .545$ HCHO + .1 BENZENE + .28 Centeros 1 for $C_0$ 1 30 UU - 075 DUCOOU	1.70E-17	Rickard and Pascoe $(2009)^*$
		+ .545 BENZAL + .09 H ₂ O ₂ + .075 HCOOH + .2 CO ₂		
G48406	TrGAroC	$STYRENE + OH \rightarrow STYRENO2$	5.80E-11	Rickard and Pascoe (2009)
G48407	TrGAroCN	$NSTYRENO2 + HO_2 \rightarrow NSTYRENOOH$	k_R02_H02(temp,8)	Rickard and Pascoe (2009)
G48408	TrGAroCN	$NSTYRENO2 + NO \rightarrow NO_2 + NO_2 + HCHO + BENZAL$	KRO2NO	Rickard and Pascoe $(2009)^*$
G48409	TrGAroCN	NSTYRENO2 + NO ₃ $\rightarrow$ NO ₂ + NO ₂ + HCHO + BENZAL	KROZNO3	Rickard and Pascoe $(2009)^*$
G48410	TrGAroCN	$NSTYRENO2 \rightarrow NO_2 + HCHO + BENZAL$	k1_R02sR02	Rickard and Pascoe $(2009)^*$
G48411	TrGAroCN	NSTYRENOOH + OH $\rightarrow$ NSTYRENO2	6.16E-11	Rickard and Pascoe (2009)
G48412a	TrGAroC	$STYRENO2 + HO_2 \rightarrow STYRENOOH$	k_R02_H02(temp,8)*(1r_ CHOHCH202_OH)	Rickard and Pascoe (2009)
G48412b	TrGAroC	$STYRENO2 + HO_2 \rightarrow HO_2 + OH + HCHO + BENZAL$	k_R02_H02(temp,8)*r_CH0HCH202_0H	Rickard and Pascoe $(2009)^*$
G48413	TrGAroCN	$STYRENO2 + NO \rightarrow NO_2 + HO_2 + HCHO + BENZAL$	KRO2NO	Rickard and Pascoe $(2009)^*$
G48414	TrGAroCN		KR02N03	Rickard and Pascoe $(2009)^*$
G48415	TrGAroC	$STYRENO2 \rightarrow HO_2 + HCHO + BENZAL$	k1_R02sR02	Rickard and Pascoe $(2009)^*$
G48416	TrGAroC	STYRENOOH + OH $\rightarrow$ STYRENO2	6.16E-11	Rickard and Pascoe (2009)
G49200	TrGTerC	$C9602 \rightarrow C9702$	k1_R02pR02	Rickard and Pascoe (2009)

# labels	reaction	rate coefficient	reference
G49201 TrGTerC	$C96O2 + HO_2 \rightarrow C96OOH$	k_RO2_HO2(temp,9)	Rickard and Pascoe (2009)
G49202a TrGTerCN	$\rm C96O2 + \rm NO \rightarrow \rm C97O2 + \rm NO_2$	KRO2NO*(1alpha_AN(10,1,0,0,0,	Rickard and Pascoe (2009)
G49202b TrGTerCN	$C96O2 + NO \rightarrow C96NO3$	temp,cair)) KRO2NO*alpha_AN(10,1,0,0,0,	Rickard and Pascoe (2009)
G49203 TrGTerCN	$C96NO3 + OH \rightarrow NORPINAL + NO_2$	2.88E-12	Rickard and Pascoe (2009
G49204a TrGTerC	$C96OOH + OH \rightarrow C96O2$	k_ROOHRO	Rickard and Pascoe (2009)
G49205b TrGTerC	$C96OOH + OH \rightarrow NORPINAL + OH$	1.30E-11	Rickard and Pascoe (2009
G49206 TrGTerC	$C9702 \rightarrow C9802$	k1_R02tR02	Rickard and Pascoe (2009)
G49207 TrGTerCN	$C9702 + NO \rightarrow C9802 + NO_2$	KRO2NO	Rickard and Pascoe $(2009)^*$
G49208a TrGTerC	$C9702 + HO_2 \rightarrow C9700H$	k_RO2_HO2(temp,9)*r_COCH2O2_OOH	Rickard and Pascoe (2009),
			Sander et al. $(2019)$
G49208b TrGTerC	$\rm C97O2 + HO_2 \rightarrow C98O2 + OH$	k_RO2_HO2(temp,9)*r_COCH2O2_OH	Rickard and Pascoe (2009), Sander et al. (2019)
G49209 TrGTerC	$C9700H + OH \rightarrow C9702$	1.05E-11	Rickard and Pascoe (2009)
G49210 TrGTerC	$C9802 \rightarrow C61402 + CH_3COCH_3$	k1_R02tR02	Rickard and Pascoe (2009)
G49211a TrGTerCN	$\rm C98O2 + NO \rightarrow C614O2 + CH_3COCH_3 + NO_2$	<pre>KRO2NO*(1alpha_AN(12,3,0,0,0,     temp,cair))</pre>	Rickard and Pascoe (2009)
G49211b TrGTerCN	$C98O2 + NO \rightarrow 9 LCARBON + LNITROGEN$	KRO2NO*alpha_AN(12,3,0,0,0, temp,cair)	Rickard and Pascoe (2009)
G49212 TrGTerC	$C98O2 + HO_2 \rightarrow C98OOH$	k_R02_H02(temp,9)	Rickard and Pascoe (2009
G49213 TrGTerC	$C98OOH + OH \rightarrow C98O2$	2.05E-11	Rickard and Pascoe (2009)
G49214 TrGTerC	$NORPINAL + OH \rightarrow C85CO3$	2.64E-11	Rickard and Pascoe (2009)
G49215 TrGTerCN	$NORPINAL + NO_3 \rightarrow C85CO3 + HNO_3$	KNO3AL*8.5	Rickard and Pascoe (2009)
G49216 TrGTerC	$C85CO3 \rightarrow C85O2 + CO_2$	k1_R02RC03	Rickard and Pascoe (2009)
G49217 TrGTerCN	$C85CO3 + NO \rightarrow C85O2 + CO_2 + NO_2$	KAPNO	Rickard and Pascoe (2009
G49218 TrGTerCN	$C85CO3 + NO_2 \rightarrow C9PAN2$	k_CH3CO3_NO2	Rickard and Pascoe (2009
G49219a TrGTerC	$C85CO3 + HO_2 \rightarrow C85CO3H$	KAPH02*(r_C03_00H+r_C03_03)	Rickard and Pascoe (2009
G49219b TrGTerC	$C85CO3 + HO_2 \rightarrow C85O2 + CO_2 + OH$	KAPH02*r_CO3_OH	Rickard and Pascoe (2009
G49220 TrGTerCN	$C9PAN2 \rightarrow C85CO3 + NO_2$	k_PAN_M	Rickard and Pascoe
G49221 TrGTerCN	$C9PAN2 + OH \rightarrow C850OH + CO + NO_2$	6.60E-12	Rickard and Pascoe (2009)
G49222 TrGTerC	$C85CO3H + OH \rightarrow C85CO3$	1.02E-11	Rickard and Pascoe (2009)
G49223a TrGTerC	$C89CO3 \rightarrow .8 \ C811CO3 + .2 \ C89O2 + .2 \ CO_2$	k1_R02RC03*0.9	Sander et al. $(2019)$
G49223b TrGTerC	$C89CO3 \rightarrow C89CO2H$	k1_R02RC03*0.1	Sander et al. $(2019)$
During Trancons	$C89CO3 + HO_2 \rightarrow C89CO3H$	KAPHO2*r_CO3_OOH	Rickard and Pascoe (2009)

#	labels	reaction	rate coefficient	reference
G49224b	TrGTerC	$C89CO3 + HO_2 \rightarrow C89CO2H + O_3$	KAPHO2*r_CO3_03	Rickard and Pascoe (2009)
G49224c	TrGTerC	C89CO3 + HO ₂ $\rightarrow$ .80 C811CO3 + .20 C89O2 + .2 CO ₂ + OH	KAPHO2*r_CO3_OH	Rickard and Pascoe (2009)
G49225	TrGTerCN	$C89CO3 + NO_2 \rightarrow C89PAN$	k_CH3C03_N02	Rickard and Pascoe (2009)
G49226	TrGTerCN	C89CO3 + NO $\rightarrow$ .8 C811CO3 + .2 C89O2 + .2 CO ₂ + NO ₂	KAPNO	Rickard and Pascoe (2009)
G49227	$\operatorname{TrGTerC}$	$C89CO2H + OH \rightarrow .8 C811CO3 + .2 C89O2 + .2 CO_2$	2.69E-11	Rickard and Pascoe (2009)
G49228	TrGTerC	$C89CO3H + OH \rightarrow C89CO3$	3.00E-11	Rickard and Pascoe (2009)
G49229	TrGTerCN	$C89PAN \rightarrow C89CO3 + NO_2$	k_PAN_M	Rickard and Pascoe (2009)
G49230	TrGTerCN	$\begin{array}{l} \text{C89PAN} + \text{OH} \rightarrow \text{CH}_3\text{COCH}_3 + \text{C013C4CHO} + \text{CO} + \\ \text{NO}_2 \end{array}$	2.52E-11	Rickard and Pascoe (2009)
G49231a	$\operatorname{TrGTerC}$	$C811CO3 \rightarrow C811O2 + CO_2$	k1_R02RC03*0.9	Sander et al. $(2019)$
G49231b	TrGTerC	$C811CO3 \rightarrow PINIC$	k1_R02RC03*0.1	Sander et al. $(2019)$
G49232a	TrGTerC	$C811CO3 + HO_2 \rightarrow C811CO3H$	KAPHO2*r_CO3_OOH	Rickard and Pascoe (2009)
G49232b	TrGTerC	$C811CO3 + HO_2 \rightarrow PINIC + O_3$	KAPH02*r_C03_03	Rickard and Pascoe (2009)
G49232c	TrGTerC	$C811CO3 + HO_2 \rightarrow C811O2 + CO_2 + OH$	KAPHO2*r_CO3_OH	Rickard and Pascoe (2009)
G49233	TrGTerCN	$C811CO3 + NO \rightarrow C811O2 + CO_2 + NO_2$	KAPNO	Rickard and Pascoe (2009)
G49234	TrGTerCN	$C811CO3 + NO_2 \rightarrow C811PAN$	k_CH3CO3_NO2	Rickard and Pascoe (2009)
G49235	$\operatorname{TrGTerC}$	$\text{PINIC} + \text{OH} \rightarrow \text{C81102} + \text{CO}_2$	7.29E-12	Rickard and Pascoe (2009)
G49236	TrGTerC	NOPINONE + OH $\rightarrow$ NOPINDO2	1.55E-11	Capouet et al. (2008), Rickard
G49237a	TrGTerC	NOPINDO2 + $HO_2 \rightarrow NOPINDOOH$	k_R02_H02(temp,9)*r_C0CH202_00H	Rickard and Pascoe (2009),
G49237b	TrGTerC	$\text{NOPINDO2} + \text{HO}_2 \rightarrow \text{C89CO3} + \text{OH}$	k_R02_H02(temp,9)*r_C0CH202_0H	Rickard and Pascoe (2009), Sendor of al (2010)
G49238	TrGTerCN	NOPINDO2 + NO $\rightarrow$ C89CO3 + NO ₅	KRO2NO	Bickard and Pascoe (2009)*
G49239	TrGTerC	$NOPINDO2 \rightarrow C89CO3$	k1_R02p0R02	Rickard and Pascoe (2009)
G49240	TrGTerC	$NOPINDOOH \rightarrow NOPINDCO$	2.63E-11	Rickard and Pascoe (2009)
G49241	$\operatorname{TrGTerC}$	NOPINDCO + OH $\rightarrow$ C89CO3	3.07E-12	Rickard and Pascoe (2009)
G49242	TrGTerC	$NOPINOO \rightarrow NOPINONE + H_2O_2$	6.00E-18*c(ind_H2O)	Rickard and Pascoe (2009)
G49243	TrGTerC	$NOPINOO + CO \rightarrow NOPINONE + CO_2$	1.2E-15	Rickard and Pascoe (2009)
G49244	TrGTerCN		1.E-14	Rickard and Pascoe (2009)
G49245	TrGTerCN	_	1.E-15	Rickard and Pascoe (2009)
G49246	TrGTerC	NORPINENOL + OH $\rightarrow$ HCOOH + OH + C8602	k_CH2CH0H_0H_HC00H	Sander et al. $(2019)$ , So et al. $(2014)^*$

G40210 G40211			G40208 ]	G40207 ]	G40206 ]	G40205 ]	G40204 ]	G40203	07070		G40202a ]		G40201b ]			G40201a ]	G40200		G49401 ]	G49400d ]	G49400c ]	G49400b ]	G49400a ]	G49251 ]	G49250 ]	G49249 ]	G49248		G49247	# 1
TrGTerC	In C Tor C	TrGTerC	IrGTerC	TrGTerCN	TrGTerC	TrGTerCN	TrGTerC	<b>TrGTerC</b>	TIGITO		TrGTerC		TrGTerCN			TrGTerCN	TLP TELO		<b>TrGAroCN</b>	TrGAroC	TrGAroC	TrGAroC	TrGAroC	TrGTerCN	TrGTerCN	TrGTerC	TrG TerC		IrGTerC	labels
PINAL + OH $\rightarrow$ .772 C96CO3 + .228 PINALO2	OHMENTHENGONE 1 OH 101 CARDON	OHMENTHEN6ONEO2 $\rightarrow$ 20HMENTHEN6ONE + HO ₂	+ $HO_2$ + $NO_2$ OHMENTHEN6ONEO2 + $HO_2 \rightarrow 2OHMENTHEN6ONE$	OHMENTHEN6ONEO2 + NO $\rightarrow$ 20HMENTHEN6ONE	$MENTHEN6ONE + OH \rightarrow OHMENTHEN6ONEO2$	$LAPINABNO3 + OH \rightarrow .35 PINAL + .65 C96CO3 + NO_2$	$LAPINABOOH + OH \rightarrow .35 LAPINABO2 + .65 C96CO3$	$LAPINABO2 \rightarrow PINAL + HO_2$	$\mu_{\Lambda 1} \ \mu_{\Lambda 2} \mu_{\Lambda 2} + \mu_{\Lambda 2} \rightarrow 1 \ \mu_{\Lambda 2} + \mu_{\Lambda 2} + 0 \mu_{\Lambda}$		$LAPINABO2 + HO_2 \rightarrow LAPINABOOH$		$LAPINABO2 + NO \rightarrow LAPINABNO3$			$LAPINABO2 + NO \rightarrow PINAL + HO_2 + NO_2$	AFTINEINE + $\bigcirc$ 15 HO ₂ + .10 ROO6R1O2 + .13 MENTHEN6ONE + .15 HO ₂ + .10 ROO6R1O2	I OH A 75 I ADINARO9 I	$LTMB + NO_3 \rightarrow C6H5CH2O2 + HNO_3 + 2 LCARBON$	$LTMB + OH \rightarrow TLBIPERO2 + HO_2 + 2 LCARBON$	$LTMB + OH \rightarrow CRESOL + 2 LCARBON$	$LTMB + OH \rightarrow C6H5CH2O2 + 2 LCARBON$	$LTMB + OH \rightarrow TLEPOXMUC + HO_2 + 2 LCARBON$	$C811PAN + OH \rightarrow C721CHO + CO + NO_2$	$C811PAN \rightarrow C811CO3 + NO_2$	$C811CO3H + OH \rightarrow C811CO3$	$NORPINAL + HCOOH \rightarrow NORPINENOL + HCOOH$		NORPINENOL + HCOOH $\rightarrow$ NORPINAL + HCOOH	reaction
1E-11 5.2E-12*EXP(600./temp)	1 F = 1 1	k1 RO2tORO2	k RO2 HO2(temp.10)	KRO2NO	6.46E-11	4.29E-12	2.77E-11	R02*(0.65*k1_R02t0R02+.35*k1_ R02s0R02)	A _novnov/ comp, rover_cononcorrect	CHUHCHZUZ_UH)	k_R02_H02(temp,10)*(1r_	<pre>temp, cair)+.35*alpha_AN(11,2,0, 0,0,temp, cair))</pre>	KRO2NO*(.65*alpha_AN(11,3,0,0,0,	2,0,0,0,temp,cair)))	0,0,temp,cair)+.35*alpha_AN(11,	KRO2NO*(1(.65*alpha_AN(11,3,0,	1.25-11*575(440./ гешр)	1 0F-11*FVD(///0 /+ mm)	1.52E-15	2.917E-11	0.141E-11	0.189E-11	0.827E-11	6.77E-12	k_PAN_M	1.04E-11	k_ALD_HCOOH		k_CH2CH0H_HCOOH	rate coefficient
Wallington et al. (2018)*	Versecton of al $(2001)$	Vereecken et al. $(2007)$	Vereecken et al. (2007)	Vereecken et al. $(2007)^*$	Vereecken et al. $(2007)^*$	Rickard and Pascoe $(2009)^*$	Rickard and Pascoe $(2009)^*$	Rickard and Pascoe (2009)*	Sander et al. $(2019)$	Distant and Decome (2000)	Rickard and Pascoe $(2009)$ ,	Sander et al. (2019)	Rickard and Pascoe (2009),		Sander et al. (2019)	Rickard and Pascoe (2009),	Аtкшзоп ег a. (2000)	$(3006) \times (3006) \times ($	Rickard and Pascoe (2009)*	Rickard and Pascoe $(2009)^*$	Rickard and Pascoe $(2009)^*$	Rickard and Pascoe $(2009)^*$	Rickard and Pascoe $(2009)^*$	Rickard and Pascoe (2009)	Rickard and Pascoe (2009)	Rickard and Pascoe (2009)	Sander et al. (2019), da Silva (2010)*	$(2010)^*$	Sander et al. (2019), da Silva	reference

TrGTerCNPINAL + NO3 $\rightarrow$ C96TrGTerCC96C03 $\rightarrow$ PINONICTrGTerCC96C03 $\rightarrow$ PINONICTrGTerCC96C03 $\rightarrow$ PINONICTrGTerCC96C03 $\rightarrow$ HO2 $\rightarrow$ PITrGTerCC96C03 $\rightarrow$ HO2 $\rightarrow$ PITrGTerCC96C03 $\rightarrow$ HO2 $\rightarrow$ C9TrGTerCC96C03 $\rightarrow$ HO2 $\rightarrow$ C9TrGTerCC96C03 $\rightarrow$ NO $\rightarrow$ C96TrGTerCNC96C03 $\rightarrow$ NO $\rightarrow$ C96TrGTerCNC96C03 $\rightarrow$ NO $\rightarrow$ C96TrGTerCNC96C03 $\rightarrow$ NO $\rightarrow$ C96TrGTerCNC10PAN2 $\rightarrow$ C96C03 $\rightarrow$ NOTrGTerCNC10PAN2 $\rightarrow$ C96C03 $\rightarrow$ NOTrGTerCNC10PAN2 $\rightarrow$ C96C03 $\rightarrow$ NOTrGTerCPINALO2 $\rightarrow$ NO $\rightarrow$ C96TrGTerCPINALO2 $\rightarrow$ NO $\rightarrow$ C96TrGTerCPINALO2 $\rightarrow$ NO $\rightarrow$ C96TrGTerCPINALO2 $\rightarrow$ NO $\rightarrow$ C96TrGTerCPINALO2 $\rightarrow$ NO $\rightarrow$ C106TrGTerCPINALO2 $\rightarrow$ NO $\rightarrow$ C106TrGTerCC10602 $\rightarrow$ NO $\rightarrow$ C106TrGTerCC10602 $\rightarrow$ NO $\rightarrow$ C106TrGTerCC10602 $\rightarrow$ NO $\rightarrow$ C106TrGTerCC106002 $\rightarrow$ NO $\rightarrow$ C106TrGTerCC106002 $\rightarrow$ NO $\rightarrow$ C106TrGTerCC106002 $\rightarrow$ O1 $\rightarrow$ C106TrGTer		2.0E-14 k1_R02RC03*0.9 k1_R02RC03*0.1 KAPH02*r_C03_00H KAPH02*r_C03_03 KAPH02*r_C03_01 k_CH3C03_N02 k_CH3C03_N02 KAPN0 KR02N03*1.74 k PAN M	Wallington et al. (2018)* Rickard and Pascoe (2009) Rickard and Pascoe (2009) Rickard and Pascoe (2009) Rickard and Pascoe (2009)
TrGTerC TrGTerC TrGTerC TrGTerC TrGTerC TrGTerC TrGTerC TrGTerC TrGTerC TrGTerC TrGTerC TrGTerC TrGTerC TrGTerC TrGTerC TrGTerC TrGTerC TrGTerC		(D2RCO3*0.9 (D2RCO3*0.1 (D2*r_CO3_OOH (D2*r_CO3_OH (D2*r_CO3_OH (D2*r_CO3_OH (3CO3_NO2 (3CO3_NO2 (10 (10) (10) (11) (11) (11) (12) (12) (12) (12) (13) (12) (13) (13) (13) (13) (13) (13) (13) (13	Rickard and Pascoe (2009) Rickard and Pascoe (2009) Rickard and Pascoe (2009) Rickard and Pascoe (2009)
TrGTerC TrGTerC TrGTerC TrGTerC TrGTerC TrGTerC TrGTerC TrGTerCN TrGTerCN TrGTerCN TrGTerC TrGTerC TrGTerC TrGTerC TrGTerCN TrGTerCN TrGTerCN TrGTerCN		LO2RCO3+0.1 LO2*r_CO3_OOH LO2*r_CO3_OA LO2*r_CO3_OH SCCO3_NO2 SCO3*NO2 LO2 N M M	Rickard and Pascoe (2009) Rickard and Pascoe (2009) Rickard and Pascoe (2009)
hGTerC hGTerC hGTerC hGTerCN hGTerCN hGTerCN hGTerCN hGTerCN hGTerCN hGTerCN hGTerCN hGTerCN hGTerCN hGTerCN hGTerCN		102*r_C03_00H 102*r_C03_03 102*r_C03_0H 13C03_N02 13C03*1.74 10 10	Rickard and Pascoe (2009) Rickard and Pascoe (2009)
TrGTerC TrGTerCN TrGTerCN TrGTerCN TrGTerCN TrGTerCN TrGTerCN TrGTerCN TrGTerC TrGTerCN TrGTerCN TrGTerCN TrGTerCN TrGTerCN TrGTerCN TrGTerCN		102*r_C03_03 102*r_C03_0H 13C03_N02 10 10 10 M	Rickard and Pascoe (2009)
TrGTerCN TrGTerCN TrGTerCN TrGTerCN TrGTerCN TrGTerCN TrGTerC TrGTerC TrGTerC TrGTerCN TrGTerCN TrGTerCN TrGTerCN TrGTerCN TrGTerCN		102*r_C03_0H 13C03_N02 10 103*1.74	
TrGTerCN TrGTerCN TrGTerCN TrGTerCN TrGTerCN TrGTerC TrGTerC TrGTerC TrGTerC TrGTerC TrGTerCN TrGTerCN TrGTerCN TrGTerCN TrGTerCN		13C03_N02 10 123×1.74	Rickard and Pascoe (2009)
TrGTerCN TrGTerCN TrGTerCN TrGTerCN TrGTerCN TrGTerC TrGTerC TrGTerCN TrGTerCN TrGTerCN TrGTerCN TrGTerCN TrGTerCN TrGTerCN		10 NO3+1.74 N M	Rickard and Pascoe (2009)
TrGTerCN TrGTerCN TrGTerCN TrGTerC TrGTerC TrGTerC TrGTerC TrGTerCN TrGTerCN TrGTerCN TrGTerCN TrGTerCN TrGTerCN TrGTerCN		2NO3*1.74 N M	Rickard and Pascoe (2009)
TrGTerCN TrGTerCN TrGTerC TrGTerC TrGTerC TrGTerC TrGTerCN TrGTerCN TrGTerCN TrGTerCN TrGTerCN TrGTerCN TrGTerCN		N M	Rickard and Pascoe (2009)
TrGTerCN TrGTerC TrGTerC TrGTerC TrGTerCN TrGTerCN TrGTerCN TrGTerCN TrGTerCN TrGTerCN TrGTerCN TrGTerCN			Rickard and Pascoe (2009)
		3.66E-12	Rickard and Pascoe (2009)
TrGTerC TrGTerC TrGTerCN TrGTerCN TrGTerCN TrGTerCN TrGTerCN TrGTerCN TrGTerCN TrGTerCN TrGTerCN	9.73 k Rf	6.65E-12	Rickard and Pascoe (2009)
TrGTerCN TrGTerCN TrGTerCN TrGTerCN TrGTerCN TrGTerCN TrGTerCN TrGTerCN TrGTerCN	k Rí	9.73E-12	Rickard and Pascoe (2009)
TrGTerCN TrGTerCN TrGTerC TrGTerC TrGTerCN TrGTerCN TrGTerCN TrGTerCN TrGTerCN		k_R02_H02(temp,10)	Rickard and Pascoe (2009)
TrGTerCN TrGTerCN TrGTerC TrGTerCN TrGTerCN TrGTerCN TrGTerC TrGTerCN		<pre>KRO2ND*(1alpha_AN(12,3,0,1,0,</pre>	Rickard and Pascoe (2009),
TrGTerCN TrGTerC TrGTerC TrGTerCN TrGTerCN TrGTerCN TrGTerC TrGTerCN	tem	temp,cair))	Sander et al. $(2019)$
TrGTerC TrGTerC TrGTerC TrGTerCN TrGTerCN b TrGTerCN TrGTerC TrGTerC TrGTerC	KR02	KRO2ND*alpha_AN(12,3,0,1,0,	Rickard and Pascoe (2009),
TrGTerC TrGTerC TrGTerC TrGTerC TrGTerCN b TrGTerCN TrGTerC TrGTerC TrGTerCN	tem	temp,cair)	Sander et al. (2019)
TrGTerC TrGTerCN TrGTerCN a TrGTerCN TrGTerCN TrGTerC TrGTerC TrGTerCN	k1_F	k1_R02tR02	Rickard and Pascoe (2009)
TrGTerCN TrGTerC a TrGTerCN b TrGTerCN TrGTerC TrGTerC TrGTerCN		2.75E-11	Rickard and Pascoe (2009)
TrGTerC a TrGTerCN b TrGTerCN TrGTerC TrGTerC TrGTerCN TrGTerCN		2.25E-11	Rickard and Pascoe (2009)
a TrGTerCN b TrGTerC TrGTerC TrGTerC TrGTerCN TrGTerCN		k_R02_H02(temp,10)	Rickard and Pascoe (2009)
b TrGTerCN TrGTerC TrGTerC TrGTerCN TrGTerCN		KRD2ND*0.875*(1alpha_AN(13,3,0, 0,0,temp,cair))	Rickard and Pascoe (2009), Sander et al. (2019)
TrGTerC TrGTerC TrGTerCN TrGTerCN	KRO	KRD2ND*0.875*alpha_AN(13,3,0,0,	Rickard and Pascoe (2009),
TrGTerC TrGTerC TrGTerCN TrGTerCN		0, temp, carr)	Sander et al. (2019)
TrGTerC TrGTerCN TrGTerC		k1_R02tR02	Rickard and Pascoe (2009)
TrGTerCN TrGTerC		8.01E-11	Rickard and Pascoe (2009)
TrGTerC APINENE + O _e →		7.03E-11	Rickard and Pascoe (2009)
77 OH + .33 NORPI APINAOO + .44 C109		8.05E-16*EXP(-640./temp)	Wallington et al. $(2018)^*$
$\begin{array}{rcl} \mbox{640233} & \mbox{TrGrefC} & \mbox{APINAOO} \rightarrow \mbox{PINAL} + \mbox{H}_2 \mbox{O}_2 \\ \mbox{640234} & \mbox{TrGrefC} & \mbox{APINAOO} + \mbox{CO} \rightarrow \mbox{PINAL} + \mbox{CO}_2 \\ \mbox{640234} & \mbox{TrGrefC} & \mbox{APINAOO} + \mbox{CO} \rightarrow \mbox{PINAL} + \mbox{CO}_2 \\ \mbox{640234} & \mbox{TrGrefC} & \mbox{APINAOO} + \mbox{CO} \rightarrow \mbox{PINAL} + \mbox{CO}_2 \\ \mbox{640234} & \mbox{TrGrefC} & \mbox{APINAOO} + \mbox{CO} \rightarrow \mbox{PINAL} + \mbox{CO}_2 \\ \mbox{640234} & \mbox{TrGrefC} & \mbox{APINAOO} + \mbox{CO} \rightarrow \mbox{PINAL} + \mbox{CO}_2 \\ \mbox{640234} & \mbox{TrGrefC} & \mbox{APINAOO} + \mbox{CO} \rightarrow \mbox{PINAL} + \mbox{CO}_2 \\ \mbox{640234} & \mbox{TrGrefC} & \mbox{APINAOO} + \mbox{CO} \rightarrow \mbox{PINAL} + \mbox{CO}_2 \\ \mbox{640234} & \mbox{TrGrefC} & \mbox{APINAOO} + \mbox{CO} \rightarrow \mbox{PINAL} + \mbox{CO}_2 \\ \mbox{640234} & \mbox{TrGrefC} & \mbox{APINAOO} + \mbox{CO} \rightarrow \mbox{PINAL} + \mbox{CO}_2 \\ \mbox{CO}_2 & \mbox{APINAOO} + \mbox{CO}_2 & \mbox{PINAOO} + \mbox{CO}_2 \\ \mbox{CO}_2 & \mbox{APINAOO} + \mbox{CO}_2 & \mbox{PINAOOO} + \mbox{CO}_2 \\ \mbox{CO}_2 & APINAOOOOOOOOOOOOOOOOOOOOOOOOOOOOOOOOOOO$		1.00E-17*c(ind_H2D) 1_20E-15	Rickard and Pascoe (2009) Rickard and Pascoe (2009)

$BPINAO2 + NO \rightarrow BPINANO3$
$BPINAU2 + NO \rightarrow NOPINONE + HCHO + HO_2 + NO_2$
$BPINAO2 + HO_2 \rightarrow NOPINONE + HCHO + HO_2 + OH$
$BPINAO2 + HO_2 \rightarrow BPINAOOH$
$BPINENE + OH \rightarrow ROO6R102$
$\text{BEINENE} + \text{OR} \rightarrow \text{BEINAO2}$
LNAPINABOOH + OH $\rightarrow$ LNAPINABO2
$LNAPINABO2 + NO_3 \rightarrow PINAL + NO_2 + NO_2$
$LNAPINABO2 + HO_2 \rightarrow LNAPINABOOH$
$LNAPINABO2 + NO \rightarrow PINAL + NO_2 + NO_2$
$LNAPINABO2 \rightarrow PINAL + NO_2$
APINENE + $NO_3 \rightarrow LNAPINABO2$
$C109CO + OH \rightarrow C89CO3 + CO$
$C109OOH + OH \rightarrow C109CO + OH$
$C109O2 + HO_2 \rightarrow C89CO3 + HCHO + OH$
$C10902 + HO_2 \rightarrow C10900H$
$C109O2 + NO \rightarrow C89CO3 + HCHO + NO_2$
$C109O2 \rightarrow C89CO3 + HCHO$
$APINBOO + NO_2 \rightarrow PINAL + NO_3$
$APINBOO + NO \rightarrow PINAL + NO_2$
$APINBOO + CO \rightarrow PINAL + CO_2$
$APINBOO \rightarrow PINAL + H_2O_2$
$APINAOO + NO_2 \rightarrow PINAL + NO_3$
$+ \text{ NO} \rightarrow \text{PINAL} + \text{ NO}_2$

	reference	Rickard and Pascoe (2009)	Rickard and Pascoe $(2009)$	, Vereecken and Peeters (2012)	Vereecken and Peeters $(2012)$		Vereecken and Peeters $(2012)^*$		, Vereecken and Peeters (2012)	Vereecken and Peeters (2012)		Vereecken and Peeters $(2012)^*$	Vereecken and Peeters (2012)	, Vereecken and Peeters (2012)		Vereecken and Peeters (2012)		Vereecken and Peeters (2012)	Vereecken and Peeters $(2012)^*$	Wallington et al. $(2018)^*$	Name of al (9000) Wellington	Nguyen et al. (2009), Walington et al. (2018)	Nguyen et al. (2009), Wallington	et al. (2018)	Nguyen et al. (2009), Wallington et al. (2018)	Wallington et al. $(2018)^*$	Rickard and Pascoe (2009)	Rickard and Pascoe $(2009)^*$	Rickard and Pascoe (2009)	Rickard and Pascoe (2009)
is ( continued)	rate coefficient	1.33E-11	4.70E-12	<pre>KRO2NO*(1alpha_AN(13,3,0,0,0, temp.cair))</pre>	KRO2NO*alpha_AN(13,3,0,0,0,0,	temp,cair)	k_RO2_HO2(temp,10)	k1_R02t0R02	KRO2NO*(1alpha_AN(12,3,0,0,0, temp,cair))	KR02N0*alpha_AN(12,3,0,0,0,	temp,cair)	k_RO2_HO2(temp,10)	k1_R02s0R02	KRO2NO*(1alpha_AN(12,3,0,0,0,	temp,cair))	KRO2NO*alpha_AN(12,3,0,0,0,	temp,cair)	$k_RO2_HO2(temp, 10)$	k1_R02sR02	1.35E-15*EXP(-1270./temp) * 051/(1 - 027)	1 201 (1) 1 202 (1)	1.35£-15*£АГ (-12/0./тетр) *.368/ (1027)	1.35E-15*EXP(-1270./temp)	*.283/(1027)	1.35E-15*EXP(-1270./temp) *(.104+.167)/(1027)	2.51E-12	$k_RO2_HO2(temp, 10)$	KRO2NO	KR02N03	k1_R02tR02*0.7
Table 1: Gas phase reactions ( continued)	reaction	BPINAOOH + OH $\rightarrow$ BPINAO2	BPINANO3 + OH $\rightarrow$ NOPINONE + HCHO + NO ₂	$\mathrm{RO06R102} + \mathrm{NO} \rightarrow \mathrm{RO06R302} + \mathrm{CH_3COCH_3} + \mathrm{NO_2}$	$ROO6R1O2 + NO \rightarrow ROO6R1NO3$		$ROO6R102 + HO_2 \rightarrow 10 LCARBON$	$RO06R102 \rightarrow RO06R302 + CH_3COCH_3$	$\rm R06R102 + \rm NO \rightarrow \rm R06R302 + \rm NO_2$	$RO6R1O2 + NO \rightarrow RO6R1NO3$		$RO6R102 + HO_2 \rightarrow 10 LCARBON$	$RO6R102 \rightarrow RO6R302$	$RO6R302 + NO \rightarrow 9 LCARBON + HCHO + HO_2 + NO_2$		$RO6R3O2 + NO \rightarrow 10 LCARBON + LNITROGEN$		$ m RO6R3O2 + HO_2 \rightarrow 10 \ LCARBON$	$RO6R302 \rightarrow 9 LCARBON + HCHO + HO_2$	BPINENE + $O_3 \rightarrow$ NOPINONE + .63 CO + .37 CH ₂ OO $\pm$ 16 OH $\pm$ 16 HO.	DINFNEL O NOBINO O	BFINENE + $O_3 \rightarrow \text{NOFINOO} + OO_2$	BPINENE + $O_3 \rightarrow NOPINDO2 + CO_2 + OH$		BPINENE + $O_3 \rightarrow CSBC + 2 CO_2$	BPINENE + NO ₃ $\rightarrow$ LNBPINABO2	LNBPINABO2 + $HO_2 \rightarrow LNBPINABOOH$	LNBPINABO2 + NO $\rightarrow$ NOPINONE + HCHO + NO ₂ +	LNBPINABO2 + NO ₃ $\rightarrow$ NOPINONE + HCHO + NO ₂ $\pm$ NO ₂	$^{+1.102}_{-1.102}$ LNBPINABO2 $\rightarrow$ NOPINONE + HCHO + NO ₂
	labels	TrGTerC	TrGTerCN	TrGTerCN	TrGTerCN		TrGTerC	TrGTerC	TrGTerCN	TrGTerCN		TrGTerC	TrGTerC	TrGTerCN		TrGTerCN		TrGTerC	TrGTerC	$\operatorname{TrGTerC}$		ILGIELO	$\operatorname{TrGTerC}$	1	TrGTerC	TrGTerCN	TrGTerCN	TrGTerCN	 TrGTerCN	TrGTerCN
	#	G40256	G40257	G40258a	G40258b		G40259	G40260	G40261a	G40261b		G40262	G40263	G40264a		G40264b		G40265	G40266	G40267a	120000	640.201 D	G40267c		G40267d	G40268	G40269	G40270	G40271	G40272a

G40284 TrGTerCN	G40283d TrGTerC	G40283c TrGTerC	G40283b TrG TerC		G40283a TrGTerC	G40282b TrGTerC		G40282a TrGTerC	G40281 TrGCN	G40280e TrGC	G40280d TrGC	G40280c TrGC	G40280b TrGC	G40280a TrGC	G40279c TrGC	G40279b TrGC	G40279a TrGC		G40278 TrGTerC		G40277 TrGTerC	G40276 TrGTerC		G40275 TrGTerCN			CA0973 TrCTmrCN	
N SABINENE + NO ₃ $\rightarrow$ LNBPINABO2	SABINENE + $O_3 \rightarrow C8BC + 2 CO_2$	$SABINENE + O_3 \rightarrow NOPINDO2 + CO_2 + OH$	SABINENE + $O_3 \rightarrow NOPINOO + CO_2$	$HOCH_2OOH + .16 OH + .16 HO_2$	SABINENE + $O_3 \rightarrow$ NOPINONE + .63 CO + .37	SABINENE + OH $\rightarrow$ ROO6R1O2		SABINENE + OH $\rightarrow$ BPINAO2	$CARENE + NO_3 \rightarrow LNAPINABO2$	$CARENE + O_3 \rightarrow OH + C109O2$	$CARENE + O_3 \rightarrow APINAOO$	$CARENE + O_3 \rightarrow OH + NORPINAL + CO + HO_2$	$CARENE + O_3 \rightarrow PINONIC$	$CARENE + O_3 \rightarrow APINBOO$	$CARENE + OH \rightarrow ROO6R102$	CARENE + OH $\rightarrow$ MENTHEN6ONE + HO ₂	$CARENE + OH \rightarrow LAPINABO2$		$PINAL + HCOOH \rightarrow PINEOL + HCOOH$		$PINEOL + HCOOH \rightarrow PINAL + HCOOH$	$PINEOL + OH \rightarrow HCOOH + OH + NORPINAL$	NO ₂	N RO6R1NO3 + OH $\rightarrow$ 9 LCARBON + HCHO + HO ₂ +			$\mathbf{N} = \mathbf{I} \mathbf{N} \mathbf{P} \mathbf{I} \mathbf{N} \mathbf{P} \mathbf{O} \mathbf{P} \mathbf{I} \mathbf{P} \mathbf{O} \mathbf{P} \mathbf{P} \mathbf{O} \mathbf{O} \mathbf{P} \mathbf{O} $	
2.51E-12	1.35E-15*EXP(-1270./temp) *(.104+.167)/(1027)	1.35E-15*EXP(-1270./temp) *.283/(1027)	1.35E-15*EXP(-1270./temp) *.368/(1027)	*.051/(1027)	1.35E-15*EXP(-1270./temp)	1.47E-11*EXP(467./temp) *0.8326*0.7/(0.8326+0.068)	*(0.8326*0.3+0.068)/(0.8326+0.068)	1.47E-11*EXP(467./temp)	9.1E-12	3.7E-17*.50*(.22+.66)	3.7E-17*.50*.12	3.7E-17*.50*.66	3.7E-17*.50*.16	3.7E-17*.50*.18	8.8E-11*.25*.40	8.8E-11*.25*.60	8.8E-11*(.50+.25)		k_ALD_HCOOH		k CH2CH0H HC00H	k_CH2CH0H_0H_HC00H		9.16E-13		0 16E-13	5 1 10 2 0 10 2 + V.J	
Wallington et al. $(2018)^*$	Nguyen et al. (2009), Wallington et al. (2018)	Nguyen et al. (2009), Wallington et al. (2018)	Nguyen et al. (2009), Wallington et al. (2018)		Wallington et al. $(2018)^*$	Vereecken and Peeters (2012), Gill and Hites (2002)*		Gill and Hites $(2002)^*$	Atkinson and Arey $(2003)$	Atkinson and Arey (2003)	Atkinson and Arey $(2003)$	Atkinson and Arey $(2003)$	Atkinson and Arey (2003)	Atkinson and Arey $(2003)$	Atkinson and Arey $(2003)$	Atkinson and Arey $(2003)$	Atkinson and Arey (2003)	(2010)*	Sander et al. (2019), da Silva	$(2010)^*$	Sander et al. (2019). da Silva	Sander et al. $(2019)$ , So et al. $(2014)^*$	Gill and Hites (2002)	Vereecken and Peeters $(2012)$ ,	Gill and Hites (2002)*	Verse $\alpha$ and $\beta$ Desters (2009)	Richard and Passon (2009)	Didnad and Decore (9000)

#	labels	reaction	rate coefficient	reference
G40285a	TrGTerC	$CAMPHENE + OH \rightarrow BPINAO2$	1.47E-11*EXP(467./temp) *(0.8326*0.3+0.068)/(0.8326+0.068)	Gill and Hites $(2002)^*$
G40285b	TrGTerC	CAMPHENE + OH $\rightarrow$ RO06R102	1.47E-11*EXP(467./temp) *0.8326*0.7/(0.8326+0.068)	Vereecken and Peeters (2012), Gill and Hites (2002)*
G40286a	TrGTerC	CAMPHENE + $O_3 \rightarrow$ NOPINONE + .63 CO + .37 HOCH ₂ OOH + .16 OH + .16 HO ₂	1.35E-15*EXP(-1270./temp) *.051/(1027)	Wallington et al. $(2018)^*$
G40286b	TrGTerC	CAMPHENE + $O_3 \rightarrow$ NOPINOO + $CO_2$	1.35E-15*EXP(-1270./temp) *.368/(1027)	Nguyen et al. (2009), Wallington et al. (2018)
G40286c	TrGTerC		1.35E-15*EXP(-1270./temp) *.283/(1027)	Nguyen et al. (2009), Wallington et al. (2018)
G40286d	TrGTerC	CAMPHENE + $O_3 \rightarrow C8BC + 2 CO_2$	1.35E-15*EXP(-1270./temp) *(.104+.167)/(1027)	Nguyen et al. (2009), Wallington et al. (2018)
G40287	TrGTerCN	CAMPHENE + NO ₃ $\rightarrow$ LNBPINABO2	2.51E-12	Wallington et al. $(2018)^*$
G40400	TrGAroC	$\label{eq:LHAROM} \begin{array}{l} {\rm LHAROM} + {\rm OH} \rightarrow .14 \ {\rm TLEPOXMUC} + .03 \ {\rm C6H5CH2O2} \\ + .04 \ {\rm CRESOL} + .79 \ {\rm TLBIPERO2} + .18 \ {\rm HO2} + 4 \\ {\rm LCARBON} \end{array}$	5.67E-11	Rickard and Pascoe $(2009)^*$
G40401	TrGAroCN	$\begin{array}{rcl} LHAROM &+& NO_3 &\rightarrow & C6H5CH2O2 &+& HNO_3 &+& 4\\ LCARBON & & & & \\ \end{array}$	2.60E-15	Rickard and Pascoe $(2009)^*$
G6100	UpStTrGCI	$CI + O_3 \rightarrow CIO + O_2$	2.8E-11*EXP(-250./temp)	Atkinson et al. $(2007)$
G6101	UpStGCI	$CIO + O(^3P) \rightarrow CI + O_2$	2.5E-11*EXP(110./temp)	Atkinson et al. $(2007)$
G6102a	StTrGCI	$CIO + CIO \rightarrow CI_2 + O_2$	1.0E-12*EXP(-1590./temp)	Atkinson et al. $(2007)$
G6102b	StTrGCI	$CIO + CIO \rightarrow 2 CI + O_2$	3.0E-11*EXP(-2450./temp)	Atkinson et al. $(2007)$
G6102c	StTrGCI	$CIO + CIO \rightarrow CI + OCIO$	3.5E-13*EXP(-1370./temp)	Atkinson et al. $(2007)$
G6102d	StTrGCI	$CIO + CIO \rightarrow Cl_2O_2$	k_CI0_CI0	Burkholder et al. $(2015)$
G6103	StTrGCI	$Cl_2O_2 \rightarrow ClO + ClO$	k_Cl0_Cl0/(2.16E-27*EXP(8537./ temp))	Burkholder et al. $(2015)^*$
G6200	StGCI	$Cl + H_2 \rightarrow HCl + H$	3.9E-11*EXP(-2310./temp)	Atkinson et al. (2007)
G6201a	StGCI	$Cl + HO_2 \rightarrow HCl + O_2$	4.4E-11-7.5E-11*EXP(-620./temp)	Atkinson et al. $(2007)$
G6201b	StGCI	$CI + HO_2 \rightarrow CIO + OH$	7.5E-11*EXP(-620./temp)	Atkinson et al. $(2007)$
G6202	StTrGCI	$Cl + H_2O_2 \rightarrow HCl + HO_2$	1.1E-11*EXP(-980./temp)	Atkinson et al. $(2007)$
G6203	StGCI	$ClO + OH \rightarrow .94 Cl + .94 HO_2 + .06 HCl + .06 O_2$	7.3E-12*EXP(300./temp)	Atkinson et al. $(2007)$
G6204	StTrGCI	$CIO + HO_2 \rightarrow HOCI + O_2$	2.2E-12*EXP(340./temp)	Atkinson et al. $(2007)^*$
G6205	StTrGCI	$\mathrm{HCl} + \mathrm{OH} \rightarrow \mathrm{Cl} + \mathrm{H}_2\mathrm{O}$	1.7E-12*EXP(-230./temp)	Atkinson et al. $(2007)$
G6206	StGCI		3.0E-12*EXP(-500./temp)	Burkholder et al. $(2015)$
G6300	UpStTrGCIN	$CIO + NO \rightarrow NO_2 + CI$	6.2E-12*EXP(295./temp)	Atkinson et al. $(2007)$

G7102b	G7102a	G7101	G7100	G6501	G6500	G6416	G6415	G6414	G6413	G6412	G6411	G6410	G6409	G6408	G6407	G6406	G6405	G6404	G6403	G6402	G6401	G6400	G6304	G6303	G6302	G6301	#
StTrGBr	StTrGBr	StGBr	StTrGBr	StGCIF	StGCIF	TrGCCIN	StTrGC1	StTrGCIN	StTrGCIN	TrGCCI	TrGCCI	TrGCCI	TrGCCI	StTrGCC1	StGCC1	StGCI	StGCI	StGCI	StTrGCl	StTrGC1	StTrGCl	StTrGCl	StTrGCIN	StGCIN	TrGCIN	StTrGCIN	labels
$BrO + BrO \rightarrow Br_2 + O_2$	$BrO + BrO \rightarrow 2 Br + O_2$	$BrO + O(^{3}P) \rightarrow Br + O_{2}$	$Br + O_3 \rightarrow BrO + O_2$	$CFCl_3 + O(^1D) \rightarrow LCARBON + LFLUORINE + CIO + 2 CI$	$CF_2Cl_2 + O(^1D) \rightarrow LCARBON + 2 LFLUORINE + CIO + CI$	$Cl + CH_3CN \rightarrow NCCH_2O_2 + HCl$	$Cl + CH_3O_2 \rightarrow .5 ClO + .5 CH_3O + .5 HCl + .5 CH_2OO$	$Cl + CH_3ONO \rightarrow HCl + HCHO + NO$	$Cl + CH_3ONO_2 \rightarrow HCl + HCHO + NO_2$	$C_2H_6 + Cl \rightarrow C_2H_5O_2 + HCl$	$C_2H_2 + Cl \rightarrow LCARBON + CH_3 + HCl$	$Cl + CH_3CHO \rightarrow HCl + CH_3C(O)$	$Cl + C_2H_4 \rightarrow HOCH_2CH_2O_2 + HCl$	$CH_3CCl_3 + OH \rightarrow 2 LCARBON + H_2O + 3 Cl$	$\rm CH_3\rm CCl_3 + O(^1\rm D) \rightarrow 2 \ LCARBON + OH + 3 \ Cl$	$CH_3Cl + OH \rightarrow LCARBON + H_2O + Cl$	CH ₃ Cl + $O(^{1}D) \rightarrow 0.1$ CH ₃ Cl + $0.1 O(^{3}P) + 0.46$ ClO + 0.35 Cl + 0.09 H + 0.9 LCARBON + 0.09 LCHLORINE	$CCl_4 + O(^1D) \rightarrow LCARBON + ClO + 3 Cl$	$ClO + CH_3O_2 \rightarrow HO_2 + Cl + HCHO$	$Cl + CH_3OOH \rightarrow HCHO + HCl + OH$	$Cl + HCHO \rightarrow HCl + CO + HO_2$	$Cl + CH_4 \rightarrow HCl + CH_3$	$CINO_3 + CI \rightarrow CI_2 + NO_3$	$CINO_3 + O(^{3}P) \rightarrow CIO + NO_3$	$CINO_3 \rightarrow CIO + NO_2$	$CIO + NO_2 \rightarrow CINO_3$	reaction
2.9E-14*EXP(840./temp)	2.7E-12	1.9E-11*EXP(230./temp)	1.7E-11*EXP(-800./temp)	2.3E-10	1.4E-10	1.6E-11*EXP(-2104./temp)	1.6E-10	2.1E-12	1.3E-11*EXP(-1200./temp)	8.3E-11*EXP(-100./temp)	<pre>k_3rd_iupac(temp,cair,6.1e-30, 3.0,2.0e-10,0.,0.6)</pre>	8.0e-11	<pre>k_3rd_iupac(temp,cair,1.85E-29, 3.3,6.0E-10,0.0,0.4)</pre>	1.64E-12*EXP(-1520./temp)	3.25E-10	1.96E-12*EXP(-1200./temp)	1.65E-10	3.3E-10	1.8E-12*EXP(-600./temp)	5.9E-11	8.1E-11*EXP(-34./temp)	6.6E-12*EXP(-1240./temp)	6.2E-12*EXP(145./temp)	4.5E-12*EXP(-900./temp)	6.918E-7*EXP(-10909./temp)*cair	<pre>k_3rd_iupac(temp,cair,1.6E-31, 3.4,7.E-11,0.,0.4)</pre>	rate coefficient
Atkinson et al. (2007)	Atkinson et al. $(2007)$	Atkinson et al. $(2007)$	Atkinson et al. $(2007)$	Burkholder et al. (2015)	Burkholder et al. (2015)	Tyndall et al. (1996), Tyndall et al. (2001b), Sander et al. (2019)	Burkholder et al. (2015)	Sokolov et al. $(1999)$	Burkholder et al. $(2015)$	Atkinson et al. $(2006)$	Atkinson et al. (2006)	Atkinson et al. $(2006)$	Atkinson et al. $(2006)^*$	Burkholder et al. $(2015)$	Burkholder et al. $(2015)$	Burkholder et al. (2015)	Burkholder et al. (2015)	Burkholder et al. $(2015)$	Burkholder et al. (2015)	Atkinson et al. $(2006)^*$	Atkinson et al. $(2006)$	Atkinson et al. $(2006)$	Atkinson et al. $(2007)$	Atkinson et al. $(2007)$	Anderson and Fahey $(1990)$	Atkinson et al. (2007)	reference

reference	Atkinson et al. $(2007)$	Atkinson et al. $(2007)$	Atkinson et al. $(2007)$	Atkinson et al. $(2007)$	Atkinson et al. $(2007)$	Orlando and Tyndall (1996)	Atkinson et al. $(2007)$	Atkinson et al. $(2007)^*$	Orlando and Tyndall (1996),	∗N_ Atkinson et al. (2007)*	Atkinson et al. $(2006)$	Kondo and Benson (1984)	Shallcross et al. $(2015)$	Burkholder et al. (2015)	Atkinson et al. $(2006)^*$		Atkinson et al. (2006)	Atkinson et al. $(2006)$	Burkholder et al. $(2015)^*$	Burkholder et al. $(2015)^*$	Manion et al. $(2015)$	Dolson and Leone $(1987)$	Bedjanian et al. $(1998)$	Atkinson et al. $(2007)$	Atkinson et al. $(2007)$	Atkinson et al. $(2007)$	Clyne and Cruse $(1972)$	see note*	see note *	Burkholder et al. $(2015)^*$	Atkinson et al. $(2007)$	von Glasow et al. $(2002)^*$	Atkinson et al. $(2007)^*$
rate coefficient	7.7E-12*EXP(-450./temp)	4.5E-12*EXP(500./temp)	6.7E-12*EXP(155./temp)	1.2E-10*EXP(-430./temp)	2.0E-11*EXP(240./temp)	4.9E-11	8.7E-12*EXP(260./temp)	k_Br0_N02	k_Br0_N02/(5.44E-9*EXP(14192./	<pre>temp)*1.E6*R_gas*temp/(atm2Pa*N_ A))</pre>	7.7E-12*EXP(-580./temp)	2.6E-12*EXP(-1600./temp)	2.42E-14*EXP(1617./temp)	1.42E-12*EXP(-1150./temp)	2.8E-13*EXP(224./temp)/(1.+	1.13E24*EXP(-3200./temp) /C(ind 02))	1.8e-11*EXP(-460./temp)	6.35e-15*EXP(440./temp)	9.0E-13*EXP(-360./temp)	2.0E-12*EXP(-840./temp)	3.32E-15	1.10E-15	2.3E-10*EXP(135./temp)	1.6E-12*EXP(430./temp)	2.9E-12*EXP(220./temp)	5.8E-13*EXP(170./temp)	1.45E-11	2.0E-12*EXP(-840./temp)	2.0E-12*EXP(-840./temp)	2.1E-12*EXP(-880./temp)	2.1E-11*EXP(-830./temp)	5.E-11	5.4E-11*EXP(180./temp)
reaction	$Br + HO_2 \rightarrow HBr + O_2$	$BrO + HO_2 \rightarrow HOBr + O_2$	$\mathrm{HBr} + \mathrm{OH}  ightarrow \mathrm{Br} + \mathrm{H_2O}$	$HOBr + O(^{3}P) \rightarrow OH + BrO$	$Br_2 + OH \rightarrow HOBr + Br$	$\mathrm{Br} + \mathrm{BrNO}_3  ightarrow \mathrm{Br}_2 + \mathrm{NO}_3$	${ m BrO} + { m NO}  ightarrow { m Br} + { m NO}_2$	${ m BrO} + { m NO}_2  ightarrow { m BrNO}_3$	${ m BrNO_3}  ightarrow { m BrO} + { m NO_2}$		$Br + HCHO \rightarrow HBr + CO + HO_2$	$Br + CH_3OOH \rightarrow CH_3O_2 + HBr$	$BrO + CH_3O_2 \rightarrow HOBr + CH_2OO$	$CH_3Br + OH \rightarrow LCARBON + H_2O + Br$	$Br + C_2H_4 \rightarrow HOCH_2CH_2O_2 + HBr$		$Br + CH_3CHO \rightarrow HBr + CH_3C(O)$	$Br + C_2H_2 \rightarrow LCARBON + CH_3O_2 + HBr$	$CHBr_3 + OH \rightarrow LCARBON + H_2O + 3 Br$	$CH_2Br_2 + OH \rightarrow LCARBON + H_2O + 2 Br$	$Br + BrCl \rightarrow Br_2 + Cl$	${ m Br} + { m Cl}_2  ightarrow { m Br}{ m Cl} + { m Cl}$	${ m Br}_2 + { m Cl}  ightarrow { m Br}{ m Cl} + { m Br}{ m Cl}$	$BrO + ClO \rightarrow Br + OClO$	$BrO + ClO \rightarrow Br + Cl + O_2$	${ m BrO}+{ m ClO} ightarrow{ m BrCl}+{ m O}_2$	$BrCl + Cl \rightarrow Br + Cl_2$	$CHCl_2Br + OH \rightarrow LCARBON + 2 Cl + H_2O + Br$	$CHClBr_2 + OH \rightarrow LCARBON + Cl + H_2O + 2 Br$	$CH_2ClBr + OH \rightarrow LCARBON + Cl + H_2O + Br$	$\rm I + O_3 \rightarrow \rm IO + O_2$	$OIO + OIO \rightarrow I(part)$	${ m IO+IO}  ightarrow .38~{ m OIO} + 1.62~{ m I} + .62~{ m O}_{2}$
labels	StTrGBr	StTrGBr	StTrGBr	StGBr	StTrGBr	TrGBrN	StTrGBrN	StTrGBrN	TrGBrN		StTrGBr	TrGBr	TrGBr	StTrGBr	TrGBrC		TrGBrC	TrGBrC	TrGBr	$\operatorname{TrGBr}$	TrGBrCl	TrGBrCl	TrGBrCl	StTrGBrCl	StTrGBrCl	StTrGBrCl	TrGBrCl	TrGBrCl	TrGBrCl	TrGBrCl	TrGI	TrGI	TrGI
#	G7200	G7201	G7202	G7203	G7204	G7300	G7301	G7302	G7303		G7400	G7401	G7402	G7403	G7404		G7405	G7406	G7407	G7408	G7600	G7601	G7602	G7603a	G7603b	G7603c	G7604	G7605	G7606	G7607	G8100	G8102	G8103

G9402	G9401	G9400b	G9400a		G9200	G8704	G8703	G8702	G8701	G8700	G8600	G8402		G8401	G8400	G8309	G8308	G8307	G8306		G8305	G8304		G8303	G8302	G8301	G8300	G8205	G8204	G8203	G8202	G8201	G8200	#
TrGCS	TrGCNS	TrGCS	TrGCS		StTrGS	$\mathrm{Tr}\mathrm{GBrI}$	$\mathrm{Tr}\mathrm{GBrI}$	TrGBrI	TrGBrI	$\mathrm{Tr}\mathrm{GBrI}$	TrGCII	TrGIN		TrGI	TrGCI	TrGIN	TrGIN	TrGIN	TrGIN		TrGIN	TrGIN		TrGIN	TrGIN	TrGIN	TrGIN	TrGI	TrGI	TrGI	TrGI	TrGI	TrGI	labels
$\label{eq:DMSO} \begin{array}{l} \mbox{PMSO} + \mbox{OH} \rightarrow .6 \ \mbox{SO}_2 \ + \ \mbox{HCHO} + .6 \ \mbox{CH}_3 \ + .4 \ \mbox{HO}_2 \ + \\ \mbox{.4 CH}_3 \ \mbox{SO}_3 \ \mbox{H} \end{array}$	$DMS + NO_3 \rightarrow CH_3SO_2 + HNO_3 + HCHO$	$DMS + OH \rightarrow DMSO + HO_2$	$DMS + OH \rightarrow CH_3SO_2 + HCHO$		$SO_2 + OH \rightarrow H_2SO_4 + HO_2$	$I_2 + Br \rightarrow IBr + I$	$IO + Br \rightarrow I + BrO$	$\text{IBr} + \text{OH} \rightarrow .84 \text{ HOI} + .84 \text{ Br} + .16 \text{ HOBr} + .16 \text{ I}$	$IO + BrO \rightarrow Br + .8 OIO + .2 I + .2 O_2$	$I + BrO \rightarrow IO + Br$	$IO + CIO \rightarrow .2 ICI + .25 CI + .55 OCIO + .8 I + .45 O_2$	$CH_3I + NO_3 \rightarrow HNO_3 + HCHO + IO$		$CH_3O_2 + IO \rightarrow .4 I + .6 OIO + HCHO + HO_2$	$CH_3CHICH_3 + OH \rightarrow 2 LCARBON + CH_3O_2 + I$	$\mathrm{I} + \mathrm{INO}_3  ightarrow \mathrm{I}_2 + \mathrm{NO}_3$	$IO + NO_3 \rightarrow OIO + NO_2$	$\mathrm{I}_2 + \mathrm{NO}_3  ightarrow \mathrm{I} + \mathrm{INO}_3$	$INO_3 \rightarrow IO + NO_2$		$INO_2 \rightarrow I + NO_2$	$OIO + NO \rightarrow NO_2 + IO$		$IO + NO_2 \rightarrow INO_3$	$IO + NO \rightarrow I + NO_2$	$I + NO_3 \rightarrow IO + NO_2$	$I + NO_2 \rightarrow INO_2$	$\rm HOI + OH \rightarrow IO + H_2O$	$I_2 + OH \rightarrow HOI + I$	$OIO + OH \rightarrow HIO_3$	$\rm HI + OH \rightarrow I + H_2O$	$\rm IO + HO_2 \rightarrow HOI + O_2$	$I + HO_2 \rightarrow HI + O_2$	reaction
1.E-10	1.9E-13*EXP(520./temp)	k_DMS_OH	1.13E-11*EXP(-253./temp)	1.6E-12,0.,0.6)	k 3rd(temp.cair.3.3E-31.4.3.	1.2E-10	2.3E-11	1.4E-10	1.5E-11*EXP(510./temp)	1.2E-11	4.7E-12*EXP(280./temp)	3.4E-17		2.E-12	1.22E-12	9.1E-11*EXP(-146./temp)	9.E-12	1.5E-12	2.1e15*EXP(-13670./temp)	*1.E6*R_gas*temp/(atm2Pa*N_A))	k_I_N02/(3.7E-7*EXP(9568./temp)	1.1E-12*EXP(542./temp)	5.,1.6E-11,0.,0.4)	k_3rd_iupac(temp,cair,7.7E-31,	7.15E-12*EXP(300./temp)	1.E-10	k_I_NO2	5.0E-12	2.1E-10	2.2E-10*EXP(243./temp)	1.6E-11*EXP(440./temp)	1.4E-11*EXP(540./temp)	1.5E-11*EXP(-1090./temp)	rate coefficient
Hynes and Wine (1996)*	Atkinson et al. $(2004)$	Atkinson et al. $(2004)^*$	Atkinson et al. $(2004)^*$		Burkholder et al. (2015)	Bedjanian et al. (1997)	Bedjanian et al. (1997)	Riffault et al. (2005)	Atkinson et al. $(2007)^*$	Burkholder et al. $(2015)$	Atkinson et al. $(2007)$	Wayne et al. $(1991)^*$	$(2005)^*$	Dillon et al. (2006b), Bale et al.	Carl and Crowley (2001)	Kaltsoyannis and Plane (2008)	Dillon et al. (2008)	Atkinson et al. $(2007)$	Kaltsoyannis and Plane (2008)	Atkinson et al. $(2007)^*$	van den Bergh and Troe $(1976)$ ,	Atkinson et al. $(2007)$		Atkinson et al. $(2007)$	Atkinson et al. $(2007)$	Dillon et al. (2008)	Atkinson et al. $(2007)^*$	Riffault et al. (2005)	Atkinson et al. $(2007)$	Plane et al. $(2006)$	Atkinson et al. $(2007)$	Atkinson et al. $(2007)$	Atkinson et al. $(2007)$	reference

Table 1:
Gas
phase reactions
$\widehat{\vdots}$
continued)

reference	Barone et al. (1995)	Barone et al. $(1995)$	Barone et al. $(1995)$	Welz et al. (2012), Stone et al.	$(2014)^{*}$	Rickard and Pascoe (2009)	Rickard and Pascoe (2009)	Rickard and Pascoe (2009)	Rickard and Pascoe (2009)	Atkinson et al. $(2004)$	Jefferson et al. $(1994)$	Ingham et al. $(1999)$	Dillon et al. $(2006a)$	Hall $(1995)$	Pal and Ariya $(2004)$	Tokos et al. $(1998)^*$	Ariya et al. $(2002)$	Ariya et al. $(2002)$	Donohoue et al. $(2006)$	Goodsite et al. $(2004)$	Ariya et al. $(2002)$	Raofie and Ariya (2003)	Calvert and Lindberg (2003)	Calvert and Lindberg (2003)	Calvert and Lindberg (2003)	Calvert and Lindberg (2003)
rate coefficient	1.8E13*EXP(-8661./temp)	3.E-13	5.E-11	k_CH200_S02		7.E-14	7.00E-14	7.00E-14	7.00E-14	3.3E-10	9.E-11*EXP(-2386./temp)	4.4E-13	3.2E-13*EXP(-925./temp)	3.0E-20	3.55E-14*EXP(294./temp)	8.5E-19	1.0E-11	2.6E-18	3.0E-13	2.5E-10*(temp/298.)**(-0.57)	9.0E-17	1.0E-15	3.0E-12	3.0E-12	3.0E-12	3.0E-12
reaction	$CH_3SO_2 \rightarrow SO_2 + CH_3$	$CH_3SO_2 + O_3 \rightarrow CH_3SO_3$	$CH_3SO_3 + HO_2 \rightarrow CH_3SO_3H$	$CH_2OO + SO_2 \rightarrow H_2SO_4 + HCHO$		$NOPINOO + SO_2 \rightarrow NOPINONE + H_2SO_4$	APINAOO + SO ₂ $\rightarrow$ PINAL + H ₂ SO ₄	APINBOO + SO ₂ $\rightarrow$ PINAL + H ₂ SO ₄	$MBOOO + SO_2 \rightarrow IBUTALOH + H_2SO_4$	$DMS + CI \rightarrow CH_3SO_2 + HCI + HCHO$	$DMS + Br \rightarrow CH_3SO_2 + HBr + HCHO$	$DMS + BrO \rightarrow DMSO + Br$	$DMS + IO \rightarrow DMSO + I$	$\mathrm{Hg} + \mathrm{O}_3 \rightarrow \mathrm{HgO} + \mathrm{O}_2$	${ m Hg} + { m OH}  ightarrow { m HgO} + { m H}$	$\mathrm{Hg} + \mathrm{H_2O_2} \rightarrow \mathrm{HgO} + \mathrm{H_2O}$	$Hg + Cl \rightarrow HgCl$	$\mathrm{Hg} + \mathrm{Cl}_2 \rightarrow \mathrm{HgCl}_2$	$\mathrm{Hg} + \mathrm{Br}  ightarrow \mathrm{HgBr}$	$\mathrm{HgBr} + \mathrm{Br} \rightarrow \mathrm{HgBr}_2$	$\mathrm{Hg} + \mathrm{Br}_2 \to \mathrm{HgBr}_2$	$Hg + BrO \rightarrow HgO + Br$	$\mathrm{HgBr}+\mathrm{BrO} ightarrow\mathrm{BrHgOBr}$	$HgCl + BrO \rightarrow ClHgOBr$	$HgBr + CI \rightarrow CIHgBr$	$HgCl + Br \rightarrow ClHgBr$
labels	TrGS	TrGS	TrGS	StTrGS		TrGTerCS	TrGTerCS	TrGTerCS	TrGTerCS	TrGCCIS	TrGBrCS	TrGBrCS	TrGCIS	TrGHg	$\operatorname{TrGHg}$	$\mathrm{TrGH}_{\mathrm{g}}$	TrGCIHg	$TrGCIH_g$	$\operatorname{TrGBrHg}$	$\operatorname{TrGBrHg}$	$\operatorname{TrGBrHg}$	$\operatorname{TrGBrHg}$	$\operatorname{TrGBrHg}$	TrGBrCIHg	TrGBrClHg	TrGBrClHg
#	G9403	G9404	G9405	G9408		G9409	G9410	G9411	G9412	G9600	G9700	G9701	G9800	G10100	G10200	G10201	G10600	G10601	G10700	G10701	G10702	G10703	G10704	G10705	G10706	G10707

. continued)
÷
reactions (
phase
Gas
÷
Table

A similar function, called k_3rd_iupac here, is used by Wallington et al. (2018) for three-body reactions. It has the same function parameters as k_3rd and it is defined as: $k_0(T) = k_0^{300} \times \left(\frac{300\text{K}}{T}\right)^n \qquad (5)$ $k_{inf}(T) = k_{inf}^{300} \times \left(\frac{300\text{K}}{T}\right)^m \qquad (6)$ $k_{ratio} = \frac{k_0(T)M}{k_{inf}(T)} \qquad (7)$ $N = 0.75 - 1.27 \times \log_{10}(f_c) \qquad (8)$ $k_3rd_iupac = \frac{k_0(T)M}{1 + k_{ratio}} \times f_c^{\left(\frac{1+(\log_{10}(k_{ratio})/N)^2}{1+(\log_{10}(k_{ratio})/N)^2}\right)}(9)$	$k_3rd = \frac{k_0(T)M}{1+k_{ratio}} \times f_c^{\left(\frac{1}{1+(\log_{10}(k_{ratio}))^2}\right)}$ (4)		Intree-body reactions Rate coefficients for three-body reactions are defined via the function $k_3rd(T, M, k_0^{300}, n, k_{inf}^{inf}, m, f_c)$ . In the code, the temperature $T$ is called temp and the con- centration of "air molecules" $M$ is called cair. Using the auxiliary variables $k_0(T)$ , $k_{inf}(T)$ , and $k_{ratio}$ , $k_3rd$ is defined as:	General notes
f_tOH f_sOOH f_tOOH f_CH2ONO2 f_CH2ONO2 f_CPan f_allyl f_CH0 f_CO2H f_CO2H f_CO2H f_CO f_C0 f_C0 f_C0 f_C0 f_C0	f_alk f_sOH	k_p k_s k_t k_ROHRO k_CO2H k_ROOHRO	Some unmea structure-act rameters and k for	Structure
2.68 8. 0.04 0.20 0.55 1.67 1.67 1.67 1.29 0.53	1.23 3.44	$\begin{split} 4.49 \times 10^{-18} & (T/\mathrm{K})^2 \exp(-320\mathrm{K}/T) \\ 4.50 \times 10^{-18} \times (T/\mathrm{K})^2 \exp(253\mathrm{K}/T) \\ 2.12 \times 10^{-18} \times (T/\mathrm{K})^2 \exp(696\mathrm{K}/T) \\ 2.1 \times 10^{-18} \times (T/\mathrm{K})^2 \exp(-85\mathrm{K}/T) \\ 0.7 \times k_{\mathrm{CH}_3\mathrm{CO}_2\mathrm{H}+\mathrm{OH}} \\ 0.6 \times k_{\mathrm{CH}_3\mathrm{OOH}+\mathrm{OH}} \end{split}$	Some unmeasured rate coefficients are estimated with structure-activity relationships, using the following pa- rameters and substituent factors: k for H-abstraction by OH in cm ⁻³ s ⁻¹	Structure-Activity Relationships (SAR)
RO ₂ self and c icals are treate tion formalism and Pascoe, 200 Every organic 1 order reaction $\gamma$ as $k^{\text{1st}} = 2 \times \chi$ second-order ra organic peroxy coefficient of th sum of the conce	a_CO2H a_CH2ONO2	a_CHO a_COCH3 a_CH2OH a_CH2OOH a_COH a_COH a_COOH	k_ads k_adt k_adsecprim k_adtertprim a_PAN	k for OH-a k_adp
$\mathrm{RO}_2$ self and cross reactions The self and cross reactions of organic peroxy rad- icals are treated according to the permutation reac- tion formalism as implemented in the MCM (Rickard and Pascoe, 2009), as decribed by Jenkin et al. (1997). Every organic peroxy radical reacts in a pseudo-first- order reaction with a rate constant that is expressed as $k^{1\mathrm{st}} = 2 \times \sqrt{k_{\mathrm{self}}} \times \mathbf{k}$ .CH302 $\times$ [RO ₂ ] where $k_{\mathrm{self}} =$ second-order rate coefficient of the self reaction of the organic peroxy radical, $\mathbf{k}$ _CH302 = second-order rate coefficient of the self reaction of CH ₃ O ₂ , and [RO ₂ ] = sum of the concentrations of all organic peroxy radicals.	0.64	0.31 0.76 1.7 1.7 2.2 2.2 2.2	$\begin{array}{l} 1/4 \times (1.1 \times 10^{-11} \times \exp(485\mathrm{K/T}) + \\ 1.0 \times 10^{-11} \times \exp(553\mathrm{K/T})) \\ 1.922 \times 10^{-11} \times \exp(450\mathrm{K/T}) - k_{\mathrm{ads}} \\ 3.0 \times 10^{-11} \\ 5.7 \times 10^{-11} \\ 0.56 \end{array}$	k for OH-addition to double bonds in cm ⁻³ s ⁻¹ dp $4.5 \times 10^{-12} \times (T/300 \mathrm{K})^{-0.85}$

	Ų	2
	ā	)
-	÷	2
	C	5
	č	4
	┢	ł
	C	•
C		1
		2
	ċ	j
	2	5
	۲	
	C	)
7	1	٦
5		4

**G1002a**: The path leading to  $2 O(^{3}P) + O_{2}$  results in a  $k_N03_N02 = k_$ ||**33110**: The rate coefficient is defined as backward reъ Ч 32117: Converted to Kc [molec-1 cm3] =  $Kp^*R^*T/NA$ , kcair)*(1.+1.4E-21*EXP(2200./temp)*C(ind_H20)). (3.0E-13*EXP(460./temp)+2.1E-33*EXP(920./temp) k_H02_H02 k_HNO3_OH  $\parallel$ 3rd(temp,cair,2.4E-30,3.0,1.6E-12,-0.1,0.6). null cycle regarding odd oxygen and is neglected. 3rd(temp,cair,1.9E-31,3.4,4.0E-12,0.3,0.6). k_NO2_HO2 (7.39E-32 * EXP(453/temp)*cair) + 1 / 1.32E-14 * EXP(527/temp) + 1 / ( 1 / action divided by equilibrium constant. is: The rate coefficient is: where R is 82.05736 [cm3atmK1mol1] **33109**: The rate coefficient is: **33203**: The rate coefficient is: 32118: Assuming fast equilibrium. (9.73E-17 * EXP(1910/temp)) ) rate coefficient The33206: 32110:

**G3207**: The rate coefficient is defined as backward reaction divided by equilibrium constant.

**33227**: Backward reaction divided by equilibrium constant from Burkholder et al. (2015).

G3228: Same as for  $OH + HNO_4$ .

**G4104b**: Methyl nitrate yield according to Banic et al. (2003) but reduced by a factor of 10 according to the upper limit derived from measurements by Munger et al. (1999).

**G4115**: The rate coefficient is defined as backward reaction divided by equilibrium constant.

uncertain but CH₃OH can be excluded because of a Same as for G4104 but scaled to match the G4133: Lower limit of the rate constant. Products likely high energy barrier (L. Vereecken, pers. comm.). G4134: Estimate based on the decomposition lifetime **G4141**: HOOCH₂OCHO forms and then decomposes to formic anhydride (Gruzdev et al., 1993) which hydrol-**G4149**: Barnes et al. (1985) estimated a decomposition G4154: Products assumed to be  $CH_3O_2 + O_2$  (could G4135: Rate constant for  $CH_2OO + NO_2$  (G4138) mul-G4150: Value for  $CH_3O_2NO_2 + OH$ , H-abstraction enof 3 s (Olzmann et al., 1997) and a 20 kcal/mol energy G4143: Generic estimate for reaction with alcohols. yses in the humid atmosphere (Conn et al., 1942). G4144: Generic estimate for reaction with RO₂. tiplied by the factor from Ouyang et al. (2013). G4127: Same as for CH3O2 + NO3 in G4105. CH₂OO production cannot be excluded. barrier (Vereecken and Francisco, 2012). G4148: Same value as for  $NO_2+CH_3O_2$ . G4130b: SAR for H-abstraction by OH. G4130a: SAR for H-abstraction by OH. G4138: Average of 7.E-12 and 1.5E-12. G4132: SAR for H-abstraction by OH. G4136: Average of two measurements. 34116: Same value as for PAN + OH hanced by the HO-group by f_sOH. rate equal to that of CH₃O₂NO₂. also be  $HCHO + O_2 + OH$ ). recommeded value at 298K. G4142: High-pressure limit. G4137: Upper limit. G4126:

**G4160b**: Half of the H-yield is attributed to fast secondary chemistry.

**34160c:** The NH + CO channel is also significant but neglected here.

**G4161**: No studies below 450 K and only the major channel is considered.

**34164**: Upper limit. Dominant pathway under atmopheric conditions. **642001**: The product distribution is from Rickard and Pascoe (2009), after substitution of the energized Criegee intermediate, CH₂OO, by its decomposition products and reaction of the stabilized CI with the water dimer. **G42010:** Only major channel considered as the end products are essentially the same.

G42013: The rate coefficient is: k_CH3CD3_ND2 = k_ 3rd(temp,cair,9.7E-29,5.6,9.3E-12,1.5,0.6).

**G42018**: The rate coefficient is the same as for the CH₃ channel in G4107 (CH₃OOH+OH).

G42021: The rate coefficient is  $k_PAN_M = k_CH3CO3_NO2/9.0E-29*EXP(-14000./temp)$ , i.e. the rate coefficient is defined as backward reaction divided by equilibrium constant.

642022a: Quantum yields and products are from Glowacki et al. (2012).

G42022b: Quantum yields and products are from Glowacki et al. (2012).

**G42024a**: Rate constant is the high-pressure limit as recommended by Atkinson et al. (2006).

G42024b: Rate constant is the high-pressure limit as recommended by Atkinson et al. (2006).

G42047: Orlando et al. (1998) estimated that about d25% of the HOCH₂CH₂O in this reaction is produced with sufficient excess energy that it decomposes

Tyndall et al. (2001b). The rate constant for a typical $G43001a$ : RO ₂ + NO reaction is used. (1999).			g exothermic channels 2b and 2d are	G42086b: Assuming HCN is from channel 2h, HCO + $G420$ $G420$ H + HCN. HCO is replaced by H + CO. $G420$				G42085b: Channel proposed by Hynes and Wine 1991, G420		$\label{eq:G42085a: Uncertainties on the kinetics at pressures < $G42094b:$}$	G42083b: Rate constant is the high-pressure limit as recommended by Atkinson et al. (2006). G420	where of internet of the (mode).	G42083a: Rate constant is the high-pressure limit as $G420$ recommended by Atkinson et al. (2006).	G42082: Same rate constant as for $PAN + OH$ CH0	G42078: $NO_3CH_2CO_2H$ neglected.	G42075: NO ₃ CH ₂ CO ₂ H and NO ₃ CH ₂ CO ₃ H neglected. G420	11 molec/cm3/s by Paulot et al. (2009a). $x = 1.2^{-1}$ alyze	<b>G42091:</b> $G42091:$	G42074a: Factor of 3 to match the estimate of $k = 1.E$ - 11 molec/cm3/s by Paulot et al. (2009a). G42090:	G42058b: The aldehydic H is assumed to be like the biner analogous H of HOCH_2CHO. $\ensuremath{G420}$	G42051a: Same as for the $CH_3O_2$ channel in G4107: by T CH ₃ OOH+OH.	promptly. The decomposition products are 2 HCHO + $G420$ HO ₂ .
01a: Branching ratios according to Rickard et al. 9).		G42098b: SAR for H-abstraction by OH	-CH2OOH has the same effect as -CH2OH	G42097b: SAR for H-abstraction by OH	G42097a: SAR for H-abstraction by OH	G42096b: SAR for H-abstraction by OH	96a: SAR for H-abstraction by OH	G42095b: SAR for H-abstraction by OH	G42095a: SAR for H-abstraction by OH	94b: SAR for H-abstraction by OH	G42094a: SAR for H-abstraction by OH	G42093d: SAR for H-abstraction by OH	G42093c: SAR for H-abstraction by OH	-CHOHOH has an effect like -CH2OH	G42093a: SAR for H-abstraction by OH	G42092: approximated OH reaction for oxalic acid	alyzed by formic acid (Grenfell et al., 2006).	91: Theoretical keto-enol tautomerization cat-	G42090: Theoretical keto-enol tautomerization cat- alyzed by formic acid (Grenfell et al., 2006).	G42089a: The minor channel with k=5.2E-12 is combined with the major one producing HCOOH.	by Tyndall et al. (2001b). The rate constant for a typ- ical $\mathrm{RO}_2$ + $\mathrm{HO}_2$ reaction is used.	G42088: NCCH ₂ OOH is produced but replaced here by its likely oxidation products $(HCN + CO_2)$ as studied
<b>G43059</b> : Products approximated with the major end- product CH ₃ CHO.	G43052: Only major H-abstraction channel considered.	HO ₂ .	enhanced by the $CH_3CO$ -group by LCO. G43051c: Products approximated with $C_2H_5CHO +$	<b>G43050:</b> Value for $CH_3O_2NO_2 + OH$ , H-abstraction	<b>G43049:</b> The pressure fall-off between 1000 and 100 mbar is only 3% (Kirchner et al. 1999)	G43048: Using the high-pressure limit.	of hydroxyacetone (ACETOL) for this channel.	<b>G1304EC:</b> Bata coefficient accumed to equal to the one	CASOAA. Allow intrate formation newlected	G43040b: Kate coefficient estimated with SAK (Taraborrelli, 2010).	(Taraborrelli, 2010).	G43040a: Rate coefficient estimated with SAR	orthouse in the contraction metric in the considered in MCM).	considered in MCM).	G43028: Alkyl nitrate formation neglected. (also not	$CH_3O_2$ channel.	G43015a: The same value as for G4107 (CH ₃ OOH + $OH$ ) is used multiplied by the branching ratio of the	(Burkholder et al., 2015).	<b>G43011:</b> Strong positive deviation of k below 240 K compared to the expression recommended by JPL	<code>G43008:</code> The value for the generic $\mathrm{RO}_2 + \mathrm{HO}_2$ reaction from Atkinson (1997) is used here.	<b>G43004:</b> The value for the generic $\text{RO}_2 + \text{HO}_2$ reaction from Atkinson (1997) is used here.	<b>G43001b:</b> Branching ratios according to Rickard et al. (1999).

<ul> <li>r- G44061a: Using value for secondary nitrate (88% of to- tal).</li> <li>G44061b: Using value for secondary nitrate (88% of to- tal).</li> <li>G44062b: Simplified products.</li> <li>G44062a: Simplified products.</li> <li>G44066: Alkyl nitrate formation neglected.</li> <li>G44070: Alkyl nitrate formation neglected.</li> <li>G44070: Alkyl nitrate formation neglected.</li> <li>G44076: Alkyl nitrate formation neglected.</li> <li>G44078: Other channel neglected.</li> <li>G44081: Alkyl nitrate formation neglected.</li> <li>G44082: Icher channel neglected.</li> <li>G44082: Other channel neglected.</li> <li>G44085: k for CH₃CHCO from Hatakeyama et al.</li> <li>(1985) adjusted.</li> <li>G44089: The nitrated RO₂ is replaced by its products unon reaction with NO.</li> </ul>	
<b>G44003</b> c: The alkyl nitrate yield is the weighted aver- age yield for the two isomers forming from $nC_4H_9O_2$ and $sC_4H_9O_2$ . <b>G44010</b> b: H-abstraction from primary C and substitu- tion of the resulting peroxy radical with its products from the reaction with NO. <b>G44011</b> : H-abstraction from primary C and substitu- tion of the resulting peroxy radical with its products from the reaction with NO. <b>G44015</b> : Products assumed to be only from H- abstraction from a secondary C bearing the -OOH group. <b>G44016</b> : Products assumed to be only from H- abstraction from a secondary C bearing the -ONO ₂ group. <b>G44016</b> : Products assumed to be only from H- abstraction from a secondary C bearing the -ONO ₂ group. <b>G44018</b> : LHMVKABO2 is 0.12 HMVKAO2 + 0.88 HMVKBO2. <b>G44019</b> : LMEKO2 represents 0.62 MEKBO2 + 0.38 MEKAO2.	644021a: The products of MEKAO are substituted with HCHO + $CO_2$ + HOCH ₂ CH ₂ O ₂ . 644023a: Products from H-abstraction from the ter- tiary carbon bearing the ONO ₂ group. 644023b: Products from H-abstraction from the sec- ondary carbon bearing the ONO ₂ group. 644025: Same value as for PAN. 644025: Same value as for PAN. 644025: Products as in G4415. Only the main chan- nels for each isomer are considered. Weighted average for the isomers. 644035: Rate constant replaced with the one of beta hydroxy RO ₂ . 644046b: Using value for secondary nitrate (88% of to- tal).
<ul> <li>G43060b: Products approximated with the major end-product CH₃CHO.</li> <li>G43061: Products approximated with the likely end-product CH₃CHO.</li> <li>G43065: As for HCOCO₃.</li> <li>G43070a: Branching ratios estimated with SAR for H-abstraction rate constants by OH.</li> <li>G43070b: Branching ratios estimated with SAR for H-abstraction rate constants by OH.</li> <li>G43071a: Only this channel considered as the intermediate radical is likely more stable than CHCH(OH)₂.</li> <li>G43071a: Only this channel considered as the intermediate radical is likely more stable than CHCH(OH)₂.</li> <li>G43072: Theoretical keto-enol tautomerization catalyzed by formic acid (Grenfell et al., 2006).</li> <li>G43073: Theoretical keto-enol tautomerization catalyzed by formic acid (Grenfell et al., 2006).</li> <li>G43074: HCOCOCHO would be produced but undergoes fast photolysis (faster than MGLYOX) and is substituted with its products.</li> </ul>	G43075a: Same value as for methanediol. G43075b: Same value as for methanediol. G43075b: Same value as for methanediol. G43223: Products simplified G43419: KDEC C3DIALO $\rightarrow$ GLYOX + CO + HO2 G43420: KDEC C3DIALO $\rightarrow$ GLYOX + CO + HO2 G43421: Permutation reaction (minor channels re- moved). G43420: The LC ₄ H ₉ O ₂ composition (nC ₄ H ₉ O ₂ :sC ₄ H ₉ O ₂ ratio) is assumed to be equal to the ratio of the pro- duction rates at 298K: k-p/(k-p+k-s) = 0.1273 and k-s/(k-p+k-s) = 0.8727. G44001b: sC ₄ H ₉ O ₂ products are substituted with 0.636 MEK + HO ₂ and 0.364 CH ₃ CHO + C ₂ H ₅ O ₂ at 1 bar and 298 K.

$\begin{split} &\text{HO2} + 0.4 \; \text{GLYOX} + 0.4 \; \text{CO} + 0.4 \; \text{CO2} \\ &\text{G44410:} \; \text{KDEC} \; \text{MALDIALCO2} \to 0.6 \; \text{MALANHY} + \\ &\text{HO2} + 0.4 \; \text{GLYOX} + 0.4 \; \text{CO} + 0.4 \; \text{CO2} \\ &\text{G44412:} \; \text{KDEC} \; \text{BZFUONOOA} \to 0.5 \; \text{BZFUONOO} \\ &\text{G44412:} \; \text{KDEC} \; \text{BZFUONOO} \to 0.625 \; \text{CO14O3CO2H} + 0.375 \; \text{OH} \\ &\text{and} \; \text{BZFUONOO} \to 0.625 \; \text{CO14O3CO2H} + 0.375 \\ &\text{CO14O3CHO} + 0.375 \; \text{H2O2} \\ &\text{G44421:} \; \text{Only major channel.} \\ &\text{G44424:} \; \text{KDEC:} \; \text{GLYOOA} \to 0.125 \; \text{HCHO} + 0.18 \\ &\text{GLYOO} + 0.82 \; \text{HO2} + 0.57 \; \text{OH} + 1.265 \; \text{CO} + \\ &0.25 \; \text{CO2} \; \text{and} \; \text{H2O} \; \text{substitution} \; \text{GLYOO} \to 0.625 \\ &\text{HCOCO2H} + 0.375 \; \text{GLYOX} + 0.375 \; \text{H2O2} \\ &\text{G44425:} \; \text{Merged equations.} \\ &\text{G444426:} \; \text{KDEC} \; \text{MALANHYO} \to \text{HCOCOHCO3} \\ &\text{G44431:} \; \text{KDEC} \; \text{MALANHYO} \to \text{HCOCOHCO3} \\ &\text{G44443:} \; \text{KDEC} \; \text{MACOC} \; \text{KDEC} \; \text{MALANHYO} \to \text{HCOCOHCO3} \\ &\text{G44443:} \; \text{KDEC} \; $
<b>G44406</b> :: KDEC MALDIALCO2 $\rightarrow$ MALANH1 + NO2 <b>G44406</b> :: KDEC MALDIALCO2 $\rightarrow$ 0.6 MALANHY + HO2 + 0.4 GLYOX + 0.4 CO + 0.4 CO2 <b>G44407</b> : KDEC MALDIALCO2 $\rightarrow$ 0.6 MALANHY + HO2 + 0.4 GLYOX + 0.4 CO + 0.4 CO2 <b>G44409</b> : KDEC MALDIALCO2 $\rightarrow$ 0.6 MALANHY + HO2 + 0.4 GLYOX + 0.4 CO + 0.4 CO2
<ul> <li>G44210: Alkyl nitrate formation neglected.</li> <li>G44221: Same k as for MGLYOX + OH (Tyndall et al., 1995).</li> <li>G44402: KDEC NC4DCO2→ MALANHY + NO2</li> </ul>
with SAR

t G45131: Alkyl nitrate formation neglected. G45132: Hydroperoxide formation neglected. G45132: Hydroperoxide formation neglected. G45134b: ZCO2HC23DBCOD formation is neglected. However, it is produced in MCM and in aromatic- related reactions under the name of MC3ODBCO2H. G45139: LZCPANC23DBCOD is assumed to react like LC5PAN1719. G45201: Alkyl nitrate formation neglected. G45207: Alkyl nitrate formation neglected. G45214: Alkyl nitrate formation neglected. G45214: Alkyl nitrate formation neglected. G45214: Alkyl nitrate formation neglected. G45217: Alkyl nitrate formation neglected. G45217: Alkyl nitrate formation neglected. G45217: Alkyl nitrate formation neglected. G45216: Alkyl nitrate formation neglected. G45217: Alkyl nitrate formation neglected. G45217: Alkyl nitrate formation neglected. G45247: Alkyl nitrate formation neglected. G45246: KDEC NC4MDCO2 $\rightarrow$ MMALANHY + NO2 G45240: KDEC NTLFUO $\rightarrow$ ACCOMECHO + NO2 G45406: KDEC NTLFUO $\rightarrow$ ACCOMECHO (F00) G45408: KDEC NTLFUO $\rightarrow$ AC	<ul> <li>G45422: KDEC MMALANHYO→CO2H3CO3</li> <li>G45423: KDEC MMALANHYO→CO2H3CO3</li> <li>G45424: KDEC MMALANHYO→CO2H3CO3 and Only major channel.</li> <li>G45429: KBPAN → k_PAN.M (renamed)</li> <li>G45430a: KDEC C5C014CO2 → 0.83 MALANHY + 0.83 CH3 + 0.17 MGLYOX + 0.17 HO2 + 0.17 CO + 0.17 CO + 0.17 CO2</li> <li>G45431: KDEC C5C014CO2 → 0.83 MALANHY + 0.83 CH3 + 0.17 MGLYOX + 0.17 HO2 + 0.17 CO2</li> <li>G45431: KDEC C5C014CO2 → 0.83 MALANHY + 0.17 CO2</li> <li>G45431: KDEC C5C014CO2 → 0.83 MALANHY + 0.17 CO2</li> <li>G45431: KDEC C5C014CO2 → 0.83 MALANHY + 0.17 CO2</li> <li>G45432: KFPAN → k_CH3CO3_NO2 (renaming)</li> </ul>
<ul> <li>G45107: OH production here is to take into account the hydroperoxidic function formed by the shift of the enolic hydrogen and not present in DB2O2. This approximation leads to spurious HO₂ production.</li> <li>G45108a: Consistent with the results of Bates et al. (2014).</li> <li>G45108b: Consistent with the results of Bates et al. (2014).</li> <li>G451108b: Consistent with the results of Bates et al. (2014).</li> <li>G451108b: Consistent with the results of Bates et al. (2014).</li> <li>G451108b: Consistent with the results of Bates et al. (2014).</li> <li>G45114b: Here, formic acid is mechanistically produced by the OH-addition to the vinyl alcohol.</li> <li>G45114b: Here, formic acid is mechanistically produced by the OH-addition to the winyl alcohol which, upon R0₂-to-R0 conversion (skipped here), yields the HOCHOH fragment which in turn reacts with O₂ forming HCOOH + HO₂. Along CH₃COCHOOHCHO</li> <li>Muth predictions by Ganzeveld et al. (2006) for ENOL. OH-addition to the mechanism. Only CH₃COCHO₂CHO. The rate constant is considered the dominant channel as it is already for the ENOL. OH-addition to the OH-bearing carbon is considered the dominant channel as it is already for the ENOL. (Ganzeveld et al., 2006).</li> <li>G45115: Theoretical keto-enol tautomerization catalyzed by formic acid (Grenfell et al., 2006). The prod-alyzed by formic acid (Grenfell et al., 2006). The prod-</li> </ul>	uct should be C10DC300HC40D but it is neglected in the mechanism. G45116: As for DB100H + OH. G45117: Additional sinks for DB200H are neglected. G45121b: Nitrate assumed to be major isomer that is mostly similar to products of ISOPD02-chemistry. G45128: Rate constant by Lijlegren and Stevens (2013). A lumped R0 ₂ that upon conversion to R0 yields 100% 2-methyl-butenedial (C4MDIAL) although Aschmann et al. (2014) quantified a 38% yield of the Z/E mixture. G45129: As for 3METHYLFURAN + OH but with ad- ditional NO ₂ production for mass conservation.

**G45037**: SAR estimate within uncertainty range of the **G** experimentally determined rate constant by Solberg th et al. (1997), 4.2E-11.

G45040: Alkyl nitrate formation neglected. G45043: Old MCM rate constant 4.16E-11.

G45047: Alkyl nitrate formation neglected.

G45055: Alkyl nitrate formation neglected.

G45071: Alkyl nitrate formation neglected.

**G45074**: Formic acid production consistent with results of Bates et al. (2014). Here, the high yields of formic acid and hydroxycarbonyls at low NO from oxidation of cis-beta-LIEPOX (the most abundant isomer) are approximated with the production of DB10 which undergo both the Dibble double H-transfer to DB202 and HOCH2 elimination yielding HVMK and HMAC (ketovinyl alcohol potentially arising from decomposition of the alkoxy radical resulting from the ring opening after H-abstraction). The rate constant is from Paulot et al. (2009b) and adjusted based on Bates et al. (2014) that determined the single rate constants for the cis- and trans- beta isomer.

**G45080**: Alkyl nitrate formation neglected.

G45092a: C4MDIAL = CM4DIAL in MCM only from aromatics.

645092b: Only one acyl peroxy radical considered.645093: Two aldehydic sites reacting with NO₃ but

only one isomer product considered.

G45095: Alkyl nitrate formation neglected.

G45098: Alkyl nitrate formation neglected.

645100: Alkyl nitrate formation neglected.

**G45104a**: DB1OOH is a hydroperoxide bearing a vinyl alcohol moiety that upon reaction with OH yields HCOOH (Davis et al., 1998).

G45493: MGLYOX + GLYOX + HO2 from KDEC substitution	G45492: MGLYOX + GLYOX + HO2 from KDEC substitution	G45489: KDEC C5DIALO $\rightarrow$ MALDIAL G45491b: Reactions with KRO2HO2.	G45488: KDEC C5DIALO $\rightarrow$ MALDIAL	$G_{15487}$ , $G_{1517}$ , $G_{$	G45478: KDEC NTLFUO $\rightarrow$ ACCOMECHO + NO2 G45479: KDEC NTLFUO $\rightarrow$ ACCOMECHO + NO2	and reactions with KRO2HO2. G45477: KDEC NTLFUO $\rightarrow$ ACCOMECHO + NO2	G45456: KFPAN $\rightarrow$ k_CH3CO3_NO2 (renaming) G45476b: KDEC NTLFUO $\rightarrow$ ACCOMECHO + NO2	subs TLFUONOO $\rightarrow$ 0.625 C24O3CCO2H + 0.375 ACCOMECHO + 0.375 H2O2	G45452: KDEC TLFUONOOA $\rightarrow$ 0.5 CO + 0.5 OH + 0.5 MECOACETO2 + 0.5 TLFUONOO and H2O	$\begin{array}{c} \textbf{0.35 CH3} + 0.35 \text{ CO} + 0.35 \text{ CO2} + 0.65 \text{ MMALANHY} \\ + 0.65 \text{ HO2} \end{array}$	$G45444: KDEC MC3CODRCO2 \rightarrow 0.35 CIVOX +$	G45436: KDEC C5CO14CO2 $\rightarrow$ 0.83 MALANHY + 0.83 CH3 + 0.17 MGLYOX + 0.17 HO2 + 0.17 CO + 0.17 CO2		0.17 CO2 G45434: KDEC C5CO14CO2 $\rightarrow$ 0.83 MALANHY +	G45433: KDEC C5CO14CO2 $\rightarrow$ 0.83 MALANHY + 0.83 CH3 + 0.17 MGLYOX + 0.17 HO2 + 0.17 CO +
G46435: KDEC NCATECO $\rightarrow$ NC4DCO2H + HCOCO2H + HO2	G46434: KDEC NCATECO $\rightarrow$ NC4DCO2H + HCOCO2H + HO2	G46433: KDEC NCATECO $\rightarrow$ NC4DCO2H + HCOCO2H + HO2	G46432b: Reactions with KRO2HO2 and KDEC NCATECO $\rightarrow$ NC4DCO2H + HCOCO2H + HO2	G46430: KDEC GLYOOA $\rightarrow$ .125 HCHO + .18 GLYOO + .82 HO2 + .57 OH + 1.265 CO	G46418: KDEC CATECOOA $\rightarrow$ MALDALCO2H + HCOCO2H + HO2 + OH G46426: KFPAN $\rightarrow$ k_CH3CO3_NO2	G46416: KDEC NDNPHENO $\rightarrow$ NC4DCO2H + HNO3 + CO + CO + NO2	G46415: KDEC NDNPHENO $\rightarrow$ NC4DCO2H + HNO3 + CO + CO + NO2	G46414: KDEC NDNPHENO $\rightarrow$ NC4DCO2H + HNO3 + CO + CO + NO2	NPHENO $\rightarrow$ NC4DCO2H + HNO3 + CO + CO + NO2.	G46407: Only major channel. G46413b: Reactions with KRO2HO2 and KDEC ND-		KDEC C615CO2O $\rightarrow$ C5DICARB +	<b>G46405:</b> MERCIOLS WITH KNOCHOZ WITH KNOCHOZ C615CO2O $\rightarrow$ C5DICARB + CO + HO2. G46405: KDEC C615CO2O $\rightarrow$ C5DICARB + CO +	Alkyl nitrate formation neglected.	G45494: Permutation reaction (minor channels removed).
G46472b: new channel G46476: HOC6H4NO2 is a nitro-phenol	jor channel. G46468: KFPAN →k_CH3CO3_NO2	<b>G46464:</b> KDEC PHENO $\rightarrow$ 0.71 MALDALCO2H + 0.71 GLYOX + 0.29 PBZQONE + HO2 and Only material	G46463: KDEC PHENO $\rightarrow$ 0.71 MALDALCO2H + 0.71 GLYOX + 0.29 PBZQONE + HO2	G46462: KDEC PHENO $\rightarrow$ 0.71 MALDALCO2H + 0.71 GLYOX + 0.29 PBZQONE + HO2	G46461b: Reactions with KRO2HO2 and KDEC PHENO $\rightarrow 0.71$ MALDALCO2H + 0.71 GLYOX + 0.29 PBZQONE + HO2	G46457: Merged equations. G46458: Merged equations.	<b>G46450:</b> KDEC NNCATECO $\rightarrow$ NC4DCO2H + HCOCO2H + NO2	G46449: KDEC NNCATECO $\rightarrow$ NC4DCO2H + HCOCO2H + NO2	G46448: KDEC NNCATECO $\rightarrow$ NC4DCO2H + HCOCO2H + NO2	G46447b: reactions with KRO2HO2 and KDEC NNCATECO $\rightarrow$ NC4DCO2H + HCOCO2H + NO2	G46441: Merged equations.	G46440: KDEC NPHENO $\rightarrow$ MALDALCO2H + GLYOX + NO2	G46439: KDEC NPHENO $\rightarrow$ MALDALCO2H + GLYOX + NO2	G46438: KDEC NPHENO $\rightarrow$ MALDALCO2H + GLYOX + NO2	G46437b: Reactions with KRO2HO2 and KDEC NPHENO $\rightarrow$ MALDALCO2H + GLYOX + NO2

 81 

G47408a: KDEC TLBIPERO → 0.6 GLYOX + 0.4 MGLYOX + HO2 + 0.2 C4MDIAL + 0.2 C5DICARB + 0.2 TLFUONE + 0.2 BZFUONE + 0.2 MALDIAL G47408b: KDEC TLBIPERO → 0.6 GLYOX + 0.4 MGLYOX + HO2 + 0.2 ZCODC23DB COD + 0.2 C5DICARB + 0.2 TLFUONE + 0.2 BZFUONE + 0.2 MALDIAL G47409: KDEC TLBIPERO → 0.6 GLYOX + 0.4 MGLYOX + HO2 + 0.2 ZCODC23DB COD + 0.2 C5DICARB + 0.2 TLFUONE + 0.2 BZFUONE + 0.2 MALDIAL G4740: Only major channel and KDEC TLBIPERO → 0.6 GLYOX + HO2 + 0.2 ZCODC23DB COD + 0.2 C5DICARB + 0.2 TLFUONE + 0.2 BZFUONE + 0.2 C5DICARB + 0.2 TLFUONE + 0.2 BZFUONE + 0.2 MALDIAL G47410: Only major channel and KDEC TLBIPERO → 0.6 GLYOX + 0.4 MGLYOX + HO2 + 0.2 C5DICARB + 0.2 TLFUONE + 0.2 MALDIAL G47412: KDEC MGLOOB → 0.125 CH3CHO + 0.695 CH3CO + 0.57 CO + 0.57 OH + 0.125 HO2 + 0.18 MGLOO + 0.25 CO2 G47413: Merged. G47413: Merged. G47424: KDEC CRESO → 0.68 C5CO14OH + 0.68 GLYOX + HO2 + 0.32 PTLQONE G1YOX +	
646515: Only major channel. 646522b: In analogy to TLBIPERO2 from toluene (Birdsall et al., 2010). 646523b: KDEC BZBIPERO → GLYOX + HO2 + 0.5 BZFUONE + 0.5 BZFUONE 646524: KDEC BZBIPERO → GLYOX + HO2 + 0.5 BZFUONE + 0.5 BZFUONE and Only major channel. 646525: KDEC BZBIPERO → GLYOX + HO2 + 0.5 BZFUONE + 0.5 BZFUONE and Only major channel. 647214: Alkyl nitrate formation neglected. 647214: Alkyl nitrate formation neglected. 647218: RDO6R3POH produced but no sink for it. 647228: ROO6R3P produced but no sink for it. 647228: ROO6R3P produced but no sink for it. 647226: ROO6R3P produced but no sink for it. 647226: ROO6R3P produced but no sink for it. 647226: ROO6R3P produced but no sink for it. 647202: ROO6R4P produced but no sink for it. 647400: Merged. 647400: Merged. 647400: Merged. 647400: Merged. 647400: Merged. 647405: Marged. 647405: Marged. 647406: Merged. 647406: Merged. 647400: Merged. 647406: Merged. 647400: Merged. 647406: Merged. 647400: Merged.	
G46480b:Reactions with KR02H02 and KDECPBZQ0 →C5C020HC03G46481: KDEC PBZQ0 →C5C020HC03G46482: KDEC PBZQ0 →C5C020HC03G46485: KDEC PBZQ0 →C5C020HC03G46485: KDEC PBZQ0 →C5C020HC03 and Onlymajor channel.G46485: KDEC DNPHEN0 → NC4DC02H + HC0C02H + NO2G46486: KDEC DNPHEN0 → NC4DC02H + HC0C02H + NO2G46486: KDEC DNPHEN0 → NC4DC02H + HC0C02H + NO2G46487: SCD1AL0 → 0.5 G1YOX + 0.5 H02 + 0.5 C3D1AL02 + 0.5 G1YOX + 0.5 G2D1AL02 + 0.5 C3D1AL02 + 0.5 G3D1AL02 + NO2G46501: KDEC NBZQ0 → C6C04DB + NO2G46501: KDEC NBZQ0 → C6C04DB + NO2G46505: New channel.G46505: New channel.	

G47488: KDEC PTLQO $\rightarrow$ C6CO2OHCO3	G47487: KDEC PTLQO $\rightarrow$ C6CO2OHCO3	$PTLQO \rightarrow C6CO2OHCO3$	G47486b: Reactions with KRO2HO2 and KDEC	G47485: KDEC NPTLQO $\rightarrow$ C7CO4DB + NO2	G47484: KDEC NPTLQO $\rightarrow$ C7CO4DB + NO2	G47483: KDEC NPTLQO $\rightarrow$ C7CO4DB + NO2	<b>G4</b> /4825: Keactions with KKUZHUZ and KDEC NPTLQO $\rightarrow$ C7CO4DB + NO2		G47454: New channel.	G47447: Unly major channel.	G4744b: KFPAN $\rightarrow$ K_CH3CU3_NUZ	0.5 HO2 and Only major channel.	CO2H3CHO + 0.5 EPXC4DIAL + 0.5 MGLYOX +	G47442: KDEC TLEMUCO $\rightarrow 0.5$ C3DIALO2 + 0.5	CO2H3CHO + 0.5 EPXC4DIAL + 0.5 MGLYOX + 0.5 HO2	G47441: KDEC TLEMUCO $\rightarrow 0.5$ C3DIALO2 + 0.5	CO2H3CHO + 0.5 EPXC4DIAL + 0.5 MGLYOX + 0.5 HO2	G47440b: KDEC TLEMUCO $\rightarrow 0.5$ C3DIALO2 + 0.5	EPXC4DIAL + 0.5 MGLYOX + 0.5 HO2	<b>G47439b:</b> Reactions with KRO2HO2 and KDEC TLEMUCO $\rightarrow$ 0.5 C3DIALO2 + 0.5 C02H3CHO + 0.5	G47438: Only major channel.	G47436: KFPAN →k_CH3CO3_NO2	HCOCO2H + HO2 + OH	G47429: KDEC MCATECOOA $\rightarrow$ MC3ODBCO2H +	G47426: TOL10HNO2 is a nitro-phenol	G47425: KDEC NCRESO $\rightarrow$ C5CO14OH + GLYOX + NO2 and Only major channel.
HCOCO2H + NO2	G47515: KDEC DNCRESO $\rightarrow$ NC4MDCO2H +	HCOCO2H + NO2	G47514: KDEC DNCRESO $\rightarrow$ NC4MDCO2H +	DNCRESO $\rightarrow$ NC4MDCO2H + HCOCO2H + NO2	G47513b: Reactions with KRO2HO2 and KDEC	$\begin{array}{rcl} \mathbf{G47512}; & \mathbf{KDEC} & \mathbf{NDNCRESO} & \rightarrow & \mathbf{NC4MDCOZH} & + \\ \mathbf{HNO3} + \mathbf{CO} + \mathbf{CO} & + & \mathbf{NO2} \end{array}$	CO + CO + NO2	$\textbf{G47511:}  \textbf{KDEC}  \textbf{NDNCRESO} \ \rightarrow \ \textbf{NC4MDCO2H} \ +$		10. KDEC NONCRESO	NO2	G47509b: Reactions with KRO2HO2 and KDEC ND-	нсосо2н + но2	G47504: KDEC MNCATECO $\rightarrow$ NC4MDCO2H +	$\begin{array}{llllllllllllllllllllllllllllllllllll$		<b>G47502:</b> KDEC MNCATECO $\rightarrow$ NC4MDCO2H + HC0CCO2H + HC02	$CATECO \rightarrow NC4MDCO2H + HCOCO2H + HO2$	G47501b: Reactions with KRO2HO2 and KDEC MN-	G47499: KDEC MNNCATECO $\rightarrow$ NC4MDCO2H + HCOCO2H + NO2	HCOCO2H + NO2	G47498: KDEC MNNCATECO $\rightarrow$ NC4MDCO2H +	$\rm NCATECO \rightarrow \rm NC4MDCO2H + \rm HCOCO2H + \rm NO2$	G47497b: Reactions with KRO2HO2 and KDEC MN-	G47494: New channel.	G47489: Only major channel. KDEC PTLQO $\rightarrow$ C6CO2OHCO3.
16+5.00E-16)/3 = 3.9E-16.	stant is the average of m, p, o $k=(4.10E-16+2.60E-$	C48401. Same products as for toluene. The rate con-	isomers ortho, meta and para from MCM.	stant equal to $(1.36E-11*0.55 + 2.31E-11*0.50 + 1.43E-11*0.695)/3$ where k and coefficients are for the simple	ogous toluene product is produced with a rate con-	G464000. Same products as for contene. Assum- ing a 1:1:1 proportion in xylenes emissions the anal-		where k and coefficients are for the single isomers ortho,	to $(1.36F_{-}11*0.16 + 2.31F_{-}11*0.17 + 1.43F_{-}11*0.12)/3$	a 1:1:1 proportion in xylenes emissions the analogous	G48400c: Same products as for toluene. Assuming	meta and para from MCM.	to $(1.36E-11*0.05 + 2.31E-11*0.04 + 1.43E-11*0.10)/3$ , where k and coefficients are for the simple isomers on the	toluene product is produced with a rate constant equal	<b>G48400b:</b> Same products as for toluene. Assuming a 1:1:1 proportion in xylenes emissions the analogous	isomers ortho, meta and para from MCM.	stant equal to $(1.36\pm11*0.24+2.31\pm1*0.29+1.43\pm11*0.155)/3$ , where k and coefficients are for the single	ogous toluene product is produced with a rate con-	G48400a: Same products as for coluene. Assum- ing a 1:1:1 proportion in xvlenes emissions the anal-	Alkyl nitrate formation neglected.	G48216: Alkyl nitrate formation neglected.	G48212: Alkyl nitrate formation neglected.	G48210: Alkyl nitrate formation neglected.	G48205: Alkyl nitrate formation neglected.	G48202: Alkyl nitrate formation neglected.	$\begin{array}{llllllllllllllllllllllllllllllllllll$

where I		HCHO +	+ HCHO + $(49400)a 1:1:1+ HCHO + tolueneto (3.2')$			HO + BEN- to $(3.27)$ where h		stant is 15/3=1	ared as the 640200 stable than INABC	-nord	ization cat- G40204 ). k = 0.3	ization cat- $G40205$ ). k = 0.3	Assuming G40206 te analogous kadt)* nstant equal kadt =
<b>G48403</b> : Same products as for toluene		NSTYRENEO	KDEC NSTYRENEO $\rightarrow$ NO2 + HCHO + KDEC NSTYRENEO $\rightarrow$ NO2 + HCHO +	<b>648412b:</b> KDEC STYRENO $\rightarrow$ HO2 + HCHO + BEN-ZAL and reactions with KR02H02.	648413: KDEC STYRENO $\rightarrow$ HO2 + HCHO + BEN- ZAL	648414: KDEC STYRENO $\rightarrow$ HO2 + HCHO + BEN- ZAL	648415: KDEC STYRENO $\rightarrow$ HO2 + HCHO + BEN- ZAL	649207: Alkyl nitrate formation neglected. 649238: Alkyl nitrate formation neglected.	G49246: Only this channel considered as intermediate radical is likely more stable CHCH(OH), Instead of the (lacking) carbond a	uct of further degradation is assumed.	<b>G49247:</b> Theoretical keto-enol tautomerization alyzed by formic acid (Grenfell et al., 2006).	Theoretical keto-enol tautomerization formic acid (Grenfell et al., 2006).	<b>G49400a</b> : Same products as for toluene. Assuming a 1:1:1 proportion in xylenes emissions the analogous toluene product is produced with a rate constant equal
G48403: Same	$\begin{array}{l} {\sf G48405: \ {\rm KDEC \ C}}\\ {\sf H} 0.36 \ {\rm HO2 \ + 0}\\ {\rm CH00 \ \rightarrow 0.625 \ l}\\ {\rm H202 \ + 0.2 \ CO2 \end{array}$		G48409: KDEC BENZAL G48410: KDEC BENZAL	G48412b: KDE ZAL and react	G48413: KDEC ZAL	G48414: KDEC ZAL	G48415: KDEC ZAL	G49207: Alkyl G49238: Alkyl	G49246: Only this intermediate radical CHCH/OH) Instead of	uct of further of	G49247: The alyzed by form	G49248: The alyzed by form	G49400a: Sam a 1:1:1 proport toluene produc

27E-11*0.21 + 3.25E-11*0.30 + 5.67E-11*0.14)/3, G40207  $\approx$  k and coefficients are for the single isomers 1,2,3-, G40211  $\approx$  and 1,3,5- from MCM.

**49400**E: Same products as for toluene. Assuming to 1:1:1 proportion in xylenes emissions the analogous oluene product is produced with a rate constant equal o (3.27E-11*0.06 + 3.25E-11*0.06 + 5.67E-11*0.03)/3, where k and coefficients are for the single isomers 1,2,3-, 3,4- and 1,3,5- from MCM.

49400c: Same products as for toluene. Assuming 1:1:1 proportion in xylenes emissions the analogous bluene product is produced with a rate constant equal o (3.27E-11*0.03 + 3.25E-11*0.03 + 5.67E-11*.04)/3, there k and coefficients are for the single isomers 1,2,3,3,4- and 1,3,5- from MCM.

**3494004**: Same products as for toluene. Assuming **a** 1:1:1 proportion in xylenes emissions the analogous coluene product is produced with a rate constant equal to (3.27E-11*0.70 + 3.25E-11*0.61 + 5.67E-11*0.79)/3, where k and coefficients are for the single isomers 1,2,3, 1,3,4- and 1,3,5- from MCM.

349401: Same products as for toluene. The rate constant is the average of m, p, o k=(1.90+1.80+0.88)E-1.52E-15.

40200: Products from Vereecken et al. (2007). LAP-NABO2 = 0.65 APINAO2 + 0.35 APINBO2

G40203: Weighted average for isomers A and B, k = 0.33*9.20E-14+0.67*8.80E-13.

G40204: Weighted average for isomers A and B, k = 0.35*1.83E-11+0.65*3.28E-11.

c- G40205: Weighted average for isomers A and B, k = 0.35*5.50E-12+0.65*3.64E-12.

G40266: Rate constant modified according to MCM 340276: Only this channel considered as the intermedi-G40277: Theoretical keto-enol tautomerization cat-Theoretical keto-enol tautomerization cat-**G40282a**: Products from Vereecken and Peeters (2012). G40252a: Products from Vereecken and Peeters (2012) G40252b: Products from Vereecken and Peeters (2012) G40259: ROO6R10OH is produced but no sink for it. **G40282b**: Products from Vereecken and Peeters (2012) G40262: RO6R10OH is produced but no sink for it. 340212: Products from Rickard and Pascoe (2009). G40246: Products from Rickard and Pascoe (2009). G40268: Products from Rickard and Pascoe (2009). 340284: Products from Rickard and Pascoe (2009). G40211: Products from Rickard and Pascoe (2009). ate radical is likely more stable than  $CHCH(OH)_2$ . G40283a: Products from Nguyen et al. (2009). G40267a: Products from Nguyen et al. (2009). G40232: Products from Capouet et al. (2008) alyzed by formic acid (Grenfell et al., 2006). alyzed by formic acid (Grenfell et al., 2006) G40207: Alkyl nitrate formation neglected. G40242: Alkyl nitrate formation neglected. G40248: Alkyl nitrate formation neglected. G40274: As for RO6R1NO3 in G4085. G40270: Alkyl nitrate neglected. G40278: protocol.

B, G40285a: Products from Vereecken and Peeters (2012).
 G40285b: Products from Vereecken and Peeters (2012).
 G40286a: Products from Nguyen et al. (2009).
 G40287: Products from Rickard and Pascoe (2009).

G40400: DIE 135110L (Irrom MCM) as representative of representationG7408: CH_2Br_2+OH as sumed. It is assumed that the reaction liberates all Br and Cl atoms. The fate of the carbon atom is currently not considered.G40401: Same products as for toluene.G103: The rate coefficient is defined as backward re action dramel leading to $O_3$ +HCl. See Finkbeiner et al. (1995) for details. It is neglected here.G7008: Same value as for G7408: CH_2Br_2+OH as- sumed. It is assumed that the reaction liberates all Br and Cl atoms. The fate of the carbon atom is currently not considered.G402: The initial products are probably HCl atoms in the form of HCl.G409: It is assumed that the reaction liberates all Br atoms in the form of HCl.G700. The sasumed that the reaction produces new particles. G2070. It is assumed that the reaction produces new particles. G2071. It is assumed that the reaction liberates all Br action (Atkinson et al., 2007) divided by equilibrium constant (Orlando and Tyndall, 1996).G7407: It is assumed that the reaction liberates all Br atoms. The fate of the carbon atom is currently roticed by equilibrium constant (Vradal, 1996).G800: The rate coefficient is: k_I_N02 = k_3rd_ impact the form of HBr. G7408: It is assumed that the reaction liberates all Br atoms. The fate of the carbon atom is currently not constant (Orlando and Tyndall, 1996).G802: The rate coefficient is from Atkinson et al. (2006). G8401: The rate coefficient is from Dillon et al. (2006). G8402: The products are from Nakano et al. (2006).G7408: It is assumed that the reaction liberates all Br atoms. The fate of the carbon atom is currently not constant (Orlando and Tyndall, 1996).G8701: The rate coefficient is from Dillon et al. (2006). G8402: The products are from Nakano et al. (2005).<	
<ul> <li>G7605: Same value as for G7408: CH₂Br₂+OH assumed. It is assumed that the reaction liberates all Br and Cl atoms. The fate of the carbon atom is currently not considered.</li> <li>G7606: Same value as for G7408: CH₂Br₂+OH assumed. It is assumed that the reaction liberates all Br and Cl atoms. The fate of the carbon atom is currently not considered.</li> <li>G8102: Consistent with O'Dowd and Hoffmann (2005), it is assumed that the reaction produces new particles.</li> <li>G8103: The yield of 38 % OIO is from Atkinson et al. (2007). It is assumed here that the remaining 62 % produce 2 I + O₂.</li> <li>G8300: The rate coefficient is: k_I_N02 = k_3rd_iupac(temp, cair, 3.E-31, 1., 6.6E-111, 0., 0.63).</li> <li>G8401: The rate coefficient is from Dillon et al. (2006), the yield of I atoms is a lower limit given on page 2170 of Bale et al. (2005).</li> <li>G8701: 80% Br + OIO production is from Atkinson et al. (2005).</li> <li>G8701: 80% Br + OIO production is from Atkinson et al. (2007). The remaining channels are assumed to produce Br + I + O₂.</li> </ul>	
G9400a: For the abstraction path, the assumed reaction sequence (omitting $H_2O$ and $O_2$ as products) according to Vin et al. (1990) is:DMS + OH $\rightarrow$ CH_3SCH_2DMS + OH $\rightarrow$ CH_3SCH_2OO CH_3SCH_2OO + NO $\rightarrow$ CH_3SCH_2OO + NO $\rightarrow$ CH_3SCH_2OO CH_3SCH_2O + NO_2 CH_3SODMS + OH + NO + 2O_3 $\rightarrow$ CH_3SO_2 + HCHO CH_3SO_2 + HCHO + NO_2DMS + OH + NO + 2O_3 $\rightarrow$ CH_3SO_2 + HCHO + NO_2Neglecting the effect on $O_3$ and $NO_x$ , the remaining reaction is:DMS + OH + $O_3 \rightarrow$ G9400b: For the addition path, the rate coefficient is: k_DMS_OH = 1.0E-39*EXP(5820./temp)*C(ind_02)).G9402: Products and yields are not from Hynes and Wine (1996).G9408: Average of 3.9E-11 and 3.42E-11.G0201: Upper limit.	

ecting the effect on $O_3$ and $NO_x$ , the remaining ion is:	$\begin{array}{rcl} \mathrm{CH}_3\mathrm{SO} + \mathrm{O}_3 & \to & \mathrm{CH}_3\mathrm{SO}_2 \\ \mathrm{S} + \mathrm{OH} + \mathrm{NO} + 2\mathrm{O}_3 & \to & \mathrm{CH}_3\mathrm{SO}_2 + \mathrm{HCHO} + \mathrm{NO}_2 \end{array}$	$CH_3S + O_3 \rightarrow CH_3SO$	$CH_3SCH_2O \rightarrow CH_3S + HCHO$	$CH_3SCH_2OO + NO \rightarrow CH_3SCH_2($	$CH_3SCH_2 + O_2 \rightarrow CH_3SCH_2OO$	$DMS + OH \rightarrow CH_3SCH_2$	
the remaining	$\frac{1}{2}$ + HCHO + NO ₂		HCHO	$\rm CH_3SCH_2O + NO_2$	$H_{2}OO$	H2	

Table 2: Photolysis reactions

#	labels	reaction	rate coefficient	reference
J (gas)				
J0001	UpGJ	$0(^{3}P) \rightarrow 0^{+} + e^{-}$	<pre>jx(ip_0p_em) +jx(ip_se_0p_em)</pre>	Fuller-Rowell (1993)
J0002a	UpGJ	$0_2 \rightarrow 0_2^+ + e^-$	jx(ip_02p_em) +jx(ip_se_02_b1)	Fuller-Rowell (1993)
J0002b	UpGJ	$0_2 \rightarrow 0^+ + 0^{(3P)} + e^-$	jx(ip_0p_0_em) +jx(ip_se_02_b2)	Fuller-Rowell (1993)
J0003a	UpGJN	$N_2  ightarrow N_2^+ + e^-$	jx(ip_N2p_em) +jx(ip_se_N2_b1)	Fuller-Rowell (1993)
J0003b	UpGJN	$N_2 \rightarrow N^+ + N + e^-$	jx(ip_Np_N_em) +jx(ip_se_N2_b2)	Fuller-Rowell (1993)
J0003c	UpGJN	$\mathrm{N_2}  ightarrow \mathrm{N^+} + \mathrm{N(^2D)} + \mathrm{e^-}$	jx(ip_Np_N2D_em)+jx(ip_se_N2_b3)	Fuller-Rowell (1993)
J0003d	UpGJN	$ m N_2  ightarrow  m N +  m N(^2D)$	jx(ip_N_N2D_em) +jx(ip_se_N2_b4)	Fuller-Rowell (1993)
J1000a	UpStTrGJ	+	jx(ip_02)	Sander et al. (2014)
J1000b	UpGJ	$\mathrm{O}_2 + \mathrm{h}  u  ightarrow \mathrm{O}(^3\mathrm{P}) + \mathrm{O}(^1\mathrm{D})$	jx(ip_03P01D)	Sander et al. $(2014)$
J1000c	UpGJ	$O_2 + h\nu  ightarrow O_2^+ + e^-$	jx(ip_02_b1)	Sander et al. $(2014)$
J1000d	UpGJ	$O_2 + h\nu \rightarrow O^+ + O(^3P) + e^-$	jx(ip_02_b2)	Sander et al. $(2014)$
J1001a	UpStTrGJ	+	jx(ip_01D)	Sander et al. $(2014)$
J1001b	UpStTrGJ	$\mathrm{O}_3 + \mathrm{h}  u  ightarrow \mathrm{O}(^3\mathrm{P}) + \mathrm{O}_2$	jx(ip_03P)	Sander et al. $(2014)$
J1002	UpGJ	$O(^{3}P) + h\nu \rightarrow O^{+} + e^{-}$	jx(ip_03Pp)	Sander et al. $(2014)$
J2100a	UpStGJ	$H_2O + h u  ightarrow H + OH$	jx(ip_H20)	Sander et al. $(2014)$
J2100b	UpGJ	$H_2O + h u  ightarrow H_2 + O(^1D)$	jx(ip_H201D)	Sander et al. $(2014)$
J2101	33	$ m H_2O_2 + h u  ightarrow 2  m OH$	jx(ip_H202)	Sander et al. $(2014)$
J3000a		$N_2 + h u  ightarrow N_2^+ + e^-$	jx(ip_N2_b1)	Sander et al. $(2014)$
J3000b	UpGJN	$N_2 + h\nu \rightarrow N^+ + N + e^-$	jx(ip_N2_b2)	Sander et al. $(2014)$
J3000c		$N_2 + h\nu \rightarrow N^+ + N(^2D) + e^-$	jx(ip_N2_b3)	Sander et al. $(2014)$
J3000d		${ m N}_2+{ m h} u ightarrow { m N}+{ m N}^{(2}{ m D})$	jx(ip_NN2D)	Sander et al. $(2014)$
J3100		$\mathrm{N_2O} + \mathrm{h}  u  ightarrow \mathrm{O}^{(1}\mathrm{D}) + \mathrm{N_2}$	jx(ip_N20)	Sander et al. $(2014)$
J3101	z	$NO_2 + h\nu \rightarrow NO + O(^3P)$	jx(ip_NO2)	
J3102a	7	$\rm NO + h \nu \rightarrow N + O(^3P)$	jx(ip_NO)	
J3102b		$NO + h\nu \rightarrow NO^+ + e^-$	jx(ip_NOp)	_
J3103a	UpStTrGJN	$NO_3 + h\nu \rightarrow NO_2 + O(^3P)$	jx(ip_N020)	Sander et al. $(2014)$
J3103b	UpStTrGJN	$NO_3 + h\nu \rightarrow NO + O_2$	jx(ip_N002)	Sander et al. $(2014)$
J3104	StTrGJN	$ m N_2O_5 + h u  ightarrow  m NO_2 +  m NO_3$	jx(ip_N205)	Sander et al. $(2014)$
J3200	TrGJN	$\rm HONO + h\nu \rightarrow \rm NO + OH$	jx(ip_HONO)	Sander et al. $(2014)$
J3201	StTrGJN	$HNO_3 + h\nu \rightarrow NO_2 + OH$	jx(ip_HNO3)	Sander et al. $(2014)$
J3202	StTrGJN	$HNO_4 + h\nu \rightarrow .667 NO_2 + .667 HO_2 + .333 NO_3 + .333 OH$	jx(ip_HNO4)	Sander et al. $(2014)$
J41000	StTrGJ	$CH_3OOH + h\nu \rightarrow CH_3O + OH$	jx(ip_CH300H)	Sander et al. $(2014)$
J41001a	StTrGJ	$HCHO + h\nu \rightarrow H_2 + CO$	jx(ip_COH2)	Sander et al. $(2014)$

J42015	J42014	J42013	J42012	J42011	J42010	J42009	J42008		J42007	J42006	J42005c	J42005b	J42005a		J42004	J42002	J42001b	J42001a	J42000		J41010	J41009	J41008	J41007		J41006	J41005	J41004		J41003	J41002	J41001b	#
TrGC	$\operatorname{TrGC}$	$\operatorname{Tr}\operatorname{GJC}$	TrGJCN	TrGJC	TrGJC	TrGJC	TrGJC		TrGJCN	TrGJC	TrGJC	TrGJC	TrGJC		TrGJCN	$\operatorname{Tr}\operatorname{GJC}$	TrGJC	TrGJC	TrGJC		StTrGJN	StTrGJ	StTrGJ	StTrGJ		StTrGJN	StTrGJN	StTrGJN		StGJ	StGJ	StTrGJ	labels
$\begin{array}{l} {\rm CH2CO} + {\rm h}\nu \rightarrow .4\ {\rm CO}_2 +.8\ {\rm H} + .34\ {\rm CO} + .34\ {\rm OH} + .34\ {\rm HO}_2 \\ + .16\ {\rm HCHO} + .16\ {\rm O}(^3{\rm P}) + .1\ {\rm HCOOH} + {\rm CO} \end{array}$	$HOOCH2CO2H + h\nu \rightarrow OH + HCHO + HO_2 + CO_2$	$HOOCH2CO3H + h\nu \rightarrow OH + HCHO + CO_2 + OH$	$ETHOHNO3 + h\nu \rightarrow HO_2 + 2 HCHO + NO_2$	$HYETHO2H + h\nu \rightarrow HOCH_2CH_2O + OH$	$HCOCO_3H + h\nu \rightarrow HO_2 + CO + OH + CO_2$	$\text{HCOCO}_2\text{H} + \text{h}\nu \rightarrow 2 \text{HO}_2 + \text{CO} + \text{CO}_2$	$\text{GLYOX} + \text{h}\nu \rightarrow 2 \text{ CO} + 2 \text{ HO}_2$	$+.3 \text{ CO}_2 +.3 \text{ NO}_3$	PHAN + $h\nu \rightarrow .7$ HOCH2CO + .7 NO ₂ + .3 HCHO + .3 HO ₂	$HOCH_2CO_3H + h\nu \rightarrow HCHO + HO_2 + OH + CO_2$	$HOCH_2CHO + h\nu \rightarrow CH_3OH + CO$	$HOCH_2CHO + h\nu \rightarrow OH + HCOCH_2O_2$	$HOCH_2CHO + h\nu \rightarrow HCHO + 2 HO_2 + CO$	NO ₃	$PAN + h\nu \rightarrow .7 CH_3C(0) + .7 NO_2 + .3 CH_3 + .3 CO_2 + .3$	$CH_3C(O)OOH + h\nu \rightarrow CH_3 + OH + CO_2$	$CH_3CHO + h\nu \rightarrow CH_2CHOH$	$CH_3CHO + h\nu \rightarrow CH_3 + HO_2 + CO$	$C_2H_5OOH + h\nu \rightarrow CH_3CHO + HO_2 + OH$	+ .333 HCOOH + .333 HO ₂	$HOCH_2O_2NO_2 + h\nu \rightarrow .667 NO_2 + .667 HOCH_2O_2 + .333 NO_3$	$\text{HCOOH} + \text{h}\nu \rightarrow \text{CO} + \text{HO}_2 + \text{OH}$	$CH_3O_2 + h\nu \rightarrow HCHO + OH$	$HOCH_2OOH + h\nu \rightarrow HCOOH + OH + HO_2$	CH30	$CH_{3}O_{9}NO_{9} + h\nu \rightarrow .667 NO_{9} + .667 CH_{3}O_{9} + .333 NO_{3} + .333$	$CH_3ONO_2 + h\nu \rightarrow CH_3O + NO_2$	$CH_3ONO + h\nu \rightarrow CH_3O + NO$	${\rm O}(^{3}{\rm P})$ + .1584 OH + .1584 HO_2 + .2112 CO_2 + .1824 CO + .024 H_2O + .10 LCARBON	$\mathrm{CH}_4 + \mathrm{h}\nu \rightarrow .42 \ \mathrm{CH}_3 + .42 \ \mathrm{H} + .6912 \ \mathrm{H}_2 + .0864 \ \mathrm{HCHO} + .0864$	$CO_2 + h\nu \rightarrow CO + O(^{3}P)$	$\rm HCHO + h\nu \rightarrow \rm H + \rm CO + \rm HO_2$	reaction
j_ketene*0.36	jx(ip_CH3OOH)	2.*jx(ip_CH3OOH)	j_IC3H7NO3	jx(ip_CH300H)	jx(ip_CH3OOH)+jx(ip_HOCH2CHO)	jx(ip_MGLYOX)	jx(ip_GLYOX)		jx(ip_PAN)	jx(ip_CH300H)	jx(ip_H0CH2CH0)*0.10	jx(ip_H0CH2CH0)*0.07	jx(ip_HOCH2CHO)*0.83		jx(ip_PAN)	jx(ip_CH3CO3H)	jx(ip_CH3CH02VINY)	jx(ip_CH3CH0)	jx(ip_CH300H)		jx(ip_CH302N02)	jx(ip_HCOOH)	jx(ip_CH302)	jx(ip_CH300H)		ix(ip CH3O2NO2)	jx(ip_CH3NO3)	jx(ip_CH3ONO)		jx(ip_CH4)	jx(ip_CO2)	jx(ip_CHOH)	rate coefficient
Sander et al. (2019)	Sander et al. $(2019)$	Sander et al. $(2019)$	Rickard and Pascoe (2009)	Rickard and Pascoe (2009)	Rickard and Pascoe (2009)	Rickard and Pascoe (2009)	Sander et al. $(2014)$		see note*	Rickard and Pascoe (2009)	Sander et al. $(2014)^*$	Sander et al. $(2014)^*$	Sander et al. $(2014)^*$		Sander et al. $(2014)^*$	Sander et al. $(2014)$	Clubb et al. $(2012)$	Sander et al. $(2014)$	von Kuhlmann $(2001)$		Sander et al. $(2014)$	Sander et al. $(2014)$	Sander et al. $(2014)$	Sander et al. $(2014)$		Sander et al. $(2014)^*$	Sander et al. $(2014)$	Sander et al. $(2014)$		Sander et al. $(2014)^*$	Sander et al. $(2014)$	Sander et al. $(2014)$	reference

	labels		rate coemcient	reterence
J42016 TrGC	GC	CH3CH0H00H + $h\nu \rightarrow CH_3 + HC00H + 0H$	jx(ip_CH300H)	Sander et al. $(2019)$
J42017 Tr(	<b>I</b> rGJCN	$NO_3CH2CHO + h\nu \rightarrow HO_2 + CO + HCHO + NO_2$	(jx(ip_C2H5NO3)+jx(ip_CH3CHO)) *(jx(ip_NOA)+1E-10)/(0.59*j_ IC3H7NO3+jx(ip_CH3COCH3)+1E-10)	Sander et al. $(2019)^*$
J42018 Tr(	IrGJC	$HOOCH2CHO + h\nu \rightarrow OH + HCHO + CO + HO_2$	jx(ip_CH3OOH)+jx(ip_HOCH2CHO)	Sander et al. (2019)
J42019 Tr(	TrGJCN	$C_2H_5ONO_2 + h\nu \rightarrow CH_3CHO + HO_2 + NO_2$	jx(ip_C2H5N03)	Sander et al. $(2019)$
J42020 Tr(	TrGJCN	NO ₃ CH2CHO + h $\nu$ → .7 NO ₃ CH2CO ₃ + .7 NO ₂ + .3 HCHO + .3 NO ₂ + .3 CO ₂ + .3 NO ₃	jx(ip_PAN)	Sander et al. $(2019)^*$
J42021 StT	StTrGJCN	C ₂ H ₅ O ₂ NO ₂ + h _ν → .667 NO ₂ + .667 C ₂ H ₅ O ₂ + .333 NO ₃ + .333 CH ₃ CHO + .333 HO ₂	jx(ip_CH302N02)	Sander et al. $(2019)^*$
J42022 Tr(	IrGJC	HOOCCOOH + $h\nu \rightarrow CO_2$ + .72 HCOOH + .28 CO + .28 H ₂ O	jx(ip_HooccooH)	Yamamoto and Back (1985)
J43000 Tr(	IrGJC	$iC_3H_7OOH + h\nu \rightarrow CH_3COCH_3 + HO_2 + OH$	jx(ip_CH300H)	von Kuhlmann $(2001)$
J43001 Tr(	TrGJC	$CH_3COCH_3 + h\nu \rightarrow CH_3C(0) + CH_3$	jx(ip_CH3C0CH3)	Sander et al. $(2014)$
J43002 Tr(	TrGJC	CH ₃ COCH ₂ OH + h $\nu \rightarrow$ .5 CH ₃ C(O) + .5 HCHO + .5 HO ₂ + .5 HOCH2CO + .5 CH ₃	j_ACETOL	Sander et al. $(2014)^*$
J43003 Tr(	hGJC	$MGLYOX + h\nu \rightarrow CH_3C(O) + CO + HO_2$	jx(ip_MGLYOX)	Sander et al. $(2014)$
J43004 Tr(	TrGJC	~	jx(ip_CH300H)+j_ACET0L	Rickard and Pascoe (2009)
J43005 Tr(	TrGJC	$HOCH2COCH2OOH + h\nu \rightarrow HOCH2CO + HCHO + OH$	jx(ip_CH300H)+j_ACET0L	Sander et al. $(2019)$
J43006 Tr(	<b>IrGJCN</b>	$iC_3H_7ONO_2 + h\nu \rightarrow CH_3COCH_3 + NO_2 + HO_2$	j_IC3H7ND3	von Kuhlmann et al. (2003)*
J43007 Tr(	<b>IrGJCN</b>	$NOA + h\nu \rightarrow CH_3C(O) + HCHO + NO_2$	jx(ip_NOA)	Barnes et al. (1993)
J43009 Tr(	TrGJC	HYPROP02H + $h\nu \rightarrow CH_3CHO + HCHO + HO_2 + OH$	jx(ip_CH300H)	Rickard and Pascoe (2009)
J43010 Tr(	<b>IrGJCN</b>	$PR2O2HNO3 + h\nu \rightarrow NOA + HO_2 + OH$	jx(ip_CH300H)	Rickard and Pascoe (2009)
J43011 Tr(	IrGJC	$HOCH2COCHO + h\nu \rightarrow HOCH2CO + CO + HO_2$	jx(ip_MGLYOX)	Rickard and Pascoe (2009)
J43012 Tr(	TrGJC	$HCOCOCH_2OOH + h\nu \rightarrow HCOCO + HCHO + OH$	jx(ip_CH300H)+j_ACET0L	Sander et al. $(2019)$
	TrGJC	$\rm HCOCOCH_{2}OOH + h\nu \rightarrow \rm HOOCH_{2}CO_{3} + \rm CO + \rm HO_{2}$	jx(ip_MGLYOX)	Sander et al. $(2019)$
J43014 Tr(	$\Gamma rGJTerC$	$\rm HCOCH2CHO + h\nu \rightarrow \rm HCOCH_2O_2 + HO_2 + CO$	jx(ip_HOCH2CH0)*2.	Rickard and Pascoe (2009)
	IrGJTerC		jx(ip_HOCH2CHO)	Rickard and Pascoe (2009)
J43016 Tr(	$\Gamma rGJTerC$	$HOC2H4CO3H + h\nu \rightarrow HOCH_2CH_2O_2 + CO_2 + OH$	jx(ip_CH300H)	Rickard and Pascoe (2009)
J43017 Tr(	IrGJC		2.*jx(ip_MGLYOX)	Sander et al. $(2019)$
J43018 Tr(	<b>PrGJC</b>	$\begin{array}{l} {\rm CH}_3{\rm COCO}_2{\rm H} + h\nu \rightarrow .32 \ {\rm CH}_3{\rm CHO} + .16 \ {\rm CH}_2{\rm CHOH} + .54 \ {\rm CO}_2 \\ + .38 \ {\rm CH}_3{\rm C(O)} + .38 \ {\rm HO}_2 + .38 \ {\rm CO}_2 + .07 \ {\rm CH}_3{\rm COOH} + .07 \\ {\rm CO} + .05 \ {\rm CH}_3{\rm C(O)} + .05 \ {\rm CO} + .05 \ {\rm OH} \end{array}$	jx(ip_CH3COCO2H)	Sander et al. $(2019)^*$
J43019 Tr(	TrGC		jx(ip_MGLYOX)+jx(ip_CH3OOH)	Sander et al. (2019)

419

 $^{\infty}_{\infty}$ 

10000		$\bigcirc \bigcirc \bigcirc 2113 \bigcirc \bigcirc 911 + iiv = iio 211 \bigcirc iio 2 + \bigcirc 1ii + \bigcirc 02$	<b>UPDIT</b>	0 1 T T T T T T T T T T T T T T T T T T
Biologia and Descon (200		0.03 + 0.03 + 0.01 + 0.01 + 0.01 + 0.01 + 0.01 + 0.01 + 0.01 + 0.01 + 0.01 + 0.01 + 0.01 + 0.01 + 0.01 + 0.01 + 0.01 + 0.01 + 0.01 + 0.01 + 0.01 + 0.01 + 0.01 + 0.01 + 0.01 + 0.01 + 0.01 + 0.01 + 0.01 + 0.01 + 0.01 + 0.01 + 0.01 + 0.01 + 0.01 + 0.01 + 0.01 + 0.01 + 0.01 + 0.01 + 0.01 + 0.01 + 0.01 + 0.01 + 0.01 + 0.01 + 0.01 + 0.01 + 0.01 + 0.01 + 0.01 + 0.01 + 0.01 + 0.01 + 0.01 + 0.01 + 0.01 + 0.01 + 0.01 + 0.01 + 0.01 + 0.01 + 0.01 + 0.01 + 0.01 + 0.01 + 0.01 + 0.01 + 0.01 + 0.01 + 0.01 + 0.01 + 0.01 + 0.01 + 0.01 + 0.01 + 0.01 + 0.01 + 0.01 + 0.01 + 0.01 + 0.01 + 0.01 + 0.01 + 0.01 + 0.01 + 0.01 + 0.01 + 0.01 + 0.01 + 0.01 + 0.01 + 0.01 + 0.01 + 0.01 + 0.01 + 0.01 + 0.01 + 0.01 + 0.01 + 0.01 + 0.01 + 0.01 + 0.01 + 0.01 + 0.01 + 0.01 + 0.01 + 0.01 + 0.01 + 0.01 + 0.01 + 0.01 + 0.01 + 0.01 + 0.01 + 0.01 + 0.01 + 0.01 + 0.01 + 0.01 + 0.01 + 0.01 + 0.01 + 0.01 + 0.01 + 0.01 + 0.01 + 0.01 + 0.01 + 0.01 + 0.01 + 0.01 + 0.01 + 0.01 + 0.01 + 0.01 + 0.01 + 0.01 + 0.01 + 0.01 + 0.01 + 0.01 + 0.01 + 0.01 + 0.01 + 0.01 + 0.01 + 0.01 + 0.01 + 0.01 + 0.01 + 0.01 + 0.01 + 0.01 + 0.01 + 0.01 + 0.01 + 0.01 + 0.01 + 0.01 + 0.01 + 0.01 + 0.01 + 0.01 + 0.01 + 0.01 + 0.01 + 0.01 + 0.01 + 0.01 + 0.01 + 0.01 + 0.01 + 0.01 + 0.01 + 0.01 + 0.01 + 0.01 + 0.01 + 0.01 + 0.01 + 0.01 + 0.01 + 0.01 + 0.01 + 0.01 + 0.01 + 0.01 + 0.01 + 0.01 + 0.01 + 0.01 + 0.01 + 0.01 + 0.01 + 0.01 + 0.01 + 0.01 + 0.01 + 0.01 + 0.01 + 0.01 + 0.01 + 0.01 + 0.01 + 0.01 + 0.01 + 0.01 + 0.01 + 0.01 + 0.01 + 0.01 + 0.01 + 0.01 + 0.01 + 0.01 + 0.01 + 0.01 + 0.01 + 0.01 + 0.01 + 0.01 + 0.01 + 0.01 + 0.01 + 0.01 + 0.01 + 0.01 + 0.01 + 0.01 + 0.01 + 0.01 + 0.01 + 0.01 + 0.01 + 0.01 + 0.01 + 0.01 + 0.01 + 0.01 + 0.01 + 0.01 + 0.01 + 0.01 + 0.01 + 0.01 + 0.01 + 0.01 + 0.01 + 0.01 + 0.01 + 0.01 + 0.01 + 0.01 + 0.01 + 0.01 + 0.01 + 0.01 + 0.01 + 0.01 + 0.01 + 0.01 + 0.01 + 0.01 + 0.01 + 0.01 + 0.01 + 0.01 + 0.01 + 0.01 + 0.01 + 0.01 + 0.01 + 0.01 + 0.01 + 0.01 + 0.01 + 0.01 + 0.01 + 0.01 + 0.01 + 0.01 + 0.01 + 0.01 + 0.01 + 0.01 + 0.01 + 0.01 + 0.01 + 0.01 + 0.01 +		7/////
see note [*]	jx(ip_PAN)	MPAN + $h\nu \rightarrow .7 \text{ MACO3} + .7 \text{ NO}_2 + .3 \text{ MACO2} + .3 \text{ NO}_3$	TrGJCN	J44006
see note [*]	j_IC3H7NO3*(k_s/(k_p+k_s))	$LC4H9NO3 + h\nu \rightarrow NO_2 + MEK + HO_2$	TrGJCN	J44005b
see note [*]	j_IC3H7NO3*(k_p/(k_p+k_s))	$LC4H9NO3 + h\nu \rightarrow NO_2 + C_3H_7CHO + HO_2$	TrGJCN	J44005a
see note [*]	2.15*jx(ip_MGLYOX)	$BIACET + h\nu \rightarrow 2 CH_3C(0)$	$\operatorname{Tr}GJC$	J44004
Sander et al. $(2019)$	jx(ip_CH300H)+0.42*jx(ip_CH0H)	LMEKOOH + $h\nu \rightarrow .62 \text{ CH}_3\text{C}(\text{O})$ + .62 CH ₃ CHO + .38 HCHO + .38 CO ₂ + .38 HOCH ₂ CH ₂ O ₂ + OH	TrGJC	J44003
von Kuhlmann et al. (2003)	0.42*jx(ip_CHOH)	$MEK + h\nu \rightarrow CH_3C(O) + C_2H_5O_2$	TrGJC	J44002
Sander et al. $(2014)$	jx(ip_MVK)	$\begin{array}{l} {\rm MVK} + {\rm h}\nu \rightarrow .5 \ {\rm C}_{3}{\rm H}_{6} \ + \ .5 \ {\rm CH}_{3}{\rm C}({\rm O}) \ + \ .5 \ {\rm HCHO} \ + \ {\rm CO} \ + \ .5 \\ {\rm HO}_{2} \end{array}$	$\mathbf{TrGJC}$	J44001
Rickard and Pascoe (2009), Sander et al. (2019)	jx(ip_CH300H)*(k_s/(k_p+k_s))	LC ₄ H ₉ OOH + hν → OH + .636 MEK + .636 HO ₂ + .364 CH ₃ CHO + .364 C ₂ H ₅ O ₂	TrGJC	J44000b
Rickard and Pascoe (2009), Sander et al. (2019)	jx(ip_CH300H)*(k_p/(k_p+k_s))	$LC_4H_9OOH + h\nu \rightarrow OH + C_3H_7CHO + HO_2$	TrGJC	J44000a
Rickard and Pascoe (2009)	jx(ip_CH3OOH)	$HCOCOHCO3H + h\nu \rightarrow GLYOX + HO_2 + CO_2 + OH$	TrGJAroC	J43402
Rickard and Pascoe (2009)	jx(ip_HOCH2CHO)*2.	$C32OH13CO + h\nu \rightarrow GLYOX + HO_2 + HO_2 + CO$	TrGJAroC	J43401
Rickard and Pascoe (2009)*	jx(ip_HOCH2CHO)*2.+jx(ip_CH3OOH)	$C3DIALOOH + h\nu \rightarrow GLYOX + CO + HO_2 + OH$	$\mathrm{Tr}\mathrm{GJAro}\mathrm{C}$	J43400
Rickard and Pascoe (2009)	jx(ip_HOCH2CHO)+jx(ip_CH3OOH)	$\text{HCOCH2CO3H} + \text{h}\nu \rightarrow \text{HCOCH}_2\text{O}_2 + \text{CO}_2 + \text{OH}$	TrGJTerC	J43200
Sander et al. $(2019)$	jx(ip_HOCH2CHO)+jx(ip_CH3OOH)	$\text{HCOCOCH}_2\text{OOH} + \text{h}\nu \rightarrow \text{HCOCO} + \text{HCHO} + \text{OH}$	$\operatorname{Tr}GJC$	J43028b
Sander et al. $(2019)$	jx(ip_MGLYOX)	$\text{HCOCOCH}_2\text{OOH} + \text{h}\nu \rightarrow \text{HOOCH}_2\text{CO}_3 + \text{CO} + \text{HO}_2$	TrGJC	J43028a
von Kuhlmann $(2001)$	jx(ip_CH3OOH)	$C_2H_5CO_3H + h\nu \rightarrow C_2H_5O_2 + CO_2 + OH$	TrGJC	J43027
Sander et al. $(2014)$	jx(ip_PAN)	PPN + h $\nu \rightarrow$ .7 C ₂ H ₅ CO ₃ + .7 NO ₂ + .3 C ₂ H ₅ O ₂ + .3 CO ₂ + .3 NO ₃	TrGJCN	J43026
Sander et al. $(2019)^*$				
And rews et al. $(2012)$ ,	jx(ip_C2H5CH02ENOL)	$C_2H_5CHO + h\nu \rightarrow CH_2CHCH_2OH$	$\operatorname{Tr}GJC$	J43025b
see note*	jx(ip_C2H5CH02HC0)	$C_2H_5CHO + h\nu \rightarrow C_2H_5O_2 + HO_2 + CO$	$\operatorname{Tr}GJC$	J43025a
see note [*]	0.59*j_IC3H7NO3	$C_3H_7ONO_2 + h\nu \rightarrow C_2H_5CHO + NO_2 + HO_2$	TrGJCN	J43024
von Kuhlmann $(2001)$	jx(ip_CH300H)	$C_3H_7OOH + h\nu \rightarrow C_2H_5CHO + HO_2 + OH$	$\operatorname{Tr}GJC$	J43023
Sander et al. $(2019)$	jx(ip_CH3O2NO2)+jx(ip_CH3COCH3)	$CH_3COCH_2OONO_2 + h\nu \rightarrow CH_3C(O) + HCHO + NO_3$	TrGCN	J43022
Sander et al. $(2019)$	j_IC3H7NO3	$PROPOLNO3 + h\nu \rightarrow HOCH_2CHO + HCHO + HO_2 + NO_2$	TrGCN	J43021
Sander et al. $(2019)$	j_ketene*0.36*2.	$CH3CHCO + h\nu \rightarrow C_2H_4 + CO$	$\operatorname{TrGC}$	J43020
reference	rate coefficient	reaction	labels	#

#	labels	reaction	rate coefficient	reference
J44007b	TrGJC	$CO2H3CO3H + h\nu \rightarrow CH_3C(0) + HO_2 + HCOCO_3H$	j_ACETOL	Rickard and Pascoe (2009)
J44008	TrGJC	MACR + $h\nu \rightarrow .5$ MACO3 + $.5$ CH ₃ C(0) + $.5$ HCHO + $.5$ CO + HO ₂	jx(ip_MACR)	Sander et al. $(2014)$
J44009	TrGJC	$MACROOH + h\nu \rightarrow MACRO + OH$	jx(ip_CH3OOH)+2.77*jx(ip_ HOCH2CHO)	Sander et al. $(2019)^*$
J44010	TrGJC	$MACROH + h\nu \rightarrow CH_3COCH_2OH + CO + HO_2 + HO_2$	2.77*jx(ip_HOCH2CHO)	see note*
J44011	TrGJC	-	jx(ip_CH300H)	Sander et al. $(2019)$
J44012	TrGJC	LHMVKABOOH + $h\nu \rightarrow .12$ MGLYOX + .12 HO ₂ + .88 CH ₃ C(0) + .88 HOCH ₂ CHO + .12 HCHO + OH	jx(ip_CH300H)+j_ACETOL	Sander et al. (2019)
J44013	TrGJC	$CO2H3CHO + h\nu \rightarrow MGLYOX + CO + HO_2 + HO_2$	jx(ip_HOCH2CH0)+j_ACETOL	Sander et al. $(2019)$
J44014	TrGJC	$HO12CO3C4 + h\nu \rightarrow CH_3C(0) + HOCH_2CHO + HO_2$	j_ACETOL	m Rickard and $ m Pascoe(2009)$
J44015	TrGJC	BIACETOH + $h\nu \rightarrow CH_3C(0) + HOCH2CO$	2.15*jx(ip_MGLYOX)	see note*
J44016	TrGC	HCOCCH ₃ CO + h $\nu \rightarrow .5$ OH + $.5$ CH ₃ CHO + CO + $.5$ CH3CHCO + $.5$ CO3CHCO + $.5$ CO	j_ketene	Sander et al. (2019)
J44017a	TrGC	$CH_3COCHCO + h\nu \rightarrow .0192 CH_3COCO_2H + .1848 H_2O_2 + .2208$	j_ketene*0.5	Sander et al.
		MGLYOX + .36 OH + .36 CO + .56 CH ₃ C(O) + .2 CH ₃ CHO + .2 CO ₂ + .2 HCHO + .2 HO ₂ + CO		(2019),Rickard and Pascoe (2009)*
J44017b	TrGC	$CH_3COCHCO + h\nu \rightarrow CH3CHCO + CO$	j_ketene*0.5	Sander et al. (2019)
J44018a	TrGJC	$CH_3COCOCHO + h\nu \rightarrow CH_3C(O) + 2 CO + HO_2$	jx(ip_MGLYOX)	Sander et al. $(2019)$
J44018b	TrGJC	$CH_3COCOCHO + h\nu \rightarrow HCOCO + CH_3C(O)$	2.15*jx(ip_MGLYOX)	Sander et al. $(2019)$
J44019	TrGJC		3.15*jx(ip_MGLYOX)	Sander et al. $(2019)$
J44020a	TrGJTerC		jx(ip_CH300H)+j_ACET0L	$ m Rickard$ and $ m Pascoe\left(2009 ight)$
J44020b	TrGJTerC	$CH_3COCOCH_2OOH + h\nu \rightarrow CH_3C(O) + HCOCO$	2.15*jx(ip_MGLYOX)	m Rickard and $ m Pascoe(2009)$
J44021	TrGJTerC	$C4400H + h\nu \rightarrow HCOCH2CHO + CO_2 + HO_2 + OH$	jx(ip_CH300H)	Rickard and Pascoe (2009)
J44022	TrGJTerC	$C413C000H + h\nu \rightarrow HC0CH2C03 + HCH0 + 0H$	jx(ip_CH300H)+jx(ip_HOCH2CH0) +j_ACETOL	Rickard and Pascoe (2009)
J44023a	TrGJTerC	$C4CODIAL + h\nu \rightarrow HCOCOCH_2O_2 + HO_2 + CO$	jx(ip_HOCH2CH0)	Rickard and Pascoe (2009)
J44023b	TrGJTerC		jx(ip_MGLYOX)	$ m Rickard$ and $ m Pascoe\left(2009 ight)$
J44024	TrGJTerC		jx(ip_CH300H)+jx(ip_MGLYOX)	$ m Rickard$ and $ m Pascoe\left(2009 ight)$
J44025	TrGJCN	LMEKNO3 + $h\nu \rightarrow .62 \text{ CH}_3\text{C}(\text{O})$ + .62 CH ₃ CHO + .38 HCHO 38 CO38 HCCH CH O - NO	jx(ip_MEKNO3)	Barnes et al. $(1993)$ , Condon et al. $(3000)^*$
000011	INCL C. E.	+ .30 UO2 $+$ .30 IIUUI12UI12U2 $+$ INU2		Dalluel et al. $(2019)$
97.0750	TLGJCN	$MVKNU3 + h\nu \rightarrow CH_3C(U) + HUCH_2CHU + NO_2$	JX(IP_MEKNU3)	Barnes et al. (1993), Sander et al. (2019) [*]

J44200	J44046b	J44046a		J44045b	J44045a				J44044				J44043		J44042	J44041	J44040	J44039	J44038	J44037b	J44037a	J44036	J44035	J44034	J44033	J44032	J44031	J44030	J44029	J44028			J44027	#
TrGJTerC	TrGJC	TrGJC		TrGJC	$\operatorname{Tr}GJC$				TrGJC				TrGJC		TrGJCN	TrGJC	TrGJC	TrGJCN	TrGJC	TrGJC	TrGJC	TrGJC	TrGJCN	$\operatorname{Tr}GJC$	TrGJCN	$\operatorname{Tr}\operatorname{GJC}$	$\operatorname{Tr}GJC$	TrGJCN	TrGJC	TrGJCN			TrGJCN	labels
$IBUTALOH + h\nu \rightarrow CH_3COCH_3 + HO_2 + HO_2 + CO$	$IBUTDIAL + h\nu \rightarrow HMAC$	$IBUTDIAL + h\nu \rightarrow CH_3CHO + CO + HO_2 + CO_2 + H_2O$		$CO2C3CHO + h\nu \rightarrow HVMK$	$CO2C3CHO + h\nu \rightarrow CH_3COCH_2O_2 + HO_2 + CO$				$HMAC + h\nu \rightarrow HCOCCH_3CO + 2 OH$				$HVMK + h\nu \rightarrow MGLYOX + CO + 2 OH$	.3 NO ₃	$PIPN + h\nu \rightarrow .7 IPRCO3 + .7 NO_2 + .3 iC_3H_7O_2 + .3 CO_2 + .3 C$	$PERIBUACID + h\nu \rightarrow iC_3H_7O_2 + CO_2 + OH$	$IC_4H_9OOH + h\nu \rightarrow IPRCHO + HO_2 + OH$	$IC4H9NO3 + h\nu \rightarrow IPRCHO + NO_2$	$IPRCHO + h\nu \rightarrow iC_3H_7O_2 + CO + HO_2$	$C_3H_7CHO + h\nu \rightarrow C_2H_4 + CH_2CHOH$	$C_3H_7CHO + h\nu \rightarrow C_3H_7O_2 + CO + HO_2$	$BUT2OLO + h\nu \rightarrow CH_3C(O) + HOCH2CO$	$BUT20LNO3 + h\nu \rightarrow 2 CH_3CHO + HO_2 + NO_2$	$BUT2OLOOH + h\nu \rightarrow 2 CH_3CHO + HO_2 + OH$	$LBUT1ENNO3 + h\nu \rightarrow C_2H_5CHO + HCHO + HO_2 + NO_2$	$LBUT1ENOOH + h\nu \rightarrow C_2H_5CHO + HCHO + HO_2 + OH$	$IBUTOLBOOH + h\nu \rightarrow CH_3COCH_3 + HCHO + HO_2 + OH$	$IBUTOLBNO3 + h\nu \rightarrow CH_3COCH_3 + HCHO + HO_2 + NO_2$	$TC_4H_9OOH + h\nu \rightarrow CH_3COCH_3 + CH_3 + OH$	$TC4H9NO3 + h\nu \rightarrow CH_3COCH_3 + CH_3 + NO_2$			MACRNO3 + $h\nu \rightarrow CH_3COCH_2OH + CO + HO_2 + NO_2$	reaction
j_ACETOL	jx(ip_C2H5CH02ENOL)*2.	jx(ip_C2H5CH02HC0)*2.		ix(ip C2H5CH02ENOL)	jx(ip_C2H5CH02HC0)				jx(ip_PeDIONE24)				jx(ip_PeDIONE24)		jx(ip_PAN)	jx(ip_CH300H)	jx(ip_CH3OOH)	j_IC3H7NO3	jx(ip_IPRCHO2HCO)	jx(ip_C3H7CH02VINY)	jx(ip_C3H7CH02HC0)	j_ACETOL	j_IC3H7NO3	jx(ip_CH300H)	j_IC3H7NO3	jx(ip_CH300H)	jx(ip_CH300H)	2.84*j_IC3H7NO3	jx(ip_CH300H)	2.84*j_IC3H7NO3	IC3H7NO3+0.42*jx(ip_CHOH)+1E-10)	*(jx(ip_MEKNO3)+1E-10)/(j_	(2.84*j_IC3H7NO3+jx(ip_CH3CHO))	rate coefficient
Rickard and Pascoe (2009)	Andrews et al. (2012), Sander et al. (2019)	see note [*]	Sander et al. $(2019)$	Andrews et al. (2012).	Rickard and Pascoe (2009)	Yoon et al. $(1999)^*$	Messaadia et al. (2015),	Nakanishi et al. $(1977)$ ,	Sander et al. $(2019)$ ,	Yoon et al. $(1999)^*$	Messaadia et al. $(2015)$ ,	Nakanishi et al. (1977),	Sander et al. $(2019)$ ,	Sander et al. $(2014)$	Sander et al. $(2019)$ ,	Sander et al. $(2019)$	Sander et al. $(2019)$	Sander et al. $(2019)$	Sander et al. $(2019)$	Sander et al. $(2019)^*$	Sander et al. $(2019)$	Sander et al. $(2019)$	Sander et al. $(2019)$	Sander et al. $(2019)$	Sander et al. $(2019)$	Sander et al. $(2019)$	Sander et al. $(2019)$	Sander et al. $(2019)$	Sander et al. $(2019)$	Sander et al. $(2019)$		.(2019)	Müller et al. $(2014)$ ,	reference

labels The The second		rate coefficient	Distance
TrGJAroC	IPKHOUO3H + $h\nu \rightarrow CH_3CUCH_3 + HO_2 + CO_2 + OH$ MALDIALOOH + $h\nu \rightarrow C32OH13CO + CO + OH + HO_2$	Jx(1P_CH3UUH) jx(ip_HOCH2CHO)*2.	Rickard and Pascoe (2009) Rickard and Pascoe (2009)
$\Gamma rGJAroC$	MALDIALOOH + $h\nu \rightarrow GLYOX + GLYOX + HO_2 + OH$	jx(ip_CH300H)	Rickard and Pascoe (2009)*
$\Gamma$ rGJAroC	BZFUOOH + $h\nu \rightarrow C01403CHO + HO_2 + OH$	jx(ip_CH300H)	Rickard and Pascoe (2009)*
$\Gamma rGJAroC$	HOCOC4DIAL $+ h\nu \rightarrow$ HCOCOHCO3 $+ HO_2 + CO$	jx(ip_MGLYOX)+jx(ip_HOCH2CHO)	Rickard and Pascoe (2009)
IrGJAroCN	NBZFUOOH + $h\nu \rightarrow .5$ CO1403CHO + $.5$ NO ₂ + $.5$ NBZFUONE + $.5$ HO ₂ + OH	jx(ip_CH300H)	Rickard and Pascoe (2009)*
$\Gamma rGJAroC$	$MALDALCO3H + h\nu \rightarrow HCOCO_3H + HO_2 + CO + HO_2 + CO$	jx(ip_MACR)	Rickard and Pascoe (2009)
$\Gamma rGJAroC$	MALDALCO3H + $h\nu \rightarrow .6$ MALANHY + HO ₂ + .4 GLYOX + .4 CO + .4 CO + .4 CO ² + OH	jx(ip_CH300H)	Rickard and Pascoe (2009)*
$\Gamma rGJAroC$	$EPXDLCO2H + h\nu \rightarrow C3DIALO2 + CO_2 + HO_2$	2.77*jx(ip_HOCH2CHO)	Rickard and Pascoe (2009)
$\Gamma rGJAroC$	MALDIAL + $h\nu \rightarrow .4$ BZFUONE + .6 MALDIALCO3 + .6 HO ₂	jx(ip_NO2)*0.14	Rickard and Pascoe (2009)
$\Gamma rGJAroC$	MALANHYOOH + $h\nu \rightarrow$ HCOCOHCO3 + CO ₂ + OH	jx(ip_CH300H)	Rickard and Pascoe (2009)*
TrGJAroC	$\rm EPXDLCO3H + h\nu \rightarrow C3DIALO2 + OH + CO_2$	jx(ip_CH300H)+2.77*jx(ip_ HOCH2CHO)	Rickard and Pascoe (2009)
$\operatorname{TrGJAroC}$	$CO2C4DIAL + h\nu \rightarrow CO + CO + HO_2 + HO_2 + CO + CO$	jx(ip_MGLYOX)*2.	Rickard and Pascoe (2009)
TrGJAroC	$MALDALCO2H + h\nu \rightarrow HCOCO_2H + HO_2 + CO + HO_2 + CO$	jx(ip_MACR)	Rickard and Pascoe (2009)
$\Gamma GJAroC$	$EPXC4DIAL + h\nu \rightarrow C3DIALO2 + CO + HO_2$	2.77*jx(ip_HOCH2CH0)*2.	Rickard and Pascoe (2009)
$\Gamma GJAroC$	$CO14O3CHO + h\nu \rightarrow HO_2 + CO + HCOCH_2O_2 + CO_2$	jx(ip_MGLYOX)	Rickard and Pascoe (2009)
lrGJAroC	MECOACEOOH + $h\nu \rightarrow CH_3C(O)$ + HCHO + CO ₂ + OH	jx(ip_CH300H)	Rickard and Pascoe (2009)*
hGJC		jx(ip_CH300H)	Rickard and Pascoe (2009)
IrgJCN	$LISOPACNO3 + h\nu \rightarrow LISOPACO + NO_2$	0.59*j_IC3H7ND3	see note [*]
IrGJC		jx(ip_CH300H)	Rickard and Pascoe (2009)
TrGJCN	ISOPBNO3 + $h\nu \rightarrow MVK$ + HCHO + HO ₂ + NO ₂	2.84* j_IC3H7ND3	see note *
IrGJC		jx(ip_CH300H)	Rickard and Pascoe (2009)
TrGJCN	ISOPDNO3 + $h\nu \rightarrow MACR + HCHO + HO_2 + NO_2$	j_IC3H7NO3	see note *
<b>IrGJCN</b>	NISOPOOH + $h\nu \rightarrow NC4CHO + HO_2 + OH$	jx(ip_CH300H)	Rickard and Pascoe (2009)
hGJCN	$NC4CHO + h\nu \rightarrow LHC4ACCO3 + NO_2$	(.59*j_IC3H7NO3+jx(ip_MACR))	Müller et al. $(2014)$ ,
		*(jx(ip_MEKND3)+1E-10)/(j_	Sander et al. $(2019)^*$
		IC3H7ND3+0.42*jx(ip_CHOH)+1E-10)	

J45026d TrGJC	J45026c TrGJC	J45026b TrG.JC	J45026a TrG.JC	J45025 TrGJ								β	J45017 TrGJTerC	J45016 TrGJC	J45015 TrGJC	J45014 TrGJCN	J45013 TrGJC		J45011 TrGJC	J45010 TrGJCN	# labels
$\begin{array}{rcl} \mathrm{LZCODC23DBCOOH} &+ & \mathrm{h}\nu &\rightarrow & \mathrm{OH} &+ & \mathrm{CO} &+ \\ \mathrm{CH}_3\mathrm{COCH}_2\mathrm{OH} &+ & \mathrm{HO}_2 \end{array}$	$LZCODC23DBCOOH + h\nu \rightarrow OH + CO + HMAC + OH$	$\begin{array}{llllllllllllllllllllllllllllllllllll$	$LZCODC23DBCOOH + h\nu \rightarrow OH + CO + HVMK + OH$	TrGJTerCN C514NO3 + $h\nu \rightarrow$ CO13C4CHO + HO ₂ + NO ₂										$C = C5900H + h\nu \rightarrow CH_3COCH_2OH + HOCH2CO + OH$			$\begin{array}{llllllllllllllllllllllllllllllllllll$		C LHC4ACCHO + $h\nu \rightarrow .5$ LHC4ACCO3 + .5 HO ₂ + .5 CO + .5 OH + .25 MACRO2 + .25 LHMVKABO2	CN LNISOOH + $h\nu \rightarrow NOA$ + OH + .5 HOCHCHO + .5 CO + .5 HO ₂ + .5 CO ₂	reaction
СО + j_HPALD*0.4*0.5	j_HPALD*0.4*0.5	+	j_HPALD*0.6*0.5	$j_IC3H7NO3+jx(ip_HOCH2CHO)*2.$	$jx(ip_CH300H)+jx(ip_H0CH2CH0)*2.$	j::( <u>+</u> p_MGLYOX)+2.15*jx(ip_MGLYOX)	ix(in CH3NOH)+ix(in HNCH2CHN)	ix(ip HOCH2CHO)*2.	jx(ip_CH3OOH)+jx(ip_HOCH2CHO)	iv(in CH3ONH)+iv(in HOCH3CHO)	2.15*ix(in MGLYOX)	ix(ip_HOCH2CHO)	jx(ip_CH3OOH)+jx(ip_HOCH2CHO)	j_ACETOL+jx(ip_CH300H)	OH + 0.5*jx(ip_MVK)	CRO2 jx(ip_PAN)			) + .5 jx(ip_MACR)	) + .5 jx(ip_CH3OOH)	rate coefficient
Sander et al. (2019), Jenkin et al. (2015), Peeters et al (2014)	Sander et al. (2019), Jenkin et al. (2015), Peeters et al. (2014)	Sander et al. (2019), Jenkin et al. (2015), Peeters et al. (2014)	Sander et al. (2019), Jenkin et al. (2015), Peeters et al. (2014)	Rickard and Pascoe $(2009)$	Rickard and Pascoe $(2009)$	Rickard and Pascoe (2009)	Bickard and Pascoe (2009)	Rickard and Pascoe (2009)	Rickard and Pascoe (2009)	Rickard and Pascoe (2000)	Rickard and Pascoe (2009)	Rickard and Pascoe (2009)	Rickard and Pascoe (2009)	Sander et al. $(2019)$	Sander et al. $(2019)^*$	Sander et al. (2019)	Sander et al. (2019)	Sander et al. (2019)	Sander et al. (2019)	Taraborrelli et al. (2009), Sander et al. (2019)	reference

#	labels	reaction	rate coefficient	reference
J45027	TrGJC	LZC03HC23DBC0D + $h\nu \rightarrow .62$ EZCH3C02CHCH0 + .38 EZCH0CCH3CH02 + 0H + C0 ₂	j_HPALD	Sander et al. (2019)
J45028a	TrGJC	C100HC200HC40D + $h\nu \rightarrow$ CH ₃ C0CH ₂ O ₂ H + OH + 2 C0 + HO ₂	2.77*jx(ip_HOCH2CHO)	Sander et al. (2019)
J45028b	TrGJC	C100HC200HC40D + $h\nu \rightarrow .5$ CH ₃ C0CH ₂ O ₂ H + .5 HOCHCH0 + .5 CO2H3CH0 + .5 HCH0 + 1.5 OH	2.*jx(ip_CH300H)	Sander et al. (2019)
J45029	TrGC	$DB1OOH + h\nu \rightarrow DB1O2 + OH$	jx(ip_CH300H)	Sander et al. (2019)
J45030	TrGC	DB200H + h $\nu \rightarrow$ .48 CH ₃ COCH ₂ OH + .52 HOCH ₂ CHO + .52 MGLYOX + .48 GLYOX + HO ₂ + OH	jx(ip_CH300H)	Sander et al. (2019)
J45031a	TrGJC	$C10DC200HC40D + h\nu \rightarrow MGLY0X + H0CHCH0 + OH$	jx(ip_CH300H)	Sander et al. $(2019)$
J45031b	TrGJC		2.*2.77*jx(ip_HOCH2CHO)	Sander et al. $(2019)$
J45032	TrGJC	C4MDIAL + $h\nu \rightarrow .5$ CH ₃ COCHCO + .5 HCOCCH ₃ CO + CO + HO ₂ + OH	jx(ip_NO2)*0.1*0.5	Sander et al. $(2019)^*$
J45033	TrGCN	$DB1NO3 + h\nu \rightarrow DB1O2 + NO_2$	j_IC3H7NO3	Sander et al. $(2019)$
J45034	TrGJTerC	$CHOC3COOOH + h\nu \rightarrow CHOC3COO2 + CO_2 + OH$	jx(ip_CH300H)+jx(ip_HOCH2CH0) +j_ACETOL	Rickard and Pascoe (2009)
J45200a	TrGJTerC	LMB0AB00H + $h\nu \rightarrow$ HOCH ₂ CH0 + CH ₃ COCH ₃ + HO ₂ + OH	jx(ip_CH300H)*.67	Rickard and Pascoe (2009), Sander et al. (2019)
J45200b	TrGJTerC	LMBOABOOH + $h\nu \rightarrow IBUTALOH + HCHO + HO_2 + OH$	jx(ip_CH300H)*.33	Rickard and Pascoe (2009), Sander et al. (2019)
J45201	TrGJTerC	$MBOACO + h\nu \rightarrow HCHO + HO_2 + IPRHOCO3$	j_ACETOL	Rickard and Pascoe (2009)
J45202	TrGJTerC	$MBOCOCO + h\nu \rightarrow CO + HO_2 + IPRHOCO3$	jx(ip_MGLYOX)	Rickard and Pascoe (2009)
J45203a	TrGJTerCN	LNMBOABOOH + $h\nu \rightarrow NO_3CH2CHO + CH_3COCH_3 + HO_2 + OH$	jx(ip_CH300H)*.65	Rickard and Pascoe (2009), Sander et al. (2019)
J45203b	TrGJTerCN	LNMBOABOOH + $h\nu \rightarrow$ IBUTALOH + HCHO + NO ₂ + OH	jx(ip_CH300H)*.35	Rickard and Pascoe (2009), Sander et al. (2019)
J45204 J45400	TrGJTerCN TrGJAroC	$NC40HCO3H + h\nu \rightarrow IBUTALOH + CO_2 + NO_2 + OH$ $C54CO + h\nu \rightarrow HO_2 + CO + CO + CO + CH_3C(O)$	jx(ip_CH3OOH) jx(ip_MGLYOX)+2.15*jx(ip_MGLYOX) *2.	Rickard and Pascoe (2009) Rickard and Pascoe (2009)
J45401	TrGJAroC	C5134C020H + $h\nu \rightarrow$ CH ₃ C0C0CH0 + HO ₂ + C0 + HO ₂	jx(ip_HOCH2CHO)+2.15*jx(ip_ MGLYOX)	Rickard and Pascoe (2009)

J46406	J46405	J46404	J46403	J46402	J46401	J46400	J46203	J46202	J46201	J46200	J45418	J45417	J45415	J45414	J45412	J45411	J45409 J45410	J45408	J45407	J45406	J45402	#
TrGJAroC	TrGJAroCN	TrGJAroCN	TrGJAroCN	TrGJAroC	TrGJAroC	TrGJAroC	TrGJTerC	TrGJTerC	TrGJTerC	TrGJTerCN	TrGJAroC	TrGJAroC	TrGJAroC	TrGJAroC	TrGJAroCN	TrGJAroC	TrGJAroC TrGJAroC	TrGJAroC	TrGJAroC	TrGJAroC	TrGJAroC	labels
$CPDKETENE + h\nu \rightarrow CO_2 + CO + 2 HO_2 + MALDIAL$	$HOC6H4NO2 + h\nu \rightarrow HONO + CPDKETENE$	BZBIPERNO3 + $h\nu \rightarrow$ GLYOX + HO ₂ + .5 BZFUONE + .5 BZFUONE + NO ₂	NDNPHENOOH + $h\nu \rightarrow NC4DCO2H$ + HNO ₃ + CO + CO + NO ₂ + OH	$C5CO2DCO3H + h\nu \rightarrow CH_3C(O) + HCOCOCHO + CO_2 + OH$	$C6CO4DB + h\nu \rightarrow C4CO2DBCO3 + HO_2 + CO$	PHENOOH + $h\nu \rightarrow .71$ MALDALCO2H + .71 GLYOX + .29	$CO235C60OH + h\nu \rightarrow CO23C4CO3 + HCHO + OH$	$CO235C5CHO + h\nu \rightarrow CO23C4CO3 + CO + HO_2$	$C61400H + h\nu \rightarrow CO23C4CHO + HCHO + HO_2 + OH$	$C614NO3 + h\nu \rightarrow CO23C4CHO + HCHO + HO_2 + NO_2$	$C5DIALCO + h\nu \rightarrow MALDIALCO3 + CO + HO_2$	ACCOMECO3H + $h\nu \rightarrow MECOACETO2 + CO_2 + OH$	$TLFUOOH + h\nu \rightarrow ACCOMECHO + HO_2 + OH$	C5C014OOH + h $\nu \rightarrow .83$ MALANHY + .83 CH ₃ + .17 MGLYOX + .17 HO ₂ + .17 CO + .17 CO ₂ + OH	$NTLFUOOH + h\nu \rightarrow ACCOMECHO + NO_2 + OH$	$C5DICAROOH + h\nu \rightarrow MGLYOX + GLYOX + HO_2 + OH$	ACCOMECHO + $h\nu \rightarrow$ MECOACETO2 + HO ₂ + CO MMALNHYOOH + $h\nu \rightarrow$ CO2H3CO3 + CO ₂ + OH	$ MC3ODBCO2H + h\nu \rightarrow CH_3COCO_2H + HO_2 + CO + HO_2 + CO + HO_2 + CO + HO_2 + CO + HO_2 + HO_$	C5DICARB + $h\nu \rightarrow .6$ C5C014O2 + .6 HO ₂ + .4 TLFUONE	$C5CO14OH + h\nu \rightarrow CH_3C(O) + HCOCO_2H + HO_2 + CO$	$C5DIALOOH + h\nu \rightarrow MALDIAL + CO + HO_2 + OH$	reaction
j_ketene	jx(ip_HOC6H4NO2)	j_IC3H7NO3	jx(ip_CH3OOH)	jx(ip_CH3OOH)+jx(ip_MGLYOX)	jx(ip_MGLYOX)*2.	jx(ip_CH300H)	jx(ip_CH3OOH)+2.15*jx(ip_MGLYOX)	jx(ip_MGLYOX)	jx(ip_CH300H)+2.15*jx(ip_MGLYOX)	2.15*jx(ip_MGLYOX)	jx(ip_MGLYOX)+jx(ip_MACR)	jx(ip_CH3OOH)	jx(ip_CH300H)	jx(ip_CH300H)	jx(ip_CH3OOH)	jx(ip_CH3OOH)+jx(ip_HOCH2CHO) +j_ACETOL	јх(1р_НОСН2СНО) јх(1р_СНЗООН)	jx(ip_MACR)	jx(ip_NO2)*0.2	jx(ip_MVK)	jx(ip_CH3OOH)+jx(ip_MACR)	rate coefficient
see note [*]	Chen et al. $(2011)^*$	Rickard and (2009)*	Rickard and (2009)*	Rickard and Pascoe (2009)	Rickard and Pascoe (2009)	Rickard and	Rickard and Pascoe (2009)	Rickard and Pascoe (2009)	Rickard and Pascoe (2009)	Rickard and Pascoe (2009)	Rickard and Pascoe (2009)	Rickard and Pascoe (2009)	Rickard and (2009)*	Rickard and (2009)*	Rickard and (2009)*	Rickard and (2009)*	Kıckard and Pascoe (2009) Rickard and Pascoe (2009)*	Rickard and Pascoe (2009)	Rickard and (2009)*	Rickard and Pascoe (2009)	Rickard and (2009)*	reference
	*	Pascoe	Pascoe	e(2009)	e(2009)	Pascoe	e(2009)	e(2009)	e(2009)	e(2009)	e(2009)	e(2009)	Pascoe	Pascoe	Pascoe	Pascoe	e (2009) Pascoe	e (2009)	Pascoe	e(2009)	Pascoe	

#	labels	reaction	rate coefficient	reference
J46407	TrGJAroC	C5C00HC03H + $h\nu \rightarrow$ HOC0C4DIAL + HO ₂ + C0 + CO ₂ + OH	jx(ip_CH300H)	Rickard and Pascoe (2009)
J46408	$\operatorname{TrGJAroC}$	BZEPOXMUC + h $\nu \rightarrow$ .5 C5DIALO2 + 1.5 HO2 + 1.5 CO + .5 MALDIAL	4.E3*jx(ip_MVK)*0.1	Rickard and Pascoe (2009)
J46409	TrGJAroCN	NPHEN100H + $h\nu \rightarrow$ NPHEN10 + OH	jx(ip_CH300H)	Rickard and Pascoe $(2009)$
J46410	TrGJAroC	$BZEMUCCO + h\nu \rightarrow HCOCOHCO3 + C3DIALO2$	jx(ip_HOCH2CH0)*2.+j_ACETOL	Rickard and Pascoe $(2009)$
J46411	TrGJAroC	BZEMUCC02H + $h\nu \rightarrow C5DIAL02 + CO_2 + HO_2$	jx(ip_MACR)	Rickard and Pascoe $(2009)$
J46412	TrGJAroCN	NNCATECOOH + $h\nu \rightarrow$ NC4DCO2H + HCOCO ₂ H + NO ₂ + OH	jx(ip_CH300H)	Rickard and Pascoe (2009)*
J46413	TrGJAroC	$C615CO2OOH + h\nu \rightarrow C5DICARB + CO + HO_2 + OH$	jx(ip_MVK)+jx(ip_CH3OOH)	Rickard and Pascoe (2009)
J46414	TrGJAroCN	NPHENOOH + $h\nu \rightarrow MALDALCO2H + GLYOX + OH + NO_2$	j_IC3H7NO3 + jx(ip_CH3OOH)	Rickard and Pascoe $(2009)$
J46415	TrGJAroCN	$NCATECOOH + h\nu \rightarrow NC4DCO2H + HCOCO_2H + HO_2 + OH$	jx(ip_CH300H)	Rickard and Pascoe (2009)*
J46416	$\operatorname{TrGJAroC}$	$PBZQOOH + h\nu \rightarrow C5CO2OHCO3 + OH$	jx(ip_CH300H)	Rickard and Pascoe (2009)*
J46417	TrGJAroC	BZOBIPEROH + $h\nu \rightarrow MALDIALCO3 + GLYOX + HO_2$	j_ACETOL	Rickard and Pascoe (2009)
J46418	$\operatorname{TrGJAroC}$	BZBIPEROOH + $h\nu \rightarrow GLYOX$ + $HO_2$ + .5 BZFUONE + .5 BZFUONE + OH	jx(ip_CH300H)	Rickard and Pascoe (2009)*
J46419	TrGJAroCN	NBZQOOH + $h\nu \rightarrow C6CO4DB + NO_2 + OH$	jx(ip_CH300H)	Rickard and Pascoe (2009)*
J46420	TrGJAroC	CATEC100H + $h\nu \rightarrow CATEC10 + OH$	jx(ip_CH300H)	Rickard and Pascoe (2009)
J46421	TrGJAroC	$C6125CO + h\nu \rightarrow C5CO14O2 + CO + HO_2$	jx(ip_MGLYOX)+jx(ip_MVK)	Rickard and Pascoe (2009)
J46422	TrGJAroCN	DNPHENOOH + $h\nu \rightarrow NC4DCO2H + HCOCO_2H + NO_2 + OH$	jx(ip_CH300H)	Rickard and Pascoe (2009)*
J46423	$\operatorname{TrGJAroC}$	BZEMUCCO3H + $h\nu \rightarrow C5DIALO2 + CO_2 + OH$	jx(ip_CH300H)+jx(ip_MACR)	Rickard and Pascoe (2009)
J46424	TrGJAroC	$C6H5OOH + h\nu \rightarrow C6H5O + OH$	jx(ip_CH300H)	Rickard and Pascoe $(2009)$
J46425	TrGJAroC	BZEMUCOOH + $h\nu \rightarrow .5$ EPXC4DIAL + .5 GLYOX + .5 HO ₂ + .5 C3DIALO2 + .5 C32OH13CO + OH	jx(ip_CH300H)+jx(ip_HOCH2CH0)*2.	Rickard and Pascoe (2009)*
J46427	TrGJAroCN	$BZEMUCNO3 + h\nu \rightarrow EPXC4DIAL + NO_2 + GLYOX + HO_2$	2.77*jx(ip_HOCH2CHO)	Rickard and Pascoe (2009)
J46428	TrGJAroCN	DNPHEN + $h\nu \rightarrow$ HONO + NCPDKETENE	jx(ip_HOC6H4NO2)	Sander et al. (2019)
J46429	TrGJAroCN	NCPDKETENE + $h\nu \rightarrow CO_2 + CO + 2 HO_2 + NC4DCO2H$	j_ketene	see note *
J47200	TrGJTerC	$CO235C6CHO + h\nu \rightarrow CHOC3COCO3 + CH_3C(O)$	2.15*jx(ip_MGLYOX)	Rickard and Pascoe (2009)
J47201	TrGJTerC	$C235C6CO3H + h\nu \rightarrow CO235C6O2 + CO_2 + OH$	jx(ip_CH300H)+2.15*jx(ip_MGLY0X)	$\operatorname{Rickard}$ and $\operatorname{Pascoe}(2009)$
J47202 147203	TrGJTerC	C71600H + $h\nu \rightarrow$ C013C4CH0 + CH ₃ C(0) + 0H C73100H + $h\nu \rightarrow$ C73300 + 0H	jx(ip_CH300H)+jx(ip_HOCH2CH0) iv(in_CH300H)	Rickard and Pascoe (2009) Rickard and Pascoe (2000)
074 170	ANTONIT			I MANDA A MANDA I MANA A MANA

J47419	J47418	J47417	J47416	J47415	J47414	J47413	J47412	J47411	J47410	J47409	J47408b	J47408a	J47407	J47406	J47405	J47404	J47403	J47402	J47401	J47400	J47204	#
TrGJAroCN	TrGJAroC	TrGJAroCN	TrGJAroC	TrGJAroC	$\mathrm{Tr}\mathrm{GJAroC}$	TrGJAroCN	IFGJATOU	TrGJAroC	TrGJAroC	TrGJAroCN	TrGJAroCN	IrGJAroUN	IrGJAroC	TrGJAroC	TrGJAroCN	TrGJAroC	TrGJAroC	TrGJAroCN	$\mathrm{Tr}\mathrm{GJAroC}$	TrGJAroC	TrGJTerC	labels
$DNCRES + h\nu \rightarrow HONO + MNCPDKETENE$	$MCPDKETENE + h\nu \rightarrow CO_2 + CO + 2 HO_2 + C4MDIAL$	$MNCATECH + h\nu \rightarrow HONO + MCPDKETENE$	$OXYL10OH + h\nu \rightarrow TOL10 + OH$	$C6H5CO3H + h\nu \rightarrow C6H5O2 + CO_2 + OH$	TLEMUCCO + $h\nu \rightarrow CH_3C(O) + EPXC4DIAL + CO + HO_2$	TLEMUCNO3 + $h\nu \rightarrow EPXC4DIAL + NO_2 + CH_3C(O) + CO$ + $HO_2$	$\begin{array}{l} \text{ILEMUCOUH} + \text{n}\nu \rightarrow .5 \text{ C3DIALOZ} + .5 \text{ COZH3CHO} + .5 \\ \text{EPXC4DIAL} + .5 \text{ MGLYOX} + .5 \text{ HO}_2 + \text{OH} \end{array}$		$TLEMUCCO2H + h\nu \rightarrow C615CO2O2 + CO_2 + HO_2$	TOL10HN02 + $h\nu \rightarrow$ HON0 + MCPDKETENE	$NCRESOOH + h\nu \rightarrow C5CO14OH + GLYOX + NO_2 + OH$	NCRESOUH + $h\nu \rightarrow .68$ C5C0140H + .68 GLYOX + HO ₂ + .32 PTLQONE + OH + NO ₂	CRESOUH + $h\nu \rightarrow .68$ C5C0140H + .68 GLY0X + H0 ₂ + .32 PTLQONE + OH	TLOBIPEROH + $h\nu \rightarrow C5CO14O2 + GLYOX + HO_2$	TLBIPERNO3 + $h\nu \rightarrow .6$ GLYOX + .4 MGLYOX + HO ₂ + .2 C4MDIAL + .2 C5DICARB + .2 TLFUONE + .2 BZFUONE + .2 MALDIAL + NO ₂	TLBIPEROOH + $h\nu \rightarrow .6$ GLYOX + .4 MGLYOX + HO ₂ + .2 C4MDIAL + .2 C5DICARB + .2 TLFUONE + .2 BZFUONE + .2 MALDIAL + OH	$BENZAL + h\nu \rightarrow HO_2 + CO + C6H5O2$	$\rm C6H5CH2NO3 + h\nu \rightarrow \rm BENZAL + HO_2 + NO_2$	$C6H5CH2OOH + h\nu \rightarrow BENZAL + HO_2 + OH$	TLEPOXMUC + $h\nu \rightarrow .5$ C615CO2O2 + HO ₂ + CO + .5 EPXC4DIAL + .5 CH ₃ C(O)	$C722OOH + h\nu \rightarrow CH_3COCH_3 + C44O2 + OH$	reaction
jx(ip_HOPh3Me2NO2)	j_ketene	jx(ip_HOPh3Me2NO2)	jx(ip_CH3OOH)	jx(ip_CH3OOH)	2.77*jx(ip_HOCH2CH0)+2.15*jx(ip_ MGLYOX)	2.77*jx(ip_HOCH2CHO)+j_ACETOL	Jx(1p_CH3UUH)+Z.(1*JX(1p_ HOCH2CHO)+j_ACETOL	$jx(ip_CH300H) + jx(ip_MACR)$	jx(ip_MACR)	jx(ip_HOPh3Me2NO2)	jx(ip_CH3OOH)	j_IC3H7NO3	jx(ip_CH3OOH)	j_ACETOL	j_IC3H7N03	jx(ip_CH300H)	jx(ip_BENZAL)	0.59*j_IC3H7ND3	jx(ip_CH3OOH)	4.E3*jx(ip_MVK)*0.1	jx(ip_CH3OOH)	rate coefficient
see note [*]	see note [*]	see note*	Rickard and Pascoe (2009)	Rickard and Pascoe (2009)	Rickard and Pascoe (2009)	Rickard and Pascoe (2009)	(2009)* Fascoe	and Pascoe	Rickard and Pascoe (2009)	see note [*]	Rickard and Pascoe (2009)*	Rickard and Pascoe (2009)*	and	Rickard and Pascoe (2009)	Rickard and Pascoe (2009)*	Rickard and Pascoe (2009)*	Wallington et al. $(2018)$	Rickard and Pascoe (2009)*	Rickard and Pascoe (2009)*	Rickard and Pascoe (2009)	Rickard and Pascoe (2009)	reference

#	labels	reaction	rate coefficient	reference
J47420	TrGJAroCN	MNCPDKETENE + $h\nu \rightarrow CO_2 + CO + 2 HO_2 + NC4MDCO2HN$	j_ketene	see note*
J47421	TrGJAroC	$MCATEC100H + h\nu \rightarrow MCATEC10 + 0H$	jx(ip_CH300H)	Rickard and Pascoe $(2009)$
J47422	TrGJAroCN	NPTLQOOH + $h\nu \rightarrow C7C04DB + NO_2 + OH$	jx(ip_CH300H)	Rickard and Pascoe
J47423	TrGJAroC	$\text{PTLQOOH} + \text{h}\nu \rightarrow \text{C6CO2OHCO3} + \text{OH}$	jx(ip_CH300H)	Rickard and Pascoe (2009)*
J47424	TrGJAroCN	$NCRES100H + h\nu \rightarrow NCRES10 + OH$	jx(ip_CH300H)	Rickard and Pascoe (2009)
J47425	TrGJAroCN	$ MNNCATCOOH + h\nu \rightarrow NC4MDCO2HN + HCOCO_2H + NO_2 + OH  $	jx(ip_CH300H)	Rickard and Pascoe
J47426	TrGJAroCN	$ MNCATECOOH + h\nu \rightarrow NC4MDCO2HN + HCOCO_2H + HO_2 + OH  $	jx(ip_CH300H)	Rickard and Pascoe (2009)*
J47427	TrGJAroC	$C7C04DB + h\nu \rightarrow C5C02DBC03 + HO_2 + CO$	jx(ip_MGLYOX)*2.	$\mathbf{Rickard}$ and $\mathbf{Pascoe}$ (2009)
J47428	TrGJAroCN	NDNCRESOOH + $h\nu \rightarrow$ NC4MDCO2HN + HNO ₃ + CO + CO + NO ₂ + OH	jx(ip_CH300H)	Rickard and Pascoe (2009)*
J47429	TrGJAroCN	$\label{eq:DNCRESOOH} DNCRESOOH + h\nu \rightarrow NC4MDC02HN + HC0C0_2H + NO_2 + OH$	jx(ip_CH300H)	Rickard and Pascoe (2009)*
J47430	TrGJAroC	C6COOHCO3H + $h\nu \rightarrow C5134CO2OH + HO_2 + CO + CO_2 + OH$	jx(ip_CH300H)	Rickard and Pascoe (2009)
J48200	TrGJTerC	$C8600H + h\nu \rightarrow C51102 + CH_3COCH_3 + OH$	jx(ip_CH300H)+ jx(ip_H0CH2CH0)	Rickard and Pascoe $(2009)$
J48201	TrGJTerC	$C81200H + h\nu \rightarrow C81302 + 0H$	jx(ip_CH300H)	Rickard and Pascoe (2009)
J48202	TrGJTerC	$C81300H + h\nu \rightarrow CH_3COCH_3 + C51202 + OH$	jx(ip_CH300H)+jx(ip_MGLYOX)	m Rickard and $ m Pascoe(2009)$
J48203	TrGJTerC	$C721CHO + h\nu \rightarrow C721O2 + CO + HO_2$	jx(ip_HOCH2CHO)	Rickard and Pascoe (2009)
J48204	TrGJTerC	$C721CO3H + h\nu \rightarrow C721O2 + CO_2 + OH$	jx(ip_CH300H)	Rickard and Pascoe (2009)
J48205	TrGJTerC	$C8BCOOH + h\nu \rightarrow C89O2 + OH$	jx(ip_CH300H)	Rickard and Pascoe (2009)
J48206	TrGJTerC	$C8900H + h\nu \rightarrow C81002 + 0H$	jx(ip_CH300H)+jx(ip_HOCH2CH0)	Rickard and Pascoe (2009)
J48207	TrGJTerCN	$C89NO3 + h\nu \rightarrow C810O2 + NO_2$	jx(ip_CH300H)+jx(ip_H0CH2CH0)	Rickard and Pascoe (2009)
J48208	TrGJTerC	$\rm C81000H + h\nu \rightarrow \rm CH_3COCH_3 + \rm C51402 + OH$	jx(ip_CH300H)+jx(ip_H0CH2CH0)	$ m Rickard$ and $ m Pascoe\left(2009 ight)$
J48209	TrGJTerCN	$C810NO3 + h\nu \rightarrow CH_3COCH_3 + C514O2 + NO_2$	2.84*j_IC3H7N03+jx(ip_H0CH2CH0)	Rickard and Pascoe $(2009)$
J48210	TrGJTerCN	$C8BCNO3 + h\nu \rightarrow C89O2 + NO_2$	j_IC3H7N03	m Rickard and $ m Pascoe(2009)$
J48211	TrGJTerC		jx(ip_CH300H)+j_ACET0L	Rickard and Pascoe (2009)
J48400	TrGJAroC	STYRENOOH + $h\nu \rightarrow HO_2 + HCHO + BENZAL + OH$	jx(ip_CH300H)	Rickard and Pascoe
110000				(2009) (2009) (2000)
J49200 J49201	TrGJTerC	C9000H + $h\nu \rightarrow C9/02$ + 0H C9700H + $h\nu \rightarrow C9802$ + 0H	JX(ip_CH3UUH)+J_ACEIUL jx(ip_CH3OOH)+j_ACETOL	Rickard and Pascoe (2009) Rickard and Pascoe (2009)

J6201	J6200	J6101	J6100	J6000	J40215	J40214	J40213	J40212	J40211	J40210	J40209	J40208	J40207	J40206	J40205	J40204		J40203b	J40203a	J40202	J40201	J40200	J49208	J49207	J49206	J49205	J49204		J49203b		J49203a	J49202	#
StTrGJC1	StGJC1	StTrGJCI	StTrGJC1	StTrGJCl	TrGJTerCN	TrGJTerCN	TrGJTerCN	TrGJTerC	TrGJTerCN	TrGJTerC	TrGJTerC	TrGJTerCN	TrGJTerC	TrGJTerCN	TrGJTerC	TrGJTerC		TrGJTerC	TrGJTerC	TrGJTerC	TrGJTerC	TrGJTerC	TrGJTerC	TrGJTerC	TrGJTerC	TrGJTerC	TrGJTerC		TrG.ITerC		$\operatorname{Tr}GJ\operatorname{Ter}C$	TrGJTerC	labels
$HOCl + h\nu \rightarrow OH + Cl$	$HCl + h\nu \rightarrow Cl + H$	$OClO + h\nu \rightarrow ClO + O(^{3}P)$	$Cl_2O_2 + h\nu \rightarrow 2 Cl$	$Cl_2 + h\nu \rightarrow Cl + Cl$	$RO6R1NO3 + h\nu \rightarrow 9 LCARBON + HCHO + HO_2 + NO_2$	$ROO6R1NO3 + h\nu \rightarrow ROO6R3O2 + CH_3COCH_3 + NO_2$	LNBPINABOOH + $h\nu \rightarrow NOPINONE + HCHO + NO_2 + OH$	$BPINAOOH + h\nu \rightarrow NOPINONE + HCHO + HO_2 + OH$	LNAPINABOOH + $h\nu \rightarrow PINAL + NO_2 + OH$	$C109CO + h\nu \rightarrow C89CO3 + CO + HO_2$	$C109OOH + h\nu \rightarrow C89CO3 + HCHO + OH$	$C106NO3 + h\nu \rightarrow C716O2 + CH_3COCH_3 + NO_2$	$C1060OH + h\nu \rightarrow C716O2 + CH_3COCH_3 + OH$	$PINALNO3 + h\nu \rightarrow C106O2 + NO_2$	$PINALOOH + h\nu \rightarrow C106O2 + OH$	$PERPINONIC + h\nu \rightarrow C96O2 + CO_2 + OH$		$PINAL + h\nu \rightarrow PINEOL$	$PINAL + h\nu \rightarrow C96O2 + CO + HO_2$	20HMENTHEN6ONE + $h\nu \rightarrow 10$ LCARBON + 0H	$MENTHEN6ONE + h\nu \rightarrow RO6R1O2 + OH$	$LAPINABOOH + h\nu \rightarrow PINAL + HO_2 + OH$	NOPINDOOH + $h\nu \rightarrow C89CO3 + OH$	$C811CO3H + h\nu \rightarrow C811O2 + CO_2 + OH$	$C89CO3H + h\nu \rightarrow .8 C811CO3 + .2 C89O2 + .2 CO_2 + OH$	$C89CO2H + h\nu \rightarrow .8 C811CO3 + .2 C89O2 + .2 CO_2 + HO_2$	$C85CO3H + h\nu \rightarrow C85O2 + CO_2 + OH$		NOR PINAL + $h\nu \rightarrow NOR PINENOL$		NORPINAL + $h\nu \rightarrow C85O2 + CO + HO_2$	$C98OOH + h\nu \rightarrow C614O2 + CH_3COCH_3 + OH$	reaction
jx(ip_HOCl)	jx(ip_HC1)	jx(ip_OClO)	jx(ip_Cl202)	jx(ip_C12)	2.84*j_IC3H7NO3	2.84*j_IC3H7NO3+jx(ip_CH3OOH)	jx(ip_CH3OOH)	jx(ip_CH300H)	jx(ip_CH300H)	jx(ip_MGLYOX)+jx(ip_HOCH2CHO)	jx(ip_CH300H)+jx(ip_H0CH2CH0)	j_IC3H7NO3+ jx(ip_HOCH2CHO)	jx(ip_CH3OOH)+jx(ip_HOCH2CHO)	j_IC3H7NO3+jx(ip_HOCH2CHO)	jx(ip_CH3OOH)+jx(ip_HOCH2CHO)	jx(ip_CH3OOH)+j_ACETOL		jx(ip_PINAL2ENOL)	jx(ip_PINAL2HCO)	jx(ip_CH3OOH)	jx(ip_CH3OOH)	jx(ip_CH3OOH)	jx(ip_CH3OOH)	jx(ip_CH3OOH)	jx(ip_CH3OOH)+jx(ip_HOCH2CHO)	jx(ip_HOCH2CHO)	jx(ip_CH3OOH)+j_ACETOL		ix(in PINAL2ENOL)		jx(ip_PINAL2HCO)	(jx(ip_CH3OOH)+2.15*jx(ip_ MGLYOX))	rate coefficient
Sander et al. $(2014)$	Sander et al. $(2014)$	Sander et al. $(2014)$	Sander et al. $(2014)$	Sander et al. $(2014)$	Sander et al. $(2019)$	Sander et al. $(2019)$	Rickard and Pascoe (2009)	Rickard and Pascoe (2009)	Rickard and Pascoe (2009)	Rickard and Pascoe (2009)	Rickard and Pascoe (2009)	Rickard and Pascoe (2009)	Rickard and Pascoe (2009)	Rickard and Pascoe (2009)	Rickard and Pascoe (2009)	Rickard and Pascoe (2009)	drews et al. $(2012)^{*}$	Sander et al. (2019), An-	Rickard and Pascoe (2009)	Vereecken et al. $(2007)$	Vereecken et al. $(2007)$	Rickard and Pascoe (2009)	Rickard and Pascoe (2009)	Rickard and Pascoe (2009)	Rickard and Pascoe (2009)	Rickard and Pascoe (2009)	Rickard and Pascoe (2009)	drews et al. $(2012)$	Sander et al. (2019). An-	(2009), Sander et al. (2019)	Rickard and Pascoe	Rickard and Pascoe (2009)	reference

_
continued
÷
reactions (
Photolysis
2:
Table

#	labels	reaction	rate coefficient	reference
J6300	TrGJCIN	$CINO_2 + h\nu \rightarrow CI + NO_2$	jx(ip_ClNO2)	Sander et al. $(2014)$
J6301a	StTrGJCIN	$CINO_3 + h\nu \rightarrow CI + NO_3$	jx(ip_ClNO3)	Sander et al. $(2014)$
J6301b	StTrGJCIN	$CINO_3 + h\nu \rightarrow CIO + NO_2$	jx(ip_ClONO2)	Sander et al. $(2014)$
J6400	StGJCI	$CH_3CI + h\nu \rightarrow CI + CH_3$	jx(ip_CH3C1)	Sander et al. $(2014)$
J6401	StGJCI	$CCI_4 + h\nu \rightarrow LCARBON + 4 CI$	jx(ip_CC14)	Sander et al. $(2014)$
J6402	StGJCCI	$CH_3CCl_3 + h\nu \rightarrow 2 LCARBON + 3 Cl$	jx(ip_CH3CC13)	Sander et al. $(2014)$
J6500	StGJCIF	$CFCI_3 + h\nu \rightarrow LCARBON + LFLUORINE + 3 CI$	jx(ip_CFC13)	Sander et al. $(2014)^*$
J6501	StGJCIF	$CF_2Cl_2 + h\nu \rightarrow LCARBON + 2 LFLUORINE + 2 Cl$	jx(ip_CF2C12)	Sander et al. $(2014)^*$
J7000	StTrGJBr	$Br_2 + h\nu \rightarrow Br + Br$	jx(ip_Br2)	Sander et al. $(2014)$
J7100	StTrGJBr	${ m BrO} + { m h} u  ightarrow { m Br} + { m O}(^3{ m P})$	jx(ip_BrO)	Sander et al. $(2014)$
J7200	StTrGJBr	$HOBr + h\nu \rightarrow Br + OH$	jx(ip_HOBr)	Sander et al. $(2014)$
J7300	TrGJBrN	${ m BrNO_2} + { m h} u  ightarrow { m Br} + { m NO_2}$	jx(ip_BrNO2)	Sander et al. $(2014)$
J7301	StTrGJBrN	$BrNO_3 + h\nu \rightarrow .85 Br + .85 NO_3 + .15 BrO + .15 NO_2$	jx(ip_BrNO3)	Sander et al. $(2014)^*$
J7400	StGJBr	$CH_3Br + h\nu \rightarrow Br + CH_3$	jx(ip_CH3Br)	Sander et al. $(2014)$
J7401	TrGJBr	$CH_2Br_2 + h\nu \rightarrow LCARBON + 2 Br$	jx(ip_CH2Br2)	Sander et al. $(2014)$
J7402	TrGJBr	$CHBr_3 + h\nu \rightarrow LCARBON + 3 Br$	jx(ip_CHBr3)	Sander et al. $(2014)$
J7500	$\operatorname{StGJBrF}$	$CF_3Br + h\nu \rightarrow LCARBON + 3 LFLUORINE + Br$	jx(ip_CF3Br)	Sander et al. $(2014)$
J7600	StTrGJBrCl	$BrCl + h\nu \rightarrow Br + Cl$	jx(ip_BrCl)	Sander et al. $(2014)$
J7601	StGJBrClF	$CF_2CIBr + h\nu \rightarrow LCARBON + 2 LFLUORINE + Br + CI$	jx(ip_CF2C1Br)	Sander et al. $(2014)$
J7602	TrGJBrCl	$CH_2CIBr + h\nu \rightarrow LCARBON + Br + CI$	jx(ip_CH2ClBr)	Sander et al. $(2014)$
J7603	TrGJBrCl	$CHCl_2Br + h\nu \rightarrow LCARBON + Br + 2 Cl$	jx(ip_CHC12Br)	Sander et al. $(2014)$
J7604	TrGJBrCl	$CHCIBr_2 + h\nu \rightarrow LCARBON + 2 Br + CI$	jx(ip_CHC1Br2)	Sander et al. $(2014)$
J8000	TrGJI	$I_2 + h u  ightarrow I + I$	jx(ip_I2)	Sander et al. $(2014)$
J8100	TrGJI	$IO + h\nu \rightarrow I + O(^{3}P)$	jx(ip_IO)	Sander et al. $(2014)$
J8200	TrGJI	$HOI + h\nu \rightarrow I + OH$	jx(ip_HOI)	Sander et al. $(2014)$
J8300	TrGJIN	$INO_2 + h u  ightarrow I + NO_2$	jx(ip_INO2)	Sander et al. $(2014)$
J8301	TrGJIN	$INO_3 + h u  ightarrow I + NO_3$	jx(ip_INO3)	
J8400	TrGJI	$ m CH_2I_2+h u ightarrow 2~I~+2~HO_2+CO$	jx(ip_CH2I2)	_
J8401	TrGJI	$CH_3I + h\nu \rightarrow I + CH_3$	jx(ip_CH3I)	Sander et al. $(2014)$
J8402	TrGJCI	$CH_3CHICH_3 + h\nu \rightarrow 2 LCARBON + I + CH_3$	jx(ip_C3H7I)	Sander et al. $(2014)$
J8403	TrGJCII	$\mathrm{CH}_2\mathrm{CII} + \mathrm{h}  u  ightarrow \mathrm{I} + \mathrm{CI} + 2 \mathrm{HO}_2 + \mathrm{CO}$	jx(ip_CH2C1I)	Sander et al. $(2014)$
J8600	TrGJCII	$ICI + h\nu \rightarrow I + CI$	jx(ip_IC1)	Sander et al. $(2014)$
J8700	TrGJBrI	$IBr + h\nu \rightarrow I + Br$	jx(ip_IBr)	Sander et al. $(2014)$
PH (aqueous)				

Sander et al. $(2014)^*$	2.33*xaer(01)*0.65*0.11*jx(ip_ CHOH)	$\begin{array}{llllllllllllllllllllllllllllllllllll$	TrAa01JC	PH4302_a01
see note [*]	2.33*xaer(01)*jx(ip_CH300H)	$iC_3H_7OOH(aq) + h\nu \rightarrow CH_3COCH_3(aq) + HO_2(aq) + OH(aq)$	TrAa01JC	PH4301_a01
see note*	2.33*xaer(01)*(jx(ip_CH3OOH) +0.65*0.11*jx(ip_CHOH))	$\begin{array}{l} CH_3COCH_2O_2H(aq) \ + \ h\nu \ \rightarrow \ CH_3COOO(aq) \ + \ HCHO(aq) \ + \\ OH(aq) \end{array}$	TrAa01JC	PH4300_a01
Sander et al. $(2014)^*$	2.33*xaer(01)*jx(ip_HOCH2CHO)	$CHOCHOHOH(aq) + h\nu \rightarrow HCOOH(aq) + 2 HO_2(aq) + CO(aq)$	TrAa01JC	PH4211_a01
Yamamoto and Back (1985)	2.33*xaer(01)*0.28*jx(ip_ HOOCCOOH)	$\mathrm{HOOCCOOH(aq)} + \mathrm{h}  u  ightarrow \mathrm{CO}_2(\mathrm{aq}) + \mathrm{CO}(\mathrm{aq}) + \mathrm{H}_2\mathrm{O}(\mathrm{aq})$	TrAa01JC	PH4210b_a01
Yamamoto and Back (1985)	2.33*xaer(01)*0.72*jx(ip_ HOOCCOOH)	$\mathrm{HOOCCOOH}(\mathrm{aq}) + \mathrm{h}  u  ightarrow \mathrm{CO}_2(\mathrm{aq}) + \mathrm{HCOOH}(\mathrm{aq})$	TrAa01JC	PH4210a_a01
(2014)	2.33*xaer(01)*jx(ip_GLYOX)	$\text{GLYOX}(\text{aq}) + \text{h}\nu \rightarrow 2 \text{ CO}(\text{aq}) + 2 \text{ HO}_2(\text{aq})$	TrAa01JC	PH4209_a01
Rickard and Pascoe $(2009)$	2.33*xaer(01)*jx(ip_MGLYOX)	$CHOCOOH(aq) + h\nu \rightarrow 2 HO_2(aq) + CO(aq) + CO_2(aq)$	TrAa01JC	PH4208_a01
Sander et al. $(2014)^*$	2.33*xaer(01)*jx(ip_HOCH2CHO) *0.10	$\mathrm{CH}_2\mathrm{OHCHO}(\mathrm{aq}) + \mathrm{h} u  ightarrow \mathrm{CH}_3\mathrm{OH}(\mathrm{aq}) + \mathrm{CO}(\mathrm{aq})$	TrAa01JC	PH4207c_a01
Sander et al. $(2014)^*$	2.33*xaer(01)*jx(ip_HOCH2CHO) *0.07	$\begin{array}{l} \mathrm{CH}_{2}\mathrm{OHCHO}(\mathrm{aq})+\mathrm{h}\nu\rightarrow\mathrm{OH}(\mathrm{aq})+.6\mathrm{HCHO}(\mathrm{aq})+.6\mathrm{CO}(\mathrm{aq})\\ +.6\mathrm{HO}_{2}(\mathrm{aq})+.2\mathrm{GLYOX}(\mathrm{aq})+.2\mathrm{CH}_{2}\mathrm{OHCHO}(\mathrm{aq}) \end{array}$	TrAa01JC	PH4207b_a01
Sander et al. $(2014)^*$	2.33*xaer(01)*jx(ip_HOCH2CHO) *0.83	$\mathrm{CH}_2\mathrm{OHCHO}(\mathrm{aq}) + \mathrm{h}\nu \rightarrow \mathrm{HCHO}(\mathrm{aq}) + 2 \mathrm{HO}_2(\mathrm{aq}) + \mathrm{CO}(\mathrm{aq})$	TrAa01JC	PH4207a_a01
Sander et al. $(2019)$	2.33*xaer(01)*(jx(ip_CH300H) +jx(ip_H0CH2CH0))	$\begin{array}{l} CH_2 OOHCHO(aq) + h\nu \rightarrow OH(aq) + HCHO(aq) + CO(aq) + \\ HO_2(aq) \end{array}$	TrAa01JC	PH4206_a01
Sander et al. $(2014)$	2.33*xaer(01)*jx(ip_CH3CH0)	$CH_3CHO(aq) + h\nu \rightarrow CH_3OO(aq) + HO_2(aq) + CO(aq)$	TrAa01JC	PH4205_a01
Rickard and Pascoe (2009)	2.33*xaer(01)*jx(ip_CH300H)	$\begin{array}{l} \mathrm{HOCH_2CO_3H(aq)} + \mathrm{h}\nu \rightarrow \mathrm{HCHO(aq)} + \mathrm{OH(aq)} + \mathrm{HO_2(aq)} + \\ \mathrm{CO_2(aq)} \end{array}$	TrAa01JC	PH4204_a01
Sander et al. $(2014)$	2.33*xaer(01)*jx(ip_CH3CO3H)	$CH_3C(O)OOH(aq) + h\nu \rightarrow CH_3OO(aq) + CO_2(aq) + OH(aq)$	TrAa01JC	PH4203_a01
see note*	2.33*xaer(01)*jx(ip_CH300H)	$CH_2OOHCO_2^-(aq) + h\nu \rightarrow CHOHOOCOO_2^-(aq) + OH(aq)$	TrAa01JC	PH4202_a01
$(2009)^*$		+ OH(aq)		
Rickard and Pascoe	2.33*xaer(01)*jx(ip_CH300H)	$HOOCH2CO2H(aq) + h\nu \rightarrow HCHO(aq) + CO_2(aq) + HO_2(aq)$	TrAa01JC	PH4201_a01
von Kuhlmann $(2001)^*$	2.33*xaer(01)*jx(ip_CH300H)	$C2H5OOH(aq) + h\nu \rightarrow CH_3CHO(aq) + HO_2(aq) + OH(aq)$	TrAa01JC	PH4200_a01
Sander et al. $(2014)$	2.33*xaer(01)*jx(ip_CH300H)	$CH_3OOH(aq) + h\nu \rightarrow HCHO(aq) + OH(aq) + HO_2(aq)$	$\mathrm{TrAa01J}$	PH4101_a01
Sander et al. $(2014)$	2.33*xaer(01)*jx(ip_CH300H)	$HOCH_2OOH(aq) + h\nu \rightarrow HCOOH(aq) + OH(aq) + HO_2(aq)$	$\mathrm{TrAa01J}$	PH4100_a01
see note $*$	xaer(01)*jx(ip_NO2) * 1.4E-4	$NO_3^-(aq) + h\nu \rightarrow NO_2(aq) + OH(aq) + OH^-(aq)$	TrAa01JN	PH3200_a01
see note [*]	2.33*xaer(01)*jx(ip_H202)	$H_2O_2(aq) + h\nu \rightarrow 2 OH(aq)$	TrAa01ScJ	PH2100_a01
reterence	rate coefficient	reaction	labels	#

						se		n- 2)		×	te ,	ŕ	X		Se			X	-	Id	le		эг	SE
reference	) Sander et al. (2014)*	see note *	Herrmann et al. (2000)	Herrmann et al. $(2000)$	Herrmann et al. (2000)	J43006: Following von Kuhlmann et al. (2003), we use	= 3./*JX(lp_PAN).	J43018: One third of the acetaldehyde channel is con- sidered to be CH2CHOH according to Hjorth (2002)	ort.	Assuming $J(C_3H_7ONO_2) = 0.59$	J(iC ₃ H ₇ ONO ₂ ), consistent with the photolysis rate	III UUE MICIN (DICKALU ANU L'ASCO	J43025a: Photolysis frequencies very similar to the ones	•	J43025b: Photolysis frequencies very similar to the ones		J43400: KDEC C3DIALO $\rightarrow$ GLYOX + C0 + HO2	J44004: It is assumed that J(BIACET) is 2.15 times	larger than J(MGLYOX), consistent with the photol-	ysis rate coefficients used in the MCM (Rickard and Pascoe, 2009).	J44005a: It is assumed that $J(LC4H9NO3)$ is the same	).	J44005b: It is assumed that J(LC4H9NO3) is the same as $J(iC_3H_7ONO_2)$ .	J44006: It is assumed that J(MPAN) is the same as J(PAN).
ent	2.33*xaer(01)*jx(ip_MGLYDX)	xaer(01)*6E-5*jx(ip_N02)	xaer(01)*4.51E-3*0.312	xaer(01)*5.77E-3*0.255	xaer(01)*6.43E-3*7.9E-3	J43006: Followin	$J(1C_3H_7UNU_2) = 3.7*Jx(1P_PAN)$	J43018: One thir sidered to be CF	EUPHURE Report.	J43024: Assu	$J(iC_3H_7ONO_2),$	coemcrenus used 2009).	J43025a: Photolv	of CH ₃ CHO.	J43025b: Photoly	of CH ₃ CHO.	J43400: KDEC C	J44004: It is ass	larger than J(MC	ysis rate coefficie Pascoe, 2009).	J44005a: It is ass	as J(103H7UNU2)	J44005b: It is assuable $J(iC_3H_7ONO_2)$	J44006: It is ass J(PAN).
rate coefficient		xaer(01)*6	xaer(01)*4	xaer(01)*5	xaer(01)*6	roduction is ne-	nth Uz yielding	0.33 OH + 0.33 [ ₂ O as assumed Dong Kinnison.	p	04	ler et al. $(2015)$ .	ckholder et al.		rkholder et al.	rkholder et al.		is the same as		co Müller et al.	HO) is the same	for CH ₃ O ₂ NO ₂		(2003), we use	). As an addi- 5 is taken from
	$\begin{array}{l} CH_3C(0)CHO(aq) + h\nu \rightarrow OH(aq) + HCHO(aq) + CO(aq) + \\ CO(aq) + HO_2(aq) \end{array}$	Hg(aq)	$Fe^{2+}(aq) + OH(aq)$	$\operatorname{Fe}(\operatorname{OH})_2^+(\operatorname{aq}) + \operatorname{h}\nu \to \operatorname{Fe}^{2+}(\operatorname{aq}) + \operatorname{OH}(\operatorname{aq}) + \operatorname{OH}^-(\operatorname{aq})$	$s^{2+}(aq) + SO_4^{-}(aq)$	respectively (Gans et al., 2011). CH-production is ne-	glected. CH ₂ is assumed to react only with U2 yielding	$1.44 H_2 + 0.18 HCHO + 0.18 O(^{\circ}P) + 0.33 OH + 0.33 HO_2 + 0.44 CO_2 + 0.38 CO + 0.05 H_2O as assumed in the WACCM model by J. Orlando (Done Kinnison.$	pers. comm. with D. Taraborrelli).	J41006: product distribution as for HNO4	J42004: Quantum yields from Burkholder et al. (2015).	J42005a: Quantum yields from Burkholder		J42005b: Quantum yields from Burkholder et (2015)	J42005c: Quantum yields from Burkholder et	(2015).	J42007: It is assumed that J(PHAN) is the same as	J(PAN).	J42017: Enhancement of j according to Müller et	(2014). J42020: It is assumed that j(NO ₃ CH2CHO) is the same	as j(PAN). J42021: In analogy to what is assumed for CH ₂ O ₂ NO ₂	photolysis as in (Sander et al., 2014).	143002: Following von Kuhlmann et al. (2003), we use	JUCH3UUCH2UH) = 0.11*JX(1P_CHUH). As an additional factor, the quantum yield of 0.65 is taken from Orlando et al. (1999a).
reaction	$\frac{CH_3C(O)CHO(aq) + }{CO(aq) + HO_2(aq)}$	$Hg(OH)_2(aq) + h\nu \rightarrow$	$FeOH^{2+}(aq) + h\nu \rightarrow Fe^{2+}(aq) + OH(aq)$	$Fe(OH)_2^+(aq) + h\nu \rightarrow$	$\operatorname{FeSO}_4^+(\operatorname{aq}) + \operatorname{h}\nu \to \operatorname{Fe}^{2+}(\operatorname{aq}) + \operatorname{SO}_4^-(\operatorname{aq})$			j-values are calculated with an external module (e.g., JVAL) and then supplied to the MECCA chemistry.	Values that originate from the Master Chemical Mech-	anism (MCM) by Rickard and Pascoe (2009) are trans-	way:					YOX )								J41003: $CH_{3}$ - and $CH_{2}$ -channels are considered only and with their branching ratios being 0.42 and 0.48,
labels	TrAa01JC	TrAa01JHg	${\rm TrAa01JFe}$	TrAa01JFe	TrAa01JFeS	otes		culated with ar supplied to the	inate from the	y Rickard and I	in the following	CHOH)	НОСН2СНО)	MACR)	x(ip_MVK)	$(31)+j(32)+j(33) \rightarrow jx(ip_GLYOX)$	(XOX)	CH3OOH)	→ j(isopropyl nitrate)	(isopropyl nitrate) 7) → i×(in MDA)			otes	and CH ₂ -chann branching ratic
#		PH10200_a01	PH11200_a01	PH11201_a01	PH11800_a01	General notes		j-values are calding JVAL) and then	Values that orig	anism (MCM) b	lated according in the following way:	$j(11) \rightarrow jx(1p_{CHD})$ $j(12) \rightarrow jx(ip_{CHOH})$	$j(15) \rightarrow jx(ip_HOCH2CH0)$	$j(18) \rightarrow jx(ip_MACR)$	$j(22) \rightarrow jx(ip_MCEIUL)$ $j(23)+j(24) \rightarrow jx(ip_MVK)$	j(31)+j(32)+j(3)	$j(34) \rightarrow jx(ip_MGLYOX)$	$j(41) \rightarrow jx(ip_CH300H)$		$j(55) \rightarrow j(\text{isopropyl nitrate})$ $i(56)+i(57) \rightarrow i \times (in \text{ MDA})$		0	Specific notes	J41003: $CH_{3^{-1}}$ and with their

<ul> <li>J44043: The resulting vinyl peroxy radical is assumed to mostly form with HO₂ a labile hydroperoxide (see ketene formation). The products are further simplified.</li> <li>J44044: 1,5-H-shift for the resulting vinyl peroxy radical assumed to be dominant.</li> <li>J44046a: Simplified oxidation.</li> <li>J44400b: KDEC MALDIALO → GLYOX + GLYOX + HO2</li> </ul>	J44026: Like for LMEKNO3 photolysis J44027: 2.84*J IC3H7NO3 like for other tertiary alkyl nitrates (see J4505). Enhancement of J according to Müller et al. (2014). J44037b: Channel which produces just vinyl al- cohol and not a larger enol via keto-enol photo- tautomerization.	diate assumed to be similar to MGLOOA in MCM. MGLOOA is produced also in other reactions and is substituted by its decomposition products. Further- more, the stabilized Criegge Intermediate is assumed to solely react with water. J44025: J values only for the secondary nitrate.	J44015: It is assumed that J(BIACETOH) is 2.15 times larger than J(MGLYOX), consistent with the photolysis rate coefficients used in the MCM (Rickard and Pascoe, 2009). J44017a: CO-channel yielding CH ₃ COCH which upon reaction with O ₂ produces an excited Criegee Interme-	J44009: It is assumed that J(MACROOH) is 2.77 times larger than J(HOCH ₂ CHO), consistent with the pho- tolysis rate coefficients used in the MCM (Rickard and Pascoe, 2009). J44010: It is assumed that J(MACROH) is 2.77 times larger than J(HOCH ₂ CHO), consistent with the pho- tolysis rate coefficients used in the MCM (Rickard and Pascoe, 2009).
$\begin{split} & J45402: \ \mathrm{KDEC} \ \mathrm{C5DIALO} \to \mathrm{MALDIAL} + \mathrm{CO} + \mathrm{HO2} \\ & J45407: \ \mathrm{KDEC} \ \mathrm{TLFUONE} \to 0.6 \ \mathrm{C5CO14O2} + 0.6 \\ & \mathrm{HO2} + 0.4 \ \mathrm{TLFUONE} \\ & J45410: \ \mathrm{KDEC} \ \mathrm{MMALANHYO} \to \mathrm{CO2H3CO3} \\ & J45411: \ \mathrm{KDEC} \ \mathrm{C5DICARBO} \to \mathrm{MGLYOX} + \mathrm{GLYOX} \\ & + \mathrm{HO2} \\ & J45412: \ \mathrm{KDEC} \ \mathrm{NTLFUO} \to \mathrm{ACCOMECHO} + \mathrm{NO2} \end{split}$	J45015: Consistent with the MCM (Rickard and Pas- coe, 2009), we assume that J(HCOC5) is half as large as J(MVK). With exeption of HOCH2CO the products of MACO2 decomposition without CO ₂ . J45032: approximation with 4-oxo-pentenal photolysis combining results of Thner et al(2004) and Xiang et al(2007)	efficients used in the MCM (Rickard and Pascoe, 2009). J45007: It is assumed that J(ISOPDNO3) is the same as J(iC ₃ H ₇ ONO ₂ ). J45009: 0.59*JJC3H7NO3 like for other primary alkyl nitrates (see J4503). Enhancement of J according to Müller et al. (2014).	J44414: KDEC MECOACE IO $\rightarrow$ CH3CO3 + HCHO J45003: It is assumed that J(LISOPACNO3) = $0.59 \times$ J(iC ₃ H ₇ ONO ₂ ), consistent with the photolysis rate co- efficients used in the MCM (Rickard and Pascoe, 2009). J45005: It is assumed that J(ISOPBNO3) = $2.84 \times$ J(iC ₃ H ₇ ONO ₂ ), consistent with the photolysis rate co- efficients used in the MCM (Disland and Pascoe 2000)	J44401: KDEC BZFUO $\rightarrow$ CO1403CHO + HO2 J44403: KDEC NBZFUO $\rightarrow$ 0.5 CO1403CHO + 0.5 NO2 + 0.5 NBZFUONE + 0.5 HO2 J44404b: KDEC MALDIALCO2 $\rightarrow$ 0.6 MALANHY + HO2 + 0.4 GLYOX + 0.4 CO J44407: KDEC MALANHYO $\rightarrow$ HCOCOHCO3
J46429: new channel J47401: KROPRIM*O2 fast reaction C6H5CH2O = BENZAL + HO2 J47402: KROPRIM*O2 fast reaction C6H5CH2O = BENZAL + HO2 J47404: KDEC TLBIPERO $\rightarrow$ 0.6 GLYOX + 0.4 MG- LYOX + HO2 + 0.2 C4MDIAL + 0.2 C5DICARB + 0.2 TLFUONE + 0.2 BZFUONE + 0.2 MALDIAL	J46418: KDEC BZBIPERO $\rightarrow$ GLYOX + HO2 + 0.5 BZFUONE + 0.5 BZFUONE J46419: KDEC NBZQO $\rightarrow$ C6CO4DB + NO2 J46422: KDEC DNPHENO $\rightarrow$ NC4DCO2H + HCOCO2H + NO2 J46425: KDEC BZEMUCO $\rightarrow$ 0.5 EPXC4DIAL + .5 GLYOX + .5 HO2 + .5 C3DIALO2 + .5 C32OH13CO	sition J46412: KDEC NNCATECO $\rightarrow$ NC4DCO2H + HCOCO2H + NO2 J46415: KDEC NCATECO $\rightarrow$ NC4DCO2H + HCOCO2H + HO2 J46416: KDEC PBZQO $\rightarrow$ C5CO2OHCO3	+ CO + CO + NO2 $J46404$ : KDEC BZBIPERO $\rightarrow$ GLYOX + HO2 + 0.5 BZFUONE + 0.5 BZFUONE J46405: new channel created for nitrophenol decompo- sition J46406: new channel created for nitrophenol decompo-	J45414: KDEC C5CO14CO2 $\rightarrow$ 0.83 MALANHY + 0.83 CH3 + .17 MGLYOX + .17 HO2 + .17 CO + .17 CO2 J45415: KDEC TLFUO $\rightarrow$ ACCOMECHO + HO2 J46400: KDEC PHENO $\rightarrow$ 0.71 MALDALCO2H + 0.71 GLYOX + 0.29 PBZQONE + HO2 J46403: KDEC NDNPHENO $\rightarrow$ NC4DCO2H + HNO3

<ul> <li>PH4202_a01: assumed to be the same as C2H5OOH + hv</li> <li>hv</li> <li>PH4207a_a01: Quantum yields from Burkholder et al. (2015).</li> <li>PH4207b_a01: Quantum yields from Burkholder et al. (2015). HCOCH202 decomposes directly to .6 HCHO</li> <li>+ .6 CO + .6 HO2 + .2 GLYOX + .2 HOCH2CHO</li> </ul>		PH4300_a01: $2.33*$ k from the gas-phase reaction, CH3CO directly reacts with O2 to form CH3CO3 PH4301_a01: $2.33*$ k from the gas-phase reaction,	<ul> <li>PH4302_a01: Following von Kuhlmann et al. (2003), we use j(CH₃COCH₂OH) = 0.11*jx(ip_CH0H). As an additional factor, the quantum yield of 0.65 is taken from Orlando et al. (1999a). CH3CO reacts with O2 to form OH + HCHO + CO. HOCH2CO reacts with O2 to form HOCH2CO3</li> </ul>	PH4303_a01: CH3CO reacts with O2 to form OH + HCHO + CO	PH10200_a01: Scaled to J(NO ₂ ) so that it produces about $3.0 \times 10^{-7}$ .
J47428: KDEC NDNCRESO $\rightarrow$ NC4MDCO2H + HNO3 + CO + CO + NO2 J47429: KDEC DNCRESO $\rightarrow$ NC4MDCO2H + HCOC02H + NO2 J48400: KDEC STYRENO $\rightarrow$ HO2 + HCHO + BEN- ZAL J40203b: Substituted vinyl alcohol in analogy to	CH ₃ CHO photolysis. J6500: Even though the elementary reaction produces only 1 Cl atom (Felder and Demuth, 1993), it is as- sumed here that eventually all Cl atoms are released in secondary reactions.	J6501: Even though the elementary reaction probably produces only 1 Cl atom (as for CFCl ₃ ), it is assumed here that eventually all Cl atoms are released in secondary reactions.	J7301: The quantum yields are recommended by Burkholder et al. (2015) for $\lambda > 300$ nm and used here for the entire spectrum. PH2100_a01: 2.33 times the gas-phase value PH3200_a01: Scaled to J(NO ₂ ) so that its lifetime is about 10.5 days, as suggested by Zelhner et al. (1990).	<code>PH4200_a01: CH3CHOHO2</code> is assumed to directly decompose into CH3CHO + HO2	PH4201_a01: COOHOO is not formed but directly dissociates into CO2 + HO2
J47405: KDEC TLBIPERO → 0.6 GLYOX + 0.4 MG- LYOX + HO2 + 0.2 C4MDIAL + 0.2 C5DICARB + 0.2 TLFUONE + 0.2 BZFUONE + 0.2 MALDIAL J47407: KDEC CRESO → 0.68 C5C0140H + 0.68 GLYOX + HO2 + 0.32 PTLQONE J47408a: KDEC CRESO → 0.68 C5C0140H + 0.68 GLYOX + HO2 + 0.32 PTLQONE	J47408b: KDEC NCRESO $\rightarrow$ C5CO14OH + GLYOX + NO2 J47409: Using J for 3-methyl-2-mitrophenol. J47412: KDEC TLEMUCO $\rightarrow$ 0.5 C3DIALO2 + 0.5	CO2H3CHO + 0.5 EPXC4DIAL + 0.5 MGLYOX + 0.5 HO2 J47417: Using J for 3-methyl-2-nitrophenol.	J47418: new cnannel J47419: Using J for 3-methyl-2-nitrophenol. J47420: new channel J47422: KDEC NPTLQO $\rightarrow$ C7CO4DB + NO2 J47423: KDEC PTLQO $\rightarrow$ C6CO2OHCO3	J47425: KDEC MNNCATECO $\rightarrow$ NC4MDCO2H + HCOCO2H + NO2	J47426: KDEC MNCATECO $\rightarrow$ NC4MDCO2H + HCOCO2H + HO2

#	labels	reaction	rate coefficient	reference
H10000f_a01	TrAa01Sc	$O_2 \rightarrow O_2(aq)$	k_exf(01,ind_02)	see general notes
H10000b_a01	TrAa01Sc	$O_2(aq) \rightarrow O_2$	k_exb(01,ind_02)	see general notes $*$
H10001f_a01	TrAa01MblScScm	$O_3 \rightarrow O_3(aq)$	$k_{exf}(01, ind_{03})$	see general notes [*]
H10001b_a01	TrAa01MblScScm	$O_3(aq) \rightarrow O_3$	k_exb(01,ind_03)	see general notes [*]
H21000f_a01	TrAa01Sc	$OH \rightarrow OH(aq)$	k_exf(01,ind_OH)	see general notes [*]
H21000b_a01	TrAa01Sc	$OH(aq) \rightarrow OH$	k_exb(01,ind_OH)	see general notes [*]
H21001f_a01	TrAa01Sc	$\mathrm{HO}_2 \to \mathrm{HO}_2(\mathrm{aq})$	k_exf(01,ind_H02)	see general notes [*]
H21001b_a01	TrAa01Sc	$\rm HO_2(aq) \rightarrow \rm HO_2$	k_exb(01,ind_H02)	see general notes
H21002f_a01	TrAa01MblScScm	$H_2O_2 \rightarrow H_2O_2(aq)$	k_exf(01,ind_H202)	see general notes [*]
H21002b_a01	TrAa01MblScScm	$H_2O_2(aq) \rightarrow H_2O_2$	k_exb(01,ind_H202)	see general notes [*]
H31000f_a01	TrAa01ScN	$\rm NO \rightarrow \rm NO(aq)$	k_exf(01,ind_NO)	see general notes [*]
H31000b_a01	TrAa01ScN	$NO(aq) \rightarrow NO$	k_exb(01,ind_NO)	see general notes [*]
H31001f_a01	TrAa01ScN	$NO_2 \rightarrow NO_2(aq)$	k_exf(01,ind_NO2)	see general notes [*]
H31001b_a01	TrAa01ScN	$NO_2(aq) \rightarrow NO_2$	k_exb(01,ind_NO2)	see general notes [*]
H31002f_a01	TrAa01ScN	$NO_3 \rightarrow NO_3(aq)$	k_exf(01,ind_NO3)	see general notes [*]
H31002b_a01	TrAa01ScN	$NO_3(aq) \rightarrow NO_3$	k_exb(01,ind_NO3)	see general notes [*]
H32000f_a01	TrAa01MblScScmN	$\rm NH_3 \rightarrow \rm NH_3(aq)$	k_exf(01,ind_NH3)	see general notes [*]
H32000b_a01	TrAa01MblScScmN	$\rm NH_3(aq) \rightarrow \rm NH_3$	k_exb(01,ind_NH3)	see general notes [*]
H32001_a01	TrAa01MblScScmN	$N_2O_5 \rightarrow HNO_3(aq) + HNO_3(aq)$	k_exf_N2O5(01)*C(ind_H2O_a01)	Behnke et al. (1994), Behnke et al. (1997)
H32002f_a01	TrAa01ScN	$HONO \rightarrow HONO(aq)$	k_exf(01,ind_HONO)	see general notes [*]
H32002b_a01	TrAa01ScN	$HONO(aq) \rightarrow HONO$	k_exb(01,ind_HONO)	see general notes [*]
$H32003f_a01$	TrAa01MblScScmN	$HNO_3 \rightarrow HNO_3(aq)$	k_exf(01,ind_HNO3)	see general notes [*]
H32003b_a01	TrAa01MblScScmN	$HNO_3(aq) \rightarrow HNO_3$	k_exb(01,ind_HNO3)	see general notes [*]
$H32004f_a01$	TrAa01ScN	$\text{HNO}_4 \rightarrow \text{HNO}_4(\text{aq})$	k_exf(01,ind_HNO4)	see general notes [*]
H32004b_a01	TrAa01ScN	$HNO_4(aq) \rightarrow HNO_4$	k_exb(01,ind_HNO4)	see general notes [*]
H41000f_a01	TrAa01MblScScm	$\mathrm{CO}_2  ightarrow \mathrm{CO}_2(\mathrm{aq})$	k_exf(01,ind_CO2)	see general notes [*]
H41000b_a01	TrAa01MblScScm	$\mathrm{CO}_2(\mathrm{aq}) \to \mathrm{CO}_2$	k_exb(01,ind_CO2)	see general notes [*]
$H41001f_a01$	TrAa01ScScm	$\rm HCHO \rightarrow \rm HCHO(aq)$	k_exf(01,ind_HCH0)	see general notes [*]
H41001b_a01	TrAa01ScScm	$\rm HCHO(aq) \rightarrow \rm HCHO$	k_exb(01,ind_HCHO)	see general notes [*]
$H41002f_a01$	TrAa01Sc	$CH_3O_2 \rightarrow CH_3OO(aq)$	k_exf(01,ind_CH302)	see general notes [*]
H41002b_a01	TrAa01Sc	$CH_3OO(aq) \rightarrow CH_3O_2$	k_exb(01,ind_CH302)	see general notes [*]
H41003f_a01	TrAa01ScScm	$\text{HCOOH} \rightarrow \text{HCOOH}(\text{aq})$	k_exf(01,ind_HCOOH)	see general notes [*]
U110025 -01	TrAa01ScScm	$HCOOH(aq) \rightarrow HCOOH$	k_exb(01,ind_HCOOH)	see general notes [*]

reference	see general notes [*]	see general notes [*]	see general notes [*]	see general notes [*]	see general notes [*]	see general notes [*]	see general notes [*]	see general notes [*]	see general notes [*]	see general notes [*]	see general notes [*]	see general notes [*]	see general notes [*]	see general notes [*]	see general notes [*]	see general notes [*]	see general notes [*]	see general notes [*]	see general notes [*]	see general notes [*]	see general notes [*]	see general notes [*]	see general notes [*]	see general notes [*]	see general notes [*]	see general notes [*]	see general notes [*]	see general notes [*]	see general notes [*]	see general notes [*]	see general notes [*]	see general notes [*]	see general notes [*]	see general notes [*]	see general notes [*]
rate coefficient	k_exf(01,ind_CH300H)	k_exb(01, ind_CH300H)	k_exf(01,ind_CH30H)	k_exb(01,ind_CH30H)	k_exf(01,ind_HOCH2OH)	k_exb(01,ind_HOCH2OH)	k_exf(01,ind_HOCH200H)	k_exb(01,ind_HOCH200H)	k_exf(01,ind_C0)	k_exb(01,ind_CO)	k_exf(01,ind_CH3C02H)	k_exb(01,ind_CH3C02H)	k_exf(01,ind_CH3CH0)	k_exb(01,ind_CH3CH0)	k_exf(01,ind_PAN)	k_exb(01, ind_PAN)	k_exf(01,ind_C2H50H)	k_exb(01,ind_C2H50H)	k_exf(01,ind_ETHGLY)	k_exb(01, ind_ETHGLY)	k_exf(01,ind_CH3CO3)	k_exb(01,ind_CH3CO3)	k_exf(01,ind_HOCH2CH0)	k_exb(01,ind_HOCH2CH0)	k_exf(01,ind_GLYOX)	k_exb(01, ind_GLYOX)	k_exf(01,ind_CH3CO3H)	k_exb(01,ind_CH3CO3H)	k_exf(01,ind_HOCH2CO3H)	k_exb(01,ind_HOCH2CO3H)	k_exf(01,ind_C2H500H)	k_exb(01, ind_C2H500H)	k_exf(01,ind_HOOCCOOH)	k_exb(01,ind_HOOCCOOH)	k_exf(01,ind_HOOCH2CO2H)
reaction	$CH_3OOH \rightarrow CH_3OOH(aq)$	$CH_3OOH(aq) \rightarrow CH_3OOH$	$CH_3OH \rightarrow CH_3OH(aq)$	$CH_3OH(aq) \rightarrow CH_3OH$	$HOCH_2OH \rightarrow HOCH_2OH(aq)$	$HOCH_2OH(aq) \rightarrow HOCH_2OH$	$HOCH_2OOH \rightarrow HOCH_2OOH(aq)$	$HOCH_2OOH(aq) \rightarrow HOCH_2OOH$	$\rm CO \rightarrow \rm CO(aq)$	$\mathrm{CO(aq)} \rightarrow \mathrm{CO}$	$CH_3COOH \rightarrow CH_3COOH(aq)$	$CH_3COOH(aq) \rightarrow CH_3COOH$	$CH_3CHO \rightarrow CH_3CHO(aq)$	$CH_3CHO(aq) \rightarrow CH_3CHO$	$\text{PAN} \rightarrow \text{PAN}(\text{aq})$	$\mathrm{PAN}(\mathrm{aq})  ightarrow \mathrm{PAN}$	$C_2H_5OH \rightarrow CH_3CH_2OH(aq)$	$CH_3CH_2OH(aq) \rightarrow C_2H_5OH$	$ETHGLY \rightarrow ETHGLY(aq)$	$ETHGLY(aq) \rightarrow ETHGLY$	$CH_3C(0)00 \rightarrow CH_3C000(aq)$	$CH_3COOO(aq) \rightarrow CH_3C(0)OO$	$HOCH_2CHO \rightarrow CH_2OHCHO(aq)$	$CH_2OHCHO(aq) \rightarrow HOCH_2CHO$	$\text{GLYOX} \to \text{GLYOX}(\text{aq})$	$\text{GLYOX}(\text{aq}) \to \text{GLYOX}$	$CH_3C(0)OOH \rightarrow CH_3C(0)OOH(aq)$	$CH_3C(0)OOH(aq) \rightarrow CH_3C(0)OOH$	$\mathrm{HOCH}_{2}\mathrm{CO}_{3}\mathrm{H} \rightarrow \mathrm{HOCH}_{2}\mathrm{CO}_{3}\mathrm{H}(\mathrm{aq})$	$HOCH_2CO_3H(aq) \rightarrow HOCH_2CO_3H$	$C_2H_5OOH \rightarrow C2H5OOH(aq)$	$C2H5OOH(aq) \rightarrow C_2H_5OOH$	$HOOCCOOH \rightarrow HOOCCOOH(aq)$	$HOOCCOOH(aq) \rightarrow HOOCCOOH$	$\rm HOOCH2CO2H \rightarrow \rm HOOCH2CO2H(aq)$
labels	TrAa01ScScm	TrAa01ScScm	TrAa01Sc	TrAa01Sc	TrAa01	TrAa01	TrAa01	TrAa01	TrAa01	TrAa01	TrAa01ScScmC	TrAa01ScScmC	TrAa01ScC	TrAa01ScC	TrAa01ScCN	TrAa01ScCN	TrAa01C	TrAa01C	TrAa01C	TrAa01C	TrAa01C	TrAa01C	TrAa01C	TrAa01C	TrAa01C	TrAa01C	TrAa01C	TrAa01C	TrAa01C	TrAa01C	TrAa01C	TrAa01C	TrAa01C	TrAa01C	TrAa01C
#	H41004f_a01	H41004b_a01	H41005f_a01	H41005b_a01	H41006f_a01	H41006b_a01	H41007f_a01	H41007b_a01	H41008f_a01	H41008b_a01	H42000f_a01	H42000b_a01	H42001f_a01	H42001b_a01	H42002f_a01	H42002b_a01	H42003f_a01	H42003b_a01	H42004f_a01	H42004b_a01	H42006f_a01	H42006b_a01	H42007f_a01	H42007b_a01	H42008f_a01	H42008b_a01	H42009f_a01	H42009b_a01	H42010f_a01	H42010b_a01	H42011f_a01	H42011b_a01	H42012f_a01	H42012b_a01	H42013f_a01

) uptake
("heterogenous")
irreversible
equilibria and
(Henry's law)
Reversible
Table 3:

#	labels	reaction	rate coefficient	reference
H42013b_a01	TrAa01C	$HOOCH2CO2H(aq) \rightarrow HOOCH2CO2H$	k_exb(01,ind_HOOCH2CO2H)	see general notes [*]
H42014f_a01	TrAa01C	$\mathrm{HOCH}_2\mathrm{CO}_2\mathrm{H} \rightarrow \mathrm{HOCH}_2\mathrm{CO}_2\mathrm{H}(\mathrm{aq})$	k_exf(01,ind_HOCH2CO2H)	see general notes [*]
H42014b_a01	TrAa01C	$HOCH_2CO_2H(aq) \rightarrow HOCH_2CO_2H$	k_exb(01,ind_HOCH2CO2H)	see general notes [*]
H42015f_a01	TrAa01C	$HCOCO_2H \rightarrow CHOCOOH(aq)$	k_exf(01,ind_HCOCO2H)	see general notes [*]
H42015b_a01	TrAa01C	$CHOCOOH(aq) \rightarrow HCOCO_2H$	k_exb(01,ind_HCOCO2H)	see general notes [*]
H42017f_a01	TrAa01CN	$C_2H_5ONO_2 \rightarrow C_2H_5ONO_2(aq)$	k_exf(01,ind_C2H5NO3)	see general notes [*]
H42017b_a01	TrAa01CN	$C_2H_5ONO_2(aq) \rightarrow C_2H_5ONO_2$	k_exb(01,ind_C2H5NO3)	see general notes [*]
H42018f_a01	TrAa01CN	$\rm CH_3CN \rightarrow \rm CH_3CN(aq)$	k_exf(01,ind_CH3CN)	see general notes [*]
H42018b_a01	TrAa01CN	$CH_3CN(aq) \rightarrow CH_3CN$	k_exb(01,ind_CH3CN)	see general notes [*]
H42019f_a01	TrAa01C	$HOCH_2CHOHOH \rightarrow CH_2OHCHOHOH(aq)$	k_exf(01,ind_HOCH2CH0H0H)	see general notes [*]
H42019b_a01	TrAa01C	$CH_2OHCHOHOH(aq) \rightarrow HOCH_2CHOHOH$	k_exb(01,ind_HOCH2CH0H0H)	see general notes [*]
H42020f_a01	TrAa01C	$CH_3CHOHOH \rightarrow CH_3CHOHOH(aq)$	k_exf(01,ind_CH3CH0H0H)	see general notes [*]
H42020b_a01	TrAa01C	$CH_3CHOHOH(aq) \rightarrow CH_3CHOHOH$	k_exb(01,ind_CH3CH0H0H)	see general notes [*]
$H42021f_a01$	TrAa01C	$CHOHOHCOOH \rightarrow CHOOHOHCOOH(aq)$	k_exf(01,ind_CHOHOHCOOH)	see general notes [*]
H42021b_a01	TrAa01C	$CHOOHOHCOOH(aq) \rightarrow CHOHOHCOOH$	k_exb(01,ind_CHOHOHCOOH)	see general notes [*]
H42022f_a01	TrAa01C	CHOHOHCHOHOH CHOHOHCHOHOH( $aq$ ) $\rightarrow$	k_exf(01,ind_CHOHOHCHOHOH)	see general notes [*]
H42022b_a01	TrAa01C	Снононснонон(аq) → снононснонон	k_exb(01,ind_CHOHOHCHOHOH)	see general notes*
H42023f_a01	TrAa01C	$\text{HOOCH2CHO} \rightarrow \text{CH}_2\text{OOHCHO}(\text{aq})$	k_exf(01,ind_HOOCH2CH0)	see general notes [*]
H42023b_a01	TrAa01C	$CH_2OOHCHO(aq) \rightarrow HOOCH2CHO$	k_exb(01,ind_HOOCH2CHO)	see general notes [*]
H42024f_a01	TrAa01C	$CHOCHOHOH \rightarrow CHOCHOHOH(aq)$	k_exf(01,ind_CHOCHOHOH)	see general notes [*]
H42024b_a01	TrAa01C	$CHOCHOHOH(aq) \rightarrow CHOCHOHOH$	k_exb(01,ind_CHOCHOHOH)	see general notes [*]
H42025f_a01	TrAa01C	$HOOCH_2CHOHOH \rightarrow HOOCH_2CHOHOH(aq)$	k_exf(01,ind_HOOCH2CHOHOH)	see general notes [*]
H42025b_a01	TrAa01C	$HOOCH_2CHOHOH(aq) \rightarrow HOOCH_2CHOHOH$	k_exb(01,ind_HOOCH2CHOHOH)	see general notes*
H42026f_a01	TrAa01C	$CH2CO \rightarrow CH2CO(aq)$	k_exf(01,ind_CH2CO)	see general notes [*]
H42026b_a01	TrAa01C	$CH2CO(aq) \rightarrow CH2CO$	k_exb(01,ind_CH2CO)	see general notes [*]
H42027f_a01	TrAa01C	$CH3CHOHOOH \rightarrow CH3CHOHOOH(aq)$	k_exf(01,ind_CH3CH0H00H)	see general notes *
H42027b_a01	TrAa01C	$CH3CHOHOOH(aq) \rightarrow CH3CHOHOOH$	k_exb(01,ind_CH3CH0H00H)	see general notes [*]
H42028f_a01	TrAa01CN	$ETHOHNO3 \rightarrow ETHOHNO3(aq)$	k_exf(01,ind_ETHOHNO3)	see general notes [*]
H42028b_a01	TrAa01CN	$ETHOHNO3(aq) \rightarrow ETHOHNO3$	k_exb(01,ind_ETHOHNO3)	see general notes [*]
H42029f_a01	TrAa01C	$\rm HCOCO_3H \rightarrow \rm HCOCO_3H(aq)$	k_exf(01,ind_HCOCO3H)	see general notes [*]
H42029b a01	TrAa01C	$HCOCO_3H(aq) \rightarrow HCOCO_3H$	k_exb(01,ind_HCOCO3H)	see general notes [*]

reference	see general notes *	see general notes [*]	see general notes [*]	see general notes [*]	see general notes [*]	see general notes [*]	see general notes [*]	see general notes [*]	see general notes [*]	see general notes *	see general notes *	see general notes *	see general notes *	see general notes [*]	see general notes [*]	see general notes [*]	see general notes [*]	see general notes [*]	see general notes [*]	see general notes *	see general notes *	see general notes *	see general notes *	see general notes *	see general notes *	see general notes *	see general notes *	see general notes [*]	see general notes [*]	see general notes [*]	see general notes [*]	see general notes [*]	see general notes [*]	see general notes [*]
rate coefficient	k_exf(01,ind_HOOCH2CO3H)	k_exb(01,ind_HOOCH2CO3H)	k_exf(01,ind_HYETH02H)	k_exb(01,ind_HYETH02H)	k_exf(01,ind_PHAN)	k_exb(01,ind_PHAN)	k_exf(01,ind_CH3C0CH3)	k_exb(01,ind_CH3C0CH3)	k_exf(01,ind_MGLYOX)	k_exb(01,ind_MGLYOX)	k_exf(01,ind_CH3COCO2H)	k_exb(01,ind_CH3COCO2H)	k_exf(01,ind_CH3COCH0H0H)	k_exb(01,ind_CH3COCH0H0H)	k_exf(01,ind_IPROPOL)	k_exb(01,ind_IPROPOL)	k_exf(01,ind_HYPERACET)	k_exb(01,ind_HYPERACET)	k_exf(01,ind_IC3H700H)	k_exb(01,ind_IC3H700H)	k_exf(01,ind_ALCOCH200H)	k_exb(01, ind_ALCOCH2OOH)	k_exf(01,ind_C320H13C0)	k_exb(01, ind_C320H13C0)	k_exf(01, ind_C33C0)	k_exb(01, ind_C33C0)	k_exf(01,ind_C3DIALOOH)	k_exb(01,ind_C3DIALOOH)	k_exf(01,ind_C3PAN1)	k_exb(01,ind_C3PAN1)	k_exf(01,ind_C3PAN2)	k_exb(01,ind_C3PAN2)	k_exf(01,ind_CH3CHCO)	k_exb(01,ind_CH3CHCO)
reaction	$HOOCH2CO3H \rightarrow HOOCH2CO3H(aq)$	$HOOCH2CO3H(aq) \rightarrow HOOCH2CO3H$	$HYETHO2H \rightarrow HYETHO2H(aq)$	$HYETHO2H(aq) \rightarrow HYETHO2H$	$\mathrm{PHAN}  ightarrow \mathrm{PHAN}(\mathrm{aq})$	$\mathrm{PHAN}(\mathrm{aq})  ightarrow \mathrm{PHAN}$	$CH_3COCH_3 \rightarrow CH_3COCH_3(aq)$	$CH_3COCH_3(aq) \rightarrow CH_3COCH_3$	$MGLYOX \rightarrow CH_3C(O)CHO(aq)$	$CH_3C(O)CHO(aq) \rightarrow MGLYOX$	$CH_3COCO_2H \rightarrow CH_3COCOOH(aq)$	$CH_3COCOOH(aq) \rightarrow CH_3COCO_2H$	$CH_3COCHOHOH \rightarrow CH_3COCHOHOH(aq)$	$CH_3COCHOHOH(aq) \rightarrow CH_3COCHOHOH$	IPROPOL $\rightarrow$ IPROPOL(aq)	$IPROPOL(aq) \rightarrow IPROPOL$	$CH_3COCH_2O_2H \rightarrow CH_3COCH_2O_2H(aq)$	$\sim$		$iC_3H_7OOH(aq) \rightarrow iC_3H_7OOH$	$HCOCOCH_2OOH \rightarrow HCOCOCH_2OOH(aq)$	$HCOCOCH_2OOH(aq) \rightarrow HCOCOCH_2OOH$	$C32OH13CO \rightarrow C32OH13CO(aq)$	$C32OH13CO(aq) \rightarrow C32OH13CO$	$HCOCOCHO \rightarrow HCOCOCHO(aq)$	$HCOCOCHO(aq) \rightarrow HCOCOCHO$	$C3DIALOOH \rightarrow C3DIALOOH(aq)$	$C3DIALOOH(aq) \rightarrow C3DIALOOH$	$C_3PAN1 \rightarrow C_3PAN1(aq)$		$\mathrm{C_3PAN2}  ightarrow \mathrm{C_3PAN2(aq)}$	$\mathrm{C_3PAN2(aq)}  ightarrow \mathrm{C_3PAN2}$	$CH3CHCO \rightarrow CH3CHCO(aq)$	$CH3CHCO(aq) \rightarrow CH3CHCO$
labels	TrAa01C	TrAa01C	TrAa01C	TrAa01C	TrAa01CN	TrAa01CN	TrAa01ScC	TrAa01ScC	TrAa01C	TrAa01C	TrAa01C	TrAa01C	TrAa01C	TrAa01C	TrAa01C	TrAa01C	TrAa01C	TrAa01C	TrAa01C	TrAa01C	TrAa01C	TrAa01C	TrAa01C	TrAa01C	TrAa01C	TrAa01C	TrAa01C	TrAa01C	TrAa01CN	TrAa01CN	TrAa01CN	TrAa01CN	TrAa01C	TrAa01C
#	H42030f_a01	H42030b_a01	H42031f_a01	H42031b_a01	H42032f_a01	H42032b_a01	H43000f_a01	H43000b_a01	H43001f_a01	H43001b_a01	H43002f_a01	H43002b_a01	H43003f_a01	H43003b_a01	H43005f_a01	H43005b_a01	H43006f_a01	H43006b_a01	H43007f_a01	H43007b_a01	H43008f_a01	H43008b_a01	H43009f_a01	H43009b_a01	H43010f_a01	H43010b_a01	H43011f_a01	H43011b_a01	H43012f_a01	H43012b_a01	H43013f_a01	H43013b_a01	H43014f_a01	H43014b_a01

#	labels	reaction	rate coefficient	reference
H43015f_a01	TrAa01CN	$\begin{array}{c} CH_3COCH_2OONO_2 \\ CH_3COCH_2OONO_2(aq) \end{array} \rightarrow$	k_exf(01,ind_CH3COCH2O2NO2)	see general notes [*]
H43015b_a01	TrAa01CN	$\begin{array}{c} CH_3 COCH_2 OONO_2(aq) \\ CH_3 COCH_2 OONO_2 \end{array} \rightarrow$	k_exb(01,ind_CH3COCH2O2NO2)	see general notes*
H43016f_a01	TrAa01C	$CH_3COCO_3H \rightarrow CH_3COCO_3H(aq)$	k_exf(01,ind_CH3C0C03H)	see general notes [*]
H43016b_a01	TrAa01C	$\rm CH_3COCO_3H(aq) \rightarrow CH_3COCO_3H$	k_exb(01,ind_CH3COCO3H)	see general notes [*]
H43017f_a01	TrAa01C	$\text{HCOCH2CHO} \rightarrow \text{HCOCH2CHO}(\text{aq})$	k_exf(01,ind_HCOCH2CH0)	see general notes [*]
H43017b_a01	TrAa01C	$\text{HCOCH2CHO}(\text{aq}) \rightarrow \text{HCOCH2CHO}$	k_exb(01,ind_HCOCH2CHO)	see general notes [*]
H43018f_a01	TrAa01C	$\text{HCOCH2CO2H} \rightarrow \text{HCOCH2CO2H}(aq)$	k_exf(01,ind_HCOCH2CO2H)	see general notes [*]
H43018b_a01	TrAa01C	$\text{HCOCH2CO2H}(\text{aq}) \rightarrow \text{HCOCH2CO2H}$	k_exb(01,ind_HCOCH2CO2H)	see general notes [*]
H43019f_a01	TrAa01C	$\text{HCOCH2CO3H} \rightarrow \text{HCOCH2CO3H}(aq)$	k_exf(01,ind_HCOCH2CO3H)	see general notes [*]
H43019b_a01	TrAa01C	$\text{HCOCH2CO3H}(\text{aq}) \rightarrow \text{HCOCH2CO3H}$	k_exb(01,ind_HCOCH2CO3H)	see general notes [*]
H43020f_a01	TrAa01C	$HCOCOCH_2OOH \rightarrow HCOCOCH_2OOH(aq)$	k_exf(01,ind_HCOCOCH200H)	see general notes [*]
H43020b_a01	TrAa01C	$\text{HCOCOCH}_2\text{OOH}(\text{aq}) \rightarrow \text{HCOCOCH}_2\text{OOH}$	k_exb(01,ind_HCOCOCH200H)	see general notes [*]
H43021f_a01	TrAa01C	$\text{HCOCOHCO3H} \rightarrow \text{HCOCOHCO3H}(\text{aq})$	k_exf(01,ind_HCOCOHCO3H)	see general notes [*]
H43021b_a01	TrAa01C	$HCOCOHCO3H(aq) \rightarrow HCOCOHCO3H$	k_exb(01,ind_HCOCOHCO3H)	see general notes [*]
H43022f_a01	TrAa01CN	$HCOCOHPAN \rightarrow HCOCOHPAN(aq)$	k_exf(01,ind_HCOCOHPAN)	see general notes [*]
H43022b_a01	TrAa01CN	$\text{HCOCOHPAN}(\text{aq}) \rightarrow \text{HCOCOHPAN}$	k_exb(01,ind_HCOCOHPAN)	see general notes [*]
H43023f_a01	TrAa01C	$HOC2H4CO2H \rightarrow HOC2H4CO2H(aq)$	k_exf(01,ind_HOC2H4CO2H)	see general notes [*]
H43023b_a01	TrAa01C	$HOC2H4CO2H(aq) \rightarrow HOC2H4CO2H$	k_exb(01,ind_HOC2H4CO2H)	see general notes [*]
H43024f_a01	TrAa01C	$\rm HOC2H4CO3H \rightarrow \rm HOC2H4CO3H(aq)$	k_exf(01,ind_HOC2H4CO3H)	see general notes *
H43024b_a01	TrAa01C	$HOC2H4CO3H(aq) \rightarrow HOC2H4CO3H$	k_exb(01,ind_HOC2H4CO3H)	see general notes [*]
H43025f_a01	TrAa01C	$HOCH2COCH2OOH \rightarrow HOCH2COCH2OOH(aq)$	k_exf(01,ind_HOCH2COCH2OOH)	see general notes [*]
H43025b_a01	TrAa01C	$\begin{array}{l} \text{HOCH2COCH2OOH}(\text{aq}) \\ \text{HOCH2COCH2OOH} \end{array} \rightarrow$	k_exb(01,ind_HOCH2COCH2OOH)	see general notes [*]
H43026f_a01	TrAa01C	$HOCH2COCHO \rightarrow HOCH2COCHO(aq)$	k_exf(01,ind_HOCH2COCHO)	see general notes [*]
H43026b_a01	TrAa01C	$HOCH2COCHO(aq) \rightarrow HOCH2COCHO$	k_exb(01,ind_HOCH2COCHO)	see general notes [*]
H43027f_a01	TrAa01C	$\rm HYPROPO2H \rightarrow \rm HYPROPO2H(aq)$	k_exf(01,ind_HYPROP02H)	see general notes *
H43027b_a01	TrAa01C	$HYPROPO2H(aq) \rightarrow HYPROPO2H$	k_exb(01,ind_HYPROPO2H)	see general notes [*]
H43028f_a01	TrAa01C	METACETHO $\rightarrow$ METACETHO(aq)	k_exf(01,ind_METACETH0)	see general notes [*]
H43028b_a01	TrAa01C	$METACETHO(aq) \rightarrow METACETHO$	k_exb(01,ind_METACETHO)	see general notes [*]
H43029f_a01	TrAa01CN	$NOA \rightarrow NOA(aq)$	k_exf(01,ind_NOA)	see general notes [*]
H43029b_a01	TrAa01CN	$NOA(aq) \rightarrow NOA$	k_exb(01,ind_NOA)	see general notes [*]
H43030f_a01	TrAa01CN	$PR202HNO3 \rightarrow PR202HNO3(aa)$	k_exf(01,ind_PR202HN03)	see general notes [*]

reference	see general notes [*]	see general notes [*]	see general notes [*]	see general notes [*]	see general notes [*]	see general notes [*]	see general notes [*]	see general notes [*]	see general notes [*]	see general notes [*]	see general notes [*]	see general notes [*]	see general notes [*]	see general notes *		see general notes [*]	see general notes [*]	see general notes [*]	see general notes [*]	see general notes [*]	see general notes [*]	see general notes [*]	see general notes [*]	see general notes [*]	see general notes [*]	see general notes [*]	see general notes [*]	see general notes [*]	see general notes [*]	see general notes [*]	see general notes [*]	see general notes [*]	see general notes [*]	see general notes [*]
rate coefficient	k_exb(01,ind_PR202HN03)	k_exf(01,ind_PROPOLNO3)	k_exb(01,ind_PROPOLNO3)	k_exf(01,ind_ACETOL)	k_exb(01, ind_ACETOL)	k_exf(01,ind_MACR)	k_exb(01, ind_MACR)	k_exf(01,ind_MVK)	k_exb(01,ind_MVK)	k_exf(01,ind_BIACET02)	k_exb(01,ind_BIACET02)	k_exf(01,ind_BIACETOH)	k_exb(01, ind_BIACETOH)	k_exf(01,ind_BIACETOOH)		k_exb(01, ind_BIACETOOH)	k exf(01.ind BUT20L0)	k_exb(01, ind_BUT20L0)	k_exf(01,ind_BUT20L00H)	k_exb(01,ind_BUT20L00H)	k_exf(01,ind_BZFUCD)	k_exb(01, ind_BZFUCO)	k_exf(01,ind_BZFU00H)	k_exb(01,ind_BZFU00H)	k_exf(01, ind_C312C0C03H)	k_exb(01, ind_C312C0C03H)	k_exf(01,ind_C312C0PAN)	k_exb(01, ind_C312C0PAN)	k_exf(01,ind_C413C000H)	k_exb(01, ind_C413C000H)	k_exf(01,ind_C4400H)	k_exb(01, ind_C4400H)	k_exf(01,ind_C4C0DIAL)	k_exb(01, ind_C4C0DIAL)
reaction	$PR2O2HNO3(aq) \rightarrow PR2O2HNO3$	$PROPOLNO3 \rightarrow PROPOLNO3(aq)$		$CH_3COCH_2OH \rightarrow CH_3COCH_2OH(aq)$	$CH_3COCH_2OH(aq) \rightarrow CH_3COCH_2OH$	$MACR \rightarrow MACR(aq)$	$MACR(aq) \rightarrow MACR$	$\mathrm{MVK}  ightarrow \mathrm{MVK}(\mathrm{aq})$	$MVK(aq) \rightarrow MVK$		$CH_3COCOCH_2O_2(aq) \rightarrow CH_3COCOCH_2O_2$	$BIACETOH \rightarrow BIACETOH(aq)$	$BIACETOH(aq) \rightarrow BIACETOH$	$CH_3COCOCH_2OOH \rightarrow$	$ m CH_3COCOCH_2OOH(aq)$	CH ₃ COCOCH ₂ OOH(aq) → CH ₅ COCOCH ₅ OOH	$BUT2OLO \rightarrow BUT2OLO(aq)$	$BUT2OLO(aq) \rightarrow BUT2OLO$	$BUT2OLOOH \rightarrow BUT2OLOOH(aq)$	$BUT2OLOOH(aq) \rightarrow BUT2OLOOH$	$BZFUCO \rightarrow BZFUCO(aq)$	$BZFUCO(aq) \rightarrow BZFUCO$	$BZFUOOH \rightarrow BZFUOOH(aq)$			3H	$C312COPAN \rightarrow C312COPAN(aq)$	$C312COPAN(aq) \rightarrow C312COPAN$	$C413COOOH \rightarrow C413COOOH(aq)$	$C413COOOH(aq) \rightarrow C413COOOH$	$C4400H \rightarrow C4400H(aq)$	$C4400H(aq) \rightarrow C4400H$	$C4CODIAL \rightarrow C4CODIAL(aq)$	$C4CODIAL(aq) \rightarrow C4CODIAL$
labels	TrAa01CN	TrAa01CN	TrAa01CN	TrAa01C	TrAa01C	TrAa01C	TrAa01C	TrAa01C	TrAa01C	TrAa01C	TrAa01C	TrAa01C	TrAa01C	TrAa01C		TrAa01C	TrAa01C	TrAa01C	TrAa01C	TrAa01C	TrAa01C	TrAa01C	TrAa01C	TrAa01C	TrAa01C	TrAa01C	TrAa01CN	TrAa01CN	TrAa01C	TrAa01C	TrAa01C	TrAa01C	TrAa01C	TrAa01C
#	H43030b_a01	H43031f_a01	H43031b_a01	H43032f_a01	H43032b_a01	H44000f_a01	H44000b_a01	H44001f_a01	H44001b_a01	H44002f_a01	H44002b_a01	H44003f_a01	H44003b_a01	H44004f_a01		H44004b_a01	H44005f a01	H44005b_a01	H44006f_a01	H44006b_a01	H44007f_a01	H44007b_a01	H44008f_a01	H44008b_a01	H44009f_a01	H44009b_a01	H44010f_a01	H44010b_a01	H44011f_a01	H44011b_a01	H44012f_a01	H44012b_a01	H44013f_a01	H44013b_a01

#	labels	reaction	rate coefficient	reference
H44014f_a01	TrAa01CN	$C4PAN5 \rightarrow C4PAN5(aq)$	k_exf(01,ind_C4PAN5)	see general notes [*]
H44014b_a01	TrAa01CN	$C4PAN5(aq) \rightarrow C4PAN5$	k_exb(01,ind_C4PAN5)	see general notes [*]
H44015f_a01	TrAa01C	$CH_3COCHCO \rightarrow CH_3COCHCO(aq)$	k_exf(01,ind_CH3COCHCO)	see general notes [*]
H44015b_a01	TrAa01C	$CH_3COCHCO(aq) \rightarrow CH_3COCHCO$	k_exb(01, ind_CH3COCHCO)	see general notes [*]
H44016f_a01	TrAa01C	$CH3COCOCO2H \rightarrow CH3COCOCO2H(aq)$	k_exf(01,ind_CH3COCOCO2H)	see general notes [*]
H44016b_a01	TrAa01C	$CH3COCOCO2H(aq) \rightarrow CH3COCOCO2H$	k_exb(01,ind_CH3COCOCO2H)	see general notes [*]
H44017f_a01	TrAa01C	$CH_{3}COOHCHCHO \rightarrow CH_{3}COOHCHCHO(aq) \rightarrow CH_{3}COOHCHCHO(aq)$	k_exf(01,ind_CH3COOHCHCHO)	see general notes [*]
H44017b_a01	TrAa01C	$CH_{3}COOHCHCHO(aq) \rightarrow CH_{3}COOHCHCHO$	k_exb(01,ind_CH3COOHCHCHO)	see general notes [*]
H44018f_a01	TrAa01C	$\rm CHOC3COO2 \rightarrow \rm CHOC3COO2(aq)$	k_exf(01,ind_CH0C3C002)	see general notes [*]
H44018b_a01	TrAa01C	$CHOC3COO2(aq) \rightarrow CHOC3COO2$	k_exb(01,ind_CHOC3COO2)	see general notes [*]
H44019f_a01	TrAa01C	$CO14O3CHO \rightarrow CO14O3CHO(aq)$	$k_{exf}(01, ind_{CO14O3CHO})$	see general notes $*$
H44019b_a01	TrAa01C	$CO14O3CHO(aq) \rightarrow CO14O3CHO$	k_exb(01,ind_CO14O3CHO)	see general notes [*]
H44020f_a01	TrAa01C	$CO14O3CO2H \rightarrow CO14O3CO2H(aq)$	k_exf(01,ind_C01403C02H)	see general notes [*]
H44020b_a01	TrAa01C	$CO14O3CO2H(aq) \rightarrow CO14O3CO2H$	k_exb(01,ind_C01403C02H)	see general notes [*]
H44021f_a01	TrAa01C	$CH_3COCOCHO \rightarrow CH_3COCOCHO(aq)$	k_exf(01,ind_CO23C3CHO)	see general notes $*$
H44021b_a01	TrAa01C	$CH_3COCOCHO(aq) \rightarrow CH_3COCOCHO$	k_exb(01,ind_CO23C3CHO)	see general notes [*]
$H44022f_a01$	TrAa01C	$CO2C3CHO \rightarrow CO2C3CHO(aq)$	k_exf(01,ind_CO2C3CHO)	see general notes [*]
H44022b_a01	TrAa01C	$CO2C3CHO(aq) \rightarrow CO2C3CHO$	k_exb(01,ind_CO2C3CHO)	see general notes [*]
H44023f_a01	TrAa01C	$CO2C4DIAL \rightarrow CO2C4DIAL(aq)$	k_exf(01,ind_CO2C4DIAL)	see general notes $*$
H44023b_a01	TrAa01C	$CO2C4DIAL(aq) \rightarrow CO2C4DIAL$	k_exb(01,ind_CO2C4DIAL)	see general notes [*]
H44024f_a01	TrAa01C	$\rm CO2H3CHO \rightarrow CO2H3CHO(aq)$	k_exf(01,ind_C02H3CH0)	see general notes [*]
H44024b_a01	TrAa01C	$CO2H3CHO(aq) \rightarrow CO2H3CHO$	k_exb(01,ind_CO2H3CHO)	see general notes [*]
H44025f_a01	TrAa01C	$CO2H3CO2H \rightarrow CO2H3CO2H(aq)$	k_exf(01,ind_C02H3C02H)	see general notes $*$
H44025b_a01	TrAa01C	$CO2H3CO2H(aq) \rightarrow CO2H3CO2H$	k_exb(01,ind_CO2H3CO2H)	see general notes [*]
H44026f_a01	TrAa01C	$\rm CO2H3CO3H \rightarrow \rm CO2H3CO3H(aq)$	k_exf(01,ind_C02H3C03H)	see general notes $*$
H44026b_a01	TrAa01C	$CO2H3CO3H(aq) \rightarrow CO2H3CO3H$	k_exb(01,ind_CO2H3CO3H)	see general notes [*]
H44027f_a01	TrAa01C	$EPXC4DIAL \rightarrow EPXC4DIAL(aq)$	k_exf(01,ind_EPXC4DIAL)	see general notes $*$
H44027b_a01	TrAa01C	$EPXC4DIAL(aq) \rightarrow EPXC4DIAL$	k_exb(01,ind_EPXC4DIAL)	see general notes [*]
H44028f_a01	TrAa01C	$EPXDLCO2H \rightarrow EPXDLCO2H(aq)$	k_exf(01,ind_EPXDLC02H)	see general notes [*]
H44028b_a01	TrAa01C	$EPXDLCO2H(aq) \rightarrow EPXDLCO2H$	k_exb(01,ind_EPXDLC02H)	see general notes [*]
H44029f_a01	TrAa01C	$EPXDLCO3H \rightarrow EPXDLCO3H(aq)$	k_exf(01,ind_EPXDLCO3H)	see general notes $*$
H44029h =01	TrAa01C	$EPXDLCO3H(aq) \rightarrow EPXDLCO3H$	k exb(01.ind EPXDLCO3H)	see general notes*

		HCOCCH3CHOOH		see general notes*
		HCOCCH ₃ CHOOH(aq)	→ κ_ехι (∪ι, ιπα_πουοοιαγ)	
			→ k_exb(01, ind_HCOCCH3CHOOH)	see general notes [*]
		$HCOCCH_3CO \rightarrow HCOCCH_3CO(aq)$	k_exf(01, ind_HCOCCH3CO)	see general notes [*]
		$HCOCCH_3CO(aq) \rightarrow HCOCCH_3CO$	k_exb(01, ind_HCOCCH3CO)	see general notes [*]
		$HMAC \rightarrow HMAC(aq)$	k_exf(01,ind_HMAC)	see general notes *
		$HMAC(aq) \rightarrow HMAC$	k_exb(01,ind_HMAC)	see general notes *
		$HO12CO3C4 \rightarrow HO12CO3C4(aq)$	k_exf(01,ind_H012C03C4)	see general notes *
		$HO12CO3C4(aq) \rightarrow HO12CO3C4$	k_exb(01, ind_H012C03C4)	see general notes *
		$HOCOC4DIAL \rightarrow HOCOC4DIAL(aq)$	k_exf(01,ind_HOCOC4DIAL)	see general notes *
		$HOCOC4DIAL(aq) \rightarrow HOCOC4DIAL$	k_exb(01,ind_HOCOC4DIAL)	see general notes [*]
		$HVMK \rightarrow HVMK(aq)$	k_exf(01,ind_HVMK)	see general notes *
			k_exb(01,ind_HVMK)	see general notes *
H44036f_a01 TrAa01C			k_exf(01,ind_IBUTALOH)	see general notes *
	-		k_exb(01,ind_IBUTALOH)	see general notes *
L ·		$IBUTDIAL \rightarrow IBUTDIAL(aq)$	k_exf(01,ind_IBUTDIAL)	see general notes *
		$IBUTDIAL(aq) \rightarrow IBUTDIAL$	k_exb(01, ind_IBUTDIAL)	see general notes [*]
Γ.		$IBUTOLBOOH \rightarrow IBUTOLBOOH(aq)$	k_exf(01,ind_IBUT0LB00H)	see general notes *
		$IBUTOLBOOH(aq) \rightarrow IBUTOLBOOH$	k_exb(01,ind_IBUT0LB00H)	see general notes *
		$IPRHOCO2H \rightarrow IPRHOCO2H(aq)$	k_exf(01,ind_IPRH0C02H)	see general notes *
L		$IPRHOCO2H(aq) \rightarrow IPRHOCO2H$	k_exb(01,ind_IPRH0C02H)	see general notes *
		$IPRHOCO3H \rightarrow IPRHOCO3H(aq)$	k_exf(01,ind_IPRH0C03H)	see general notes *
L ·		$IPRHOCO3H(aq) \rightarrow IPRHOCO3H$	k_exb(01,ind_IPRH0C03H)	see general notes *
		LBUT1ENOOH $\rightarrow$ LBUT1ENOOH(aq)	k_exf(01,ind_LBUT1ENOOH)	see general notes *
	_	$LBUT1ENOOH(aq) \rightarrow LBUT1ENOOH$	k_exb(01,ind_LBUT1ENOOH)	see general notes *
L ·		$LHMVKABOOH \rightarrow LHMVKABOOH(aq)$	k_exf(01,ind_LHMVKABOOH)	see general notes *
			k_exb(01,ind_LHMVKABOOH)	see general notes *
Ľ. ·			k_exf(01,ind_LMEKOOH)	see general notes *
Ľ. ·		$LMEKOOH(aq) \rightarrow LMEKOOH$	k_exb(01,ind_LMEKOOH)	see general notes *
Γ.		$MACO2H \rightarrow MACO2H(aq)$	k_exf(01,ind_MACD2H)	see general notes *
Γ.		$MACO2H(aq) \rightarrow MACO2H$	k_exb(01,ind_MACD2H)	see general notes *
		$MACO3H \rightarrow MACO3H(aq)$	k_exf(01,ind_MACO3H)	see general notes *
H44045b_a01 TrAa01C		a	k_exb(01,ind_MACO3H)	see general notes *
H44046f_a01 TrAa01C		$MACROH \rightarrow MACROH(aq)$	k_exf(01,ind_MACROH)	see general notes [*]

#         Iabel         reaction         reaction         rate confiction         rate confiction           H40665_a01         TrAo01C         MACRO0H(a) + MACRO0H(a)         k ea601, i.al. MACRO0D)         see guered index           H40675_a01         TrAo01C         MACRO0H(a) + MACRO0H(a)         k eaf01, i.al. MACRO0D)         see guered index           H40675_a01         TrAo01C         MACRO0H(a) + MACRO0H(a)         k eaf01, i.al. MACRO0D)         see guered index           H40675_a01         TrAo01C         MACRO0H(a) + MACRO0H(a)         k eaf01, i.al. MACRO0D)         see guered index           H40675_a01         TrAo01C         MACRO0H(a) + MALANFYOOH         k eaf01, i.al. MALANFYODH         see guered index           H40655_a01         TrAo01C         MALANFYOOH + MALANFYOH         k eaf01, i.al. MALANC22D         see guered index           H40655_a01         TrAo01C         MALANFYOH(a) + MALANFYOH         k eaf01, i.al. MALANC2D         see guered index           H40655_a01         TrAo01C         MALANFYOH(a) + MALANFYOH(a)         k eaf01, i.al. MALANFYOH         see guered index           H40655_a01         TrAo01C         MALANFYOH(C)H + MALANFYOH(C)H         k eaf01, i.al. MALANFYOH         see guered index           H40655_a01         TrAo01C         MALNHYOHCOH(a) + MALANFYOHCOH(a)         k eaf01, i.al. MALANFYOH	see general notes*	k_exb(01,ind_C10DC200HC40D)	C10DC200HC40D(aq) → C10DC200HC40D	TrAa01C	H45003b_a01
	see general notes*			TrAa01C	H45003f_a01
	see general notes [*]	k_exb(01,ind_C10DC202C400H)	(aq)	TrAa01C	H45002b_a01
	see general notes*	k_exf(01,ind_C10DC202C400H)		TrAa01C	H45002f_a01
	see general notes [*]	k_exb(01,ind_ACCOMECO3H)	$ACCOMECO3H(aq) \rightarrow ACCOMECO3H$	TrAa01C	H45001b_a01
	see general notes [*]	k_exf(01,ind_ACCOMECO3H)	$ACCOMECO3H \rightarrow ACCOMECO3H(aq)$	TrAa01C	$H45001f_a01$
	see general notes [*]	k_exb(01,ind_ACCOMECHO)	$ACCOMECHO(aq) \rightarrow ACCOMECHO$	TrAa01C	H45000b_a01
	see general notes [*]	k_exf(01,ind_ACCOMECHO)	$ACCOMECHO \rightarrow ACCOMECHO(aq)$	TrAa01C	$H45000f_a01$
	see general notes [*]	k_exb(01,ind_NC4DC02H)	$NC4DCO2H(aq) \rightarrow NC4DCO2H$	TrAa01CN	H44057b_a01
	see general notes [*]	k_exf(01,ind_NC4DC02H)	$NC4DCO2H \rightarrow NC4DCO2H(aq)$	TrAa01CN	$H44057f_a01$
	see general notes [*]	k_exb(01,ind_NBZFUOOH)	$NBZFUOOH(aq) \rightarrow NBZFUOOH$	TrAa01CN	H44056b_a01
	see general notes [*]	k_exf(01,ind_NBZFUOOH)	$NBZFUOOH \rightarrow NBZFUOOH(aq)$	TrAa01CN	$H44056f_a01$
	see general notes [*]	k_exb(01,ind_MVKNO3)	$MVKNO3(aq) \rightarrow MVKNO3$	TrAa01CN	H44055b_a01
	see general notes [*]	k_exf(01,ind_MVKNO3)	$MVKNO3 \rightarrow MVKNO3(aq)$	TrAa01CN	$H44055f_a01$
	see general notes [*]	k_exb(01,ind_MECOACEOOH)	$MECOACEOOH(aq) \rightarrow MECOACEOOH$	TrAa01C	$H44054b_a01$
	see general notes [*]	k_exf(01,ind_MECOACEOOH)	$MECOACEOOH \rightarrow MECOACEOOH(aq)$	TrAa01C	$H44054f_a01$
	see general notes [*]	k_exb(01,ind_MALNHYOHCO)	$MALNHYOHCO(aq) \rightarrow MALNHYOHCO$	TrAa01C	H44053b_a01
$ \begin{array}{llllllllllllllllllllllllllllllllllll$	see general notes [*]	k_exf(01,ind_MALNHYOHCO)	$MALNHYOHCO \rightarrow MALNHYOHCO(aq)$	TrAa01C	$H44053f_a01$
$ \begin{array}{llllllllllllllllllllllllllllllllllll$	see general notes [*]	k_exb(01,ind_MALDIALOOH)	$MALDIALOOH(aq) \rightarrow MALDIALOOH$	TrAa01C	H44052b_a01
$ \begin{array}{llllllllllllllllllllllllllllllllllll$	see general notes [*]	k_exf(01,ind_MALDIALOOH)	$MALDIALOOH \rightarrow MALDIALOOH(aq)$	TrAa01C	$H44052f_a01$
$ \begin{array}{llllllllllllllllllllllllllllllllllll$	see general notes [*]	k_exb(01,ind_MALDIAL)	$MALDIAL(aq) \rightarrow MALDIAL$	TrAa01C	H44051b_a01
$ \begin{array}{llllllllllllllllllllllllllllllllllll$	see general notes [*]	k_exf(01,ind_MALDIAL)	$MALDIAL \rightarrow MALDIAL(aq)$	TrAa01C	$H44051f_a01$
$ \begin{array}{llllllllllllllllllllllllllllllllllll$	see general notes [*]	k_exb(01,ind_MALDALCO3H)	$MALDALCO3H(aq) \rightarrow MALDALCO3H$	TrAa01C	H44050b_a01
$ \begin{array}{llllllllllllllllllllllllllllllllllll$	see general notes [*]	k_exf(01,ind_MALDALCO3H)	$MALDALCO3H \rightarrow MALDALCO3H(aq)$	TrAa01C	$H44050f_a01$
$ \begin{array}{llllllllllllllllllllllllllllllllllll$	see general notes [*]	k_exb(01,ind_MALDALCO2H)	$MALDALCO2H(aq) \rightarrow MALDALCO2H$	TrAa01C	H44049b_a01
$ \begin{array}{llllllllllllllllllllllllllllllllllll$	see general notes [*]	k_exf(01,ind_MALDALCO2H)	$MALDALCO2H \rightarrow MALDALCO2H(aq)$	TrAa01C	H44049f_a01
$ \begin{array}{llllllllllllllllllllllllllllllllllll$	see general notes [*]	k_exb(01,ind_MALANHYOOH)	$MALANHYOOH(aq) \rightarrow MALANHYOOH$	TrAa01C	H44048b_a01
labelsreactionrate coefficientI $TrAa01C$ $MACROH(aq) \rightarrow MACROH$ $k_exb(01, ind_MACROH)$ I $TrAa01C$ $MACROOH \rightarrow MACROOH(aq)$ $k_ext(01, ind_MACROOH)$ I $TrAa01C$ $MACROOH(aq) \rightarrow MACROOH(aq)$ $k_ext(01, ind_MACROOH)$ I $TrAa01C$ $MACROOH(aq) \rightarrow MACROOH$ $k_exb(01, ind_MACROOH)$	see general notes [*]	k_exf(01,ind_MALANHYOOH)	$MALANHYOOH \rightarrow MALANHYOOH(aq)$	TrAa01C	H44048f_a01
labelsreactionrate coefficientTrAa01CMACROH(aq) $\rightarrow$ MACROHk_exb(01, ind_MACROH)TrAa01CMACROOH $\rightarrow$ MACROOH(aq)k_exf(01, ind_MACROOH)	see general notes [*]	k_exb(01,ind_MACROOH)	$MACROOH(aq) \rightarrow MACROOH$	TrAa01C	H44047b_a01
labelsreactionrate coefficientTrAa01CMACROH(aq) $\rightarrow$ MACROHk_exb(01, ind_MACROH)	see general notes [*]	k_exf(01,ind_MACROOH)	$MACROOH \rightarrow MACROOH(aq)$	TrAa01C	H44047f_a01
labels reaction rate coefficient	see general notes [*]	k_exb(01,ind_MACROH)	$MACROH(aq) \rightarrow MACROH$	TrAa01C	H44046b_a01
	reference	rate coefficient	reaction	labels	#

Table 3: Reversible (Henry's law) equilibria and irreversible ("heterogenous") uptake

#	labels	reaction	rate coefficient	reference
H45004f_a01	${ m TrAa01C}$	C10DC302C400H C10DC302C400H(aq)	→ k_exf(01, ind_C10DC302C400H)	see general notes [*]
H45004b_a01	${ m TrAa01C}$	C10DC302C400H(aq) C10DC302C400H	→ k_exb(01, ind_C10DC302C400H)	see general notes *
H45005f_a01	TrAa01C	C100HC200HC40D C100HC200HC40D(aq)	→ k_exf(01, ind_C100HC200HC40D)	see general notes *
H45005b_a01	TrAa01C	C100HC200HC40D(aq) C100HC200HC40D	→ k_exb(01, ind_C100HC200HC40D)	see general notes *
H45006f_a01	TrAa01C	$C2403CC02H \rightarrow C2403CC02H(aq)$	k_exf(01,ind_C2403CC02H)	see general notes [*]
H45006b_a01	TrAa01C	$C2403CC02H(aq) \rightarrow C2403CC02H$	k_exb(01, ind_C24D3CC02H)	see general notes [*]
H45007f_a01	TrAa01C	$C4CO2DBCO3 \rightarrow C4CO2DBCO3(aq)$	k_exf(01,ind_C4C02DBC03)	see general notes *
H45007b_a01	TrAa01C	$C4CO2DBCO3(aq) \rightarrow C4CO2DBCO3$	k_exb(01,ind_C4C02DBC03)	see general notes *
H45008f_a01	TrAa01CN	$C4CO2DBPAN \rightarrow C4CO2DBPAN(aq)$	k_exf(01,ind_C4C02DBPAN)	see general notes *
H45008b_a01	TrAa01CN	$C4CO2DBPAN(aq) \rightarrow C4CO2DBPAN$	k_exb(01,ind_C4C02DBPAN)	see general notes *
H45009f_a01	TrAa01C	$C4CO2DCO3H \rightarrow C4CO2DCO3H(aq)$	k_exf(01,ind_C4C02DC03H)	see general notes *
H45009b_a01	TrAa01C	$C4CO2DCO3H(aq) \rightarrow C4CO2DCO3H$	k_exb(01,ind_C4C02DC03H)	see general notes *
H45010f_a01	TrAa01CN	$C4MCONO3OH \rightarrow C4MCONO3OH(aq)$	k_exf(01,ind_C4MCDND3DH)	see general notes *
H45010b_a01	TrAa01CN	$C4MCONO3OH(aq) \rightarrow C4MCONO3OH$	k_exb(01,ind_C4MCONO3OH)	see general notes [*]
H45011f_a01	TrAa01C	$C51100H \rightarrow C51100H(aq)$	k_exf(01,ind_C51100H)	see general notes [*]
H45011b_a01	TrAa01C	$C51100H(aq) \rightarrow C51100H$	k_exb(01,ind_C51100H)	see general notes [*]
H45012f_a01	TrAa01C	$C51200H \rightarrow C51200H(aq)$	k_exf(01,ind_C51200H)	see general notes *
H45012b_a01	TrAa01C	$C512OOH(aq) \rightarrow C512OOH$	k_exb(01,ind_C51200H)	see general notes [*]
H45013f_a01	TrAa01C	$C5134CO2OH \rightarrow C5134CO2OH(aq)$	k_exf(01,ind_C5134C020H)	see general notes [*]
H45013b_a01	TrAa01C	· - ·	k_exb(01,ind_C5134C020H)	see general notes [*]
H45014f_a01	TrAa01C		k_exf(01,ind_C513CD)	see general notes *
H45014b_a01	TrAa01C		k_exb(01,ind_C513CD)	see general notes *
H45015f_a01	TrAa01C	$C513OOH \rightarrow C513OOH(aq)$	k_exf(01,ind_C51300H)	see general notes *
H45015b_a01	TrAa01C		k_exb(01,ind_C51300H)	see general notes *
H45016f_a01	TrAa01CN	$\sim$	k_exf(01,ind_C514ND3)	see general notes *
H45016b_a01	TrAa01CN	$C514NO3(aq) \rightarrow C514NO3$	k_exb(01,ind_C514ND3)	see general notes [*]
H45017f_a01	TrAa01C	$C51400H \rightarrow C51400H(aq)$	k_exf(01,ind_C51400H)	see general notes *
H45017b_a01	TrAa01C	$C514OOH(aq) \rightarrow C514OOH$	k_exb(01,ind_C51400H)	see general notes [*]
H45018f_a01	TrAa01C	$C54CO \rightarrow C54CO(aq)$	k_exf(01,ind_C54C0)	see general notes [*]
H45018b_a01	TrAa01C	- (Ъ	k_exb(01,ind_C54CD)	see general notes *
H45019f_a01	TrAa01C	$C5900H \rightarrow C5900H(aq)$	k_exf(01,ind_C5900H)	see general notes [*]

#	lahole	reaction	rate coefficient	reference
" H45019b_a01	TrAa01C	$C59OOH(aq) \rightarrow C59OOH$	k_exb(01,ind_C5900H)	see general notes [*]
	TrAa01C	$C5CO14OH \rightarrow C5CO14OH(aq)$	k_exf(01,ind_C5C0140H)	see general notes $*$
H45020b_a01	TrAa01C	$C5CO14OH(aq) \rightarrow C5CO14OH$	k_exb(01,ind_C5C0140H)	see general notes [*]
H45021f_a01	TrAa01C	$C5CO14OOH \rightarrow C5CO14OOH(aq)$	k_exf(01,ind_C5C01400H)	see general notes [*]
H45021b_a01	TrAa01C	$C5C01400H(aq) \rightarrow C5C01400H$	k_exb(01,ind_C5C01400H)	see general notes [*]
H45022f_a01	TrAa01C	$C5DIALCO \rightarrow C5DIALCO(aq)$	k_exf(01,ind_C5DIALC0)	see general notes [*]
H45022b_a01	TrAa01C	$C5DIALCO(aq) \rightarrow C5DIALCO$	k_exb(01,ind_C5DIALC0)	see general notes [*]
H45023f_a01	TrAa01C	$C5DIALOOH \rightarrow C5DIALOOH(aq)$	k_exf(01,ind_C5DIAL00H)	see general notes [*]
H45023b_a01	TrAa01C	$C5DIALOOH(aq) \rightarrow C5DIALOOH$	k_exb(01,ind_C5DIAL00H)	see general notes [*]
$H45024f_a01$	TrAa01C	$C5DICARB \rightarrow C5DICARB(aq)$	k_exf(01,ind_C5DICARB)	see general notes [*]
H45024b_a01	TrAa01C	$C5DICARB(aq) \rightarrow C5DICARB$	k_exb(01,ind_C5DICARB)	see general notes [*]
H45025f_a01	TrAa01C	$C5DICAROOH \rightarrow C5DICAROOH(aq)$	k_exf(01,ind_C5DICAR00H)	see general notes [*]
H45025b_a01	TrAa01C	$C5DICAROOH(aq) \rightarrow C5DICAROOH$	k_exb(01,ind_C5DICAROOH)	see general notes [*]
H45026f_a01	TrAa01CN	$C5PAN9 \rightarrow C5PAN9(aq)$	k_exf(01,ind_C5PAN9)	see general notes [*]
H45026b_a01	TrAa01CN	$C5PAN9(aq) \rightarrow C5PAN9$	k_exb(01,ind_C5PAN9)	see general notes [*]
H45027f_a01	TrAa01C	$CHOC3COOOH \rightarrow CHOC3COOOH(aq)$	k_exf(01,ind_CHOC3COOOH)	see general notes [*]
H45027b_a01	TrAa01C	$CHOC3COOOH(aq) \rightarrow CHOC3COOOH$	k_exb(01,ind_CHOC3COOOH)	see general notes [*]
H45028f_a01	TrAa01CN	$CHOC3COPAN \rightarrow CHOC3COPAN(aq)$	k_exf(01,ind_CHOC3COPAN)	see general notes [*]
H45028b_a01	TrAa01CN	$CHOC3COPAN(aq) \rightarrow CHOC3COPAN$	k_exb(01,ind_CHOC3COPAN)	see general notes [*]
H45029f_a01	TrAa01C	$CO13C4CHO \rightarrow CO13C4CHO(aq)$	k_exf(01,ind_C013C4CH0)	see general notes [*]
H45029b_a01	TrAa01C	$CO13C4CHO(aq) \rightarrow CO13C4CHO$	k_exb(01,ind_C013C4CHO)	see general notes [*]
H45030f_a01	TrAa01C	$CO23C4CHO \rightarrow CO23C4CHO(aq)$	k_exf(01,ind_C023C4CH0)	see general notes [*]
H45030b_a01	TrAa01C	$CO23C4CHO(aq) \rightarrow CO23C4CHO$	k_exb(01,ind_CO23C4CHO)	see general notes [*]
H45031f_a01	TrAa01C	$CO23C4CO3H \rightarrow CO23C4CO3H(aq)$	k_exf(01,ind_CO23C4CO3H)	see general notes [*]
H45031b_a01	TrAa01C	$CO23C4CO3H(aq) \rightarrow CO23C4CO3H$	k_exb(01,ind_CO23C4CO3H)	see general notes [*]
H45032f_a01	TrAa01CN	$DB1NO3 \rightarrow DB1NO3(aq)$	k_exf(01,ind_DB1NO3)	see general notes [*]
H45032b_a01	TrAa01CN	$DB1NO3(aq) \rightarrow DB1NO3$	k_exb(01,ind_DB1NO3)	see general notes [*]
H45033f_a01	TrAa01C	$DB1OOH \rightarrow DB1OOH(aq)$	k_exf(01,ind_DB100H)	see general notes [*]
H45033b_a01	TrAa01C	$DB1OOH(aq) \rightarrow DB1OOH$	k_exb(01,ind_DB100H)	see general notes [*]
H45034f_a01	TrAa01C	$DB2OOH \rightarrow DB2OOH(aq)$	k_exf(01,ind_DB200H)	see general notes [*]
H45034b_a01	TrAa01C	$DB2OOH(aq) \rightarrow DB2OOH$	k_exb(01,ind_DB200H)	see general notes [*]
H45035f_a01	TrAa01C	$ISOPAOH \rightarrow ISOPAOH(aq)$	k_exf(01,ind_ISOPAOH)	see general notes [*]
H45035b_a01	TrAa01C	$ISOPAOH(aq) \rightarrow ISOPAOH$	k_exb(01,ind_ISOPAOH)	see general notes [*]
H45036f_a01	TrAa01CN	$ISOPBNO3 \rightarrow ISOPBNO3(aq)$	k_exf(01,ind_ISOPBNO3)	see general notes [*]
H45036b_a01	TrAa01CN	$ISOPBNO3(aq) \rightarrow ISOPBNO3$	k_exb(01,ind_ISOPBN03)	see general notes [*]

<pre>k_exf (01, ind_ISOPBOOH) k_ext (01, ind_ISOPBOOH) k_ext (01, ind_ISOPBOON3) k_ext (01, ind_ISOPDN03) k_ext (01, ind_ISOPDN04) k_ext (01, ind_ISOPD04) k_ext (01, ind_ISOPD04) k_ext (01, ind_ISOPD04) k_ext (01, ind_ISOPD04) k_ext (01, ind_LC578004) k_ext (01, ind_LC57804) k_ext (01, ind_LC57804)</pre>
------------------------------------------------------------------------------------------------------------------------------------------------------------------------------------------------------------------------------------------------------------------------------------------------------------------------------------------------------------------------------------------------------------------------------------------------------------------------------------------------------------------------------------------------------------------------------------------------------------------------------------------------------------------------------------------------------------------------------------------------

#	labels	reaction	rate coefficient	reference
H45054b_a01	TrAa01C	$MBOACO(aq) \rightarrow MBOACO$	k_exb(01,ind_MBOACO)	see general notes [*]
	TrAa01C	$MBOCOCO \xrightarrow{\sim} MBOCOCO(aq)$	k_exf(01,ind_MBOCOCO)	see general notes [*]
H45055b_a01	TrAa01C	$MBOCOCO(aq) \rightarrow MBOCOCO$	k_exb(01,ind_MBOCOCO)	see general notes [*]
H45056f_a01	TrAa01C	$MC3ODBCO2H \rightarrow MC3ODBCO2H(aq)$	k_exf(01,ind_MC30DBC02H)	see general notes [*]
H45056b_a01	TrAa01C	$MC3ODBCO2H(aq) \rightarrow MC3ODBCO2H$	k_exb(01,ind_MC30DBC02H)	see general notes [*]
H45057f_a01	TrAa01C	$3\text{METHYLFURAN} \rightarrow 3\text{METHYLFURAN}(aq)$	k_exf(01,ind_ME3FURAN)	see general notes*
H45057b_a01	TrAa01C	$\begin{array}{ll} 3 \text{METHYLFURAN}(\text{aq}) & \rightarrow \\ 3 \text{METHYLFURAN} & \end{array}$	k_exb(01,ind_ME3FURAN)	see general notes*
H45058f_a01	TrAa01C	$MMALNHYOOH \rightarrow MMALNHYOOH(aq)$	k_exf(01,ind_MMALNHYOOH)	see general notes *
H45058b_a01	TrAa01C	$MMALNHYOOH(aq) \rightarrow MMALNHYOOH$	k_exb(01,ind_MMALNHYOOH)	see general notes *
H45059f_a01	TrAa01CN	$NC4MDCO2HN \rightarrow NC4MDCO2HN(aq)$	k_exf(01,ind_NC4MDC02H)	see general notes [*]
H45059b_a01	TrAa01CN	$NC4MDCO2HN(aq) \rightarrow NC4MDCO2HN$	k_exb(01,ind_NC4MDC02H)	see general notes *
H45060f_a01	TrAa01CN		k_exf(01,ind_NC40HC03H)	see general notes [*]
H45060b_a01	TrAa01CN	$NC4OHCO3H(aq) \rightarrow NC4OHCO3H$	k_exb(01,ind_NC4OHCO3H)	see general notes [*]
H45061f_a01	TrAa01CN	0	k_exf(01,ind_NC40HCPAN)	see general notes [*]
H45061b_a01	TrAa01CN	$NC4OHCPAN(aq) \rightarrow NC4OHCPAN$	k_exb(01,ind_NC4OHCPAN)	see general notes [*]
H45062f_a01	TrAa01CN	$NISOPOOH \rightarrow NISOPOOH(aq)$	k_exf(01,ind_NISOPOOH)	see general notes [*]
H45062b_a01	TrAa01CN	$NISOPOOH(aq) \rightarrow NISOPOOH$	k_exb(01,ind_NISOPOOH)	see general notes *
H45063f_a01	TrAa01CN	$\text{NMBOBCO} \rightarrow \text{NMBOBCO}(\text{aq})$	k_exf(01,ind_NMBOBCO)	see general notes *
H45063b_a01	TrAa01CN	$NMBOBCO(aq) \rightarrow NMBOBCO$	k_exb(01,ind_NMBOBCO)	see general notes [*]
H45064f_a01	TrAa01CN	$\text{NTLFUOOH} \rightarrow \text{NTLFUOOH}(\text{aq})$	k_exf(01,ind_NTLFU00H)	see general notes [*]
H45064b_a01	TrAa01CN	$\text{NTLFUOOH}(\text{aq}) \rightarrow \text{NTLFUOOH}$	k_exb(01,ind_NTLFU00H)	see general notes [*]
H45065f_a01	TrAa01C	$TLFUOOH \rightarrow TLFUOOH(aq)$	k_exf(01,ind_TLFU00H)	see general notes [*]
H45065b_a01	TrAa01C	$TLFUOOH(aq) \rightarrow TLFUOOH$	k_exb(01,ind_TLFU00H)	see general notes *
H45066f_a01	TrAa01C	$\begin{array}{llllllllllllllllllllllllllllllllllll$	k_exf(01,ind_LZCO3HC23DBCOD)	see general notes*
H45066b_a01	TrAa01C	$\begin{array}{llllllllllllllllllllllllllllllllllll$	k_exb(01,ind_LZCO3HC23DBCOD)	see general notes*
H45067f_a01	TrAa01C	$C4MDIAL \rightarrow C4MDIAL(aq)$	k_exf(01,ind_C4MDIAL)	see general notes *
H45067b_a01	TrAa01C	$C4MDIAL(aq) \rightarrow C4MDIAL$	k_exb(01,ind_C4MDIAL)	see general notes [*]
H46000f_a01	TrAa01CN	$BZBIPERNO3 \rightarrow BZBIPERNO3(aq)$	k_exf(01,ind_BZBIPERNO3)	see general notes *
H46000b_a01	TrAa01CN	$BZBIPERNO3(aq) \rightarrow BZBIPERNO3$	k_exb(01,ind_BZBIPERNO3)	see general notes *
H46001f_a01	TrAa01C	$BZBIPEROOH \rightarrow BZBIPEROOH(aq)$	k_exf(01,ind_BZBIPEROOH)	see general notes *
H160015 -01	$TrA_{2}01C$	$BZBIPEROOH(ag) \rightarrow BZBIPEROOH$	k_exb(01,ind_BZBIPEROOH)	see general notes [*]

									×		×		×		×						×			X	X	X	X						×		
reference	see general notes [*]	see general notes [*]	see general notes [*]	see general notes [*]	see general notes [*]	see general notes [*]	see general notes [*]	see general notes [*]	see general notes [*]	see general notes [*]	see general notes [*]	see general notes [*]	see general notes [*]	see general notes *	see general notes [*]	see general notes [*]	see general notes [*]	see general notes *	see general notes [*]	see general notes *	see general notes [*]	see general notes [*]	see general notes [*]	see general notes [*]	see general notes [*]	see general notes [*]	see general notes [*]	see general notes *	see general notes [*]	see general notes [*]	see general notes [*]	see general notes *	see general notes [*]	see general notes [*]	see general notes [*]
rate coefficient	k_exf(01,ind_BZEMUCCO)	k_exb(01, ind_BZEMUCCO)	k_exf(01,ind_BZEMUCC02H)	k_exb(01,ind_BZEMUCCD2H)	k_exf(01,ind_BZEMUCCO3H)	k_exb(01,ind_BZEMUCCO3H)	k_exf(01,ind_BZEMUCNO3)	k_exb(01,ind_BZEMUCNO3)	k_exf(01,ind_BZEMUCOOH)	k_exb(01,ind_BZEMUCOOH)	k_exf(01,ind_BZEPOXMUC)	k_exb(01,ind_BZEPOXMUC)	k_exf(01,ind_BZOBIPEROH)	k_exb(01,ind_BZOBIPEROH)	k_exf(01,ind_C5C02DBPAN)	k_exb(01,ind_C5C02DBPAN)	k_exf(01,ind_C5C02DC03H)	k_exb(01,ind_C5C02DC03H)	k_exf(01,ind_C5C020HPAN)	k_exb(01,ind_C5C020HPAN)	k_exf(01,ind_C5C00HC03H)	k_exb(01, ind_C5C00HC03H)	k_exf (01, ind_C6125CD)	k_exb(01, ind_C6125C0)	k_exf(01,ind_C614C0)	k_exb(01, ind_C614CD)	k_exf(01,ind_C614ND3)	k_exb(01,ind_C614ND3)	k_exf(01,ind_C61400H)	$k_exb(01, ind_C61400H)$	k_exf(01,ind_C615C0200H)	k_exb(01,ind_C615C0200H)	k_exf(01,ind_C6C04DB)	k_exb(01,ind_C6C04DB)	k_exf(01,ind_C6H50)
reaction	$BZEMUCCO \rightarrow BZEMUCCO(aq)$	$BZEMUCCO(aq) \rightarrow BZEMUCCO$	$BZEMUCCO2H \rightarrow BZEMUCCO2H(aq)$	$BZEMUCCO2H(aq) \rightarrow BZEMUCCO2H$	$BZEMUCCO3H \rightarrow BZEMUCCO3H(aq)$	$BZEMUCCO3H(aq) \rightarrow BZEMUCCO3H$	$BZEMUCNO3 \rightarrow BZEMUCNO3(aq)$	$BZEMUCNO3(aq) \rightarrow BZEMUCNO3$	$BZEMUCOOH \rightarrow BZEMUCOOH(aq)$	$BZEMUCOOH(aq) \rightarrow BZEMUCOOH$	$BZEPOXMUC \rightarrow BZEPOXMUC(aq)$	$BZEPOXMUC(aq) \rightarrow BZEPOXMUC$	$BZOBIPEROH \rightarrow BZOBIPEROH(aq)$	BZOBIPEROH(aq) $\rightarrow$ BZOBIPEROH	$C5CO2DBPAN \rightarrow C5CO2DBPAN(aq)$	$C5CO2DBPAN(aq) \rightarrow C5CO2DBPAN$	$C5CO2DCO3H \rightarrow C5CO2DCO3H(aq)$	$C5CO2DCO3H(aq) \rightarrow C5CO2DCO3H$	$C5CO2OHPAN \rightarrow C5CO2OHPAN(aq)$	$C5CO2OHPAN(aq) \rightarrow C5CO2OHPAN$	$C5COOHCO3H \rightarrow C5COOHCO3H(aq)$	$C5COOHCO3H(aq) \rightarrow C5COOHCO3H$	$C6125CO \rightarrow C6125CO(aq)$	$C6125CO(aq) \rightarrow C6125CO$	$C614CO \rightarrow C614CO(aq)$	$C614CO(aq) \rightarrow C614CO$	$C614NO3 \rightarrow C614NO3(aq)$	$C614NO3(aq) \rightarrow C614NO3$	$C614OOH \rightarrow C614OOH(aq)$	$C614OOH(aq) \rightarrow C614OOH$	$C615C0200H \rightarrow C615C0200H(aq)$	$C615CO2OOH(aq) \rightarrow C615CO2OOH$	$C6CO4DB \rightarrow C6CO4DB(aq)$	$C6CO4DB(aq) \rightarrow C6CO4DB$	$C6H5O \rightarrow C6H5O(aq)$
labels	TrAa01C	TrAa01C	TrAa01C	TrAa01C	TrAa01C	TrAa01C	TrAa01CN	TrAa01CN	TrAa01C	TrAa01C	TrAa01C	TrAa01C	TrAa01C	TrAa01C	TrAa01CN	TrAa01CN	TrAa01C	TrAa01C	TrAa01CN	TrAa01CN	TrAa01C	TrAa01C	TrAa01C	TrAa01C	TrAa01C	TrAa01C	TrAa01CN	TrAa01CN	TrAa01C	TrAa01C	TrAa01C	TrAa01C	TrAa01C	TrAa01C	TrAa01C
#	H46002f_a01	H46002b_a01	H46003f_a01	H46003b_a01	H46004f_a01	H46004b_a01	H46005f_a01	H46005b_a01	H46006f_a01	H46006b_a01	H46007f_a01	H46007b_a01	H46008f_a01	H46008b_a01	H46009f_a01	H46009b_a01	H46010f_a01	H46010b_a01	H46011f_a01	H46011b_a01	H46012f_a01	H46012b_a01	H46013f_a01	H46013b_a01	H46014f_a01	H46014b_a01	H46015f_a01	H46015b_a01	H46016f_a01	H46016b_a01	H46017f_a01	H46017b_a01	H46018f_a01	H46018b_a01	H46019f_a01

see general notes [*]	k_exb(01,ind_PHENOL)	$PHENOL(aq) \rightarrow PHENOL$	TrAa01C	H46036b a01
see general notes [*]	k_exf(01,ind_PHENOL)	$PHENOL \rightarrow PHENOL(aq)$	TrAa01C	H46036f_a01
see general notes [*]	k_exb(01,ind_PBZQOOH)	$PBZQOOH(aq) \rightarrow PBZQOOH$	TrAa01C	H46035b_a01
see general notes [*]	k_exf(01,ind_PBZQ00H)	$PBZQOOH \rightarrow PBZQOOH(aq)$	TrAa01C	H46035f_a01
see general notes [*]	k_exb(01,ind_PBZQC0)	$PBZQCO(aq) \rightarrow PBZQCO$	TrAa01C	H46034b_a01
see general notes [*]	k_exf(01,ind_PBZQC0)	$PBZQCO \rightarrow PBZQCO(aq)$	TrAa01C	H46034f_a01
see general notes [*]	k_exb(01,ind_NPHENOOH)	$NPHENOOH(aq) \rightarrow NPHENOOH$	TrAa01CN	H46033b_a01
see general notes [*]	k_exf(01,ind_NPHENOOH)	$NPHENOOH \rightarrow NPHENOOH(aq)$	TrAa01CN	H46033f_a01
see general notes [*]	k_exb(01,ind_NNCATECOOH)	$NNCATECOOH(aq) \rightarrow NNCATECOOH$	TrAa01CN	H46032b_a01
see general notes [*]	k_exf(01,ind_NNCATECOOH)	$NNCATECOOH \rightarrow NNCATECOOH(aq)$	TrAa01CN	H46032f_a01
see general notes [*]	k_exb(01,ind_NDNPHENOOH)	$NDNPHENOOH(aq) \rightarrow NDNPHENOOH$	TrAa01CN	H46031b_a01
see general notes [*]	k_exf(01,ind_NDNPHENOOH)	$NDNPHENOOH \rightarrow NDNPHENOOH(aq)$	TrAa01CN	H46031f_a01
see general notes [*]	k_exb(01,ind_NCATECOOH)	$NCATECOOH(aq) \rightarrow NCATECOOH$	TrAa01CN	H46030b_a01
see general notes [*]	k_exf(01,ind_NCATECOOH)	$NCATECOOH \rightarrow NCATECOOH(aq)$	TrAa01CN	$H46030f_a01$
see general notes [*]	k_exb(01,ind_NCATECHOL)	$NCATECHOL(aq) \rightarrow NCATECHOL$	TrAa01CN	H46029b_a01
see general notes [*]	k_exf(01,ind_NCATECHOL)	$NCATECHOL \rightarrow NCATECHOL(aq)$	TrAa01CN	H46029f_a01
see general notes [*]	k_exb(01,ind_NBZQOOH)	$NBZQOOH(aq) \rightarrow NBZQOOH$	TrAa01CN	H46028b_a01
see general notes [*]	k_exf(01,ind_NBZQOOH)	$NBZQOOH \rightarrow NBZQOOH(aq)$	TrAa01CN	H46028f_a01
see general notes [*]	k_exb(01,ind_DNPHENOOH)	$DNPHENOOH(aq) \rightarrow DNPHENOOH$	TrAa01CN	H46027b_a01
see general notes [*]	k_exf(01,ind_DNPHENOOH)	$DNPHENOOH \rightarrow DNPHENOOH(aq)$	TrAa01CN	H46027f_a01
see general notes [*]	k_exb(01,ind_DNPHEN)	$DNPHEN(aq) \rightarrow DNPHEN$	TrAa01CN	H46026b_a01
see general notes [*]	k_exf(01,ind_DNPHEN)	DNPHEN $\rightarrow$ DNPHEN(aq)	TrAa01CN	H46026f_a01
see general notes [*]	k_exb(01,ind_C0235C600H)	$CO235C6OOH(aq) \rightarrow CO235C6OOH$	TrAa01C	H46025b_a01
see general notes [*]	k_exf(01,ind_C0235C600H)	$CO235C6OOH \rightarrow CO235C6OOH(aq)$	TrAa01C	H46025f_a01
see general notes [*]	k_exb(01,ind_CO235C5CHO)	$CO235C5CHO(aq) \rightarrow CO235C5CHO$	TrAa01C	H46024b_a01
see general notes [*]	k_exf(01,ind_C0235C5CH0)	$CO235C5CHO \rightarrow CO235C5CHO(aq)$	TrAa01C	H46024f_a01
see general notes [*]	k_exb(01,ind_CATECHOL)	$CATECHOL(aq) \rightarrow CATECHOL$	TrAa01C	H46023b_a01
see general notes [*]	k_exf(01,ind_CATECHOL)	$CATECHOL \rightarrow CATECHOL(aq)$	TrAa01C	H46023f_a01
see general notes [*]	k_exb(01,ind_CATEC100H)	$CATEC100H(aq) \rightarrow CATEC100H$	TrAa01C	H46022b_a01
see general notes [*]	k_exf(01,ind_CATEC100H)	$CATEC100H \rightarrow CATEC100H(aq)$	TrAa01C	H46022f_a01
see general notes [*]	k_exb(01,ind_CATEC10)	$CATEC1O(aq) \rightarrow CATEC1O$	TrAa01C	H46021b_a01
see general notes [*]	k_exf(01,ind_CATEC10)	$CATEC1O \rightarrow CATEC1O(aq)$	TrAa01C	H46021f_a01
see general notes [*]	k_exb(01,ind_C6H500H)	$C6H5OOH(aq) \rightarrow C6H5OOH$	TrAa01C	H46020b_a01
see general notes [*]	k_exf(01,ind_C6H500H)	$C6H5OOH \rightarrow C6H5OOH(aq)$	TrAa01C	H46020f_a01
see general notes [*]	k_exb(01,ind_C6H50)	$C6H5O(aq) \rightarrow C6H5O$	TrAa01C	H46019b_a01
reierence	rate coenticient	TEACTION	TODETO	#

reference	see general notes [*]	see general notes [*]	see general notes [*]	see general notes [*]	see general notes [*]	see general notes [*]	see general notes [*]	see general notes [*]	see general notes [*]	see general notes [*]	see general notes [*]	see general notes [*]	see general notes [*]	see general notes [*]	see general notes [*]	see general notes [*]	see general notes [*]	see general notes [*]	see general notes [*]	see general notes [*]	see general notes [*]	see general notes [*]	see general notes [*]	see general notes [*]	see general notes *	see general notes *	see general notes [*]	see general notes [*]	see general notes [*]	see general notes [*]	see general notes [*]	see general notes [*]	see general notes [*]	see general notes [*]	see general notes [*]
rate coefficient	k_exf(01,ind_PHENOOH)	k_exb(01,ind_PHENOOH)	k_exf(01,ind_C235C6C03H)	k_exb(01, ind_C235C6C03H)	k_exf(01,ind_C6C020HPAN)	k_exb(01, ind_C6C020HPAN)	k_exf(01,ind_C6C00HC03H)	k_exb(01, ind_C6C00HC03H)	k_exf(01,ind_C6H5CH200H)	k_exb(01,ind_C6H5CH200H)	k_exf(01,ind_C6H5C03H)	k_exb(01,ind_C6H5C03H)	k_exf(01,ind_C71600H)	k_exb(01, ind_C71600H)	k_exf(01,ind_C72100H)	k_exb(01, ind_C72100H)	k_exf(01, ind_C72200H)	k_exb(01, ind_C72200H)	k_exf(01,ind_C7C04DB)	k_exb(01, ind_C7C04DB)	k_exf(01,ind_C7PAN3)	k_exb(01, ind_C7PAN3)	k_exf(01,ind_C0235C6CH0)	k_exb(01,ind_C0235C6CH0)	k_exf(01,ind_CRESOL)	k_exb(01, ind_CRESOL)	k_exf(01,ind_CRESOOH)	k_exb(01, ind_CRESOOH)	k_exf(01,ind_DNCRES)	k_exb(01, ind_DNCRES)	k_exf(01,ind_DNCRESOOH)	k_exb(01, ind_DNCRESOOH)	k_exf(01,ind_MCATEC10)	k_exb(01,ind_MCATEC10)	k_exf(01,ind_MCATEC100H)
reaction	$PHENOOH \rightarrow PHENOOH(aq)$	$PHENOOH(aq) \rightarrow PHENOOH$	$C235C6CO3H \rightarrow C235C6CO3H(aq)$	$C235C6CO3H(aq) \rightarrow C235C6CO3H$	$C6CO2OHPAN \rightarrow C6CO2OHPAN(aq)$	$C6CO2OHPAN(aq) \rightarrow C6CO2OHPAN$	$C6COOHCO3H \rightarrow C6COOHCO3H(aq)$	$C6COOHCO3H(aq) \rightarrow C6COOHCO3H$	$C6H5CH2OOH \rightarrow C6H5CH2OOH(aq)$	$C6H5CH2OOH(aq) \rightarrow C6H5CH2OOH$	$C6H5CO3H \rightarrow C6H5CO3H(aq)$	$C6H5CO3H(aq) \rightarrow C6H5CO3H$	$C71600H \rightarrow C71600H(aq)$	$C716OOH(aq) \rightarrow C716OOH$	$C72100H \rightarrow C72100H(aq)$	$C721OOH(aq) \rightarrow C721OOH$	$C722OOH \rightarrow C722OOH(aq)$	$C722OOH(aq) \rightarrow C722OOH$	$C7C04DB \rightarrow C7C04DB(aq)$	$C7CO4DB(aq) \rightarrow C7CO4DB$	$C7PAN3 \rightarrow C7PAN3(aq)$	$C7PAN3(aq) \rightarrow C7PAN3$	$CO235C6CHO \rightarrow CO235C6CHO(aq)$	$CO235C6CHO(aq) \rightarrow CO235C6CHO$	$CRESOL \rightarrow CRESOL(aq)$	$CRESOL(aq) \rightarrow CRESOL$	$CRESOOH \rightarrow CRESOOH(aq)$	$CRESOOH(aq) \rightarrow CRESOOH$	$DNCRES \rightarrow DNCRES(aq)$	$DNCRES(aq) \rightarrow DNCRES$	$DNCRESOOH \rightarrow DNCRESOOH(aq)$	$DNCRESOOH(aq) \rightarrow DNCRESOOH$	$MCATEC1O \rightarrow MCATEC1O(aq)$	$MCATEC1O(aq) \rightarrow MCATEC1O$	$MCATEC1OOH \rightarrow MCATEC1OOH(aq)$
labels	TrAa01C	TrAa01C	TrAa01C	TrAa01C	TrAa01CN	TrAa01CN	TrAa01C	TrAa01C	TrAa01C	TrAa01C	TrAa01C	TrAa01C	TrAa01C	TrAa01C	TrAa01C	TrAa01C	TrAa01C	TrAa01C	TrAa01C	TrAa01C	TrAa01CN	TrAa01CN	TrAa01C	TrAa01C	TrAa01C	TrAa01C	TrAa01C	TrAa01C	TrAa01CN	TrAa01CN	TrAa01CN	TrAa01CN	TrAa01C	TrAa01C	TrAa01C
#	H46037f_a01	H46037b_a01	H47000f_a01	H47000b_a01	H47001f_a01	H47001b_a01	H47002f_a01	H47002b_a01	H47003f_a01	H47003b_a01	H47004f_a01	H47004b_a01	H47005f_a01	H47005b_a01	H47006f_a01	H47006b_a01	H47007f_a01	H47007b_a01	H47008f_a01	H47008b_a01	H47009f_a01	H47009b_a01	H47010f_a01	H47010b_a01	H47011f_a01	H47011b_a01	H47012f_a01	H47012b_a01	H47013f_a01	H47013b_a01	H47014f_a01	H47014b_a01	H47015f_a01	H47015b_a01	H47016f_a01

#	lahele	reaction	rate coefficient	reference
H47016b_a01	TrAa01C	$MCATEC100H(aq) \rightarrow MCATEC100H$	k_exb(01,ind_MCATEC100H)	see general notes [*]
H47017f_a01	TrAa01C	$MCATECHOL \rightarrow MCATECHOL(aq)$	k_exf(01,ind_MCATECHOL)	see general notes [*]
H47017b_a01	TrAa01C	$MCATECHOL(aq) \rightarrow MCATECHOL$	k_exb(01,ind_MCATECHOL)	see general notes [*]
H47018f_a01	TrAa01CN	$MNCATECH \rightarrow MNCATECH(aq)$	k_exf(01,ind_MNCATECH)	see general notes [*]
H47018b_a01	TrAa01CN	$MNCATECH(aq) \rightarrow MNCATECH$	k_exb(01,ind_MNCATECH)	see general notes [*]
H47019f_a01	TrAa01CN	$MNCATECOOH \rightarrow MNCATECOOH(aq)$	k_exf(01,ind_MNCATECOOH)	see general notes [*]
H47019b_a01	TrAa01CN	$MNCATECOOH(aq) \rightarrow MNCATECOOH$	k_exb(01,ind_MNCATECOOH)	see general notes [*]
H47020f_a01	TrAa01CN	$MINNCATCOOH \rightarrow MNNCATCOOH(aq)$	k_exf(01,ind_MNNCATCOOH)	see general notes [*]
H47020b_a01	TrAa01CN	$MNNCATCOOH(aq) \rightarrow MNNCATCOOH$	k_exb(01,ind_MNNCATCOOH)	see general notes [*]
H47021f_a01	TrAa01CN	$NCRESOOH \rightarrow NCRESOOH(aq)$	k_exf(01,ind_NCRESOOH)	see general notes [*]
H47021b_a01	TrAa01CN	$NCRESOOH(aq) \rightarrow NCRESOOH$	k_exb(01,ind_NCRESOOH)	see general notes [*]
H47022f_a01	TrAa01CN	$NDNCRESOOH \rightarrow NDNCRESOOH(aq)$	k_exf(01, ind_NDNCRESOOH)	see general notes [*]
H47022b_a01	TrAa01CN	$NDNCRESOOH(aq) \rightarrow NDNCRESOOH$	k_exb(01, ind_NDNCRESOOH)	see general notes [*]
H47023f_a01	TrAa01C	$OXYL1OOH \rightarrow OXYL1OOH(aq)$	k_exf(01,ind_OXYL100H)	see general notes [*]
H47023b_a01	TrAa01C	$OXYLIOUH(aq) \rightarrow OXYLIOUH$	k_exb(01,ind_UXYL1UUH)	see general notes [*]
H470241_401	$TrA_{a}01C$	$PHCOOH(ag) \rightarrow PHCOOH$	k_exh(01 ind PHCOOH)	see general notes
 H47025f_a01	TrAa01C	TLBIPEROOH $\rightarrow$ TLBIPEROOH(aq)	k_exf(01,ind_TLBIPEROOH)	see general notes [*]
H47025b_a01	TrAa01C	$TLBIPEROOH(aq) \rightarrow TLBIPEROOH$	k_exb(01,ind_TLBIPEROOH)	see general notes [*]
H47026f_a01	TrAa01C	TLEMUCCO $\rightarrow$ TLEMUCCO(aq)	k_exf(01,ind_TLEMUCCO)	see general notes [*]
H47026b_a01	TrAa01C	$TLEMUCCO(aq) \rightarrow TLEMUCCO$	k_exb(01, ind_TLEMUCCO)	see general notes [*]
H47027f_a01	TrAa01C	$TLEMUCCO2H \rightarrow TLEMUCCO2H(aq)$	k_exf(01,ind_TLEMUCC02H)	see general notes [*]
H47027b_a01	TrAa01C	$TLEMUCCO2H(aq) \rightarrow TLEMUCCO2H$	k_exb(01, ind_TLEMUCC02H)	see general notes [*]
H47028f_a01	TrAa01C	$TLEMUCCO3H \rightarrow TLEMUCCO3H(aq)$	k_exf(01,ind_TLEMUCCO3H)	see general notes [*]
H47028b_a01	TrAa01C	$TLEMUCCO3H(aq) \rightarrow TLEMUCCO3H$	k_exb(01,ind_TLEMUCCO3H)	see general notes [*]
H47029f_a01	TrAa01CN	TLEMUCNO3 $\rightarrow$ TLEMUCNO3(aq)	k_exf(01,ind_TLEMUCNO3)	see general notes [*]
H47029b_a01	TrAa01CN	$TLEMUCNO3(aq) \rightarrow TLEMUCNO3$	k_exb(01, ind_TLEMUCNO3)	see general notes [*]
H47030f_a01	TrAa01C	$TLEMUCOOH \rightarrow TLEMUCOOH(aq)$	k_exf(01,ind_TLEMUCOOH)	see general notes [*]
H47030b_a01	TrAa01C	$TLEMUCOOH(aq) \rightarrow TLEMUCOOH$	k_exb(01, ind_TLEMUCOOH)	see general notes [*]
H47031f_a01	TrAa01C	TLOBIPEROH $\rightarrow$ TLOBIPEROH(aq)	k_exf(01,ind_TLOBIPEROH)	see general notes [*]
H47031b_a01	TrAa01C	$TLOBIPEROH(aq) \rightarrow TLOBIPEROH$	k_exb(01,ind_TLOBIPEROH)	see general notes [*]
H47032f_a01	TrAa01C	$TOL10 \rightarrow TOL10(aq)$	k_exf(01,ind_TOL10)	see general notes [*]
H47032b_a01	TrAa01C	$TOL1O(aq) \rightarrow TOL1O$	k_exb(01, ind_TOL10)	see general notes [*]
H48000f_a01	TrAa01C	$C721CHO \rightarrow C721CHO(aq)$	k_exf(01,ind_C721CHO)	see general notes [*]
H48000b_a01	TrAa01C	$C721CHO(aq) \rightarrow C721CHO$	k_exb(01,ind_C721CH0)	see general notes [*]

reference	see general notes [*]	see general notes [*]	see general notes [*]	see general notes [*]	see general notes [*]	see general notes [*]	see general notes [*]	see general notes [*]	see general notes [*]	see general notes [*]	see general notes [*]	see general notes [*]	see general notes [*]	see general notes [*]	see general notes [*]	see general notes [*]	see general notes [*]	see general notes [*]	see general notes [*]	see general notes [*]	see general notes [*]	see general notes [*]	see general notes [*]	see general notes [*]	see general notes [*]	see general notes [*]	see general notes [*]	see general notes [*]	see general notes [*]	see general notes [*]	see general notes [*]	see general notes [*]	see general notes [*]	see general notes [*]	see general notes [*]
rate coefficient	k_exf(01,ind_C721C03H)	k_exb(01, ind_C721C03H)	k_exf(01,ind_C721PAN)	k_exb(01,ind_C721PAN)	k_exf(01, ind_C810ND3)	k_exb(01,ind_C810ND3)	k_exf(01,ind_C81000H)	k_exb(01,ind_C81000H)	k_exf(01,ind_C81200H)	k_exb(01,ind_C81200H)	k_exf(01,ind_C81300H)	k_exb(01,ind_C81300H)	k_exf(01,ind_C8500H)	k_exb(01,ind_C8500H)	k_exf(01,ind_C8600H)	k_exb(01,ind_C8600H)	k_exf(01,ind_C89ND3)	k_exb(01,ind_C89ND3)	k_exf(01,ind_C8900H)	k_exb(01,ind_C8900H)	k_exf(01,ind_C8BC)	k_exb(01,ind_C8BC)	k_exf(01,ind_C8BCCD)	k_exb(01,ind_C8BCCD)	k_exf(01,ind_C8BCN03)	k_exb(01,ind_C8BCND3)	k_exf(01,ind_C8BCOOH)	k_exb(01,ind_C8BCOOH)	k_exf(01,ind_NORPINIC)	k_exb(01,ind_NORPINIC)	k_exf(01,ind_STYRENOOH)	k_exb(01,ind_STYRENOOH)	k_exf(01,ind_C811C03H)	k_exb(01,ind_C811C03H)	k_exf(01,ind_C811PAN)
reaction	$C721CO3H \rightarrow C721CO3H(aq)$	$C721CO3H(aq) \rightarrow C721CO3H$	$C721PAN \rightarrow C721PAN(aq)$	$C721PAN(aq) \rightarrow C721PAN$	$C810NO3 \rightarrow C810NO3(aq)$	$C810NO3(aq) \rightarrow C810NO3$	$C81000H \rightarrow C81000H(aq)$	$C810OOH(aq) \rightarrow C810OOH$	$C81200H \rightarrow C81200H(aq)$	$C812OOH(aq) \rightarrow C812OOH$	$C81300H \rightarrow C81300H(aq)$	$C813OOH(aq) \rightarrow C813OOH$	$C8500H \rightarrow C8500H(aq)$	$C85OOH(aq) \rightarrow C85OOH$	$C8600H \rightarrow C8600H(aq)$	$C86OOH(aq) \rightarrow C86OOH$	$C89NO3 \rightarrow C89NO3(aq)$	$C89NO3(aq) \rightarrow C89NO3$	$C89OOH \rightarrow C89OOH(aq)$	$C89OOH(aq) \rightarrow C89OOH$	$CSBC \rightarrow CSBC(aq)$	$CSBC(aq) \rightarrow CSBC$	$CSBCCO \rightarrow CSBCCO(aq)$	$CSBCCO(aq) \rightarrow CSBCCO$	$CSBCNO3 \rightarrow CSBCNO3(aq)$	$C8BCNO3(aq) \rightarrow C8BCNO3$	$CSBCOOH \rightarrow CSBCOOH(aq)$	$CSBCOOH(aq) \rightarrow CSBCOOH$	$NORPINIC \rightarrow NORPINIC(aq)$	$NORPINIC(aq) \rightarrow NORPINIC$	$STYRENOOH \rightarrow STYRENOOH(aq)$	$STYRENOOH(aq) \rightarrow STYRENOOH$	$C811CO3H \rightarrow C811CO3H(aq)$		$C811PAN \rightarrow C811PAN(aq)$
labels	TrAa01C	TrAa01C	TrAa01CN	TrAa01CN	TrAa01CN	TrAa01CN	TrAa01C	TrAa01C	TrAa01C	TrAa01C	TrAa01C	TrAa01C	TrAa01C	TrAa01C	TrAa01C	TrAa01C	TrAa01CN	TrAa01CN	TrAa01C	TrAa01C	TrAa01C	TrAa01C	TrAa01C	TrAa01C	TrAa01CN	TrAa01CN	TrAa01C	TrAa01C	TrAa01C	TrAa01C	TrAa01C	TrAa01C	TrAa01C	TrAa01C	TrAa01CN
#	H48001f_a01	H48001b_a01	H48002f_a01	H48002b_a01	H48003f_a01	H48003b_a01	H48004f_a01	H48004b_a01	H48005f_a01	H48005b_a01	H48006f_a01	H48006b_a01	H48007f_a01	H48007b_a01	H48008f_a01	H48008b_a01	H48009f_a01	H48009b_a01	H48010f_a01	H48010b_a01	H48011f_a01	H48011b_a01	H48012f_a01	H48012b_a01	H48013f_a01	H48013b_a01	H48014f_a01	H48014b_a01	H48015f_a01	H48015b_a01	H48016f_a01	H48016b_a01	H49000f_a01	H49000b_a01	H49001f_a01

see general notes [*] see general notes [*]	k_exf(01,ind_BPINANO3)	$BPINANO3 \rightarrow BPINANO3(aq)$	IrAa01CN	H410000f_a01
see general notes [*]				
	k_exb(01, ind_PINIC)	$PINIC(aq) \rightarrow PINIC$	TrAa01C	H49017b_a01
see general notes [*]	k_exf(01,ind_PINIC)	$PINIC \rightarrow PINIC(aq)$	TrAa01C	H49017f_a01
see general notes [*]	k_exb(01,ind_NORPINENOL)	$NORPINENOL(aq) \rightarrow NORPINENOL$	TrAa01C	H49016b_a01
see general notes [*]	k_exf(01,ind_NORPINENOL)	NORPINENOL $\rightarrow$ NORPINENOL(aq)	TrAa01C	H49016f_a01
see general notes [*]	k_exb(01,ind_NORPINAL)	$NORPINAL(aq) \rightarrow NORPINAL$	TrAa01C	H49015b_a01
see general notes [*]	k_exf(01,ind_NORPINAL)	$NORPINAL \rightarrow NORPINAL(aq)$	TrAa01C	H49015f_a01
see general notes [*]	k_exb(01,ind_NOPINOO)	$NOPINOO(aq) \rightarrow NOPINOO$	TrAa01C	H49014b_a01
see general notes [*]	k_exf(01,ind_NOPINOO)	$NOPINOO \rightarrow NOPINOO(aq)$	TrAa01C	$H49014f_a01$
see general notes [*]	k_exb(01,ind_NOPINONE)	$NOPINONE(aq) \rightarrow NOPINONE$	TrAa01C	H49013b_a01
see general notes [*]	k_exf(01,ind_NOPINONE)	$NOPINONE \rightarrow NOPINONE(aq)$	TrAa01C	H49013f_a01
see general notes [*]	k_exb(01,ind_NOPINDOOH)	$NOPINDOOH(aq) \rightarrow NOPINDOOH$	TrAa01C	H49012b_a01
see general notes [*]	k_exf(01,ind_NOPINDOOH)	$NOPINDOOH \rightarrow NOPINDOOH(aq)$	TrAa01C	H49012f_a01
see general notes [*]	k_exb(01,ind_NOPINDCO)	$NOPINDCO(aq) \rightarrow NOPINDCO$	TrAa01C	H49011b_a01
see general notes [*]	k_exf(01,ind_NOPINDCO)	$NOPINDCO \rightarrow NOPINDCO(aq)$	TrAa01C	H49011f_a01
see general notes [*]	k_exb(01,ind_C9PAN2)	$C9PAN2(aq) \rightarrow C9PAN2$	TrAa01CN	H49010b_a01
see general notes [*]	k_exf(01,ind_C9PAN2)	$C9PAN2 \rightarrow C9PAN2(aq)$	TrAa01CN	H49010f_a01
see general notes [*]	k_exb(01,ind_C9800H)	$C98OOH(aq) \rightarrow C98OOH$	TrAa01C	H49009b_a01
see general notes [*]	k_exf(01,ind_C9800H)	$C98OOH \rightarrow C98OOH(aq)$	TrAa01C	H49009f_a01
see general notes [*]	k_exb(01,ind_C9700H)	$C97OOH(aq) \rightarrow C97OOH$	TrAa01C	H49008b_a01
see general notes [*]	k_exf(01,ind_C9700H)	$C97OOH \rightarrow C97OOH(aq)$	TrAa01C	H49008f_a01
see general notes [*]	k_exb(01,ind_C9600H)	$C96OOH(aq) \rightarrow C96OOH$	TrAa01C	H49007b_a01
see general notes [*]	k_exf(01,ind_C9600H)	$C96OOH \rightarrow C96OOH(aq)$	TrAa01C	H49007f_a01
see general notes [*]	k_exb(01,ind_C96NO3)	$C96NO3(aq) \rightarrow C96NO3$	TrAa01CN	H49006b_a01
see general notes [*]	$k_{exf}(01, ind_{C96NO3})$	$C96NO3 \rightarrow C96NO3(aq)$	TrAa01CN	H49006f_a01
see general notes [*]	k_exb(01,ind_C89PAN)	$C89PAN(aq) \rightarrow C89PAN$	TrAa01CN	H49005b_a01
see general notes [*]	k_exf(01,ind_C89PAN)	$C89PAN \rightarrow C89PAN(aq)$	TrAa01CN	H49005f_a01
see general notes [*]	k_exb(01,ind_C89CO3H)	$C89CO3H(aq) \rightarrow C89CO3H$	TrAa01C	H49004b_a01
see general notes [*]	k_exf(01,ind_C89C03H)	$C89CO3H \rightarrow C89CO3H(aq)$	TrAa01C	H49004f_a01
see general notes [*]	k_exb(01,ind_C89C02H)	$C89CO2H(aq) \rightarrow C89CO2H$	TrAa01C	H49003b_a01
see general notes [*]	k_exf(01,ind_C89C02H)	$C89CO2H \rightarrow C89CO2H(aq)$	TrAa01C	H49003f_a01
see general notes [*]	k_exb(01,ind_C85C03H)	$C85CO3H(aq) \rightarrow C85CO3H$	TrAa01C	H49002b_a01
see general notes [*]	k_exf(01,ind_C85C03H)	$C85CO3H \rightarrow C85CO3H(aq)$	TrAa01C	H49002f_a01
see general notes [*]	k_exb(01,ind_C811PAN)	$C811PAN(aq) \rightarrow C811PAN$	TrAa01CN	H49001b_a01
reference	rate coefficient	reaction	labels	#

reference	see general notes [*]	see general notes [*]	see general notes [*]	see general notes [*]	see general notes *	see general notes [*]	see general notes [*]	see general notes [*]	see general notes [*]	see general notes [*]	see general notes [*]	see general notes [*]	see general notes [*]	see general notes [*]	see general notes [*]	see general notes [*]	see general notes [*]	see general notes [*]	see general notes [*]	see general notes [*]	see general notes [*]	see general notes [*]	see general notes [*]	see general notes [*]	see general notes [*]	see general notes *	see general notes [*]	see general notes *	see general notes [*]	see general notes *	see general notes [*]	see general notes *	see general notes [*]
rate coefficient	k_exf(01,ind_BPINAOOH)	k_exb(01, ind_BPINAOOH)	k_exf(01, ind_C106ND3)	k_exb(01, ind_C106ND3)	k_exf(01,ind_C10600H)	k_exb(01, ind_C10600H)	k_exf(01, ind_C109CD)	k_exb(01, ind_C109CD)	k_exf(01,ind_C10900H)	k_exb(01, ind_C10900H)	k_exf(01,ind_C10PAN2)	k_exb(01, ind_C10PAN2)	k_exf(01,ind_LAPINABNO3)	k_exb(01, ind_LAPINABNO3)	k_exf(01,ind_LAPINABOOH)	k_exb(01, ind_LAPINABOOH)	k_exf(01,ind_LNAPINABOOH)	k_exb(01, ind_LNAPINABOOH)	k_exf(01,ind_LNBPINABOOH)	k_exb(01, ind_LNBPINABOOH)	k_exf(01,ind_MENTHEN6ONE)	k_exb(01,ind_MENTHEN6ONE)	k_exf(01,ind_0H2MENTHEN60NE)	k_exb(01,ind_0H2MENTHEN60NE)	k_exf(01,ind_PERPINONIC)	k_exb(01, ind_PERPINONIC)	k_exf(01,ind_PINAL)	k_exb(01, ind_PINAL)	k_exf(01,ind_PINALNO3)	k_exb(01, ind_PINALNO3)	k_exf(01,ind_PINALOOH)	k_exb(01,ind_PINALOOH)	k exf(01.ind PINENOL)
reaction	$BPINAOOH \rightarrow BPINAOOH(aq)$	$BPINAOOH(aq) \rightarrow BPINAOOH$	$C106NO3 \rightarrow C106NO3(aq)$	$C106NO3(aq) \rightarrow C106NO3$	$C106OOH \rightarrow C106OOH(aq)$	$C106OOH(aq) \rightarrow C106OOH$	$C109CO \rightarrow C109CO(aq)$	$C109CO(aq) \rightarrow C109CO$	$C109OOH \rightarrow C109OOH(aq)$	$C109OOH(aq) \rightarrow C109OOH$	$C10PAN2 \rightarrow C10PAN2(aq)$	$C10PAN2(aq) \rightarrow C10PAN2$	$LAPINABNO3 \rightarrow LAPINABNO3(aq)$	$LAPINABNO3(aq) \rightarrow LAPINABNO3$	$LAPINABOOH \rightarrow LAPINABOOH(aq)$	$LAPINABOOH(aq) \rightarrow LAPINABOOH$	$LNAPINABOOH \rightarrow LNAPINABOOH(aq)$	$LNAPINABOOH(aq) \rightarrow LNAPINABOOH$	$LNBPINABOOH \rightarrow LNBPINABOOH(aq)$	$LNBPINABOOH(aq) \rightarrow LNBPINABOOH$	$MENTHEN6ONE \rightarrow MENTHEN6ONE(aq)$	$MENTHEN6ONE(aq) \rightarrow MENTHEN6ONE$	20HMENTHEN6ONE → 20HMENTHEN6ONE(aq)	20HMENTHEN6ONE(aq) → 20HMENTHEN6ONE	$PERPINONIC \rightarrow PERPINONIC(aq)$	$PERPINONIC(aq) \rightarrow PERPINONIC$	$PINAL \rightarrow PINAL(aq)$	$PINAL(aq) \rightarrow PINAL$	$PINALNO3 \rightarrow PINALNO3(aq)$	$PINALNO3(aq) \rightarrow PINALNO3$	$PINALOOH \rightarrow PINALOOH(aq)$	$PINALOOH(aq) \rightarrow PINALOOH$	$PINEOI \rightarrow PINEOI (ac)$
labels	TrAa01C	TrAa01C	TrAa01CN	TrAa01CN	TrAa01C	TrAa01C	TrAa01C	TrAa01C	TrAa01C	TrAa01C	TrAa01CN	TrAa01CN	TrAa01CN	TrAa01CN	TrAa01C	TrAa01C	TrAa01CN	TrAa01CN	TrAa01CN	TrAa01CN	TrAa01C	TrAa01C	TrAa01C	TrAa01C	TrAa01C	TrAa01C	TrAa01C	TrAa01C	TrAa01CN	TrAa01CN	TrAa01C	TrAa01C	TrAa01C
#	H410001f_a01	H410001b_a01	H410002f_a01	H410002b_a01	H410003f_a01	H410003b_a01	H410004f_a01	H410004b_a01	H410005f_a01	H410005b_a01	H410006f_a01	H410006b_a01	H410007f_a01	H410007b_a01	H410008f_a01	H410008b_a01	H410009f_a01	H410009b_a01	H410010f_a01	H410010b_a01	H410011f_a01	H410011b_a01	H410012f_a01	H410012b_a01	H410013f_a01	H410013b_a01	H410014f_a01	H410014b_a01	H410015f_a01	H410015b_a01	H410016f_a01	H410016b_a01	H410017f a01

#	labels	reaction	rate coefficient	reference
H410017b_a01	TrAa01C	$PINEOL(aq) \rightarrow PINEOL$	k_exb(01,ind_PINENOL)	see general notes [*]
H410018f_a01	TrAa01C	$PINONIC \rightarrow PINONIC(aq)$	k_exf(01,ind_PINONIC)	see general notes [*]
H410018b_a01	TrAa01C	$PINONIC(aq) \rightarrow PINONIC$	k_exb(01,ind_PINONIC)	see general notes [*]
H410019f_a01	TrAa01CN	$RO6R1NO3 \rightarrow RO6R1NO3(aq)$	k_exf(01,ind_RO6R1NO3)	see general notes [*]
H410019b_a01	TrAa01CN	$RO6R1NO3(aq) \rightarrow RO6R1NO3$	k_exb(01,ind_RO6R1NO3)	see general notes [*]
H410020f_a01	TrAa01CN	$ROO6R1NO3 \rightarrow ROO6R1NO3(aq)$	k_exf(01,ind_ROO6R1NO3)	see general notes [*]
H410020b_a01	TrAa01CN	$ROO6R1NO3(aq) \rightarrow ROO6R1NO3$	k_exb(01,ind_ROO6R1NO3)	see general notes [*]
H60000f_a01	TrAa01MblScCl	$\mathrm{Cl}_2  ightarrow \mathrm{Cl}_2(\mathrm{aq})$	k_exf(01,ind_C12)	see general notes [*]
H60000b_a01	TrAa01MblScCl	$\mathrm{Cl}_2(\mathrm{aq}) \to \mathrm{Cl}_2$	k_exb(01,ind_C12)	see general notes [*]
H62000f_a01	TrAa01MblScScmCl	$HCl \rightarrow HCl(aq)$	k_exf(01,ind_HC1)	see general notes [*]
H62000b_a01	TrAa01MblScScmCl	$\mathrm{HCl}(\mathrm{aq}) \to \mathrm{HCl}$	k_exb(01,ind_HC1)	see general notes [*]
H62001f_a01	TrAa01MblScCl	$HOC1 \rightarrow HOC1(aq)$	k_exf(01,ind_HOC1)	see general notes [*]
H62001b_a01	TrAa01MblScCl	$HOCl(aq) \rightarrow HOCl$	k_exb(01,ind_HOC1)	see general notes [*]
H63000_a01	TrAa01MblClN	$N_2O_5 + Cl^-(aq) \rightarrow ClNO_2 + NO_3^-(aq)$	k_exf_N205(01) * 5.E2	Behnke et al. $(1994)$ , Behnke et al. $(1007)$
H63001_a01	TrAa01MblClN	$CINO_3 \rightarrow HOCl(aq) + HNO_3(aq)$	k_exf_ClNO3(01) * C(ind_H20_a01)	see general notes [*]
H63002_a01	TrAa01MblClN	$\text{CINO}_3 + \text{Cl}^-(\text{aq}) \rightarrow \text{Cl}_2(\text{aq}) + \text{NO}_3^-(\text{aq})$	k_exf_C1NO3(01) * 5.E2	see general notes [*]
H70000f_a01	TrAa01MblScBr	$Br_2 \rightarrow Br_2(aq)$	k_exf(01,ind_Br2)	see general notes [*]
H70000b_a01	TrAa01MblScBr	$Br_2(aq) \rightarrow Br_2$	k_exb(01,ind_Br2)	see general notes [*]
H72000f_a01	TrAa01MblScScmBr	$HBr \rightarrow HBr(aq)$	k_exf(01,ind_HBr)	see general notes [*]
H72000b_a01	TrAa01MblScScmBr	$\mathrm{HBr}(\mathrm{aq}) \to \mathrm{HBr}$	k_exb(01,ind_HBr)	see general notes [*]
H72001f_a01	TrAa01MblScBr	$HOBr \rightarrow HOBr(aq)$	k_exf(01,ind_HOBr)	see general notes [*]
H72001b_a01	TrAa01MblScBr	$HOBr(aq) \rightarrow HOBr$	k_exb(01,ind_HOBr)	see general notes [*]
H73000_a01	TrAa01MblBrN	$N_2O_5 + Br^-(aq) \rightarrow BrNO_2 + NO_3^-(aq)$	k_exf_N2O5(01) * 3.E5	Behnke et al. (1994), Behnke et al. (1997)
H73001_a01	TrAa01MblBrN	$BrNO_3 \rightarrow HOBr(aq) + HNO_3(aq)$	k_exf_BrNO3(01) * C(ind_H20_a01)	see general notes [*]
H73002_a01	TrAa01MblBrN	$BrNO_3 + Br^-(aq) \rightarrow Br_2(aq) + NO_3^-(aq)$		see general notes [*]
$H76000f_a01$	TrAa01MblScBrCl	$BrCl \rightarrow BrCl(aq)$	k_exf(01,ind_BrC1)	see general notes [*]
H76000b_a01	TrAa01MblScBrCl	$BrCl(aq) \rightarrow BrCl$	k_exb(01,ind_BrC1)	see general notes [*]
H76001_a01	TrAa01MblBrClN	$CINO_3 + Br^-(aq) \rightarrow BrCl(aq) + NO_3^-(aq)$	k_exf_C1NO3(01) * 3.E5	see general notes [*]
H76002_a01	TrAa01MblBrClN	$BrNO_3 + Cl^-(aq) \rightarrow BrCl(aq) + NO_3^-(aq)$	k_exf_BrN03(01) * 5.E2	see general notes [*]
H80000f_a01	TrAa01ScI	$\mathrm{I}_2  ightarrow \mathrm{I}_2(\mathrm{aq})$	k_exf(01,ind_I2)	see general notes [*]
H80000b_a01	TrAa01ScI	$I_2(aq) \rightarrow I_2$	k_exb(01,ind_I2)	see general notes [*]
H81000f_a01	TrAa01MblScI	$IO \rightarrow IO(aq)$	k_exf(01,ind_IO)	see general notes [*]

F	3
abie	-
<u>.</u>	S
able 3: Keversible (	
(Henry's law	/
) equinoria	
and	_
IFFEVERSIDIE	
rsible (Henry's law) equilibria and irreversible ("neterogenous") uptake	( (GL - +
uptake	

$ \begin{array}{cccccccccccccccccccccccccccccccccccc$	#	labels	reaction	rate coefficient	reference
$ \begin{array}{llllllllllllllllllllllllllllllllllll$	H81000b_a01	TrAa01MblScI	$IO(aq) \rightarrow IO$	k_exb(01,ind_IO)	see general notes [*]
$ \begin{array}{llllllllllllllllllllllllllllllllllll$	H81001_a01	TrAa01I	$OIO \rightarrow HOI(aq) + HO_2(aq)$	k_exf(01,ind_0I0)	see general notes [*]
$ \begin{array}{llllllllllllllllllllllllllllllllllll$	H81002_a01	TrAa01I	$I_2O_2 \rightarrow HOI(aq) + H^+(aq) + IO_2^-(aq)$	k_exf(01,ind_I202)	see general notes *
$ \begin{array}{llllllllllllllllllllllllllllllllllll$	H82000f_a01	TrAa01MblScI	$HOI \rightarrow HOI(aq)$	k_exf(01,ind_HOI)	see general notes [*]
$ \begin{array}{llllllllllllllllllllllllllllllllllll$	H82000b_a01	TrAa01MblScI	$HOI(aq) \rightarrow HOI$	k_exb(01,ind_HOI)	see general notes [*]
$ \begin{array}{llllllllllllllllllllllllllllllllllll$	H82001_a01	lScI	$\mathrm{HI} \rightarrow \mathrm{H^+(aq)} + \mathrm{I^-(aq)}$	$k_{ m mt}({ m HI}) \cdot lwc$	see general notes [*]
$ \begin{array}{llllllllllllllllllllllllllllllllllll$	H82002_a01		$HIO_3 \rightarrow IO_3^-(aq) + H^+(aq)$	$k_{ m mt}({ m HIO_3}) \cdot lwc$	see general notes [*]
$\label{eq:constraint} INO_3 \rightarrow HOI(aq) + HNO_3(aq) \\ TrAa01MblScCII ICI \rightarrow ICI(aq) \\ TrAa01MblScCII ICI \rightarrow ICI(aq) \rightarrow ICI \\ TrAa01MblScBrI IBr \rightarrow IBr(aq) \rightarrow IBr \\ TrAa01MblScBrI IBr \rightarrow IBr(aq) \rightarrow IBr \\ TrAa01MblScScmS SO_2 \rightarrow SO_2(aq) \\ TrAa01MblScScmS SO_2 (aq) \rightarrow SO_2 (aq) \\ TrAa01MblScScmS SO_2 (aq) \rightarrow SO_2 (aq) \\ TrAa01MblScScmS NSO_3 (aq) \rightarrow H_2SO_4 (aq) \\ TrAa01MblScScmS NSO_3 (aq) \rightarrow NSO (aq) \\ TrAa01CS DMSO (aq) \rightarrow DMSO (aq) \\ TrAa01CS DMSO (aq) \rightarrow DMSO (aq) \\ TrAa01CS DMSO (aq) \rightarrow DMSO (aq) \\ TrAa01CS DMSO (aq) \rightarrow MS (aq) \\ TrAa01CS DMSO (aq) \rightarrow H_2SO_3 (aq) + H^+(aq) \\ TrAa01CS DMSO (aq) \rightarrow HSO (aq) \\ TrAa01Hg Hg (aq) \rightarrow Hg (aq) \\ TrAa01Hg Hg (aq) \rightarrow Hg (aq) \\ TrAa01Hg Hg (aq) \rightarrow Hg (aq) \\ TrAa01Hg Hg CO_2 (aq) \rightarrow HgO (aq) \\ TrAa01Hg HgCO_2 \rightarrow HgCO_2 (aq) \\ TrAa01BrHg HgCO_2 \rightarrow HgCO_2 (aq) \\ TrAa01BrHg HgBr_2 (aq) \rightarrow Hg CO_2 (aq) \\ TrAa01BrHg HgBr_2 (aq) \rightarrow Hg CO_2 (aq) \\ TrAa01BrHg HgBr_2 (aq) \rightarrow HgO (aq) \\ TrAa01BrHg HgBr_2 (aq) \rightarrow HgO (aq) \\ TrAa01BrCHHg BrHgOBr (aq) \rightarrow BrHgOBr (aq) \\ TrAa01BrCHg CHHgBr (aq) \rightarrow BrHgOBr (aq) \\ TrAa01BrCHg CHHgOBr (aq) \\ TrAa01BrCHG CHHGB T \\ TrAa01BrCHG CHHGBr (aq) \\ TRA01BrCHG CHHGBr (aq) \\ $	H83000_a01		$INO_2 \rightarrow HOI(aq) + HONO(aq)$	k_exf(01,ind_INO2)	see general notes [*]
$ \begin{array}{c c} TrAa01MblscCll & ICl \rightarrow ICl (aq) \\ TrAa01MblscCll & ICl (aq) \rightarrow ICl \\ TrAa01MblscBrl & Br \rightarrow IBr (aq) \\ TrAa01MblscBrl & Br (aq) \rightarrow IBr \\ TrAa01MblscStmS & SO_2 (aq) \rightarrow SO_2 \\ TrAa01MblscscmS & SO_2 (aq) \rightarrow SO_2 \\ TrAa01MblscscmS & SO_2 (aq) \rightarrow SO_2 \\ TrAa01MblscscmS & H_2SO_4 \rightarrow H_2SO_4 (aq) \\ TrAa01CS & DMSO (aq) \rightarrow DMSO (aq) \\ TrAa01CS & DMSO (aq) \rightarrow Hr(aq) \\ TrAa01CS & DMSO (aq) \rightarrow Hr(aq) \\ TrAa01Lg & Hg (aq) \rightarrow Hg \\ 1 & TrAa01Hg & Hg (aq) \rightarrow Hg \\ 1 & TrAa01Hg & Hg (aq) \rightarrow Hg \\ 1 & TrAa01Hg & Hg (aq) \rightarrow Hg \\ 1 & TrAa01Hg & Hg (aq) \\ 1 & TrAa01Hg & Hg (aq) \rightarrow Hg \\ 1 & TrAa01Hg & Hg (aq) \rightarrow Hg \\ 1 & TrAa01Hg & Hg (aq) \rightarrow Hg \\ 1 & TrAa01Hg & Hg (aq) \rightarrow Hg \\ 1 & TrAa01Hg & Hg (aq) \rightarrow Hg \\ 1 & TrAa01Hg & Hg (aq) \rightarrow Hg \\ 1 & TrAa01Hg & Hg (aq) \rightarrow Hg \\ 1 & TrAa01Hg & Hg (aq) \rightarrow Hg \\ 1 & TrAa01Hg & Hg (aq) \rightarrow Hg \\ 1 & TrAa01Hg & Hg (aq) \rightarrow Hg \\ 1 & TrAa01Hg & Hg (aq) \rightarrow Hg \\ 1 & TrAa01Hg & Hg (aq) \rightarrow Hg \\ 1 & TrAa01Hg & Hg (aq) \rightarrow Hg \\ 1 & TrAa01Hg & Hg (aq) \rightarrow Hg \\ 1 & TrAa01Hg & Hg (aq) \rightarrow Hg \\ 1 & TrAa01Hg & Hg (aq) \rightarrow Hg \\ 1 & TrAa01Hg & Hg Cl_2 \rightarrow Hg Cl_2 (aq) \\ 1 & TrAa01Hg & Hg Cl_2 (aq) \rightarrow Hg \\ 1 & TrAa01Hg & Hg Cl_2 (aq) \rightarrow Hg \\ 1 & TrAa01Hr & Hg Brr_2 (aq) \rightarrow Hg \\ 1 & TrAa01BrrHg & BrrHg OBr (aq) \rightarrow BrrHg OBr (aq) \\ 1 & TrAa01BrrHg & BrrHg OBr (aq) \rightarrow BrrHg OBr (aq) \\ 1 & TrAa01BrrHg & BrrHg OBr (aq) \rightarrow BrrHg OBr (aq) \\ 1 & TrAa01BrrHg & BrrHg OBr (aq) \rightarrow BrrHg OBr (aq) \\ 1 & TrAa01BrrCHg & CIHg Brr \rightarrow CIHg OBr (aq) \\ 1 & TrAa01BrrHg & BrrHg OBr (aq) \rightarrow BrrHg OBr (aq) \\ 1 & TrAa01BrrCHg & CIHg OBr \rightarrow CIHg OBr (aq) \\ 1 & TrAa01BrrCHg & CIHg OBr \rightarrow CIHg OBr (aq) \\ 1 & TrAa01BrrCHg & CIHg OBr \rightarrow CIHg OBr (aq) \\ 2 & TrAa01BrrCHg & TrAa01Brr$	H83001_a01		$INO_3 \rightarrow HOI(aq) + HNO_3(aq)$	k_exf(01,ind_INO3)	see general notes *
$ \begin{array}{ c c c c c c c c c c c c c c c c c c c$	H86000f_a01		$ICI \rightarrow ICl(aq)$	k_exf(01,ind_IC1)	see general notes [*]
$ \begin{array}{ c c c c c c c c c c c c c c c c c c c$	H86000b_a01		$ICl(aq) \rightarrow ICl$	k_exb(01, ind_IC1)	see general notes [*]
$\begin{array}{ c c c c c c c c c c c c c c c c c c c$	H87000f_a01	TrAa01MblScBrI	$\text{IBr} \rightarrow \text{IBr}(\text{aq})$	k_exf(01, ind_IBr)	see general notes [*]
$\begin{array}{c c} TrAa01MblScScmS & SO_2 \rightarrow SO_2(aq) \\ TrAa01MblScScmS & SO_2(aq) \rightarrow SO_2 \\ TrAa01MblScScmS & H_2SO_4 \rightarrow H_2SO_4(aq) \\ TrAa01CS & DMSO \rightarrow DMSO(aq) \\ TrAa01CS & DMSO(aq) \rightarrow DMSO \\ 1 & TrAa01Lg & Hg \rightarrow Hg (aq) \\ 1 & TrAa01Hg & Hg \rightarrow Hg (aq) \\ 1 & TrAa01Hg & Hg \rightarrow Hg (aq) \\ 1 & TrAa01Hg & Hg \rightarrow Hg (aq) \\ 1 & TrAa01Hg & Hg O \rightarrow Hg O (aq) \\ 1 & TrAa01Hg & Hg C_{12} (aq) \rightarrow Hg \\ 1 & TrAa01Hg & Hg C_{12} (aq) \rightarrow Hg O \\ 1 & TrAa01Hg & Hg C_{12} (aq) \rightarrow Hg O \\ 1 & TrAa01Hg & Hg C_{12} (aq) \rightarrow Hg C_{12} \\ 1 & TrAa01Hg & Hg C_{12} (aq) \rightarrow Hg C_{12} \\ 1 & TrAa01Hg & Hg C_{12} (aq) \rightarrow Hg C_{12} \\ 1 & TrAa01Hg & Hg C_{12} (aq) \rightarrow Hg C_{12} \\ 1 & TrAa01BrHg & Hg Dr_2 (aq) \rightarrow Hg Br_2 (aq) \\ 1 & TrAa01BrHg & BrHg OBr (aq) \rightarrow BrHg OBr (aq) \\ 1 & TrAa01BrHg & BrHg OBr (aq) \rightarrow BrHg OBr (aq) \\ 1 & TrAa01BrHg & BrHg OBr (aq) \rightarrow BrHg OBr (aq) \\ 1 & TrAa01BrHg & BrHg OBr (aq) \rightarrow BrHg OBr (aq) \\ 1 & TrAa01BrHg & BrHg OBr (aq) \rightarrow BrHg OBr (aq) \\ 1 & TrAa01BrHg & BrHg OBr (aq) \rightarrow BrHg OBr (aq) \\ 1 & TrAa01BrHg & BrHg OBr (aq) \rightarrow BrHg OBr (aq) \\ 1 & TrAa01BrHg & BrHg OBr (aq) \rightarrow BrHg OBr (aq) \\ 1 & TrAa01BrHg & BrHg OBr (aq) \rightarrow BrHg OBr (aq) \\ 1 & TrAa01BrHg & BrHg OBr (aq) \rightarrow BrHg OBr (aq) \\ 1 & TrAa01BrHg & BrHg OBr (aq) \rightarrow BrHg OBr (aq) \\ 2 & TrAa01Br CHHg & CHHg OBr (aq) \\ 2 & TrAa01Br CHHg & CHHg OBr (aq) \\ 2 & TrAa01Br CHHg & CHHg OBr (aq) \\ 3 & TrAa01Br CHHg & CHHg OBr (aq) \\ 3 & TrAa01Br CHHg & TrAa01Br CHHg & TrAa01Br CHHg \\ 3 & TrAa01Br CHHg & TrAa01Br CHHg & TrAa01Br CHHg & TrAa01Br CHg \\ 3 & TrAa01Br CHHg & TrAa01Br CHHg & TrAa01Br CHg & TrAa01Br CHHg & TrAa01Br CHg & TrAa01Br$	H87000b_a01	TrAa01MblScBrI	$\operatorname{IBr}(\operatorname{aq}) \to \operatorname{IBr}$	k_exb(01, ind_IBr)	see general notes [*]
$\begin{array}{llllllllllllllllllllllllllllllllllll$	H91000f_a01	TrAa01MblScScmS	$\mathrm{SO}_2  ightarrow \mathrm{SO}_2(\mathrm{aq})$	k_exf(01,ind_S02)	see general notes [*]
$\begin{array}{llllllllllllllllllllllllllllllllllll$	H91000b_a01	TrAa01MblScScmS	$\mathrm{SO}_2(\mathrm{aq})  ightarrow \mathrm{SO}_2$	k_exb(01, ind_S02)	see general notes [*]
$\begin{array}{llllllllllllllllllllllllllllllllllll$	H92000_a01	TrAa01MblScScmS	$\mathrm{H}_2\mathrm{SO}_4  ightarrow \mathrm{H}_2\mathrm{SO}_4(\mathrm{aq})$	<pre>xnom7sulf*k_exf(01, ind_H2S04)</pre>	see general notes [*]
$\begin{array}{llllllllllllllllllllllllllllllllllll$	H94000f_a01	TrAa01CS	$DMSO \rightarrow DMSO(aq)$	k_exf(01,ind_DMSO)	see general notes [*]
$\label{eq:characteristic} TrAa01MbIS & CH_3SO_3H \to CH_3SO_3^-(aq) + H^+(aq) \\ TrAa01CS & DMS(aq) \to DMS(aq) \\ TrAa01LG & DMS(aq) \to DMS(aq) \\ TrAa01Hg & Hg \to Hg(aq) \\ TrAa01Hg & Hg \to Hg(aq) \\ TrAa01Hg & Hg(aq) \to HgO(aq) \\ TrAa01Hg & HgO(aq) \to HgO(aq) \\ TrAa01Hg & HgO(aq) \to HgO(aq) \\ TrAa01Lg & HgO(aq) \to HgO(aq) \\ TrAa01CHg & HgO(aq) \to HgO(aq) \\ TrAa01Lg & HgO(aq) \to HgO(aq) \\ TrAa01BrHg & HgDr_2 \to HgDr_2(aq) \\ TrAa01BrHg & HgBr_2(aq) \to HgO(aq) \\ TrAa01BrHg & HgBr_2(aq) \to HgBr_2 \\ TrAa01BrCHHg & CHHgBr(aq) \to CHHgBr(aq) \\ TrAa01BrCHHg & CHHgBr(aq) \to OHHgBr \\ TrAa01BrCHHg & BrHgOBr(aq) \to BrHgOBr \\ TrAa01BrCHG & CHHgBr(aq) \to BrHgOBr \\ TrAa01BrCHG & CHHgBr(aq) \\ TrAa01BrCHG & ThgOBr(aq) \\ TrAa01BrCHG & ThgBrCHG \\ TrAA01BrCHG & ThgBrCH$	H94000b_a01	TrAa01CS		k_exb(01,ind_DMSO)	see general notes [*]
$\label{eq:linear_trans} TrAa01CS DMS \to DMS(aq) \\ TrAa01CS DMS(aq) \to DMS \\ TrAa01Hg Hg \to Hg(aq) \\ TrAa01Hg Hg(aq) \to Hg(aq) \\ TrAa01Hg Hg(aq) \to HgO(aq) \\ TrAa01Hg HgO(aq) \to HgO(aq) \\ TrAa01Hg HgO(aq) \to HgO(aq) \\ TrAa01CHg HgO(a_2) \to HgO(a_2) \\ TrAa01CHg HgO(a_2) \to HgO(a_2) \\ TrAa01CHg HgO(a_2) \to HgO(a_2) \\ TrAa01BrHg HgDr_2(aq) \to HgO(a_2) \\ TrAa01BrHg HgDr_2(aq) \to HgDr_2(aq) \\ TrAa01BrCHH CHHBBr CHHBDr \\ TrAa01BrCHH CHHBDr \to CHHBDr \\ TrAa01BrCHG CHHBDr \\ TrAa01BrCHG CHHBDr \to CHHBDR \\ TrAa01BrCHG CHHBDR \\ TrAa01BrCHB CHHBR \\ TrAa01BrCHB CHHBR \\ TrAa01BrCHB CHHBR \\ TrAa01BrCHB \\ TrAa01BrCHA \\ $	H94001_a01	TrAa01MblS	$CH_3SO_3H \rightarrow CH_3SO_3^-(aq) + H^+(aq)$	k_exf(01,ind_CH3SD3H)	see general notes [*]
$\begin{array}{llllllllllllllllllllllllllllllllllll$	H94002f_a01	TrAa01CS	$\mathrm{DMS}  ightarrow \mathrm{DMS}(\mathrm{aq})$	k_exf(01,ind_DMS)	see general notes [*]
$\begin{array}{llllllllllllllllllllllllllllllllllll$	H94002b_a01	TrAa01CS	$\mathrm{DMS}(\mathrm{aq})  ightarrow \mathrm{DMS}$	k_exb(01,ind_DMS)	see general notes [*]
$\begin{array}{llllllllllllllllllllllllllllllllllll$	H100000f_a01	TrAa01Hg	$\mathrm{Hg} \to \mathrm{Hg(aq)}$	k_exf(01,ind_Hg)	see general notes [*]
$\begin{array}{llllllllllllllllllllllllllllllllllll$	H100000b_a01	TrAa01Hg	$\mathrm{Hg(aq)} \to \mathrm{Hg}$	k_exb(01,ind_Hg)	see general notes [*]
$\begin{array}{llllllllllllllllllllllllllllllllllll$	H100100f_a01	TrAa01Hg	$\mathrm{HgO} \rightarrow \mathrm{HgO}(\mathrm{aq})$	k_exf(01,ind_HgO)	see general notes [*]
$\begin{array}{llllllllllllllllllllllllllllllllllll$	H100100b_a01	TrAa01Hg	$HgO(aq) \rightarrow HgO$	k_exb(01,ind_HgO)	see general notes *
$\begin{array}{llllllllllllllllllllllllllllllllllll$	H100600f_a01	TrAa01CIHg	$\mathrm{HgCl}_2  ightarrow \mathrm{HgCl}_2(\mathrm{aq})$	k_exf(01,ind_HgC12)	see general notes *
$\begin{array}{llllllllllllllllllllllllllllllllllll$	H100600b_a01	TrAa01CIHg	$HgCl_2(aq) \rightarrow HgCl_2$	k_exb(01,ind_HgC12)	see general notes [*]
$\begin{array}{llllllllllllllllllllllllllllllllllll$	H100700f_a01	TrAa01BrHg	$\mathrm{HgBr}_2 \to \mathrm{HgBr}_2(\mathrm{aq})$	k_exf(01,ind_HgBr2)	see general notes [*]
$\begin{array}{llllllllllllllllllllllllllllllllllll$	H100700b_a01	TrAa01BrHg	$\mathrm{HgBr}_2(\mathrm{aq}) \to \mathrm{HgBr}_2$	k_exb(01,ind_HgBr2)	see general notes [*]
$\begin{array}{llllllllllllllllllllllllllllllllllll$	H100701f_a01	TrAa01BrClHg		k_exf(01,ind_C1HgBr)	see general notes [*]
$\begin{array}{llllllllllllllllllllllllllllllllllll$	H100701b_a01	TrAa01BrClHg	$CIHgBr(aq) \rightarrow CIHgBr$	k_exb(01,ind_C1HgBr)	see general notes [*]
$\begin{array}{llllllllllllllllllllllllllllllllllll$	H100702f_a01	TrAa01BrHg	$BrHgOBr \rightarrow BrHgOBr(aq)$	k_exf(01,ind_BrHgOBr)	see general notes [*]
$TrAa01BrClHg$ $ClHgOBr \rightarrow ClHgOBr(aq)$	H100702b_a01	TrAa01BrHg	$BrHgOBr(aq) \rightarrow BrHgOBr$	k_exb(01,ind_BrHgOBr)	see general notes [*]
	H100703f_a01	TrAa01BrClHg	$CIHgOBr \rightarrow CIHgOBr(aq)$	k_exf(01,ind_C1Hg0Br)	see general notes [*]
H100703b_a01 TrAa01BrClHg ClHgOBr(aq) $\rightarrow$ ClHgOBr k_exb(01, ind.	H100703b_a01	TrAa01BrClHg	$CIHgOBr(aq) \rightarrow CIHgOBr$	k_exb(01,ind_C1Hg0Br)	see general notes [*]

The forward (k_exf) and backward (k_exb) rate coefficients are calculated in subroutine mecca_aero_calc_k_ex in the file messy_mecca_aero.f90 using accommodation coefficients and Henry's law constants from chemprop (see chemprop.pdf).

For uptake of X (X =  $N_2O_5$ , ClNO₃, or BrNO₃) and of  $\Sigma$ 

subsequent reaction with  $H_2O$ ,  $Cl^-$ , and  $Br^-$  in H3201, H6300, H6301, H6302, H7300, H7301, H7302, H7601, and H7602, we define:

$$k_{\rm exf}({\rm X}){=}\frac{k_{\rm int}({\rm X}) \times {\rm LWC}}{[{\rm H}_2{\rm O}] + 5 \times 10^2 [{\rm Cl}{-}] + 3 \times 10^5 [{\rm Br}{-}]}$$

Here,  $k_{\rm mt} =$  mass transfer coefficient, and LWC = liq- c uid water content of the aerosol. The total uptake rate r und of X is only determined by  $k_{\rm int}$ . The factors only affect f

the branching between hydrolysis and the halide reactions. The factor  $5 \times 10^2$  was chosen such that the chloride reaction dominates over hydrolysis at about [Cl⁻] > 0.1 M (see Fig. 3 in Behnke et al. (1997)), i.e. when the ratio [H₂O]/[Cl⁻] is less than  $5 \times 10^2$ . The ratio  $5 \times 10^2/3 \times 10^5$  was chosen such that the reactions with chloride and bromide are roughly equal for sea water composition (Behnke et al., 1994). These ratios were measured for uptake of N₂O₅. Here, they are also used for ClNO₃ and BrNO₃.

reference	see general notes [*]	see general notes [*]	see general notes [*]	see general notes [*]	see general notes [*]	see general notes [*]	see general notes [*]	see general notes [*]	see general notes [*]	see general notes [*]	see general notes [*]	see general notes [*]	see general notes [*]	see general notes [*]	see general notes [*]	see general notes [*]	see general notes [*]	see general notes [*]	see general notes [*]	see general notes [*]	see general notes [*]
rate coefficient	khet_St(ihs_N205_H20)	khet_Tr(iht_N2O5)	khet_St(ihs_HOC1_HC1)	khet_St(ihs_C1NO3_HC1)	khet_St(ihs_ClNO3_H2O)	khet_St(ihs_N205_HCl)	khet_St(ihs_HOBr_HBr)	khet_St(ihs_BrN03_H20)	khet_St(ihs_ClNO3_HBr)	khet_St(ihs_BrNO3_HCl)	khet_St(ihs_HOC1_HBr)	khet_St(ihs_HOBr_HCl)	<pre>khet_Tr(iht_Hg) + khet_St(ihs_Hg)</pre>	<pre>khet_Tr(iht_RGM) + khet_St(ihs_RGM)</pre>	<pre>khet_Tr(iht_RGM) + khet_St(ihs_RGM)</pre>	khet_Tr(iht_RGM) + khet_St(ihs_RGM)					
reaction	$ m N_2O_5 + H_2O  ightarrow 2~HNO_3$	$N_2O_5 \rightarrow 2 NO_3^-(cs) + 2 H^+(cs)$	$HOCI + HCI \rightarrow Cl_2 + H_2O$	$CINO_3 + HCI \rightarrow Cl_2 + HNO_3$	$CINO_3 + H_2O \rightarrow HOCI + HNO_3$	$N_2O_5 + HCI \rightarrow CINO_2 + HNO_3$	$HOBr + HBr \rightarrow Br_2 + H_2O$	$BrNO_3 + H_2O \rightarrow HOBr + HNO_3$	$CINO_3 + HBr \rightarrow BrCl + HNO_3$	$BrNO_3 + HCl \rightarrow BrCl + HNO_3$	$HOCI + HBr \rightarrow BrCI + H_2O$	$HOBr + HCl \rightarrow BrCl + H_2O$	$\mathrm{Hg} \to \mathrm{Hg(cs)}$	$\mathrm{HgO} \rightarrow \mathrm{Hg(cs)}$	$HgCI \rightarrow Hg(cs) + LCHLORINE$	$HgCl_2 \rightarrow Hg(cs) + 2 LCHLORINE$	$HgBr \rightarrow Hg(cs) + LBROMINE$	$HgBr_2 \rightarrow Hg(cs) + 2 LBROMINE$	$CIHgBr \rightarrow Hg(cs) + LCHLORINE + LBROMINE$	$BrHgOBr \rightarrow Hg(cs) + 2 LBROMINE$	$CIHgOBr \rightarrow Hg(cs) + LCHLORINE + LBROMINE$
labels	StHetN	TrHetN	StHetCl	StHetCIN	StHetCIN	StHetCIN	StHetBr	StHetBrN	StHetBrCIN	StHetBrCIN	StHetBrCl	StHetBrCl	StTrHetHg	StTrHetHg	StTrHetClHg	StTrHetClHg	StTrHetBrHg	StTrHetBrHg	StTrHetBrClHg	StTrHetBrHg	StTrHetBrClHg
#	HET300	HET301	HET610	HET620	HET621	HET622	HET710	HET720	HET740	HET741	HET742	HET743	HET1001	HET1002	HET1003	HET1004	HET1005	HET1006	HET1007	HET1008	HET1009

Table 4: Heterogeneous reactions

## General notes

Heterogeneous reaction rates are calculated with an external module (e.g., MECCA_KHET) and then supplied to the MECCA chemistry (see www.messy-interface.org for details)

#	labels	reaction	$K_0[M^{m-n}]$	$-\Delta H/R[K]$	reference
EQ2100_a01	TrAa01Sc	$HO_2 \rightleftharpoons O_2^- + H^+$	1.6E-5		Weinstein-Lloyd and Schwartz (1991)
EQ2101_a01	TrAa01MblScScm	$\mathrm{H}_2\mathrm{O} \rightleftharpoons \mathrm{H}^+ + \mathrm{O}\mathrm{H}^-$	1.0E-16	-6716	Chameides (1984)
EQ2102_a01	TrAa01Sc	$\mathrm{HO}_3 \rightleftharpoons \mathrm{O}_3^- + \mathrm{H}^+$	4.4E-9		Staehelin et al. $(1984)$
EQ3200_a01	TrAa01MblScScmN	$\mathrm{NH}_4^+ \rightleftharpoons \mathrm{H}^+ + \mathrm{NH}_3$	5.88E-10	-2391	Chameides (1984)
EQ3201_a01	TrAa01ScN	$HONO \rightleftharpoons H^+ + NO_2^-$	5.1E-4	-1260	Schwartz and White (1981)
EQ3202_a01	TrAa01MblScScmN	$HNO_3 \rightleftharpoons H^+ + NO_3^-$	15	8700	Davis and de Bruin (1964)
EQ3203_a01	TrAa01ScN	$HNO_4 \rightleftharpoons NO_4^- + H^+$	1.E-5		Warneck (1999)
EQ4100_a01	TrAa01MblScScm	$\mathrm{CO}_2 \rightleftharpoons \mathrm{H}^+ + \mathrm{HCO}_3^-$	4.3E-7	-913	Chameides $(1984)^*$
EQ4101_a01	TrAa01ScScm	$HCOOH \rightleftharpoons H^+ + HCOO^-$	1.8E-4		Weast $(1980)$
EQ4150_a01	TrAa01Sc	$\text{HCHO} \rightleftharpoons \text{HOCH}_2\text{OH}$	4.11E-3	-3769	see note*
EQ4151_a01	TrAa01Sc	$HCO_3 \rightleftharpoons HCOHOHO_2$	1.08E1	-2936	see note*
EQ4200_a01	TrAa01ScScmC	$CH_3COOH \rightleftharpoons H^+ + CH_3COO^-$	1.754E-5		Fisher and Barnes $(1972)^*$
EQ4201_a01	TrAa01C	$CH_3C(0)OOH \rightleftharpoons CH_3COOO^- + H^+$	6.3E-9		Schuchmann and von Sonntag (1988)
EQ4202_a01	TrAa01C	$HOCH_2CO_3H \rightleftharpoons CH_2OHCO_2O^- + H^+$	6.3E-9		Schuchmann and von Sonntag (1988)*
EQ4203_a01	TrAa01C	$HOOCCOOH \rightleftharpoons H^+ + HOOCCOO^-$	5.6E-2		Martell (1977)
EQ4204_a01	TrAa01C	$HOOCCOO^- \rightleftharpoons H^+ + C_2 O_4^{2^-}$	5.4E-5		Martell (1977)
EQ4205_a01	TrAa01C	$HOOCH2CO2H \rightleftharpoons H^+ + CH_2OOHCO_2^-$	1.754E-5		Fisher and Barnes $(1972)^*$
EQ4206_a01	TrAa01C	$CH_2OOCOOH \rightleftharpoons H^+ + CH_2OOCO_2^-$	1.754E-5		Fisher and Barnes $(1972)^*$
EQ4207_a01	TrAa01C	CHOOHOOCOOH ≓ H ⁺ +	1.754E-5		Fisher and Barnes $(1972)^*$
	2	$CHOOHOOCO_2^-$			
EQ4208_a01	TrAa01C	$HOCH_2CO_2H \rightleftharpoons H^+ + CH_2OHCO_2^-$	1.5E-4		Rumble (2020)
EQ4209_a01	TrAa01C	$CHOHOOCOOH \rightleftharpoons H^+ + CHOHOOCOO_2^-$	1.5E-4		Rumble $(2020)^*$
EQ4210_a01	TrAa01C	$CHOCOOH \rightleftharpoons H^+ + CHOCOO^-$	1.754E-5		Fisher and Barnes $(1972)$
$EQ4211_a01$	TrAa01C	$COOHCO_3 \rightleftharpoons H^+ + CO_2^-CO_3$	1.754E-5		Fisher and Barnes $(1972)$
$EQ4250_a01$	TrAa01ScC	$CH_3CHO \rightleftharpoons CH_3CHOHOH$	1.22		Tur'yan (2000)
$EQ4251_a01$	TrAa01C	$CHOHOOCHO \rightleftharpoons CHOHOOCHOHOH$	1.57 E1		see note*
EQ4252_a01	TrAa01C	$CH_2OHCHO \rightleftharpoons CH_2OHCHOHOH$	1.56 E1		Doussin and Monod $(2013)$
EQ4253_a01	TrAa01C	$GLYOX \rightleftharpoons CHOCHOHOH$	3.5 E2		Ervens and Volkamer $(2010)$
EQ4254_a01	TrAa01C	$CHOCHOHOH \rightleftharpoons CHOHOHCHOHOH$	$2.0\mathrm{E}2$		Ervens and Volkamer $(2010)$
EQ4255_a01	TrAa01C	$CHOCOOH \rightleftharpoons CHOOHOHCOOH$	$1.1\mathrm{E3}$		Doussin and Monod (2013)
EQ4256_a01	TrAa01C	$CHOCOO^- \rightleftharpoons CHOHOHCO_2^-$	6.6E1		Doussin and Monod (2013)
EQ4257_a01	TrAa01C	$CO_2^-CO_3 \rightleftharpoons CO2^-COHOHO_2$	6.6E1		see note*
EQ4258_a01	TrAa01C	$CH_2OOHCHO \rightleftharpoons HOOCH_2CHOHOH$	1.56 E1		see note [*]
EQ4300 a01	TrAa01C	$CH_3COCOOH \rightleftharpoons H^+ + CH_3COCO2^-$	4.1E-3		Rumble (2020)

Table 5:
5: Acid-base
and
other
equilibria

#	labels	reaction	$K_0[M^{m-n}]$	$-\Delta H/R[K]$	reference
EQ4350_a01	TrAa01C	$CH_3C(O)CHO \rightleftharpoons CH_3COCHOHOH$	1.98E3		Doussin and Monod (2013)
EQ6000_a01	TrAa01Cl	$\operatorname{Cl}_2^- \rightleftharpoons \operatorname{Cl} + \operatorname{Cl}^-$	7.3E-6		Yu (2004)
EQ6200_a01	TrAa01MblScScmCl	$H\dot{C}I \rightleftharpoons H^+ + CI^-$	1.7 E6	6896	Marsh and McElroy (1985)
EQ6201_a01	TrAa01ScCl	$HOCI \rightleftharpoons H^+ + CIO^-$	3.2E-8		Lax (1969)
EQ7000_a01	TrAa01Br	$Br_2^- \rightleftharpoons Br + Br^-$	2.54E-6	-2256	Liu et al. $(2002)$
EQ7200_a01	TrAa01MblScScmBr	$HBr \rightleftharpoons H^+ + Br^-$	1.0E9		Lax (1969)
EQ7201_a01	TrAa01ScBr	$HOBr \rightleftharpoons H^+ + BrO^-$	2.3E-9	-3091	Kelley and Tartar $(1956)^*$
EQ7600_a01	TrAa01MblBrCl	$BrCl + Cl^- \rightleftharpoons BrCl_2^-$	3.8	1191	Wang et al. (1994)
EQ7601_a01	TrAa01MblBrCl	$BrCl + Br^- \rightleftharpoons Br_2Cl^-$	1.8E4	7457	Wang et al. $(1994)$
EQ7602_a01	TrAa01MblBrCl	$Br_2 + Cl^- \rightleftharpoons Br_2Cl^-$	1.3	0	Wang et al. $(1994)$
EQ7603_a01	TrAa01MblBrCl	$\mathrm{Br}^- + \mathrm{Cl}_2 \rightleftharpoons \mathrm{Br}\mathrm{Cl}_2^-$	4.2 E6	14072	Wang et al. $(1994)$
EQ8600_a01	TrAa01MblScClI	$ICI + CI^- \rightleftharpoons ICI_2^-$	7.7E1		Wang et al. (1989)
EQ8700_a01	TrAa01MblScBrI	$\mathrm{IBr} + \mathrm{Br}^- \rightleftharpoons \mathrm{IBr}_2^-$	2.9E2		Troy and Margerum (1991)
EQ8701_a01		$ICI + Br^- \rightleftharpoons IBr + CI^-$	3.3E2		see note*
EQ9200_a01		$\mathrm{SO}_2 \rightleftharpoons \mathrm{H}^+ + \mathrm{HSO}_3^-$	1.7E-2	2090	Chameides (1984)
EQ9201_a01		$HSO_3^- \rightleftharpoons H^+ + SO_3^{2-}$	6.0E-8	1120	Chameides (1984)
EQ9202_a01		$\mathrm{HSO}_4^- \rightleftharpoons \mathrm{H}^+ + \mathrm{SO}_4^{2-}$	1.2E-2	2720	Seinfeld and Pandis (1998)
EQ9203_a01	lScScmS	$H_2SO_4 \rightleftharpoons H^+ + HSO_4^-$	1.0E3		Seinfeld and Pandis (1998)
EQ10200_a01	TrAa01Hg	$Hg^{2+} + OH^- \rightleftharpoons HgOH^+$	4.0E10		Ammann and Pöschl (2007)
EQ10201_a01	TrAa01Hg	$H_{gOH^{+}} + OH^{-} \rightleftharpoons H_{g(OH)_{2}}$	1.58E11		Ammann and Pöschl (2007)
EQ10600_a01	TrAa01C1Hg	$Hg^{2+} + CI^- \rightleftharpoons HgCI^+$	5.8 E6		Ammann and Pöschl (2007)
Eq10601_a01	TrAa01CIHg	$HgCl^+ + Cl^- \rightleftharpoons HgCl_2$	2.5 E6		Ammann and Pöschl (2007)
EQ10602_a01	TrAa01CIHg	$H_{gOH^{+}} + CI^{-} \rightleftharpoons H_{g(OH)}CI$	2.69 E7		Ammann and Pöschl (2007)
Eq10700_a01	TrAa01BrHg		1.1E9		Raofie and Ariya $(2004)$
Eq10701_a01	TrAa01BrHg	$\mathrm{HgBr}^+ + \mathrm{Br}^- \rightleftharpoons \mathrm{HgBr}_2$	2.5 E8		Raofie and Ariya $(2004)$
EQ10800_a01	TrAa01HgS	$Hg^{2+} + SO_3^{2-} \rightleftharpoons HgSO_3$	2.E13		van Loon et al. $(2001)$
EQ10801_a01	TrAa01HgS	$\mathrm{HgSO}_3 + \mathrm{SO}_3^{2-} \rightleftharpoons \mathrm{Hg(SO}_3)_2^{2-}$	1.E10		van Loon et al. $(2001)$
EQ11200_a01	TrAa01Fe	$Fe^{3+} \rightleftharpoons FeOH^{2+} + H^+$	2.34E-3		de Laat and Le $(2006)^*$
EQ11201_a01	TrAa01Fe	$FeOH^{2+} \rightleftharpoons Fe(OH)_2^+ + H^+$	2E-4		de Laat and Le $(2006)^*$
EQ11202_a01	TrAa01Fe	$\mathrm{Fe}^{3+} + \mathrm{H}_2\mathrm{O}_2 \rightleftharpoons \mathrm{FeHO}_2^{2+} + \mathrm{H}^+$	3.1E-3		de Laat and Le $(2006)$
EQ11203_a01	TrAa01Fe	$\operatorname{FeOH}^{2+} + \operatorname{H}_2\operatorname{O}_2 \rightleftharpoons \operatorname{Fe}(\operatorname{OH})(\operatorname{HO}_2)^+ + \operatorname{H}^+$	2E-4		de Laat and Le $(2006)$
EQ11600_a01	TrAa01ClFe	$Fe^{3+} + Cl^- \rightleftharpoons FeCl^{2+}$	6.61		de Laat and Le $(2006)^*$
EQ11601_a01	TrAa01CIFe	$FeCl^{2+} + Cl^{-} \rightleftharpoons FeCl_{2}^{+}$	1.6		de Laat and Le $(2006)^*$
EQ11800_a01	TrAa01FeS	$Fe^{3+} + SO_4^{2-} \rightleftharpoons FeSO_4^+$	120		Brand and van Eldik $(1995)^*$

equilibria
other
and
Acid-base
5.
Table

Table 5:
Acid-base
and
other
equilibria

Warneck (2018)*		$8.25 \pm 2$	$\operatorname{FeOH}^{2+} + \operatorname{HSO}_{7}^{-} \rightleftharpoons \operatorname{FeSO}_{4}^{+}$	TrAa01FeS	EQ11801_a01
Warneck (2018)		$1.6 \pm 7$	$\operatorname{Fe}^{2+} + \operatorname{SO}_{7}^{-} \rightleftharpoons \operatorname{FeSO}_{4}^{+}$	TrAa01FeS	EQ11802_a01
reference	$-\Delta H/R[K]$	$K_0[M^{m-n}]$	reaction	labels	#

## Specific notes

EQ4100_a01: For  $pK_a(CO_2)$ , see also Dickson and Millero (1987).

EQ4150_a01: Hydration from Winkelman et al. (2000) and dehydration from Winkelman et al. (2002). Bell and Evans (1966) found that acid catalysis is negligible.

EQ4151_a01: Assumed to be the same as for HCHO.

<code>EQ4200_a01:</code> The p $K_{\rm A}$  has a minimum near 298 K, the temperature dependence is therefore small.

 $EQ4202_a01$ : Same as for CH3CO3H

EQ4205_a01: Same as for CH3CO2H.

EQ4206_a01: Same as for CH3CO2H EQ4207_a01: Same as for CH3CO2H

EQ4209_a01: Same as HOCH2CO2H.

EQ4251_a01: Calculated as  $K_{eq} * k$  (dehydration) where dehydration is assumed to be the same as for acetal dehyde.

 $EQ4257_a01$ : Assumed to be equal to CHOCO2m.

 $EQ4258_a01$ : Same as for  $HOCH_2CHO$ .

EQ7201_a01: For  $pK_a(HOBr)$ , see also Keller-Rudek et al. (1992)

EQ8701_a01: Thermodynamic calculations on the IBr/ICl equilibrium according to the data tables from Wagman et al. (1982):

$$\frac{\Delta G}{[\text{kJ/mol}]} = -4.2 - 131.228 - (-17.1 - 103.96) = -14.368$$
$$K = \frac{[\text{IBr}] \times [\text{Cl}^{-1}]}{\frac{14368}{1000}} = \exp\left(\frac{-\Delta G}{1000}\right) = \exp\left(\frac{-14368}{10000}\right) = 0$$

 $K = \frac{1}{[\text{ICI}] \times [\text{Br}^{-1}]} = \exp\left(\frac{1}{RT}\right) = \exp\left(\frac{1}{8.314 \times 298}\right) = 330$ ans we have equal amounts of IBr and ICl when the [Cl⁻¹]/[Br⁻¹] ratio equ

This means we have equal amounts of IBr and ICl when the  $[Cl^-]/[Br^-]$  ratio equals 330. Eq11200_a01: See also K values listed in Tab. 2.5 of Brand and van Eldik (1995).

EQ11201_a01: Equilibrium calculated from  $K_1$  and  $K_2$  in Tab. 1 of de Laat and Le (2006). k for back reaction assumed. See also K values listed in Tab. 2.5 of Brand and van Eldik (1995).

Eq11600_a01: See also K values listed in Tab. 2.5 of Brand and van Eldik (1995). Eq11601_a01: Equilibrium calculated from  $K_{29}$  and  $K_{30}$  in Tab. 2 of de Laat and Le (2006). k for forward reaction assumed. See also K values listed in Tab. 2.5 of Brand and van Eldik (1995).

EQ11800_a01: Equilibrium at I = 1 M. k for back reaction assumed

 $\tt EQ11801_a01:$  Rate of equilibration assumed.

#	labels	reaction	$k_0 \; [M^{1-n} s^{-1}]$	$-E_a/R[K]$	reference
A10000_a01	TrAa01Sc	$0_3 + 0_2^-  o 0_3^- + 0_2$	1.50E9		Staehelin et al. (1984)
A21000_a01	TrAa01Sc	$OH + O_2^- \rightarrow OH^-$	1.0E10		Sehested et al. (1968)
A21001_a01	${ m TrAa01Sc}$	$ m OH + OH  ightarrow  m H_2O_2$	5.5 E9		Buxton et al. (1988)
A21002_a01	${ m TrAa01Sc}$	$\mathrm{HO}_2 + \mathrm{O}_2^- \rightarrow \mathrm{H}_2\mathrm{O}_2 + \mathrm{OH}^-$	1.0E8	-900	Christensen and Sehested (1988)
A21003_a01	${ m TrAa01Sc}$	${ m HO}_2 + { m OH}  ightarrow { m H}_2 { m O}$	7.1E9		Sehested et al. (1968)
A21004_a01	${ m TrAa01Sc}$	$\mathrm{HO}_2 + \mathrm{HO}_2 \rightarrow \mathrm{H}_2\mathrm{O}_2$	9.7E5	-2500	Christensen and Sehested (1988)
A21005_a01	${ m TrAa01Sc}$	$ m H_2O_2 + OH  ightarrow  m HO_2$	2.7E7	-1684	Christensen et al. (1982)
A21006_a01	${ m TrAa01Sc}$	$O_3 + OH \rightarrow HO_4$	1.10E8		Staehelin et al. (1984)
A21007_a01	${ m TrAa01Sc}$	$\mathrm{O}_3 + \mathrm{OH^-}  ightarrow \mathrm{HO}_2 + \mathrm{O}_2^-$	7.00E1		Staehelin et al. $(1984)$
A21008_a01	${ m TrAa01Sc}$	$\mathrm{HO}_3 \rightarrow \mathrm{OH} + \mathrm{O}_2$	1.10E5		Staehelin et al. $(1984)$
A21009_a01	${ m TrAa01Sc}$	$\rm HO_4 \rightarrow \rm HO_2 + \rm O_2$	$2.80 \mathrm{E4}$		Staehelin et al. (1984)
A21010_a01	${ m TrAa01Sc}$	${ m HO}_4 + { m HO}_4 \rightarrow { m H}_2 { m O}_2 + 2 \ { m O}_3$	5.00E9		Staehelin et al. $(1984)$
A21011_a01	${ m TrAa01Sc}$	${\rm HO_4} + {\rm HO_3} \rightarrow {\rm H_2O_2} + {\rm O_3} + {\rm O_2}$	5.00 E9		Staehelin et al. $(1984)$
A31000_a01	${ m TrAa01ScN}$	$\mathrm{NO}_2^- + \mathrm{O}_3  ightarrow \mathrm{NO}_3^-$	5.0E5	-6950	Damschen and Martin (1983)
A31001_a01	${ m TrAa01ScN}$	$NO_2 + NO_2 \rightarrow HNO_3 + HONO$	1.0E8		Lee and Schwartz (1981)
A31002_a01	${ m TrAa01ScN}$	${ m NO}_4^-  ightarrow { m NO}_2^-$	8.0E1		Warneck $(1999)$
A32000_a01	${ m TrAa01ScN}$	$\mathrm{NO}_2 + \mathrm{HO}_2  ightarrow \mathrm{HNO}_4$	1.8E9		Warneck $(1999)$
A32001_a01	${ m TrAa01ScN}$	$NO_2^- + OH \rightarrow NO_2 + OH^-$	1.0E10		Wingenter et al. (1999)
A32002_a01	${ m TrAa01ScN}$	$NO_3 + OH^- \rightarrow NO_3^- + OH$	8.2E7	-2700	Exner et al. $(1992)$
A32003_a01	${ m TrAa01ScN}$	$\rm HONO + OH \rightarrow NO_2$	1.0E10		Barker et al. $(1970)$
A32004_a01	${ m TrAa01ScN}$	$\rm HONO + H_2O_2 + H^+ \rightarrow \rm HNO_3 + H^+$	4.6E3	-6800	Damschen and Martin (1983)
A41000_a01	${ m TrAa01Sc}$	$\mathrm{CO}_3^- + \mathrm{O}_2^- \rightarrow \mathrm{HCO}_3^- + \mathrm{OH}^-$	6.5 E8		Ross et al. $(1992)$
A41001_a01	${ m TrAa01Sc}$	$\mathrm{CO}_3^- + \mathrm{H}_2\mathrm{O}_2  ightarrow \mathrm{HCO}_3^- + \mathrm{HO}_2$	4.3E5		Ross et al. $(1992)$
A41002_a01	${ m TrAa01Sc}$	$\mathrm{HCOO^-} + \mathrm{CO}_3^- \rightarrow 2 \ \mathrm{HCO}_3^- + \mathrm{HO}_2$	1.5E5		Ross et al. $(1992)$
A41003_a01	${ m TrAa01Sc}$	$HCOO^{-} + OH \rightarrow O_{2}^{-} + H_{2}O + CO_{2}$	3.1E9	-1240	Chin and Wine $(1994)$
A41004_a01	${ m TrAa01ScN}$	$HCOO^{-} + NO_{3} \rightarrow NO_{3}^{-} + H^{+} + O_{2}^{-} + CO_{2}$	5.1E7	-2200	Exner et al. $(1994)^*$
A41005_a01	TrAa01Sc	$HCOO^{-} + O_3 \rightarrow OH + O_2^{-} + CO_2$	1.00E2		Hoigné and Bader $(1983)$
A41006_a01	TrAa01Sc	$\mathrm{HCO}_3^- + \mathrm{OH} \rightarrow \mathrm{CO}_3^-$	$8.5 \pm 6$		Ross et al. $(1992)$
A41007_a01	TrAa01Sc	$HCHO + OH \rightarrow HCOOH + HO_2$	7.7E8	-1020	Chin and Wine $(1994)$
A41008_a01	TrAa01Sc	$HCOOH + OH \rightarrow HO_2 + CO_2$	1.1E8	-991	Chin and Wine $(1994)$
A41009_a01	TrAa01ScN	$\rm HCOOH + NO_3 \rightarrow NO_3^- + H^+ + HO_2 + CO_2$	3.8 E5	-3400	Exner et al. $(1994)^*$
A41010_a01	TrAa01Sc	$CH_3OO + HO_2 \rightarrow CH_3OOH$	4.3 E5		Jacob (1986)
A41011_a01	TrAa01Sc	$CH_3OO + O_2^- \rightarrow CH_3OOH + OH^-$	5.0E7		Jacob (1986)
A41012a_a01	TrAa01Sc	$CH_3OO + CH_3OO \rightarrow 2 HCHO + H_2O_2$	$0.20 \times 1.96 \text{E8}$	-2165	Herrmann et al. $(1999b)^*$

Table 6: Aqueous phase reactions

Piesiak et al. (1984)	$0.50 \times 1.00 \text{E8}$	$CH_2OHCH_2OO + CH_2OHCH_2OO \rightarrow CH_2OHCHO + CH_0OHCHO + H_2O_2$	TrAa01C	A42002a_a01
300 Ervens et al. (2003a)	$0.10 \times 2.2 \text{E6}$ -3300	$\label{eq:ch_3CH_2OH} \begin{array}{l} {\rm CH_3CH_2OH} + {\rm NO_3} \rightarrow {\rm CH_2OHCH_2OO} + {\rm NO_3^-} + \\ {\rm H^+} \end{array}$	TrAa01CN	A42001b_a01
300 Ervens et al. (2003a)*	$0.90 \times 2.2E6$ -3300	$\begin{array}{l} \operatorname{CH}_3\operatorname{CH}_2\operatorname{OH}+\operatorname{NU}_3\rightarrow\operatorname{CH}_3\operatorname{CHO}+\operatorname{HU}_2+\operatorname{NU}_3+\\ \operatorname{H}^+\end{array}$	IrAaUIUN	A42001a_a01
		$CH_3CH_2OH + OH \rightarrow CH_2OHCH_2OO + H_2O$	IrAa01C	A42000b_a01
		$\mathrm{CH}_3\mathrm{CH}_2\mathrm{OH} + \mathrm{OH} \rightarrow \mathrm{CH}_3\mathrm{CHO} + \mathrm{HO}_2 + \mathrm{H}_2\mathrm{O}$	TrAa01C	A42000a_a01
		$\text{HCOHOHO}_2 \rightarrow \text{HCOOH} + \text{HO}_2$	TrAa01Sc	A41030_a01
500 Exner et al. $(1993)$	1.0E6 -4500	$HOCH_2OH + NO_3 \rightarrow NO_3^- + H^+ + HCOHOHO_2$	TrAa01ScN	A41029_a01
Zellner et al. (1996)	1.30E4	$HOCH_2OH + CO_3^- \rightarrow HCO_3^- + HCOHOHO_2$	TrAa01Sc	A41028_a01
	7.70E8 -1000	$HOCH_2OH + OH \rightarrow HCOHOHO_2 + H_2O$	TrAa01Sc	A41027_a01
T35 De Filippis et al. $(2009)$	1.2E-3 -8735	$\rm CHOOOH + \rm H^+ \rightarrow \rm CO_2 + \rm H_2O + \rm H^+$	TrAa01Sc	A41026b_a01
-	3.8E-4 -5235		TrAa01Sc	A41026a_a01
	3.1E-4 -5235	$\mathrm{H}^+$	TrAa01Sc	A41025_a01
	7.4E8 -1395	$\text{HOCH}_2\text{O}_2 + \text{HOCH}_2\text{O}_2 \rightarrow 2 \text{ HCOOH} + \text{H}_2\text{O}_2$	TrAa01Sc	A41024_a01
	1.0E8 -900	$\text{HOCH}_2\text{O}_2 + \text{O}_2^- \rightarrow \text{HOCH}_2\text{OOH} + \text{O}_2 + \text{OH}^-$	TrAa01Sc	A41023_a01
-2500 see note*	9.7E5 -25	$_{2}OOH + O_{2}$	TrAa01Sc	A41022_a01
see note *	1.00E1	$\mathrm{HOCH}_2\mathrm{O}_2 \rightarrow \mathrm{HCHO} + \mathrm{HO}_2$	TrAa01Sc	A41021_a01
		+ H+		
	$0.75 \times 4.90 \text{E6}$ -2000	$HOCH_2OOH + NO_3 \rightarrow CHOOOH + HO_2 + NO_3^-$	TrAa01N	A41020b_a01
-2000 see note [*]		$\text{HOCH}_2\text{OOH} + \text{NO}_3 \rightarrow \text{HOCH}_2\text{O}_2 + \text{NO}_3^- + \text{H}^+$	TrAa01N	A41020a_a01
see note [*]	$0.75 \times 6.30 \text{E8}$	$\text{HOCH}_2\text{OOH} + \text{OH} \rightarrow \text{CHOOOH} + \text{HO}_2 + \text{H}_2\text{O}$	TrAa01	A41019b_a01
see note [*]	$0.25 \times 6.30 \text{E8}$	$\text{HOCH}_2\text{OOH} + \text{OH} \rightarrow \text{HOCH}_2\text{O}_2 + \text{H}_2\text{O}$	TrAa01	A41019a_a01
see note [*]	$0.75 \times 4.30 \text{E5}$	$CH_3OOH + CO_3^- \rightarrow HCHO + HO_2 + HCO_3^-$	TrAa01Sc	A41018b_a01
	$0.25 \times 4.30 \text{E5}$	$\rm CH_3OOH + \rm CO_3^- \rightarrow \rm CH_3OO + \rm HCO_3^-$	TrAa01Sc	A41018a_a01
	$0.75 \times 4.90 \text{E6}$ -2000	$CH_3OOH + NO_3 \rightarrow HCHO + HO_2 + NO_3^- + H^+$	TrAa01ScN	A41017b_a01
-2000 see note*	$0.25 \times 4.90 \text{E}6$ -20	$CH_3OOH + NO_3 \rightarrow CH_3OO + NO_3^- + H^+$	TrAa01ScN	A41017a_a01
Monod et al. $(2007)^*$	$0.75 \times 6.30 \text{E8}$	$CH_3OOH + OH \rightarrow HCHO + OH + H_2O$	TrAa01Sc	A41016b_a01
Monod et al. $(2007)^*$	$0.25$ $\times$ $6.30$ E8	$\rm CH_3OOH + OH \rightarrow \rm CH_3OO + H_2O$	TrAa01Sc	A41016a_a01
OT9 Clifton and Huie (1993)	5.8E3 -3079		TrAa01Sc	A41015_a01
	5.40E5 -4300	$CH_3OH + NO_3 \rightarrow HOCH_2O_2 + NO_3^- + H^+$	TrAa01ScN	A41014_a01
D0 Elliot and McCracken (1989)	$0.07 \times 9.70 \text{E8}$ -600	$CH_3OH + OH \rightarrow HCHO + HO_2 + H_2O$	TrAa01Sc	A41013b_a01
D0 Elliot and McCracken (1989) [*]	$0.93 \times 9.70 \text{E8}$ -600	$CH_3OH + OH \rightarrow HOCH_2O_2 + H_2O$	TrAa01Sc	A41013a_a01
165 Herrmann et al. (1999b)*	$0.80 \times 1.96 \text{E8}$ -2165	$CH_3OO + CH_3OO \rightarrow 2 HOCH_2O_2$	TrAa01Sc	A41012b_a01
$-E_a/R[K]$ reference	$k_0 \left[ M^{1-n} s^{-1} \right] - E$	reaction	labels	#

#	labels	reaction	$k_0 \ [M^{1-n}s^{-1}] - E_c$	$-E_a/R[K]$ reference	nce
A42002b_a01	TrAa01C	$\begin{array}{l} \mathrm{CH}_{2}\mathrm{OHCH}_{2}\mathrm{OO} + \mathrm{CH}_{2}\mathrm{OHCH}_{2}\mathrm{OO} \rightarrow \mathrm{CH}_{2}\mathrm{OHCHO} \\ + \mathrm{ETHGLY} \end{array}$	$0.33 \times 1.00 \text{E8}$	Piesia	Piesiak et al. (1984)
A42002c_a01	TrAa01C	$\begin{array}{l} \mathrm{CH_2OHCH_2OO}\ +\ \mathrm{CH_2OHCH_2OO}\ \rightarrow\ 2\ \mathrm{HOCH_2O_2}\\ +\ 2\ \mathrm{HCHO} \end{array}$	$0.17  imes 1.00  ext{E8}$	Piesia	Piesiak et al. (1984)
A42003_a01	TrAa01C	$CH_2OHCH_2OO + O_2^- \rightarrow HYETHO2H + OH^-$	1.0E8 -900	) see note*	ote*
A42004_a01	TrAa01C	$CH_2OHCH_2OO + HO_2 \rightarrow HYETHO2H$	9.7E5 -2500	)0 see note*	ote*
A42005_a01	TrAa01C	$HYETHO2H + OH \rightarrow CH_2OHCHO$	•	see note [*]	ote*
A42006_a01	TrAa01C	$ETHGLY + OH \rightarrow CH_2OHCHO + HO_2 + H_2O$	1.7E9 -1191		Hoffmann et al. $(2009)^*$
A42007_a01	TrAa01CN	$\label{eq:expansion} \begin{array}{l} {\rm ETHGLY} + {\rm NO}_3 \rightarrow {\rm CH}_2 {\rm OHCHO} + {\rm HO}_2 + {\rm NO}_3^- + {\rm H}^+ \\ {\rm H}^+ \end{array}$	5.8E6 -2117		Hoffmann et al. $(2009)^*$
A42008_a01	TrAa01C	$CH_3CHO + OH \rightarrow CH_3COOO + H_2O$	$3.60 \pm 9$	Schuch (1988)	Schuchmann and von Sonntag (1988)
A42009_a01	TrAa01CN	$CH_3CHO + NO_3 \rightarrow CH_3COOO + NO_3^- + H^+$	$3.10 \pm 6$	Rouss	Rousse and George (2004)
A42010_a01	TrAa01C	$CH_3COOO + CH_3COOO \rightarrow CH_3OO + CH_3OO + CH_3OO + CO_2 + CO_2$	1.9E8 1563	3 see note*	ote*
A42011_a01	TrAa01C	$\mathrm{CH}_3\mathrm{COOO} + \mathrm{O}_2^- \rightarrow \mathrm{CH}_3\mathrm{COOO}^- + \mathrm{O}_2$	1.00 E9	Schuch (1988)	Schuchmann and von Sonntag (1988)
A42012_a01	TrAa01C	$CH_3CHOHOH + OH \rightarrow CH_3COHOHOO + H_2O$	1.20E9	Schuch (1988)	Schuchmann and von Sonntag (1988)
A42013_a01	TrAa01CN	$\begin{array}{l} \mathrm{CH}_3\mathrm{CHOHOH} + \mathrm{NO}_3 \rightarrow \mathrm{CH}_3\mathrm{COHOHOO} + \mathrm{NO}_3^- \\ + \mathrm{H}^+ \end{array}$	1.10E6	Rouss	Rousse and George (2004)
A42014_a01	TrAa01C	$CH_3COHOHOO \rightarrow CH_3COOH + HO_2$	1.00 E6	see note*	ote*
A42015a_a01	TrAa01C	$CH_2OHCHO + OH \rightarrow CH_2OHCO3 + H_2O$	$0.77  imes 1.40  ext{E9}$	Douss	Doussin and Monod (2013)
A42015b_a01	TrAa01C		$0.23 \times 1.40 \mathrm{E9}$	Douss	Doussin and Monod (2013)
A42016a_a01	TrAa01CN		$0.77 imes 3.10 { m E6}$	see note [*]	ote*
A42016b_a01	TrAa01CN	$\begin{array}{l} \mathrm{CH}_{2}\mathrm{OH}\mathrm{CHO} + \mathrm{NO}_{3} \rightarrow \mathrm{CHOHOOCHO} + \mathrm{NO}_{3}^{-} + \\ \mathrm{H}^{+} \end{array}$	$0.23  imes 3.10  ext{E6}$	see note *	ote*
A42017_a01	TrAa01C	$CH_2OHCO3 + O_3^- \rightarrow CH_2OHCO_2O^-$	1.00 E9	see note*	ote*
A42018_a01	TrAa01C	$CH_2OHCOHOHO_2 \rightarrow HOCH_2CO_2H + HO_2$	1.00 E6	see note [*]	ote*
A42019_a01	TrAa01C	$CHOHOOCHO \rightarrow GLYOX + HO_2$	1.90 E2	see note [*]	ote*
A42020_a01	TrAa01C	CHOHOOCHOHOH $\rightarrow$ CHOCHOHOH + HO ₂	1.90E2	see note [*]	ote*
A42021a_a01	TrAa01C	$\begin{array}{l} {\rm CH}_2 {\rm OHCHOHOH} \ + \ {\rm OH} \ \rightarrow \ {\rm CH}_2 {\rm OHCOHOHO}_2 \ + \\ {\rm H}_2 {\rm O} \end{array}$	$0.33 \times 1.10 \mathrm{E9}$	Douss	Doussin and Monod (2013)
A42021b_a01	TrAa01C	$CH_2OHCHOHOH + OH \rightarrow CHOHOOCHOHOH + H_2O$	$0.28 \times 1.10 E9$	Douss	Doussin and Monod (2013)

#	labels	reaction	$k_0  [M^{1-n} s^{-1}]$	$-E_a/R[K]$	reference
A42021c_a01	$\mathrm{TrAa01C}$	$\label{eq:ch2OHCHOHOH} \begin{array}{l} {\rm CH}_2{\rm OHCHOHOH} + {\rm OH} \rightarrow {\rm HCOOH} + {\rm HOCH}_2{\rm O}_2 \\ \\ {\rm + H}_2{\rm O} \end{array}$	$0.39 \times 1.10 \mathrm{E9}$		Doussin and Monod (2013)
A42022a_a01	TrAa01CN	$\label{eq:CH2OHCHOHOH} \begin{array}{l} {\rm CH}_2{\rm OHCOHOHO}_1 + {\rm NO}_3 \rightarrow {\rm CH}_2{\rm OHCOHOHO}_2 + \\ {\rm NO}_3^- + {\rm H}^+ \end{array}$	$0.33 \times 1.10 \pm 6$		see note*
A42022b_a01	TrAa01CN	$\label{eq:ch2} \begin{array}{l} {\rm CH}_2 {\rm OHCHOHOH} + {\rm NO}_3 \rightarrow {\rm CHOHOOCHOHOH} + \\ {\rm NO}_3^-  +  {\rm H}^+ \end{array}$	$0.28 \times 1.10 \text{E}6$		see note*
A42022c_a01	TrAa01CN	$\label{eq:ch2} \begin{array}{l} {\rm CH}_2{\rm OHCHOHOH} + {\rm NO}_3 \rightarrow {\rm HCOOH} + {\rm HOCH}_2{\rm O}_2 \\ \\ {\rm + ~NO}_3^- + {\rm H}^+ \end{array}$	$0.39 \times 1.10 \pm 6$		see note*
A42023a_a01	TrAa01C	CHOHOHCHOHOH + OH $\rightarrow$ CHOHOHCOHOHO ₂ + H ₂ O	$0.27 \times 1.1 \mathrm{E9}$	-1516	Buxton et al. (1997)
A42023b_a01	TrAa01C	CHOHOHCHOHOH + OH $\rightarrow$ HCOOH + HCOHOHO ₂ + HO ₂ + H ₂ O + H ₂ O	$0.73  imes 1.1 \mathrm{E9}$	-1516	Buxton et al. (1997)*
A42024a_a01	TrAa01CN	CHOHOHCHOHOH + NO ₃ $\rightarrow$ CHOHOHCOHOHO ₂ + NO ₃ ⁻ + H ⁺	$0.27 \times 1.00 \mathrm{E6}$		see note*
A42024b_a01	TrAa01CN		$0.73 \times 1.00 \text{E}6$		see note*
A42025_a01	TrAa01C	$CHOHOHCOHOHO_2 \rightarrow CHOOHOHCOOH + HO_2$	$0.77 \times 1.00 \text{E6}$		see note*
A42026_a01	TrAa01C	$CH_3COOH + OH \rightarrow CH_2OOCOOH + H_2O$	$1.50\mathrm{E7}$	-1330	Chin and Wine $(1994)$
A42027_a01	TrAa01CN	$CH_3COOH + NO_3 \rightarrow CH_2OOCOOH + NO_3^- + H^+$	1.4E4	-3800	Exmer et al. $(1994)^*$
A42028_a01	TrAa01C	$\mathrm{CH}_3\mathrm{COO}^- + \mathrm{OH} \rightarrow \mathrm{CH}_2\mathrm{OOCO}_2^- + \mathrm{H}_2\mathrm{O}$	1.00E8	-1800	Fisher and Hamill (1973)
A42029_a01	TrAa01CN	$CH_3COO^- + NO_3 \rightarrow CH_2OOCO_2^- + NO_3^- + H^+$	2.9E6	-3800	Exner et al. $(1994)^*$
A42030a_a01	TrAa01C	$C_{2H500H} + OH \rightarrow C_{2H500} + H_2O$ $C_{2H500H} + OH \rightarrow C_{2H500} + H_2O$	$0.80 \times 5.80 \text{E8}$		Monod et al. $(2007)$ Monod et al $(2007)^*$
A42031a_a01	TrAa01C	$C2H5OO + C2H5OO \rightarrow CH_3CHO + CH_3CH$	$0.20 \times 1.9 \text{E8}$	1563	Herrmann et al. $(1999b)^*$
A42031b_a01	TrAa01C	$C2H5OO + C2H5OO \rightarrow 2 CH_3CHO + 2 HO_2$	$0.80 \times 1.9 \text{E8}$	1563	Herrmann et al. $(1999b)^*$
A42032_a01	TrAa01C	$C2H5OO + O_2^- \rightarrow C2H5OOH + OH^-$	1.0E8	-900	see note*
A42033_a01	TrAa01C	$C2H5OO + HO_2 \rightarrow C2H5OOH$	9.7 E5	-2500	see note*
A42034_a01	TrAa01C	$CH_2OOCOOH + HO_2 \rightarrow HOOCH2CO2H$	9.7 E5	-2500	see note*
A42035_a01	TrAa01C	$CH_2OOCOOH + O_2^- + H^+ \rightarrow HOOCH2CO2H$	1.0E8	-900	see note*
A42036a_a01	TrAa01C	$\label{eq:chocool} \begin{array}{l} {\rm CH}_2{\rm OOCOOH} + {\rm CH}_2{\rm OOCOOH} \rightarrow {\rm CHOCOOH} + \\ {\rm CHOCOOH} + {\rm H}_2{\rm O}_2 \end{array}$	$0.30 \times 7.50 \text{E7}$		Schuchmann et al. (1985)
A42036b_a01	$\mathrm{TrAa01C}$	$\label{eq:ch2} \begin{array}{l} \mathrm{CH}_2\mathrm{OOCOOH} \ + \ \mathrm{CH}_2\mathrm{OOCOOH} \ \rightarrow \ 2 \ \mathrm{HCHO} \ + \ 2 \\ \mathrm{CO}_2 \ + \ \mathrm{H}_2\mathrm{O}_2 \end{array}$	$0.30 \times 7.50 \mathrm{E7}$		Schuchmann et al. (1985)

$1 \qquad -E \ /R[K] \qquad metaranaa$		37 Schuchmann et al. (1985)	-2500 see note [*]	-900 see note [*]		37 Schuchmann et al. (1985)	37 Schuchmann et al. (1985)	37 Schuchmann et al. (1985)	Sehested et al. (1984)	$-2766$ Ervens et al. $(2003b)^*$	-4330 Ervens et al. $(2003b)^*$	Hislop and Bolton (1999)	IS see note*	38 see note*	36 Herrmann et al. (2005)	36 Herrmann et al. (2005)	Ese note*	38 see note*	36 Herrmann et al. (2005)	36 Herrmann et al. (2005)	see $note^*$	see note*	IS see note*	
$L_{\circ} ~[M1-n~e^{-1}]$	$0.30 \times 7.50 \text{E7}$	$0.10 \times 7.50 \mathrm{E7}$	9.7 E5	1.0E8	$0.30 \times 7.50 \mathrm{E7}$	$0.30 \times 7.50 \mathrm{E7}$	$0.30 \times 7.50 \mathrm{E7}$	$0.10 \times 7.50 \text{E7}$	2.00E9	2.3E8	2.25 E8	2.40E9	$0.80 \times 5.80 \text{E8}$	$0.20 \times 5.80 \mathrm{E8}$	$0.80 \times 1.70 E6$	$0.20 \times 1.70 \mathrm{E6}$	$0.80 \times 5.80 \text{E8}$	$0.20 \times 5.80 \text{E8}$	$0.80 \times 7.10 E6$	$0.20 \times 7.10 \mathrm{E6}$	1.90E2	1.90E2	$0.62 \times 6.00 \text{E8}$	
noartion	$\begin{array}{l} \begin{array}{l} \begin{array}{l} \begin{array}{l} \begin{array}{l} \begin{array}{l} \begin{array}{l} \end{array}\\ \end{array}\\ \end{array} \\ \begin{array}{l} \begin{array}{l} \end{array}\\ \end{array} \\ \end{array} \\ \begin{array}{l} \begin{array}{l} \end{array} \\ \end{array} \\ \end{array} \\ \begin{array}{l} \end{array} \\ \end{array} \\ \begin{array}{l} \begin{array}{l} \end{array} \\ \end{array} \\ \end{array} \\ \begin{array}{l} \begin{array}{l} \end{array} \\ \end{array} \\ \end{array} \\ \begin{array}{l} \end{array} \\ \begin{array}{l} \end{array} \\ \begin{array}{l} \end{array} \\ \end{array} \\ \end{array} \\ \end{array} \\ \begin{array}{l} \end{array} \\ \end{array} \\ \end{array} \\ \end{array} \\ \begin{array}{l} \end{array} \\ \end{array} $	СН ₂ 00С00Н + СН ₂ 00С00Н → СН0Н00С00Н + СН0Н00С00Н	$CH_2OOCO_2^- + HO_2 \rightarrow CH_2OOHCO_2^- + O_2$	11	+	$\begin{array}{c} {\rm CH_2OOCO_2^{-} + CH_2OOCO_2^{-} \rightarrow 2 \ HCHO + 2 \ CO_2 \\ + \ {\rm H_2O_2 + 2 \ OH^{-}} \end{array}$	$\begin{array}{rcl} CH_2OOCO_2^{-} &+ & CH_2OOCO_2^{-} &\rightarrow & CHOCOO^{-} &+ \\ CH_2OHCO_2^{-} & & \end{array}$	$CH_2OOCO_2^- + CH_2OOCO_2^- \rightarrow 2 CHOHOOCOO_2^-$			$\mathrm{C_2O_4^{2-}+OH}  ightarrow \mathrm{C_2O_4^{-}+OH^{-}}$	${ m C}_2{ m O}_4^- +{ m O}_2 ightarrow2{ m CO}_2+{ m O}_2^-$		HOOCH2CO2H + OH $\rightarrow$ CHOOHOOCOOH + H ₂ O	$\begin{array}{l} \text{HOOCH2CO2H} + \text{NO}_3 \rightarrow \text{CH}_2\text{OOCOOH} + \text{NO}_3^- \\ + \text{H}^+ \end{array}$	HOOCH2CO2H + NO ₃ $\rightarrow$ CHOOHOOCOOH + NO ₃ ² + H ⁺	$\mathrm{CH}_2^{-}\mathrm{OOHCO}_2^{-} + \mathrm{OH} \rightarrow \mathrm{CH}_2\mathrm{OOCO}_2^{-} + \mathrm{H}_2\mathrm{OOCO}_2^{-}$			$\begin{array}{c} \mathrm{CH_2OOHCO_2^-} + \mathrm{NO_3} \rightarrow \mathrm{CHOOHOOCO_2^-} + \mathrm{NO_3^-} \\ + \mathrm{H^+} \end{array}$	$CHOOHOOCOOH \rightarrow HOOCCOOH + HO_2$	$CHOOHOOCO_2^- \rightarrow HOOCCOO^- + HO_2$	$HOCH_2CO_2H + OH \rightarrow CHOHOOCOOH + H_2O$	
lahale	TrAa01C	TrAa01C	TrAa01C	TrAa01C	TrAa01C	TrAa01C	TrAa01C	TrAa01C	TrAa01C	TrAa01C	TrAa01C	TrAa01C	TrAa01C	TrAa01C	TrAa01CN	TrAa01CN	TrAa01C	TrAa01C	TrAa01CN	TrAa01CN	TrAa01C	TrAa01C	TrAa01C	- E
#	A42036c_a01	A42036d_a01	A42037_a01	A42038_a01	A42039a_a01	A42039b_a01	A42039c_a01	A42039d_a01	A42040_a01	A42141_a01	A42142_a01	A42143_a01	A42144a_a01	A42144b_a01	A42145a_a01	A42145b_a01	A42146a_a01	A42146b_a01	A42147a_a01	A42147b_a01	A42148_a01	A42149_a01	A42150a_a01	

A42163b_a01 TrAa01C	A42163a_a01 $TrA_{\ell}$	A42162_a01 TrAa01C	A42161_a01 TrAa01C	A42160_a01 TrAa01C	A42159b_a01 TrAa	A42159a_a01 TrAa	A42158b_a01 TrAa01C	A42158a_a01 $TrA_{\epsilon}$	A42157b_a01 TrAa	A42157a_a01 TrA{	A42156b_a01 TrAa	A42156a_a01 TrAa	A42155_a01 TrAa	A42154b_a01 TrAa	A42154a_a01 TrAa	A42153c_a01 TrAa01C	A42153b_a01 TrAa	A42153a_a01 $TrA_{\ell}$	A42152_a01 TrAa	A42151b_a01 TrA{	A42151a_a01 TrAa	# labels
101C	TrAa01C	101C	101C	401C	TrAa01CN	TrAa01CN	401C	TrAa01C	TrAa01CN	TrAa01CN	TrAa01C	TrAa01C	IrAa01C	TrAa01CN	TrAa01CN	101C	TrAa01C	TrAa01C	IrAa01C	TrAa01CN	TrAa01CN	S
$CH_2OOHCHO + OH \rightarrow GLYOX + HO_2 + H_2O$	$CH_2OOHCHO + OH \rightarrow HCHO + CO + OH + H_2O$	$CO2^-COHOHO_2 \rightarrow HOOCCOO^- + HO_2$	$\rm COOHCOHOHO_2 \rightarrow \rm HOOCCOOH + \rm HO_2$	$\begin{array}{l} \mathrm{CHOHOHCO}_2^- + \mathrm{H}_2\mathrm{O}_2 \rightarrow \mathrm{HCOO^-} + \mathrm{CO}_2 + \mathrm{H}_2\mathrm{O} \\ + \mathrm{H}_2\mathrm{O} \end{array}$	$\label{eq:chohoho} \begin{array}{l} {\rm CHOHOHCO_2^- + NO_3 \rightarrow HCOOH + CO_2 + O_2^- + } \\ {\rm NO_3^- + H^+} \end{array}$	$\label{eq:chohoho} \begin{array}{l} {\rm CHOHOHCO_2^- + NO_3 \rightarrow CO2^-COHOHO_2 + NO_3^-} \\ {\rm + H^+} \end{array}$	$\label{eq:choho} \begin{array}{l} {\rm CHOHOHCO_2^-} + {\rm OH} \rightarrow {\rm HCOOH} + {\rm CO}_2 + {\rm O}_2^- + \\ {\rm H}_2 {\rm O} \end{array}$	$CHOHOHCO_2^- + OH \rightarrow CO2^-COHOHO_2 + H_2O$		CHOOHOHCOOH + NO ₃ $\rightarrow$ COOHCOHOHO ₂ + NO ₃ ⁻ + H ⁺	CHOOHOHCOOH + OH $\rightarrow$ HCOOH + CO ₂ + HO ₂ + H ₂ O	CHOOHOHCOOH + OH $\rightarrow$ COOHCOHOHO ₂ + H ₂ O	$\rm CHOHOOCOO_2^- \rightarrow \rm CHOCOO^- + \rm HO_2$	$\label{eq:CH2OHCO2} \begin{split} \mathrm{CH}_2\mathrm{OHCO2}_2 + \mathrm{NO}_3 & \rightarrow \mathrm{HCHO} + \mathrm{CO}_2 + \mathrm{O2}_2 + \mathrm{NO3}_2 \\ + \mathrm{H^+} \end{split}$	$\begin{array}{l} CH_2OHCO_2^- + NO_3 \rightarrow CHOHOOCOO_2^- + NO_3^- + \\ H^+ \end{array}$	$\mathrm{CH}_{2}\mathrm{OHCO}_{2}^{-} + \mathrm{OH} \rightarrow \mathrm{HOCH}_{2}\mathrm{O}_{2} + \mathrm{CO}_{2} + \mathrm{OH}^{-}$	$CH_2OHCO_2^- + OH \rightarrow HCHO + CO_2 + O_2^- + H_2O$	$CH_2OHCO_2^- + OH \rightarrow CHOHOOCOO_2^- + H_2O$	$\rm CHOHOOCOOH \rightarrow \rm CHOCOOH + \rm HO_2$	+ HO ₂ +	$\label{eq:hoch_2CO_2H} \begin{array}{l} \mathrm{HOCH_2CO_2H} + \mathrm{NO_3} \rightarrow \mathrm{CHOHOOCOOH} + \mathrm{NO_3^-} \\ \mathrm{H^+} \end{array}$	reaction
$0.23 \times 1.40E9$	$0.77 \times 1.40 E9$	1.00E6	1.00E6	1.10E-1	$0.74 \times 1.80 \text{E5}$	$0.26 \times 1.80 \text{E5}$	$0.74 \times 2.9 \text{E9}$	$0.26 \times 2.9 \text{E9}$	$0.85 \times 1.00 \text{E}6$	$0.15 \times 1.00 E6$	$0.85 \times 3.2E8$	$0.15 \times 3.2\text{E8}$	1.90E2	$0.24 \times 7.5 \text{E6}$	$0.76 \times 7.5 \pm 6$	$0.21 \times 8.60 \text{E8}$	$0.19 \times 8.60 \text{E8}$	$0.60 \times 8.60 \text{E8}$	1.90E2	$0.38 \times 7.4 \text{E5}$	$0.62 \times 7.4 \text{E5}$	$k_0 \left[ M^{1-n} s^{-1} \right]$
							-4330	-4330			-962	-962		-3007	-3007					-3969	-3969	$-E_a/R[K]$
see note*	see note*	see note*	see note*	Schöne and Herrmann (2014)	Herrmann et al. (2005)	Herrmann et al. (2005)	Ervens et al. $(2003b)^*$	Ervens et al. $(2003b)^*$	see note*	see note*	Ervens et al. $(2003b)^*$	Ervens et al. $(2003b)^*$	von Sonntag $(1987)$	Gaillard de Sémainville et al. (2007)*	Gaillard de Sémainville et al. (2007)*	Buxton et al. (1988)	Buxton et al. $(1988)$	Buxton et al. (1988)	von Sonntag $(1987)$	Gaillard de Sémainville et al. (2007)*	Gaillard de Sémainville et al. (2007)*	reference

#	labels	reaction	$k_0 \; [M^{1-n} s^{-1}]$	$-E_a/R[K]$	reference
A42164a_a01	TrAa01CN	$\begin{array}{c} \mathrm{CH}_2\mathrm{OOHCHO}+\mathrm{NO}_3\rightarrow\mathrm{HCHO}+\mathrm{CO}+\mathrm{NO}_3+\\ \mathrm{H}_2\mathrm{O} \end{array}$	$0.77  imes 3.10  ext{E6}$		see note *
A42164b_a01	TrAa01CN	$\begin{array}{l} \mathrm{CH}_2\mathrm{OOHCHO} + \mathrm{NO}_3 \rightarrow \mathrm{GLYOX} + \mathrm{NO}_3^- + \mathrm{H}_2\mathrm{O} \\ + \mathrm{H}^+ \end{array}$	$0.23 \times 3.10 \pm 6$		see note *
A42165a_a01	${ m TrAa01C}$	HOOCH ₂ CHOHOH + OH $\rightarrow$ HOOCH2CO2H + HO ₂ + H ₂ O	$0.33 \times 1.10 E9$		see note *
A42165b_a01	TrAa01C	HOOCH ₂ CHOHOH + OH $\rightarrow$ CHOCHOHOH + OH + H ₂ O	$0.28 \times 1.10 E9$		see note*
A42165c_a01	${ m TrAa01C}$	$\begin{array}{l} \mathrm{HOOCH_2CHOHOH} + \mathrm{OH} \rightarrow \mathrm{HCOOH} + \mathrm{HCHO} + \\ \mathrm{OH} + \mathrm{H_2O} \end{array}$	$0.39 \times 1.10 E9$		see note *
A42166a_a01	TrAa01CN	HOOCH ₂ CHOHOH + NO ₃ $\rightarrow$ HOOCH ₂ CO ₂ H + NO ₃ ² + H ₂ O + H ⁺	$0.33 \times 1.10 \pm 6$		see note*
A42166b_a01	TrAa01CN	HOOCH ₂ CHOHOH + NO ₃ $\rightarrow$ CHOCHOHOH + NO ₃ + H ₂ O	$0.28 \times 1.10 \pm 6$		see note *
A42166c_a01	TrAa01CN		$0.39 \times 1.10 \pm 6$		see note *
A42167_a01	TrAa01ScC		see note	see note	Hahnenstein et al. $(1995)^*$
A42168_a01	TrAa01C		see note	see note	Hahnenstein et al. $(1995)$
A42169_a01	TrAa01C		1.54 E9	-1000	see note *
A42470_a01	TrAa01C	$CH_3COOO + H_2O \rightarrow CH_3COOH + HO_2$	7.0E5		Villalta et al. $(1996)$
A42471_a01	TrAa01C	$CH_2OHCO3 + H_2O \rightarrow HOCH_2CO_2H + HO_2$	7.0E5		see note *
A42472_a01	TrAa01C		7.0E5		see note *
A42473_a01	TrAa01C	$COOHCO_3 + H_2O \rightarrow HOOCCOOH + HO_2$	7.0E5		see note *
A43000a_a01	TrAa01C	$CH_3COCHOHOH + OH \rightarrow CH_3COCOOH + HO_2$	$0.29 \times 9.2 \text{E8}$	-1235	Schaefer et al. $(2015)^*$
A43000b_a01	TrAa01C	$CH_3COCHOHOH + OH \rightarrow HCOOH + CH_3COOO$	$0.71 \times 9.2E8$	-1235	Schaefer et al. $(2015)$
A43001_a01	TrAa01CN	$\begin{array}{l} {\rm CH}_3 {\rm COCHOHOH} + {\rm NO}_3 \rightarrow {\rm CH}_3 {\rm COCOOH} + {\rm NO}_3^- \\ + {\rm H}^+ \end{array}$	4.5 E 6	-4213	Schaefer et al. $(2015)^*$
A43002_a01	TrAa01C	$CH_3COCOOH + OH \rightarrow CH_3COOH + HO_2 + CO_2$	2.6E8	-1804	Schaefer et al. $(2012)^*$
A43003_a01	TrAa01CN	$\begin{array}{l} CH_3COCOOH + NO_3 \rightarrow CH_3COOH + NO_3^- + CO_2 \\ + H^+ \end{array}$	2.8E6	-1804	Gaillard de Sémainville et al. (2007)*
A43004_a01	TrAa01C	$CH_3COCO2^- + OH \rightarrow CH_3COO^- + HO_2 + CO_2$	6.2E8	-3007	Schaefer et al. $(2012)^*$
A43005_a01	TrAa01CN	$\begin{array}{c} \mathrm{CH}_3\mathrm{COCO2^-} + \mathrm{NO}_3 \rightarrow \mathrm{CH}_3\mathrm{COO^-} + \mathrm{NO}_3^- + \mathrm{CO}_2 \\ + \mathrm{H}^+ \end{array}$	2.3E7	-2887	Gaillard de Sémainville et al. (2007)*
A43006_a01	TrAa01C	$CH_3COCH_3 + OH \rightarrow CH_3COCH_2O_2$	1.80E8		Gligorovski et al. (2009)
A43007_a01	TrAa01CN	$CH_3COCH_3 + NO_3 \rightarrow CH_3COCH_2O_2 + NO_3^- + H^+$	4.4E3	-4332	Herrmann et al. $(1994)^*$

A44001_a01		A43025_a01	A43024_a01	A43023_a01	A43022_a01	A43021_a01	A43020_a01	A43019b_a01	A43019a_a01	A43018_a01	A43017_a01		A43016_a01	A43015b_a01	A43015a_a01	A43014_a01	A43013_a01	A43012_a01	T () D T T () C T T	A43011 201	A43010h_a01		A43009c_a01	A43008b_a01	A43008a_a01	#
TrAa01ScC	IrAa01ScC	TrAa01C	TrAa01C	TrAa01C	TrAa01C	TrAa01C	TrAa01CN	TrAa01C	TrAa01C	TrAa01C	TrAa01C		TrAa01CN	TrAa01C	TrAa01C	TrAa01CN	TrAa01C	TrAa01C	TIMAULOIN	$T_{r}A_{a}01CN$	TrAa01C		TrAa01C	TrAa01C	TrAa01C	labels
$\begin{array}{rcl} \mathrm{CH}_{2}\mathrm{OHCO}_{2}\mathrm{CH}_{3}\mathrm{CHO} \ + \ \mathrm{CH}_{2}\mathrm{OHCO}_{2}\mathrm{CH}_{3}\mathrm{CHO} \ \rightarrow \\ \mathrm{CH}_{3}\mathrm{C}(\mathrm{O})\mathrm{CHO} \ + \ \mathrm{CH}_{3}\mathrm{COCH}_{2}\mathrm{OH} \ + \ \mathrm{HOCH}_{2}\mathrm{O}_{2} \ + \\ \mathrm{HCOHOHO}_{2} \end{array}$	MACR + OH $\rightarrow$ CH ₂ OHCO ₂ CH ₃ CHO	$MG3 + OH \rightarrow HM2F + HO_2$	$MG3 + H_2O \rightarrow HOCH_2OH + MG2$	$HOCH_2OH + MG2 \rightarrow MG3 + H_2O$	$iC_3H_7O_2 + O_2^- \rightarrow iC_3H_7OOH + O_2 + OH^-$	$iC_3H_7O_2 + HO_2 \rightarrow iC_3H_7OOH$	$iC_3H_7OOH + NO_3 \rightarrow iC_3H_7O_2 + NO_3^- + H^+$	$iC_3H_7OOH + OH \rightarrow iC_3H_7O_2$	$iC_3H_7OOH + OH \rightarrow CH_3COCH_3 + OH$	$\begin{array}{c} \mathrm{CH}_3\mathrm{COCH}_2\mathrm{O}_2 +\mathrm{O}_2^- \rightarrow\mathrm{CH}_3\mathrm{COCH}_2\mathrm{O}_2\mathrm{H}+\mathrm{O}_2+\\ \mathrm{OH}^-\end{array}$	$CH_3COCH_2O_2 + HO_2 \rightarrow CH_3COCH_2O_2H$	+ H ⁺	$CH_{3}COCH_{9}O_{9}H + NO_{3} \rightarrow CH_{3}COCH_{9}O_{9} + NO_{7}^{-}$	$CH_3COCH_2O_2H + OH \rightarrow CH_3COCH_2O_2$	$CH_3COCH_2O_2H + OH \rightarrow CH_3C(O)CHO + OH$	$\begin{array}{l} \operatorname{IPROPOL}+\operatorname{NO}_3\to\operatorname{CH}_3\operatorname{COCH}_3+\operatorname{NO}_3^-+\operatorname{H}^++\\ \operatorname{HO}_2\end{array}$	$IPROPOL + OH \rightarrow CH_3COCH_3 + HO_2$	$CH_3COCHOHO_2 \rightarrow CH_3C(O)CHO + HO_2$	+1003		$CH_{2}COCH_{2}OH + OH \rightarrow CH_{3}COCHOHO_{2}$ $CH_{2}COCH_{2}OH + OH \rightarrow HCHO + CH_{2}COOO$	£.0	+ $CH_3COCH_2O_2 \rightarrow 2.0$ HCHO +	+ CH ₃ COCH ₂ O ₂ $\rightarrow$ 2.0 + H ₂ O ₂	$\begin{array}{l} \mathrm{CH}_3\mathrm{COCH}_2\mathrm{O}_2 + \mathrm{CH}_3\mathrm{COCH}_2\mathrm{O}_2 \rightarrow \mathrm{CH}_3\mathrm{COCH}_2\mathrm{OH} \\ + \mathrm{CH}_3\mathrm{C}(\mathrm{O})\mathrm{CH}\mathrm{O} \end{array}$	reaction
4.00E8	9.9E9	1.54E9	see note	see note	5.00E7	4.30E5	4.50 E 6	1.80E8	9.90 E8	5.00E7	4.30E5		4.50E6	4.70E8	1.80E8	3.70E6	1.90E9	$1.90\mathrm{E2}$	£.1D1	9 1E7	$0.85 \times 5.10$ E8		$0.15 \times 4.00 \text{E8}$		$0.20 \times 4.00 \text{E8}$	$k_0  [M^{1-n} s^{-1}]$
	-1203	-1000	see note	see note															+00T-	-156/						$-E_a/R[K]$
see note*	Schöne et al. $(2014)^*$	see note*	Hahnenstein et al. $(1995)$	Hahnenstein et al. $(1995)^*$	see note*	see note*	see note*	see note*	see note*	see note*	see note*		see note [*]	see note*	see note*	see note*	see note*	von Sonntag (1987)	$(2007)^*$	Gaillard de Sémainville et al	Doussin and Monod (2013)		Zegota et al. (1986)	Zegota et al. (1986)	Zegota et al. (1986)	reference

#	labels	reaction	$k_0 \left[ M^{1-n} s^{-1} \right] - H$	$-E_a/R[K]$ re	reference
A44002_a01	TrAa01ScC	$MVK + OH \rightarrow CH_3COCHO_2CH_2OH$	7.1E9 -14	-1443 Sc	Schöne et al. $(2014)^*$
A44003_a01	TrAa01ScC	CH ₃ COCHO ₂ CH ₂ OH + CH ₃ COCHO ₂ CH ₂ OH $\rightarrow$ 1.1 BIACETOH + .8 LCARBON + .35 CH ₂ OHCHO + .35 CH ₃ C(0)CHO + .35 HOCH ₂ O ₂ + .35 CH ₂ COOOO + .45 H ₂ O ₂	4.00E8	S	see note*
A44004_a01	TrAa01C	$GLYOX + CHOCHOHOH \rightarrow GOLIG1 + H_{2}O$	1.00E2	Ē	Ervens and Volkamer (2010)
A44005_a01	TrAa01C	$GOLIG1 + H_2O \rightarrow GLYOX + CHOCHOHOH$	1.00E-1	A	Ervens and Volkamer $(2010)$
A44006_a01	TrAa01C	CHOCHOHOH + CHOCHOHOH $\rightarrow$ GOLIG2 + H ₂ O	1.00E2	Ē	Ervens and Volkamer (2010)
A44007_a01	TrAa01C	$\begin{array}{rcl} GOLIG2 &+ & H_2O &\rightarrow & CHOCHOHOH &+ \\ CHOCHOHOH & \end{array}$	1.00E-1	Ð	Ervens and Volkamer (2010)
A44008_a01	TrAa01C	CHOHOHCHOHOH + CHOCHOHOH $\rightarrow$ GOLIG3 + H ₂ O	1.00E2	Ē	Ervens and Volkamer (2010)
A44009_a01	TrAa01C	$GOLIG3 + H_2O \rightarrow CHOHOHCHOHOH + CHOCHOHOH$	1.00E-1	Ð	Ervens and Volkamer (2010)
A44010_a01	TrAa01C	$GOLIG1 + OH \rightarrow GOLIGO1 + HO_2$	2.2E9 -15	-1516 se	see note*
A44011_a01	TrAa01C	$GOLIG2 + OH \rightarrow GOLIGO2 + HO_2$	2.2E9 -15	-1516 se	see note*
A44012_a01	TrAa01C	$GOLIG3 + OH \rightarrow GOLIGO3 + HO_2$	2.2E9 -15	-1516 se	see note*
A46000_a01	TrAa01C	$CH_{3}C(0)CHO + CH_{3}COCHOHOH \rightarrow CH_{3}COCHOHOHOCHOHCOCH_{3} + H_{9}O$	1.00E2	Ē	Ervens and Volkamer $(2010)^*$
A46001_a01	TrAa01C	CH ₃ COCHOHOCHOHCOCH ₃ + $H_2O \rightarrow CH_3COCHOHOH + CH_3C(O)CHO$	1.00E-1	Â	Ervens and Volkamer $(2010)^*$
A46002_a01	TrAa01C	CH ₃ COCHOHOCHOHCOCH ₃ + OH $\rightarrow$ CH ₃ COCOHOCOHCOCH ₃ + HO ₂	1.84E9 -12	-1235 se	see note*
A46003_a01	TrAa01C	СН ₃ СОСНОНОН + СН ₃ СОСНОНОН → СН ₃ СОСНОНОСОНС ₃ СНОНОН + H ₂ O	1.00E2	E	Ervens and Volkamer $(2010)^*$
A46004_a01	TrAa01C	CH ₃ COCHOHOCOHC ₃ CHOHOH + $H_2O \rightarrow 2$ CH ₃ COCHOHOH	1.00E-1	Ē	Ervens and Volkamer $(2010)^*$
A46005_a01	TrAa01C	CH ₃ COCHOHOCOHC ₃ CHOHOH + OH $\rightarrow$ CH ₃ COCOHOCOHC ₃ COHOH + HO ₂	1.84E9 -12	-1235 se	see note*
A60000_a01	TrAa01Cl	$CI + CI \rightarrow CI_2$	8.8E7	M	Wu et al. (1980)
A60001_a01	TrAa01Cl	$\mathrm{Cl}_2^- + \mathrm{Cl}_2^-  ightarrow \mathrm{Cl}_2 + 2 \ \mathrm{Cl}^-$	3.5 E9	Y	Yu (2004)
A61000_a01	TrAa01Cl	$CI^- + O_3 \rightarrow CIO^-$	3.0E-3	H	Hoigné et al. $(1985)$
A61001_a01	TrAa01CI	$Cl_2 + O_2^- \rightarrow Cl_2^-$	1.0E9	ΞÂ,	Bjergbakke et al. (1981)
A61002_a01	TrAa01CI	$Cl_2^- + O_2^- \rightarrow 2 \ Cl^-$	1.0E9	Ja	Jacobi $(1996)^*$

4.0E9
4.4 E10
4.2 E6
3.3E7
1.6E10
1.2 E 6
1.0E9
3.5 E9
1.0E5
4.4 E9
$9.7 \mathrm{E1}$
1.1 E8
1.1E10
1.7 E8
5.6E9
2.1 E 2
1.9E9
6.20E5
6.0E7
3.4 E8
1.0E8
2.4 E 10
6.0E9
2.2 E4
$7.5 \pm 6$
$7.5 \pm 6$
1.3E10
21.8
1.0E9
4.2 E9
2.7 E7
1.8E5
$k_0 [M^+ "s^+]$

#	labels	reaction	$k_0 \; [M^{1-n} s^{-1}]$	$-E_a/R[K]$	reference
A76001_a01	TrAa01BrCl	$Br^- + ClO^- + H^+ \rightarrow BrCl + OH^-$	3.7E10		Kumar and Margerum (1987)
A76002_a01	TrAa01MblBrCl	$Br^- + HOCl + H^+ \rightarrow BrCl$	1.32 E6		Kumar and Margerum (1987)
A76003_a01	TrAa01MblBrCl	$HOBr + Cl^- + H^+ \rightarrow BrCl$	2.3E10		Liu and Margerum $(2001)^*$
A76004_a01	TrAa01MblBrCl	$BrCl \rightarrow Cl^- + HOBr + H^+$	3.0 E6		Liu and Margerum $(2001)$
A81000_a01	TrAa01MbII	$I^- + O_3 \rightarrow HOI + OH^-$	4.2E9	-9311	Magi et al. (1997)
A81001_a01	TrAa01MbII	$IO + IO \rightarrow HOI + IO_2^- + H^+$	1.5 E9		Buxton et al. (1986)
A82000_a01	TrAa01MbII	$\mathrm{IO}_2^- + \mathrm{H}_2\mathrm{O}_2  ightarrow \mathrm{IO}_3^-$	6.0E1		Furrow (1987)
A82001_a01	TrAa01I	$\rm HOI + IO_2^- \rightarrow IO_3^- + I^- + H^+$	6.0E2		Chinake and Simoyi (1996)
A82002_a01	TrAa01MbII	$HOI + I^- + H^+ \rightarrow I_2$	4.4E12		Eigen and Kustin (1962)
A82003_a01	TrAa01MbII	$IO_2^- + I^- + H^+ \rightarrow 2 HOI + OH^-$	2.0E10		Edblom et al. $(1987)$
A86000_a01	TrAa01MblCII	$ICI \rightarrow HOI + CI^- + H^+$	2.4 E6		Wang et al. $(1989)$
A86001_a01	TrAa01MblCII	$I^- + HOCI + H^+ \rightarrow ICI$	$3.5 \pm 11$		Nagy et al. $(1988)$
A86002_a01	TrAa01CII	$IO_2^-$ + HOCl $\rightarrow$ $IO_3^-$ + Cl ⁻ + H ⁺	1.5E3		Lengyel et al. $(1996)$
A86003_a01	TrAa01MblCII	$HOI + CI^- + H^+ \rightarrow ICI$	2.9E10		Wang et al. $(1989)$
A86004_a01	TrAa01CII	$HOI + Cl_2 \rightarrow IO_2^- + 2 Cl^- + 3H^+$	1.0E6		Lengyel et al. $(1996)$
A86005_a01	TrAa01CII	$HOI + HOCI \rightarrow IO_2^- + CI^- + 2 H^+$	5.0E5		Citri and Epstein (1988)
A86006_a01	TrAa01CII	$ICI + I^- \rightarrow I_2 + CI^-$	1.1E9		Margerum et al. $(1986)$
A87000_a01	TrAa01MblBrI		8.0E5		Troy et al. $(1991)$
A87001_a01	TrAa01MblBrI		5.0E9		Troy and Margerum (1991)
A87002_a01	TrAa01BrI		1.0E6		Chinake and Simoyi (1996)
A87003_a01	TrAa01MblBrI	$\rm HOI + Br^- + H^+ \rightarrow IBr$	3.3 E12		Troy et al. $(1991)$
A87004_a01	TrAa01BrI	$HOI + HOBr \rightarrow IO_2^- + Br^- + 2 H^+$	1.0E6		Chinake and Simoyi (1996)
A87005_a01	TrAa01BrI	$IBr + I^- \rightarrow I_2 + Br^-$	2.0E9		Faria et al. $(1993)$
A91000_a01	${ m TrAa01ScS}$	$\mathrm{SO}_3^- + \mathrm{O}_2  ightarrow \mathrm{SO}_5^-$	1.5 E9		Huie and Neta $(1987)$
A91001_a01	TrAa01MblScScmS	$SO_3^{2-} + O_3 \to SO_4^{2-}$	1.5 E9	-5300	Hoffmann (1986)
A91002_a01		$\mathrm{SO}_4^- + \mathrm{O}_2^-  ightarrow \mathrm{SO}_4^{2-}$	3.5 E9		Jiang et al. (1992)
A91003_a01		$SO_4^- + SO_3^{2-} \to SO_3^- + SO_4^{2-}$	4.6 E8		Huie and Neta $(1987)$
A91004_a01	TrAa01ScS	$\mathrm{SO}_5^- + \mathrm{O}_2^- \rightarrow \mathrm{HSO}_5^- + \mathrm{OH}^-$	2.3E8		Buxton et al. (1996)
A91005_a01	TrAa01S	$SO_5^- + SO_3^{2-} \rightarrow .72 SO_4^- + .72 SO_4^{2-} + .28 SO_3^- + .28 S$	1.3E7		Huie and Neta (1987), Deister
		$.28 \text{ HSO}_5^- + .28 \text{ OH}^-$			and Warneck $(1990)^*$
A91006_a01	TrAa01S	$\mathrm{SO}_{5}^{-} + \mathrm{SO}_{5}^{-} \rightarrow \mathrm{O}_{2} + \mathrm{SO}_{4}^{2-} + \mathrm{LSULFUR}$	1.0E8		Ross et al. $(1992)^*$
A92000_a01	TrAa01ScS	$\mathrm{SO}_3^{2-} + \mathrm{OH} \rightarrow \mathrm{SO}_3^- + \mathrm{OH}^-$	5.5 E9		Buxton et al. $(1988)$
A92001_a01	TrAa01ScS	$\mathrm{SO}_4^- + \mathrm{OH}  ightarrow \mathrm{HSO}_5^-$	1.0E9		Jiang et al. (1992)
A92002_a01	TrAa01ScS	$\mathrm{SO}_4^- + \mathrm{HO}_2 \rightarrow \mathrm{SO}_4^{2-} + \mathrm{H}^+$	3.5E9		Jiang et al. (1992)

TIOTI	$\mathrm{H^{+}}$ SO ⁻ ₇ + CH ₃ CH ₂ OH $\rightarrow$ SO ² ₇ + CH ₂ OHCH ₂ OO +
) + F	$\operatorname{SO}_4^-$ + CH ₃ CH ₂ OH $\xrightarrow{\sim}$ SO ₄ ²⁻ + CH ₃ CHO + HO ₂ +
OHC	$HSO_3^- + CH_2OOCO_2^- \rightarrow SO_3^- + CH_2OOHCO_2^-$
CH ₂	CH2CO2i
$HO_2$	$+ \text{HOCH}_2\text{OH} \rightarrow \text{SO}_4^{2-} + \text{HCOHOHO}_2 + \text{H}^+$
$HO_2$ -	+ HCHO $+$ HO ₂ $+$ H ⁺
$\mathrm{SO}_4^- + \mathrm{CH}_3\mathrm{OOH} \rightarrow \mathrm{SO}_4^{2-} + \mathrm{CH}_3\mathrm{OO} + \mathrm{H}^+$	$\mathrm{H}^{+}$
+ H $+$	$+ H^+$
+ HC	$+ HO_2$
	$\mathrm{SO}_4^- + \mathrm{HCOO}^- \rightarrow \mathrm{SO}_4^{2-} + \mathrm{CO}_2 + \mathrm{HO}_2$
$\mathrm{HSO}_{3}^{-} + \mathrm{CH}_{3}\mathrm{OOH} + \mathrm{H}^{+} \rightarrow \mathrm{HSO}_{4}^{-} + \mathrm{H}^{+} + \mathrm{C}_{4}^{-}$	$+ CH_3OH$
+ 0	$+ CH_3OOH + H^+ \rightarrow SO_4^{2-} + H^+ + CH_3OH$
.75	+ .75 H ⁺ +

#	labels	reaction	$k_0 \; [M^{1-n} s^{-1}]$	$-E_a/R[K]$	reference
A94203a_a01	TrAa01ScCS	↑	$0.27 \times 2.40 \mathrm{E7}$		George et al. (2001)
A94203b_a01	TrAa01ScCS	$SO_4^-$ + CHOHOHCHOHOH $\rightarrow$ $SO_4^{-}$ + HCOHOHO ₂ + HCOOH + HO ₂ + H ⁺			George et al. $(2001)^*$
A94204_a01		$SO_4^- + CH_3COO^- \rightarrow SO_4^{2-} + CH_2OOCO_2^- + H^+$	$5.10  ext{E6}$		Huie and Clifton (1990)
A94205_a01		$SO_4^- + HOOCCOO^- \rightarrow SO_4^{2-} + C_2O_4^- + H^+$			Grgić et al. (2007)
A94206_a01	Š	${ m SO}_4^- + { m C}_2{ m O}_4^{2-}  o { m SO}_4^{2-} + { m C}_2{ m O}_4^-$			Grgić et al. (2007)
A96000_a01		$SO_3^{2-} + Cl_2^- \to SO_3^- + 2 \ Cl^-$			Jacobi et al. (1996)
A96001_a01	ICIS	$SO_3^{2-} + HOCI \rightarrow CI^- + HSO_4^-$			Fogelman et al. $(1989)$
A96002_a01		$\mathrm{SO}_4^- + \mathrm{CI}^- \rightarrow \mathrm{SO}_4^{2-} + \mathrm{CI}$			Buxton et al. $(1999a)$
A96003_a01	TrAa01CIS	$\mathrm{SO}_4^{2-} + \mathrm{Cl}  ightarrow \mathrm{SO}_4^- + \mathrm{Cl}^-$	2.1E8		Buxton et al. $(1999a)$
A96004_a01	TrAa01CIS	$HSO_3^- + Cl_2^- \rightarrow SO_3^- + 2 Cl^- + H^+$	4.7E8	-1082	Shoute et al. $(1991)$
A96005_a01	TrAa01MblClS	$HSO_3^- + HOCI \rightarrow CI^- + HSO_4^- + H^+$	7.6 E 8		see $note^*$
A96006_a01	TrAa01CIS	$HSO_5^- + CI^- \rightarrow HOCI + SO_4^{2-}$	1.8E-3	-7352	Forthum et al. $(1960)$
A97000_a01	TrAa01BrS	$\mathrm{SO}_3^{2-} + \mathrm{Br}_2^-  ightarrow 2~\mathrm{Br}^- + \mathrm{SO}_3^-$	2.2 E8	-649	Shoute et al. $(1991)$
A97001_a01	TrAa01BrS	$\mathrm{SO}_3^{2-} + \mathrm{BrO^-}  ightarrow \mathrm{Br^-} + \mathrm{SO}_4^{2-}$	1.0E8		Troy and Margerum (1991)
A97002_a01	TrAa01MblBrS	$SO_3^{2-} + HOBr \rightarrow Br^- + HSO_4^-$	5.0E9		Troy and Margerum (1991)
A97003_a01	TrAa01BrS	${ m SO}_4^- + { m Br}^-  ightarrow { m Br} + { m SO}_4^{2-}$	2.1E9		Jacobi $(1996)$
A97004_a01	TrAa01BrS	$\mathrm{HSO}_3^- + \mathrm{Br}_2^-  ightarrow 2~\mathrm{Br}^- + \mathrm{H}^+ + \mathrm{SO}_3^-$	6.3 E7	-782	Shoute et al. $(1991)$
A97005_a01	TrAa01MblBrS	$HSO_3^- + HOBr \rightarrow Br^- + HSO_4^- + H^+$	5.0E9		see note [*]
A97006_a01	TrAa01BrS	$HSO_5^- + Br^- \rightarrow HOBr + SO_4^{2-}$	1.0E0	-5338	Fogelman et al. $(1989)$
A98000_a01	TrAa01IS	$\mathrm{HSO}_3^- + \mathrm{I}_2 \rightarrow 2 \ \mathrm{I}^- + \mathrm{HSO}_4^- + 2 \ \mathrm{H}^+$	1.7E9		Yiin and Margerum (1990)
A101000_a01	${ m TrAa01Hg}$	$\mathrm{Hg} + \mathrm{O_3}  ightarrow \mathrm{HgO} + \mathrm{O_2}$	$4.7 \mathrm{E7}$		Munthe $(1992)$
A102000_a01	TrAa01Hg	$\mathrm{HgO} + \mathrm{H^+} \rightarrow \mathrm{Hg^{2+}} + \mathrm{OH^-}$	1.0E10		Pleijel and Munthe (1995)
A102001_a01	TrAa01Hg	$Hg + OH \rightarrow Hg^+ + OH^-$	2.0E9		Lin and Pehkonen $(1997)$
A102002_a01	TrAa01Hg	$Hg^+ + OH \rightarrow Hg^{2+} + OH^-$	1.0E10		Lin and Pehkonen $(1997)$
A102003_a01	TrAa01Hg	$\mathrm{Hg}^{2+} + \mathrm{HO}_2 \rightarrow \mathrm{Hg}^+ + \mathrm{O}_2 + \mathrm{H}^+$	1.7E4		Enami et al. $(2007)$
A102004_a01	TrAa01Hg	$Hg^+ + HO_2 \rightarrow Hg + O_2 + H^+$	1.0E10		Lin and Pehkonen $(1997)$
A106000_a01	TrAa01CIHg	$\mathrm{Hg} + \mathrm{HOCI} \rightarrow \mathrm{Hg}^{2+} + \mathrm{CI}^{-} + \mathrm{OH}^{-}$	2.09 E6		Lin and Pehkonen (1998)
A106001_a01	TrAa01CIHg	$\mathrm{Hg} + \mathrm{ClO^-} \rightarrow \mathrm{Hg^{2+}} + \mathrm{Cl^-} + 2 \mathrm{OH^-}$	1.99 E 6		Lin and Pehkonen (1998)
A107000_a01	TrAa01BrHg	$Hg + HOBr \rightarrow Hg^{2+} + Br^{-} + OH^{-}$	0.279		Wang and Pehkonen $(2004)$
A107001_a01	TrAa01BrHg	$Hg + BrO^- \rightarrow Hg^{2+} + Br^- + 2 OH^-$	0.273		Wang and Pehkonen $(2004)$
A107002_a01	TrAa01BrHg	$Hg + Br_2 \rightarrow Hg^{2+} + 2 Br^-$	0.196		Wang and Pehkonen $(2004)$
A109000_a01	TrAa01HgS	$\mathrm{HgSO}_3 \rightarrow \mathrm{Hg} + \mathrm{HSO}_4^- + \mathrm{H}^+$	0.0106		van Loon et al. (2000)

#	labels	reaction	$k_0  [M^{1-n}s^{-1}]$	$-E_a/R[K]$	reference
A111001_a01	TrAa01Fe	$\mathrm{Fe}^{2+} + \mathrm{O}_2^- \rightarrow \mathrm{Fe}^{3+} + \mathrm{HO}2^- + \mathrm{OH}^-$	1E7	r	de Laat and Le (2006)
A111002_a01	TrAa01Fe	$Fe^{3+} + O_2^- \to O_2^- + Fe^{2+}$	5E7		de Laat and Le $(2006)$
A111003_a01	TrAa01Fe	$\operatorname{Fe}^{2+} + \operatorname{O}_3 \to \operatorname{Fe}O^{2+} + \operatorname{O}_2$	8.2 E5		$L \phi gager et al. (1992)$
A112001a_a01	TrAa01Fe	$\mathrm{Fe}^{2+} + \mathrm{OH} \rightarrow \mathrm{Fe}^{3+} + \mathrm{OH}^{-}$	2.7 E8		de Laat and Le (2006)
A112001b_a01	TrAa01Fe	$FeOH^+ + OH \rightarrow Fe^{3+} + 2 OH^-$	2.7 E8		de Laat and Le $(2006)$
A112002a_a01	TrAa01Fe	$\mathrm{Fe}^{2+} + \mathrm{H}_2\mathrm{O}_2 \rightarrow \mathrm{Fe}^{3+} + \mathrm{OH} + \mathrm{OH}^-$	5.5E1		de Laat and Le $(2006)$
A112002b_a01	TrAa01Fe	$FeOH^+ + H_2O_2 \rightarrow Fe^{3+} + OH + 2 OH^-$	5.9 E6		de Laat and Le $(2006)$
A112003_a01	TrAa01Fe	$\text{FeHO}_2^{2+} \rightarrow \text{Fe}^{2+} + \text{HO}_2$	2.3E-3		de Laat and Le (2006)
A112004_a01	TrAa01Fe	$Fe(OH)(HO_2)^+ \rightarrow Fe^{2+} + HO_2 + OH^-$	2.3E-3		de Laat and Le $(2006)$
A112006_a01	TrAa01Fe	$Fe^{2+} + HO_2 \rightarrow Fe^{3+} + HO2^{-}$	1.2 E 6		de Laat and Le $(2006)$
A112008a_a01	TrAa01Fe	$\text{FeOH}^{2+} + \text{O}_2^- \rightarrow \text{Fe}^{2+} + \text{O}_2 + \text{OH}^-$	1.5 E8		Rush and Bielski (1985)
A112008b_a01	TrAa01Fe	$Fe(OH)_2^+ + O_2^- \rightarrow Fe^{2+} + O_2^- + 2 OH^-$	1.5 E 8		Rush and Bielski (1985)
A112009_a01	TrAa01Fe	$Fe^{2+} + O_2^- \rightarrow Fe^{3+} + H_2O_2 + 2 \text{ OH}^-$	1.0E7		Rush and Bielski (1985)
A112010_a01	TrAa01Fe	$Fe^{2+} + OH \rightarrow FeOH^{2+}$	4.3 E8		Christensen and Sehested (1981)
A112011_a01	TrAa01Fe	$\text{FeO}^{2+} + \text{H}_2\text{O}_2 \rightarrow \text{Fe}^{3+} + \text{HO}_2 + \text{OH}^-$	9.5 E3		$L \phi gager et al. (1992)$
A112012_a01	TrAa01Fe	$FeO^{2+} \rightarrow Fe^{3+} + OH + OH^{-}$	1.3E-2		Løgager et al. $(1992)$
A112013_a01	TrAa01Fe	$\text{FeO}^{2+} + \text{HO}_2 \rightarrow \text{Fe}^{3+} + \text{O}_2 + \text{OH}^-$	2.0 E6		$L \phi gager et al. (1992)$
A112014_a01	TrAa01Fe	$FeO^{2+} + OH \rightarrow Fe^{3+} + HO2^{-}$	1.0E7		Løgager et al. $(1992)$
A112015_a01	TrAa01Fe	$\text{FeO}^{2+} + \text{Fe}^{2+} \rightarrow 2 \text{ Fe}^{3+} + 2 \text{ OH}^{-}$	1.4E5		Løgager et al. $(1992)$
A112016_a01	TrAa01Fe	$\text{FeO}^{2+} + \text{Fe}^{2+} \rightarrow \text{Fe(OH)}_2\text{Fe}^{4+}$	1.8E4		Jacobsen et al. $(1997)$
A112017_a01	TrAa01Fe	$Fe(OH)_2Fe^{4+} + H^+ \rightarrow 2 Fe^{3+} + OH^-$	2.0		Jacobsen et al. $(1997)$
A112018_a01	TrAa01Fe	$Fe(OH)_2Fe^{4+} \rightarrow 2 Fe^{3+} + 2 OH^{-}$	0.49		Jacobsen et al. $(1997)$
A113001_a01	TrAa01FeN	$FeO^{2+} + HONO \rightarrow Fe^{3+} + NO_2 + OH^{-}$	1.1E4		Jacobsen et al. $(1998)$
A113002_a01	TrAa01FeN	$Fe^{2+} + NO_3 \rightarrow Fe^{3+} + NO_3^-$	$8.0  ext{E}6$		Herrmann et al. $(2000)$
A116001_a01	TrAa01ClFe	$Fe^{2+} + Cl \rightarrow Fe^{3+} + Cl^{-}$	5.9 E9		Jayson et al. $(1973)$
A116002a_a01	TrAa01ClFe	$\mathrm{Fe}^{2+} + \mathrm{Cl}_2^- \rightarrow \mathrm{Fe}^{3+} + 2 \mathrm{Cl}^-$	1E7		Thornton and Laurence $(1973)$
A116002b_a01	TrAa01ClFe	$\mathrm{Fe}^{2+} + \mathrm{Cl}_2^- \rightarrow \mathrm{Fe}\mathrm{Cl}^{2+} + \mathrm{Cl}^-$	4E6		Thornton and Laurence $(1973)$
A116003a_a01	TrAa01ClFe	$\text{FeCl}^+ + \text{HO}_2 \rightarrow \text{Fe}^{3+} + \text{Cl}^- + \text{HO}^{2-}$	1.2 E6		de Laat and Le (2006)
A116003b_a01	TrAa01ClFe	$\text{FeCl}^+ + \text{O}_2^- \rightarrow \text{Fe}^{3+} + \text{Cl}^- + \text{HO}2^- + \text{OH}^-$	1E7		de Laat and Le $(2006)$
A116004a_a01	TrAa01ClFe	$\operatorname{FeCl}^{2+} + \operatorname{HO}_2 \rightarrow \operatorname{Fe}^{2+} + \operatorname{Cl}^- + \operatorname{O}_2 + \operatorname{H}^+$	2E4		de Laat and Le (2006)
A116004b_a01	TrAa01ClFe	$\operatorname{FeCl}_2^+ + \operatorname{HO}_2 \rightarrow \operatorname{Fe}^{2+} + 2 \operatorname{Cl}^- + \operatorname{O}_2 + \operatorname{H}^+$	2E4		de Laat and Le $(2006)$
A116004c_a01	TrAa01ClFe	$\operatorname{FeCl}^{2+} + \operatorname{O}_2^- \to \operatorname{Fe}^{2+} + \operatorname{Cl}^- + \operatorname{O}_2$	5E7		de Laat and Le $(2006)$
A116004d_a01	TrAa01ClFe	$\operatorname{FeCl}_2^+ + \operatorname{O}_2^- \to \operatorname{Fe}^{2+} + 2 \operatorname{Cl}^- + \operatorname{O}_2$	5E7		de Laat and Le (2006)
A116005_a01	TrAa01ClFe	$\text{FeO}^{2+} + \text{Cl}^- \rightarrow \text{Fe}^{3+} + \text{Cl} + 2 \text{ OH}^-$	1E2		Jacobsen et al. $(1998)^*$

$-E_a/R[K]$ reference	Thornton and Laurence (1973)	Jacobsen et al. $(1998)^*$	Jacobsen et al. $(1998)^*$	Ziajka et al. (1994)	Ziajka et al. $(1994)^*$	Gilbert and Stell (1990)	McElroy and Waygood (1990)*	Warneck $(2018)$	Warneck $(2018)^*$	A41030_a01: HO ₂ elimination A42000a_a01: CH ₃ CHOHO ₂ is assumed to directly de- compose into CH ₃ CHOHO ₂ is assumed to directly de- compose into CH ₃ CHOHO ₂ is assumed to directly de- compose into CH ₃ CHOHO ₂ is assumed to directly de- compose into CH ₃ CHO + HO ₂ A42004_a01: $k(HO_2+HO_2)$ A42004_a01: $k(HO_2+HO_2)$ A42004_a01: $k(HO_2+HO_2)$ A42006_a01: CH ₂ OHCHOHO ₂ is assumed to directly decompose into HOCH ₂ CHO + HO ₂ A42006_a01: CH ₂ OHCHOHO ₂ is assumed to directly decompose into HOCH ₂ CHO + HO ₂ A42007_a01: We use the values A and E _A from Ta- ble 3 of Hoffmann et al. (2009), which is different from k at 298 K listed in Tables 1 and 2 of the same study. CH ₂ OHCHOHO ₂ is assumed to directly decompose into HOCH ₂ CHO + HO ₂ . A42012_a01: k based on Monod et al. (2005): $k=k(2$ CH ₃ CH ₂ (OO)) A42014_a01: HO ₂ elimination A42016_a01: K assumed to be the same as for	$CH_3CHO + NO_3$
$k_0 \; [M^{1-n} s^{-1}]$	$3.6 \pm 6$	4.5 E5	2.5 E5	30	8E5	3.0E4	3.6E7	3E7	2.16 E6	_	-
	${ m Fe}^{3+}$ + 2 ${ m Br}^-$	$ ightarrow Fe^{3+} + SO_3^-$	$\rightarrow \mathrm{Fe}^{3+} + \mathrm{SO}_3^- + \mathrm{OH}^-$	$\overline{\mathbf{b}_3^-} \rightarrow \overline{\mathbf{Fe}^{2+}} + \overline{\mathbf{SO}_3^-} + \overline{\mathbf{H}_2\mathbf{O}}$	$FeOH^{2+} + HSO_5^-$	$Fe^{2+} + HSO_5^- \rightarrow FeOH^{2+} + SO_4^-$	$FeSO_4^+$	$\rightarrow \mathrm{Fe}^{2+} + \mathrm{HSO}_4^-$	$\rightarrow \mathrm{Fe}^{2+} + \mathrm{SO}_4^{2-} + \mathrm{SO}_2$	A41016b_a01: The CH ₂ OOH radical has a lifetime of 10 ⁻⁹ s in the gas phase decomposing to HCHO and OH. O ₂ -addition in the aqueous-phase seems unlikely. It is hard to imagine how the HOOHCH ₂ O ₂ radical would decompose into HCOOH and HO ₂ . A41017a_a01: $k(H_2O_2+NO_3)$ , branching ratio as for CH ₃ OOH + OH A41017b_a01: See branch a. A41017b_a01: See branch a. A41018b_a01: Branching ratio as for CH ₃ OOH + OH A41019a_a01: Branching ratio as for CH ₃ OOH + OH A41019b_a01: Branching ratio as for CH ₃ OOH + OH A41019b_a01: Branching ratio as for CH ₃ OOH + OH A41019b_a01: HOCHOOHO ₂ is assumed to directly de- compose into CHOOOH and HO ₂ A41020a_a01: HOCHOOHO ₂ is assumed to directly de- compose into CHOOOH and HO ₂ A41020b_a01: HOCHOOHO ₂ is assumed to directly de- compose into CHOOOH and HO ₂ A41020a_a01: HO2 elimination A41022_a01: HO2 elimination	A41023_a01: $k(HO_2+O_2^-)$
	$Fe^{2+} + Br_2^- \rightarrow 0$	$FeO^{2+} + SO_2 -$	$FeO^{2+} + HSO_3^- \rightarrow Fe^{3+} + SO_3^-$	$FeOH^{2+} + HSO$	${ m Fe}^{2+} + { m SO}_5^-  ightarrow$	$Fe^{2+} + HSO_{5}^{-} -$	$\text{Fe}^{2+} + \text{SO}_4^- \rightarrow$	$FeOH^{2+} + SO_3^-$	$FeSO_3^+ + SO_3^-$ -	4 and $E_A$ from $k_2(T)$ ifferent from $k$ at 298 tudy. 4 and $E_A$ from $k_1(T)$ ifferent from $k$ at 298 udy. A and $E_A$ from Table ich is different from $k$ ken from Asmus et al. ken from Asmus et al. plaining the HCOOH- originally assigned it H-abstraction. How- ently from Herrmann elf-reaction of CH ₃ O ₂ icals and thus HCHO ion has a 0.8 yield of of hydroxymethyl hy-	
labels	TrAa01BrFe	TrAa01FeS	TrAa01FeS	TrAa01FeS	TrAa01FeS	TrAa01FeS	TrAa01FeS	TrAa01FeS	TrAa01FeS	<b>tes</b> the values . . use the values . . II of the same s to use the values . . 1 of the same st de use the values . . 1 of the same st de use the values . . 1 of the same table al. (1999b), wh a the same table se branch a. . anching ratios ts ranching ratio ex ranching ratio ex est al. (2007) who or the methylic al. (2007), differ sumed that the s uce 2 CH ₃ O rad , the latter react h is a precursor.	thus HCOOH.
#	A117001_a01	A119001_a01	A119002_a01	A119003_a01	A119004_a01	A119005_a01	A119006_a01	A119007_a01	A119008_a01	Specific notes A41004_a01: We use the values A and of Exner et al. (1994), which is different K listed in Table II of the same study. A41009_a01: We use the values A and of Exner et al. (1994), which is different K listed in Table I of the same study. A41012a_a01: We use the values A and 1 of Herrmann et al. (1999b), which is at 298 K listed in the same table. A41012b_a01: See branch a. A41012b_a01: Branching ratios taken f (1973) A41013a_a01: Branching ratios taken f (1973) A41016a_a01: Branching ratio explaini yield by Monod et al. (2007), differently ever, Monod et al. (2007), differently ever, Monod et al. (2007), differently et al. (1999b), assumed that the self-re- would only produce 2 CH ₃ O radicals + HO2. Instead, the latter reaction h HOCH ₂ O ₂ , which is a precursor of hy.	droperoxide and thus HCOOH.

A42034_a01: $k(HO_2+HO_2)$ A4215 A42035 a01: $k(HO_2+O_7^-)$ stract		A42032_a01: $k(HO_2+O_2^-)$ differe		A42031b a01: See branch a. CH ₂ CHOHO ₂ is assumed A4215	ich is different from $k$			amed to directly		-	$E_{\rm A}$ from $k_4(T)$		A42027_a01: We use the values A and $E_A$ from $k_3(T)$ A4214 of Exner et al. (1994), which is different from k at 298			A42024b_a01: CHOHOHO ₂ directly decomposes into $A4214$			$HOHOHO_2$ directly decomposes into			A42022b_a01: See branch a. stract	A42022a_a01: $k(CH_3CHOHOH+NO_3)$ A4214	A42020_a01: $k$ based on von Sonntag (1987) study.	)			A42017_a01: $k(CH_3CHOHOH+O_7^-)$ A4203	A42016b_a01: See branch a. A4203
A42156a_a01: We use the values $A$ and $E_A$ from the abstract of Ervens et al. (2003b), which is different from	A42154b_a01: See branch a.	one 2 of Galuard de Semannine et al. (2007), which is different from k at 298 K listed in the same table.	A42154a_a01: We use the values A and $E_A$ from Ta-	A42151b_a01: See branch a.	is not formed but directly dissociates into $CO_2 + HO_2$ .	2 of Gaillard de Sémainville et al. $(2007)$ , which is differ- ent from $k$ at 298 K listed in the same Table COOHOO	A42151a_a01: We use the values A and $E_A$ from Table	A42150b_a01: See branch a.	Buxton et al. (1988)	sociates into $UU_2 + HU_2$ . Rate coefficient based on	A42150a_a01: COOHOO is not formed but directly dis-	A42149_a01: $HO_2$ elimination	A42148_a01: $HO_2$ elimination	A42146b_a01: See branch a.	+ OH based on Monod et al. (2007)	A42146a_a01: k assumed to be the same as $C_2H_5OOH$	A42144b_a01: See branch a.	+ OH based on Monod et al. (2007)	A42144a_a01: k assumed to be the same as $C_2H_5OOH$	study.	k at 298 K listed in the abstract and Table 11 of the	stract of Ervens et al. (2003b), which is different from	A42142_a01: We use the values A and $E_A$ from the ab-		k at 298 K listed in abstract and Table 11 of the same	stract of Ervens et al. $(2003b)$ , which is different from	A42141 a01: We use the values A and $E_{\rm A}$ from the ab-	A42038_a01: $k(HO_2+O_7^-)$	A42037_a01: $k(HO_2+HO_2)$
A42473_a01: Assumed to be the same as CH3CO3 $+$ H2O, following Villalta et al. (1996)	H2O, following Villalta et al. (1996)	H2U, following Villalta et al. (1996)	A42471_a01: Assumed to be the same as CH3CO3 +	A42169_a01: $k = 2 \times k(\text{HOCH}_2\text{OH}+\text{OH})$	A42167_a01: pH-dependent	A42166c a01: See branch a.	449166h a01: See branch a	A42166a a01: $k(HOCH_3CHOHOH+NO_3)$	442165c a01: See branch a	A42165b_a01: See branch a.	A42165a_a01: $k(HOCH_2CHOHOH+OH)$	$A42164b_a01$ : See branch a.	A42164a_a01: $k(HOCH_2CHO+NO_3)$	$A42163b_a01$ : See branch a.	A42163a_a01: $k(HOCH_2CHO + OH)$	A42162_a01: $HO_2$ elimination	A42161_a01: $HO_2$ elimination	$A42158b_a01$ : See branch a.	same study.	k at 298 K listed in the abstract and Table 10 of the	stract of Ervens et al. (2003b), which is different from	A42158a_a01: We use the values A and $E_A$ from the ab-	sociates into $CO_2 + HO_2$	A42157b_a01: COOHOO is not formed but directly dis-	A42157a_a01: $k$ (CHOHOHCHOHOH+NO ₃ )	but directly dissociates into $CO_2 + HO_2$ .	$\tt A42156b_a01:$ See branch a. COOHOO is not formed	same study.	k at 298 K listed in the abstract and Table 10 of the

and	A43015b_a01: k from $CH_3OOH + OH \rightarrow HCHO$ .	A46000_a01: Assumed to be the same as for glyoxal
	A43016_a01: $k$ taked from the reaction of the hydrated form of MGLYOX and NO3	A46001_a01: Assumed to be the same as for glyoxal A46002_a01: $k = 2 \times k(CH_3COCHOHOH+OH)$
Table $h k at$ mass	A43017_a01: k from $CH_3O_2 + HO_2$ A43018_a01: k from $CH_3O_2 + O_2^-$	A46003_a01: Assumed to be the same as for glyoxal A46004_a01: Assumed to be the same as for glyoxal A46005_a01: $k = 2 \times k(CH_3COCHOHOH+OH)$
from nville	llated comps IPROPL + culated com	A61002_a01: Jacobi (1996) found an upper limit of 6E9 and cite an upper limit from another study of 2E9. Here, we set the rate coefficient to 1E9.
listed	/ CH300H + OH with ACETOL + OH / HYPERCET + OH	A63001_a01: There is also an earlier study by Exner et al. (1992) which found a smaller rate coefficient but
Table $k$ at	A43020_a01: $k$ taken from the reaction of the hydrated form of MGLYOX and NO ₃	did not consider the back reaction. A64000_a01: k taken from $H_2O_2+Cl_2^-$ (Yu, 2004).
mass	A43021_a01: k from $CH_3O_2 + HO_2$	A74000_a01: Assumed to be the same as for $\mathrm{Br}_2^+$ +
а Та-	A43022_a01: k from $CH_3O_2 + O_2^-$ A43023_a01: pH-dependent	A76003_a01: The rate coefficient is defined as backward
ich is	A43025_a01: $k = 2 \times k(\text{HOCH}_2\text{OH}+\text{OH})$	reaction divided by equilibrium constant. A91005 a01: The rate coefficient for the sum of the
mann	A44000_a01: We use the values A and $E_A$ from Table 3 of Schöne et al. (2014), which is different from k at 298 K listed in Table 2 of the same study.	paths (leading to either $HSO_5^-$ or $SO_4^{2-}$ ) is from Huie and Neta (1987), the ratio 0.28/0.72 is from Deister and Warneck (1990).
with	A44001_a01: $k = k(2 \text{ CH}_3 \text{COCH}_2 \text{O}_2)$	A91006_a01: See also: (Huie and Neta, 1987; Warneck,
a Ta- ich is	A44002_a01: We use the values A and $E_A$ from Table 3 of Schöne et al. (2014), which is different from k at 298 K listed in Table 2 of the same study.	1991). If this reaction produces a lot of $SO_4^-$ , it will have an effect. However, we currently assume only the stable $S_2O_2^{8-}$ as product. Since $S_2O_3^{8-}$ is not treated explic- itly in the mechanism $SO^{2-}$ is used as a prover and the
with ind is	A44003_a01: $k = k(2 \text{ CH}_3\text{COCH}_2\text{O}_2)$ . Originally, .2 CH ₂ OHCHOHCOCH ₃ is produced by this reac- tion thromote the origination on the physical production.	A92005_a01: D. Sedlak, pers. comm. (1993).
with ind is	of CH ₂ OHCHOHCOCH ₃ is not represented. Thus, lumped carbon (.8 LCARBON) is used to represent .2 CH ₅ OHCHOHCOCH ₃ .	A92008_a01: D. Sedlak, pers. comm. (1993). A94100_a01: $2.48 \times 10^7 \times 5.5 \times 10^{-4}$ , considering the hydrated form of HCHO.
the	A44010_a01: $k = 2 \times k$ (CHOHOHCHOHOHOH+OH)	A94102_a01: $790 \times 5.5 \times 10^{-4}$ , considering the hydrated form of HCHO.
and	A44011_a01: $k = 2 \times k$ (CHOHOHCHOHOH+OH) A44012_a01: $k = 2 \times k$ (CHOHOHCHOHOHOH+OH)	A94108a_a01: $k(H_2O_2+SO_4^-)$ , branching ratio as for CH ₃ OOH + OH

 $A43001_a01:\ CH(OH)_2COCH_2O_2\ neglected$  $CH(OH)_2COCH_2O_2$  neglected

 $443000a_a01$ : Intermidate reaction with  $O_2^-$ 

3 of Schaefer et al. (2012), which is different from k a A43002_a01: We use the values A and  $E_A$  from Tabl 298 K listed in the same table.  $CO_2$  added for mas balance intermediate reactions neglected.

 $k_{pyruvic\ acid}(T)$  (Reaction 11) of Gaillard de Sémainvill A43003_a01: We use the values A and  $E_{\rm A}$  from et al. (2007), which is different from k at 298 K liste in Table 2 in the same study.

3 of Schaefer et al. (2012), which is different from k a A43004_a01: We use the values A and  $E_A$  from Tabl 298 K listed in the same table.  $CO_2$  added for mas balance intermediate reactions neglected.

A43005_a01: We use the values A and  $E_A$  from Te ble 2 of Gaillard de Sémainville et al. (2007), which different from k at 298 K listed in the same table. A43007_a01: Temperature dependence from Herrman et al. (2005) A43010a_a01: CH₂(OH)COCH₂O₂ was negected wit a branching ratio 0.16 added to CH₃COCHOHO₂ A43011_a01: We use the values A and  $E_A$  from Ta ble 2 of Gaillard de Sémainville et al. (2007), which different from k at 298 K listed in the same table. A43013_a01: There is an intermediate reaction wit branching ratio 0.87 and 0.13, the minor compound neglected (Monod et al., 2005) A43014_a01: There is an intermediate reaction wit branching ratio 0.87 and 0.13, the minor compound neglected (Herrmann et al., 1994)

calculated comparing  $(CH_3OH + OH/CH_3OOH + OH)$ (ACETOL + OH/HYPERACET + OH)ĸ A43015a_a01: rates

$HCOOH + HO_2$	A94203b_a01: CHOHOHO ₂ directly decomposes into	compose into $CH_3CHO + HO_2$	$\tt A94202a_a01:\ CH_3CHOHO_2$ is assumed to directly de-	$\frac{1}{2}$	A94201 a01: $k(CH_{a}OO \pm HSO^{-})$	A94200_a01: $k(CH_3OO+HSO_3)$		A94108b_a01: See branch a.
A119002_a01: products assumed	A119001_a01: products assumed		A116005_a01: products assumed	HUBr.	A97005_a01: Assumed to be the same as for $SU_3^{-}$ +		HOC1.	A96005_a01: Assumed to be the same as for $SO_3^{2-}$ +
dissociates quickly.	A119008_a01: Assuming that the intermediate $S_2O_6^{2-}$	A119006_a01: 3E8*6500/(48000+6500)	list $k=3.56E4$ from Waygood EUROTRAC 1992 report.	record=b1835184~S5. Brand and van Eldik (1995) also	+ from Williams PhD 1996 http://lib.leeds.ac.uk/	search Report 57 and it also lists $k = 2.65 \text{E7}$	lists $k=4.3E7$ from Herrmann Air Pollution Re-	+ A119004_a01: Assumed. Note that CAPRAM 2.4

	Φ	
	υ	
	đ	
	බ	
	Ľ	
	ත	
c	÷	
	Q	
ſ	$\mathbf{r}$	

S

- Albaladejo, J., Jiménez, E., Notario, A., Cabañas, B., and Martínez, E.: CH₃O yield in the CH₃ + O₃ reaction using the LP/LIF technique at room temperature, J. Phys. Chem. A, 106, 2512–2519, doi: 10.1021/jp0122490, 2002.
- Amedro, D., Berasategui, M., Bunkan, A. J. C., Pozzer, A., Lelieveld, J., and Crowley, J. N.: Kinetics of the OH + NO₂ reaction: effect of water vapour and new parameterization for global modelling, Atmos. Chem. Phys., 20, 3091–3105, doi:10.5194/acp-20-3091-2020, 2020.
- Ammann, M. and Pöschl, U.: Kinetic model framework for aerosol and cloud surface chemistry and gasparticle interactions - Part 2: exemplary practical applications and numerical simulations, Atmos. Chem. Phys., 7, 6025–6045, doi:10.5194/ACP-7-6025-2007, 2007.
- Anderson, L. C. and Fahey, D. W.: Studies with CIONO₂: Thermal dissociation rate and catalytic conversion to NO using an NO/O₃ chemiluminescence detector, J. Phys. Chem., 94, 644–652, doi: 10.1021/J100365A027, 1990.
- Andrews, D. U., Heazlewood, B. R., Maccarone, A. T., Conroy, T., Payne, R. J., Jordan, M. J. T., and Kable, S. H.: Photo-tautomerization of acetaldehyde to vinyl alcohol: a potential route to tropospheric acids, Science, 337, 1203–1206, doi:10.1126/science. 1220712, 2012.
- Ariya, P. A., Khalizov, A., and Gidas, A.: Reactions of gaseous mercury with atomic and molecular halogens: Kinetics, product studies, and atmospheric implications, J. Phys. Chem. A, 106, 7310–7320, doi: 10.1021/JP0207190, 2002.

Aschmann, S. M., Nishino, N., Arey, J., and Atkinson, A. R.: Products of the OH radical-initiated reactions of furan, 2- and 3-methylfuran, and 2,3- and 2,5dimethylfuran in the presence of NO, J. Phys. Chem. A, 118, 457-466, doi:10.1021/jp410345k, 2014.

- Asmus, K. D., Moeckel, H., and Henglein, A.: Pulse radiolytic study of the site of hydroxyl radical attack on aliphatic alcohols in aqueous solution, J. Phys. Chem., 77, 1218–1221, doi:10.1021/ j100629a007, 1973.
- Atkinson, R.: Gas-phase tropospheric chemistry of volatile organic compounds: 1. Alkanes and alkenes, J. Phys. Chem. Ref. Data, 26, 215–290, doi:10.1063/ 1.556012, 1997.
- Atkinson, R.: Kinetics of the gas-phase reactions of OH radicals with alkanes and cycloalkanes, Atmos. Chem. Phys., 3, 2233–2307, doi:10.5194/ACP-3-2233-2003, 2003.
- Atkinson, R. and Arey, J.: Atmospheric degradation of volatile organic compounds, Chem. Rev., 103, 4605– 4638, doi:10.1021/cr0206420, 2003.
- Atkinson, R., Baulch, D. L., Cox, R. A., Crowley, J. N., Hampson, R. F., Hynes, R. G., Jenkin, M. E., Rossi, M. J., and Troe, J.: Evaluated kinetic and photochemical data for atmospheric chemistry: Volume I – gas phase reactions of O_x, HO_x, NO_x and SO_x species, Atmos. Chem. Phys., 4, 1461–1738, doi: 10.5194/ACP-4-1461-2004, 2004.
- Atkinson, R., Baulch, D. L., Cox, R. A., Crowley, J. N., Hampson, R. F., Hynes, R. G., Jenkin, M. E., Rossi, M. J., Troe, J., and IUPAC Subcommittee: Evaluated kinetic and photochemical data for atmospheric chemistry: Volume II – gas phase reactions of organic species, Atmos. Chem. Phys., 6, 3625–4055, doi:10.5194/ACP-6-3625-2006, 2006.

Atkinson, R., Baulch, D. L., Cox, R. A., Crowley, J. N., Hampson, R. F., Hynes, R. G., Jenkin, M. E., Rossi, M. J., and Troe, J.: Evaluated kinetic and photochemical data for atmospheric chemistry: Volume III – gas phase reactions of inorganic halogens, Atmos. Chem. Phys., 7, 981–1191, doi:10.5194/ ACP-7-981-2007, 2007. Baeza-Romero, M. T., Glowacki, D. R., Blitz, M. A., Heard, D., Pilling, M. J., Rickard, A. R., and Seakins, P. W.: A combined experimental and theoretical study of the reaction between methylglyoxal and OH/OD radical: OH regeneration, Phys. Chem. Chem. Phys., 9, 4114–4128, doi:10.1039/b702916k, 2007.

- Bailey, S. M., Barth, C. A., and Solomon, S. C.: A model of nitric oxide in the lower thermosphere, J. Geophys. Res., 107, doi:10.1029/2001JA000258, 2002.
- Bale, C. S. E., Canosa-Mas, C. E., Shallcross, D. E., and Wayne, R. P.: A discharge-flow study of the kinetics of the reactions of IO with CH₃O₂ and CF₃O₂, Phys. Chem. Chem. Phys., 7, 2164–2172, doi: 10.1039/B501903F, 2005.
- Banic, C. M., Beauchamp, S. T., Tordon, R. J., Schroeder, W. H., Steffen, A., Anlauf, K. A., and Wong, H. K. T.: Vertical distribution of gaseous elemental mercury in Canada, J. Geophys. Res., 108D, 4264, doi:10.1029/2002JD002116, 2003.

Barker, G. C., Fowles, P., and Stringer, B.: Pulse radiolytic induced transient electrical conductance in liquid solutions, Trans. Faraday Soc., 66, 1509–1519, doi:10.1039/TF9706601509, 1970.

_	Becker, K. H., Kurtenbach, R., Schmidt, F., and Wiesen, P.: Kinetics of the NCO radical reacting with	
-	Baulch, D. L., Bowman, C. T., Cobos, C. J., Cox, R. A., Just, T., Kerr, J. A., Pilling, M. J., Stocker, D., Troe, J., Tsang, W., Walker, R. W., and Warnatz, J.: Eval- uated kinetic data for combustion modeling: Supple- ment II, J. Phys. Chem. Ref. Data, 34, 757–1397, doi:10.1063/1.1748524, 2005.	
-	Bates, K. H., Crounse, J. D., St. Clair, J. M., Bennett, N. B., Nguyen, T. B., Seinfeld, J. H., Stoltz, B. M., and Wennberg, P. O.: Gas phase production and loss of isoprene epoxydiols, J. Phys. Chem. A, 118, 1237– 1246, doi:10.1021/jp4107958, 2014.	
<u> </u>	Barth, C. A.: Nitric oxide in the lower thermo- sphere, Planet. Space Sci., 40, 315–336, doi:10.1016/ 0032-0633(92)90067-X, 1992.	
	Barone, S. B., Turnipseed, A. A., and Ravishankara, A. R.: Role of adducts in the atmospheric oxidation of dimethyl sulfide, Faraday Discuss., 100, 39–54, doi: 10.1039/FD9950000039, 1995.	
_	10.1007/BF00696854, 1993.	
	Barnes, I., Becker, K. H., and Zhu, T.: Near UV absorption-spectra and photolysis products of difunctional organic nitrates – possible importance as $NO_x$ reservoirs, J. Atmos. Chem., 17, 353–373, doi:	
_	80091-9, 1985.	
_	Barnes, I., Becker, K. H., Fink, E. H., Reimer, A., Zabel, F., and Niki, H.: FTIR spectroscopic study of the gas-phase reaction of HO ₂ with H ₂ CO, Chem. Phys. Lett., 115, 1–8, doi:10.1016/0009-2614(85)	

atoms and selected molecules, Combust. Flame, 120 570–577, doi:10.1016/S0010-2180(99)00108-X, 2000 Wiesen, P.: Kinetics of the NCO radical reacting with

> Beckwith, R. C., Wang, T. X., and Margerum, D. W.: org. Chem., 35, 995–1000, doi: $10.1021/IC950909W_1$ Equilibrium and kinetics of bromine hydrolysis, In-1996

Bedjanian, Y., Le Bras, G., and Poulet, G.: S0009-2614(97)01530-3, 1997. cal, Chem. Phys. Lett., 266, 233–238, doi:10.1016/  $I_2$  reactions. Heat of formation of the BrO radinetic study of the Br + IO, I + BrO and Br + Ki-

Bedjanian, Y., Laverdet, G., and Le Bras, G.: Lowpressure study of the reaction of Cl atoms with iso-JP973336C, 1998. prene, J. Phys. Chem. A, 102, 953–959, doi:10.1021/

Behnke, W., Scheer, V., and Zetzsch, C.: Production sea spray aerosol and  $\rm N_2O_5,$  J. Aerosol Sci., 25, S277– of  $BrNO_2$ ,  $Br_2$  and  $CINO_2$  from the reaction between S278, doi:10.1016/0021-8502(94)90369-7, 1994.

Behnke, W., George, C., Scheer, V., and Zetzsch, C.: gaseous  $\mathrm{N}_2\mathrm{O}_5$  with NaCl solution: Bulk and aerosol experiments, J. Geophys. Res., 102D, 3795–3804, doi: Production and decay of  $CINO_2$  from the reaction of 10.1029/96JD03057, 1997.

Bell, R. P. and Evans, P. G.: Kinetics of the dehydration of methylene glycol in aqueous solution, Proc. R. Soc. Lond. A, 291, 297–323, doi:10.1098/rspa.1966. 0097, 1966

Betterton, E. A. and Hoffmann, M. R.: Oxidation of 92, 5962–5965, doi:10.1021/J100332A025, 1988. aqueous  $SO_2$  by peroxymonosulfate, J. Phys. Chem.,

Beyersdorf, A. J., Blake, D. R., Swanson, A., Meinardi, and variability of tropospheric volatile organic compounds at the South Pole and other Antarctic locaŝ Rowland, F. S., and Davis, D.: Abundances

> j.atmosenv.2010.08.025, 2010. tions, Atmos. Environ., 44, 4565–4574, doi:10.1016/

Bichsel, Y. and von Gunten, U.: Oxidation of iodide waters, Environ. Sci. Technol., 33, 4040–4045, doi: and hypoiodous acid in the disinfection of natural 10.1021/ES990336C, 1999.

Birdsall, A. W., Andreoni, J. F., and Elrod, M. J.: In-vestigation of the role of bicyclic peroxy radicals in A, 114, 10655–10663, doi:10.1021/jp105467e, 2010. the oxidation mechanism of toluene, J. Phys. Chem.

Bjergbakke, E., Navartnam, S., Parsons, B. J., and 5928, doi:10.1021/JA00409A059, 1981 Swallow, A. J.: Reaction between  $HO_2$  and chlorine in aqueous solution, J. Am. Chem. Soc., 103, 5926-

Bossolasco, A., Faragó, E. P., Schoemaecker, C., and Fittschen, C.: Rate constant of the reaction between 13, doi:10.1016/j.cplett.2013.12.052, 2014. CH₃O₂ and OH radicals, Chem. Phys. Lett., 593, 7-

Boyce, S. D. and Hoffmann, M. R.: Kinetics and mechanism of the formation of hydroxymethanesulfonic acid at low pH, J. Phys. Chem., 88, 4740–4746, doi: 10.1021/j150664a059, 1984.

Brand, C. and van Eldik, R.: Transition metalcatalyzed oxidation of sulfur(IV)oxides. Atmospheric relevant processes and mechanisms, Chem. Rev., 95 119–190, doi:10.1021/cr00033a006, ,1995

Buras, Z. J., Elsamra, R. M. I., and Green, W. H.: Lett., 5, 2224–2228, doi:10.1021/jz5008406, 2014. mediate  $(CH_2OO)$  self reaction rate, J. Phys. Chem Direct determination of the simplest Criegee inter-

Burkholder, J. B., Sander, S. P., J. R., Huie, R. E., Kolb, C. E., Kurylo, M. J., Orkin Abbatt, J., Barker

Buc	0	0	0	Buz
V. L., Wilmouth, D. M., and Wine, P. H.: Chemi- Bur	cal Kinetics and Photochemical Data for Use in At-	mospheric Studies, Evaluation No. 18, JPL Publi-	cation 15-10, Jet Propulsion Laboratory, Pasadena,	http://jpldataeval.jpl.nasa.gov, 2015.

- Butkovskaya, N., Kukui, A., and Le Bras, G.: Pressure and temperature dependence of ethyl nitrate formation in the C₂H₅O₂ + NO reaction, J. Phys. Chem. A, 114, 956–964, doi:10.1021/jp910003a, 2010.
- Butkovskaya, N., Kukui, A., and Le Bras, G.: Pressure and temperature dependence of methyl nitrate formation in the CH₃O₂ + NO reaction, J. Phys. Chem. A, 116, 5972–5980, doi:10.1021/jp210710d, 2012.
- Buxton, G. V., Kilner, C., and Sellers, R. M.: Pulse radiolysis of HOI and IO⁻ in aqueous solution. Formation and characterization of I(II), Proc. Tihany Symp. Radiat. Chem., 6, 155–159, 1986.
- Buxton, G. V., Greenstock, C. L., Helman, W. P., and Ross, A. B.: Critical review of rate constants for reactions of hydrated electrons, hydrogen atoms and hydroxyl radicals (·OH/·O⁻) in aqueous solution, J. Phys. Chem. Ref. Data, 17, 513–886, doi: 10.1063/1.555805, 1988.
- Buxton, G. V., Salmon, G. A., and Wood, N. D.: A pulse radiolysis study of the chemistry of oxysulphur radicals in aqueous solution, in: Physico-Chemical Behaviour of Atmospheric Pollutants, pp. 245–250, Springer, 1990.
- Buxton, G. V., McGowan, S., Salmon, G. A., Williams, J. E., and Wood, N. D.: A study of the spectra and reactivity of oxysulphur-radical anions involved in the chain oxidation of S(IV): A pulse and γradiolysis study, Atmos. Environ., 30, 2483–2493, doi: 10.1016/1352-2310(95)00473-4, 1996.

uxton, G. V., Malone, T. N., and Salmon, G. A.: Oxidation of glyoxal initiated by OH in oxygenated aqueous solution, J. Chem. Soc. Faraday Trans., 93, 2889– 2891, doi:10.1039/A701468F, 1997.

- uxton, G. V., Bydder, M., and Salmon, G. A.: The reactivity of chlorine atoms in aqueous solution: Part II. The equilibrium  $SO_4^{-} + CI^- \rightleftharpoons CI^- + SO_4^{2-}$ , Phys. Chem. Chem. Phys., 1, 269–273, doi:10.1039/A807808D, 1999a.
- Buxton, G. V., Salmon, G. A., and Wang, J. Q.: The equilibrium  $NO_3 + CI^- \rightleftharpoons NO_3^- + CI^{::}$  A laser flash photolysis and pulse radiolysis study of the reactivity of  $NO_3$  with chloride ion in aqueous solution, Phys. Chem. Chem. Phys., 1, 3589–3593, doi: 10.1039/A903286J, 1999b.
- Calvert, J. G. and Lindberg, S. E.: A modeling study of the mechanism of the halogen-ozone-mercury homogeneous reactions in the troposphere during the polar spring, Atmos. Environ., 37, 4467–4481, doi: 10.1016/J.ATMOSENV.2003.07.001, 2003.
- Canosa-Mas, C. E., King, M. D., Lopez, R., Percival, C. J., Wayne, R. P., Shallcross, D. E., Pyle, J. A., and Daele, V.: Is the reaction between CH₃(O)O₂ and NO₃ important in the night-time troposphere?, J. Chem. Soc. Faraday Trans., 92, 2211–2222, doi: 10.1039/FT9969202211, 1996.
- Capouet, M., Müller, J.-F., Ceulemans, K., Compernolle, S., Vereecken, L., and Peeters, J.: Modeling aerosol formation in alpha-pinene photo-oxidation experiments, J. Geophys. Res., 113D, doi:10.1029/ 2007JD008995, 2008.
- Carl. S. A. and Crowley, J. N.: 298 K rate coeffi- Chn cients for the reaction of OH with  $i-C_3H_7I$ ,  $n-C_3H_7I$  y

and  $C_3H_8$ , Atmos. Chem. Phys., 1, 1–7, doi:10.5194/ acp-1-1-2001, 2001.

- Chai, J., Hu, H., Dibble, T. S., Tyndall, G. S., and Orlando, J. J.: Rate constants and kinetic isotope effects for methoxy radical reacting with NO₂ and O₂, J. Phys. Chem. A, 118, 3552–3563, doi:10.1021/ jp501205d, 2014.
- Chameides, W. L.: The photochemistry of a remote marine stratiform cloud, J. Geophys. Res., 89D, 4739-4755, doi:10.1029/JD089ID03P04739, 1984.
- Chao, W., Hsieh, J.-T., Chang, C.-H., and Lin, J. J.-M.: Direct kinetic measurement of the reaction of the simplest Criegee intermediate with water vapor, Science, 347, 751–754, doi:10.1126/science.1261549, 2015.
- Chen, J., Wenger, J. C., and Venables, D. S.: Nearultraviolet absorption cross sections of nitrophenols and their potential influence on tropospheric oxidation capacity, J. Phys. Chem. A, 115, 12235–12242, doi:10.1021/jp206929r, 2011.
- Chin, M. and Wine, P. H.: A temperature-dependent competitive kinetics study of the aqueous-phase reactions of OH radicals with formate, formic acid, acetate, acctic acid, and hydrated formaldehyde, in: Aquatic and Surface Photochemistry, edited by Helz, G. R., Zepp, R. G., and Crosby, D. G., pp. 85–96, A. F. Lewis, NY, 1994.
- Chinake, C. R. and Simoyi, R. H.: Kinetics and mechanism of the complex bromate-iodine reaction, J. Phys. Chem., 100, 1643–1656, doi:10.1021/ JP951956C, 1996.
- Christensen, H. and Sehested, K.: Pulse radiolysis at high temperatures and high pressures,

Clyne, M. A. A. and Cruse, H. W.: Atomic resonance fluorescence spectrometry for the rate constants of rapid bimolecular reactions. Part 2. Reactions Cl + BrCl, Cl + Br ₂ , Cl + ICl, Br + IBr, Br + ICl, J. Chem. Soc. Faraday Trans. 2, 68, 1377–1387, doi: 10.1039/F29726801377, 1972.		Clifton, C. L. and Huie, R. E.: Rate constants for some hydrogen abstraction reactions of the carbon- ate radical, Int. J. Chem. Kinet., 25, 199–203, doi: 10.1002/kin.550250308, 1993.	Clifton, C. L. and Huie, R. E.: Rate constants for hy- drogen abstraction reactions of the sulfate radical, $SO_4^-$ . Alcohols, Int. J. Chem. Kinet., 21, 677–687, doi:10.1002/kin.550210807, 1989.	Citri, O. and Epstein, I. R.: Mechanistic study of a coupled chemical oscillator: the bromate-chlorite- iodide reaction, J. Phys. Chem., 92, 1865–1871, doi: 10.1021/J100318A034, 1988.	Christensen, H., Sehested, K., and Corfitzen, H.: Reac- tions of hydroxyl radicals with hydrogen peroxide at ambient and elevated temperatures, J. Phys. Chem., 86, 1588–1590, doi:10.1021/J100206A023, 1982.	Christensen, H. and Sehested, K.: $HO_2$ and $O_2^-$ radicals at elevated temperatures, J. Phys. Chem., 92, 3007–3011, doi:10.1021/J100321A060, 1988.	Radiat. Phys. Chem., 18, 723–231, doi:10.1016/0146-5724(81)90195-3, 1981.
de L ir id pi 1(	00 De J C 20	1( Dav J.	H S. P. B R	Dav Dav	da s te 76 Dan	. 1( tł o	Con

Conn, J. B., Kistiakowsky, G. B., Roberts, R. M., and Smith, E. A.: Heats of organic reactions. XIII. Heats of hydrolysis of some acid anhydrides, Journal of the American Chemical Society, 64, 1747–1752, doi: 10.1021/ja01260a001, 1942.

a Silva, G.: Carboxylic acid catalyzed keto-enol tautomerizations in the gas phase, Angew. Chem., 122, 7685–7687, doi:10.1002/ange.201003530, 2010.

amschen, D. E. and Martin, L. R.: Aqueous aerosol oxidation of nitrous acid by  $O_2$ ,  $O_3$  and  $H_2O_2$ , Atmos. Environ., 17, 2005–2011, doi:10.1016/0004-6981(83) 90357-8, 1983.

vis, D., Chen, G., Kasibhatla, P., Jefferson, A., Tanler, D., Eisele, F., Lenschow, D., Neff, W., and 3erresheim, H.: DMS oxidation in the Antarctic maime boundary layer: Comparison of model simulaions and field observations of DMS, DMSO, DMSO₂, 1₂SO₄(g), MSA(g), and MSA(p), J. Geophys. Res., 103D, 1657–1678, doi:10.1029/97JD03452, 1998.

avis, Jr., W. and de Bruin, H. J.: New activity coefficients of 0-100 per cent aqueous nitric acid,
J. Inorg. Nucl. Chem., 26, 1069–1083, doi:10.1016/ 0022-1902(64)80268-2, 1964.

be Filippis, P., Scarsella, M., and Verdone, N.: Peroxyformic acid formation: a kinetic study, Ind. Eng. Chem. Res., 48, 1372–1375, doi:10.1021/ie801163j, 2009.

le Laat, J. and Le, T. G.: Effects of chloride ions on the iron(III)-catalyzed decomposition of hydrogen peroxide and on the efficiency of the Fenton-like oxidation process, Appl. Catal. B: Environ., 66, 137–146, doi: 10.1016/j.apcatb.2006.03.008, 2006.

> Deister, U. and Warneck, P.: Photooxidation of SO₂²⁻ in aqueous solution, J. Phys. Chem., 94, 2191–2198, doi:10.1021/J100368A084, 1990.

Dickson, A. G. and Millero, F. J.: A comparison of the equilibrium constants for the dissociation of carbonic acid in seawater media, Deep-Sea Res. A, 34, 1733– 1743, 1987.

Dillon, T. J., Karunanandan, R., and Crowley, J. N.: The reaction of IO with CH₃SCH₃: Products and temperature dependent rate coefficients by laser induced fluorescence, Phys. Chem. Chem. Phys., 8, 847–855, doi:10.1039/B514718B, 2006a.

Dillon, T. J., Tucceri, M. E., and Crowley, J. N.: Laser induced fluorescence studies of iodine oxide chemistry. Part II. The reactions of IO with CH₃O₂, CF₃O₂ and O₃, Phys. Chem. Chem. Phys., 8, 5185– 5198, doi:10.1039/B611116E, 2006b.

Dillon, T. J., Tucceri, M. E., Sander, R., and Crowley, J. N.: LIF studies of iodine oxide chemistry, part 3. Reactions IO + NO₃  $\rightarrow$  OIO + NO₂, I + NO₃  $\rightarrow$ IO + NO₂, and CH₂I + O₂  $\rightarrow$  (products): Implications for the chemistry of the marine atmosphere at night., Phys. Chem. Chem. Phys., 10, 1540–1554, doi:10.1039/B717386E, 2008.

Dolson, D. A. and Leone, S. R.: A reinvestigation of the laser-initiated chlorine/hydrogen bromide chain reaction: absolute rate constants and the v = 2/v = 1 ratio from chlorine atom + hydrogen bromide → hydrogen chloride(v) + bromine atom, J. Phys. Chem., 91, 3543–3550, doi:10.1021/J100297A016, 1987.

Donohoue, D. L., Bauer, D., Cossairt, B., and Hynes, A. J.: Temperature and pressure dependent rate coefficients for the reaction of Hg with Br and the reaction of Br with Br: a pulsed laser photolysis-pulsed

laser induced fluorescence study, J. Phys. Chem. A, Ervens, B. 110, 6623–6632, doi:10.1021/JP054688J, 2006. aerosol m eling frar		loussin I F and Monod A · Structure-activity re-
laser induced fluorescence study, J. Phys. Chem. A, Ervens, B. 110, 6623–6632, doi:10.1021/JP054688J, 2006.		
laser induced fluorescence study, J. Phys. Chem. A, Ervens, B.	aerosol n	110, 6623–6632, doi:10.1021/JP054688J, 2006.
	Ervens, B.	laser induced fluorescence study, J. Phys. Chem. A,

- Doussin, J.-F. and Monod, A.: Structure-activity relationship for the estimation of OH-oxidation rate constants of carbonyl compounds in the aqueous phase, Atmos. Chem. Phys., 13, 11625–11641, doi: 10.5194/acp-13-11625-2013, 2013.
- Duff, J. W., Dothe, H., and Sharma, R. D.: On the rate coefficient of the  $N(^2D)+O_2 \rightarrow NO+O$  reaction in the terrestrial thermosphere, Geophys. Res. Lett., 30, 1259–1263, 2003.
- Dulitz, K., Amedro, D., Dillon, T. J., Pozzer, A., and Crowley, J. N.: Temperature (208–318 K) and pressure (18–696 Torr) dependent rate coefficients for the reaction between OH and HNO₃, Atmos. Chem. Phys., 18, 2381–2394, doi:10.5194/acp-18-2381-2018, 2018.
- Edblom, E. C., Györgyi, L., Orbán, M., and Epstein, I. R.: A mechanism for dynamical behavior in the Landolt reaction with ferrocyanide, J. Am. Chem. Soc., 109, 4876–4880, doi:10.1021/JA00250A020, 1987.
- Eigen, M. and Kustin, K.: The kinetics of halogen hydrolysis, J. Am. Chem. Soc., 84, 1355–1361, doi: 10.1021/JA00867A005, 1962.
- Elliot, A. J. and McCracken, D. R.: Effect of temperature on OH reactions and equilibria: a pulse radiolysis study, Int. J. Radiat. Appl. Instrum. C, 33, 69–74, doi:10.1016/1359-0197(89)90096-9, 1989.
- Enami, S., Hoshino, Y., and Kawasaki, M.: A kinetic study of the gas-phase reactions of OIO with NO, NO₂, and Cl₂, Int. J. Chem. Kinet., 39, 688–693, doi:10.1002/KIN.20283, 2007.

vens, B. and Volkamer, R.: Glyoxal processing by aerosol multiphase chemistry: towards a kinetic modeling framework of secondary organic aerosol formation in aqueous particles, Atmos. Chem. Phys., 10, 8219–8244, doi:10.5194/acp-10-8219-2010, 2010.

- Ervens, B., George, C., Williams, J. E., Buxton, G. V., Salmon, G. A., Bydder, M., Wilkinson, F., Dentener, F., Mirabel, P., Wolke, R., and Herrmann, H.: CAPRAM 2.4 (MODAC mechanism): An extended and condensed tropospheric aqueous phase mechanism and its application, J. Geophys. Res., 108D, 4426, doi:10.1029/2002JD002202, 2003a.
- Ervens, B., Gligorovski, S., and Herrmann, H.: Temperature-dependent rate constants for hydroxyl radical reactions with organic compounds in aqueous solutions, Phys. Chem. Chem. Phys., 5, 1811–1824, doi:10.1039/B300072A, 2003b.

Espinosa-Garcia, J. and Garcia-Bernáldez, J. C.: Analytical potential energy surface for the  $CH_4 + O(^3P)$  $\rightarrow CH_3 + OH$  reaction. Thermal rate constants and kinetic isotope effects, Phys. Chem. Chem. Phys., 2, 2345–2351, doi:10.1039/b001038n, 2000. Exner, M., Herrmann, H., and Zellner, R.: Laser-based studies of reactions of the nitrate radical in aqueous solution, Ber. Bunsenges. Phys. Chem., 96, 470–477, doi:10.1002/BBPC.19920960347, 1992. Exner, M., Herrmann, H., Michel, J. W., and Zellner, R.: Laser pulse initiated measurements of NO₃ reactions with S(IV) and organic compounds in aqueous solutions, in: Proceedings of EUROTRAC Symposium '92, edited by Borrell, P. M., Borrell, P., Cvitaš, T., and Seiler, W., pp. 615–618, SPB Academic Publishing by, The Hague, 1993.

Exner, M., Herrmann, H., and Zellner, R.: Rate constants for the reactions of the NO₃ radical with HCOOH/HCOO⁻ and CH₃COOH/CH₃COO⁻ in aqueous solution between 278 and 328 K, J. Atmos. Chem., 18, 359–378, doi:10.1007/BF00712451, 1994.

- Faria, R. B., Lengyel, I., Epstein, I. R., and Kustin, K.: Combined mechanism explaining nonlinear dynamics in bromine(III) and bromine(V) oxidations of iodide ion, J. Phys. Chem., 97, 1164–1171, doi: 10.1021/J100108A011, 1993.
- Feierabend, K. J., Zhu, L., Talukdar, R. K., and Burkholder, J. B.: Rate coefficients for the OH + HC(O)C(O)H (glyoxal) raction between 210 and 390 K, J. Phys. Chem. A, 112, 73–82, doi:10.1021/ JP0768571, 2008.
- Felder, P. and Demuth, C.: Photodissociation of CFCl₃ at 193 nm investigated by photofragment translational spectroscopy, Chem. Phys. Lett., 208, 21–26, doi:10.1016/0009-2614(93)80070-6, 1993.
- Fell, C., Steinfeld, J. I., and Miller, S.: Quenching of N(²D) by O(³P), J. Chem. Phys., 92, 4768–4777, doi: 10.1063/1.457694, 1990.
- Finkbeiner, M., Crowley, J. N., Horie, O., Müller, R., Moortgat, G. K., and Crutzen, P. J.: Reaction between HO₂ and ClO: Product formation between 210 and 300 K, J. Phys. Chem., 99, 16264–16275, doi: 10.1021/J100044A011, 1995.
- Fisher, J. R. and Barnes, H. L.: The ion-product constant of water to 350°, J. Phys. Chem., 76, 90–99, doi:10.1021/J100645A016, 1972.
- Fisher, M. M. and Hamill, W. H.: Electronic processes in pulse-irradiated aqueous and alcoholic systems, J. Phys. Chem., 77, 171–177, doi:10.1021/j100621a006, 1973.

Gans, B., Boyé-Peronne, S., Broquier, M., Delsaut, M., Douin, S., Fellows, C. E., Halvick, P., Loison, J
Gaillard de Sémainville, P., Hoffmann, D., George, C., and Herrmann, H.: Study of nitrate radical (NO ₃ ) re- actions with carbonyls and acids in aqueous solution as a function of temperature, Phys. Chem. Chem. Phys., 9, 958–968, doi:10.1039/B613956F, 2007.
Furrow, S.: Reactions of iodine intermediates in iodate- hydrogen peroxide oscillators, J. Phys. Chem., 91, 2129–2135, doi:10.1021/J100292A031, 1987.
Fuller-Rowell, T. J.: Modeling the solar cycle change in nitric oxide in the thermosphere and upper meso- sphere, J. Geophys. Res., 98A, 1559–1570, doi:10. 1029/92JA02201, 1993.
Francisco-Marquez, M., Alvarez-Idaboy, J. R., Galano, A., and Vivier-Bunge, A.: Theoretical study of the initial reaction between OH and isoprene in tropo- spheric conditions, Phys. Chem. Chem. Phys., 5, 1392–1399, doi:10.1039/B211185C, 2003.
Fortnum, D. H., Battaglia, C. J., Cohen, S. R., and Ed- wards, J. O.: The kinetics of the oxidation of halide ions by monosubstituted peroxides, J. Am. Chem. Soc., 82, 778–782, doi:10.1021/JA01489A004, 1960.
Fogelman, K. D., Walker, D. M., and Margerum, D. W.: Non-metal redox kinetics: Hypochlorite and hypochlorous acid reactions with sulfite, Inorg. Chem., 28, 986–993, doi:10.1021/IC00305A002, 1989.
Flocke, F., Atlas, E., Madromch, S., Schauffer, S. M., Aikin, K., Margitan, J. J., and Bui, T. P.: Observa- tions of methyl nitrate in the lower stratosphere dur- ing STRAT: implications for its gas phase production mechanisms, Geophys. Res. Lett., 25, 1891–1894, doi: 10.1029/98GL01417, 1998.

of methane revisited at 121.6 nm and at 118.2 nm: quantum yields of the primary products, measured by mass spectrometry, Phys. Chem. Chem. Phys., 13, 8140–8152, doi:10.1039/c0cp02627a, 2011.

Ganzeveld, L., Klemm, O., Rappenglück, B., and Valverde-Canossa, J.: Evaluation of meteorological parameters over a coniferous forest in a single-column chemistry-climate model, Atmos. Environ., 40, S21– S27, doi:10.1016/J.ATMOSENV.2006.01.061, 2006.

Garton, D. J., Minton, T. K., Troya, D., Pascual, R., and Schatz, G. C.: Hyperthermal reactions of O(³P) with alkanes: Observations of novel reaction pathways in crossed-beams and theoretical studies, J. Phys. Chem. A, 107, 4583–4587, doi:10.1021/ jp0226026, 2003.

George, C., El Rassy, H., and Chovelon, J.-M.: Reactivity of selected volatile organic compounds (VOCs) toward the sulfate radical (SO₄⁻), Int. J. Chem. Kinet., 33, 539–547, doi:10.1002/kin.1049, 2001.

Gilbert, B. C. and Stell, J. K.: Mechanisms of peroxide decomposition. An ESR study of the reactions of the peroxononosulphate anion (HOOSO3⁻) with TiIII, FeII, and α-oxygen-substituted radicals, J. Chem. Soc. Perkin Trans. 2, pp. 1281–1288, doi: 10.1039/P29900001281, 1990.

Gill, K. J. and Hites, R. A.: Rate constants for the gas-phase reactions of the hydroxyl radical with isoprene, α- and β-pinene, and limonene as a function of temperature, J. Phys. Chem. A, 106, 2538–2544, doi:10.1021/jp013532q, 2002.

Gligorovski, S., Rousse, D., George, C. H., and Herrmann, H.: Rate constants for the OH reactions with oxygenated organic compounds in aqueous solution,

> Int. J. Chem. Kinet., 41, 309–326, doi:10.1002/kin 20405, 2009.

Glowacki, D. R., Lockhart, J., Blitz, M. A., Klippenstein, S. J., Pilling, M. J., Robertson, S. H., and Seakins, P. W.: Interception of excited vibrational quantum states by O₂ in atmospheric association reactions, Science, 337, 1066–1069, doi:10.1126/science. 1224106, 2012.

Goodsite, M., Plane, J. M. C., and Skov, H.: A theoretical study of the oxidation of Hg⁰ to HgBr₂ in the troposphere, Environ. Sci. Technol., 38, 1772–1776, doi:10.1021/ES034680S, 2004.

Grenfell, J. L., Lehmann, R., Mieth, P., Langematz, U., and Steil, B.: Chemical reaction pathways affecting stratospheric and mesospheric ozone, J. Geophys. Res., 111D, doi:10.1029/2004JD005713, 2006.

Grgić, I., Podkrajšek, B., Barzaghi, P., and Herrmann, H.: Scavenging of SO₄⁻ radical anions by mono-and dicarboxylic acids in the Mn(II)-catalyzed S(IV) oxidation in aqueous solution, Atmos. Environ., 41, 9187–9194, doi:10.1016/j.atmosenv.2007.07. 051, 2007.

Groß, C. B. M., Dillon, T. J., Schuster, G., Lelieveld, J., and Crowley, J. N.: Direct kinetic study of OH and O₃ formation in the reaction of CH₃C(O)O₂ with HO₂, J. Phys. Chem. A, 1, 974–985, doi:10.1021/ jp412380z, 2014.

Gruzdev, A. N., Elokhov, A. S., Makarov, O. V., and Mokhov, I. I.: Some recent results of Russian measurements of surface ozone in Antarctica. A meteorological interpretation, Tellus, 45B, 99–105, doi: 10.3402/TELLUSB.V45I2.15584, 1993.

<u>о</u>;

Lucchese, R. R., and Gauyacq, D.: Photolysis

- Hahnenstein, I., Albert, M., Hasse, H., Kreiter, C. G., and Maurer, G.: NMR spectroscopic and densimetric study of reaction kinetics of formaldehyde polymer formation in water, deuterium oxide, and methanol, Ind. Eng. Chem. Res., 34, 440–450, doi: 10.1021/ie00041a003, 1995.
- Hall, B.: The gas phase oxidation of elemental mercury by ozone, Water Air Soil Pollut., 80, 301–315, doi:10.1007/BF01189680, 1995.
- Hatakeyama, S., Honda, S., and Akimoto, H.: Rate constants and mechanism for reactions of ketenes with OH radicals in air at 299±2 K, Bull. Chem. Soc. Jpn., 58, 2157–2162, doi:10.1246/BCSJ.58.2157, 1985.
- Hermans, I., Müller, J.-F., Nguyen, T. L., Jacobs, P. A., and Peeters, J.: Kinetics of α-hydroxy-alkylperoxyl radicals in oxidation processes. HO₂-initiated oxidation of ketones/aldehydes near the tropopause, J. Phys. Chem. A, 109, 4303–4311, doi:10.1021/ jp044080v, 2005.
- Herrmann, H., Exner, M., and Zelher, R.: Reactivity trends in reactions of the nitrate radical (NO₃) with inorganic and organic cloudwater constituents, Geochim. Cosmochim. Acta, 58, 3239–3244, doi:10. 1016/0016-7037(94)90051-5, 1994.
- Herrmann, H., Reese, A., and Zellner, R.: Time resolved UV/VIS diode array absorption spectroscopy of  $SO_x^-$  (x=3, 4, 5) radical anions in aqueous solution, J. Mol. Struct., 348, 183–186, doi:10.1016/ 0022-2860(95)08619-7, 1995.

Herrmann, H., Ervens, B., Nowacki, P., Wolke, R., and Zellner, R.: A chemical aqueous phase radical mechanism for tropospheric chemistry, Chemosphere, 38, 1223–1232, doi:10.1016/S0045-6535(98)00520-7, 1999a.

- Herrmann, H., Reese, A., Ervens, B., Wicktor, F., and Zellner, R.: Laboratory and modelling studies of tropospheric multiphase conversions involving some C₁ and C₂ peroxyl radicals, Phys. Chem. Earth B, 24, 287–290, doi:10.1016/S1464-1909(98)00052-5, 1999b.
- Herrmann, H., Ervens, B., Jacobi, H.-W., Wolke, R., Nowacki, P., and Zellner, R.: CAPRAM2.3: A chemical aqueous phase radical mechanism for tropospheric chemistry, J. Atmos. Chem., 36, 231–284, doi:10.1023/A:1006318622743, 2000.
- Herrmann, H., Tilgner, A., Barzaghi, P., Majdik, Z., Gligorovski, S., Poulain, L., and Monod, A.: Towards a more detailed description of tropospheric aqueous phase organic chemistry: CAPRAM 3.0, Atmos. Environ., 39, 4351–4363, doi:10.1016/j.atmosenv.2005. 02.016, 2005.
- Hislop, K. A. and Bolton, J. R.: The photochemical generation of hydroxyl radicals in the UVvis/ferrioxalate/H₂O₂ system, Environ. Sci. Technol., 33, 3119–3126, doi:10.1021/es9810134, 1999.
- Hoffmann, D., Weigert, B., Barzaghi, P., and Herrmann, H.: Reactivity of poly-alcohols towards OH,  $NO_3$  and  $SO_4^-$  in aqueous solution, Phys. Chem. Chem. Phys., 11, 9351–9363, doi:10.1039/B908459B, 2009.
- Hoffmann, M. R.: On the kinetics and mechanism of oxidation of aquated sulfur dioxide by ozone, Atmos. Environ., 20, 1145–1154, doi:10.1016/0004-6981(86) 90147-2, 1986.

Hoigné, J. and Bader, H.: Rate constants of reactions of ozone with organic and inorganic compounds in water-I: Non-dissociating organic compounds, Wat. Res., 17, 173–183, doi:10.1016/0043-1354(83) 90098-2, 1983.

- Hoigné, J., Bader, H., Haag, W. R., and Staehelin, J.: Rate constants of reactions of ozone with organic and inorganic compounds in water – III Inorganic compounds and radicals, Wat. Res., 19, 993–1004, doi: 10.1016/0043-1354(85)90368-9, 1985.
- Huie, R. E. and Clifton, C. L.: Temperature dependence of the rate constants for reactions of the sulfate radical, SO⁺/₂, with anions, J. Phys. Chem., 94, 8561–8567, doi:10.1021/j100386a015, 1990.
- Huie, R. E. and Clifton, C. L.: Kinetics of the selfreaction of hydroxymethylperoxyl radicals, Chem. Phys. Lett., 205, 163–167, doi:10.1016/0009-2614(93) 89222-4, 1993.
- Huie, R. E. and Neta, P.: Rate constants for some oxidations of S(IV) by radicals in aqueous solutions, Atmos. Environ., 21, 1743–1747, doi:10.1016/ 0004-6981(87)90113-2, 1987.
- Hynes, A. J. and Wine, P. H.: The atmospheric chemistry of dimethylsulfoxide (DMSO) kinetics and mechanism of the OH + DMSO reaction, J. Atmos. Chem., 24, 23–37, doi:10.1007/BF00053821, 1996.
- Ingham, T., Bauer, D., Sander, R., Crutzen, P. J., and Crowley, J. N.: Kinetics and products of the reactions BrO + DMS and Br + DMS at 298 K, J. Phys. Chem. A, 103, 7199–7209, doi:10.1021/JP9905979, 1999.
- Jacob, D. J.: Chemistry of OH in remote clouds and its role in the production of formic acid and peroxymonosulfate, J. Geophys. Res., 91D, 9807–9826, doi: 10.1029/JD091ID09P09807, 1986.

Jayson, G. G., Parsons, B. J., and Swallow, A. J.: Some Jagiella, S. and Zabel, F.: Reaction of phenylperoxy Jacobsen, F., Holcman, J., and Sehested, K.: Re-Jacobsen, F., Holcman, J., and Sehested, K.: Acti-Jacobi, H.-W.: Kinetische Untersuchungen und Mod-Jefferson, A., Nicovich, J. M., and Wine, P. H.: Jacobi, H.-W., Herrmann, H., and Zellner, R.: Kinetic Chem., simple, highly reactive, inorganic chlorine derivatives vation parameters of ferryl ion reactions in aque-ous acid solutions, Int. J. Chem. Kinet., 29, 17–24, doi:10.1002/(SICI)1097-4601(1997)29:1(47:: in aqueous solution, J. Chem. Soc. Faraday Trans. 1, 30, 215-221, doi:10.1002/(SICI)1097-4601(1998)30:actions of the ferryl ion with some compounds sphere, edited by Mirabel, P., pp. 172–176, Office for and heterogeneous chemical Processes in the Tropoin: Air Pollution Research Report 57: Homogeneous investigation of the  $Cl_2^-$  radical in the aqueous phase, ellrechnungen zur troposphärischen Chemie von tions  $Br(^2P_{3/2}) + CH_3SCH_3 \leftrightarrow CH_3SCH_2 + HBr.$ 69, 1597–1607, doi:10.1039/F19736901597, 1973. Phys., 9, 5036–5051, doi:10.1039/B705193J, 2007 radicals with NO₂ at 298 K, Phys. Chem. Chem. 3(215:::AID-KIN7)3.0.CO;2-V, 1998 found in cloud water, Int. J. Chem. Kinet., AID-KIN3>3.0.CO;2-O, 1997. official Publications of the European Communities, Heat of formation of the CH₃SCH₂ radical, J. Phys. Temperature-dependent kinetics studies of the reac-Luxembourg, 1996. thesis, Universität GH Essen, Germany, 1996. Radikalanionen und Ozon in wäßriger Phase, Ph.D. ,86 7128-7135, doi:10.1021/J100080A006

Jenkin, M., Saunders, S. M., and Pilling, M. J.: The tropospheric degradation of volatile organic compounds: A protocol for mechanism development, Atmos. Environ., 31, 81–104, doi:10.1016/ S1352-2310(96)00105-7, 1997.

Jenkin, M. E., Young, J. C., and Rickard, A. R.: The MCM v3.3.1 degradation scheme for isoprene, Atmos. Chem. Phys., 15, 11433–11459, doi:10.5194/ acp-15-11433-2015, 2015.

Jiang, P.-Y., Katsumura, Y., Nagaishi, R., Domae, M., Ishikawa, K., Ishigure, K., and Yoshida, Y.: Pulse radiolysis study of concentrated sulfuric acid solutions. Formation mechanism, yield and reactivity of sulfate radicals, J. Chem. Soc. Faraday Trans., 88, 1653– 1658, doi:10.1039/FT9928801653, 1992.

Kaltsoyannis, N. and Plane, J. M. C.: Quantum chemical calculations on a selection of iodine-containing species (IO, OIO, INO₃, (IO)₂, I₂O₃, I₂O₄ and I₂O₅) of importance in the atmosphere, Phys. Chem. Chem. Phys., 10, 1723–1733, doi:10.1039/B715687C, 2008.

Keller-Rudek, H., Koschel, D., Merlet, P., Ohms-Bredemann, U., Wagner, J., and Wietelmann, A.: Gmelin Handbook of Inorganic and Organometallic Chemistry, 8th Edition, Br, Bromine, Supplement Volume B2, Compounds with Oxygen and Nitrogen, Springer Verlag, Berlin, 1992.

Kelley, C. M. and Tartar, H. V.: On the system: bromine-water, J. Am. Chem. Soc., 78, 5752–5756, doi:10.1021/JA01603A010, 1956.

Kirchner, F., Mayer-Figge, A., Zabel, F., and Becker, K. H.: Thermal stability of peroxynitrates, Int. J. Chem. Kinet., 31, 127–144, doi:10.1002/(SICI)1097-4601(1999)31:2(127:: AID-KIN6)3.0.CO;2-L, 1999.

> Kleinböhl, A., Toon, G. C., Sen, B., Blavier, J.-F. L., Weisenstein, D. K., Strekowski, R. S., Nicovich, J. M., Wine, P. H., and Wennberg, P. O.: On the stratospheric chemistry of hydrogen cyanide, Geophys. Res. Lett., 33, doi:10.1029/2006GL026015, 2006.

Kohlmann, J.-P. and Poppe, D.: The tropospheric gasphase degradation of NH₃ and its impact on the formation of N₂O and NO_x, J. Atmos. Chem., 32, 397– 415, doi:10.1023/A:1006162910279, 1999.

Kondo, O. and Benson, S. W.: Kinetics and equilibria in the system Br + CH₃OOH ≓ HBr + CH₃OO. An upper limit for the heat of formation of the methylperoxy radical, J. Phys. Chem., 88, 6675–6680, doi: 10.1021/J150670A034, 1984.

Kumar, K. and Margerum, D. W.: Kinetics and mechanism of general-acid-assisted oxidation of bromide by hypochlorite and hypochlorous acid, Inorg. Chem., 26, 2706–2711, doi:10.1021/IC00263A030, 1987.

Lax, E.: Taschenbuch für Chemiker und Physiker, Springer Verlag, Berlin, 1969.

Lee, Y.-N. and Schwartz, S. E.: Reaction kinetics of nitrogen dioxide with liquid water at low partial pressure, J. Phys. Chem., 85, 840–848, doi: 10.1021/J150607A022, 1981.

Lengyel, I., Li, J., Kustin, K., and Epstein, I. R.: Rate constants for reactions between iodine- and chlorinecontaining species: A detailed mechanism of the chlorine dioxine/chlorite reaction, J. Am. Chem. Soc., 118, 3708–3719, doi:10.1021/JA953938E, 1996.

Lewis, T. R., Blitz, M. A., Heard, D. E., and Seakins, P. W.: Direct evidence for a substantive reaction between the Criegee intermediate, CH₂OO, and the

Н	
3., 17,	
Phys.,	5.
m.	⁷ 50H, 2015.
Chem.	loi:10.1039/C4CP04750H,
Phys.	39/C40
dimer,	i:10.10
water vapour dimer,	859–4863, doi:
water	$4859_{-4}$

- Liljegren, J. A. and Stevens, P. S.: Measurements of the kinetics of the reaction of OH radicals with 3methylfuran at low pressure, Int. J. Chem. Kinet., 45, 787-794, doi:10.1002/KIN.20814, 2013.
- Lin, C.-J. and Pehkonen, S. O.: Aqueous free radical chemistry of mercury in the presence of iron oxides and ambient aerosol, Atmos. Environ., 31, 4125–4137, doi:10.1016/S1352-2310(97)00269-0, 1997.
- Lin, C.-J. and Pehkonen, S. O.: Oxidation of elemental mercury by aqueous chlorine (HOCl/OCl⁻): Implications for tropospheric mercury chemistry, J. Geophys. Res., 103D, 28093–28102, doi:10.1029/98JD02304, 1998.
- Lind, J. A., Lazrus, A. L., and Kok, G. L.: Aqueous phase oxidation of sulfur(IV) by hydrogen peroxide, methylhydroperoxide, and peroxyacetic acid, J. Geophys. Res., 92D, 4171–4177, doi:10.1029/ JD092ID04P04171, 1987.
- Liu, Q. and Margerum, D. W.: Equilibrium and kinetics of bromine chloride hydrolysis, Environ. Sci. Technol., 35, 1127-1133, doi:10.1021/ES001380R, 2001.
- Liu, Y., Pimentel, A. S., Antoku, Y., Giles, B. J., and Barker, J. R.: Temperature-dependent rate and equilibrium constants for  $Br \cdot (aq) + Br^{-}(aq) \rightleftharpoons$  $Br_{2}^{-} \cdot (aq)$ , J. Phys. Chem. A, 106, 11 075–11 082, doi: 10.1021/JP0255536, 2002.
- Lockhart, J., Blitz, M., Heard, D., Seakins, P., and Shannon, R.: Kinetic study of the OH + glyoxal reaction: experimental evidence and quantification of direct OH recycling, J. Phys. Chem. A, 117, 11027– 11037, doi:10.1021/jp4076806, 2013.

ockwood, A. L., Shepson, P. B., Fiddler, M. N., and Alaghmand, M.: Isoprene nitrates: preparation, separation, identification, yields, and atmospheric chemistry, Atmos. Chem. Phys., 10, 6169–6178, doi: 10.5194/acp-10-6169-2010, 2010.

- Løgager, T., Holcman, J., Sehested, K., and Pedersen, T.: Oxidation of ferrous ions by ozone in acidic solutions, Inorg. Chem., 31, 3523–3529, doi: 10.1021/ic00043a009, 1992.
- Justice of the equilibrium reactions SO₄ + HNO₃  $\approx$  HSO₄⁻ + NO₃ and SO₄ + HNO₃  $\approx$  HSO₄⁻ + NO₃ and SO₄ + NO₃  $\approx$  SO₄⁻ + NO₃, Radiat. Phys. Chem., 41, 539–543, doi:10.1016/0969-806X(93)90017-O, 1993.
- Long, C. A. and Bielski, B. H. J.: Rate of reaction of superoxide radical with chloride-containing species, J. Phys. Chem., 84, 555–557, doi:10.1021/J100442A023, 1980.
- Magi, L., Schweitzer, F., Pallares, C., Cherif, S., Mirabel, P., and George, C.: Investigation of the uptake rate of ozone and methyl hydroperoxide by water surfaces, J. Phys. Chem. A, 101, 4943–4949, doi:10.1021/JP970646M, 1997.
- Manion, J. A., Huie, R. E., Levin, R. D., Burgess, Jr., D. R., Orkin, V. L., Tsang, W., McGivern, W. S., Hudgens, J. W., Knyazev, V. D., Atkinson, D. B., Chai, E., Tereza, A. M., Lin, C.-Y., Allison, T. C., Mallard, W. G., Westley, F., Herron, J. T., Hampson, R. F., and Frizzell, D. H.: NIST Chemical Kinetics Database, NIST Standard Reference Database 17 (Web Version), http://kinetics.nist.gov, 2015.
- Margerum, D. W., Dickson, P. N., Nagy, J. C., Kumar, K., Bowers, C. P., and Fogelman, K. D.: Kinetics

of the iodine monochloride reaction with iodide measured by the pulsed-accelerated-flow method, Inorg. Chem., 25, 4900–4904, doi:10.1021/IC00247A025, 1986.

- Marsh, A. R. W. and McElroy, W. J.: The dissociation constant and Henry's law constant of HCl in aqueous solution, Atmos. Environ., 19, 1075–1080, doi:10.1016/0004-6981(85)90192-1, 1985.
- Martell, A. E.: Other organic ligands, in: Critical Stability Constants, Springer, 1977.
- Martin, L. R. and Damschen, D. E.: Aqueous oxidation of sulfur dioxide by hydrogen peroxide at low pH, Atmos. Environ., 15, 1615–1621, doi:10.1016/ 0004-6981(81)90146-3, 1981.
- Matthew, B. M., George, I., and Anastasio, C.: Hydroperoxyl radical (HO2-) oxidizes dibromide radical anion (·Br₂⁻) to bromine (Br₂) in aqueous solution: Implications for the formation of Br₂ in the marine boundary layer, Geophys. Res. Lett., 30, doi: 10.1029/2003GL018572, 2003.
- McCabe, D. C., Gierczak, T., Talukdar, R. K., and Ravishankara, A. R.: Kinetics of the reaction OH + CO under atmospheric conditions, Geophys. Res. Lett., 28, 3135–3138, doi:10.1029/2000GL012719, 2001.
- McElroy, W. J. and Waygood, S. J.: Kinetics of the reactions of the  $SO_4^-$  radical with  $SO_4^-$ ,  $S_2O_8^{2-}$ ,  $H_2O$  and Fe²⁺, J. Chem. Soc. Faraday Trans., 86, 2557–2564, doi:10.1039/FT9908602557, 1990.
- Mellouki, A. and Mu, Y.: On the atmospheric degradation of pyruvic acid in the gas phase, J. Photochem. Photobiol. A: Chem., 157, doi:10.1016/ S1010-6030(03)00070-4, 2003.

Munger, J. W., Jacob, D. J., Fan, S.-M., Colman, Nagy, J. C., Kumar, K., and Margerum, D. W.: Munthe, J.: The aqueous oxidation of elemental mer-Monod, Monod, A., Poulain, L., Grubert, S., Voisin, D., and Messaadia, L., Dib, G. E., Ferhati, A., and Chakir Müller, J.-F., Peeters, J., and Stavrakou, T.: Fast A. S., and Dibb, J. E.: Concentrations and snowmos. Ionod, A., Chevallier, E., Durand Jolibois, R., Doussin, J. F., Picquet-Varrault, B., and Carlier, P.: cury by ozone, Atmos. Environ., 26A, 1461–1468, doi: Greenland, J. Geophys. Res., 104D, 13721–13734 atmosphere fluxes of reactive nitrogen at Summit. acp-14-2497-2014, 2014. photolysis of carbonyl nitrates from isoprene, Atcloud droplet conditions, Atmos. Environ., 41, 2412tionships and atmospheric implications, Atmos. Enof oxygenated organic compounds in the aqueous cients for the reaction of 2,3-pentanedione and 2,4hypochlorous acid and by nitrogen trichloride mea-10.1016/0960-1686(92)90131-4, 1992.doi:10.1029/1999JD900192, 1999. 2426, doi:10.1016/j.atmosenv.2006.10.006, 2007. droperoxide in the aqueous phase under simulated Photooxidation of methylhydroperoxide and ethylhyviron., 39, 7667–7688, doi:10.1016/j.atmosenv.2005 Wortham, H.: Kinetics of OH-initiated oxidation pentanedione with OH radicals, Chem. Phys. Lett., A.: UV-visible spectra and gas-phase rate coeffi-Non-metal redox kinetics: Oxidation of iodide by 03.019, 2005phase: 626, 73–79, doi:10.1016/j.cplett.2015.02.032, 2015. Chem. Phys., 14, 2497–2508, doi:10.5194/ new rate constants, structure-activity rela-

Chem., 27, 2773–2780, doi:10.1021/IC00289A007, 1988.

Nakanishi, H., Morita, H., and Nagakura, S.: Electronic structures and spectra of the keto and enol forms of acetylacetone, Bull. Chem. Soc. Jpn., 50, 2255–2261, doi:10.1246/bcsj.50.2255, 1977.

Nakano, Y., Ishiwata, T., and Kawasaki, M.: Rate constants of the reaction of NO₃ with CH₃I measured with use of cavity ring-down spectroscopy, J. Phys. Chem. A, 109, 6527–6531, doi:10.1021/JP051817N, 2005.

Neta, P. and Huie, R. E.: Rate constants for reactions of NO₃ radicals in aqueous solutions, J. Phys. Chem., 90, 4644–4648, doi:10.1021/J100410A035, 1986.

Nguyen, T. L., Peeters, J., and Vereecken, L.: Theoretical study of the gas-phase ozonolysis of β-pinene (C₁₀H₁₆), Phys. Chem. Chem. Phys., 11, 5643–5656, doi:10.1039/b822984h, 2009.

Nielsen, O. J., Sidebottom, H. W., Donlon, M., and Treacy, J.: Rate constants for the gas-phase reactions of OH radicals and Cl atoms with *n*-alkyl nitrites at atmospheric pressure and 298 K, Int. J. Chem. Kinet., 23, 1095–1109, doi:10.1002/kin.550231204, 1991.

O'Dowd, C. D. and Hoffmann, T.: Coastal new particle formation: a review of the current state-of-the-art, Environ. Chem., 2, 245–255, doi:10.1071/EN05077, 2005.

Ogryzlo, E. A., Paltenghi, R., and Bayes, K. D.: The rate of reaction of methyl radicals with ozone, Int. J. Chem. Kinet., 13, 667–675, doi:10.1002/kin. 550130707, 1981.

Olzmann, M., Kraka, E., Cremer, D., Gutbrod, R., and Andersson, S.: Energetics, kinetics, and product distributions of the reactions of ozone with ethene and 2,3-dimethyl-2-butene, J. Phys. Chem. A, 101, 9421– 9429, doi:10.1021/JP971663E, 1997.

Orlando, J. J. and Tyndall, G. S.: Rate coefficients for the thermal decomposition of BrONO₂ and the heat of formation of BrONO₂, J. Phys. Chem., 100, 19398–19405, doi:10.1021/JP9620274, 1996.

Orlando, J. J. and Tyndall, G. S.: The atmospheric chemistry of the HC(O)CO radical, Int. J. Chem. Kinet., 33, 149–156, doi:10.1002/1097-4601(200103) 33:3(149::AID-KIN1008)3.0.CO;2-1, 2001.

Orlando, J. J. and Tyndall, G. S.: Laboratory studies of organic peroxy radical chemistry: an overview with emphasis on recent issues of atmospheric significance, Chem. Soc. Rev., 41, 6294–6317, doi:10.1039/ C2CS35166H, 2012.

Orlando, J. J., Tyndall, G. S., Bilde, M., Ferronato, C., Wallington, T. J., Vereecken, L., and Peeters, J.: Laboratory and theoretical study of the oxy radicals in the OH- and Cl-initiated oxidation of ethene, J. Phys. Chem. A, 102, 8116–8123, doi: 10.1021/JP981937D, 1998.

Orlando, J. J., Tyndall, G. S., Fracheboud, J. M., Estupinan, E. G., Haberkorn, S., and Zimmer, A.: The rate and mechanism of the gas-phase oxidation of hydroxyacetone, Atmos. Environ., 33, 1621–1629, doi: 10.1016/S1352-2310(98)00386-0, 1999a.

Orlando, J. J., Tyndall, G. S., and Paulson, S. E.: Mechanism of the OH-initiated oxidation of methacrolein, Geophys. Res. Lett., 26, 2191–2194, doi:10.1029/1999GL900453, 1999b.

sured by the pulsed-accelerated-flow method, Inorg.

ast 1,6-H mercury, J. Phys. IV France, 107, 1119–1121, doi: s: forma- 10.1051/JP4:20030497, 2003. yls in the Raofie, F. and Ariya, P. A.: Product study of the gas- 16, 6134- mhase BrO-initiated oxidation of Ho ^o : Evidence for		The Master Chemi- trene oxi- Rickard, A. and Pascoe, S.: The Master Chemi- hydrogen cal Mechanism (MCM), http://mcm.leeds.ac.uk, J. Phys. 2009.	Rickard, A. R., Johnson, D., McGill, C. D., and Marston, G.: OH yields in the gas-phase reactions H., and of ozone with alkenes, J. Phys. Chem. A, 103, 7656– adicals: a 7664, doi:10.1021/JP9916992, 1999.	s of ethy- Riffault, V., Bedjanian, Y., and Poulet, G.: Kinetic turforsch. and mechanistic study of the reactions of OH with 20, 1984. IBr and HOI, J. Photochem. Photobiol. A: Chem.,		Rc	all, J. C., physical Monograph 87, edited by Johnson, R. M. V. F., and Killeen, T. L., pp. 1–23, American Geophysical Union, Washington, DC, USA, 1995.	Rc	Rc	products by $C_{6,H_5}C(U)U_2 + HU_2$ reaction between 230 products and 357 K, J. Phys. Chem. A, 114, 10367–10379, a gaseous doi:10.1021/jp1021467, 2010.
Peeters, J. and Nguyen, T. L.: Unusually fast 1,6-H shifts of enolic hydrogens in peroxy radicals: forma- tion of the first-generation C ₂ and C ₃ carbonyls in the oxidation of isoprene, J. Phys. Chem. A, 116, 6134-	0141, doi:10.1021/Jp21144/q, 2012. Peeters. J., Miiller. JF., Stavrakou. T., and Nguven.	V. S.: Hydroxyl radical recycling in isoprene oxi- dation driven by hydrogen bonding and hydrogen tunneling: the upgraded LIM1 mechanism, J. Phys. Chom A 118 8695-8643 doi:10.1011/in503146	Piesiak, A., Schuchmann, M. N., Zegota, H., and von Sonntag, C.: $\beta$ -Hydroxycthylperoxyl radicals: a	study of the $\gamma$ -radiolysis and pulse radiolysis of ethylene in oxygenated aqueous solutions, Z. Naturforsch. B, 39, 1262–1267, doi:10.1515/znb-1984-0920, 1984.	Plane, J. M. C., Joseph, D. M., Allan, B. J., Ashworth, S. H., and Francisco, J. S.: An experimen-	tal and theoretical study of the reactions OIO + NO and OIO + OH, J. Phys. Chem. A, 110, 93–100, doi: 10.1021/JP055364Y, 2006.	Platz, J., Nielsen, O. J., Wallington, T. J., Ball, J. C., Hurley, M. D., Straccia, A. M., Schneider, W. F., and Sehested, J.: Atmospheric chemistry of the phenoxy	radical, $C_{6}H_{5}O(\cdot)$ : UV spectrum and kinetics of its reaction with NO, NO ₂ , and O ₂ , J. Phys. Chem. A, 102, 7964–7974, doi:10.1021/jp9822211, 1998.	Pleijel, K. and Munthe, J.: Modelling the atmospheric mercury cycle – Chemistry in fog droplets, Atmos. Environ., 29, 1441–1457, doi:10.1016/1352-2310(94) 00323-D, 1995.	Raofie, F. and Ariya, P. A.: Kinetics and products study of the reaction of BrO radicals with gaseous

shifts of enolic hydrogens in peroxy radic tion of the first-generation C₂ and C₃ carb Peeters, J. and Nguyen, T. L.: Unusually oxidation of isoprene, J. Phys. Chem. A, 6141, doi:10.1021/jp211447q, 2012. Drlando, J. J., Tyndall, G. S., Bertman, S. B., Chen, W., and Burkholder, J. B.: Rate coefficient for the reaction of OH with  $CH_2=C(CH_3)C(O)OONO_2$ (MPAN), Atmos. Environ., 36, 1895–1900, doi:10. 1016/S1352-2310(02)00090-0, 2002.

Ouyang, B., McLeod, M. W., Jones, R. L., and Bloss, W. J.: NO₃ radical production from the reaction between the Criegee intermediate  $CH_2OO$  and  $NO_2$ , Phys. Chem. Chem. Phys., 15, 17070–17075, doi: 10.1039/c3cp53024h, 2013.

tions of elemental mercury: Kinetics, product studies, and atmospheric implications, Environ. Sci. Tech-Pal, B. and Ariya, P. A.: Gas-phase HO-initiated reacnol., 38, 5555–5566, doi:10.1021/ES0494353, 2004.

photooxidation: new insights into the production of J. H., Seinfeld, J. H., and Wennberg, P. O.: Isoprene acids and organic nitrates, Atmos. Chem. Phys., 9, Paulot, F., Crounse, J. D., Kjaergaard, H. G., Kroll, 1479–1501, doi:10.5194/ACP-9-1479-2009, 2009a.

P. O.: Unexpected epoxide formation in the gas-Paulot, F., Crounse, J. D., Kjaergaard, H. G., Kürten, A., St. Clair, J. M., Seinfeld, J. H., and Wennberg, phase photooxidation of isoprene, Science, 325, 730-733, doi:10.1126/science.1172910, 2009b.

T., Hannigan, J. W., Warneke, C., de Gouw, J. A., Phys., 11, 1989–2013, doi:10.5194/acp-11-1989-2011, Importance of secondary sources in the atmospheric Bernath, P., Jimenez, J. L., and Wennberg, P. O.: Paulot, F., Wunch, D., Crounse, J. D., Toon, G. C., Milbudgets of formic and acetic acids, Atmos. Chem. let, D. B., DeCarlo, P. F., Vigouroux, C., Deutscher, N. M., González Abad, G., Notholt, J., Warneke, Dunlea, E. J., De Mazière, M., Griffith, D. W. T.,

Sander, R., Sander, R., Jöckel, P., Kirner, O., Kunert, A. T., Land-graf, J., and Pozzer, A.: The photolysis module Rush, J. D. and Bielski, B. H. J.: Pulse radiolytic studies of the reaction of  $HO_2/O_2^-$  with Fe(II)/Fe(III)Rumble, J. R., ed.: CRC Handbook of Chemistry and Physics, 101st Edition, CRC Press, Boca Raton, FL, Sander, S. P., Finlayson-Pitts, B. J., Friedl, R. R. Rousse, D. and George, C.: A novel long path photolrelli, M. J., Molina, M. J., Moortgat, G. K., Orkin, V. L., Golden, D. M., Huie, R. E., Kolb, C. E., Kurylo, gmd-12-1365-2019, 2019.spheric chemistry box model CAABA/MECCA-4.0 K. E., Pozzer, A., Riede, H., Schultz, M. G., Taraborander, R., Baumgaertner, A., Cabrera-Perez, D., Frank, F., Gromov, S., Grooß, J.-U., Harder, H., and its implication on the occurrence of the Haberions. The reactivity of  $HO_2/O_2^-$  with ferric ions 2020.ganic compounds toward the nitrate radical  $(NO_3)$ . les,Photochemical Data for Use in Atmospheric Studand Ravishankara, A. R.: Chemical Kinetics and Geosci. Model Dev., 12, 1365–1385, doi:10.5194/ Huijnen, V., Jöckel, P., Karydis, V. A., Niemeyer, the JVal PreProcessor (JVPP), Geosci. Model Dev., ysis cell-application to the reactivity of selected or-JVAL-14, compatible with the MESSy standard, and Weiss reaction, J. Phys. Chem., 89, 5062–5066, doi: Phys. Chem. Chem. Phys., 6, 3408–3414, doi:10 10.1021/j100269a035, 1985.1039/B400175C, 20042653–2662, doi:10.5194/GMD-7-2653-2014, 2014. Evaluation Number 14, JPL Publication 02-25 D., and Tauer, S.: The community atmo-

Schaefer, T., Schindelka, J., Hoffmann, D., and Herrmann, H.: Laboratory kinetic and mechanistic studies on the OH-initiated oxidation of acetone in aqueous solution, J. Phys. Chem. A, 116, 6317–6326, doi: 10.1021/jp2120753, 2012.
Schaefer, T., van Pinxteren, D., and Herrmann, H.: Multiphase chemistry of glyoxal: revised kinetics of the alkyl radical reaction with molecular oxygen and the reaction of glyoxal with OH, NO₃, and SO₄ in aqueous solution, Environ. Sci. Technol., 49, 343–350, doi:10.1021/es505860s, 2015.

Schöne, L. and Herrmann, H.: Kinetic measurements of the reactivity of hydrogen peroxide and ozone towards small atmospherically relevant aldehydes, ketones and organic acids in aqueous solutions, Atmos. Chem. Phys., 14, 4503–4514, doi: 10.5194/acp-14-4503-2014, 2014.

Schöne, L., Schindelka, J., Szeremeta, E., Schaefer, T., Hoffmann, D., Rudzinski, K. J., Szmigielski, R., and Herrmann, H.: Atmospheric aqueous phase radical chemistry of the isoprene oxidation products methacrolein, methyl vinyl ketone, methacrylic acid and acrylic acid – kinetics and product studies, Phys. Chem. Chem. Phys., 16, 6257–6272, doi: 10.1039/C3CP54859G, 2014.

Schuchmann, M. N. and von Sonntag, C.: The rapid hydration of the acetyl radical. A pulse radiolysis study of acetaldehyde in aqueous solution., J. Am. Chem. Soc., 110, 5698–5701, doi:10.1021/ja00225a019, 1988.

Schuchmann, M. N., Zegota, H., and von Sonntag, C.: Acetate peroxyl radicals, ·O₂CH₂CO₂⁻: a study on the γ-radiolysis and pulse radiolysis of acetate in oxygenated aqueous solutions, Z. Naturforsch. B, 40, 215–221, doi:10.1515/znb-1985-0212, 1985.

> Schwartz, S. E. and White, W. H.: Solubility equilibria of the nitrogen oxides and oxyacids in dilute aqueous solution, in: Advances in Environmental Science and Engineering, edited by Pfafflin, J. R. and Ziegler, E. N., vol. 4, pp. 1–45, Gordon and Breach Science Publishers, NY, 1981.

Schwarz, H. A. and Bielski, B. H. J.: Reactions of  $\text{HO}_2$ and  $\text{O}_2^-$  with iodine and bromine and the  $\text{I}_2^-$  and I atom reduction potentials, J. Phys. Chem., 90, 1445– 1448, doi:10.1021/J100398A045, 1986.

Scribano, Y., Goldman, N., Saykally, R. J., and Leforestier, C.: Water dimers in the atmosphere III: Equilibrium constant from a flexible potential, J. Phys. Chem. A, 110, 5411–5419, doi:10.1021/jp056759k, 2006.

Sehested, J., Christensen, L. K., Nielsen, O. J., Bilde, M., Wallington, T. J., Schneider, W. F., Orlando, J. J., and Tyndall, G. S.: Atmospheric chemistry of acetone: Kinetic study of the CH₃C(O)CH₂O₂ + NO/NO₂ reactions and decomposition of CH₃C(O)CH₂O₂NO₂, Int. J. Chem. Kinet., 30, 475–489, doi:10.1002/(SICI)1097-4601(1998)30: 7(475::AID-KIN4)3.0.CO;2-P, 1998.

Sehested, K., Rasmussen, O. L., and Fricke, H.: Rate constants of OH with HO₂, O₂⁻, and H₂O₂⁺ from hydrogen peroxide formation in pulse-irradiated oxygenated water, J. Phys. Chem., 72, 626–631, doi: 10.1021/J100848A040, 1968.

Sehested, K., Holcman, J., Bjergbakke, E., and Hart, E. J.: A pulse radiolytic study of the reaction OH + O₃ in aqueous medium, J. Phys. Chem., 88, 4144– 4147, doi:10.1021/J150662A058, 1984.

Seinfeld, J. H. and Pandis, S. N.: Atmospheric Chemistry and Physics, John Wiley & Sons, Inc., 1998.

Jet Propulsion Laboratory, Pasadena, CA, 2003

Shallcross, D. E., Leather, K. E., Bacak, A., Xiao, P., Lee, E. P. F., Ng, M., Mok, D. K. W., Dyke, J. M., Hossaini, R., Chipperfield, M. P., Khan, M. A. H., and Percival, C. J.: Reaction between CH₃O₂ and BrO radicals: a new source of upper troposphere lower stratosphere hydroxyl radicals, J. Phys. Chem. A, 119, 4618–4632, doi:10.1021/JP5108203, 2015.

- Shoute, L. C. T., Alfassi, Z. B., Neta, P., and Huie, R. E.: Temperature dependence of the rate constants for reaction of dihalide and azide radicals with inorganic reductants, J. Phys. Chem., 95, 3238–3242, doi:10.1021/J100161A050, 1991.
- Sivakumaran, V., Hölscher, D., Dillon, T. J., and Crowley, J. N.: Reaction between OH and HCHO: temperature dependent rate coefficients (202-399 K) and product pathways (298 K), Phys. Chem. Chem. Phys., 5, 4821–4827, doi:10.1039/B306859E, 2003.
- So, S., Wille, U., and da Silva, G.: Atmospheric chemistry of enols: a theoretical study of the vinyl alcohol + OH + O₂ reaction mechanism, Environ. Sci. Technol., 48, 6694–6701, doi:10.1021/es500319q, 2014.
- Sokolov, O., Hurley, M. D., Ball, J. C., Wallington, T. J., Nelsen, W., Barnes, I., and Becker, K. H.: Kinetics of the reactions of chlorine atoms with CH₃ONO and CH₃ONO₂, Int. J. Chem. Kinet., 31, 357–359, doi:10.1002/(SICI)1097-4601(1999)31: 5(357::AID-KIN5)3.0.CO;2-6, 1999.
- Solberg, S., Stordal, F., and Hov, Ø.: Tropospheric ozone at high latitudes in clean and polluted air masses, a climatological study, J. Atmos. Chem., 28, 111–123, doi:10.1023/A:1005766612853, 1997.
- Staehelin, J., Buehler, R. E., and Hoigné, J.: Ozone decomposition in water studied by pulse radiolysis.
  Hydroxyl and hydrogen tetroxide (HO₄) as chain

intermediates, J. Phys. Chem., 88, 5999–6004, doi: 10.1021/j150668a051, 1984.

- Stone, D., Blitz, M., Daubney, L., Howes, N. U. M., and Seakins, P.: Kinetics of CH₂OO reactions with SO₂, NO₂, NO, H₂O and CH₃CHO as a function of pressure, Phys. Chem. Chem. Phys., 16, 1139–1149, doi:10.1039/c3cp54391a, 2014.
- Strekowski, R. S., Nicovich, J. M., and Wine, P. H.: Kinetic and mechanistic study of the Reactions of O⁽¹D₂) with HCN and CH₃CN, Chem. Phys. Chem., 11, 3942–3955, doi:10.1002/cphc.201000550, 2010.
- Sutton, H. C. and Downes, M. T.: Reactions of the HO₂ radical in aqueous solution with bromine and related compounds, J. Chem. Soc. Faraday Trans. 1, 68, 1498–1507, doi:10.1039/F19726801498, 1972.
- Swaminathan, P. K., Strobel, D. F., Kupperman, D. G., Acton, L., DeMajistre, R., Yee, J.-H., Paxton, L., Anderson, D. E., Strickland, D. J., and Duff, J. W.: Nitric oxide abundance in the mesosphere/lower thermosphere region: Roles of solar soft X rays, suprathermal N(⁴S) atoms, and vertical transport, J. Geophys. Res., 103A, 11579–11594, doi:10.1029/97JA03249, 1998.
- Tao, Z. and Li, Z.: A kinetics study on reactions of  $C_6H_5O$  with  $C_6H_5O$  and  $O_3$  at 298 K, Int. J. Chem. Kinet., 31,  $65^{-72}$ , doi:10.1002/(SICI)1097-4601(1999)31:1(65:: AID-KIN83.0.CO;2-J, 1999.

Taraborrelli, D.: Isoprene oxidation and its impacts on the atmospheric composition, Ph.D. thesis, Johannes Gutenberg-Universität, Mainz, Germany, http:// d-nb.info/1003538770/34, 2010.

Taraborrelli, D., Lawrence, M. G., Butler, T. M., Sander, R., and Lelieveld, J.: Mainz Isoprene Mechanism 2 (MIM2): an isoprene oxidation mechanism for regional and global atmospheric modelling, Atmos. Chem. Phys., 9, 2751–2777, doi:10.5194/ ACP-9-2751-2009, 2009.

- Thornton, A. T. and Laurence, G. S.: Kinetics of oxidation of transition-metal ions by halogen radical anions. Part I. The oxidation of iron(II) by dibromide and dichloride ions generated by flash photolysis, J. Chem. Soc. Dalton Trans., pp. 804–813, doi: 10.1039/DT973000804, 1973.
- Tokos, J. J. S., Hall, B., Calhoun, J. A., and Prestbo, E. M.: Homogeneous gas-phase reaction of Hg⁰ with H₂O₂, O₃, CH₃I, and (CH₃)₂S: Implications for atmospheric Hg cycling, Atmos. Environ., 32, 823–827, doi:10.1016/S1352-2310(97)00171-4, 1998.
- Troy, R. C. and Margerum, D. W.: Non-metal redox kinetics: Hypobromite and hypobromous acid reactions with iodide and with sulfite and the hydrolysis of bromosulfate, Inorg. Chem., 30, 3538–3543, doi: 10.1021/IC00018A028, 1991.
- Troy, R. C., Kelley, M. D., Nagy, J. C., and Margerum, D. W.: Non-metal redox kinetics: Iodine monobromide reaction with iodide ion and the hydrolysis of IBr, Inorg. Chem., 30, 4838–4845, doi:10.1021/ IC00025A030, 1991.
- Tur'yan, Y. I.: Studying kinetics of the dehydration reaction of acetaldehyde in aqueous solutions using polarographic kinetic currents, Croatica Chem. Acta, 73, 657–666, https://hrcak.srce.hr/ 132008, 2000.
- Tyndall, G. S., Staffelbach, T. A., Orlando, J. J., and Calvert, J. G.: Rate coefficients for the re-

actions of OH radicals with methylglyoxal and acetaldehyde, Int. J. Chem. Kinet., 27, 1009–1020, doi: 10.1002/KIN.550271006, 1995.

- Tyndall, G. S., Orlando, J. J., Wallington, T. J., Sehested, J., and Nielsen, O. J.: Kinetics of the reactions of acetonitrile with chlorine and fluorine atoms, J. Phys. Chem., 100, 660–668, doi:10.1021/ jp9521417, 1996.
- Tyndall, G. S., Cox, R. A., Granier, C., Lesclaux, R., Moortgat, G. K., Pilling, M. J., Ravishankara, A. R., and Wallington, T. J.: The atmospheric chemistry of small organic peroxy radicals, J. Geophys. Res., 106D, 12157–12182, doi:10.1029/ 2000JD900746, 2001a.
- Tyndall, G. S., Orlando, J. J., Wallington, T. J., and Hurley, M. D.: Products of the chlorine-atomand hydroxyl-radical-initiated oxidation of CH₃CN, J. Phys. Chem. A, 105, 5380–5384, doi:10.1021/ jp004318p, 2001b.
- van den Bergh, H. and Troe, J.: Kinetic and thermodynamic properties of INO and INO₂ intermediate complexes in iodine recombination, J. Chem. Phys., 64, 736–742, doi:10.1063/1.432220, 1976.
- van Loon, L., Mader, E., and Scott, S. L.: Reduction of the aqueous mercuric ion by sulfite: UV spectrum of HgSO₃ and its intramolecular redox reaction, J. Phys. Chem. A, 104, 1621–1626, doi:10.1021/JP994268S, 2000.
- van Loon, L. L., Mader, E. A., and Scott, S. L.: Sulfite stabilization and reduction of the aqueous mercuric ion: Kinetic determination of sequential formation constants, J. Phys. Chem. A, 105, 3190–3195, doi: 10.1021/JP003803H, 2001.

Vereecken, L. and Francisco, J. S.: Theoretical studies of atmospheric reaction mechanisms in the troposphere, Chem. Soc. Rev., 41, 6259–6293, doi:10.1039/ c2cs35070j, 2012.

Vereecken, L. and Peeters, J.: A theoretical study of the OH-initiated gas-phase oxidation mechanism of β-pinene (C₁₀H₁₆): first generation products, Phys. Chem. Chem. Phys., 14, 3802–3815, doi:10.1039/ c2cp23711c, 2012.

Vereecken, L., Müller, J.-F., and Peeters, J.: Lowvolatility poly-oxygenates in the OH-initiated atmospheric oxidation of *a*-pinene: impact of nontraditional peroxyl radical chemistry, Phys. Chem. Chem. Phys., 9, 5241–5248, doi:10.1039/b708023a, 2007.

Vereecken, L., Harder, H., and Novelli, A.: The reaction of Criegee intermediates with NO, RO₂, and SO₂, and their fate in the atmosphere, Phys. Chem. Chem. Phys., 14, 14682–14695, doi:10.1039/c2cp42300f, 2012.

Vereecken, L., Harder, H., and Novelli, A.: The reactions of Criegee intermediates with alkenes, ozone, and carbonyl oxides, Phys. Chem. Chem. Phys., 16, 4039–4049, doi:10.1039/c3cp54514h, 2014.

- Villalta, P. W., Lovejoy, E. R., and Hanson, D. R.: Reaction probability of peroxyacetyl radical on aqueous surfaces, Geophys. Res. Lett., 23, 1765–1768, doi: 10.1029/96GL01286, 1996.
- von Glasow, R., Sander, R., Bott, A., and Crutzen, P. J.: Modeling halogen chemistry in the marine boundary layer, 1. Cloud-free MBL, J. Geophys. Res., 107D, 4341, doi:10.1029/2001JD000942, 2002.

von Kuhlmann, R.: Tropospheric photochemistry of ozone, its precursors and the hydroxyl radical: A 3Dmodeling study considering non-methane hydrocarbons, Ph.D. thesis, Johannes Gutenberg-Universität, Mainz, Germany, 2001.

von Kuhlmann, R., Lawrence, M. G., Crutzen, P. J., and Rasch, P. J.: A model for studies of tropospheric ozone and nonmethane hydrocarbons: Model description and ozone results, J. Geophys. Res., 108D, 4294, doi:10.1029/2002JD002893, 2003.

von Sonntag, C.: The chemical basis of radiation biology, Taylor & Francis London, 1987.

Wagman, D. D., Evans, W. H., Parker, V. B., Schumm, R. H., Halow, I., Bailey, S. M., Churney, K. L., and Nuttall, R. L.: The NBS tables of chemical thermodynamic properties; Selected values for inorganic and C₁ and C₂ organic substances in SI units, J. Phys. Chem. Ref. Data, 11, suppl. 2, 1982.

Wagner, I. and Strehlow, H.: On the flash photolysis of bromide ions in aqueous solution, Ber. Bunsenges. Phys. Chem., 91, 1317–1321, doi:10.1002/BBPC. 19870911203, 1987.

Wallington, T. J., Ammann, M., Cox, R. A., Crowley, J. N., Herrmann, H., Jenkin, M. E., McNeill, V., Mellouki, A., Rossi, M. J., and Troe, J.: IUPAC Task group on atmospheric chemical kinetic data evaluation: Evaluated kinetic data, http://iupac. pole-ether.fr, 2018.

Wang, T. X. and Margerum, D. W.: Kinetics of reversible chlorine hydrolysis: Temperature dependence and general-acid/base-assisted mechanisms, Inorg. Chem., 33, 1050–1055, doi:10.1021/ IC00084A014, 1994.

Wang, T. X., Kelley, M. D., Cooper, J. N., Beckwith, R. C., and Margerum, D. W.: Equilibrium, kinetic, and UV-spectral characteristics of aqueous bromine chloride, bromine, and chlorine species, Inorg. Chem., 33, 5872–5878, doi:10.1021/IC00103A040, 1994.

Wang, Y. L., Nagy, J. C., and Margerum, D. W.: Kinetics of hydrolysis of iodine monochloride measured by the pulsed-accelerated-flow method, J. Am. Chem. Soc., 111, 7838–7844, doi:10.1021/JA00202A026, 1989. Wang, Z. and Pehkonen, S. O.: Oxidation of elemental mercury by aqueous bromine: atmospheric implications, Atmos. Environ., 38, 3675–3688, doi: 10.1016/J.ATMOSENV.2004.02.059, 2004. Warneck, P.: Chemical reactions in clouds, Fresenius J. Anal. Chem., 340, 585–590, doi:10.1007/ BF00322434, 1991.

Warneck, P.: The relative importance of various pathways for the oxidation of sulfur dioxide and nitrogen dioxide in sunlit continental fair weather clouds, Phys. Chem. Chem. Phys., 1, 5471–5483, doi:10. 1039/A906558J, 1999. Warneck, P.: The oxidation of sulfur(IV) by reaction with iron(III): a critical review and data analysis, Phys. Chem. Chem. Phys., 20, 4020–4037, doi: 10.1039/c7cp07584g, 2018.

Wayne, R. P., Barnes, I., Biggs, P., Burrows, J. P., Canosa-Mas, C. E., Hjorth, J., Le Bras, G., Moortgat, G. K., Perner, D., Poulet, G., Restelli, G., and Sidebottom, H.: The nitrate radical: Physics, chemistry, and the atmosphere, Atmos. Environ., 25A, 1– 203, doi:10.1016/0960-1686(91)90192-A. 1991.

Weast, R. C., ed.: CRC Handbook of Chemistry and V Physics, 61st Edition, CRC Press, Inc., Boca Raton, FL, 1980.

Weinstein-Lloyd, J. and Schwartz, S. E.: Low-intensity radiolysis study of free-radical reactions in cloudwater: H₂O₂ production and destruction, Environ. Sci. Technol., 25, 791–800, doi:10.1021/ES00016A027, 1991. Welz, O., Savee, J. D., Osborn, D. L., Vasu, S. S., Percival, C. J., Shallcross, D. E., and Taatjes, C. A.: Direct kinetic measurements of Criegee intermediate (CH₂OO) formed by reaction of CH₂I with O₂, Science, 335, 204–207, doi:10.1126/science.1213229, 2012. Welz, O., Eskola, A. J., Sheps, L., Rotavera, B., Savee, J. D., Scheer, A. M., Osborn, D. L., Lowe, D., Booth, A. M., Xiao, P., Khan, M. A. H., Percival, C. J., Shallcross, D. E., and Taatjes, C. A.: Rate coefficients of C1 and C2 Criegee intermediate reactions with formic and acetic acid near the collision limit: Direct kinetics measurements and atmospheric implications, Angew. Chem., 126, 4635–4638, doi:10.1002/ange.201400964, 2014. Wine, P. H., Tang, Y., Thorn, R. P., Wells, J. R., and Davis, D. D.: Kinetics of aqueous phase reactions of the  $\mathrm{SO}_4^-$  radical with potential importance in cloud chemistry, J. Geophys. Res., 94D, 1085–1094, doi: 10.1029/JD094ID01P01085, 1989.

Wingenter, O. W., Sive, B. C., Blake, N. J., and Rowland, F. S.: Atomic chlorine concentrations determined from ethane and hydroxyl measurements made over the Central Pacific Ocean, Eos, Trans. AGU (Abstract Supplement), 80, F149–F150, 1999.

Winkelman, J. G. M., Ottens, M., and Beenackers, A. A. C. M.: The kinetics of the dehydration of methylene glycol, Chem. Eng. Sci., 55, 2065–2071, doi: 10.1016/S0009-2509(99)00498-4, 2000. Winkelman, J. G. M., Voorwinde, O. K., Ottens, M., Beenackers, A. A. C. M., and Janssen, L. P. B. M.: Kinetics and chemical equilibrium of the hydration of formaldehyde, Chem. Eng. Sci., 57, 4067–4076, doi: 10.1016/S0009-2509(02)00358-5, 2002.

Wu, D., Wong, D., and Di Bartolo, B.: Evolution of  $Cl_2^-$  in aqueous NaCl solutions, J. Photochem., 14, 303–310, doi:10.1016/0047-2670(80)85102-1, 1980.

Yamamoto, S. and Back, R. A.: The gas-phase photochemistry of oxalic acid, J. Phys. Chem., 89, 622–625, doi:10.1021/j100250a014, 1985.

Yiin, B. S. and Margerum, D. W.: Nonmetal redox kinetics: reactions of iodine and triiodide with sulfite and hydrogen sulfite and the hydrolysis of iodosulfate, Inorg. Chem., 29, 1559–1564, doi:10.1021/ IC00333A023, 1990. Yin, F., Grosjean, D., and Seinfeld, J. H.: Photooxidation of dimethyl sulfide and dimethyl disulfide. I: Mechanism development, J. Atmos. Chem., 11, 309– 364, doi:10.1007/BF00053780, 1990. Yoon, M.-C., Choi, Y. S., and Kim, S. K.: The OH production from the  $\pi - \pi^*$  transition of acetylace-tone, Chem. Phys. Lett., 300, 207–212, doi:10.1016/S0009-2614(98)01373-6, 1999.

Yu, X.-Y.: Critical evaluation of rate constants and equilibrium constants of hydrogen peroxide photolysis in acidic aqueous solutions containing chloride ions, J. Phys. Chem. Ref. Data, 33, 747–763, doi: 10.1063/1.1695414, 2004.

- Zegota, H., Schuchmann, M. N., Schulz, D., and von Sonntag, C.: Acetonylperoxyl radicals, CH₃COCH₂O₂: a study on the γ-radiolysis and pulse radiolysis of acetone in oxygenated aqueous solutions, Z. Naturforsch. B, 41, 1015–1022, doi: 10.1515/znb-1986-0815, 1986.
  Zehavi, D. and Rabani, J.: The oxidation of aque-
- Zehavi, D. and Rabani, J.: The oxidation of aqueous bromide by hydroxyl radicals. A pulse radiolytic investigation, J. Phys. Chem., 76, 312–319, doi: 10.1021/J100647A006, 1972.
- Zellner, R., Hartmann, D., Karthäuser, J., Rhäsa, D., and Weibring, G.: A laser photolysis/LIF study of the reactions of O(³P) atoms with CH₃ and CH₃O₂ radicals, J. Chem. Soc. Faraday Trans. 2, 84, 549– 568, doi:10.1039/f29888400549, 1988.
- Zellner, R., Exner, M., and Herrmann, H.: Absolute OH quantum yield in the laser photolysis of nitrate, 2 nitrite and dissolved H₂O₂ at 308 and 351 nm in the temperature range 278-353 K, J. Atmos. Chem., 10, 411–425, doi:10.1007/BF00115783, 1990.
- Zellner, R., Herrmann, H., Exner, M., Jacobi, H.-W., Raabe, G., and Reese, A.: Formation and reactions of oxidants in the aqueous phase, in: Heterogeneous and Liquid-Phase Processes, edited by Warneck, P., pp. 146–152, Springer Verlag, Berlin, 1996.

Ziajka, J., Beer, F., and Warneck, P.: Iron-catalysed oxidation of bisulphit aqueous solution: evidence for free radical chain mechanism, Atmos. Environ., 28, 2549–2552, doi:10.1016/1352-2310(94)90405-7, 1994.

## CHEMPROP

## A list of chemical properties for MECCA and other chemistry submodels of MESSy

created from chemprop.tbl

Rolf Sander et al.

2020-09-24

	$H^{\ominus}$		$\frac{\mathrm{d}\ln H^{\ominus}}{\mathrm{d}(1/T)}$	
		-		
KPP name	[M/atm]	Reference	[K]	Reference
O2	1.3E-3	Wilhelm et al. (1977)	1500.	
03	1.03E-2	Burkholder et al. (2015)	2830.	
OH	3.0E1	Hanson et al. (1992)	4300.	
HO2	3.9E3	Hanson et al. $(1992)$	5900.	
H2O	BIG_DP	see notes	0.	
H2O2	1.E5	Lind and Kok (1994)	6338.	
NH3	60.2	Burkholder et al. (2015)	4160.	
NO	1.9E-3	Schwartz and White (1981)	1480.	
NO2	1.2E-2	Burkholder et al. (2015)	2360.	
NO3	3.8E-2	Burkholder et al. $(2015)$	2000.	Berdnikov and Bazhin (1970)
N2O5	0.088	Fried et al. (1994)	3600.	
HONO	$4.9\mathrm{E1}$	Schwartz and White $(1981)$	4780.	
HNO3	2.45 E6 / 1.5 E1	Brimblecombe and Clegg (1989)	8694.	
HNO4	1.26E4	Régimbal and Mozurkewich (1997)	6900.	
CH3O2	6.	Jacob (1986)	5600.	
CH3OH	2.20E2	Snider and Dawson $(1985)$	5200.	
CH3OOH	3.0E2	Lind and Kok $(1994)$	5322.	
CO	9.8E-4	Sander $(2015)$	1300.	
CO2	3.4E-2	Sander et al. $(2011)$	2400.	
HCHO	2.53 E0	Rosanka et al. (2021)	7100.	
HCOOH	8.9E3	Burkholder et al. $(2015)$	6100.	
HOCH2O2	8.0E4	Leriche et al. (2000)	8200.	
HOCH2OH	1.015E4	US EPA $(2012)$	9870.	
HOCH2OOH	1.7E6	Sander $(2015)$	9870.	
CH3NO3	$2.0\mathrm{E0}$	Sander $(2015)$	4740.	
C2H5O2	6.0 E0	see notes	5600.	
C2H5OH	2.0E2	Snider and Dawson (1985)	6630.	
C2H5OOH	3.34E2	O'Sullivan et al. (1996)	6000.	
CH2CO	1.0E6	Taraborrelli (2020)		
CH3CHO	5.91 E0	Rosanka et al. (2021)	5890.	
CH3CHOHOH	7633.59	US EPA (2012)		
CH3CHOHOOH	1.0E6	Taraborrelli (2020)		
CH3CO2H	4.1E3	Burkholder et al. (2015)	6200.	
CH3CO3	1.0E-1	Sander (2015)		
CH3CO3H	8.4E2	O'Sullivan et al. (1996)	5300.	
CHOCHOHOH	2583.98	US EPA (2012)		
СНОНОНСНОНОН	5.71428E6	US EPA (2012)		
СНОНОНСООН	320513.0	US EPA (2012)		
ETHGLY	4.0 E6	Bone et al. (1983)		
GLYOX	1.19E3	Rosanka et al. (2021)	7480.	
HCOCO2H	9.9	Rosanka et al. (2021)		
HCOCO3H	2.7E6	Taraborrelli (2020)		
HOCH2CHO	2.4E3	Rosanka et al. (2021)	3850.	
HOCH2CHOHOH	209205.0	US EPA (2012)		
HOCH2CO2H	2.4E4	Burkholder et al. (2015)	4030.	
HOCH2CO3H	4.8E4	see notes	6014.	
HOOCCOOH	5.0E8	Saxena and Hildemann (1996)		
HOOCH2CHO	1.0E6	Taraborrelli (2020)		
HOOCH2CHOHOH	209205.0	US EPA $(2012)$		
HOOCH2CO2H	1.5E6	see notes	6014.	
HOOCH2CO3H	1.0E6	Taraborrelli (2020)		

Table 7: Henry's law constants

	**		$\frac{\mathrm{d}\ln H^{\ominus}}{\mathrm{d}(1/T)}$	
	$H^{\ominus}$		d(1/T)	
KPP name	[M/atm]	Reference	[K]	Reference
HYETHO2H	4.0 E6	Taraborrelli (2020)		
C2H5NO3	1.6	Sander $(2015)$	5400.	
CH3CN	5.27 E1	Sander $(2015)$	4000.	
ETHOHNO3	3.9E4	Taraborrelli (2020)		
PAN	2.8	Burkholder et al. $(2015)$	5730.	
PHAN	$4.\mathrm{E4}$	Taraborrelli (2020)		
ACETOL	4.7e2	Taraborrelli (2020)		
ALCOCH2OOH	1.0 E6	Taraborrelli (2020)		
C33CO	9.0e3	Taraborrelli (2020)		
CH3CHCO	1.0E6	Taraborrelli (2020)		
CH3COCH3	27.8	Burkholder et al. $(2015)$	5530.	
CH3COCHOHOH	3533.57	US EPA $(2012)$		
CH3COCO2H	3.14 E5	Burkholder et al. $(2015)$	5090.	
CH3COCO3H	9.0e3	Taraborrelli (2020)		
HCOCH2CHO	1.0 E6	Taraborrelli (2020)		
HCOCH2CO2H	6.6 E7	Taraborrelli (2020)		
HCOCH2CO3H	1.0 E6	Taraborrelli (2020)		
HCOCOCH2OOH	1.0 E6	Taraborrelli (2020)		
HOC2H4CO2H	4.2E7	Taraborrelli (2020)		
HOC2H4CO3H	1.0 E6	Taraborrelli (2020)		
HOCH2COCH2OOH	1.0 E6	Taraborrelli (2020)		
HOCH2COCHO	4.1 E5	Taraborrelli (2020)		
HYPERACET	4.7E3	Taraborrelli (2020)		
HYPROPO2H	9.2 E5	Taraborrelli (2020)		
IC3H7OOH	1.3E2	Taraborrelli (2020)		
IPROPOL	1.3E2	Sander $(2015)$	7470.	
MGLYOX	1.75	Rosanka et al. $(2021)$	7500.	
PROPACID	$5.7\mathrm{E3}$	Khan et al. $(1995)$	6800.	Abraham (1984)
C32OH13CO	9.0e3	Taraborrelli (2020)		
C3DIALOOH	9.0e3	Taraborrelli (2020)		
HCOCOHCO3H	2.0e6	Taraborrelli (2020)		
METACETHO	3.7e3	Taraborrelli (2020)	7500.	
C3PAN1	1.0E6	Taraborrelli (2020)		
C3PAN2	1.0 E6	Taraborrelli (2020)		
CH3COCH2O2NO2	1.0E3	Taraborrelli (2020)		
NOA	1.0E3	Taraborrelli (2020)		
PR2O2HNO3	1.1E4	Taraborrelli (2020)		
PROPOLNO3	4.5 E3	Taraborrelli (2020)		
HCOCOHPAN	3.9e4	Taraborrelli (2020)	8600.	
BIACETO2	1.0 E6	Taraborrelli (2020)		
BIACETOH	1.3E3	Taraborrelli (2020)		
BIACETOOH	1.0 E6	Taraborrelli (2020)		
BUT2OLO	1.0E3	Taraborrelli (2020)		
BUT2OLOOH	1.0 E6	Taraborrelli (2020)		
C312COCO3H	1.0 E6	Taraborrelli (2020)		
C413COOOH	1.0E6	Taraborrelli (2020)		
C44OOH	1.0 E6	Taraborrelli (2020)		
C4CODIAL	1.0E6	Taraborrelli (2020)		
CH3COCHCO	1.0E6	Taraborrelli (2020)		
CH3COCOCO2H	4.3 E8	Taraborrelli (2020)		
CH3COOHCHCHO	1.0E6	Taraborrelli (2020)		

Table 7: Henry's law constants (continued...)

			$\mathrm{d}\ln H^{\ominus}$	
	$H^{\ominus}$		$\frac{\mathrm{d} \mathrm{in} H}{\mathrm{d}(1/T)}$	
VDD				
KPP name	[M/atm]	Reference	[K] Reference	
CHOC3COO2	1.0E6	Taraborrelli (2020)		
CO23C3CHO	3.6e5	Taraborrelli (2020)		
CO2C3CHO	1.7E3	Taraborrelli (2020)		
CO2H3CHO	4.1E5	Taraborrelli (2020)		
CO2H3CO2H CO2H2CO2H	1.0E6	Taraborrelli (2020)		
CO2H3CO3H	1.E6	Taraborrelli (2020)		
HCOCCH3CHOOH HCOCCH3CO	1.0E6	Taraborrelli (2020)		
	1.0E6	Taraborrelli (2020)		
HMAC HO12CO2C4	1.7E3 5 E7	Taraborrelli (2020) Taraborrelli (2020)		
HO12CO3C4	5.E7			
HVMK	1.7E3	Taraborrelli (2020)		
IBUTALOH	1.0E6	Taraborrelli (2020)		
IBUTDIAL IBUTOL ROOM	1.7E3	Taraborrelli (2020)		
IBUTOLBOOH	1.0E6	Taraborrelli (2020)		
IPRHOCO2H IPRHOCO2H	4.2E7	Taraborrelli (2020)		
IPRHOCO3H MACO2U	1.0E6	Taraborrelli (2020) Khan et al. (1002)	0.	
MACO2H MACO2H	2.58E3	Khan et al. (1992) Tranch annalli (2020)	0.	
MACO3H MACD	3.4E3	Taraborrelli (2020) Li and Evena (2007)	4200	
MACR	4.9E0	Ji and Evans (2007)	4300.	
MACROH	5.E7	Taraborrelli (2020)		
MACROOH	5.E7	Taraborrelli (2020) Ji and Evans (2007)	4900	
MVK	2.6E1	× /	4800.	
BZFUCO BZFUOOH	9.0e3	Taraborrelli (2020)		
	2.0e6	Taraborrelli (2020) Taraborrelli (2020)		
CO14O3CHO	3.6e5	Taraborrelli (2020) Taraborrelli (2020)		
CO14O3CO2H CO2C4DIAL	9.0e3 2.0e6	Taraborrelli (2020)		
EPXC4DIAL	2.0e0 3.6e5	Taraborrelli (2020)		
EPXDLCO2H	9.0e3	Taraborrelli (2020)		
EPXDLCO3H	9.0e3 9.0e3	Taraborrelli (2020)		
HOCOC4DIAL	3.1e5	Taraborrelli (2020)	5100.	
MALANHYOOH	2.0e6	Taraborrelli (2020)	5100.	
MALDALCO2H	9.0e3	Taraborrelli (2020)		
MALDALCO3H	9.0e3	Taraborrelli (2020)		
MALDIAL	3.6e5	Taraborrelli (2020)		
MALDIALOOH	2.0e6	Taraborrelli (2020)		
MALNHYOHCO	2.0e6	Taraborrelli (2020)		
MECOACEOOH	3.1e5	Taraborrelli (2020)	5100.	
C312COPAN	1.0E6	Taraborrelli (2020)	5100.	
C4PAN5	1.0E6	Taraborrelli (2020)		
MVKNO3	1.0E6	Taraborrelli (2020)		
NBZFUOOH	2.4e4	Taraborrelli (2020)		
NC4DCO2H	3.9e4	Taraborrelli (2020)	8600.	
LBUT1ENOOH	1.0E6	Taraborrelli (2020)		
LHMVKABOOH	5.E6	Taraborrelli (2020)		
LMEKOOH	1.E3	Taraborrelli (2020)		
C10DC202C400H	1.0E6	Taraborrelli (2020)		
C10DC200HC40D	1.0E6	Taraborrelli (2020)		
C10DC302C400H	1.0E6	Taraborrelli (2020)		
C100HC200HC40D	1.0E6	Taraborrelli (2020)		
C4MDIAL	1.0E6	Taraborrelli (2020)		
	1.010	101000110111 (2020)		

Table 7: Henry's law constants (continued...)

			$\frac{\mathrm{d}\ln H^{\ominus}}{\mathrm{d}\ln H^{\ominus}}$	
	$H^{\ominus}$		d(1/T)	
KPP name	[M/atm]	Reference	[K]	Reference
С511ООН	1.0E6	Taraborrelli (2020)		
C512OOH	1.0 E6	Taraborrelli (2020)		
C513CO	1.0 E6	Taraborrelli (2020)		
C513OOH	1.0 E6	Taraborrelli (2020)		
C514OOH	1.0E6	Taraborrelli (2020)		
C59OOH	3.E11	Taraborrelli (2020)		
CHOC3COOOH	1.0E6	Taraborrelli (2020)		
CO13C4CHO	1.0E6	Taraborrelli (2020)		
CO23C4CHO	1.0 E6	Taraborrelli (2020)		
CO23C4CO3H	1.0E6	Taraborrelli (2020)		
DB1OOH	1.0E6	Taraborrelli (2020)		
DB2OOH	1.0E6	Taraborrelli (2020)		
ISOPAOH	4.E6	Taraborrelli (2020)		
ISOPBOH	3.E6	Taraborrelli (2020)		
ISOPBOOH	3.E6	Taraborrelli (2020)		
ISOPDOH	3.E6	Taraborrelli (2020)		
ISOPDOOH	3.E6	Taraborrelli (2020)		
MBO	1.0E6	Taraborrelli (2020)		
MBOACO	1.0E6	Taraborrelli (2020)		
MBOCOCO	1.0E6	Taraborrelli (2020)		
ME3FURAN	1.0E6	Taraborrelli (2020)		
ACCOMECHO	3.7e3	Taraborrelli (2020)	7500.	
ACCOMECO3H	3.1e5	Taraborrelli (2020)	5100.	
C24O3CCO2H	3.1e5	Taraborrelli (2020)	5100.	
C4CO2DBCO3	9.0e3	Taraborrelli (2020)		
C4CO2DCO3H	2.0e6	Taraborrelli (2020)		
C5134CO2OH	3.1e5	Taraborrelli (2020)	5100.	
C54CO	3.6e5	Taraborrelli (2020)		
C5CO14OH	2.2e3	Taraborrelli (2020)	6583.	
C5CO14OOH	3.1e5	Taraborrelli (2020)	5100.	
C5DIALCO	9.0e3	Taraborrelli (2020)		
C5DIALOOH	3.6e5	Taraborrelli (2020)		
C5DICARB	3.7e3	Taraborrelli (2020)	7500.	
C5DICAROOH	2.0e6	Taraborrelli (2020)		
MC3ODBCO2H	2.2e3	Taraborrelli (2020)	6583.	
MMALNHYOOH	2.0e6	Taraborrelli (2020)		
TLFUOOH	2.0e6	Taraborrelli (2020)		
C4MCONO3OH	1.0E6	Taraborrelli (2020)		
C514NO3	1.0E6	Taraborrelli (2020)		
C5PAN9	1.0E6	Taraborrelli (2020)		
CHOC3COPAN	1.0 E6	Taraborrelli (2020)		
DB1NO3	1.0E4	Taraborrelli (2020)		
ISOPBNO3	8.9E3	Taraborrelli (2020)		
ISOPDNO3	8.9E3	Taraborrelli (2020)		
NC4OHCO3H	1.0E6	Taraborrelli (2020)		
NC4OHCPAN	1.0E6	Taraborrelli (2020)		
NISOPOOH	2.E4	Taraborrelli (2020)		
NMBOBCO	1.0E6	Taraborrelli (2020)		
C4CO2DBPAN	3.9e4	Taraborrelli (2020)	8600.	
NC4MDCO2H	9.0e3	Taraborrelli (2020)		
NTLFUOOH	9.0e3	Taraborrelli (2020)		

Table 7: Henry's law constants (continued...)

			11 11	
	**0		$\frac{\mathrm{d}\ln H^{\ominus}}{\mathrm{d}(1/T)}$	
	$H^{\ominus}$		d(1/T)	
KPP name	[M/atm]	Reference	[K]	Reference
LC578OOH	3.E11	Taraborrelli (2020)		
LHC4ACCHO	4.E5	Taraborrelli (2020)		
LHC4ACCO2H	6.6 E7	Taraborrelli (2020)		
LHC4ACCO3H	2.2 E5	Taraborrelli (2020)		
LIEPOX	1.0E6	Taraborrelli (2020)		
LISOPACOOH	4.E6	Taraborrelli (2020)		
LMBOABOOH	1.0E6	Taraborrelli (2020)		
LZCO3HC23DBCOD	1.0E6	Taraborrelli (2020)		
LC5PAN1719	$6.\mathrm{E4}$	Taraborrelli (2020)		
LISOPACNO3	$2.\mathrm{E4}$	Taraborrelli (2020)		
LMBOABNO3	1.0E6	Taraborrelli (2020)		
LNMBOABOOH	1.0E6	Taraborrelli (2020)		
C614CO	1.0E6	Taraborrelli (2020)		
C614OOH	1.0E6	Taraborrelli (2020)		
CO235C5CHO	1.0E6	Taraborrelli (2020)		
CO235C6OOH	1.0E6	Taraborrelli (2020)		
BZBIPEROOH	2.0e6	Taraborrelli (2020)		
BZEMUCCO	9.0e3	Taraborrelli (2020)		
BZEMUCCO2H	9.0e3	Taraborrelli (2020)		
BZEMUCCO3H	9.0e3	Taraborrelli (2020)		
BZEMUCOOH	2.0e6	Taraborrelli (2020)		
BZEPOXMUC	3.6e5	Taraborrelli (2020)		
BZOBIPEROH	9.0e3	Taraborrelli (2020)		
C5CO2DCO3H	2.0e6	Taraborrelli (2020)		
C5COOHCO3H	2.0e6	Taraborrelli (2020)		
C6125CO	3.7e3	Taraborrelli (2020)	7500.	
C615CO2OOH	3.1e5	Taraborrelli (2020)	5100.	
C6CO4DB	2.0e6	Taraborrelli (2020)		
C6H5O	2.9e3	Taraborrelli (2020)	6800.	
C6H5OOH	2.9e3	Taraborrelli (2020)	6800.	
CATEC1O	4.6e3	Taraborrelli (2020)		
CATEC100H	4.6e3	Taraborrelli (2020)		
CATECHOL	4.6e3	Taraborrelli (2020)		
PBZQCO	4.6e3	Taraborrelli (2020)		
PBZQOOH	2.0e6	Taraborrelli (2020)		
PHENOL	2.9e3	Taraborrelli (2020)	6800.	
PHENOOH	2.0e6	Taraborrelli (2020)		
C614NO3	1.0E6	Taraborrelli (2020)		
BZBIPERNO3	2.9e3	Taraborrelli (2020)	6800.	
BZEMUCNO3	3.9e4	Taraborrelli (2020)	8600.	
C5CO2DBPAN	3.7e3	Taraborrelli (2020)	7500.	
C5CO2OHPAN	3.9e4	Taraborrelli (2020)	8600.	
DNPHEN	2.3e3	Taraborrelli (2020)		
DNPHENOOH	2.3e3	Taraborrelli (2020)		
NBZQOOH	2.4e4	Taraborrelli (2020)		
NCATECHOL	4.6e3	Taraborrelli (2020)		
NCATECOOH	2.0e6	Taraborrelli (2020)		
NDNPHENOOH	2.3e3	Taraborrelli (2020)		
NNCATECOOH	2.3e3	Taraborrelli (2020)		
NPHENOOH	4.6e3	Taraborrelli (2020)		
C235C6CO3H	1.0E6	Taraborrelli (2020)		
		(====)		

Table 7: Henry's law constants (continued...)

	$H^{\ominus}$		d(1/T)	
KPP name	[M/atm]	Reference	[K] Reference	
C716OOH	1.0E6	Taraborrelli (2020)		
C721OOH	1.0 E6	Taraborrelli (2020)		
C722OOH	1.0 E6	Taraborrelli (2020)		
CO235C6CHO	1.0 E6	Taraborrelli (2020)		
C6COOHCO3H	2.0e6	Taraborrelli (2020)		
C6H5CH2OOH	2.9e3	Taraborrelli (2020)	6800.	
C6H5CO3H	2.4e4	Taraborrelli (2020)		
C7CO4DB	3.7e3	Taraborrelli (2020)	7500.	
CRESOL	2.9e3	Taraborrelli (2020)	6800.	
CRESOOH	2.0e6	Taraborrelli (2020)		
MCATEC1O	2.0e6	Taraborrelli (2020)		
MCATEC100H	4.6e3	Taraborrelli (2020)		
MCATECHOL	4.6e3	Taraborrelli (2020)		
OXYL1OOH	2.9e3	Taraborrelli (2020)	6800.	
PHCOOH	1.4E4	Goldstein (1982)	6500.	
TLBIPEROOH	2.0e6	Taraborrelli (2020)		
TLEMUCCO	3.1e5	Taraborrelli (2020)	5100.	
TLEMUCCO2H	2.2e3	Taraborrelli (2020)	6583.	
TLEMUCCO3H	2.2e3	Taraborrelli (2020)	6583.	
TLEMUCOOH	2.0e6	Taraborrelli (2020)		
TLOBIPEROH	3.9e4	Taraborrelli (2020)	8600.	
TOL10	2.9e3	Taraborrelli (2020)	6800.	
C7PAN3	1.0E6	Taraborrelli (2020)		
C6CO2OHPAN	3.9e4	Taraborrelli (2020)	8600.	
DNCRES	2.3e3	Taraborrelli (2020)		
DNCRESOOH	2.3e3	Taraborrelli (2020)		
MNCATECH	4.6e3	Taraborrelli (2020)		
MNCATECOOH	2.0e6	Taraborrelli (2020)		
MNNCATCOOH	2.3e3	Taraborrelli (2020)		
NCRESOOH	4.6e3	Taraborrelli (2020)		
NDNCRESOOH	2.3e3	Taraborrelli (2020)		
TLEMUCNO3	3.9e4	Taraborrelli (2020)	8600.	
C721CHO	1.0E6	Taraborrelli (2020)		
C721CO3H	1.0E6	Taraborrelli (2020)		
C810OOH	1.0E6	Taraborrelli (2020)		
C812OOH	1.0E6	Taraborrelli (2020)		
C813OOH	1.0E6	Taraborrelli (2020)		
C85OOH	1.0E6	Taraborrelli (2020)		
C86OOH	1.0E6	Taraborrelli (2020)		
C89OOH	1.0E6	Taraborrelli (2020)		
C8BC	1.0E6	Taraborrelli (2020)		
C8BCCO	1.0E6	Taraborrelli (2020)		
C8BCOOH	1.0 E6	Taraborrelli (2020)		
NORPINIC	4.E13	Taraborrelli (2020)		
STYRENOOH	2.4e4	Taraborrelli (2020)		
C721PAN	1.0E6	Taraborrelli (2020)		
C810NO3	1.0E6	Taraborrelli (2020)		
C89NO3	1.0E6	Taraborrelli (2020)		
C8BCNO3	1.0E6	Taraborrelli (2020)		
C811CO3H	1.0 E6	Taraborrelli (2020)		
C85CO3H	1.0E6	Taraborrelli (2020)		

Table 7: Henry's law constants (continued...)

			11 11	
	$H^{\ominus}$		$\frac{\mathrm{d}\ln H^{\ominus}}{\mathrm{d}(1/T)}$	
VDD mamaa		Deference		Deference
KPP name	[M/atm]	Reference	[K]	Reference
C89CO2H	6.6E7	Taraborrelli (2020)		
C89CO3H	1.0E6	Taraborrelli (2020)		
C96OOH	1.0E6	Taraborrelli (2020)		
C97OOH	1.0E6	Taraborrelli (2020)		
C98OOH	1.0E6	Taraborrelli (2020)		
NOPINDCO	1.0E6	Taraborrelli (2020)		
NOPINDOOH	1.0E6	Taraborrelli (2020)		
NOPINONE	1.0E6	Taraborrelli (2020)		
NOPINOO	1.0E6	Taraborrelli (2020)		
NORPINAL	1.0E6	Taraborrelli (2020)		
NORPINENOL	1.0E6	Taraborrelli (2020)		
PINIC	4.E13	Taraborrelli (2020)		
C811PAN Ceepan	1.0E6	Taraborrelli (2020)		
C89PAN	1.0E6	Taraborrelli (2020)		
C96NO3	1.0E6	Taraborrelli (2020)		
C9PAN2	1.0E6	Taraborrelli (2020)		
BPINAOOH	1.0E6	Taraborrelli (2020)		
C106OOH	1.0E6	Taraborrelli (2020)		
C109CO	1.0E6	Taraborrelli (2020)		
C109OOH	1.0E6	Taraborrelli (2020)		
MENTHEN6ONE	1.0E6	Taraborrelli (2020)		
OH2MENTHEN6ONE	1.0E6	Taraborrelli (2020)		
PERPINONIC	7.4E5	Taraborrelli (2020)		
PINAL	1.0E6	Taraborrelli (2020)		
PINALOOH	1.0E6	Taraborrelli (2020)		
PINENOL	1.0E6	Taraborrelli (2020)		
PINONIC	7.4E5	Taraborrelli (2020)		
BPINANO3	1.0E6	Taraborrelli (2020)		
C106NO3	1.0E6	Taraborrelli (2020)		
C10PAN2	1.0E6	Taraborrelli (2020)		
PINALNO3	1.0E6	Taraborrelli (2020)		
RO6R1NO3	1.0E6	Taraborrelli (2020)		
ROO6R1NO3	1.0E6	Taraborrelli (2020)		
LAPINABNO3	1.0E6	Taraborrelli (2020)		
LAPINABOOH	1.0E6	Taraborrelli (2020)		
LNAPINABOOH	1.0E6	Taraborrelli (2020)		
LNBPINABOOH	1.0E6	Taraborrelli (2020)		
Cl2	9.3E-2	Sander et al. $(2011)$	2000.	
ClNO3	BIG_DP	see notes	0.	
HCl	2./1.7	Brimblecombe and Clegg $(1989)$	9000.	
HOCI	6.6E2	Burkholder et al. $(2015)$	5880.	
Br2	7.25E-1	Burkholder et al. $(2015)$	4390.	
BrCl	9.4E-1	Bartlett and Margerum (1999)	5600.	
BrNO3	BIG_DP	see notes	0.	
HBr	1.3	Brimblecombe and Clegg $(1989)$	10000.	
HOBr	1.3E3	Blatchley et al. (1992)	5862.	
HI	BIG_DP	see notes	0.	
HIO3	BIG_DP	see notes	0.	
HOI	4.5E2	Chatfield and Crutzen (1990)	5862.	
I2	3.	Palmer et al. (1985)	4431.	
I2O2	BIG_DP	see notes	0.	

Table 7: Henry's law constants (continued...)

			$\mathrm{d}\ln H^{\ominus}$		
	$H^{\ominus}$		$\frac{\mathrm{d} \Pi \Pi}{\mathrm{d}(1/T)}$		
KPP name	[M/atm]	Reference	[K]	Reference	
IBr	2.4E1	see notes	5600.		
ICl	1.1E2	see notes	5600.		
INO2	BIG_DP	see notes	0.		
INO3	BIG_DP	see notes	0.		
IO	4.5E2	see notes	5862.		
OIO	BIG_DP	see notes	0.		
CH3SO3H	BIG_DP	see notes	0.		
DMS	5.4E-1	Burkholder et al. (2015)	3460.		
DMSO	9.5 E4	Watts and Brimblecombe (1987)	1300.		
H2SO4	1.E11	see notes	0.		
SO2	1.3	Burkholder et al. (2015)	2900.		
Hg	0.13	Andersson et al. (2008)	2700.		
HgO	3.2 E6	Shon et al. (2005)	0.		
HgCl	2.4E7	see notes	0.		
HgCl2	2.4E7	Shon et al. (2005)	0.		
HgBr	2.4E7	see notes	0.		
HgBr2	2.4E7	see notes	0.		
ClHgBr	2.4E7	see notes	0.		
BrHgOBr	2.4E7	see notes	0.		
ClHgOBr	2.4E7	see notes	0.		
OXL	3.2 E6	Brimblecombe et al. (1992)	7285.		

Table 7: Henry's law constants (continued...)

ZDD		D.C.	- T 1	<b>D</b> (
KPP name	$\alpha^{\ominus}$	Reference	α-T-dep	Reference
O1D	0.1	see notes	0.	
O3P	0.1	see notes	0.	
O2	0.01	see notes	2000.	
O3	0.002	DeMore et al. $(1997)$	0.	
Н	0.1	see notes	0.	
H2	0.1	see notes	0.	
OH	0.01	Takami et al. (1998)	0.	
HO2	0.5	Thornton and Abbatt $(2005)$	0.	
H2O	0.0	see notes	0.	
H2O2	0.077	Worsnop et al. (1989)	3127.	
H2OH2O	0.1	see notes	0.	
Ν	0.1	see notes	0.	
N2D	0.1	see notes	0.	
N2	0.1	see notes	0.	
NH3	0.06	DeMore et al. (1997)	0.	
N2O	0.1	see notes	0.	
NO	5.0E-5	Saastad et al. (1993)	0.	
NO2	0.0015	Ponche et al. (1993)	0.	
NO3	0.04	Rudich et al. (1996)	0.	
N2O5	0.1	see notes	0.	
HONO	0.04	DeMore et al. (1997)	0.	
HOONO	0.1	see notes	0.	
HNO3	0.5	Abbatt and Waschewsky (1998)	0.	
HNO4	0.1	see notes	0.	
NH2	0.1	see notes	0.	
HNO	0.1	see notes	0.	
NHOH	0.1	see notes	0.	
NH2O	0.1	see notes	0.	
NH2OH	0.1	see notes	0.	
LNITROGEN	0.1	see notes	0.	
CH2OO	0.1	see notes	0.	
CH2OOA	0.1	see notes	0.	
CH3	0.1	see notes	0.	
CH3O	0.1	see notes	0.	
CH3O2	0.01	see notes	2000.	
CH3OH	0.1	see notes	0.	
СНЗООН	0.0046	Magi et al. (1997)	3273.	
CH4	0.1	see notes	0.	
CO	0.1	see notes	0.	
CO2	0.01	see notes	2000.	
HCHO	0.04	DeMore et al. $(1997)$	0.	
НСООН	0.014	DeMore et al. $(1997)$	3978.	
HOCH2O2	0.1	see notes	0.	
HOCH2OH HOCH2OH	0.1	see notes	0.	
HOCH2OOH	0.1	see notes	0.	
CH3NO3	0.1	see notes	0. 0.	
CH3O2NO2	0.1	see notes	0. 0.	
CH3ONO	0.1	see notes	0. 0.	
CN	0.1	see notes	0. 0.	
HCN	0.1	see notes	0. 0.	
HOCH2O2NO2	0.1	see notes	0. 0.	
NCO	$0.1 \\ 0.1$	see notes	0. 0.	
LCARBON	$0.1 \\ 0.1$	see notes	0. 0.	
C2H2		see notes		
02112	0.1	SEE HOLES	0.	

 Table 8: Accommodation coefficients

KPP name	$lpha^{\ominus}$	Reference	$\alpha$ -T-dep Referenc
C2H4	0.1	see notes	0.
C2H5O2	0.1	see notes	0.
C2H5OH	9.E-3		0.
C2H5OOH	0.1	see notes	0.
C2H6	0.1	see notes	0.
CH2CHOH	0.1	see notes	0.
CH2CO	0.1	see notes	0.
CH3CHO	3.0E-2	see notes	0.
CH3CHOHO2	0.1	see notes	0.
CH3CHOHOH	0.1	see notes	0.
CH3CHOHOOH	0.1	see notes	0.
CH3CO	0.1	see notes	0.
CH3CO2H	2.0E-2	Davidovits et al. (1995)	4079.
CH3CO3	0.1	see notes	0.
CH3CO3H	0.1	see notes	0.
СНОСНОНОН	0.1	see notes	0.
СНОНОНСНОНОН	0.1	see notes	0.
СНОНОНСООН	0.1	see notes	0.
ETHGLY	0.1	see notes	0.
GLYOX	0.1	see notes	0.
HCOCH2O2	0.1	see notes	0.
HCOCO	0.1	see notes	0.
HCOCO2H	0.1	see notes	0.
HCOCO3	0.1	see notes	0.
HCOCO3H	0.1	see notes	0.
HOCH2CH2O	0.1	see notes	0.
HOCH2CH2O2	0.1	see notes	0.
HOCH2CHO	0.1	see notes	0.
HOCH2CHOHOH	0.1	see notes	0.
HOCH2CO	0.1	see notes	0.
HOCH2CO2H	0.1	see notes	0.
HOCH2CO3	0.1	see notes	0.
HOCH2CO3H	0.1	see notes	0.
HOCHCHO	0.1	see notes	0.
HOOCCOOH	0.1	see notes	0.
HOOCH2CHO	0.1	see notes	0.
HOOCH2CHOHOH	0.1	see notes	0.
HOOCH2CO2H	0.1	see notes	0.
HOOCH2CO3	0.1	see notes	0.
HOOCH2CO3H	0.1	see notes	0.
HYETHO2H	0.1	see notes	0.
C2H5NO3	0.1	see notes	0.
C2H5O2NO2	0.1	see notes	0.
CH3CN	0.1	see notes	0.
ETHOHNO3	0.1	see notes	0.
NCCH2O2	0.1	see notes	0.
NO3CH2CHO	0.1	see notes	0.
NO3CH2CO3	0.1	see notes	0.
NO3CH2PAN	0.1	see notes	0.
PAN	0.1	see notes	0.
PHAN	0.1	see notes	0.
ACETOL	0.1	see notes	0.
ALCOCH2OOH	0.1	see notes	0.
C2H5CHO	0.1	see notes	0.

Table 8: Accommodation coefficients (continued...)

KPP name	$\alpha^{\ominus}$	Reference	α-T-dep Reference
C2H5CO3	0.1	see notes	0.
C33CO	0.1	see notes	0.
C3H6	0.1	see notes	0.
C3H8	0.1	see notes	0.
CH3CHCO	0.1	see notes	0.
CH3COCH2O2	0.1	see notes	0.
CH3COCH3	3.72E-3	Davidovits et al. (1995)	6395.
СНЗСОСНОНОН	0.1	( )	0.555.
CH3COCO2H	0.1	see notes	0.
		see notes	0. 0.
CH3COCO3	0.1	see notes	0. 0.
CH3COCO3H	0.1	see notes	
CHOCOCH2O2	0.1	see notes	0.
HCOCH2CHO	0.1	see notes	0.
HCOCH2CO2H	0.1	see notes	0.
HCOCH2CO3	0.1	see notes	0.
HCOCH2CO3H	0.1	see notes	0.
HCOCOCH2OOH	0.1	see notes	0.
HOC2H4CO2H	0.1	see notes	0.
HOC2H4CO3	0.1	see notes	0.
HOC2H4CO3H	0.1	see notes	0.
HOCH2COCH2O2	0.1	see notes	0.
HOCH2COCH2OOH	0.1	see notes	0.
HOCH2COCHO	0.1	see notes	0.
HYPERACET	0.1	see notes	0.
HYPROPO2	0.1	see notes	0.
HYPROPO2H	0.1	see notes	0.
IC3H7O2	0.1	see notes	0.
IC3H7OOH	0.1	see notes	0.
IPROPOL	0.1	see notes	0.
MGLYOX	0.1	see notes	0.
NC3H7O2	0.1	see notes	0.
NC3H7OOH	0.1	see notes	0.
NPROPOL	0.1	see notes	0.
PERPROACID	0.1	see notes	0.
PROPACID	0.1	see notes	0. 0.
PROPENOL			0.
	0.1	see notes	
C32OH13CO	0.1	see notes	0.
C3DIALO2	0.1	see notes	0.
C3DIALOOH	0.1	see notes	0.
HCOCOHCO3	0.1	see notes	0.
HCOCOHCO3H	0.1	see notes	0.
METACETHO	0.1	see notes	0.
C3PAN1	0.1	see notes	0.
C3PAN2	0.1	see notes	0.
CH3COCH2O2NO2	0.1	see notes	0.
IC3H7NO3	0.1	see notes	0.
NC3H7NO3	0.1	see notes	0.
NOA	0.1	see notes	0.
PPN	0.1	see notes	0.
PR2O2HNO3	0.1	see notes	0.
PRONO3BO2	0.1	see notes	0.
PROPOLNO3	0.1	see notes	0.
HCOCOHPAN	0.1	see notes	0.
BIACET	0.1	see notes	0.

Table 8: Accommodation coefficients (continued...)

KPP name	$lpha^\ominus$	Reference	$\alpha$ -T-dep Referenc
BIACETO2	0.1	see notes	0.
BIACETOH	0.1	see notes	0.
BIACETOOH	0.1	see notes	0.
BUT1ENE	0.1	see notes	0.
BUT2OLO	0.1	see notes	0.
BUT2OLO2	0.1	see notes	0.
BUT2OLOOH	0.1	see notes	0.
BUTENOL	0.1	see notes	0.
C312COCO3	0.1	see notes	0.
C312COCO3H	0.1	see notes	0.
C3H7CHO	0.1	see notes	0.
C413COOOH	0.1	see notes	0.
C44O2	0.1	see notes	0.
C44OOH	0.1	see notes	0.
C4CODIAL	0.1	see notes	0.
CBUT2ENE	0.1	see notes	0.
CH3COCHCO	0.1	see notes	0.
CH3COCHO2CHO	0.1	see notes	0.
CH3COCOCO2H	0.1	see notes	0.
СНЗСООНСНСНО	0.1	see notes	0.
CHOC3COO2	0.1	see notes	0.
CO23C3CHO	0.1	see notes	0.
CO2C3CHO	0.1	see notes	0.
CO2H3CHO	0.1	see notes	0.
CO2H3CO2H	0.1		0.
CO2H3CO3	0.1	see notes	0.
CO2H3CO3H	0.1	see notes	0.
		see notes	
EZCH3CO2CHCHO	0.1	see notes	0.
EZCHOCCH3CHO2	0.1	see notes	0.
HCOCCH3CHOOH	0.1	see notes	0.
HCOCCH3CO	0.1	see notes	0.
HCOCO2CH3CHO	0.1	see notes	0.
HMAC	0.1	see notes	0.
HO12CO3C4	0.1	see notes	0.
HVMK	0.1	see notes	0.
IBUTALOH	0.1	see notes	0.
IBUTDIAL	0.1	see notes	0.
IBUTOLBO2	0.1	see notes	0.
IBUTOLBOOH	0.1	see notes	0.
IC4H10	0.1	see notes	0.
IC4H9O2	0.1	see notes	0.
IC4H9OOH	0.1	see notes	0.
IPRCHO	0.1	see notes	0.
IPRCO3	0.1	see notes	0.
IPRHOCO2H	0.1	see notes	0.
IPRHOCO3	0.1	see notes	0.
IPRHOCO3H	0.1	see notes	0.
MACO2	0.1	see notes	0.
MACO2H	0.1	see notes	0.
MACO3	0.1	see notes	0.
MACO3H	0.1	see notes	0.
MACR	0.1	see notes	0.
MACRO	0.1	see notes	0.
MACRO2	0.1	see notes	0.

Table 8: Accommodation coefficients (continued...)

KPP name	$\alpha^{\ominus}$	Reference	$\alpha$ -T-dep Reference
MACROH	0.1	see notes	0.
MACROOH	0.1	see notes	0.
MBOOO	0.1	see notes	0. 0.
MEK	0.1	see notes	0.
MER	0.1		0. 0.
		see notes	
MPROPENOL	0.1	see notes	0.
MVK	0.1	see notes	0.
NC4H10	0.1	see notes	0.
PERIBUACID	0.1	see notes	0.
TBUT2ENE	0.1	see notes	0.
TC4H9O2	0.1	see notes	0.
TC4H9OOH	0.1	see notes	0.
BZFUCO	0.1	see notes	0.
BZFUO2	0.1	see notes	0.
BZFUONE	0.1	see notes	0.
BZFUOOH	0.1	see notes	0.
CO14O3CHO	0.1	see notes	0.
CO14O3CO2H	0.1	see notes	0.
CO2C4DIAL	0.1	see notes	0.
EPXC4DIAL	0.1	see notes	0.
EPXDLCO2H	0.1	see notes	0.
EPXDLCO3	0.1	see notes	0.
EPXDLCO3H	0.1	see notes	0.
HOCOC4DIAL	0.1	see notes	0.
MALANHY	0.1	see notes	0.
MALANHYO2	0.1	see notes	0.
MALANHYOOH	0.1	see notes	0.
MALDALCO2H	0.1	see notes	0.
MALDALCO2H MALDALCO3H	0.1	see notes	0. 0.
MALDIAL	0.1	see notes	0. 0.
MALDIALCO3	0.1	see notes	0.
MALDIALO3 MALDIALO2	0.1		0. 0.
MALDIALO2 MALDIALOOH	0.1	see notes	0. 0.
		see notes	
MALNHYOHCO	0.1	see notes	0.
MECOACEOOH	0.1	see notes	0.
MECOACETO2	0.1	see notes	0.
BUT2OLNO3	0.1	see notes	0.
C312COPAN	0.1	see notes	0.
C4PAN5	0.1	see notes	0.
IBUTOLBNO3	0.1	see notes	0.
IC4H9NO3	0.1	see notes	0.
MACRNO3	0.1	see notes	0.
MPAN	0.1	see notes	0.
MVKNO3	0.1	see notes	0.
PIPN	0.1	see notes	0.
TC4H9NO3	0.1	see notes	0.
EPXDLPAN	0.1	see notes	0.
MALDIALPAN	0.1	see notes	0.
NBZFUO2	0.1	see notes	0.
NBZFUONE	0.1	see notes	0.
NBZFUOOH	0.1	see notes	0.
NC4DCO2H	0.1	see notes	0.
LBUT1ENO2	0.1	see notes	0.
LBUT1ENOOH	0.1	see notes	0.
	··-		2.2

Table 8: Accommodation coefficients (continued...)

KPP name	$\alpha^{\ominus}$	Reference	$\alpha$ -T-dep Referenc
LC4H9O2	0.1	see notes	0.
LC4H9OOH	0.1	see notes	0.
LHMVKABO2	0.1	see notes	0.
LHMVKABOOH	0.1	see notes	0.
LMEKO2	0.1	see notes	0.
LMEKOOH	0.1	see notes	0.
LBUT1ENNO3	0.1	see notes	0.
LC4H9NO3	0.1	see notes	0.
LMEKNO3	0.1	see notes	0.
C10DC202C40D	0.1	see notes	0.
C10DC202C400H	0.1	see notes	0.
C10DC200HC40D	0.1	see notes	0.
C10DC302C400H	0.1	see notes	0.
C1OOHC2O2C4OD	0.1	see notes	0.
C1OOHC2OOHC4OD	0.1	see notes	0.
C1OOHC3O2C4OD	0.1	see notes	0.
C4MDIAL	0.1	see notes	0.
C511O2	0.1	see notes	0.
С511ООН	0.1	see notes	0.
C512O2	0.1	see notes	0.
C512OOH	0.1	see notes	0.
C513CO	0.1	see notes	0.
C513O2	0.1	see notes	0.
C513OOH	0.1	see notes	0.
C514O2	0.1	see notes	0.
С514ООН	0.1	see notes	0.
C59O2	0.1	see notes	0.
С59ООН	0.1	see notes	0.
C5H8	0.1	see notes	0.
CHOC3COCO3	0.1	see notes	0.
CHOC3COOOH	0.1	see notes	0.
CO13C4CHO	0.1	see notes	0.
CO23C4CHO	0.1	see notes	0.
CO23C4CO3	0.1	see notes	0.
CO23C4CO3H	0.1	see notes	0.
DB10	0.1	see notes	0.
DB1O2	0.1	see notes	0.
DB100H	0.1	see notes	0.
DB2O2	0.1	see notes	0.
DB2OOH	0.1	see notes	0.
HCOC5	0.1	see notes	0.
ISOPAOH	0.1	see notes	0.
ISOPBO2	0.1	see notes	0.
ISOPBOH	$0.1 \\ 0.1$	see notes	0.
ISOPBOOH	$0.1 \\ 0.1$	see notes	0.
ISOPDO2	0.1	see notes	0. 0.
ISOPDOH	0.1		0. 0.
ISOPDOH ISOPDOOH	$0.1 \\ 0.1$	see notes see notes	0. 0.
MBO	$0.1 \\ 0.1$		0. 0.
		see notes	
MBOACO MBOCOCO	0.1	see notes	0.
MEOCOCO ME3FURAN	0.1	see notes	0.
	0.1	see notes	0.
ACCOMECHO	0.1	see notes	0.
ACCOMECO3	0.1	see notes	0.

Table 8: Accommodation coefficients (continued...)

KPP name	$\alpha^{\ominus}$	Reference	α-T-dep Reference
ACCOMECO3H	0.1	see notes	0.
C24O3CCO2H	0.1	see notes	0.
C4CO2DBCO3	0.1	see notes	0.
C4CO2DCO3H	0.1	see notes	0.
C5134CO2OH	0.1	see notes	0.
C54CO	0.1	see notes	0.
C5CO14O2	$0.1 \\ 0.1$		0.
C5CO14O2 C5CO14OH		see notes	0.
C5CO14OII C5CO14OOH	0.1	see notes	
C5DIALCO	0.1	see notes	0.
C5DIALCO C5DIALO2	0.1	see notes	0. 0.
	0.1	see notes	
C5DIALOOH	0.1	see notes	0.
C5DICARB	0.1	see notes	0.
C5DICARBO2	0.1	see notes	0.
C5DICAROOH	0.1	see notes	0.
MC3ODBCO2H	0.1	see notes	0.
MMALANHY	0.1	see notes	0.
MMALANHYO2	0.1	see notes	0.
MMALNHYOOH	0.1	see notes	0.
TLFUO2	0.1	see notes	0.
TLFUONE	0.1	see notes	0.
TLFUOOH	0.1	see notes	0.
C4MCONO3OH	0.1	see notes	0.
C514NO3	0.1	see notes	0.
C5PAN9	0.1	see notes	0.
CHOC3COPAN	0.1	see notes	0.
DB1NO3	0.1	see notes	0.
ISOPBDNO3O2	0.1	see notes	0.
ISOPBNO3	0.1	see notes	0.
ISOPDNO3	0.1	see notes	0.
NC4CHO	0.1	see notes	0.
NC4OHCO3	0.1	see notes	0.
NC4OHCO3H	0.1	see notes	0.
NC4OHCPAN	0.1	see notes	0.
NISOPO2	0.1	see notes	0.
NISOPOOH	0.1	see notes	0.
NMBOBCO	0.1	see notes	0.
ACCOMEPAN	0.1	see notes	0.
C4CO2DBPAN	0.1	see notes	0.
C5COO2NO2	0.1	see notes	0.
NC4MDCO2H	0.1	see notes	0.
NTLFUO2	0.1	see notes	0.
NTLFUOOH	0.1	see notes	0.
LC578O2	0.1	see notes	0.
LC578OOH	0.1	see notes	0.
LDISOPACO	0.1	see notes	0.
LDISOPACO2	0.1	see notes	0.
LHC4ACCHO	0.1	see notes	0.
LHC4ACCO2H	0.1	see notes	0.
LHC4ACCO3	0.1	see notes	0.
LHC4ACCO3H	0.1	see notes	0.
LIEPOX	0.1	see notes	0.
LISOPAB	0.1	see notes	0.
LISOPACO	0.1	see notes	0.
110011100	0.1	500 110105	0.

Table 8: Accommodation coefficients (continued...)

KPP name	$\alpha^{\ominus}$	Reference	$\alpha$ -T-dep Reference
LISOPACO2	0.1	see notes	0.
LISOPACOOH	0.1	see notes	0.
LISOPCD	0.1	see notes	0.
LISOPEFO	0.1	see notes	0.
LISOPEFO2	0.1	see notes	0.
LMBOABO2	0.1	see notes	0.
LMBOABOOH	0.1	see notes	0.
LME3FURANO2	0.1	see notes	0.
LZCO3C23DBCOD	0.1	see notes	0.
LZCO3HC23DBCOD	0.1	see notes	0.
LZCODC23DBCOOH	0.1	see notes	0.
LC5PAN1719	0.1	see notes	0.
LISOPACNO3	0.1	see notes	0.
LISOPACNO3O2	0.1	see notes	0.
LMBOABNO3	0.1	see notes	0.
LNISO3	0.1	see notes	0.
LNISOOH	0.1	see notes	0.
LNMBOABO2	0.1	see notes	0.
LNMBOABOOH	0.1	see notes	0.
LZCPANC23DBCOD	0.1	see notes	0.
C614CO	0.1	see notes	0.
C614O2	0.1	see notes	0.
C614OOH	0.1	see notes	0.
CO235C5CHO	0.1	see notes	0.
CO235C6O2	0.1	see notes	0.
CO235C6OOH	0.1	see notes	0.
BENZENE	0.1	see notes	0.
BZBIPERO2	0.1	see notes	0.
BZBIPEROOH	0.1	see notes	0.
BZEMUCCO	0.1	see notes	0.
BZEMUCCO2H	0.1	see notes	0.
BZEMUCCO3	0.1	see notes	0.
BZEMUCCO3H	0.1	see notes	0.
BZEMUCO2	0.1	see notes	0.
BZEMUCOOH	0.1	see notes	0.
BZEPOXMUC	0.1	see notes	0.
BZOBIPEROH	0.1	see notes	0.
C5CO2DBCO3	0.1	see notes	0.
C5CO2DCO3H	0.1	see notes	0.
C5CO2OHCO3	0.1	see notes	0.
C5COOHCO3H	0.1	see notes	0.
C6125CO	0.1	see notes	0.
C615CO2O2	0.1	see notes	0.
C615CO2OOH	0.1	see notes	0.
C6CO4DB	0.1	see notes	0.
C6H5O	0.1	see notes	0.
C6H5O2	0.1	see notes	0.
C6H5OOH	0.1	see notes	0.
CATEC1O	0.1	see notes	0.
CATEC1O2	0.1	see notes	0.
CATEC100H	0.1	see notes	0.
CATECHOL	0.1	see notes	0.
CPDKETENE	0.1	see notes	0.
PBZQCO	0.1	see notes	0.

Table 8: Accommodation coefficients (continued...)

KPP name	$\alpha^{\ominus}$	Reference	$\alpha$ -T-dep Reference
PBZQO2	0.1	see notes	0.
PBZQONE	0.1	see notes	0.
PBZQOOH	0.1	see notes	0.
PHENO2	0.1	see notes	0.
PHENOL	0.1	see notes	0.
PHENOOH	0.1	see notes	0.
C614NO3	0.1	see notes	0.
BZBIPERNO3	0.1	see notes	0.
BZEMUCNO3	0.1	see notes	0.
BZEMUCPAN	0.1	see notes	0.
C5CO2DBPAN	0.1	see notes	0.
C5CO2OHPAN	0.1		0.
DNPHEN		see notes	0.
	0.1	see notes	
DNPHENO2	0.1	see notes	0.
DNPHENOOH	0.1	see notes	0.
HOC6H4NO2	0.1	see notes	0.
NBZQO2	0.1	see notes	0.
NBZQOOH	0.1	see notes	0.
NCATECHOL	0.1	see notes	0.
NCATECO2	0.1	see notes	0.
NCATECOOH	0.1	see notes	0.
NCPDKETENE	0.1	see notes	0.
NDNPHENO2	0.1	see notes	0.
NDNPHENOOH	0.1	see notes	0.
NNCATECO2	0.1	see notes	0.
NNCATECOOH	0.1	see notes	0.
NPHEN1O	0.1	see notes	0.
NPHEN1O2	0.1	see notes	0.
NPHEN1OOH	0.1	see notes	0.
NPHENO2	0.1	see notes	0.
NPHENOOH	0.1	see notes	0.
C235C6CO3H	0.1	see notes	0.
C716O2	0.1	see notes	0.
C716OOH	0.1	see notes	0.
C721O2	0.1	see notes	0.
С721ООН	0.1	see notes	0.
C722O2	0.1	see notes	0.
С722ООН	0.1	see notes	0.
CO235C6CHO	0.1	see notes	0.
CO235C6CO3	0.1	see notes	0.
MCPDKETENE	0.1	see notes	0.
ROO6R3O			0.
	0.1	see notes	
ROO6R3O2	0.1	see notes	0.
ROO6R5O2	0.1	see notes	0.
BENZAL	0.1	see notes	0.
C6CO2OHCO3	0.1	see notes	0.
C6COOHCO3H	0.1	see notes	0.
C6H5CH2O2	0.1	see notes	0.
C6H5CH2OOH	0.1	see notes	0.
C6H5CO3	0.1	see notes	0.
C6H5CO3H	0.1	see notes	0.
C7CO4DB	0.1	see notes	0.
CRESO2	0.1	see notes	0.
CRESOL	0.1	see notes	0.

Table 8: Accommodation coefficients (continued...)

KPP name	$\alpha^{\ominus}$	Reference	$\alpha$ -T-dep Referenc
CRESOOH	0.1	see notes	0.
MCATEC10	0.1	see notes	0.
MCATEC1O2	0.1	see notes	0.
MCATEC100H	0.1	see notes	0.
MCATECHOL	0.1	see notes	0.
OXYL1O2	0.1	see notes	0.
OXYL1OOH	0.1	see notes	0.
PHCOOH	0.1	see notes	0.
PTLQCO	0.1	see notes	0.
PTLQO2	0.1	see notes	0.
PTLQONE	0.1	see notes	0.
PTLQOOH	0.1	see notes	0.
TLBIPERO2	0.1	see notes	0.
TLBIPEROOH	0.1	see notes	0.
TLEMUCCO	0.1	see notes	0.
TLEMUCCO2H	0.1	see notes	0.
TLEMUCCO3	0.1	see notes	0.
TLEMUCCO3H	0.1	see notes	0.
TLEMUCO2	0.1	see notes	0.
TLEMUCOOH	0.1	see notes	0.
TLEPOXMUC	0.1	see notes	0.
TLOBIPEROH	0.1	see notes	0.
TOL10	0.1	see notes	0.
TOLUENE	0.1	see notes	0.
C7PAN3	0.1	see notes	0.
C6CO2OHPAN	0.1	see notes	0.
C6H5CH2NO3	0.1	see notes	0.
DNCRES	0.1	see notes	0.
DNCRESO2	0.1	see notes	0.
DNCRESOOH	0.1	see notes	0.
MNCATECH	0.1		0.
MNCATECO2	0.1	see notes	0.
MNCATECOOH	0.1	see notes	0.
		see notes	
MNCPDKETENE	0.1	see notes	0.
MNNCATCOOH	0.1	see notes	0.
MNNCATECO2	0.1	see notes	0.
NCRES1O	0.1	see notes	0.
NCRES102	0.1	see notes	0.
NCRES1OOH	0.1	see notes	0.
NCRESO2	0.1	see notes	0.
NCRESOOH	0.1	see notes	0.
NDNCRESO2	0.1	see notes	0.
NDNCRESOOH	0.1	see notes	0.
NPTLQO2	0.1	see notes	0.
NPTLQOOH	0.1	see notes	0.
PBZN	0.1	see notes	0.
TLBIPERNO3	0.1	see notes	0.
TLEMUCNO3	0.1	see notes	0.
TLEMUCPAN	0.1	see notes	0.
TOL10HNO2	0.1	see notes	0.
C721CHO	0.1	see notes	0.
C721CO3	0.1	see notes	0.
C721CO3H	0.1	see notes	0.
C810O2	0.1	see notes	0.

Table 8: Accommodation coefficients (continued...)

KPP name	$\alpha^{\ominus}$	Reference	$\alpha$ -T-dep Reference
C810OOH	0.1	see notes	0.
C811O2	0.1	see notes	0.
C812O2	0.1	see notes	0.
C812OOH	0.1	see notes	0.
C813O2	0.1	see notes	0.
C813OOH	0.1	see notes	0.
C85O2	0.1	see notes	0.
C85OOH	0.1	see notes	0.
C86O2	0.1	see notes	0.
C86OOH	0.1	see notes	0.
C89O2	0.1	see notes	0.
C89OOH	0.1	see notes	0.
C8BC	0.1	see notes	0.
C8BCCO	0.1	see notes	0.
C8BCO2	0.1	see notes	0.
C8BCOOH	0.1	see notes	0.
NORPINIC	0.1	see notes	0.
EBENZ	0.1	see notes	0.
STYRENE	0.1	see notes	0.
STYRENO2	0.1	see notes	0.
STYRENOOH	0.1	see notes	0.
C721PAN	0.1	see notes	0.
C810NO3	0.1	see notes	0.
C8101003 C89NO3	0.1	see notes	0.
C8BCNO3	0.1	see notes	0.
NSTYRENO2	0.1	see notes	0.
NSTYRENOOH	0.1	see notes	0.
LXYL	0.1	see notes	0.
C811CO3	0.1	see notes	0.
C811CO3H	0.1	see notes	0.
C85CO3	0.1	see notes	0.
C85CO3H	0.1	see notes	0.
C89CO2H	0.1	see notes	0.
C89CO3	0.1	see notes	0.
C89CO3H	0.1	see notes	0.
C96O2	0.1	see notes	0.
C96OOH	0.1	see notes	0.
C97O2	0.1	see notes	0.
C97OOH	0.1	see notes	0.
C98O2	0.1	see notes	0.
C98OOH	0.1	see notes	0.
NOPINDCO	0.1	see notes	0.
NOPINDO2	0.1	see notes	0.
NOPINDOOH	0.1	see notes	0.
NOPINONE	0.1	see notes	0.
NOPINOO	0.1	see notes	0.
NORPINAL	0.1	see notes	0.
NORPINENOL	0.1	see notes	0.
PINIC	0.1	see notes	0.
C811PAN	0.1	see notes	0.
C89PAN	0.1	see notes	0.
C96NO3	0.1	see notes	0.
C9PAN2	0.1	see notes	0.
LTMB	0.1	see notes	0.

Table 8: Accommodation coefficients (continued...)

KPP name	$\alpha^{\ominus}$	Reference	$\alpha$ -T-dep Referenc
APINAOO	0.1	see notes	0.
APINBOO	0.1	see notes	0.
APINENE	0.1	see notes	0.
BPINAO2	0.1	see notes	0.
BPINAOOH	0.1	see notes	0.
BPINENE	0.1	see notes	0.
C106O2	0.1	see notes	0.
C106OOH	0.1	see notes	0.
C109CO	0.1	see notes	0.
C109O2	0.1	see notes	0.
C109OOH	0.1	see notes	0.
C96CO3	0.1	see notes	0.
CAMPHENE	0.1	see notes	0.
CARENE	0.1	see notes	0.
MENTHEN6ONE	0.1	see notes	0.
OH2MENTHEN6ONE	0.1	see notes	0.
OHMENTHEN6ONEO2	0.1	see notes	0.
PERPINONIC	0.1	see notes	0.
PINAL	0.1	see notes	0.
PINALO2	0.1	see notes	0.
PINALOOH	0.1	see notes	0.
PINENOL	0.1	see notes	0.
PINONIC	0.1	see notes	0.
RO6R1O2	0.1	see notes	0.
RO6R3O2	0.1	see notes	0.
ROO6R1O2	0.1	see notes	0.
SABINENE	0.1	see notes	0.
BPINANO3	0.1	see notes	0.
C106NO3	0.1	see notes	0.
C10PAN2	0.1	see notes	0.
PINALNO3	0.1	see notes	0.
RO6R1NO3	0.1	see notes	0.
ROO6R1NO3	0.1	see notes	0.
LAPINABNO3	0.1	see notes	0.
LAPINABO2	0.1	see notes	0.
LAPINABOOH	0.1	see notes	0.
LNAPINABO2	0.1	see notes	0.
LNAPINABOOH	0.1	see notes	0.
LNBPINABO2	0.1	see notes	0.
LNBPINABOOH	0.1	see notes	0.
LHAROM	0.1	see notes	0.
LFLUORINE	0.1	see notes	0.
CHF3	0.1	see notes	0.
CHF2CF3	0.1	see notes	0.
CH3CF3	0.1	see notes	0.
CH2F2	0.1	see notes	0.
CH3CHF2	0.1	see notes	0.
CCl4	0.1	see notes	0.
CF2Cl2	0.1	see notes	0.
CF2ClCF2Cl	0.1	see notes	0.
CF2ClCFCl2	0.1	see notes	0.
CF3CF2Cl	0.1	see notes	0.
CFCl3	0.1	see notes	0.
CH2Cl2	0.1	see notes	0.

 Table 8: Accommodation coefficients (continued...)

		×	,
KPP name	$\alpha^{\ominus}$	Reference	$\alpha$ -T-dep Reference
CH2FCF3	0.1	see notes	0.
CH3CCl3	0.1	see notes	0.
CH3CFCl2	0.1	see notes	0.
CH3Cl	0.1	see notes	0.
CHCl3	0.1	see notes	0.
CHF2Cl	0.1	see notes	0.
Cl	0.1	see notes	0.
Cl2	0.038	Hu et al. (1995)	6546.
Cl2O2	0.1	see notes	0.
ClNO2	0.1	see notes	0.
CINO3	0.108	Deiber et al. $(2004)$	0.
ClO	0.1	see notes	0.
HCl	0.074	Schweitzer et al. $(2000)$	3072.
HOCI	0.5	see notes	0.
OClO	0.1	see notes	0.
LCHLORINE	0.1	see notes	0.
Br	0.1	see notes	0.
Br2	0.038	Hu et al. (1995)	6546.
BrCl	0.038	see notes	6546.
BrNO2	0.1	see notes	0.
BrNO3	0.063	Deiber et al. $(2004)$	0.
BrO	0.1	see notes	0.
CF2ClBr	0.1	see notes	0.
CF3Br	0.1	see notes	0.
CH2Br2	0.1	see notes	0.
CH2ClBr	0.1	see notes	0.
CH3Br	0.1	see notes	0.
CHBr3	0.1	see notes	0.
CHCl2Br	0.1	see notes	0.
CHClBr2	0.1	see notes	0.
HBr	0.032	Schweitzer et al. (2000)	3940.
HOBr	0.5	Abbatt and Waschewsky (1998)	0.
LBROMINE	0.1	see notes	0.
C3H7I	0.1	see notes	0.
CH2ClI	0.1	see notes	0.
CH2I2	0.1	see notes	0.
CH3I	0.1	see notes	0.
HI	0.036	Schweitzer et al. $(2000)$	4130.
HIO3	0.01	see notes	0.
HOI	0.5	see notes	0.
I	0.1	see notes	0.
I2	0.01	see notes	2000.
I2O2	0.1	see notes	2000.
IBr	0.018	see notes	2000.
ICl	0.018	Braban et al. $(2007)$	2000.
INO2	0.1	see notes	2000.
INO3	0.1	see notes	2000.
IO	0.5	see notes	2000.
IPART	0.1	see notes	0.
OIO	0.01	see notes	0.
CH3SO2	0.1	see notes	0.
CH3SO3	0.1	see notes	0.
CH3SO3H	0.076	De Bruyn et al. (1994)	1762.
DMS	0.1	see notes	0.

Table 8: Accommodation coefficients (continued...)

KPP name	$\alpha^{\ominus}$	Reference	$\alpha$ -T-dep Reference
DMSO	0.048	De Bruyn et al. (1994)	2578.
H2SO4	0.65	Pöschl et al. (1998)	0.
OCS	0.1	see notes	0.
S	0.1	see notes	0.
SF6	0.1	see notes	0.
SH	0.1	see notes	0.
SO	0.1	see notes	0.
SO2	0.11	DeMore et al. (1997)	0.
SO3	0.1	see notes	0.
LSULFUR	0.1	see notes	0.
Hg	0.1	see notes	0.
HgO	0.1	see notes	0.
HgCl	0.1	see notes	0.
HgCl2	0.1	see notes	0.
HgBr	0.1	see notes	0.
HgBr2	0.1	see notes	0.
ClHgBr	0.1	see notes	0.
BrHgOBr	0.1	see notes	0.
ClHgOBr	0.1	see notes	0.
RGM	0.1	see notes	0.
LTERP	0.1	see notes	0.
LALK4	0.1	see notes	0.
LALK5	0.1		0. 0.
	$0.1 \\ 0.1$	see notes	0. 0.
LARO1		see notes	
LARO2	0.1	see notes	0.
LOLE1	0.1	see notes	0.
LOLE2	0.1	see notes	0.
LfPOG02	0.1	see notes	0.
LfPOG03	0.1	see notes	0.
LfPOG04	0.1	see notes	0.
LfPOG05	0.1	see notes	0.
LbbPOG02	0.1	see notes	0.
LbbPOG03	0.1	see notes	0.
LbbPOG04	0.1	see notes	0.
LfSOGsv01	0.1	see notes	0.
LfSOGsv02	0.1	see notes	0.
LbbSOGsv01	0.1	see notes	0.
LbbSOGsv02	0.1	see notes	0.
LfSOGiv01	0.1	see notes	0.
LfSOGiv02	0.1	see notes	0.
LfSOGiv03	0.1	see notes	0.
LfSOGiv04	0.1	see notes	0.
LbbSOGiv01	0.1	see notes	0.
LbbSOGiv02	0.1	see notes	0.
LbbSOGiv03	0.1	see notes	0.
LbSOGv01	0.1	see notes	0.
LbSOGv02	0.1	see notes	0.
LbSOGv03	0.1	see notes	0.
LbSOGv04	0.1	see notes	0.
LbOSOGv01	0.1	see notes	0.
LbOSOGv01 LbOSOGv02	0.1	see notes	0.
LbOSOGv02	0.1	see notes	0.
LaSOGv01	0.1	see notes	0.
LaSOGv01 LaSOGv02	0.1	see notes	0. 0.

Table 8: Accommodation coefficients (continued...)

KPP name	$\alpha^{\ominus}$	Reference	α-T-dep Reference
LaSOGv03	0.1	see notes	0.
LaSOGv04	0.1	see notes	0.
LaOSOGv01	0.1	see notes	0.
LaOSOGv02	0.1	see notes	0.
LaOSOGv03	0.1	see notes	0.
ISO2	0.1	see notes	0.
ISON	0.1	see notes	0.
ISOOH	0.1	see notes	0.
LHOC3H6O2	0.1	see notes	0.
LHOC3H6OOH	0.1	see notes	0.
MVKO2	0.1	see notes	0.
MVKOOH	0.1	see notes	0.
NACA	0.1	see notes	0.
ONE	0.1	see notes	0.
ONE	0.1	see notes	0.
C	0.1	see notes	0.
OXL			0.
OAL O2m	0.1	see notes	
O2m OHm	0.1	see notes	0.
-	0.1	see notes	0.
Hp	0.1	see notes	0.
NH4p	0.1	see notes	0.
NO2m	0.1	see notes	0.
NO3m	0.1	see notes	0.
NO4m	0.1	see notes	0.
CO3m	0.1	see notes	0.
CO3mm	0.1	see notes	0.
HCO3m	0.1	see notes	0.
HCOOm	0.1	see notes	0.
CH3COOm	0.1	see notes	0.
HOCH2CO2m	0.1	see notes	0.
OXLm	0.1	see notes	0.
OXLmm	0.1	see notes	0.
CH3COCO2Hm	0.1	see notes	0.
Clm	0.1	see notes	0.
Cl2m	0.1	see notes	0.
ClOm	0.1	see notes	0.
ClOHm	0.1	see notes	0.
Brm	0.1	see notes	0.
Br2m	0.1	see notes	0.
BrOm	0.1	see notes	0.
BrOHm	0.1	see notes	0.
BrCl2m	0.1	see notes	0.
Br2Clm	0.1	see notes	0.
Im	0.1	see notes	0.
IO2m	0.1	see notes	0.
IO3m	0.1	see notes	0.
ICl2m	0.1	see notes	0.
IBr2m	0.1	see notes	0.
IClBrm	0.1	see notes	0.
SO3m	0.1	see notes	0.
SO3mm	0.1	see notes	0.
SO4m	0.1	see notes	0.
SO4mm	0.1	see notes	0.
SO5m	0.1	see notes	0.
500m	0.1	500 10000	0.

Table 8: Accommodation coefficients (continued...)

KPP name	$lpha^{\ominus}$	Reference	$\alpha$ -T-dep Refere	nce
HSO3m	0.1	see notes	0.	
HSO4m	0.1	see notes	0.	
HSO5m	0.1	see notes	0.	
CH3SO3m	0.1	see notes	0.	
CH2OHSO3m	0.1	see notes	0.	
Nap	0.1	see notes	0.	
Kp	0.1	see notes	0.	
Mgpp	0.1	see notes	0.	
Capp	0.1	see notes	0.	
Fepp	0.1	see notes	0.	
Feppp	0.1	see notes	0.	

Table 8: Accommodation coefficients (continued...)

### Notes

### Henry's law constants

- BIG_DP is a large number that represents infinite solubility in the code.
- The temperature dependence of the Henry constants is:

$$K_{\rm H} = K_{\rm H}^{\ominus} \times \exp\left(\frac{-\Delta_{\rm soln} H}{R} \left(\frac{1}{T} - \frac{1}{T^{\ominus}}\right)\right)$$

where  $\Delta_{\text{soln}}H = \text{molar enthalpy of dissolution } [J/\text{mol}] \text{ and } R = 8.314 \text{ J}/(\text{mol K}).$ 

- HNO3: Calculated using the acidity constant from Davis and de Bruin (1964).
- CH3O2: This value was estimated by Jacob (1986).
- C2H5O2: Assumed to be the same as for CH3O2.
- HOCH2CO3H: Estimate.
- HOOCH2CO2H: Estimate.
- HBr: Calculated using the acidity constant from Lax (1969).
- **HOBr:** Twice the value of HOCl, according to Blatchley et al. (1992). Same temperature dependence as for HOCl assumed.
- IO: Assumed to be the same as for HOI.
- HOI: Lower limit.
- ICl: Calculated using thermodynamic data from Wagman et al. (1982).
- IBr: Calculated using thermodynamic data from Wagman et al. (1982).
- H2SO4: To account for the very high Henry's law coefficient of H2SO4, a very high value was chosen arbitrarily.
- **DMSO:** Lower limit cited from another reference.
- HgCl: Assumed to be the same as for HgCl2.
- HgBr: Assumed to be the same as for HgCl2.
- HgBr2: Assumed to be the same as for HgCl2.
- ClHgBr: Assumed to be the same as for HgCl2.
- BrHgOBr: Assumed to be the same as for HgCl2.
- ClHgOBr: Assumed to be the same as for HgCl2.

#### Accommodation coefficients

- If the accommodation coefficient is not known, a value of  $\alpha = 0.1$  is assumed.
- The temperature dependence of the accommodation coefficients is given by (Jayne et al., 1991):

$$\begin{aligned} \frac{\alpha}{1-\alpha} &= \exp\left(\frac{-\Delta_{\rm obs}G}{RT}\right) \\ &= \exp\left(\frac{-\Delta_{\rm obs}H}{RT} + \frac{\Delta_{\rm obs}S}{R}\right) \end{aligned}$$

where  $\Delta_{obs}G$  is the Gibbs free energy barrier of the transition state toward solution (Jayne et al., 1991), and  $\Delta_{obs}H$  and  $\Delta_{obs}S$  are the corresponding enthalpy and entropy, respectively. The equation can be rearranged to:

$$\ln\left(\frac{\alpha}{1-\alpha}\right) = \frac{-\Delta_{\rm obs}H}{R} \times \frac{1}{T} + \frac{-\Delta_{\rm obs}S}{R}$$

and further:

$$\mathrm{d}\ln\left(\frac{\alpha}{1-\alpha}\right) / \mathrm{d}\left(\frac{1}{T}\right) = \frac{-\Delta_{\mathrm{obs}}H}{R}$$

- **O2:** Estimate.
- O3: Value measured at 292 K.
- OH: Value measured at 293 K.
- $\bullet$  HO2: Value for aqueous salts at 293 K.
- NH3: Value measured at 295 K.
- NO: Value measured between 193 and 243 K.
- NO2: Value measured at 298 K.
- NO3: Value is a lower limit, measured at 273 K.
- N2O5: Value for sulfuric acid, measured between 195 and 300 K.
- HONO: Value measured between 247 and 297 K.
- HNO3: Value measured at room temperature. Abbatt and Waschewsky (1998) say  $\gamma > 0.2$ . Here  $\alpha = 0.5$  is used.
- HNO4: Value measured at 200 K for water ice.
- CH3O2: Estimate.
- CO2: Estimate.
- HCHO: Value measured between 260 and 270 K.
- PAN: Estimate.
- C2H5O2: Estimate.
- CH3CHO: Using the same estimate as in the CAPRAM 2.4 model (Ervens et al., 2003).
- HCl: Temperature dependence derived from published data at 2 different temperatures
- HOCl: Assumed to be the same as  $\alpha$ (HOBr).
- ClNO3: Value measured at 274.5 K.
- HBr: Temperature dependence derived from published data at 2 different temperatures
- HOBr: Value measured at room temperature. Abbatt and Waschewsky (1998) say  $\gamma > 0.2$ . Here  $\alpha = 0.5$  is used.
- BrNO3: Value measured at 273 K.
- **BrCl:** Assumed to be the same as  $\alpha$ (Cl2).
- I2: Estimate.
- IO: Estimate.

- **OIO:** Estimate.
- I2O2: Estimate.
- HI: Temperature dependence derived from published data at 2 different temperatures
- HOI: Assumed to be the same as  $\alpha$ (HOBr). See also Mössinger and Cox (2001) and Holmes et al. (2001).
- HIO3: Estimate.
- INO2: Estimate.
- INO3: Estimate.
- ICl: Estimate.
- **IBr:** Assumed to be the same as  $\alpha(\text{ICl})$ .
- H2SO4: Value measured at 303 K.
- Hg: Estimate.
- **HgO:** Estimate.
- HgCl2: Estimate.
- HgBr2: Estimate.
- ClHgBr: Estimate.
- BrHgOBr: Estimate.
- ClHgOBr: Estimate.

### Acid/base constants

- pinic acid: The same R_K_acid and R_K_acid2 values as for succinic acid from Haynes (2014) are used.
- norpinic acid: The same R_K_acid and R_K_acid2 values as for succinic acid from Haynes (2014) are used.
- H2SO4: From Wikipedia.

#### References

- Abbatt, J. P. D. and Waschewsky, G. C. G.: Heterogeneous interactions of HOBr, HNO₃, O₃, and NO₂ with deliquescent NaCl aerosols at room temperature, J. Phys. Chem. A, 102, 3719–3725, doi:10.1021/JP980932D, 1998.
- Abraham, M. H.: Thermodynamics of solution of homologous series of solutes in water, J. Chem. Soc. Faraday Trans. 1, 80, 153–181, doi:10.1039/F19848000153, 1984.
- Andersson, M. E., Gårdfeldt, K., Wängberg, I., and Strömberg, D.: Determination of Henry's law constant for elemental mercury, Chemosphere, 73, 587–592, doi:10.1016/J.CHEMOSPHERE.2008.05.067, 2008.
- Bartlett, W. P. and Margerum, D. W.: Temperature dependencies of the Henry's law constant and the aqueous phase dissociation constant of bromine chloride, Environ. Sci. Technol., 33, 3410–3414, doi:10.1021/ES990300K, 1999.
- Berdnikov, V. M. and Bazhin, N. M.: Oxidation-reduction potentials of certain inorganic radicals in aqueous solutions, Russ. J. Phys. Chem., 44, 395–398, 1970.
- Blatchley, III, E. R., Johnson, R. W., Alleman, J. E., and McCoy, W. F.: Effective Henry's law constants for free chlorine and free bromine, Wat. Res., 26, 99–106, doi:10.1016/0043-1354(92)90117-M, 1992.
- Bone, R., Cullis, P., and Wolfenden, R.: Solvent effects on equilibria of addition of nucleophiles to acetaldehyde and the hydrophilic character of diols, J. Am. Chem. Soc., 105, 1339–1343, doi:10.1021/ja00343a044, 1983.
- Braban, C. F., Adams, J. W., Rodriguez, D., Cox, R. A., Crowley, J. N., and Schuster, G.: Heterogeneous reactions of HOI, ICl and IBr on sea salt and sea salt proxies, Phys. Chem. Chem. Phys., 9, 3136–3148, doi:10.1039/B700829E, 2007.
- Brimblecombe, P. and Clegg, S. L.: Erratum, J. Atmos. Chem., 8, 95, doi:10.1007/BF00053818, 1989.
- Brimblecombe, P., Clegg, S. L., and Khan, I.: Thermodynamic properties of carboxylic acids relevant to their solubility in aqueous solutions, J. Aerosol Sci., 23, S901–S904, doi:10.1016/0021-8502(92)90557-C, 1992.
- Burkholder, J. B., Sander, S. P., Abbatt, J., Barker, J. R., Huie, R. E., Kolb, C. E., Kurylo, M. J., Orkin, V. L., Wilmouth, D. M., and Wine, P. H.: Chemical Kinetics and Photochemical Data for Use in Atmospheric Studies, Evaluation No. 18, JPL Publication 15-10, Jet Propulsion Laboratory, Pasadena, http://jpldataeval.jpl.nasa. gov, 2015.
- Chatfield, R. B. and Crutzen, P. J.: Are there interactions of iodine and sulfur species in marine air photochemistry?, J. Geophys. Res., 95D, 22319–22341, doi:10.1029/JD095ID13P22319, 1990.
- Davidovits, P., Hu, J. H., Worsnop, D. R., Zahniser, M. S., and Kolb, C. E.: Entry of gas molecules into liquids, Faraday Discuss., 100, 65–81, doi:10.1039/FD9950000065, 1995.
- Davis, Jr., W. and de Bruin, H. J.: New activity coefficients of 0-100 per cent aqueous nitric acid, J. Inorg. Nucl. Chem., 26, 1069–1083, doi:10.1016/0022-1902(64)80268-2, 1964.
- De Bruyn, W. J., Shorter, J. A., Davidovits, P., Worsnop, D. R., Zahniser, M. S., and Kolb, C. E.: Uptake of gas-phase sulfur species methanesulfonic acid, dimethylsulfoxide, and dimethyl sulfone by aqueous surfaces, J. Geophys. Res., 99D, 16 927–16 932, doi:10.1029/94JD00684, 1994.
- Deiber, G., George, C., Le Calvé, S., Schweitzer, F., and Mirabel, P.: Uptake study of ClONO₂ and BrONO₂ by halide containing droplets, Atmos. Chem. Phys., 4, 1291–1299, doi:10.5194/ACP-4-1291-2004, 2004.
- DeMore, W. B., Sander, S. P., Golden, D. M., Hampson, R. F., Kurylo, M. J., Howard, C. J., Ravishankara, A. R., Kolb, C. E., and Molina, M. J.: Chemical kinetics and photochemical data for use in stratospheric modeling. Evaluation number 12, JPL Publication 97-4, Jet Propulsion Laboratory, Pasadena, CA, 1997.
- Dong, H., Du, H., and Qian, X.: Theoretical prediction of pKa values for methacrylic acid oligomers using combined quantum mechanical and continuum solvation methods, J. Phys. Chem. A, 112, 12687–12694, doi: 10.1021/jp807315p, 2008.

- Ervens, B., George, C., Williams, J. E., Buxton, G. V., Salmon, G. A., Bydder, M., Wilkinson, F., Dentener, F., Mirabel, P., Wolke, R., and Herrmann, H.: CAPRAM 2.4 (MODAC mechanism): An extended and condensed tropospheric aqueous phase mechanism and its application, J. Geophys. Res., 108D, 4426, doi:10.1029/2002JD002202, 2003.
- Fried, A., Henry, B. E., Calvert, J. G., and Mozurkewich, M.: The reaction probability of N₂O₅ with sulfuric acid aerosols at stratospheric temperatures and compositions, J. Geophys. Res., 99D, 3517–3532, doi:10.1029/93JD01907, 1994.
- Goldstein, D. J.: Air and steam stripping of toxic pollutants, Tech. Rep. EPA-68-03-002, Industrial Environmental Research Laboratory, Cincinnati, OH, USA, 1982.
- Hanson, D. R., Burkholder, J. B., Howard, C. J., and Ravishankara, A. R.: Measurement of OH and HO₂ radical uptake coefficients on water and sulfuric acid surfaces, J. Phys. Chem., 96, 4979–4985, doi:10.1021/J100191A046, 1992.
- Haynes, W. M., ed.: CRC Handbook of Chemistry and Physics, 95th Edition (Internet Version 2015), Taylor and Francis Group, 2014.
- Holmes, N. S., Adams, J. W., and Crowley, J. N.: Uptake and reaction of HOI and IONO₂ on frozen and dry NaCl/NaBr surfaces and H₂SO₄, Phys. Chem. Chem. Phys., 3, 1679–1687, doi:10.1039/B100247N, 2001.
- Hu, J. H., Shi, Q., Davidovits, P., Worsnop, D. R., Zahniser, M. S., and Kolb, C. E.: Reactive uptake of Cl₂(g) and Br₂(g) by aqueous surfaces as a function of Br⁻ and I⁻ ion concentration: The effect of chemical reaction at the interface, J. Phys. Chem., 99, 8768–8776, doi:10.1021/J100021A050, 1995.
- Jacob, D. J.: Chemistry of OH in remote clouds and its role in the production of formic acid and peroxymonosulfate, J. Geophys. Res., 91D, 9807–9826, doi:10.1029/JD091ID09P09807, 1986.
- Jayne, J. T., Duan, S. X., Davidovits, P., Worsnop, D. R., Zahniser, M. S., and Kolb, C. E.: Uptake of gas-phase alcohol and organic acid molecules by water surfaces, J. Phys. Chem., 95, 6329–6336, doi:10.1021/J100169A047, 1991.
- Ji, C. and Evans, E. M.: Using an internal standard method to determine Henry's law constants, Environ. Toxicol. Chem., 26, 231–236, doi:10.1897/06-339R.1, 2007.
- Khan, I., Brimblecombe, P., and Clegg, S. L.: The Henry's law constants of pyruvic and methacrylic acids, Environ. Technol., 13, 587–593, doi:10.1080/09593339209385187, 1992.
- Khan, I., Brimblecombe, P., and Clegg, S. L.: Solubilities of pyruvic acid and the lower (C₁-C₆) carboxylic acids. Experimental determination of equilibrium vapour pressures above pure aqueous and salt solutions, J. Atmos. Chem., 22, 285–302, doi:10.1007/BF00696639, 1995.
- Lax, E.: Taschenbuch für Chemiker und Physiker, Springer Verlag, Berlin, 1969.
- Leriche, M., Voisin, D., Chaumerliac, N., Monod, A., and Aumont, B.: A model for tropospheric multiphase chemistry: application to one cloudy event during the CIME experiment, Atmos. Environ., 34, 5015–5036, doi: 10.1016/S1352-2310(00)00329-0, 2000.
- Lide, D. R., ed.: CRC Handbook of Chemistry and Physics, 88th Edition (Internet Version 2008), CRC Press/Taylor and Francis, Boca Raton, FL, 2008.
- Lind, J. A. and Kok, G. L.: Correction to "Henry's law determinations for aqueous solutions of hydrogen peroxide, methylhydroperoxide, and peroxyacetic acid" by John A. Lind and Gregory L. Kok, J. Geophys. Res., 99D, 21119, 1994.
- Magi, L., Schweitzer, F., Pallares, C., Cherif, S., Mirabel, P., and George, C.: Investigation of the uptake rate of ozone and methyl hydroperoxide by water surfaces, J. Phys. Chem. A, 101, 4943–4949, doi:10.1021/JP970646M, 1997.
- Mössinger, J. C. and Cox, R. A.: Heterogeneous reaction of HOI with sodium halide salts, J. Phys. Chem. A, 105, 5165–5177, doi:10.1021/JP0044678, 2001.

- O'Sullivan, D. W., Lee, M., Noone, B. C., and Heikes, B. G.: Henry's law constant determinations for hydrogen peroxide, methyl hydroperoxide, hydroxymethyl hydroperoxide, ethyl hydroperoxide, and peroxyacetic acid, J. Phys. Chem., 100, 3241–3247, doi:10.1021/JP951168N, 1996.
- Palmer, D. A., Ramette, R. W., and Mesmer, R. E.: The hydrolysis of iodine: Equilibria at high temperatures, J. Nucl. Mater., 130, 280–286, doi:10.1016/0022-3115(85)90317-4, 1985.
- Pandis, S. N. and Seinfeld, J. H.: Sensitivity analysis of a chemical mechanism for aqueous-phase atmospheric chemistry, J. Geophys. Res., 94D, 1105–1126, doi:10.1029/JD094ID01P01105, 1989.
- Ponche, J. L., George, C., and Mirabel, P.: Mass transfer at the air/water interface: Mass accommodation coefficients of SO₂, HNO₃, NO₂ and NH₃, J. Atmos. Chem., 16, 1–21, doi:10.1007/BF00696620, 1993.
- Pöschl, U., Canagaratna, M., Jayne, J. T., Molina, L. T., Worsnop, D. R., Kolb, C. E., and Molina, M. J.: Mass accommodation coefficient of H₂SO₄ vapor on aqueous sulfuric acid surfaces and gaseous diffusion coefficient of H₂SO₄ in N₂/H₂O, J. Phys. Chem. A, 102, 10082–10089, doi:10.1021/JP982809S, 1998.
- Régimbal, J.-M. and Mozurkewich, M.: Peroxynitric acid decay mechanisms and kinetics at low pH, J. Phys. Chem. A, 101, 8822–8829, doi:10.1021/JP971908N, 1997.
- Rosanka, S., Sander, R., Wahner, A., and Taraborrelli, D.: Oxidation of low-molecular weight organic compounds in cloud droplets: development of the JAMOC chemical mechanism in CAABA/MECCA (version 4.5.0gmdd), Geosci. Model Dev. Discuss., doi:10.5194/gmd-2020-337, 2021.
- Rudich, Y., Talukdar, R. K., Imamura, T., Fox, R. W., and Ravishankara, A. R.: Uptake of NO₃ on KI solutions: Rate coefficient for the NO₃ +  $I^-$  reaction and gas-phase diffusion coefficients for NO₃, Chem. Phys. Lett., 261, 467–473, doi:10.1016/0009-2614(96)00980-3, 1996.
- Saastad, O. W., Ellermann, T., and Nielsen, C. J.: On the adsorption of NO and NO₂ on cold H₂O/H₂SO₄ surfaces, Geophys. Res. Lett., 20, 1191–1193, doi:10.1029/93GL01621, 1993.
- Sander, R.: Compilation of Henry's law constants (version 4.0) for water as solvent, Atmos. Chem. Phys., 15, 4399– 4981, doi:10.5194/acp-15-4399-2015, 2015.
- Sander, S. P., Abbatt, J., Barker, J. R., Burkholder, J. B., Friedl, R. R., Golden, D. M., Huie, R. E., Kolb, C. E., Kurylo, M. J., Moortgat, G. K., Orkin, V. L., and Wine, P. H.: Chemical Kinetics and Photochemical Data for Use in Atmospheric Studies, Evaluation No. 17, JPL Publication 10-6, Jet Propulsion Laboratory, Pasadena, http://jpldataeval.jpl.nasa.gov, 2011.
- Saxena, P. and Hildemann, L. M.: Water-soluble organics in atmospheric particles: A critical review of the literature and application of thermodynamics to identify candidate compounds, J. Atmos. Chem., 24, 57–109, doi:10.1007/ BF00053823, 1996.
- Schwartz, S. E. and White, W. H.: Solubility equilibria of the nitrogen oxides and oxyacids in dilute aqueous solution, in: Advances in Environmental Science and Engineering, edited by Pfafflin, J. R. and Ziegler, E. N., vol. 4, pp. 1–45, Gordon and Breach Science Publishers, NY, 1981.
- Schweitzer, F., Mirabel, P., and George, C.: Uptake of hydrogen halides by water droplets, J. Phys. Chem. A, 104, 72–76, doi:10.1021/JP992621O, 2000.
- Shon, Z.-H., Kim, K.-H., Kim, M.-Y., and Lee, M.: Modeling study of reactive gaseous mercury in the urban air, Atmos. Environ., 39, 749–761, doi:10.1016/J.ATMOSENV.2004.09.071, 2005.
- Snider, J. R. and Dawson, G. A.: Tropospheric light alcohols, carbonyls, and acetonitrile: Concentrations in the southwestern United States and Henry's law data, J. Geophys. Res., 90D, 3797–3805, doi:10.1029/JD090ID02P03797, 1985.
- Takami, A., Kato, S., Shimono, A., and Koda, S.: Uptake coefficient of OH radical on aqueous surface, Chem. Phys., 231, 215–227, doi:10.1016/S0301-0104(98)00004-4, 1998.

Taraborrelli, D.: Estimated value, unpublished, 2020.

Thornton, J. and Abbatt, J. P. D.: Measurements of HO₂ uptake to aqueous aerosol: Mass accommodation coefficients and net reactive loss, J. Geophys. Res., 110D, doi:10.1029/2004JD005402, 2005.

- US EPA: Estimation Programs Interface Suite[™] for Microsoft[®] Windows, https://www.epa.gov/ tsca-screening-tools/epi-suitetm-estimation-program-interface, Washington, DC, USA, 2012.
- Wagman, D. D., Evans, W. H., Parker, V. B., Schumm, R. H., Halow, I., Bailey, S. M., Churney, K. L., and Nuttall, R. L.: The NBS tables of chemical thermodynamic properties; Selected values for inorganic and C₁ and C₂ organic substances in SI units, J. Phys. Chem. Ref. Data, 11, suppl. 2, 1982.
- Warneck, P.: The relative importance of various pathways for the oxidation of sulfur dioxide and nitrogen dioxide in sunlit continental fair weather clouds, Phys. Chem. Phys., 1, 5471–5483, doi:10.1039/A906558J, 1999.
- Watts, S. F. and Brimblecombe, P.: The Henry's law constant of dimethyl sulphoxide, Environ. Technol. Lett., 8, 483–486, doi:10.1080/09593338709384509, 1987.
- Wilhelm, E., Battino, R., and Wilcock, R. J.: Low-pressure solubility of gases in liquid water, Chem. Rev., 77, 219–262, doi:10.1021/CR60306A003, 1977.
- Worsnop, D. R., Zahniser, M. S., Kolb, C. E., Gardner, J. A., Watson, L. R., van Doren, J. M., Jayne, J. T., and Davidovits, P.: The temperature dependence of mass accommodation of SO₂ and H₂O₂ on aqueous surfaces, J. Phys. Chem., 93, 1159–1172, doi:10.1021/J100340A027, 1989.

## Bibliography

This bibliography list includes all references used within the main text of this PhD thesis. For references within each manuscript and their supplemental material, please consult their respective reference lists.

- Akagi, S. K., Yokelson, R. J., Wiedinmyer, C., Alvarado, M. J., Reid, J. S., Karl, T., Crounse, J. D., and Wennberg, P. O.: Emission factors for open and domestic biomass burning for use in atmospheric models, Atmospheric Chemistry and Physics, 11, 4039–4072, https://doi.org/10.5194/acp-11-4039-2011, 2011.
- Arey, J., Aschmann, S. M., Kwok, E. S. C., and Atkinson, R.: Alkyl Nitrate, Hydroxyalkyl Nitrate, and Hydroxycarbonyl Formation from the NO_x-Air Photooxidations of C₅-C₈ n-Alkanes, The Journal of Physical Chemistry A, 105, 1020–1027, https://doi.org/10.1021/jp003292z, 2001.
- Atkinson, R.: A structure-activity relationship for the estimation of rate constants for the gas-phase reactions of OH radicals with organic compounds, International Journal of Chemical Kinetics, 19, 799–828, https://doi.org/10.1002/kin.550190903, 1987.
- Atkinson, R., Baulch, D. L., Cox, R. A., Crowley, J. N., Hampson, R. F., Hynes, R. G., Jenkin, M. E., Rossi, M. J., Troe, J., and Subcommittee, I.: Evaluated kinetic and photochemical data for atmospheric chemistry: Volume II – gas phase reactions of organic species, Atmospheric Chemistry and Physics, 6, 3625–4055, https://doi.org/10.5194/acp-6-3625-2006, 2006.
- Barnes, I., Becker, K. H., and Zhu, T.: Near UV absorption spectra and photolysis products of difunctional organic nitrates: Possible importance as NOxreservoirs, Journal of Atmospheric Chemistry, 17, 353–373, https://doi.org/10.1007/BF00696854, 1993.
- Barnes, I., Solignac, G., Mellouki, A., and Becker, K. H.: Aspects of the Atmospheric Chemistry of Amides, ChemPhysChem, 11, 3844–3857, https://doi.org/10.1002/cphc.201000374, 2010.
- Behar, D.: Pulse radiolysis study of aqueous hydrogen cyanide and cyanide solutions, The Journal of Physical Chemistry, 78, 2660–2663, https://doi.org/10.1021/j100619a005, 1974.

- Bejan, I., Abd El Aal, Y., Barnes, I., Benter, T., Bohn, B., Wiesen, P., and Kleffmann, J.: The photolysis of ortho-nitrophenols: a new gas phase source of HONO, Phys. Chem. Chem. Phys., 8, 2028–2035, https://doi.org/10.1039/B516590C, 2006.
- Blando, J. D. and Turpin, B. J.: Secondary organic aerosol formation in cloud and fog droplets: a literature evaluation of plausibility, Atmospheric Environment, 34, 1623 1632, https://doi.org/10.1016/S1352-2310(99)00392-1, 2000.
- Bloss, C., Wagner, V., Jenkin, M. E., Volkamer, R., Bloss, W. J., Lee, J. D., Heard, D. E., Wirtz, K., Martin-Reviejo, M., Rea, G., Wenger, J. C., and Pilling, M. J.: Development of a detailed chemical mechanism (MCMv3.1) for the atmospheric oxidation of aromatic hydrocarbons, Atmospheric Chemistry and Physics, 5, 641– 664, https://doi.org/10.5194/acp-5-641-2005, 2005.
- Borduas, N., Place, B., Wentworth, G. R., Abbatt, J. P. D., and Murphy, J. G.: Solubility and reactivity of HNCO in water: insights into HNCO's fate in the atmosphere, Atmospheric Chemistry and Physics, 16, 703–714, https://doi.org/10.5194/acp-16-703-2016, 2016.
- Bott, A. and Zdunkowski, W.: Electromagnetic energy within dielectric spheres, J. Opt. Soc. Am. A, 4, 1361–1365, https://doi.org/10.1364/JOSAA.4.001361, 1987.
- Bunkan, A. J. C., Mikoviny, T., Nielsen, C. J., Wisthaler, A., and Zhu, L.: Experimental and Theoretical Study of the OH-Initiated Photo-oxidation of Formamide, The Journal of Physical Chemistry A, 120, 1222–1230, https://doi.org/10.1021/acs.jpca.6b00032, PMID: 26859252, 2016.
- Cabrera Perez, C. D.: Simple monocyclic aromatic compounds from a global scale perspective, Ph.D. thesis, University Mainz, URL https://openscience.ub. uni-mainz.de/handle/20.500.12030/880, 2017.
- Cabrera-Perez, D., Taraborrelli, D., Sander, R., and Pozzer, A.: Global atmospheric budget of simple monocyclic aromatic compounds, Atmospheric Chemistry and Physics, 16, 6931–6947, https://doi.org/10.5194/acp-16-6931-2016, 2016.
- Calvert, J., Mellouki, A., and Orlando, J.: Mechanisms of atmospheric oxidation of the oxygenates, OUP USA, 2011.
- Calvert, J. G., Derwent, R. G., Orlando, J. J., Wallington, T. J., and Tyndall, G. S.: Mechanisms of atmospheric oxidation of the alkanes, OUP USA, 2008.
- Capouet, M., Müller, J.-F., Ceulemans, K., Compernolle, S., Vereecken, L., and Peeters, J.: Modeling aerosol formation in alpha-pinene photooxidation experiments, Journal of Geophysical Research: Atmospheres, 113, https://doi.org/10.1029/2007JD008995, 2008.
- Chang, D., Lelieveld, J., Tost, H., Steil, B., Pozzer, A., and Yoon, J.: Aerosol physicochemical effects on CCN activation simulated with the

chemistry-climate model EMAC, Atmospheric Environment, 162, 127 – 140, https://doi.org/10.1016/j.atmosenv.2017.03.036, 2017.

- Chen, J., Wenger, J. C., and Venables, D. S.: Near-Ultraviolet Absorption Cross Sections of Nitrophenols and Their Potential Influence on Tropospheric Oxidation Capacity, The Journal of Physical Chemistry A, 115, 12235–12242, https://doi.org/10.1021/jp206929r, PMID: 21958133, 2011.
- Cheng, S.-B., Zhou, C.-H., Yin, H.-M., Sun, J.-L., and Han, K.-L.: OH produced from o-nitrophenol photolysis: A combined experimental and theoretical investigation, The Journal of Chemical Physics, 130, 234311, https://doi.org/10.1063/1.3152635, 2009.
- Clerbaux, C., Boynard, A., Clarisse, L., George, M., Hadji-Lazaro, J., Herbin, H., Hurtmans, D., Pommier, M., Razavi, A., Turquety, S., Wespes, C., and Coheur, P.-F.: Monitoring of atmospheric composition using the thermal infrared IASI/MetOp sounder, Atmospheric Chemistry and Physics, 9, 6041–6054, https://doi.org/10.5194/acp-9-6041-2009, 2009.
- Cooper, O. R., Parrish, D. D., Ziemke, J., Balashov, N. V., Cupeiro, M., Galbally, I. E., Gilge, S., Horowitz, L., Jensen, N. R., Lamarque, J.-F., Naik, V., Oltmans, S. J., Schwab, J., Shindell, D. T., Thompson, A. M., Thouret, V., Wang, Y., and Zbinden, R. M.: Global distribution and trends of tropospheric ozone: An observation-based review, Elementa Sci. Anthropocene, 2, 000029, https://doi.org/10.12952/journal.elementa.000029, 2014.
- Crounse, J. D., Knap, H. C., Ørnsø, K. B., Jørgensen, S., Paulot, F., Kjaergaard, H. G., and Wennberg, P. O.: Atmospheric Fate of Methacrolein. 1. Peroxy Radical Isomerization Following Addition of OH and O2, The Journal of Physical Chemistry A, 116, 5756–5762, https://doi.org/10.1021/jp211560u, PMID: 22452246, 2012.
- Crutzen, P.: A discussion of the chemistry of some minor constituents in the stratosphere and troposphere, Pure and Applied Geophysics, 106, 1385–1399, https://doi.org/10.1007/BF00881092, 1973.
- Deckert, R., Jöckel, P., Grewe, V., Gottschaldt, K.-D., and Hoor, P.: A quasi chemistry-transport model mode for EMAC, Geoscientific Model Development, 4, 195–206, https://doi.org/10.5194/gmd-4-195-2011, 2011.
- Deguillaume, L., Leriche, M., Monod, A., and Chaumerliac, N.: The role of transition metal ions on HO_x radicals in clouds: a numerical evaluation of its impact on multiphase chemistry, Atmospheric Chemistry and Physics, 4, 95–110, https://doi.org/10.5194/acp-4-95-2004, 2004.
- Dietmüller, S., Jöckel, P., Tost, H., Kunze, M., Gellhorn, C., Brinkop, S., Frömming, C., Ponater, M., Steil, B., Lauer, A., and Hendricks, J.: A new radiation infrastructure for the Modular Earth Submodel System (MESSy, based on version 2.51),

Geoscientific Model Development, 9, 2209–2222, https://doi.org/10.5194/gmd-9-2209-2016, 2016.

- Eddingsaas, N. C., VanderVelde, D. G., and Wennberg, P. O.: Kinetics and Products of the Acid-Catalyzed Ring-Opening of Atmospherically Relevant Butyl Epoxy Alcohols, The Journal of Physical Chemistry A, 114, 8106–8113, https://doi.org/10.1021/jp103907c, PMID: 20684583, 2010.
- Emmons, L. K., Walters, S., Hess, P. G., Lamarque, J.-F., Pfister, G. G., Fillmore, D., Granier, C., Guenther, A., Kinnison, D., Laepple, T., Orlando, J., Tie, X., Tyndall, G., Wiedinmyer, C., Baughcum, S. L., and Kloster, S.: Description and evaluation of the Model for Ozone and Related chemical Tracers, version 4 (MOZART-4), Geoscientific Model Development, 3, 43–67, https://doi.org/10.5194/gmd-3-43-2010, 2010.
- Epstein, S. A. and Nizkorodov, S. A.: A comparison of the chemical sinks of atmospheric organics in the gas and aqueous phase, Atmospheric Chemistry and Physics, 12, 8205–8222, https://doi.org/10.5194/acp-12-8205-2012, 2012.
- Ervens, B.: Modeling the Processing of Aerosol and Trace Gases in Clouds and Fogs, Chemical Reviews, 115, 4157–4198, https://doi.org/10.1021/cr5005887, 2015.
- Ervens, B. and Volkamer, R.: Glyoxal processing by aerosol multiphase chemistry: towards a kinetic modeling framework of secondary organic aerosol formation in aqueous particles, Atmospheric Chemistry and Physics, 10, 8219–8244, https://doi.org/10.5194/acp-10-8219-2010, 2010.
- Ervens, B., Turpin, B. J., and Weber, R. J.: Secondary organic aerosol formation in cloud droplets and aqueous particles (aqSOA): a review of laboratory, field and model studies, Atmospheric Chemistry and Physics, 11, 11069–11102, https://doi.org/10.5194/acp-11-11069-2011, 2011.
- Fowler, D., Amann, M., Anderson, R., Ashmore, M., Cox, P., Depledge, M., Derwent, D., Grennfelt, P., Hewitt, N., Hov, O., Jenkin, M., Kelly, F., Liss, P. S., Pilling, M., Pyle, J., Slingo, J., and Stevenson, D.: Ground-level ozone in the 21st century: Future trends, impacts and policy implications, vol. 15 (08), Royal Society Science Policy Report, URL https://ueaeprints.uea.ac.uk/id/eprint/25413/, 2008.
- Fowler, D., Pilegaard, K., Sutton, M., Ambus, P., Raivonen, M., Duyzer, J., Simpson, D., Fagerli, H., Fuzzi, S., Schjoerring, J., Grainer, C., Neftel, A., Isaksen, I., Laj, P., Maione, M., Monks, P., Burkhardt, J., Daemmgen, U., Neirynck, J., Personne, E., Wichink-Kruit, R., Butterbach-Bahl, K., Flechard, C., Tuovinen, J., Coyle, M., Gerosa, G., Loubet, B., Altimir, N., Gruenhage, L., Ammann, C., Cieslik, S., Paoletti, E., Mikkelsen, T., Ro-Poulsen, H., Cellier, P., Cape, J., Horvath, L., Loreto, F., Niinemets, U., Palmer, P., Rinne, J., Misztal, P., Nemitz, E., Nilsson, D., Pryor, S., Gallagher, M., Vesala, T., Skiba, U., Brueggemann, N., Zechmeister-Boltenstern, S., Williams, J., O'Dowd, C., Facchini, M., de Leeuw,

G., Flossman, A., Chaumerliac, N., and Erisman, J.: Atmospheric Composition Change: Ecosystems-Atmosphere interactions, Atmospheric Environment, 43, 5193–5267, https://doi.org/10.1016/j.atmosenv.2009.07.068, 2009.

- Franco, B., Clarisse, L., Stavrakou, T., Müller, J.-F., Van Damme, M., Whitburn, S., Hadji-Lazaro, J., Hurtmans, D., Taraborrelli, D., Clerbaux, C., and Coheur, P.-F.: A General Framework for Global Retrievals of Trace Gases From IASI: Application to Methanol, Formic Acid, and PAN, Journal of Geophysical Research: Atmospheres, 123, 13,963–13,984, https://doi.org/10.1029/2018JD029633, 2018.
- Gromov, S., Jöckel, P., Sander, R., and Brenninkmeijer, C. A. M.: A kinetic chemistry tagging technique and its application to modelling the stable isotopic composition of atmospheric trace gases, Geoscientific Model Development, 3, 337–364, https://doi.org/10.5194/gmd-3-337-2010, 2010.
- Guenther, A., Karl, T., Harley, P., Wiedinmyer, C., Palmer, P. I., and Geron, C.: Estimates of global terrestrial isoprene emissions using MEGAN (Model of Emissions of Gases and Aerosols from Nature), Atmospheric Chemistry and Physics, 6, 3181–3210, https://doi.org/10.5194/acp-6-3181-2006, 2006.
- Guenther, A. B., Jiang, X., Heald, C. L., Sakulyanontvittaya, T., Duhl, T., Emmons, L. K., and Wang, X.: The Model of Emissions of Gases and Aerosols from Nature version 2.1 (MEGAN2.1): an extended and updated framework for modeling biogenic emissions, Geoscientific Model Development, 5, 1471–1492, https://doi.org/10.5194/gmd-5-1471-2012, 2012.
- Hagemann, S. and Stacke, T.: Impact of the soil hydrology scheme on simulated soil moisture memory, Climate Dynamics, 44, 1731–1750, https://doi.org/10.1007/s00382-014-2221-6, 2015.
- Hahnenstein, I., Albert, M., Hasse, H., Kreiter, C. G., and Maurer, G.: NMR Spectroscopic and Densimetric Study of Reaction Kinetics of Formaldehyde Polymer Formation in Water, Deuterium Oxide, and Methanol, Industrial & Engineering Chemistry Research, 34, 440–450, https://doi.org/10.1021/ie00041a003, 1995.
- Heil, A., Kaiser, J. W., Van der Werf, G. R., Wooster, M. J., Schultz, M. G., and van der Gon, H. D.: Assessment of the real-time fire emissions (GFASv0) by MACC, European Centre for Medium-Range Weather Forecasts, 2010.
- Hems, R. F. and Abbatt, J. P. D.: Aqueous Phase Photo-oxidation of Brown Carbon Nitrophenols: Reaction Kinetics, Mechanism, and Evolution of Light Absorption, ACS Earth and Space Chemistry, 2, 225–234, https://doi.org/10.1021/acsearthspacechem.7b00123, 2018.
- Herrmann, H.: **Kinetics** of Aqueous Phase Relevant Reactions for Atmospheric Chemistry, Chemical Reviews. 103. 4691-4716, https://doi.org/10.1021/cr020658q, 2003.

- Herrmann, H., Schaefer, T., Tilgner, A., Styler, S. A., Weller, C., Teich, M., and Otto, T.: Tropospheric Aqueous-Phase Chemistry: Kinetics, Mechanisms, and Its Coupling to a Changing Gas Phase, Chemical Reviews, 115, 4259–4334, https://doi.org/10.1021/cr500447k, PMID: 25950643, 2015.
- Huang, G., Brook, R., Crippa, M., Janssens-Maenhout, G., Schieberle, C., Dore, C., Guizzardi, D., Muntean, M., Schaaf, E., and Friedrich, R.: Speciation of anthropogenic emissions of non-methane volatile organic compounds: a global gridded data set for 1970–2012, Atmospheric Chemistry and Physics, 17, 7683– 7701, https://doi.org/10.5194/acp-17-7683-2017, 2017.
- Hurtmans, D., Coheur, P.-F., Wespes, C., Clarisse, L., Scharf, O., Clerbaux, C., Hadji-Lazaro, J., George, M., and Turquety, S.: FORLI radiative transfer and retrieval code for IASI, Journal of Quantitative Spectroscopy and Radiative Transfer, 113, 1391 – 1408, https://doi.org/10.1016/j.jqsrt.2012.02.036, three Leaders in Spectroscopy, 2012.
- Jagiella, S. and Zabel, F.: Reaction of phenylperoxy radicals with NO2 at 298 K, Phys. Chem. Chem. Phys., 9, 5036–5051, https://doi.org/10.1039/B705193J, 2007.
- Jenkin, M. E., Saunders, S. M., and Pilling, M. J.: The tropospheric degradation of volatile organic compounds: a protocol for mechanism development, Atmospheric Environment, 31, 81 – 104, https://doi.org/10.1016/S1352-2310(96)00105-7, 1997.
- Jenkin, M. E., Shallcross, D. E., and Harvey, J. N.: Development and application of a possible mechanism for the generation of cis-pinic acid from the ozonolysis of  $\alpha$ - and  $\beta$ -pinene, Atmospheric Environment, 34, 2837 – 2850, https://doi.org/10.1016/S1352-2310(00)00087-X, 2000.
- Jenkin, M. E., Saunders, S. M., Wagner, V., and Pilling, M. J.: Protocol for the development of the Master Chemical Mechanism, MCM v3 (Part B): tropospheric degradation of aromatic volatile organic compounds, Atmospheric Chemistry and Physics, 3, 181–193, https://doi.org/10.5194/acp-3-181-2003, 2003.
- Jenkin, M. E., Young, J. C., and Rickard, A. R.: The MCM v3.3.1 degradation scheme for isoprene, Atmospheric Chemistry and Physics, 15, 11433–11459, https://doi.org/10.5194/acp-15-11433-2015, 2015.
- Jiang, X., Guenther, A., Potosnak, M., Geron, C., Seco, R., Karl, T., Kim, S., Gu, L., and Pallardy, S.: Isoprene emission response to drought and the impact on global atmospheric chemistry, Atmospheric Environment, 183, 69 – 83, https://doi.org/10.1016/j.atmosenv.2018.01.026, 2018.
- Jöckel, P., Sander, R., Kerkweg, A., Tost, H., and Lelieveld, J.: Technical Note: The Modular Earth Submodel System (MESSy) - a new approach towards Earth System Modeling, Atmospheric Chemistry and Physics, 5, 433–444, https://doi.org/10.5194/acp-5-433-2005, 2005.

- Jöckel, P., Tost, H., Pozzer, A., Brühl, C., Buchholz, J., Ganzeveld, L., Hoor, P., Kerkweg, A., Lawrence, M. G., Sander, R., Steil, B., Stiller, G., Tanarhte, M., Taraborrelli, D., van Aardenne, J., and Lelieveld, J.: The atmospheric chemistry general circulation model ECHAM5/MESSy1: consistent simulation of ozone from the surface to the mesosphere, Atmospheric Chemistry and Physics, 6, 5067–5104, https://doi.org/10.5194/acp-6-5067-2006, 2006.
- Jöckel, P., Kerkweg, A., Buchholz-Dietsch, J., Tost, H., Sander, R., and Pozzer, A.: Technical Note: Coupling of chemical processes with the Modular Earth Submodel System (MESSy) submodel TRACER, Atmospheric Chemistry and Physics, 8, 1677–1687, https://doi.org/10.5194/acp-8-1677-2008, 2008.
- Jöckel, P., Kerkweg, A., Pozzer, A., Sander, R., Tost, H., Riede, H., Baumgaertner, A., Gromov, S., and Kern, B.: Development cycle 2 of the Modular Earth Submodel System (MESSy2), Geoscientific Model Development, 3, 717– 752, https://doi.org/10.5194/gmd-3-717-2010, 2010.
- Jöckel, P., Tost, H., Pozzer, A., Kunze, M., Kirner, O., Brenninkmeijer, C. A. M., Brinkop, S., Cai, D. S., Dyroff, C., Eckstein, J., Frank, F., Garny, H., Gottschaldt, K.-D., Graf, P., Grewe, V., Kerkweg, A., Kern, B., Matthes, S., Mertens, M., Meul, S., Neumaier, M., Nützel, M., Oberländer-Hayn, S., Ruhnke, R., Runde, T., Sander, R., Scharffe, D., and Zahn, A.: Earth System Chemistry integrated Modelling (ESCiMo) with the Modular Earth Submodel System (MESSy) version 2.51, Geoscientific Model Development, 9, 1153–1200, https://doi.org/10.5194/gmd-9-1153-2016, 2016.
- Jülich Supercomputing Centre: JURECA: Modular supercomputer at Jülich Supercomputing Centre, Journal of large-scale research facilities, 4, https://doi.org/10.17815/jlsrf-4-121-1, 2018.
- Jülich Supercomputing Centre: JUWELS: Modular Tier-0/1 Supercomputer at the Jülich Supercomputing Centre, Journal of large-scale research facilities, 5, https://doi.org/10.17815/jlsrf-5-171, 2019.
- Kaiser, J. W., Heil, A., Andreae, M. O., Benedetti, A., Chubarova, N., Jones, L., Morcrette, J.-J., Razinger, M., Schultz, M. G., Suttie, M., and van der Werf, G. R.: Biomass burning emissions estimated with a global fire assimilation system based on observed fire radiative power, Biogeosciences, 9, 527–554, https://doi.org/10.5194/bg-9-527-2012, 2012.
- Kaufman, Y. J., Justice, C. O., Flynn, L. P., Kendall, J. D., Prins, E. M., Giglio, L., Ward, D. E., Menzel, W. P., and Setzer, A. W.: Potential global fire monitoring from EOS-MODIS, Journal of Geophysical Research: Atmospheres, 103, 32215– 32238, https://doi.org/10.1029/98JD01644, 1998.
- Kerkweg, A., Buchholz, J., Ganzeveld, L., Pozzer, A., Tost, H., and Jöckel, P.: Technical Note: An implementation of the dry removal processes DRY DEPosition and SEDImentation in the Modular Earth Submodel System (MESSy), Atmospheric

Chemistry and Physics, 6, 4617–4632, https://doi.org/10.5194/acp-6-4617-2006, 2006a.

- Kerkweg, A., Sander, R., Tost, H., and Jöckel, P.: Technical note: Implementation of prescribed (OFFLEM), calculated (ONLEM), and pseudo-emissions (TNUDGE) of chemical species in the Modular Earth Submodel System (MESSy), Atmospheric Chemistry and Physics, 6, 3603–3609, https://doi.org/10.5194/acp-6-3603-2006, 2006b.
- Kerkweg, A., Sander, R., Tost, H., Jöckel, P., and Lelieveld, J.: Technical Note: Simulation of detailed aerosol chemistry on the global scale using MECCA-AERO, Atmospheric Chemistry and Physics, 7, 2973–2985, https://doi.org/10.5194/acp-7-2973-2007, 2007.
- Koss, A. R., Sekimoto, K., Gilman, J. B., Selimovic, V., Coggon, M. M., Zarzana, K. J., Yuan, B., Lerner, B. M., Brown, S. S., Jimenez, J. L., Krechmer, J., Roberts, J. M., Warneke, C., Yokelson, R. J., and de Gouw, J.: Non-methane organic gas emissions from biomass burning: identification, quantification, and emission factors from PTR-ToF during the FIREX 2016 laboratory experiment, Atmospheric Chemistry and Physics, 18, 3299–3319, https://doi.org/10.5194/acp-18-3299-2018, 2018.
- Kumar, V., Chandra, B. P., and Sinha, V.: Large unexplained suite of chemically reactive compounds present in ambient air due to biomass fires, Scientific Reports, 8, 626, https://doi.org/10.1038/s41598-017-19139-3, 2018.
- Kwok, E. S. and Atkinson, R.: Estimation of hydroxyl radical reaction rate constants for gas-phase organic compounds using a structure-reactivity relationship: An update, Atmospheric Environment, 29, 1685 – 1695, https://doi.org/10.1016/1352-2310(95)00069-B, 1995.
- Landgraf, J. and Crutzen, P. J.: An Efficient Method for Online Calculations of Photolysis and Heating Rates, Journal of the Atmospheric Sciences, 55, 863–878, https://doi.org/10.1175/1520-0469(1998)055<0863:AEMFOC>2.0.CO;2, 1998.
- Leslie, M. D., Ridoli, M., Murphy, J. G., and Borduas-Dedekind, N.: Isocyanic acid (HNCO) and its fate in the atmosphere: a review, Environ. Sci.: Processes Impacts, 21, 793–808, https://doi.org/10.1039/C9EM00003H, 2019.
- Leuenberger, C., Ligocki, M. P., and Pankow, J. F.: Trace organic compounds in rain. 4. Identities, concentrations, and scavenging mechanisms for phenols in urban air and rain, Environmental Science & Technology, 19, 1053–1058, https://doi.org/10.1021/es00141a005, PMID: 22288749, 1985.
- Lin, S.-J. and Rood, R. B.: Multidimensional Flux-Form Semi-Lagrangian Transport Schemes, Monthly Weather Review, 124, 2046–2070, 1996.
- Liu, T., Mickley, L. J., Marlier, M. E., DeFries, R. S., Khan, M. F., Latif, M. T., and Karambelas, A.: Diagnosing spatial biases and uncertainties in global fire

emissions inventories: Indonesia as regional case study, Remote Sensing of Environment, 237, 111557, https://doi.org/10.1016/j.rse.2019.111557, 2020.

- Loreto, F. and Velikova, V.: Isoprene Produced by Leaves Protects the Photosynthetic Apparatus against Ozone Damage, Quenches Ozone Products, and Reduces Lipid Peroxidation of Cellular Membranes, Plant Physiology, 127, 1781–1787, https://doi.org/10.1104/pp.010497, 2001.
- Loreto, F., Mannozzi, M., Maris, C., Nascetti, P., Ferranti, F., and Pasqualini, S.: Ozone Quenching Properties of Isoprene and Its Antioxidant Role in Leaves, Plant Physiology, 126, 993–1000, https://doi.org/10.1104/pp.126.3.993, 2001.
- Madronich, S. and Calvert, J. G.: Permutation reactions of organic peroxy radicals in the troposphere, Journal of Geophysical Research: Atmospheres, 95, 5697– 5715, https://doi.org/10.1029/JD095iD05p05697, 1990.
- Mayer, B. and Madronich, S.: Actinic flux and photolysis in water droplets: Mie calculations and geometrical optics limit, Atmospheric Chemistry and Physics, 4, 2241–2250, https://doi.org/10.5194/acp-4-2241-2004, 2004.
- Mellouki, A., Wallington, T. J., and Chen, J.: Atmospheric Chemistry of Oxygenated Volatile Organic Compounds: Impacts on Air Quality and Climate, Chemical Reviews, 115, 3984–4014, https://doi.org/10.1021/cr500549n, 2015.
- Mertens, J. D., Chang, A. Y., Hanson, R. K., and Bowman, C. T.: A shock tube study of reactions of atomic oxygen with isocyanic acid, International Journal of Chemical Kinetics, 24, 279–295, https://doi.org/10.1002/kin.550240306, 1992.
- Messaadia, L., El Dib, G., Ferhati, A., and Chakir, A.: UV-visible spectra and gas-phase rate coefficients for the reaction of 2,3-pentanedione and 2,4-pentanedione with OH radicals, Chemical Physics Letters, 626, 73 79, https://doi.org/10.1016/j.cplett.2015.02.032, 2015.
- Minerath, E. C. and Elrod, M. J.: Assessing the Potential for Diol and Hydroxy Sulfate Ester Formation from the Reaction of Epoxides in Tropospheric Aerosols, Environmental Science & Technology, 43, 1386–1392, https://doi.org/10.1021/es8029076, PMID: 19350908, 2009.
- Mouchel-Vallon, C., Deguillaume, L., Monod, A., Perroux, H., Rose, C., Ghigo, G., Long, Y., Leriche, M., Aumont, B., Patryl, L., Armand, P., and Chaumerliac, N.: CLEPS 1.0: A new protocol for cloud aqueous phase oxidation of VOC mechanisms, Geoscientific Model Development, 10, 1339–1362, https://doi.org/10.5194/gmd-10-1339-2017, 2017.
- Müller, J.-F., Peeters, J., and Stavrakou, T.: Fast photolysis of carbonyl nitrates from isoprene, Atmospheric Chemistry and Physics, 14, 2497–2508, https://doi.org/10.5194/acp-14-2497-2014, 2014.

- Myhre, G., Shindell, D., Bréon, F., Collins, W., Fuglestvedt, J., Huang, J., Koch, D., Lamarque, J., Lee, D., Mendoza, B., et al.: Anthropogenic and Natural Radiative Forcing, in: Climate Change 2013 – The Physical Science Basis: Working Group I Contribution to the Fifth Assessment Report of the Intergovernmental Panel on Climate Change, p. 659–740, Cambridge University Press, https://doi.org/10.1017/CBO9781107415324.018, 2014.
- Nakanishi, H., Morita, H., and Nagakura, S.: Electronic Structures and Spectra of the Keto and Enol Forms of Acetylacetone, Bulletin of the Chemical Society of Japan, 50, 2255–2261, https://doi.org/10.1246/bcsj.50.2255, 1977.
- Nguyen, T. L., Peeters, J., and Vereecken, L.: Theoretical study of the gasphase ozonolysis of  $\beta$ -pinene (C₁₀H₁₆), Phys. Chem. Chem. Phys., 11, 5643–5656, https://doi.org/10.1039/B822984H, 2009.
- Nielsen, C. J., Herrmann, H., and Weller, C.: Atmospheric chemistry and environmental impact of the use of amines in carbon capture and storage (CCS), Chem. Soc. Rev., 41, 6684–6704, https://doi.org/10.1039/C2CS35059A, 2012.
- Novelli, A., Vereecken, L., Bohn, B., Dorn, H.-P., Gkatzelis, G. I., Hofzumahaus, A., Holland, F., Reimer, D., Rohrer, F., Rosanka, S., Taraborrelli, D., Tillmann, R., Wegener, R., Yu, Z., Kiendler-Scharr, A., Wahner, A., and Fuchs, H.: Importance of isomerization reactions for OH radical regeneration from the photo-oxidation of isoprene investigated in the atmospheric simulation chamber SAPHIR, Atmospheric Chemistry and Physics, 20, 3333–3355, https://doi.org/10.5194/acp-20-3333-2020, 2020.
- Nölscher, A., Butler, T., Auld, J., Veres, P., Muñoz, A., Taraborrelli, D., Vereecken, L., Lelieveld, J., and Williams, J.: Using total OH reactivity to assess isoprene photooxidation via measurement and model, Atmospheric Environment, 89, 453 – 463, https://doi.org/10.1016/j.atmosenv.2014.02.024, 2014.
- Orlando, J. J., Tyndall, G. S., and Paulson, S. E.: Mechanism of the OHinitiated oxidation of methacrolein, Geophysical Research Letters, 26, 2191–2194, https://doi.org/10.1029/1999GL900453, 1999.
- Pan, X., Ichoku, C., Chin, M., Bian, H., Darmenov, A., Colarco, P., Ellison, L., Kucsera, T., da Silva, A., Wang, J., Oda, T., and Cui, G.: Six global biomass burning emission datasets: intercomparison and application in one global aerosol model, Atmospheric Chemistry and Physics, 20, 969–994, https://doi.org/10.5194/acp-20-969-2020, 2020.
- Paulot, F., Crounse, J. D., Kjaergaard, H. G., Kürten, A., St. Clair, J. M., Seinfeld, J. H., and Wennberg, P. O.: Unexpected Epoxide Formation in the Gas-Phase Photooxidation of Isoprene, Science, 325, 730–733, https://doi.org/10.1126/science.1172910, 2009.

- Peeters, J., Boullart, W., Pultau, V., Vandenberk, S., and Vereecken, L.: Structure-Activity Relationship for the Addition of OH to (Poly)alkenes: Site-Specific and Total Rate Constants, The Journal of Physical Chemistry A, 111, 1618–1631, https://doi.org/10.1021/jp0669730, PMID: 17298042, 2007.
- Peeters, J., Nguyen, T. L., and Vereecken, L.: HOx radical regeneration in the oxidation of isoprene, Phys. Chem. Chem. Phys., 11, 5935–5939, https://doi.org/10.1039/B908511D, 2009.
- Peeters, J., Müller, J.-F., Stavrakou, T., and Nguyen, V. S.: Hydroxyl Radical Recycling in Isoprene Oxidation Driven by Hydrogen Bonding and Hydrogen Tunneling: The Upgraded LIM1 Mechanism, The Journal of Physical Chemistry A, 118, 8625–8643, https://doi.org/10.1021/jp5033146, PMID: 25010574, 2014.
- Pozzer, A., Jöckel, P., Sander, R., Williams, J., Ganzeveld, L., and Lelieveld, J.: Technical Note: The MESSy-submodel AIRSEA calculating the air-sea exchange of chemical species, Atmospheric Chemistry and Physics, 6, 5435–5444, https://doi.org/10.5194/acp-6-5435-2006, 2006.
- Prather, M. J., Holmes, C. D., and Hsu, J.: Reactive greenhouse gas scenarios: Systematic exploration of uncertainties and the role of atmospheric chemistry, Geophysical Research Letters, 39, https://doi.org/10.1029/2012GL051440, 2012.
- Pringle, K. J., Tost, H., Pozzer, A., Pöschl, U., and Lelieveld, J.: Global distribution of the effective aerosol hygroscopicity parameter for CCN activation, Atmospheric Chemistry and Physics, 10, 5241–5255, https://doi.org/10.5194/acp-10-5241-2010, 2010.
- Pye, H. O. T., Nenes, A., Alexander, B., Ault, A. P., Barth, M. C., Clegg, S. L., Collett Jr., J. L., Fahey, K. M., Hennigan, C. J., Herrmann, H., Kanakidou, M., Kelly, J. T., Ku, I.-T., McNeill, V. F., Riemer, N., Schaefer, T., Shi, G., Tilgner, A., Walker, J. T., Wang, T., Weber, R., Xing, J., Zaveri, R. A., and Zuend, A.: The acidity of atmospheric particles and clouds, Atmospheric Chemistry and Physics, 20, 4809–4888, https://doi.org/10.5194/acp-20-4809-2020, 2020.
- Roberts, J. M., Veres, P. R., Cochran, A. K., Warneke, C., Burling, I. R., Yokelson, R. J., Lerner, B., Gilman, J. B., Kuster, W. C., Fall, R., and de Gouw, J.: Isocyanic acid in the atmosphere and its possible link to smoke-related health effects, Proceedings of the National Academy of Sciences, 108, 8966–8971, https://doi.org/10.1073/pnas.1103352108, 2011.
- Roeckner, E., Bäuml, G., Bonaventura, L., Brokopf, R., Esch, M., Giorgetta, M., Hagemann, S., Kirchner, I., Kornblueh, L., Manzini, E., et al.: The atmospheric general circulation model ECHAM 5. PART I: Model description, Max-Planck-Institut für Meteorologie, 2003.
- Roeckner, E., Brokopf, R., Esch, M., Giorgetta, M., Hagemann, S., Kornblueh, L., Manzini, E., Schlese, U., and Schulzweida, U.: Sensitivity of Simulated Climate to

Horizontal and Vertical Resolution in the ECHAM5 Atmosphere Model, Journal of Climate, 19, 3771–3791, https://doi.org/10.1175/JCLI3824.1, 2006.

- Rosanka, S., Vu, G. H. T., Nguyen, H. M. T., Pham, T. V., Javed, U., Taraborrelli, D., and Vereecken, L.: Atmospheric chemical loss processes of isocyanic acid (HNCO): a combined theoretical kinetic and global modelling study, Atmospheric Chemistry and Physics, 20, 6671–6686, https://doi.org/10.5194/acp-20-6671-2020, 2020.
- Rosanka, S., Sander, R., Wahner, A., and Taraborrelli, D.: Oxidation of low-molecular-weight organic compounds in cloud droplets: development of the Jülich Aqueous-phase Mechanism of Organic Chemistry (JAMOC) in CAABA/MECCA (version 4.5.0), Geoscientific Model Development, 14, 4103– 4115, https://doi.org/10.5194/gmd-14-4103-2021, 2021a.
- Rosanka, S., Sander, R., Franco, B., Wespes, C., Wahner, A., and Taraborrelli, D.: Oxidation of low-molecular-weight organic compounds in cloud droplets: global impact on tropospheric oxidants, Atmospheric Chemistry and Physics, 21, 9909– 9930, https://doi.org/10.5194/acp-21-9909-2021, 2021b.
- Rosanka, S., Franco, B., Clarisse, L., Coheur, P.-F., Pozzer, A., Wahner, A., and Taraborrelli, D.: The impact of organic pollutants from Indonesian peatland fires on the tropospheric and lower stratospheric composition, Atmospheric Chemistry and Physics, 21, 11257–11288, https://doi.org/10.5194/acp-21-11257-2021, 2021c.
- Rosanka, S., Sander, R., Wahner, A., and Taraborrelli, D.: Model output from CAABA/MECCA obtained during the development of JAMOC [Data set], https://doi.org/10.26165/JUELICH-DATA/SD9F6B, 2021d.
- Sander, R.: Modeling Atmospheric Chemistry: Interactions between Gas-Phase Species and Liquid Cloud/Aerosol Particles, Surveys in Geophysics, 20, 1–31, https://doi.org/10.1023/A:1006501706704, 1999.
- Sander, R.: Compilation of Henry's law constants (version 4.0) for water as solvent, Atmospheric Chemistry and Physics, 15, 4399–4981, https://doi.org/10.5194/acp-15-4399-2015, 2015.
- Sander, R.: The community atmospheric chemistry box model CAABA/MECCA [Data set], https://doi.org/10.5281/zenodo.4707938, 2021.
- Sander, R., Jöckel, P., Kirner, O., Kunert, A. T., Landgraf, J., and Pozzer, A.: The photolysis module JVAL-14, compatible with the MESSy standard, and the JVal PreProcessor (JVPP), Geoscientific Model Development, 7, 2653–2662, https://doi.org/10.5194/gmd-7-2653-2014, 2014.
- Sander, R., Baumgaertner, A., Cabrera-Perez, D., Frank, F., Gromov, S., Grooß, J.-U., Harder, H., Huijnen, V., Jöckel, P., Karydis, V. A., Niemeyer, K. E., Pozzer, A., Riede, H., Schultz, M. G., Taraborrelli, D., and Tauer, S.: The community

atmospheric chemistry box model CAABA/MECCA-4.0, Geoscientific Model Development, 12, 1365–1385, https://doi.org/10.5194/gmd-12-1365-2019, 2019.

- Sandu, A. and Sander, R.: Technical note: Simulating chemical systems in Fortran90 and Matlab with the Kinetic PreProcessor KPP-2.1, Atmospheric Chemistry and Physics, 6, 187–195, https://doi.org/10.5194/acp-6-187-2006, 2006.
- Saunders, S. M., Jenkin, M. E., Derwent, R. G., and Pilling, M. J.: Protocol for the development of the Master Chemical Mechanism, MCM v3 (Part A): tropospheric degradation of non-aromatic volatile organic compounds, Atmospheric Chemistry and Physics, 3, 161–180, https://doi.org/10.5194/acp-3-161-2003, 2003.
- Scanza, R. A., Hamilton, D. S., Perez Garcia-Pando, C., Buck, C., Baker, A., and Mahowald, N. M.: Atmospheric processing of iron in mineral and combustion aerosols: development of an intermediate-complexity mechanism suitable for Earth system models, Atmospheric Chemistry and Physics, 18, 14175–14196, https://doi.org/10.5194/acp-18-14175-2018, 2018.
- Schummer, C., Groff, C., Al Chami, J., Jaber, F., and Millet, M.: Analysis of phenols and nitrophenols in rainwater collected simultaneously on an urban and rural site in east of France, Science of The Total Environment, 407, 5637 – 5643, https://doi.org/10.1016/j.scitotenv.2009.06.051, 2009.
- Schwartz, S. E.: Mass-Transport Considerations Pertinent to Aqueous Phase Reactions of Gases in Liquid-Water Clouds, in: Chemistry of Multiphase Atmospheric Systems, edited by Jaeschke, W., pp. 415–471, Springer Berlin Heidelberg, Berlin, Heidelberg, 1986.
- Seinfeld, J. H. and Pandis, S. N.: Atmospheric chemistry and physics: from air pollution to climate change, John Wiley & Sons, 2016.
- Sellers, Ρ. J.: reflectance, photosynthesis transpira-Canopy and 1335 - 1372,tion. International Journal of Remote Sensing, 6, https://doi.org/10.1080/01431168508948283, 1985.
- Sharkey, T. D. and Singsaas, E. L.: Why plants emit isoprene, Nature, 374, 769–769, https://doi.org/10.1038/374769a0, 1995.
- Shi, Y. and Matsunaga, T.: Temporal comparison of global inventories of CO2 emissions from biomass burning during 2002–2011 derived from remotely sensed data, Environmental Science and Pollution Research, 24, 16905–16916, https://doi.org/10.1007/s11356-017-9141-z, 2017.
- Sillman, S.: The relation between ozone, NOx and hydrocarbons in urban and polluted rural environments, Atmospheric Environment, 33, 1821 – 1845, https://doi.org/10.1016/S1352-2310(98)00345-8, 1999.

- Staehelin, J. and Hoigné, J.: Decomposition of ozone in water in the presence of organic solutes acting as promoters and inhibitors of radical chain reactions, Environmental Science & Technology, 19, 1206–1213, https://doi.org/10.1021/es00142a012, 1985.
- Staehelin, J., Buehler, R. E., and Hoigné, J.: Ozone decomposition in water studied by pulse radiolysis. 2. Hydroxyl and hydrogen tetroxide (HO4) as chain intermediates, The Journal of Physical Chemistry, 88, 5999–6004, https://doi.org/10.1021/j150668a051, 1984.
- Taraborrelli, D., Lawrence, M. G., Butler, T. M., Sander, R., and Lelieveld, J.: Mainz Isoprene Mechanism 2 (MIM2): an isoprene oxidation mechanism for regional and global atmospheric modelling, Atmospheric Chemistry and Physics, 9, 2751–2777, https://doi.org/10.5194/ACP-9-2751-2009, 2009.
- Taraborrelli, D., Lawrence, M. G., Crowley, J. N., Dillon, T. J., Gromov, S., Groß, C. B. M., Vereecken, L., and Lelieveld, J.: Hydroxyl radical buffered by isoprene oxidation over tropical forests, Nature Geoscience, 5, 190–193, https://doi.org/10.1038/ngeo1405, 2012.
- Taylor, W. D., Allston, T. D., Moscato, M. J., Fazekas, G. B., Kozlowski, R., and Takacs, G. A.: Atmospheric photodissociation lifetimes for nitromethane, methyl nitrite, and methyl nitrate, International Journal of Chemical Kinetics, 12, 231– 240, https://doi.org/10.1002/kin.550120404, 1980.
- Tilgner, A., Bräuer, P., Wolke, R., and Herrmann, H.: Modelling multiphase chemistry in deliquescent aerosols and clouds using CAPRAM3.0i, Journal of Atmospheric Chemistry, 70, 221–256, https://doi.org/10.1007/s10874-013-9267-4, 2013.
- Tost, H.: Global Modelling of Cloud, Convection and Precipitation Influences on Trace Gases and Aerosols, Ph.D. thesis, Rheinische Friedrich-Wilhelms-Universität Bonn, 2006.
- Tost, H., Jöckel, P., Kerkweg, A., Sander, R., and Lelieveld, J.: Technical note: A new comprehensive SCAVenging submodel for global atmospheric chemistry modelling, Atmospheric Chemistry and Physics, 6, 565–574, https://doi.org/10.5194/acp-6-565-2006, 2006a.
- Tost, H., Jöckel, P., and Lelieveld, J.: Influence of different convection parameterisations in a GCM, Atmospheric Chemistry and Physics, 6, 5475–5493, https://doi.org/10.5194/acp-6-5475-2006, 2006b.
- Tost, H., Jöckel, P., Kerkweg, A., Pozzer, A., Sander, R., and Lelieveld, J.: Global cloud and precipitation chemistry and wet deposition: tropospheric model simulations with ECHAM5/MESSy1, Atmospheric Chemistry and Physics, 7, 2733– 2757, https://doi.org/10.5194/acp-7-2733-2007, 2007a.

- Tost, H., Jöckel, P., and Lelieveld, J.: Lightning and convection parameterisations uncertainties in global modelling, Atmospheric Chemistry and Physics, 7, 4553– 4568, https://doi.org/10.5194/acp-7-4553-2007, 2007b.
- Tully, F. P., Perry, R. A., Thorne, L. R., and Allendorf, M. D.: Free-radical oxidation of isocyanic acid, Symposium (International) on Combustion, 22, 1101 – 1106, https://doi.org/10.1016/S0082-0784(89)80120-1, 1989.
- Vereecken, L. and Peeters, J.: A theoretical study of the OH-initiated gas-phase oxidation mechanism of  $\beta$ -pinene (C₁₀H₁₆): first generation products, Phys. Chem. Chem. Phys., 14, 3802–3815, https://doi.org/10.1039/C2CP23711C, 2012.
- Vereecken, L., Müller, J.-F., and Peeters, J.: Low-volatility poly-oxygenates in the OH-initiated atmospheric oxidation of α-pinene: impact of nontraditional peroxyl radical chemistry, Phys. Chem. Chem. Phys., 9, 5241–5248, https://doi.org/10.1039/B708023A, 2007.
- Vereecken, L., Chakravarty, H. K., Bohn, B., and Lelieveld, J.: Theoretical Study on the Formation of H- and O-Atoms, HONO, OH, NO, and NO2 from the Lowest Lying Singlet and Triplet States in Ortho-Nitrophenol Photolysis, International Journal of Chemical Kinetics, 48, 785–795, https://doi.org/10.1002/kin.21033, 2016.
- Wang, R., Balkanski, Y., Boucher, O., Bopp, L., Chappell, A., Ciais, P., Hauglustaine, D., Peñuelas, J., and Tao, S.: Sources, transport and deposition of iron in the global atmosphere, Atmospheric Chemistry and Physics, 15, 6247–6270, https://doi.org/10.5194/acp-15-6247-2015, 2015.
- Wang, Z., Nicholls, S. J., Rodriguez, E. R., Kummu, O., Hörkkö, S., Barnard, J., Reynolds, W. F., Topol, E. J., DiDonato, J. A., and Hazen, S. L.: Protein carbamylation links inflammation, smoking, uremia and atherogenesis, Nature Medicine, 13, 1176–1184, https://doi.org/10.1038/nm1637, 2007.
- Wennberg, P. O., Bates, K. H., Crounse, J. D., Dodson, L. G., McVay, R. C., Mertens, L. A., Nguyen, T. B., Praske, E., Schwantes, R. H., Smarte, M. D., St Clair, J. M., Teng, A. P., Zhang, X., and Seinfeld, J. H.: Gas-Phase Reactions of Isoprene and Its Major Oxidation Products, Chemical Reviews, 118, 3337–3390, https://doi.org/10.1021/acs.chemrev.7b00439, PMID: 29522327, 2018.
- Wesely, M.: Parameterization of surface resistances to gaseous dry deposition in regional-scale numerical models, Atmospheric Environment (1967), 23, 1293 – 1304, https://doi.org/10.1016/0004-6981(89)90153-4, 1989.
- Whitehouse, L. E., Tomlin, A. S., and Pilling, M. J.: Systematic reduction of complex tropospheric chemical mechanisms, Part I: sensitivity and time-scale analyses, Atmospheric Chemistry and Physics, 4, 2025–2056, https://doi.org/10.5194/acp-4-2025-2004, 2004a.

- Whitehouse, L. E., Tomlin, A. S., and Pilling, M. J.: Systematic reduction of complex tropospheric chemical mechanisms, Part II: Lumping using a timescale based approach, Atmospheric Chemistry and Physics, 4, 2057–2081, https://doi.org/10.5194/acp-4-2057-2004, 2004b.
- Wooldridge, M. S., Hanson, R. K., and Bowman, C. T.: A shock tube study of CO + OH → CO2 + H and HNCO + OH → products via simultaneous laser absorption measurements of OH and CO2, International Journal of Chemical Kinetics, 28, 361–372, https://doi.org/10.1002/(SICI)1097-4601(1996)28:5<361::AID-KIN5>3.0.CO;2-T, 1996.
- Young, P. J., Emmons, L. K., Roberts, J. M., Lamarque, J.-F., Wiedinmyer, C., Veres, P., and VandenBoer, T. C.: Isocyanic acid in a global chemistry transport model: Tropospheric distribution, budget, and identification of regions with potential health impacts, Journal of Geophysical Research: Atmospheres, 117, https://doi.org/10.1029/2011JD017393, 2012.
- Young, P. J., Archibald, A. T., Bowman, K. W., Lamarque, J.-F., Naik, V., Stevenson, D. S., Tilmes, S., Voulgarakis, A., Wild, O., Bergmann, D., Cameron-Smith, P., Cionni, I., Collins, W. J., Dalsøren, S. B., Doherty, R. M., Eyring, V., Faluvegi, G., Horowitz, L. W., Josse, B., Lee, Y. H., MacKenzie, I. A., Nagashima, T., Plummer, D. A., Righi, M., Rumbold, S. T., Skeie, R. B., Shindell, D. T., Strode, S. A., Sudo, K., Szopa, S., and Zeng, G.: Pre-industrial to end 21st century projections of tropospheric ozone from the Atmospheric Chemistry and Climate Model Intercomparison Project (ACCMIP), Atmospheric Chemistry and Physics, 13, 2063–2090, https://doi.org/10.5194/acp-13-2063-2013, 2013.
- Young, P. J., Naik, V., Fiore, A. M., Gaudel, A., Guo, J., Lin, M., Neu, J., Parrish, D., Rieder, H., Schnell, J., et al.: Tropospheric Ozone Assessment Report: Assessment of global-scale model performance for global and regional ozone distributions, variability, and trends, Elem Sci Anth, 6, https://doi.org/10.1525/elementa.265, 2018.
- Yu, S.: Role of organic acids (formic, acetic, pyruvic and oxalic) in the formation of cloud condensation nuclei (CCN): a review, Atmospheric Research, 53, 185 – 217, https://doi.org/10.1016/S0169-8095(00)00037-5, 2000.

# Personal acknowledgements

First of all, I would like to particularly thank Domenico Taraborrelli for his outstanding supervision in these three years. His support in pursuing my own ideas, sharing his knowledge of atmospheric chemistry, and his overview of many global modelling aspects shaped this thesis considerably.

I would like to especially thank Prof. Andreas Wahner for offering me the opportunity to pursue this work, all his support, and many fruitful discussions. I am also grateful to Prof. Susanne Crewell for her particular interest in my work, for accepting to act as referee, and for the evaluation of the results of this thesis.

I would like to thank Prof. Astrid Kiendler-Scharr for offering me the opportunity to pursue this work, her support, and for establishing the connection to Vaishali Naik. Here, I would like to kindly thank Vaishali Naik for acting as my external mentor and offering me a research stay at the NOAA Geophysical Fluid Dynamics Laboratory.

I would like to thank Anna Novelli and Luc Vereecken for including me in their research and for providing me a non-global modelling perspective on scientific problems.

I am very thankful to the co-authors of each study. In particular, I would like to thank Rolf Sander for all his support related to MECCA and Bruno Franco for providing the IASI retrievals and his assistance in the model comparisons.

A special thanks goes to Sabine Schröder for her support in handling the high performance computing facilities at the beginning of this work. Here, I would also like to thank Alina Zimmermann for all her administrative help.

A special thank goes to Prof. Volker Grewe for motivating me to continue my research career, making me aware of this opportunity, and for a fruitful side project.

Many thanks to my colleagues who supported this work, for many interesting discussions, and for proofreading this thesis. Very special thanks go to my friends for their motivation, support, and interest in this work.

Many thanks to my siblings Janis, Vivian, and Marie for always believing in me and my skills. I am deeply grateful to my parents Ingetraud and Manfred for their love, their encouragement, their endless support, and for inspiring me to pursue a career in Aerospace Engineering, which ultimately started this awesome journey.

And last, but surely not least, I am deeply grateful to Anne, who supported and motivated me wherever possible, for her understanding, and her rock-solid trust in me.

# Erklärung

Hiermit versichere ich an Eides statt, dass ich die vorliegende Dissertation selbstständig und ohne die Benutzung anderer als der angegebenen Hilfsmittel und Literatur angefertigt habe. Alle Stellen, die wörtlich oder sinngemäß aus veröffentlichten und nicht veröffentlichten Werken dem Wortlaut oder dem Sinn nach entnommen wurden, sind als solche kenntlich gemacht. Ich versichere an Eides statt, dass diese Dissertation noch keiner anderen Fakultät oder Universität zur Prüfung vorgelegen hat; dass sie - abgesehen von unten angegebenen Teilpublikationen und eingebundenen Artikeln und Manuskripten - noch nicht veröffentlicht worden ist sowie, dass ich eine Veröffentlichung der Dissertation vor Abschluss der Promotion nicht ohne Genehmigung des Promotionsausschusses vornehmen werde. Die Bestimmungen dieser Ordnung sind mir bekannt. Darüber hinaus erkläre ich hiermit, dass ich die Ordnung zur Sicherung guter wissenschaftlicher Praxis und zum Umgang mit wissenschaftlichem Fehlverhalten der Universität zu Köln gelesen und sie bei der Durchführung der Dissertation zugrundeliegenden Arbeiten und der schriftlich verfassten Dissertation beachtet habe und verpflichte mich hiermit, die dort genannten Vorgaben bei allen wissenschaftlichen Tätigkeiten zu beachten und umzusetzen. Ich versichere, dass die eingereichte elektronische Fassung der eingereichten Druckfassung vollständig entspricht.

### Teilpublikationen:

- Novelli, A., Vereecken, L., Bohn, B., Dorn, H.-P., Gkatzelis, G. I., Hofzumahaus, A., Holland, F., Reimer, D., Rohrer, F., Rosanka, S., Taraborrelli, D., Tillmann, R., Wegener, R., Yu, Z., Kiendler-Scharr, A., Wahner, A., and Fuchs, H.: Importance of isomerization reactions for OH radical regeneration from the photo-oxidation of isoprene investigated in the atmospheric simulation chamber SAPHIR, Atmospheric Chemistry and Physics, 20, 3333–3355, https://doi.org/10.5194/acp-20-3333-2020, 2020.
- Rosanka, S., Vu, G. H. T., Nguyen, H. M. T., Pham, T. V., Javed, U., Taraborrelli, D., and Vereecken, L.: Atmospheric chemical loss processes of isocyanic acid (HNCO): a combined theoretical kinetic and global modelling study, Atmospheric Chemistry and Physics, 20, 6671–6686, https://doi.org/10.5194/acp-20-6671-2020, 2020.
- Rosanka, S., Sander, R., Wahner, A., and Taraborrelli, D.: Oxidation of low-molecularweight organic compounds in cloud droplets: development of the Jülich Aqueous-phase Mechanism of Organic Chemistry (JAMOC) in CAABA/MECCA (version 4.5.0), Geoscientific Model Development, 14, 4103–4115, https://doi.org/10.5194/gmd-14-4103-2021, 2021a.

- Rosanka, S., Sander, R., Franco, B., Wespes, C., Wahner, A., and Taraborrelli, D.: Oxidation of low-molecular-weight organic compounds in cloud droplets: global impact on tropospheric oxidants, Atmospheric Chemistry and Physics, 21, 9909–9930, https://doi.org/10.5194/acp-21-9909-2021, 2021b.
- Rosanka, S., Franco, B., Clarisse, L., Coheur, P.-F., Pozzer, A., Wahner, A., and Taraborrelli, D.: The impact of organic pollutants from Indonesian peatland fires on the tropospheric and lower stratospheric composition, Atmospheric Chemistry and Physics, 21, 11 257–11 288, https://doi.org/10.5194/acp-21-11257-2021, 2021c.

### Weitere Publikationen:

- Franco, B., Blumenstock, T., Cho, C., Clarisse, L., Clerbaux, C., Coheur, P.-F., De Mazière, M., De Smedt, I., Dorn, H.-P., Emmerichs, T., Fuchs, H., Gkatzelis, G., Griffith, D. W. T., Gromov, S., Hannigan, J. W., Hase, F., Hohaus, T., Jones, N., Kerkweg, A., Kiendler-Scharr, A., Lutsch, E., Mahieu, E., Novelli, A., Ortega, I., Paton-Walsh, C., Pommier, M., Pozzer, A., Reimer, D., Rosanka, S., Sander, R., Schneider, M., Strong, K., Tillmann, R., Van Roozendael, M., Vereecken, L., Vigouroux, C., Wahner, A., and Taraborrelli, D.: Ubiquitous atmospheric production of organic acids mediated by cloud droplets, Nature, 593, 233–237, https://doi.org/10.1038/s41586-021-03462-x, 2021.
- Frömming, C., Grewe, V., Brinkop, S., Jöckel, P., Haslerud, A. S., Rosanka, S., van Manen, J., and Matthes, S.: Influence of weather situation on non-CO₂ aviation climate effects: the REACT4C climate change functions, Atmospheric Chemistry and Physics, 21, 9151–9172, https://doi.org/10.5194/acp-21-9151-2021, 2021.
- Rosanka, S., Frömming, C., and Grewe, V.: The impact of weather patterns and related transport processes on aviation's contribution to ozone and methane concentrations from NO_x emissions, Atmospheric Chemistry and Physics, 20, 12347–12361, https://doi.org/10.5194/acp-20-12347-2020, 2020.

Datum, Simon Henrik Rosanka