

# Journal of Indian Association for Environmental Management



Journal homepage: www.http://op.niscair.res.in/index/php/JIAEM/index

# Enhancement of Pool Boiling Performance using SWCNT based Nanofluids: A Sustainable Method for the Wastewater Heat Recovery

Parag Thakur, Shriram Sonawane\*, Sparsh Bhaisare, Nilesh Pandey

\*Department of Chemical Engineering, Visvesvaraya National Institute of Technology, Nagpur-440010 (INDIA)

\*Author for Correspondence

Dr. Shriram S. Sonawane, Asst. Professor, Department of Chemical Engineering, Visvesvaraya National Institute of Technology, Nagpur-440010 (INDIA)

E-mail: shriramsonawane@gmail.com, sssonawane@che.vnit.ac.in

Submitted: March 04, 2021 Revised: November 01, 2021 Accepted: November 03, 2021

*Abstract:* Heat extraction from wastewater is an important and challenging task in the industry. Performance of the heat extraction decreases mainly due to the boiling crisis. Researchers are using nanofluids as a better alternative for conventional base fluids. Nanofluids exhibit better performance due to higher thermo-physical properties. Thus, in this study, we used single-walled carbon nanotubes (SWCNT) for the boiling operation. In the experimentations, we used two types of heater surfaces; the first is bare heater surface, and the other is the SWCNT deposited heater surface. Then we compared the performance of both heater surfaces. The critical heat flux (CHF) value observed in the case of nanoparticle deposited surface is 2.14 MW/m<sup>2</sup> and the CHF value observed in bare heater surface is 2.26 MW/m<sup>2</sup>. This observed increment in nanoparticle deposited surface promotes the smaller size of the bubbles at a rapid rate and reduction in bubble size occurs because of the increased surface roughness. The heat-transfer coefficient is also 5 % more in the nanoparticle deposited surfaces than the bare heater surface.

Keywords: Waste heat recovery, SWCNT, Critical heat flux, Nanofluids, Nanoparticle deposition.

# Nomenclature and Abbreviations:

# I. INTRODUCTION

Heat loss with wastewater is an important challenge for the wastewater industry. This heat is generally recovered by using heat recovery boilers. Pool Boiling is a physical phenomenon that is associated with the change in phase from liquid to vapor. [1-8] During this phenomenon the buoyancy effect of the vapor produced due to the concentration difference brings the boiling effect into action. During boiling vapors are produced from the liquid in the form of 'nucleate' bubbles. Boiling heat transfer is one of the most important processes involved in industries. A lot of liquids also undergo boiling while cooling of other exothermal processes. The liquids which are used to absorb heat evolved from other processes are regarded as coolants. [9-18] Coolants are generally expected to have high thermal conductivity and rate of heat flux while maintaining low-cost and chemical neutrality to surface materials since their application in cooling processes. Sometimes during cooling application, a vapors blanket forms around the heating surface resulting in localized heating, which causes the meltdown of the heated surface [19-34] and hence damage to equipment and/or serious safety hazards. The point at which this phenomenon occurs is termed critical heat flux (CHF). [35-52]

Nanofluids have been observed to enhance the CHF point of the fluids which results in the prevention of the heated surface meltdown. [53-62] Nanofluids have been used for heat transfer applications since they have superior heat transfer qualities to their conventional counterparts. Several studies have been undertaken to observe different characteristics of nanofluids under different circumstances, such as different particle sizes, different volume concentrations, different types of base fluids, different types of nanoparticles, etc. and a lot of different mechanisms have been contemplated for the enhancement of their heat transfer characteristics such as surface wettability, wick ability, surface roughness, Brownian motion, etc. [63-74] In such a study Kumar et al. [75-78] used three different types of nanofluids, namely Al2O3, Fe2O3 & CuO at different volume concentrations and found their CHF enhancements to be 130, 122 & 51% at 0.03, 0.05 & 0.05% vol. % respectively. They attributed the higher enhancement in the case of alumina nanofluids at a smaller volume concentration due to the smaller particle size of alumina nanoparticles which might be a cause of the prevention of agglomeration of nanoparticles. In a different study Song et al. [79-86] used two different test sections of two different sizes both being made of stainless steel then submerged the test sections consecutively inside the nanofluid pool with electrodes attached to them to find out the CHF of the nanofluids. They used SiC nanofluid with particle volume concentrations of 0.0001, 0.001 & 0.01 % and found out the enhancements to be 39.6%, 36% & 53.5% and 36.2%, 0%& 105% for 1 by 5 and 5 by 5 test sections respectively. They regarded the enhancement due to the deposition of nanoparticles on the test surface and confirmed it by imaging the test sections under SEM. For 0.001% volume concentration in 5 by 5 test section cases, the CHF enhancement effect due to nanoparticle deposition was

compensated by wettability change to hydrophobicity and hence the drop in CHF enhancement was seen.

#### **II. MATERIALS AND METHODS**

#### **Experimental Work**

We used sodium oleate as a surfactant for the stability of the nanofluid. Sodium oleate is comparatively cheaper than the other surfactant available, and it is good on a broad temperature range. Enhancement in the critical heat flux is explained by using the bubble dynamics data. Bubbles are captured by using the high-speed resolution camera. The diameter and other parameters are calculated by using the ImageJ software. These bubble dynamics data are useful to explain the enhancement in the critical heat flux and heat transfer co-efficient.

# Preparation of the nanofluids and deposition of the nanoparticles on the heater surface

Firstly, SWCNT is taken in a suitable amount and added to the water. This mixture is sonicated for 2 hours by using the Probe type sonicator. Sonicator used to remove the surface charges of the SWCNT nanoparticles. Due to the removal of the surface charges, the stability of nanofluid increases. A significant amount of sodium oleate is added to nullify the remaining surface charges. In each experimentation, a surfactant of 25 wt % of SWCNT quantity is added. The concentration of SWCNT is varied from 0.001 to 0.01 vol% for each experimentation. Nanoparticles above this concentration start to agglomerate and thus, the performance of nanofluid decreases.[27-29] The stability of SWCNT is checked by dynamic light scattering equipment (Zeta-Sizer Make: Malvern Panalytical) and results are tabulated in Table 1. These nanofluids are allowed to deposit the nanoparticles on the heater surface by performing the experimentation at the saturation temperature of 5°C and volume concentration of 0.005 vol%.

# **Experimental Setup**

A schematic representation of the critical heat flux apparatus is given in Figure 1A and real-time photograph of the apparatus is shown in figure 1B. Glass chamber is used to run the experiment. In the glass chamber, approximately 5 liters of nanofluid is collected and two electrodes are used to short the nichrome wire. This short ire can also be called a test material or heater material. Nanofluid is preheated before running the boiling experiment. The temperature of the nanofluid is kelp  $10-20^{\circ}$ C less than the saturation temperature. After this, boiling experimentation starts. The secondary heater is allowed to heat the nanofluids. The heat flux of the nanofluid is regulated by using the dimmerstat. Thermocouples are added to monitor the temperature throughout the experimentation. 6 cm long and 0.27 mm diameter NiCr wire (32 AWG) is used as a secondary heater. All the experimentations are conducted at the atmospheric conditions.

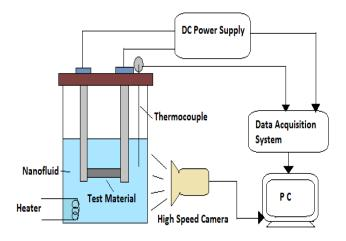




Figure 1: CHF measuring Instrument (A)Schematic diagram of instrument set-up; (B) Real-time image of the instrument



Figure 2: Real-time images of bubble formation

### Measurement of Critical Heat Flux

First of all, nanofluid is added to the glass chamber. Then it is allowed to heat up to 10-20 °C less than the saturation temperature. Then heating by the pre-heater is stopped and nichrome wire is allowed to heat. Heat flux is regulated by using the dimmerstat. The critical heat flux value can be noted as a sudden drop in the current after increasing the voltage or the breaking of the nichrome wire due to the bubble cloud near the heater surface. Then, the critical heat flux value can be calculated by using equation (1). [30].

Zuber's co-relation is also useful for the theoretical critical heat flux calculation. This equation is primarily valid for low-pressure liquids. Zuber's equation is represented by equation (2). [31-33]

$$q_{CHF} = C \mathbf{h}_{fg} \rho_v \left( \frac{\sigma g(\rho_l - \rho_v)}{\rho_v^2} \right)^{0.25} \qquad \dots \dots \dots (2)$$

 $\rho v$ ,  $\rho r$  are the respective densities of vapor and liquid (kg/m<sup>3</sup>) and the value of the constant C is  $\pi/24$ .

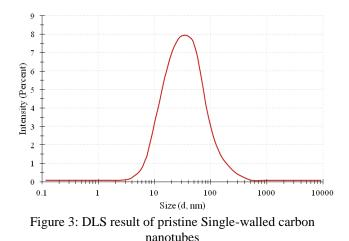
The heat transfer coefficient (HTC) can be calculated using equation 3:

$$h = \frac{Q}{A(T_w - T_b)} \tag{3}$$

**Characterization and Data Reduction** 

# Characteristics of SW-CNT

SWCNT is purchased from sigma Aldrich for the synthesis of the nanofluids and used without further modification. Water is taken as a base fluid. Figure 3 shows the DLS results of the pristine SWCNTs, from this result we can conclude that the size of the SWCNT is 39.41 nm.



# Thermo-physical properties of the nanofluids

Thermo-physical properties are mainly influenced by the stability of nanofluids.[34-36] Stability of nanofluids can be measured by the zeta potential value of the nanofluids. The dynamic light scattering technique is mainly used to measure the zeta potential value. Nanofluids with the zeta potential value in the range of +30 mV and -30mV are considered less stable nanofluids. Nanofluids with value other than these values are considered stable nanofluids.[37-39] Zeta potential values of the nanofluids are tabulated in Table 2. The stability of the nanofluids is best at the value of 0.005 vol% of the SWCNT. Then further addition of nanoparticle concentration decreases the stability of nanofluids. This is the decrease in the stability of nanofluids can be justified by the agglomeration of the nanoparticles at the higher concentration.

 TABLE 2

 Zeta potential of the nanofluids concerning the nanoparticle concentrations

The concentration of SWCNT (Vol%)	Zeta Potential value (mV)
0.001	+31.07
0.003	+33.08
0.005	+35.52
0.007	+32.14
0.01	+31.47

Thermo-physical properties are useful for heat transfer enhancement. Temperature and concentration of nanoparticles are the main factors for the thermophysical properties. Specific heat and thermal conductivity are considered thermal properties. Density and viscosity are considered physical properties. KD2 pro thermal properties analyzer is used to measure the thermal conductivity of the nanofluids. (MAKE: Decagon Devices Inc, USA) density is measured by the electronic weighing machine. Viscosity is measured by the Capillary viscometer and a differential scanning calorimeter is used to measure the specific heat of the nanofluids. Equation (4) is used to calculate the theoretical value of density. [40]

$$\rho_{nf} = \rho_{np} \Phi_{np} + \rho_{bf} (1 - \Phi_{np}) \qquad \dots (4)$$

Equation (5) is used to calculate the specific heat [41]

$$C_{pnf} = \frac{C_{p,np}\rho_{np}\Phi_{np} + \rho_{bf}C_{bf}(1-\Phi_{np})}{\rho_{nf}} \dots (5)$$

Equation (6) is used to calculate the thermal conductivity of the nanofluids. [42]

$$k_{nf} = \frac{[(k]_{np}\phi_{np}) + 2k_{bf} + 2(k_{np}\phi_{np} - k_{bf}\phi)}{[(k]_{np}\phi_{np}) + 2k_{bf} - (k_{np}\phi_{np} - k_{bf}\phi)}k_{bf} \dots (6)$$

Equation (7) is used to calculate the viscosity of the nanofluids [43]

$$\mu_{nf} = \frac{\mu_{bf}}{1 - 34.87 \left(\frac{d_{np}}{d_{bf}}\right)^{-0.2} \phi^{1.02}} \quad when \ \Phi \le 10 \ \%$$
.....(7)

 $d_{bf}$  is calculated by the equation (8)

$$d_{bf} = 0.1 + \left(\frac{6M}{\pi N \rho_{bf}}\right)^{0.33}$$
 .....(8)

Calculated and experimentally determined thermo-physical properties are compared in figure 4. *Uncertainty analysis* 

# Analysis of uncertainty during the experimentation is important for a better understanding of the performance of the system. Uncertainty in output results arises due to the experimental and calculation errors. Key parameters contributing to the uncertainty during the calculation and experimentation are tabulated in Table 3. The most useful method for error calculation is the root mean square method.

The root mean square method is represented by equation 10. [44-46]

$$\Delta R = \left[ \left( \frac{\partial R}{\partial x_1} \Delta x_1 \right)^2 + \left( \frac{\partial R}{\partial x_2} \Delta x_2 \right)^2 + \dots + \left( \frac{\partial R}{\partial x_n} \Delta x_n \right)^2 \right]^{1/2} \dots (10)$$

 $x_1$  and  $x_2$  are the respective parameters contributing to the error.

For example, Equation (5) can be used to calculate the heat transfer rate.

$$\partial Q = \left[ \left( \frac{\partial Q}{\partial m} \Delta m \right)^2 + \left( \frac{\partial R}{\partial C_p} \Delta C_p \right)^2 + \left( \frac{\partial Q}{\partial Tout} \Delta Tout \right)^2 + \left( \frac{\partial R}{\partial Tin} \Delta Tin \right)^2 \right]^{1/2} \dots (11)$$

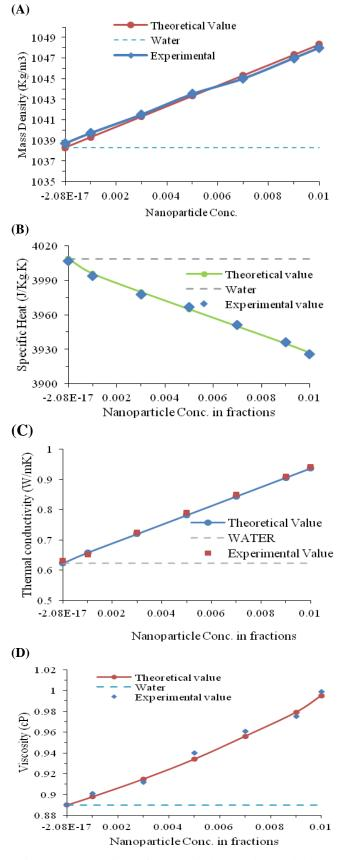


Figure 4: Comparison of Theoretical and Calculated thermophysical properties of nanofluids (A) density (B)Specific heat (C) Thermal Conductivity (D) Viscosity

 TABLE 3

 Uncertainty analysis of the parameters and instruments

Parameter	Uncertainty
Heater Temperature	±0.1
Voltmeter	±0.5
Bubble diameter	$\pm 5.0$
Ammeter	±0.5
Temperature sensor	±0.5
Critical heat flux	±0.5
Boiling Heat Transfer Co-efficient	±0.5
Wait, growth and recycle time	±2.5
Bubble departure frequency	±2.5

# **III. RESULTS AND DISCUSSION**

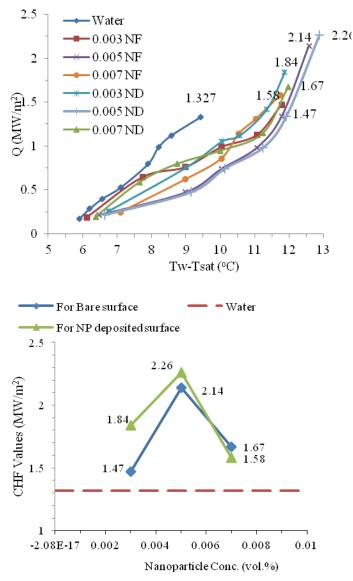
# Comparison of pool boiling performance for SWCNT-water nanofluid on a bare heater surface and SWCNT deposited surface

Performance of the pool boiling curves for the SWCNT-water nanofluids on the bare heater surface and SWCNT deposited surface is represented in Figure 4 A. Critical heat flux value comparison of both systems is represented in figure 4 B. various co-relations like zubers co-relation are used to calculate the critical heat flux of nanofluids.

In the experimentation, we found that the critical flux value for the water as a working fluid is 1.327 MWm<sup>-2</sup>. While from the zubers co-relation, the calculated value of critical heat flux is 1.36. This uncertainty in the value is due to the experimental and calculation errors. The values are compared for the nanoparticle concentration of the 0.003 vol%, 0.005vol% and 0.007 vol%. The best results obtained for the bare heater surface are at 0.005vol% of the nanoparticle concentration. Critical heat flux enhancement is recorded at the 2.14 MWm<sup>-2</sup> while; in the case of the nanoparticle deposited surface, critical heat flux enhancement is 2.26 MWm<sup>-2</sup>. The critical heat flux value starts to decrease after this, because of the accumulation of nanoparticles. From the comparison of both surfaces, it is clear that the deposition of the nanoparticles on the surface allows the roughness on the heater surface. This roughness decreases the contact angle and thus, leads to an increase in the surface wettability.

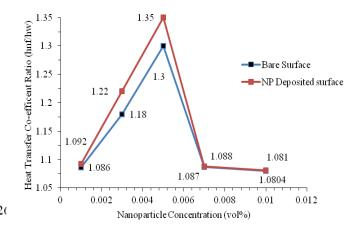
The boiling heat transfer of the nanofluids is greatly dependent on the bubble dynamics of the vapors leaving the heater surface. The fluid in immediate contact with the heater surface receives the energy and this allows the formation of the bubbles. This bubble separates from the heater surface and transfers the energy to the bulk of the working fluid. This transfer of energy occurs after the collapse of the bubble. The continuous collapse of the bubbles allows for more heat transfer co-efficient. [47-49]

Figure 5 illustrates the change of the heat transfer coefficient over the different nanoparticles concentration for both the cases of the heater. This constant is also called Newton's cooling law constant. The deposition of the nanoparticle is the main reason for the enhancement of critical heat flux. Deposited nanoparticles are the reason behind the increment of the critical heat flux. These deposited nanoparticles have better thermo-physical properties than the working fluid. This helps in the increment of the heat transfer coefficient. From figure 5, it is clear that the nanoparticle deposited surface exhibits a better performance of the boiling than the bare heating surface. Comparatively, 5% more enhancements in the heat transfer coefficient are observed in the nanoparticle deposited surface than the bare heater surface at the 0.005 vol% of nanoparticle concentration.



**Figure 5:** (A) Boiling curve for MW-CNT -water Nanofluid for the bare heating surface and nanoparticle deposited surface (B) CHF data for MW-CNT -water Nanofluid for the bare heating surface and nanoparticle deposited surface

Comparison of the Boiling Heat transfer coefficient (HTC) for the nanoparticles deposited surface and bare heating surface

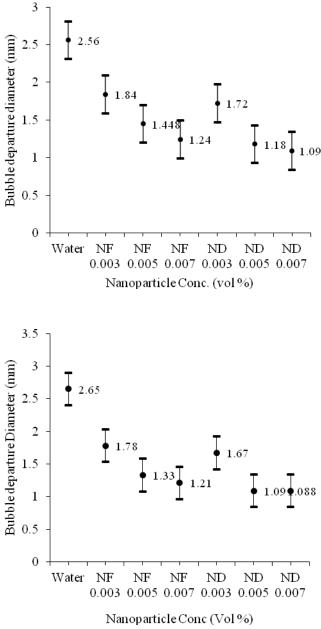


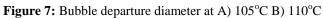
**Figure 6:** Boiling heat transfer Co-efficient of the SWCNT/water-based nanofluids at the various nanoparticles concentrations

#### Comparative bubble dynamics

A high-resolution camera is used to capture the image of the bubbles leaving from the heating surface. ImageJ software is used to calculate the bubble diameter. These bubble dynamics are the main reason for the increase in the critical heat flux value. Each experimentation is repeated 6 times and values are averaged for all the experiments. In this experimentation, we have calculated the bubble diameter, bubble growth time, bubble wait time and bubble departure frequency. Bubble diameter is studied by using the ImageJ software. [50-51]

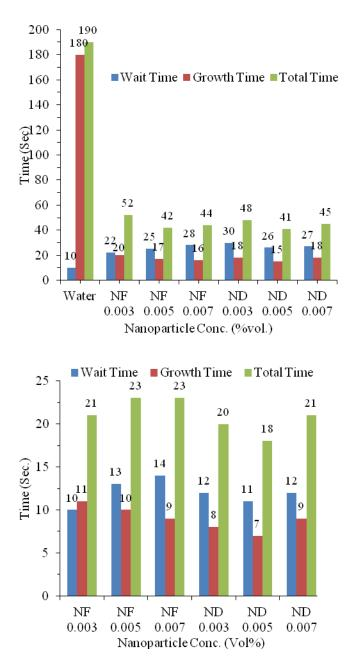
**Bubble departure diameter:** Figure 6 represents the comparison of the bubble departure diameter for the two superheat temperature values of 5 °C and 10 °C. An increase in the nanoparticle concentration in nanofluids decreases the bubble diameter. Because an increase in the nanoparticle concentration leads to an increase in surface roughness. Increased surface roughness decreases the bubble diameter. From these results, it is clear that the porous layer of the deposited nanoparticle is responsible for the increase in the critical heat flux value and this improves the boiling efficiency. Comparatively, the nanoparticle deposited surface generates the smaller size of the bubbles than the bare heater surface. this leads to the better boiling performance of the nanoparticle deposited surface.





Wait period, growth period and cycle times: Time consumed during the growth of the bubble from the heating surface is called a growth period and time consumed to start the new bubble to grow after the dissipation of the previous bubble is called a wait period. The summation of both the terms is referred to as a cycle time of the bubble. Figure 7 represents the comparative values of the wait period, bubble growth period and the cycle time of the bubble for both the heating surfaces. This figure represents the bubble dynamics at the superheat temperature of 5  $^{\circ}$ C and 10 $^{\circ}$ C. The growth of the bubble is the dominating parameter in the bubble cycle of the water. But, for nanofluids, bubble growth increases very drastically and simultaneously bubble size also decreases. Nano-channels generated due to the nanoparticles deposition are important parameters of the study. These nano-channels reduce the wait time. Due to a decrease in the wait time.

bubble formation is done rapidly and relatively smaller bubbles start to dissipate in the liquid bulk. Growth period less in the case of the nanoparticle deposited surface at the higher saturation temperature. This, fast dissipation of the bubbles enhances the heat transfer rates.



**Figure 8:** wait time, Growth time and Total time of bubble cycle at A) 105 °C B) 110 °C

**Bubble departure frequency** (*f*): Equation (12) is useful to calculate the bubble departure frequency. This parameter is useful to give the dissipation rate of the bubbles from the heater surface. Bubble departure frequency is the rate at which the bubble cycle completes per unit time.

$$f = \frac{1}{t_w + t_g} \tag{12}$$

Figure 9 illustrates the bubble frequency for both the surfaces at various nanoparticle concentrations. at  $105^{\circ}$ C and  $110^{\circ}$ C. From figure 8, it is evident that the bubble departure frequency increases with the deposition of the nanoparticles. These deposited nanoparticles allow the formation of the nano-channels on the heater surface. Thus, the smaller size of the bubbles is formed. This deposition also makes sure to limit the growth period of the bubbles. due to an increase in the saturation temperature, the bubble departure frequency also increases.

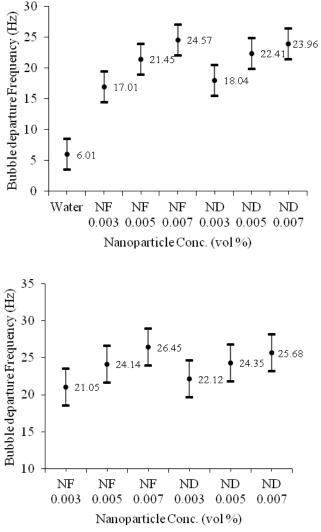


Figure 9: Bubble departure frequency at A) 105 °C B) 110 °C

#### **IV. CONCLUSION**

In this paper, we have compared the performance of the bare heater surface, and nanoparticle deposited surface in the pool boiling operation. Pool boiling is important for the energy sustainability of the wastewater heat recovery and incinerator heat recovery process. In this paper, we observed that the increase in the nanoparticle concentration results in the increase of critical heat flux. We also observed that, the nanoparticles deposited surface has a better performance compared to the bare heater surface. This is due to the deposition of the nanoparticles on the heater surface and deposited nanoparticles create nano-channels on the heater surface. These nano-channels promote the surface roughness and thus, the contact angle is also decreased. This decreased contact angle allows dissipating the bubbles rapidly; this results in a higher boiling performance. The critical heat flux observed in the case of the bare heater surface is 2.14 MW/m<sup>2</sup> and in the case of the nanoparticle deposited surface, the critical heat flux is 2.26 MW/m<sup>2</sup>. The heat-transfer coefficient is also 5 % more in the nanoparticle deposited surfaces than the bare heater surface.

# V. ACKNOWLEDGMENT

Funding for the project is provided by the Science and Engineering Research Board, Science and Technology department, Government of India. (SERB, DST), (Project No. EEQ/2017/ 000152). The authors are thankful to the DST for financial support.

# **VI. REFERENCES**

- Song, S. L., Lee, J. H., & Chang, S. H. (2014). CHF enhancement of SiC nanofluid in pool boiling experiment. *Experimental Thermal and Fluid Science*, 52, 12-18,
- Park, K. J., Kang, D. G., Jung, D., & Shim, S. E. (2011). Nucleate boiling heat transfer in nanofluids with carbon nanotubes up to critical heat fluxes. *Journal of mechanical science and technology*, 25(10), 2647,
- Kim, S. J., Bang, I. C., Buongiorno, J., & Hu, L. W. (2007). Study of pool boiling and critical heat flux enhancement in nanofluids. *Bulletin of the Polish Academy of Sciences: Technical Sciences*,
- Golubovic, M. N., Hettiarachchi, H. M., Worek, W. M., & Minkowycz, W. J. (2009). Nanofluids and critical heat flux, experimental and analytical study. *Applied Thermal Engineering*, 29(7), 1281-1288,
- Kim, H. D., Kim, J., & Kim, M. H. (2007). Experimental studies on CHF characteristics of nano-fluids at pool boiling. *International journal of multiphase flow*, 33(7), 691-706,
- Kole, M., & Dey, T. K. (2012). Investigations on the pool boiling heat transfer and critical heat flux of ZnOethylene glycol nanofluids. *Applied Thermal Engineering*, 37, 112-119,
- Kwark, S. M., Moreno, G., Kumar, R., Moon, H., & You, S. M. (2010). Nanocoating characterization in pool boiling heat transfer of pure water. *International Journal of Heat* and Mass Transfer, 53(21-22), 4579-4587,
- Cieśliński, J. T., & Krygier, K. (2014). Augmentation of the Critical Heat Flux in Water-Al2O3, Water-TiO2 and Water-Cu Nanofluids. In *MATEC Web of Conferences* (Vol. 18, p. 01012). EDP Sciences,
- Neto, A. R., Oliveira, J. L. G., & Passos, J. C. (2017). Heat transfer coefficient and critical heat flux during nucleate pool boiling of water in the presence of nanoparticles of

alumina, maghemite and CNTs. Applied Thermal Engineering, 111, 1493-1506,

- Sarafraz, M. M., Kiani, T., & Hormozi, F. (2016). Critical heat flux and pool boiling heat transfer analysis of synthesized zirconia aqueous nano-fluids. *International Communications in Heat and Mass Transfer*, 70, 75-83,
- Pak BC, Cho YI. Hydrodynamic and heat transfer study of dispersed fuids with submicron metallic oxide particles. Exp Heat Transf Int J. 1998;11(2):151–70
- Xuan Y, Roetzel W. Conceptions for heat transfer correlation of nanofuids. Int J heat Mass transf. 2000;43(19):3701–07.
- Corcione M. Empirical correlating equations for predicting the efective thermal conductivity and dynamic viscosity of nanofuids. Energy Convers Manag. 2011;52(1):789–93.
- Sen, N., Ekhande, S., Thakur, P., Singh, K. K., Mukhopadhyay, S., Sirsam, R., ... & Shenoy, K. T. (2019). Direct precipitation of uranium from loaded organic in a microreactor. Separation Science and Technology, 54(9), 1430-1442.
- N. Zuber, Hydrodynamic aspects of boiling heat transfer. AEC Report no. AECU-4439, Physics and Mathematics; 1959.
- Modi, M., Kangude, P., & Srivastava, A., Performance evaluation of alumina nanofluids and nanoparticlesdeposited surface on nucleate pool boiling phenomena. International Journal of Heat and Mass Transfer, 2020; 146, 118833.
- Malika, M., & Sonawane, S. S. (2021). The sonophotocatalytic performance of a novel water based Ti+ 4 coated Al (OH) 3-MWCNT's hybrid nanofluid for dye fragmentation. *International Journal of Chemical Reactor Engineering*.
- Thakur, P., Kumar, N., & Sonawane, S. S. (2021). Enhancement of pool boiling performance using MWCNT based nanofluids: A sustainable method for the wastewater and incinerator heat recovery. Sustainable Energy Technologies and Assessments, 45, 101115.
- Thakur, P., Sonawane, S., Potoroko, I., & Sonawane, S. H. (2020). Recent Advances in Ultrasound-Assisted Synthesis of Nano-Emulsions and their Industrial Applications. Current Pharmaceutical Biotechnology.
- Thakur, P. P., Khapane, T. S., & Sonawane, S. S. (2020). Comparative performance evaluation of fly ash-based hybrid nanofluids in microchannel-based direct absorption solar collector. Journal of Thermal Analysis and Calorimetry, 1-14.
- Parag Thakur, Shriram Sonawane, Numeric and experimental study of the car radiator performance, Journal of Indian chemical society, 2020
- Sarita J. Charde, Shriram S. Sonawane, Shirish H. Sonawane & Shimpi Navin, Influence of functionalized calcium carbonate nanofillers on properties of melt excruded

polycarbonate composites, Chemical Engineering Communications, 205(4), 2018

- VS Chandane, AP Rathod, KL Wasewar, SS Sonawane, Synthesis of cenosphere supported heterogeneous catalyst and its performance in esterification reaction, Chemical Engineering Communications, 205(2), 2018
- Tanushree Sen, Satyendra Mishra, S.S. Sonawane, Navinchandra G. Shimpi, Polyaniline/zinc oxide nanocomposite as room-temperature sensing layer for methane, Polymer Engineering and Science, 2018
- VS Chandane, AP Rathod, KL Wasewar, SS Sonawane, Esterification of propionic acid with isopropyl alcohol over ion exchange resins: Optimization and kinetics, Korean Journal of Chemical Engineering, 34(1), 2017
- VS Chandane, AP Rathod, KL Wasewar, SS Sonawane, Response Surface Optimization and Kinetics of Isopropyl Palmitate Synthesis using Homogeneous Acid Catalyst, International Journal of Chemical Reactor Engineering, 15(3), 2017
- B Bethi, SH Sonawane, I Potoroko, BA Bhanvase, SS Sonawane, Novel hybrid system based on hydrodynamic cavitation for treatment of dye waste water: A first report on bench scale study, Journal of Environmental Chemical Engineering, 5, 2017
- SJ Charde, SS Sonawane, AP Rathod, SH Sonawane, NG Shimpi, Copper-doped zinc oxide nanoparticles: Influence on thermal, thermo mechanical, and tribological properties of polycarbonate, Polymer Composites, 2017
- S. Suresh, K.P. Venkitaraj, P. Selvakumar, M. Chandrasekar, Synthesis of Al2O3- Cu/water hybrid nanofluids using two step method and its thermo physical properties, Colloids Surfaces A: Physicochem. Eng. Aspects 388 (2011) 41–48.
- SM Gaikwad, PD Jolhe, BA Bhanvase, A Kulkarni, VS Patil, S. S. Sonawane, S. H. Sonawane, Process intensification for continuous synthesis of performic acid using Corning advanced-flow reactors, Green Processing and Synthesis, 6(2), 2017
- VS Chandane, AP Rathod, KL Wasewar, SS Sonawane, Process optimization and kinetic modeling for esterification of propionic acid with benzyl alcohol on ion-exchange resin catalyst, Korean Journal of Chemical Engineering, 34(4), 2017
- VS Chandane, AP Rathod, KL Wasewar, SS Sonawane, Efficient cenosphere supported catalyst for the esterification of n-octanol with acetic acid, Comptes Rendus Chimie, 20(8), 2017
- B Bethi, SH Sonawane, I Potoroko, BA Bhanvase, SS Sonawane, Novel hybrid system based on hydrodynamic cavitation for treatment of dye waste water: A first report on bench scale study, Journal of Environmental Chemical Engineering, 5 (1874-1884), 2017
- Antaram Sarve, Shriram S. Sonawane, Mahesh N. Varma, Ultrasound assisted two-stage biodiesel synthesis from

non-edible Schleichera triguga oil using heterogeneous catalyst: Kinetics and thermodynamic analysis, Ultrasonics Sonochemistry, 29, 2016

- Rohit S. Khedkar, Naveen Shrivastava, Shriram S. Sonawane, Kailas L.Wasewar, Experimental investigations and theoretical determination of thermal conductivity and viscosity of TiO2–ethylene glycol nanofluids, International Communications in Heat and Mass Transfer, 73, 2016
- Shimpi Navinchandra, Borane Mahesh, Mishra Satyendra, Kadam Meghraj, Sonawane S. S., Biodegradation of Isotactic Polypropylene (iPP)/Poly(lactic acid) (PLA) and isotactic polypropylene (iPP) PLA/Nano Carbonates Calcium Using Phanerochaete chrysosporium, Advances in Polymer Technology, 37(2), 2016
- Nishant Kumar, Shriram S Sonawane, Experimental study of Thermal conductivity and convective heat transfer enhancement using CuO and TiO2 nanoparticles, International Communications in Heat and Mass Transfer, 76, 2016
- Shriram S Sonawane, Vijay Juwar, Optimization of conditions for an enhancement of thermal conductivity and minimization of viscosity of ethylene glycol based Fe3O4 nanofluid, Applied Thermal Engineering, 109, 2016
- Landge, V. K., Sonawane, S. H., Sivakumar, M., Sonawane, S. S., Babu, G. U. B., & Boczkaj, G. (2021). S-scheme heterojunction Bi2O3-ZnO/Bentonite clay composite with enhanced photocatalytic performance. *Sustainable Energy Technologies and Assessments*, 45, 101194.
- Nishant Kumar, Shriram S Sonawane, Experimental study of Fe2 O3/water and Fe2O3/ethylene glycol nanofluid heat transfer enhancement in a shell and tube heat exchanger, International Communications in Heat and Mass Transfer, 78, 2016
- S S Sonawane, R S Khedkar, K L Wasewar, Effect of Sonication time on enhancement of effective thermal conductivity of nano TiO2-Water, ethylene glycol and paraffin oil nanofluids and models comparisons, Journal of Experimental Nanoscience, 10(4), 2015
- Gadhe Abhijit, Sonawane Shriram, Varma Mahesh, Enhanced biohydrogen production from dark fermentation of complex dairy wastewater by sonolysis, international journal of hydrogen energy, 40(32), 2015
- Antaram Sarve, Shriram S. Sonawane, Mahesh N. Varma, Ultrasound assisted biodiesel production from sesame oil using barium hydroxide as a heterogeneous catalyst: Comparative assessment of prediction abilities between RSM and ANN, Ultrasonics Sonochemistry, 26, 2015
- Antaram Sarve, Shriram S. Sonawane, Mahesh N. Varma, Optimization and Kinetic Studies on Biodiesel Production from Kusum (Schleichera triguga) Oil Using Response Surface Methodology, Journal of Oleo Science, 64(9), 2015

- Antaram Sarve, Shriram S. Sonawane, Mahesh N. Varma, Response surface optimization and artificial neural network of biodiesel production from crude mahua oil under supercritical ethanol conditions using CO2 as a co-solvent, RSC Advances, 5, 2015
- Gadhe Abhijit, Sonawane Shriram and Varma Mahesh, Ultrasonic Pre-treatment for an enhancement of biohydrogen production from complex food waste, International journal of hydrogen energy, 39, 2014
- Gadhe Abhijit, Sonawane Shriram and Varma Mahesh, Evaluation of ultrasonication as a treatment strategy for enhancement of biohydrogen production from complex distillery wastewater and process optimization, International journal of hydrogen energy, 39, 2014
- Gadhe Abhijit, Sonawane Shriram and Varma Mahesh, Kinetic analysis of biohydrogen production from complex dairy wastewater under optimized condition, International journal of hydrogen energy, 39, 2014
- Rohit S. Khedkar, Shriram S. Sonawane, Kailas L. Wasewar, Heat Transfer Study on Concentric Tube Heat Exchanger Using Tio2–Water–Based Nanofluid, International Communications in Heat and Mass Transfer, 2014
- Rohit S. Khedkar, Shriram S. Sonawane, Kailas L. Wasewar, Effect of sonication time on Enhancement of effective thermal conductivity nano TiO2–water,ethelene glycol and paraffin oil nanofluids, Journal of Experimental Nanosciences, 10(4), 2013
- Rohit S. Khedkar, Shriram S. Sonawane, Kailas L. Wasewar, Synthesis of TiO2–Water Nanofluids for Its Viscosity and Dispersion Stability Study, Journal of Nano Research, 24, 2013
- Abhijit Gadhe, Shriram S. Sonawane, Mahesh N. Varma, Optimization of conditions for hydrogen production from complex dairy wastewater by anaerobic sludge using desirability function approach, International Journal of Hydrogen Energy, 38(16), 2013
- Gadhe Abhijit, Sonawane Shriram and Varma Mahesh, Enhancement effect of hematite and nickel nanoparticles on biohydrogen production from dairy wastewater, international journal of hydrogen energy, 40, 2013
- Rohit S. Khedkar, Shriram S. Sonawane, Kailas L. Wasewar, Study on Concentric Tube Heat Exchanger Heat Transfer Performance using Al2O3-water Based Nanofluids, International Communications in Heat and Mass Transfer, 49, 2013
- Waghmare M.D., Wasewar K.L., Sonawane S.S., Shende D.Z., Reactive extraction of picolinic and nicotinic acid by natural non-toxic solvent, Separation and Purification Technology, 120, 2013
- Khedkar, R. S., Sonawane, S. S., & Wasewar, K. L. (2012). Influence of CuO nanoparticles in enhancing the thermal conductivity of water and monoethylene glycol based nanofluids. International Communications in Heat and Mass Transfer, 39(5), 665-669.

- Waghmare, M. D., Wasewar, K. L., Sonawane, S. S., Shende, D. Z. (2011). Natural nontoxic solvents for recovery of picolinic acid by reactive extraction. Industrial & Engineering Chemistry Research, 50(23), 13526-13537.
- Shimpi, N. G., Kakade, R. U., Sonawane, S. S., Mali, A. D., & Mishra, S. (2011). Influence of nano-inorganic particles on properties of epoxy nanocomposites. Polymer-Plastics Technology and Engineering, 50(8), 758-761.
- Parate, V. R., Kawadkar, D. K., &Sonawane, S. S. (2011). Study of whey protein concentrate fortification in cookies variety biscuits. International journal of food engineering, 7(2).
- Wasewar, K. L., Patidar, S., Agarwal, V. K., Rathod, A., Sonawane, S. S., Agarwal, R. V., & Inci, I. (2010). Performance study of pervaporation reactor (PVR) for esterification of acetic acid with ethanol. International Journal of Chemical Reactor Engineering, 8(1).
- Sonawane, S. S., Mishra, S., Shimpi, N. G., Rathod, A. P., & Wasewar, K. L. (2010). Comparative study of the mechanical and thermal properties of polyamide-66 filled with commercial and nano-Mg (OH) 2 particles. Polymer-Plastics Technology and Engineering, 49(5), 474-480.
- Sonawane, S. S., Mishra, S., & Shimpi, N. G. (2009). Effect of nano-CaCO3 on mechanical and thermal properties of polyamide nanocomposites. Polymer-Plastics Technology and Engineering, 49(1), 38-44.
- Mishra, S., Sonawane, S. S., & Shimpi, N. G. (2009). Influence of organo-montomorillonite on mechanical and rheological properties of polyamide nanocomposites. Applied Clay Science, 46(2), 222-225.
- Mishra, S., Sonawane, S. S., & Shimpi, N. G. (2009). Effect of commercial & nano-Ca3 (PO4) 2 on mechanical and thermal properties of polyamide composites. Polymer-Plastics Technology and Engineering, 48(3), 265-271.
- Sonawane, S. S., Mishra, S., & Shimpi, N. G. (2009). Polyamide nanocomposites: investigation of mechanical, thermal and morphological characteristics. Polymer-Plastics Technology and Engineering, 48(10), 1055-1061.
- Sonawane, S. S., & Patil, V. S. (2008). Effect of ultrasound on leaching of tannic acid from tea and its modelling. Chemical Engineering & Technology: Industrial Chemistry-Plant Equipment-Process Engineering-Biotechnology, 31(9), 1304-1309
- Sonawane, S. S., Thakur, P. P., & Paul, R. (2020). Study on visco-elastic properties enhancement of MWCNT based polypropylene nanocomposites. *Materials Today: Proceedings*, 29, 929-933.
- Bhusari Amol, A., Bidyut, M., Rathod Ajit, P., & Sonawane Shriram, S. (2020). Optimization involving chemistry, mechanism of esterification process of acetic acid using response surface methodology for the microcontroller based automated reactor with sulfonated carbon as

catalyst. Research Journal of Chemistry and Environment, Vol, 24, 2.

- Sonawane, S., Thakur, P., & Paul, R. (2020). Study on thermal property enhancement of MWCNT based polypropylene (PP) nanocomposites. *Materials Today: Proceedings*.
- Malika, M., & Sonawane, S. S. (2019). Review on Application of nanofluid/Nano Particle as Water Disinfectant. *Journal* of Indian Association for Environmental Management (JIAEM), 39(1-4), 21-24.
- Thakur, P., & Sonawane, S. S. (2019). Application of Nanofluids in CO2 Capture and Extraction from Waste Water. Journal of Indian Association for Environmental Management (JIAEM), 39(1-4), 4-8.
- Navinchandra G. Shimpi, Mujahid Khan, Sharda Shirole, Shriram Sonawane, Process Optimization for the Synthesis of Silver (AgNPs), Iron Oxide (α-Fe2O3NPs) and Core-Shell (Ag-Fe2O3CNPs) Nanoparticles Using the Aqueous Extract of Alstonia, The Open Materials Science Journal, 12, (2018)
- Vishal, R. &Shriram, S.& Shyam, S. (2018). Food fortification of soy protein isolate for human health. Research Journal of Chemistry and Environment. 22. 108-115.
- Barman Ghanshyam, Sonawane Shriram S., Wasewar Kailas L, Rathod Ajit P., Sonawane Shirish H., Shimpi Navin G., Synthesis of CaSO4 nanoparticles and its effect on PA6/CaSO4 nanocomposite for investigation of thermal and viscoelastic properties, Research Journal of Chemistry and Environment, 21(11), 2017
- Barman Ghanshyam, Sonawane Shriram S, Wasewar Kailas L., Rathod Ajit P., Parate Vishal R, Sonawane Shirish H. Shimpi Navin G., Improvement in thermal stability, thermomechanical and oxygen permeability of PA6 by ODA modified Ca3(PO4)2 nanofiller, 21(6), 2016
- Gadhe Abhijit, Sonawane Shriram S, Varma Mahesh, Ultrasonication as a pre-treatment strategy for enhancement of biohydrogen production from dairy wastewater, Research Journal of Chemistry and Environment, 20(4), 2016
- S S Sonawane, K L Wasewar, Barman Ghanshyam, Study on thermal and mechanical properties and crystallization behaviour of PA6, PVC and OMMT nanocomposites, Research journal of Chemistry and Environment, 20(10), 2016
- K L Wasewar, S S Sonawane, Barman ghanshyam, Effect of Octadecyl Amine modified MMT on Thermal Stability, Visco-elastic properties and crystallization behaviour of polyamide 6 nanocomposites, Research journal of Chemistry and Environment, 20(11), 2016
- Nishant Kumar, Shriram S Sonawane, Influence of CuO and TiO2 nanoparticles in enhancing the overall heat transfer coefficient and thermal conductivity of water and ethylene glycol based nanofluids, Research Journal of Chemistry and Environment, 20(8), 2016

- Juwar Vijay,Sonawane Shriram S, Investigations on rheological behaviour of paraffin based Fe3O4 nanofluids and its modelling, Research Journal of Chemistry and Environment, 19(12), 2015
- Rathod Ajit P, Wasewar Kailas L. and Sonawane Shriram S, Enhancement of Esterification of Propionic Acid with Ethanol by Pervaporation Reactor, Research Journal of Chemistry and Environment, 18(5), 2014
- Khedkar Rohit, Sonawane Shriram and Wasewar Kailas, Preliminary study of thermal conductivity and viscosity of ethylene glycol with CuO nanorod inclusions, Research Journal of Chemistry and Environment, 18(3), 2014
- Waghmare, M.D., Wasewar, K.L, Sonawane, S.S., Equilibrium, Kinetics and Thermodynamics of Picolinic acid Adsorption on Low Cost Adsorbent Peanut Hull, Research Journal of Chemistry and Environment, 18(11), 2014
- Rohit S. Khedkar, Shriram S. Sonawane, Kailas L. Wasewar , Water to Nanofluids heat transfer in concentric tube heat exchanger: Experimental study, Procedia Engineering, 51, 2013
- Rohit S. Khedkar, SaiKiran A.,Shriram S. Sonawane, Kailas L. Wasewar, Suresh S. Umare, Thermo – physical characterization of Paraffin based Fe<sub>3</sub>O<sub>4</sub> nanofluids, Procedia Engineering, 51, 2013
- G.Shimpi, S.Kimothi, S.S.Sonawane, A Review:Nanoscience and Technology Emerging Trend, International Journal of Nano System Technology, vol.1, Issue 1 (2008)
- S.Sonawane, G.A.Usmani, V.R.Parate, K.S.Wani, V.S.Patil and S. J. Wagh, Mass transfer and Kinetics studies of Anta acids in Acetic acid and its Modeling and Simulation, Journal of Material Science and Research India, Vol.05, No.1 (2008)
- S.Sonawane, G.A.Usmani, V.R.Parate, K.S.Wani, V.S.Patil, To studies the kinetics of catalytic Esterification reaction between n-Butanol and Acetic acid, Journal of Material Science and Research India, Vol. 5(1) (2008)
- S.Sonawane, V.S.Patil, G.S.Patil, S.Toshib, and R.D.Kulkarni, Characteristics of mass transfer packing for extraction of Acetic acid from aqueous solution, The Institution of Engineers India, 82. (04) (2001)
- Rohit S. Khedkar, Shriram S. Sonawane, Kailas L. Wasewar,, Water to Nanofluids heat transfer in concentric tube heat exchanger: Experimental study, Procedia Engineering (Elsevier Publication), 51 (2013)
- S S Sonawane, R S Khedkar, K L Wasewar, A P Rathod, Dispersions of cuO nanoparticles in paraffin prepared by ultrasonication : a potential coolant, 3rd International Conference on Biology, Environment and Chemistry, 46 (2012)
- Ajit P.Rathod, Kailas L. Wasewar and Shriram S.Sonawane, Intensification of Esterification of Acetic Acid with Ethanol by Pervaporation Reactor: Modeling and

Simulation, 3rd International Conference on Biology, Environment and Chemistry, 46 (2012)

- Shyam M. Kodape, Ajit P.Rathod, Shriram S.Sonawane, Study on Synthesis and Characterization of CoFe2O4 Nanoparticles, 3rd International Conference on Biology, Environment and Chemistry, 46 (2012)
- Sonawane S.S., Rathod A.P., Wasewar K.L. and Varma M.N., Nanocomposites for Food Packaging Applications, Research Journal of Chemistry and Environment, 15 (2) (2011)
- Sonawane S.S., Rathod A.P. and Wasewar K.L, Effect of Polystyrene Nanoparticles and their effects on Mechanical and Thermal Properties of polyamide Nanocomposites, Research Journal of Chemistry and Environment, 15 (2) (2011)
- Ajit Rathod, Kailas L Wasewar, Shriram S. Sonawane, Pervaporation Reactor: Principles and Applications, The IUP Journal of Chemical Engineering II, No. 4
- Kailas L Wasewar, Amit Keshav, Vijay K Agrawal and S S Sonawane, Reactive Extraction of Citric Acid from Aqueous Solutions Using Tri-N-Octylamine in MIBK, The IUP Journal of Chemistry, III, No. 3 (2010)
- Abhijit Gadhe, Shriram S. Sonawane, Mahesh N. Varma, An Evaluative Report of Fermentative Hydrogen Production: Current Prospective and Way Forward, Invertis journal of Renewable Energy, 3(2), 2013
- Ajit P. Rathod, Kailas L. Wasewar, Shriram S. Sonawane, Enhancement of esterification reaction by pervaporation reactor: an intensifying approach, Procedia Engineering, 51, 2013
- Ajit P. Rathod, Kailas L. Wasewar, Shriram S. Sonawane, Intensification of esterification reaction of lactic acid with iso-propanol using pervaporation reactor, Procedia Engineering, 51, 2013
- Waghmare Mangesh, Wasewar Kailas and Sonawane Shriram, Investigations on extraction equilibrium of picolinic acid into various solvents: mechanism and influencing factors, Research Journal of Chemistry and Environment, 17(2), 2013
- Gadhe Abhijit, Sonawane Shriram and Varma Mahesh, Kinetic modeling of biohydrogen production from complex wastewater by anaerobic cultures, Research Journal of Chemistry and Environment, 17 (12), 2013
- Rohit S. Khedkar, SaiKiran A. Shriram S. Sonawane, Kailas L. Wasewar, Suresh S. Umare, Thermo – physical characterization of Paraffin based Fe<sub>3</sub>O<sub>4</sub> nanofluids, Procedia Engineering (Elsevier Publication), 51 (2013)