Online Journal of Space Communication

Volume 10 Issue 17 *Visualizing Space Solar Power (Fall 2012 / Fall 2014)*

Article 2

October 2021

Sunbeams from Space Mirrors Feeding Solar Farms on the Ground at Dusk and Dawn

Tyler Goldberg

Zoe Zeszut

Steve Larkin

Colin Mercer

Shelby Roades

See next page for additional authors

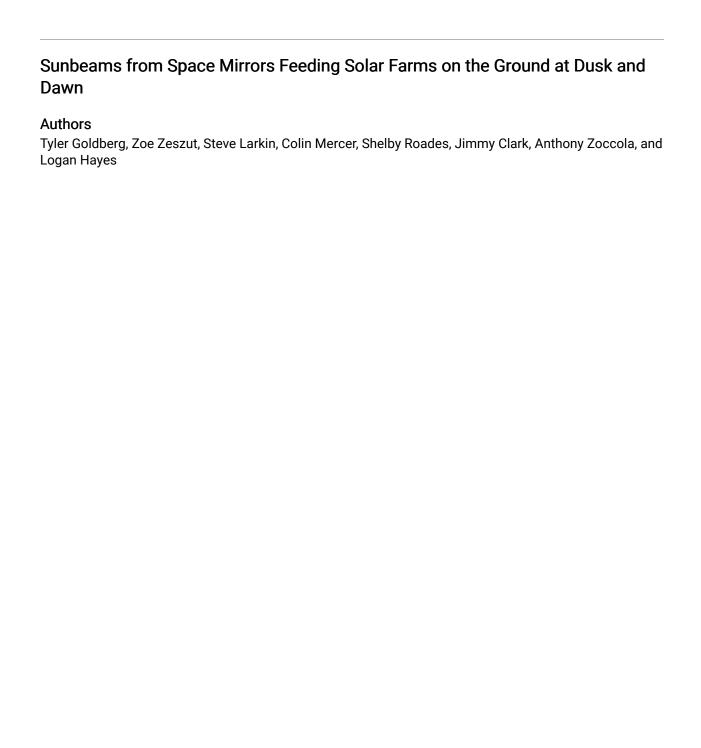
Follow this and additional works at: https://ohioopen.library.ohio.edu/spacejournal

Part of the Astrodynamics Commons, Navigation, Guidance, Control and Dynamics Commons, Space Vehicles Commons, Systems and Communications Commons, and the Systems Engineering and Multidisciplinary Design Optimization Commons

Recommended Citation

Goldberg, Tyler; Zeszut, Zoe; Larkin, Steve; Mercer, Colin; Roades, Shelby; Clark, Jimmy; Zoccola, Anthony; and Hayes, Logan (2021) "Sunbeams from Space Mirrors Feeding Solar Farms on the Ground at Dusk and Dawn," *Online Journal of Space Communication*: Vol. 10: Iss. 17, Article 2. Available at: https://ohioopen.library.ohio.edu/spacejournal/vol10/iss17/2

This Articles is brought to you for free and open access by the OHIO Open Library Journals at OHIO Open Library. It has been accepted for inclusion in Online Journal of Space Communication by an authorized editor of OHIO Open Library. For more information, please contact deborded@ohio.edu.





Sunbeams from Space Mirrors Feeding Solar Farms on the Ground at Dusk and Dawn

Students: Tyler Goldberg, Zoe Zeszut, Steve Larkin, Colin Mercer, Shelby Roades, Jimmy Clark, Anthony Zoccola, Logan Hayes

Advisors: Lewis Fraas, Prof. Don Flournoy, Kyle Perkins

ABSTRACT

For 40 years, the systems designers of space solar power have given their greatest attention to wireless power as microwave transmission from space to earth. The approach taken in this application is to place space satellites in lower sunsyncronous orbits for the purpose of gathering and focusing sun's rays into a beam of reflected sunlight. The simple idea and application of this design is to extend the solar day of terrestrial solar farms, thereby increasing solar production capacity to 60 percent and reducing solar electricity costs to under 6 cents/kWh by delivering sunlight to a given location some 14 (rather than 6 or 7) hours per day.

Reflected Sunlight from Space Journal on Vimeo.

TECHNICAL BRIEF

Sunbeams from Space Mirrors Feeding Solar Farms on the Ground at Dusk and Dawn.

Lewis Fraas, President, JX Crystals

Note to reader: The body of research on which this briefing is based may be found in References below.

Large Terrestrial Solar Fields are being installed but electric power production in evenings & winter is desirable:







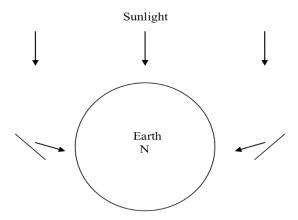
Concentrated Solar Power Fields are also potential Targets for more solar electricity in the early morning and Evening for lower cost electricity





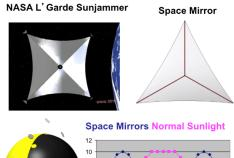
Photographs of 100 MW CSP field in Abu Dhabi In 2013

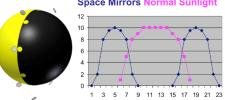
Innovation



Revolutionary Concept:

Lightweight mirrors in a Dawn-Dusk Orbit beam sunlight to earth PV stations providing solar electricity in evening & winter for 14 hours per day increasing solar power station capacity factor to 60% & reducing Solar electricity cost to Under 6 cents / kWh.





Space Power Beaming Prior Art Concept – Very Complex 1999-2000: One Product of the SERT Program Integrated Symmetrical Concentrator Concept Integrated Symmetrical Concentrator Concept Incident Sun Light in GeoStationary Earth Orbit © 1358 W/m² Photovoltaic (PV) Conversion © 3500, Effency ond ~1000 W/kg Phospital Conversion to Microwave Replace Read Array Conversion to Microwave Replace Organical Concentrator Integrated Symmetrical Concentrator Integrated Symmetrical Concentrator Integrated Symmetrical Concentrator Overall Dimensions: 9 Im x -15 km Integrated Symmetrical Concentrator Overall Dimensions: 9 Im x -15 km Integrated Symmetrical Concentrator Integrated Symmetrical Concentrator Overall Dimensions: 9 Im x -15 km Integrated Symmetrical Concentrator Integrated Symmetrical Concentrator Overall Dimensions: 9 Im x -15 km Integrated Symmetrical Concentrator Integrated Symmetrical Concentrator Integrated Symmetrical Concentrator Overall Dimensions: 9 Im x -15 km Integrated Symmetrical Concentrator Integrated Symmetrical Concentrator Integrated Symmetrical Concentrator Overall Dimensions: 9 Im x -15 km Integrated Symmetrical Concentrator Integrated Symmetrical Concentrator Integrated Symmetrical Concentrator Overall Dimensions: 9 Im x -15 km Integrated Symmetrical Concentrator Integra


Power Soletta Proposal

Dr. Ehricke's 1978 Prior Art Concept



Advantage:	Problems:	
Mirrors in space beaming sunlight to earth is simpler than converting it to electricity and then microwave beaming it down and converting it back again to electricity.	1.) 4200 km orbit 2.) Sun's disc size is 10 mrad 42 km diameter spot on earth 3.) 180 GW power station	

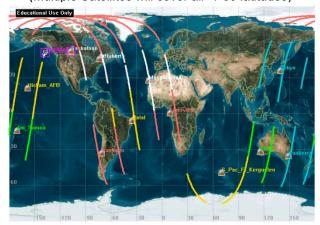
Present Proposal: Put Mirrors in Dawn to Dusk 1000 km Sun Synchronous Low Earth Orbit



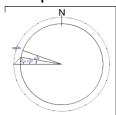
Advantages:

- 1.) Sweeps a 10 km wide sunbeam over each point on earth for 2 hours in early morning and 2 hours each evening.
 3.) Multiple earth ground stations possible with 5 GW per station.

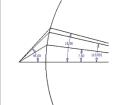
Track for a Dawn to Dusk Satellite (Multiple Satellites will cover all +/-80 latitudes)



Proposed Mirror Satellite Constellation



This 18 evenly spaced mirror satellite constellation is 1000 km high in a sun synchronous orbit around earth with a 30 degree latitude and longitude view. 30 degree longitude equals 2 hours.

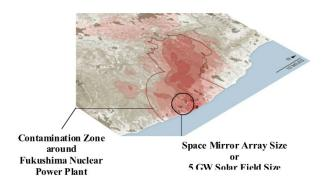


N is up. The circle represents the earth's surface at 35° latitude. As the world turns, the target ground station moves up and the slant angle and slant range increase. 15° represents 1 hour. When the slant angle is 45°, the earth has turned 13° or 60x13/15 = 52 minutes.

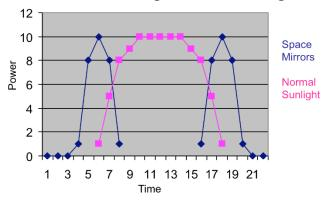


The mirror satellites can be pointed using CMGs as on the International Space Station. Here, the mirror satellites are very simplified and exaggerated in size simply to illustrate a concept.

Space Mirror Size Relative to Fukushima Nuclear Contamination Zone



Space Mirrors Add Solar Energy in Morning and Evening

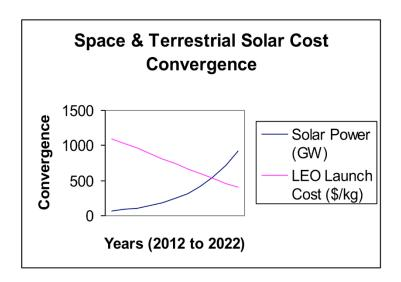


Solar Electric Ground Stations in 2022 (5 GW each PV or trough CSP)

1.) LA, San Diego, S. Ca.	14.) Panama	27.) Calcutta
2.) Hawaii	15.) Rio de Janeiro	28.) Bangkok
3,) Albuquerque	16.) Brasilia	29.) Manila
4.) Phoenix	17.) Lima Peru	30.) Taiwan
5.) Las Vegas	18.) Buenos Aires	31.) Sydney
6.) El Paso	19.) Madrid	32.) Tokyo
7.) Alaska	20.) Rome	33.) Beijing
8.)Calgary	21.) Berlin	34.) Tibet Plateau
9.) Denver	22.) Istanbul	35.) Inner Mongolia
10.) Kansas City, St. Louse	23.) Moscow	36.) Cairo
11.) Miami	24.) South Africa	37.) Delhi
12.) Boston, N.Y., N.J.	25.) Saudi Arabia	38.) Perth.
13.) Mexico City	26.) Bombay	

ECONOMIC CONSIDERATIONS

(Leading to a Business Plan)

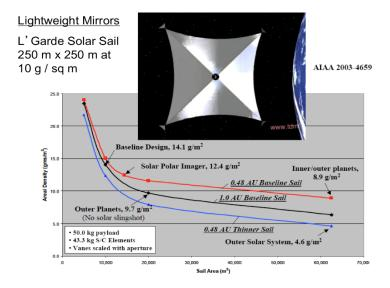


Revenue Projections for Mirror Satellite Constellations

Assumptions - 2022

- 1) 18 satellites in dawn/dusk orbit 1000 km above earth.
- The sun's disc diameter viewed from earth is 10 mrad. This
 implies solar spot size on earth from a mirror up 1000 km
 equal 1000xtan(10 mrad) = 10 km.
- 3) Assume each mirror satellites has diameter of 10 km.
- 4) Solar intensity = 1.37 kW/sq m = 1.37 GW per sq km. If mirrors are at 45 degrees deflecting sunlight 90 degrees toward earth, the beam intensity directed at earth will be 0.95 GW/sq km. The area of each satellite is π x 25 sq km = 78.5 sq km. The energy in the sunlight beamed down toward earth = 75 GW. Assuming slant range losses, the intensity on earth will be 0.7 GW/sq km.

- 5) Assuming that an already installed PV array on earth uses 20% efficient modules and has a ground coverage ratio of 50% and occupies an area with a diameter of 10 km equal to the sun beam size, then that ground station will produce 0.7 GW/sq km x 0.1 x 78.5 sq km = 5.5 GW.
- 6) Now assume that in the year 2022 there are 40 ground stations distributed around the world that the 18 satellite constellation will serve and that the constellation gives 1 hr x 0.7 kW/m2 of sunlight to each station in both the morning and in the evening for a total of 2 hr x 0.7 kW/m2 of sunlight per day per station.
- 7) Combined, the 40 earth stations will produce 5.5 x 40 = 220 GW. The total energy produced from the sun beamed satellite constellation = 220 GW x 2 x 365 hrs per year = 160,000 GWh /yr = 1.6 x 10^11 kWh/yr.
- 8) Assume that the price for electricity is \$0.1 / kWh, annual revenue = \$3x10^10 / yr = \$16 billion per yr.



Mirror Constellation Cost and Payback Time Projections

Mirror Satellite Mass – Inputs The mirror weight on the Ikaros solar sail is 10 g / sq m = 10 metric tons (MT) per sq km. The Billman Power Soletta study assumed a mirror weight of 6 MT per sq km (2). Mass of mirror element, L' Garde estimate (5): 250 m x 250 m mirror sail at 10 g per sq m = 10 MT per sq km. Assume 20 MT per sq km as goal, then each MiraSolar satellite will weigh about 1600 MT.

Mirror Satellite Cost It all depends on launch cost for LEO orbit (Not GEO). The ISC SPS study (4) assumed \$400 per kg. SpaceX Falcon Heavy (7) = \$1,100 per kg. An AFRL study predicted \$250 per kg (8). MiraSolar sat (4) cost \$0.6 B; constellation (4) \$11 B. MiraSolar sat (7) cost \$1.8 B; constellation (7) \$32 B. MiraSolar sat (8) cost \$0.4 B; constellation (8) \$7 B.

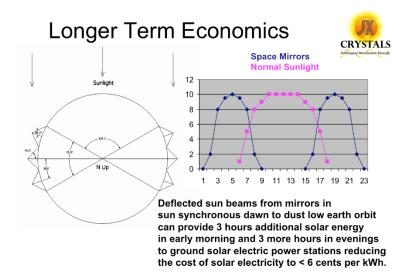
Payback time range:

Assuming 40 ground stations and \$400 per kg launch cost: 0.7 years.

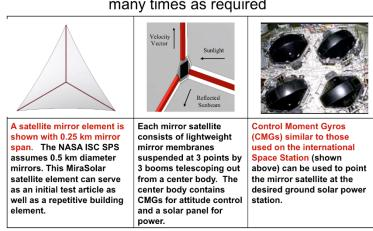
Assuming 40 ground stations and \$1100 per kg launch cost: 2 years.

Space power system comparisons

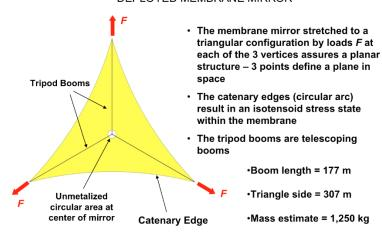
Parameter	Mirror Sat 2022	Soletta 1978	ISC SPS
Orbit	1,000 km	4,200 km	36,000 km
# Satellites	18	10	1
Mirror Area per Sat	78 sq km	462 sq km	12.8 sq km
Total Mirror Area	1404 sq km	4620 sq km	12.8 sq km
24 hr/day Earth Power	40x5.5x2/24 = 18 GW	180 GW	1.2 GW
GW / Mirror sq km	0.012	0.039	0.09
Cost (\$400/kg)	\$11 B	\$110 B	\$14 B
\$ per 24 h GW	\$ 0.7 B / GW	\$0.7 B / GW	\$11.7 B / GW
Earth Station Size	40x5.5 GW	180 GW	1.2 GW

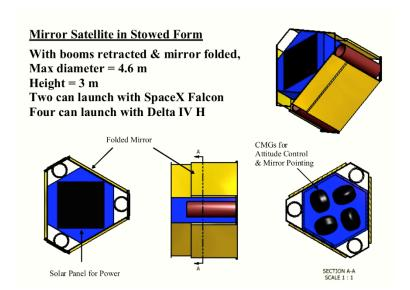


Mirror Satellite Concept Make one that can be launched today & replicated many times as required



DEPLOYED MEMBRANE MIRROR





Fully Stowed Tripod booms rotate..... Booms rotate to final configuration Tripod booms start to telescope out deployed


Mirror Satellite Summary

- A specific evolutionary Mirror Satellite Design has been described
- When deployed, the mirror satellite is about twice the size of the International Space Station
- The mirror evolves from the NASA L' Garde solar sail program
- It uses the Control Moment Gyros from the International Space Station for attitude control and mirror pointing. Magnetic Torquers are also useful in polar orbits.
- It folds up so that in compact form, 2 satellites can be launched by SpaceX Falcon or 4 can be launched by Delta IV H.

A Beginning – Space Mirror Moon-Beam Street Lighting

Sun Beam Size	40 sq miles
Beam Intensity 250 m diameter space mirror	62 lumens per m² (62 lux)
Street Light Lamp	100 W and 20 lux
Street Light Density in Manhattan	633 per sq mile
Electric Power Equivalent per sunbeam site	633x40x100 = 2.53 MW
Assume 2 h morning 2 h evening per day	4x365= 1,460 hrs per year
Electric Energy per site per year	3.7 GWhrs per site per year
Assume \$0.1 per kWh	\$0.37 million per site per year
For 4 sites in US (Miami, Dallas, Denver, LA)	\$1.5 million per year
For 40 downtown sites around the world	\$15 million per year
Cost to orbit with SpaceX Falcon [9]	\$3,400 per kg or \$3.4 million per MT [9]
Cost for 20 Mirror Sats at 1 MT per Mirror Sat	\$68 million
Pay back time for 20 Satellites and 40 sites	4.5 years

18 Mirror Satellite Constellation



A Constellation of Mirror Arrays

The NASA TAB 01 for launch vehicles shows a SHLV (super heavy launch vehicle) milestone for 2020 with SHLV defined as >50 MT.

Assuming a mirror array constellation consisting of 18 mirror arrays weighing 1600 MT each, each mirror array will require 32 SHLV (with 50 MT each) launches and the 18 mirror array constellation will then require 18x32 = 576 launches.

Assuming 1 SHLV launch per day, then a first constellation can be assembled in 1.6 years.

Development Road Map & Perspective

<u>Steps</u>	Cost Estimate
1. 1st Mirror Satellite for Moonlight for 4 Disney Parks	\$10 Million
2. 18 Mirror Satellites for Municipal Street Lighting	\$70 Million
3. 18 Mirror Array Constellation for Ground Solar Farms	\$15 Billion
4. 2x18 More Mirror Array Constellations for Solar Farms	\$2x11 Billion

Comparison: Three Gorges Dam vs 54 Mirror Array Constellation

Cost: \$37B \$37B Power (24 hour/day): 22 GW 54 GW

Land Use: 22 GW on 700 sq km 5 GW on 100 sq km

REFERENCES

- 1. Billman, K.W., Gilbreath, W.P. & Bowen, S.W., Introductory Assessment of Orbiting Reflectors for Terrestrial Power Generation, Ames Research N79-22615, April 1977.
- 2. Comparison of orbital launch systems http://en.wikipedia.org/wiki/Comparison_of_orbital_launch_systems
- 3. Davis, H.P., "Power from Space," (Reprint of a Paper Given at the 71st Annual Meeting of the American Institute of Chemical Engineers). 1978.
- 4. Ehricke, K.A., The Extraterrestrial Imperative, Encyclopedia Astronautica, http://www.astronautix.com/astros/ehricke.htm

- 5. Energy Matters, "5000 MW Solar Park for South Africa," Renewable Energy News, October 11, 2010,
 - http://www.energymatters.com.au/index.php?main_page=news_article&article_id=1109
- 6. Feingold, H. et al; "Space Solar Power A Fresh Look at the Feasibility of Generating Solar Power in Space for Use on Earth," SAIC; Schaumberg, Illinois, April 02, 1997.
- 7. Feingold, H. & Carrington, C.,"Evaluation and Comparison of Space Solar Power Concepts," 53rd International Astronautical Congress, 2002.
- 8. Frass, L. M., Flournoy, D. & Rusi, T., "Sunbeams from Space Mirrors Feeding Solar Farms on the Ground at Dusk and Dawn," presentation to the International Space Development Conference, San Diego, May 24, 2013.
- 9. Frass, L.M., Derbes, B. & Palisoc, A., "Mirrors in Dawn Dusk Orbit for Low-Cost Terrestrial Solar Electric Power in the Evening," presentation to the American Institute of Aeronautics and Astronautics 51st Aerospace Sciences Meeting, (Grapevine, TX jan 10, 2013). (Archived at arc.aiaa.org/doi/pdf/10.2514/6.2013-1191)
- 10. Fraas, L.M., "Mirrors in Space for Low Cost Terrestrial Solar Electric Power at Night", Photovoltaic Specialists Conference (PVSC), 2012 38th IEEE (June 3-8 2012). SEP www.jxcrystals.com.
 - http://jxcrystals.com/publications/PVSC 38 Manuscript Fraas 5-9-12.pdf
- 11. Glaser, P., "Method and Apparatus for Converting Solar Radiation to Electrical Power," (US Patent No. 3,781,647; U.S. Patent and Trademark Office; Washington, D.C.). December 25, 1973. International Space Station, NASA Science, and Transportation, May 5, 2004. http://www1.eere.energy.gov/solar/pdfs/csp_sunshot_2011march_ramamoorthy.pdf
- 12. Lichodziejewski, D. et al, "Bringing an Effective Solar Sail Design Toward TRL 6, L'Garde, AIAA, 2003, ntrs.nasa.gov/archive/nasa/casi.ntrs.../20040121136 2004126380.pdf
- 13. Mankins, J.C., "SPS-ALPHA: The First Practical Solar Power Satellite via Arbitrarily Large Phased Array," (A 2011-2012 NASA NIAC Phase 1 Project), Final Report, September 15, 2012.
- 14. Mankins, J.C., "Space Solar Power: A Fresh Look," AIAA 95-3653, Presented at the AIAA Space Program and Technologies Conference, Huntsville, Alabama, September 1995.
- 15. Musk, E., "Space Shuttle and the Future of Space Launch Vehicles," Senate Committee on Commerce, Science, and Transportation, May 5, 2004, http://www.lgarde.com/papers/2003-4659.pdf[sep]
- 16. Natori, M.C. et. al., "Membrane Modular Space Structures," Research Related to Gossamer Spacecraft at ISAS Space, AIAA-2010-2909, www.cs.wright.edu/~gossamer/minutes/Natori.pdf
- 17. OTA Staff, "Solar Power Satellites," Office of Technology Assessment, U.S. Congress (Washington, D.C.), 1981.
- 18. Pearson, J. et., Low-cost Launch Systems for the Dual-launch Concept, 51st International Astronautical Congress, , Rio de Janeiro, Brazil, October 2-6, 2000.
- 19. Reference guide to the International Space Station Nasa, www.nasa.gov/mission_pages/station/news/ISS_Reference_Guide.html
- 20. Space-based Solar Power: Possible Defense Applications and Opportunities for NRL Contributions, NRL/FR/7650--09-10,179, October 23, 2009.