University of Puget Sound

Sound Ideas

Summer Research

Summer 2021

Synthesizing Bismuth Nanoparticles


Courtney L. Cox University of Puget Sound

Follow this and additional works at: https://soundideas.pugetsound.edu/summer_research

Recommended Citation

Cox, Courtney L., "Synthesizing Bismuth Nanoparticles" (2021). *Summer Research*. 386. https://soundideas.pugetsound.edu/summer_research/386

This Article is brought to you for free and open access by Sound Ideas. It has been accepted for inclusion in Summer Research by an authorized administrator of Sound Ideas. For more information, please contact soundideas@pugetsound.edu.



Introduction

Nanotechnology is becoming a focus in the biomedical field and due to their extensive literature and biocompatibility, gold nanoparticles (AuNPs) have been the most thoroughly investigated with promising results. However, AuNPs have two key limitations: they are non-biodegradable and have been found to have non-acute toxicity due to accumulation in cells, and gold is expensive, making their future wide-spread accessibility limited. Fortunately, an alternative to AuNPs has been gaining attention: bismuth nanoparticles (BiNPs), but with the current lack of methods for BiNP synthesis compared to other metals, it is a major disadvantage for their adaptation.

Objectives

- Method development for size-controlled (20-50 nm) synthesis of BiNPs.
- Synthesize bismuth nanoparticles with various ligands.

Materials

- 1. Tested varying literature synthesis with different metal to ligand ratios to synthesize BiNPs. These were characterized through DLS (dynamic light scattering), which measures their hydrodynamic diameter and surface potential, using an instrument called a Zetasizer (Malvern Nano ZS).
- 2. Purified MPA-coated BiNPs through ultracentrifuging and centrifuging through a filter.

Synthesis of Bismuth Nanoparticles

Courtney Cox*, Emily Tollefson University of Puget Sound Department of Chemistry, University of Puget Sound, 1500 N Warner St. Tacoma, WA 98416

Results

Table 1. Synthesis of 3-Mercaptopropionic acid (MPA) and

 alpha-lipoic acid (ALA)-coated BiNPs.

	AuNP Control	4.5:1 Bi:MPA 120x NaBH ₄	10:1 Bi:MPA 240x NaBH ₄	4.5:1 Bi:ALA 240x NaBH ₄	3:10 Bi:ALA 120x NaBH ₄
Hydro- dynamic	13.66 ± 6.76	79.2 ± 42.6	78.2 ± 40.8	112.3 ± 62.22	59.5 ± 29.9
Diameter (nm) PDI	0.245	0.287	0.272	0.329	0.232

*PDI = polydispersity index

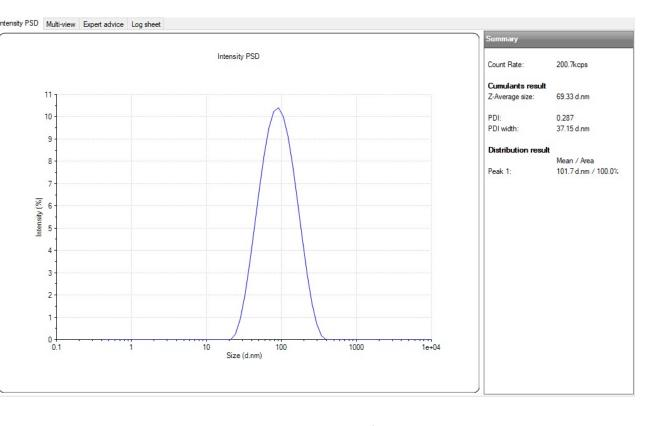


Figure 1. DLS of 4.5:1 Bi:MPA 120x NaBH₄.



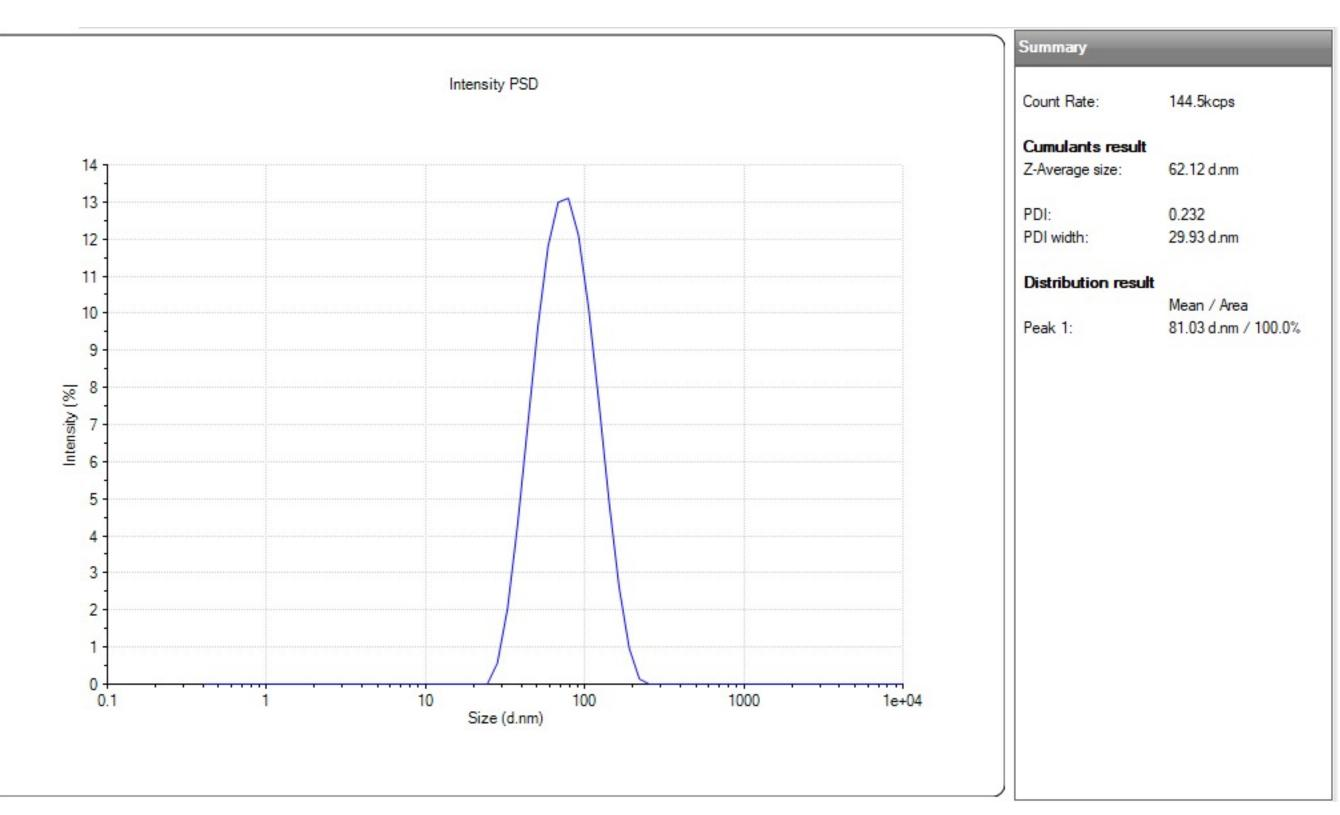


Figure 3. DLS of 3:10 Bi:ALA 60x NaBH₄.

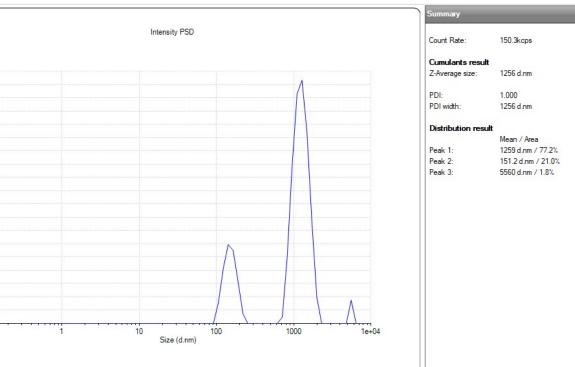


Figure 2. DLS of 4.5:1 Bi:MPA 120x NaBH₄ after ultracentrifuging.

- Successfully synthesize EG₆ ligand.
- Synthesize BiNPs using EG_6 ligand.

This work is funded by McCormick. The author would like to thank Luc Boisvert for coordinating Summer Research, and the University of Puget Sound for hosting the experience.

De Jong, W. H.; Hagens, W. I.; Krystek, P.; Burger, M. C.; Sips, A. J. A. M.; Geertsma, R. E. Biomaterials 2008, 29, 1912.

Yang, S.; Li, Z.; Wang, Y.; Fan, X.; Miao, Z.; Hu, X.; Li, Z.; Sun, Y.; Besenbacher, F.; Yu, M. ACS Appl. Mater. Interfaces 2018, 10, 1605. Wang, K.; Zhuang, J.; Liu, Y.; Xu, M.; Zhuang, J.; Chen, Z.; Wei, Y.; Zhang, Y. *Carbohydrate Polymers* **2018**, *184*, 445.

Yang, C.; Guo, C.; Guo, W.; Zhao, X.; Liu, S.; Han, X. ACS Appl. Nano Mater. **2018**, *1*, 820. 10. Bi, H.; Dong, Y.; Yang, D.; Dai, Y.; Xu, L.; Lv, R.; Gai, S.; Yang, P.; Lin, J. Chem. Mater. 2018, 30, 3301.

Brown, A. L.; Goforth, A. M. Chem. Mater. 2012, 24, 1599. Serfontein, W. J.; Mekel, R. Res. Commun. Mol. Pathol. Pharmacol. 1979, 26, 391.

Briand, G. G.; Burford, N. Chem. Rev. 1999, 99, 2601.

Conclusion

• BiNP synthesis produced the best results using a 4.5:1 MPA:Bi with 60 equivalents of NaBH₄ reducing agent and 3:10 ALA:Bi ratio with 60 equivalents of NaBH₄. Purification through ultracentrifuging and centrifuging caused aggregation of the nanoparticles.

Future Direction

Purify nanoparticles to increase size uniformity.

Acknowledgments

References