Rapid Lyapunov control of finite-dimensional quantum systems *

Sen Kuang $^{\rm a,b},$ Daoyi Dong $^{\rm b},$ Ian R. Petersen $^{\rm b}$

^aDepartment of Automation, University of Science and Technology of China, Hefei 230027, PR China

^bSchool of Engineering and Information Technology, University of New South Wales, Canberra ACT 2600, Australia

Abstract

Rapid state control of quantum systems is significant in reducing the influence of relaxation or decoherence caused by the environment and enhancing the capability in dealing with uncertainties in the model and control process. Bang-bang Lyapunov control can speed up the control process, but cannot guarantee convergence to a target state. This paper proposes two classes of new Lyapunov control methods that can achieve rapidly convergent control for quantum states. One class is switching Lyapunov control where the control law is designed by switching between bang-bang Lyapunov control and standard Lyapunov control. The other class is approximate bang-bang Lyapunov control where we propose two special control functions which are continuously differentiable and yet have a bang-bang type property. Related stability results are given and a construction method for the degrees of freedom in the Lyapunov function is presented to guarantee rapid convergence to a target eigenstate being isolated in the invariant set. Several numerical examples demonstrate that the proposed methods can achieve improved performance for rapid state control of quantum systems.

Key words: quantum systems; switching control; approximate bang-bang control; rapid Lyapunov control

1 Introduction

Quantum control has the potential to play important roles in the development of quantum information technology and quantum chemistry, and has received wide attention from different fields such as quantum information, chemical physics and quantum optics (Dong & Petersen , 2010; Wiseman & Milburn , 2009; D'Alessandro , 2007; Altafini & Ticozzi , 2012; Ticozzi & Viola , 2009; Zhang *et al.* , 2012). Transfer control between quantum states is one of the basic tasks in quantum control. Different control strategies such as optimal control (Dolde *et al.* , 2014; Riviello *et al.* , 2014; Stefanatos , 2013; Yuan *et al.* , 2012), adiabatic control (Kuklinski *et al.* , 1989; Shapiro *et al.* , 2007), Lyapunov control (Mirrahimi *et*

al., 2005; Altafini, 2007; Wang & Schirmer, 2010a,b; Kuang & Cong , 2008; Yi et al. , 2009; Wang et al. , 2014), H_{∞} and LQG control (James *et al.*, 2008; Nurdin et al., 2009; Zhang & James, 2011), and sliding mode control (Dong & Petersen, 2009, 2012a,b) have been presented for controller design in quantum systems. Among these control strategies, Lyapunov methods have been extensively studied for quantum systems due to their simplicity and intuitive nature in the design of control fields (Beauchard et al., 2012; Sugawara, 2003; Cui & Nori, 2013; Pan et al., 2014). In Lyapunov control, a Lyapunov function is constructed using information on states or operators related to the quantum system and the associated control law is designed based on the Lyapunov function (feedback design). Then the control law is implemented in an open-loop way. From the viewpoint of control theory, one hopes that any system trajectory converges to a desired target state. Unfortunately, the LaSalle invariance principle used in Lyapunov control methods cannot guarantee convergence of any system trajectory to a target state. Some methods such as using implicit Lyapunov functions or switching control methods have been developed to achieve approximate or asymptotic convergence for some specific quantum control tasks (see, e.g., Mirrahimi et al. (2005); Beauchard et al. (2007); Kuang & Cong (2008); Zhao et al. (2012)).

^{*} This work was supported by the Anhui Provincial Natural Science Foundation (1708085MF144), the Fundamental Research Funds for the Central Universities, and the Australian Research Council (DP130101658, FL110100020). The material in this paper was partly presented at the 2014 Australian Control Conference, 17-18 November 2014, Canberra, Australia.

Email addresses: skuang@ustc.edu.cn (Sen Kuang), daoyidong@gmail.com (Daoyi Dong),

i.r.petersen@gmail.com (Ian R. Petersen).

For quantum systems, rapid state control is of importance because a realistic quantum system cannot be perfectly separated from its environment, which will cause a relaxation or decoherence effect. In the context of quantum information processing, rapid control is a basic requirement for performance improvement in quantum computing. In practical applications, robustness has been recognized as a key requirement for the development of quantum technology (Qi, 2013; Qi et al., 2013; Petersen et al., 2012; Dong & Petersen, 2012b; Yamamoto & Bouten, 2009; Kosut et al., 2013; Ruths & Li , 2012; Dong et al. , 2015). Rapid control may make the control law more robust to uncertainties in the model or in the control process. Time optimal control methods have been proposed to achieve rapid control for quantum systems (Weaver, 2000; Khaneja et al., 2002; Bonnard & Sugny, 2009; Glaser et al., 2015). However, the computational cost of searching for optimal control laws is high for general quantum systems. In Hou et al. (2012), an optimal Lyapunov design method was proposed to design a control law for rapid state transfer in quantum systems. Under power-type and strength-type constraints on the control fields, two kinds of Lyapunov control laws were designed. In particular, the strengthtype constraint led to a bang-bang Lyapunov control. In Wang *et al.* (2014), the convergence problem for bangbang Lyapunov control law was further discussed for two-level quantum systems.

The bang-bang Lyapunov control method in Hou et al. (2012); Wang *et al.* (2014) can be used to achieve rapid state control for some quantum systems with a high level of fidelity. However, since the control function of bang-bang Lyapunov control is not continuously differentiable, the LaSalle invariance principle cannot be directly used to guarantee convergence. We show that a high-frequency oscillation with an infinitesimal period may occur in bang-bang Lyapunov control, which prevents effective transfer to the target state. Such control fields can also not be realized in the laboratory. In order to achieve rapidly convergent control in state transfer, we propose two classes of new Lyapunov control methods in this paper: switching Lyapunov control and approximate bang-bang Lyapunov control. We first derive a sufficient condition for a two-level system that shows a high-frequency oscillation with an infinitesimal period in bang-bang Lyapunov control. Then we design a switching strategy, i.e., switching between bang-bang Lyapunov control and standard Lyapunov control. For approximate bang-bang Lyapunov control, we design two special control functions that incorporate bang-bang and smoothness properties. These proposed Lyapunov design methods can achieve rapidly convergent control, which is demonstrated by several numerical examples involving a two-level system, a three-level system, and two multi-qubit superconducting systems.

This paper is organized as follows. Section 2 presents the system model, and describes the control task. Section 3 discusses Lyapunov functions with various degrees of freedom, presents several stability results, and develops a construction method for designing the degrees of freedom. A switching strategy between bang-bang and standard Lyapunov control schemes is proposed and the switching condition is investigated in Section 4. In Section 5, we propose two approximate bang-bang Lyapunov control methods. Several numerical examples are presented to demonstrate the performance of the proposed rapid Lyapunov control strategies in Section 6. Conclusions are presented in Section 7.

Notation

- *i*: the imaginary unit, i.e., $i = \sqrt{-1}$;
- [A, B]: the commutator of the matrices A and B, i.e., [A, B] = AB - BA;
- $[A^{(n)}, B]$: the repeated commutator with depth n, i.e., $[A^{(n)}, B] = [A, [A, \cdots, [A, B]]];$

$$n$$
 times

- ||A||: the induced 2-norm of the matrix A, or the l_2 -norm of the vector A;
- A^{T} : the transpose of the matrix A;
- A^{\dagger} : the conjugate transpose of the matrix A;
- $\langle \psi |$: the conjugate transpose of the state vector $|\psi \rangle$;
- *a*^{*}: the complex conjugate of the complex number *a*;
- |a|: the modulus of the complex number a;
- \mathbb{R} : the set of all real numbers;
- C: the set of all complex numbers;
- tr(A): the trace of the matrix A;
- λ(A): the spectrum of the matrix A, i.e., the set of all eigenvalues of A;
- $\Re(a)$: the real part of the complex number a;
- $\Im(a)$: the imaginary part of the complex number a.

2 Models of finite-dimensional quantum systems

Assume that the quantum system under consideration is an N-dimensional and controllable closed system (Albertini & D'Alessandro , 2003), described by the following Liouville-von Neumann equation:

$$\dot{\rho}(t) = -i \Big[H_0 + \sum_{k=1}^m H_k u_k(t), \, \rho(t) \Big], \tag{1}$$

where $\rho(t) \in \mathbb{C}^{N \times N}$ is a density matrix describing the state of the system; H_0 is the internal Hamiltonian, and H_k is the control Hamiltonian that describes the interaction between the external control fields and the system $(H_0 \text{ and } H_k \text{ are time-independent Hermitian matrices});$ and $u_k(t)$ $(k = 1, \dots, m)$ are external real-valued control fields. In the energy representation, H_0 has a diagonal form, i.e., $H_0 = \text{diag}[\lambda_1, \lambda_2, \dots, \lambda_N]$. We call $\omega_{ab} \triangleq$ $\lambda_a - \lambda_b$ $(a, b \in \{1, 2, \dots, N\})$ the transition frequency between the energy levels λ_a and λ_b . Denote $|\lambda_j\rangle$ as the eigenvector of H_0 corresponding to the eigenvalue λ_j , i.e., $|\lambda_j\rangle = [0, \cdots, 0, 1, 0, \cdots, 0]^{\mathrm{T}}$ where the *j*-th element is 1 and other elements are 0. All $|\lambda_j\rangle$ $(j = 1, \cdots, N)$ form an orthogonal basis of the *N*-dimensional complex Hilbert space $\mathcal{H} \cong \mathbb{C}^N$.

For the quantum system in (1), its dynamics can also be described by a unitary operator U(t) where $U(t)U^{\dagger}(t) = U^{\dagger}(t)U(t) = I$ as (D'Alessandro , 2007)

$$\dot{U}(t) = -i\Big(H_0 + \sum_{k=1}^m H_k u_k(t)\Big)U(t) = -iH(t)U(t) \quad (2)$$

with U(0) = I. Given an initial state $\rho(0) = \rho_0$, the quantum state at time t, $\rho(t)$, can always be written as

$$\rho(t) = U(t)\rho_0 U^{\dagger}(t), t \ge 0.$$
(3)

Equation (3) indicates that the system state $\rho(t)$ at time t always has the same spectrum with the initial state ρ_0 .

We assume that the control objective is to steer the system to an eigenstate of H_0 , $\rho_f \triangleq |\lambda_f\rangle\langle\lambda_f|, (f \in \{1, 2, \dots, N\})$. Due to the isospectral evolution property of closed quantum systems and the fact that pure states $(\operatorname{tr}(\rho^2) = 1)$ and mixed states $(\operatorname{tr}(\rho^2) < 1)$ have different spectra, we assume that the initial state is a pure state since the target eigenstate ρ_f is a pure state. Moreover, quantum pure states have wide applications in quantum information processing.

Also, the following conditions are assumed on the system:

$$\omega_{af} \neq \omega_{bf} \ (a \neq b; \ a, b \neq f); \tag{4}$$

$$(H_{k'})_{if} \neq 0 \ (j \neq f; \ \exists k' \in \{1, 2, \cdots, m\}).$$
 (5)

Condition (4) means that the transition frequencies between the target eigenstate and other eigenstates are distinguishable, and that H_0 is non-degenerate, i.e., its all eigenvalues are mutually different. Condition (5) implies that there exists a direct coupling between the target eigenstate and any other eigenstate. The two conditions are helpful for providing strict theoretical results. On the other hand, they could also be relaxed in practical applications for achieving good control performance as shown in the last numerical example in this paper.

We may use the Lyapunov method to design a control law for model (1) and then apply the control law to the real quantum system in an open-loop way (Dong & Petersen, 2010). In quantum control, open-loop control is usually more practical since feedback control is difficult to implement in real systems due to the fast time scales of quantum systems and measurement backaction (Dong *et al.*, 2015). Since any physical quantum system is unavoidably affected by some uncertainties, the robustness of the control law is an important issue. In Appendix A, we show that rapid control can make the control law more robust to uncertainties in the model or in the control process. This is another motivation (besides reducing the relaxation and decoherence effect) to develop rapid Lyapunov control in the sequel.

3 Lyapunov quantum control and stability

3.1 Lyapunov control design

Consider the following Lyapunov function:

$$V = \operatorname{tr}\left(P\rho(t)\right),\tag{6}$$

where P is a positive semi-definite Hermitian operator that needs to be constructed.

The time derivative of Lyapunov function (6) is

$$\dot{V} = \operatorname{tr}\left(-i\rho\left[P, \ H_0\right]\right) + \sum_{k=1}^m u_k(t)\operatorname{tr}\left(-i\rho\left[P, \ H_k\right]\right).$$
(7)

We design the control laws by guaranteeing $\dot{V} \leq 0$ in (7). Considering that $\operatorname{tr}(-i\rho[P, H_0])$ in (7) is independent of the control field $u_k(t)$ while P is an unknown Hermitian matrix to be constructed, we let

$$[P, H_0] = 0. (8)$$

Due to the fact that the diagonal matrix H_0 is nondegenerate, (8) implies that P is also a diagonal matrix. Such a P is easy to design since we have complete flexibility to choose P. We denote $P \triangleq \text{diag}[p_1, p_2, \dots, p_N]$. By using (8), (7) can be written as

$$\dot{V} = \sum_{k=1}^{m} u_k(t) T_k(t),$$
(9)

where $T_k(t) \triangleq \operatorname{tr}(-i\rho(t)[P, H_k])$. For notational simplicity, we also denote $T_k(t)$ as T_k in the sequel.

Thus, by guaranteeing $\dot{V} \leq 0$, we can design a control law with the following general form:

$$u_k(t) = f_k(T_k), (k = 1, 2, \cdots, m)$$
 (10)

where the control function $f_k(\cdot)$ satisfies: 1) $f_k(x)$ ($x \in \mathbb{R}$) is continuously differentiable with respect to x; 2) $f_k(0) = 0$; and 3) $f_k(x) \cdot x \leq 0$. Since $T_k = T_k^{\dagger}$ is a real number, we have $\dot{V} = \sum_{k=1}^m f_k(T_k)T_k \leq 0$. In particular, we call the following control law the standard Lyapunov control in this paper:

$$u_k(t) = -K_k T_k(t), (k = 1, 2, \cdots, m)$$
(11)

where the control gain $K_k > 0$ is used to adjust the amplitude of the control field $u_k(t)$.

3.2 General stability results

Control law (10) means that the whole system is a nonlinear autonomous system. We use the LaSalle invariance principle to analyze the stability of the system. The LaSalle principle ensures that system (1) with the control fields in (10) necessarily converges to the largest invariant set E contained in $M \triangleq \{\rho : \dot{V}(\rho) = 0\}$.

Assume $\bar{\rho} \in E$ and let $\rho(0) = \bar{\rho}$. The invariance property guarantees that $\dot{V}(\rho(t)) = 0$ $(t \ge 0)$, which holds when $u_k(t) = 0$ $(k = 1, \dots, m)$, i.e.

$$T_k = \operatorname{tr}(-i\rho(t)[P, H_k]) = 0, \ (k = 1, \cdots, m).$$
 (12)

Substituting the solution of $\dot{\rho}(t) = -i[H_0, \rho(t)])$ into (12) and using (8), one has

$$\operatorname{tr}\left(e^{-iH_{0}t}\bar{\rho}e^{iH_{0}t}[P, H_{k}]\right) = \operatorname{tr}\left(e^{iH_{0}t}H_{k}e^{-iH_{0}t}[\bar{\rho}, P]\right)$$
$$= \operatorname{tr}\left(\sum_{n=0}^{\infty} \frac{\left[(iH_{0}t)^{(n)}, H_{k}\right]}{n!}[\bar{\rho}, P]\right)$$
$$= \sum_{n=0}^{\infty} \frac{-i^{n}t^{n}}{n!}\operatorname{tr}\left([H_{0}^{(n)}, H_{k}][P, \bar{\rho}]\right) = 0.$$
(13)

Since the time function sequence $1, t, t^2, \cdots$ is linearly independent, and H_0 and P are diagonal, we have

$$\operatorname{tr}\left(\left[H_{0}^{(n)}, H_{k}\right][P, \bar{\rho}]\right) = \operatorname{tr}\left(\left(\omega_{jl}^{n}(H_{k})_{jl}\right)\left((p_{j} - p_{l})\bar{\rho}_{jl}\right)\right) = 0, \ (k = 1, \cdots, m; \ n = 0, 1, 2, \cdots).$$
(14)

Since H_k and $\bar{\rho}$ are Hermitian matrices, (14) reduces to

$$\sum_{j < l} \left(\omega_{jl}^{n}(H_{k})_{jl}(p_{l} - p_{j})\bar{\rho}_{lj} + \omega_{lj}^{n}(H_{k})_{jl}^{*}(p_{j} - p_{l})\bar{\rho}_{lj}^{*} \right)$$

= 0, (k = 1, \dots, m; n = 0, 1, 2, \dots). (15)

For even and odd n, (15) has the following forms:

$$\sum_{j < l} \Im \left(\omega_{jl}^n (H_k)_{jl} (p_l - p_j) \bar{\rho}_{lj} \right) = 0, \ (n = 0, 2, \cdots); \ (16)$$
$$\sum_{j < l} \Re \left(\omega_{jl}^n (H_k)_{jl} (p_l - p_j) \bar{\rho}_{lj} \right) = 0, \ (n = 1, 3, \cdots). \ (17)$$

We denote FN = N(N-1) - 2, and define

 $\overline{j < l}$

$$\xi_{k} \triangleq [(H_{k})_{12}\bar{\rho}_{21}, \cdots, (H_{k})_{1N}\bar{\rho}_{N1}, (H_{k})_{23}\bar{\rho}_{32}, \cdots, \\ (H_{k})_{2N}\bar{\rho}_{N2}, \cdots, (H_{k})_{N-1,N}\bar{\rho}_{N,N-1}]^{\mathrm{T}}, (18)$$

$$\mathcal{M} \triangleq \begin{bmatrix} 1 & \cdots & 1 & 1 & \cdots & 1 & \cdots & 1 \\ \omega_{12}^2 & \cdots & \omega_{1N}^2 & \omega_{23}^2 & \cdots & \omega_{2N}^2 & \cdots & \omega_{N-1,N}^2 \\ \omega_{12}^4 & \cdots & \omega_{1N}^4 & \omega_{23}^4 & \cdots & \omega_{2N}^4 & \cdots & \omega_{N-1,N}^4 \\ \vdots & \cdots & \vdots & \vdots & \cdots & \vdots & \cdots & \vdots \\ \omega_{12}^{FN} & \cdots & \omega_{1N}^{FN} & \omega_{23}^{FN} & \cdots & \omega_{2N}^{FN} & \cdots & \omega_{N-1,N}^{FN} \end{bmatrix}, (19)$$

$$\mathcal{P} \triangleq \text{diag} [p_2 - p_1, \cdots, p_N - p_1, p_3 - p_2, \cdots, p_N - p_2, \cdots, p_N - p_{N-1}], \quad (20)$$

 $\Omega \triangleq \operatorname{diag} [\omega_{12}, \cdots, \omega_{1N}, \omega_{23}, \cdots, \omega_{2N}, \cdots, \omega_{N-1,N}].$ (21) Then (16) and (17) read

$$\mathcal{MPS}(\xi_k) = 0, \ (k = 1, \cdots, m);$$
(22)
$$\mathcal{M\OmegaPR}(\xi_k) = 0, \ (k = 1, \cdots, m).$$
(23)

Since system (1) evolves unitarily, the positive limit set of any evolution trajectory has the same spectrum as its initial state. Thus, the invariant set that the system with control law (10) will converge to can be characterized in the following theorem.

Theorem 1 Given an arbitrary initial pure or mixed state ρ_0 , and under the action of the control fields in (10), system (1) converges to the invariant set $E(\rho_0) =$ $\{\bar{\rho} : \lambda(\bar{\rho}) = \lambda(\rho_0); \bar{\rho} = \bar{\rho}^{\dagger}; \mathcal{MPS}(\xi_k) = 0, \mathcal{M\OmegaPR}(\xi_k) =$ $0, (k = 1, \dots, m)\}$, where $\mathcal{M}, \mathcal{P}, \Omega$ and ξ_k are defined by (18)-(21).

3.3 Construction of Hermitian operator P

In this subsection, we study the construction method of P to achieve convergence to the target eigenstate ρ_f . Thus, we only consider the case of initial pure states. For system (1), all possible initial pure states can be divided into two classes: initial states satisfying either $\operatorname{tr}(\rho_0\rho_f) \neq 0$ or $\operatorname{tr}(\rho_0\rho_f) = 0$. We consider these two classes of initial states respectively.

When the initial state ρ_0 satisfies $\operatorname{tr}(\rho_0 \rho_f) \neq 0$, we have the following result.

Theorem 2 Consider system (1) satisfying conditions (4), (5) and with the control fields in (10). Assume that the target eigenstate ρ_f and the initial pure state ρ_0 satisfy $\operatorname{tr}(\rho_0\rho_f) \neq 0$. If the diagonal elements of P satisfy $p_j = p > p_f \ge 0, (j = \{1, 2, \dots, N\}/f)$, then ρ_f is isolated in the invariant set $E(\rho_0)$ and the system state starting from ρ_0 necessarily converges to ρ_f .

PROOF. Using conditions (4) and (5), we can simplify the invariant set $E(\rho_0)$ in Theorem 1. For convenience of expression, we assume that the target

eigenstate is the *N*-th eigenstate of H_0 , i.e., $\rho_f = \rho_N$. If $p_j = p > p_N \ge 0, (j = 1, \dots, N-1)$, we have

$$\mathcal{MP} = (p_f - p) \begin{bmatrix} 0 & \cdots & \omega_{1N}^2 & 0 & \cdots & \omega_{2N}^2 & 0 & \cdots & \omega_{N-1,N}^2 \\ 0 & \cdots & \omega_{1N}^4 & 0 & \cdots & \omega_{2N}^4 & 0 & \cdots & \omega_{N-1,N}^4 \\ \vdots & \vdots & \vdots & \vdots & \vdots & \vdots & \vdots \\ 0 & \cdots & \omega_{1N}^{FN} & 0 & \cdots & \omega_{2N}^{FN} & 0 & \cdots & \omega_{N-1,N}^{FN} \end{bmatrix}$$
and
$$\mathcal{M}\Omega\mathcal{P} = (p_f - p) \begin{bmatrix} 0 & \cdots & \omega_{1N} & 0 & \cdots & \omega_{2N} & 0 & \cdots & \omega_{N-1,N} \\ 0 & \cdots & \omega_{1N}^3 & 0 & \cdots & \omega_{2N}^3 & 0 & \cdots & \omega_{N-1,N}^3 \\ 0 & \cdots & \omega_{1N}^5 & 0 & \cdots & \omega_{2N}^5 & 0 & \cdots & \omega_{N-1,N}^5 \\ \vdots & \vdots & \vdots & \vdots & \vdots & \vdots & \vdots \\ 0 & \cdots & \omega_{1N}^{FN+1} & 0 & \cdots & \omega_{2N}^{FN+1} & 0 & \cdots & \omega_{N-1,N}^{FN+1} \end{bmatrix}.$$

Thus, (22) and (23) are equivalent to

$$\begin{bmatrix} \omega_{1N}^2 & \omega_{2N}^2 & \cdots & \omega_{N-1,N}^2 \\ \omega_{1N}^4 & \omega_{2N}^4 & \cdots & \omega_{N-1,N}^4 \\ \vdots & \vdots & \vdots & \vdots \\ \omega_{1N}^{FN} & \omega_{2N}^{FN} & \cdots & \omega_{N-1,N}^{FN} \end{bmatrix} \cdot \Im \begin{bmatrix} (H_k)_{1N\bar{\rho}N1} \\ (H_k)_{2N\bar{\rho}N2} \\ \vdots \\ (H_k)_{N-1,N\bar{\rho}N,N-1} \end{bmatrix} = 0 \text{ and } \\ \begin{bmatrix} \omega_{1N}^2 & \omega_{2N}^2 & \cdots & \omega_{N-1,N}^2 \\ \omega_{1N}^3 & \omega_{2N}^3 & \cdots & \omega_{N-1,N}^3 \\ \omega_{1N}^5 & \omega_{2N}^5 & \cdots & \omega_{N-1,N}^5 \\ \vdots & \vdots & \vdots \\ \omega_{1N}^{FN+1} & \omega_{2N}^{FN+1} & \cdots & \omega_{N-1,N}^{FN+1} \end{bmatrix} \cdot \Re \begin{bmatrix} (H_k)_{1N\bar{\rho}N1} \\ (H_k)_{2N\bar{\rho}N2} \\ \vdots \\ (H_k)_{N-1,N\bar{\rho}N,N-1} \end{bmatrix} = 0,$$

respectively. Using condition (4), one can obtain $[(H_k)_{1N}\bar{\rho}_{N1}, (H_k)_{2N}\bar{\rho}_{N2}, \cdots, (H_k)_{N-1, N}\bar{\rho}_{N, N-1}]^{\mathrm{T}} = 0$. Using condition (5), we can obtain the relationship $[\bar{\rho}_{N1}, \bar{\rho}_{N2}, \cdots, \bar{\rho}_{N, N-1}]^{\mathrm{T}} = 0$. Hence, all states in the invariant set $E(\rho_0)$ are of the form $\bar{\rho} = \begin{bmatrix} \bar{A} & 0 \\ 0 & x \end{bmatrix}$, where "×" represents an arbitrary eigenvalue of the initial state ρ_0 .

Since ρ_0 is a pure state, ρ_0 has one eigenvalue 1 and N-1 eigenvalues 0. Hence, the states in the invariant set $E(\rho_0)$ have the form of $\bar{\rho}_1 = \begin{bmatrix} A_1 & 0 \\ 0 & 1 \end{bmatrix}$ or $\bar{\rho}_2 = \begin{bmatrix} A_2 & 0 \\ 0 & 0 \end{bmatrix}$, where A_1 and A_2 are Hermitian matrices. For $\bar{\rho}_1$, all eigenvalues of A_1 are 0, which leads to $A_1 = 0$, i.e., $\bar{\rho}_1 = \rho_f$. For $\bar{\rho}_2$, A_2 has one eigenvalue 1 with multiplicity 1 and one eigenvalue 0 with multiplicity N-2. In other words, $E(\rho_0) = \{\rho_f\} \cup \{\bar{\rho}_2 = \begin{bmatrix} A_2 & 0 \\ 0 & 0 \end{bmatrix} : A_2$ has one eigenvalue 1 and N-2 eigenvalues $0\} \triangleq E_1(\rho_0) \cup E_2(\rho_0)$. It is clear that the target eigenstate ρ_f is isolated in $E(\rho_0)$.

For any initial pure state ρ_0 which satisfies $\operatorname{tr}(\rho_0\rho_f) \neq 0$, one has $\rho_0 \notin E(\rho_0)$ or $\rho_0 \in E_1(\rho_0)$. When $\rho_0 \in E_1(\rho_0)$, the conclusion naturally holds. When $\rho_0 \notin E(\rho_0)$, we have $V(\bar{\rho}_2) = p > V(\rho_0) > p_f$. Hence, when $\operatorname{tr}(\rho_0\rho_f) \neq 0$ and $p > p_f$, system (1) necessarily converges to ρ_f .

When the initial state ρ_0 satisfies $\operatorname{tr}(\rho_0 \rho_f) = 0$, we have $\rho_0 \in E_2(\rho_0)$. That is to say, under the construction relation of P in Theorem 2, control law (10) cannot enable any state transfer. In this case, there exists a $j \in \{1, 2, \dots, N\}/f$ such that $\langle \lambda_j | \rho_0 | \lambda_j \rangle \neq 0$. Thus, we may use the following switching control to achieve convergence to the target state:

$$u_k(t) = \begin{cases} f_k(\sin(\omega_{jf}t)), t \in [0, t_0] \\ f_k(T_k), \quad t > t_0 \end{cases} (k = 1, \cdots, m), \quad (24)$$

where $\omega_{jf} \triangleq \lambda_j - \lambda_f$, and t_0 is a small time duration.

When t_0 is small, the state $\rho(t_0)$ is not in the invariant set $E(\rho_0)$. If we take $\rho(t_0)$ as a new initial state, then Theorem 2 guarantees that control law (10) can achieve convergence to the target state. Thus, we have the following conclusion.

Theorem 3 Consider system (1) satisfying conditions (4), (5) and with switching control (24). Assume that the target eigenstate ρ_f and the initial pure state ρ_0 satisfy $\operatorname{tr}(\rho_0\rho_f) = 0$. If the switching time t_0 satisfies $\rho(t_0) \notin$ $E(\rho_0)$ and the diagonal elements of P satisfy $p_j = p >$ $p_f \geq 0$ $(j = \{1, 2, \dots, N\}/f)$, then the system state starting from ρ_0 necessarily converges to ρ_f .

For general continuously differentiable control function (10), the construction relation in Theorems 2 and 3 ensures convergence to the target eigenstate. Based on the construction relation of P, we propose two new methods including switching Lyapunov control and approximate bang-bang Lyapunov control to achieve rapidly convergent Lyapunov control.

4 Switching between Lyapunov control schemes

To speed up the control process, Ref. Hou *et al.* (2012) proposed two design methods for quantum systems with power-type constraints and strength-type constraints such that \dot{V} in (9) takes the minimum value at each moment. For the case with strength-type constraints, the "optimal" control law is the following bang-bang Lyapunov control:

$$u_k(t) = \begin{cases} -S, \ (T_k > 0) \\ S, \ (T_k < 0) \\ 0, \ (T_k = 0) \end{cases}$$
(25)

where S is the maximum admissible strength of each control field, i.e., $|u_k(t)| \leq S$.

The bang-bang Lyapunov control in (25) makes \dot{V} in (9) satisfy $\dot{V} \leq 0$, and can speed up completing some quantum control tasks. Especially, the state may move rapidly towards the target state at the early stages of the control (Hou *et al.*, 2012). However, convergence cannot be guaranteed since the control function is not continuously differentiable. Here, we first show that the bang-bang Lyapunov control may lead to a high-frequency oscillation phenomena (Hou *et al.*, 2012; Wang *et al.*, 2014), which prevents effective state transfer towards the target state. Then, we propose a switching Lyapunov control strategy to achieve rapidly convergent control, i.e., switching between the bang-bang Lyapunov control and the standard Lyapunov control.

4.1 High-frequency oscillation in bang-bang Lyapunov control

In this subsection, we present a sufficient condition for two-level quantum systems that high-frequency oscillation phenomena occur in the bang-bang Lyapunov control (Hou *et al.*, 2012), which can be used to determine switching conditions for the design of switching Lyapunov control. We first give the following definition.

Definition 4 The control law in (25) is said to have a high-frequency oscillation with an infinitesimal period at time t_0 if $\exists \epsilon > 0$,

$$\inf\{\tau > 0 : u_k(t+\tau) \neq u_k(t)\} = 0$$

for all $t \in [t_0, t_0 + \epsilon]$.

Since the control in (25) can take only one of three constant values (0 and $\pm S$) at any time, the high-frequency oscillation in Definition 4 means that the control always jumps between these values after an arbitrarily small time in the interval $[t_0, t_0 + \epsilon]$. Such a control field cannot be realized in practice.

Now consider system model (1) in the case of two energy levels, and denote its internal Hamiltonian as H_0 and its control Hamiltonian as H_1 :

$$H_0 = \begin{bmatrix} \lambda_1 & 0\\ 0 & \lambda_2 \end{bmatrix}, \ H_1 = \begin{bmatrix} 0 & r\\ r^* & 0 \end{bmatrix},$$
(26)

where $r \neq 0$.

We define the first eigenstate $|\lambda_1\rangle \triangleq [1, 0]^T$ as the excited state, $|\lambda_2\rangle \triangleq [0, 1]^T$ as the ground state, and

$$\omega_{12} \triangleq \lambda_1 - \lambda_2 > 0. \tag{27}$$

Let the excited state $|\lambda_1\rangle$ be the target state. According to Theorem 2 or Theorem 3, P can be chosen as P =diag $[p_1, p], (p > p_1)$. Thus, $[P, H_1] = (p - p_1) \begin{bmatrix} 0 & -r \\ r^* & 0 \end{bmatrix}$. From (25), $T_1 = 0$ holds at any zero point of the bangbang Lyapunov control. For convenience of analysis, in this paper we denote such moments as $\tilde{0}$ to differentiate them from the initial moment 0. Thus, we have

$$T_{1}(\tilde{0}) = -i \operatorname{tr} ([P, H_{1}]\rho(\tilde{0}))$$

= 2(p - p_{1}) \cdot \vee (r^* \rho_{12}(\tilde{0}))
= 0. (28)

Equation (28) equals that $r^* \rho_{12}(\tilde{0}) \in \mathbb{R}$. For the twolevel system, we have the following result.

Theorem 5 Consider the two-level system

$$\dot{\rho}(t) = -i[H_0 + H_1 u_1(t), \ \rho(t)], \tag{29}$$

with Hamiltonians (26) and bang-bang Lyapunov control (25) (where k = 1). Assume that the initial state of the system is an arbitrary pure state. We denote the state at any zero point of the control field $\tilde{0}$ (i.e., $u_1(t = \tilde{0}) = 0$) as $\rho(\tilde{0}) = \begin{bmatrix} \rho_{11}(\tilde{0}) & \rho_{12}(\tilde{0}) \\ \rho_{12}^*(\tilde{0}) & \rho_{22}(\tilde{0}) \end{bmatrix}$. Then, a sufficient condition for bang-bang Lyapunov control (25) to have a high-frequency oscillation with an infinitesimal period is

$$\frac{|r|\left(\rho_{11}(0) - \rho_{22}(0)\right)}{|\rho_{12}(\tilde{0})|} \ge \frac{\omega_{12}}{S}, \left(\rho_{12}(\tilde{0}) \neq 0\right).$$
(30)

PROOF. Assume that from the state $\rho(\tilde{0})$, a constant control $u_1(t) = u$ acts on the system and lasts to time t. Write the state at time t as $\rho(t) = e^{-i(H_0+H_1u)t}\rho(\tilde{0})e^{i(H_0+H_1u)t}$. We have

$$T_{1}(t) = -i \operatorname{tr}([P, H_{1}]\rho(t))$$

= $-i \operatorname{tr}(e^{i(H_{0}+H_{1}u)t}[P, H_{1}]e^{-i(H_{0}+H_{1}u)t}\rho(\tilde{0})).$ (31)

Denote $\omega_u = \sqrt{\omega_{12}^2 + 4|r|^2 u^2}$, $R_1 = \begin{bmatrix} 0 & -r \\ r^* & 0 \end{bmatrix}$, and $R_2 = \begin{bmatrix} 2|r|^2 u & -r\omega_{12} \\ -r^*\omega_{12} & -2|r|^2 u \end{bmatrix}$, then $e^{i(H_0 + H_1 u)t} [P, H_1] e^{-i(H_0 + H_1 u)t}$ in (31) can be calculated as

$$e^{i(H_0+H_1u)t}[P,H_1]e^{-i(H_0+H_1u)t}$$

$$= [P,H_1] + it[H_0 + H_1u, [P,H_1]]$$

$$+ \frac{(it)^2}{2!}[H_0 + H_1u, [H_0 + H_1u, [P,H_1]]]$$

$$+ \frac{(it)^3}{3!}[H_0 + H_1u, [H_0 + H_1u, [H_0 + H_1u, [P,H_1]]]]$$

$$+ \cdots$$

$$= (p-p_1)R_1 + it(p-p_1)R_2 + \frac{(it)^2}{2!}(p-p_1)\omega_u^2R_1$$

$$+ \frac{(it)^3}{3!}(p-p_1)\omega_u^2R_2 + \frac{(it)^4}{4!}(p-p_1)\omega_u^4R_1$$

$$+ \frac{(it)^5}{5!}(p-p_1)\omega_u^4R_2 + \cdots$$

$$= (p-p_1)\cos(\omega_u t)R_1 + \frac{i(p-p_1)}{\omega_u}\sin(\omega_u t)R_2, \quad (32)$$

where we have used the series formulas $\sum_{n=0}^{\infty} \frac{x^{2n+1}}{(2n+1)!} = \frac{e^x - e^{-x}}{2}$ and $\sum_{n=0}^{\infty} \frac{x^{2n}}{(2n)!} = \frac{e^x + e^{-x}}{2}$, $(x \in \mathbb{R})$.

Substituting (32) into (31) gives

$$T_{1}(t) = -i(p - p_{1}) \cdot \cos(\omega_{u}t) \cdot \operatorname{tr}(R_{1}\rho(\tilde{0})) + \frac{(p - p_{1})}{\omega_{u}} \cdot \sin(\omega_{u}t) \cdot \operatorname{tr}(R_{2}\rho(\tilde{0})) = \frac{2(p - p_{1})}{\omega_{u}} \cdot \sin(\omega_{u}t) \cdot \left[u|r|^{2} \left(\rho_{11}(\tilde{0}) - \rho_{22}(\tilde{0})\right) - \omega_{12} \cdot r^{*}\rho_{12}(\tilde{0})\right].$$
(33)

Using (33), we prove the conclusion in the theorem by contradiction.

For $\rho_{12}(\tilde{0}) \neq 0$, we first assume that the control field after $\tilde{0}$ is u = S which can last for a given small time duration \tilde{t}_1 ($\tilde{t}_1 > 0$). Then, (25) guarantees that $T_1(t) < 0$ holds for $t \in (0, \tilde{t}_1)$. It follows from condition (30) that $S|r|^{2}(\rho_{11}(\tilde{0}) - \rho_{22}(\tilde{0})) \geq \omega_{12}|r^{*}\rho_{12}(\tilde{0})| \geq \omega_{12}r^{*}\rho_{12}(\tilde{0}).$ Considering (33), we have $T_1(t) \ge 0$ holds for $t \in (0, \tilde{t}_1)$. Such a contradiction implies that the constant control u = S from $\tilde{0}$ cannot last for any finite time duration \tilde{t}_1 . Similarly, if the control field after $\tilde{0}$ is u = -S which can last for a small non-zero time duration \tilde{t}_1 , then (25) guarantees that $T_1(t) > 0$ holds for $t \in (0, \tilde{t}_1)$. It follows from condition (30) that $S|r|^2(\rho_{11}(\tilde{0}) - \rho_{22}(\tilde{0})) \ge \omega_{12}|r^*\rho_{12}(\tilde{0})| \ge -\omega_{12}r^*\rho_{12}(\tilde{0}),$ i.e., $-S|r|^2(\rho_{11}(\tilde{0}) - \rho_{22}(\tilde{0})) - \omega_{12}r^*\rho_{12}(\tilde{0}) \le 0$. Considering (33), we know that $T_1(t) \leq 0$ holds for $t \in (0, \tilde{t}_1)$. Such a contradiction implies that the constant control u = -S cannot last for a finite time duration from $\tilde{0}$. For the case of u = 0, it is straightforward to obtain a contradiction from (33).

Since $T_1(t)$ is a continuous function of t, we consider another zero point $\tilde{0}_2$ following $\tilde{0}$. Considering that the Lyapunov function $V = p_1\rho_{11} + p\rho_{22} = p - (p - p_1)\rho_{11}, (p > p_1)$ satisfies $\dot{V} \leq 0$ in the interval $[\tilde{0}, \tilde{0}_2]$, we have $\rho_{11}(\tilde{0}_2) \geq \rho_{11}(\tilde{0})$. The condition (30) implies that $\rho_{11}(\tilde{0}) > \rho_{22}(\tilde{0})$, i.e., $\rho_{11}(\tilde{0}) > \frac{1}{2}$. Thus, we have $\rho_{11}(\tilde{0}_2) \geq \rho_{11}(\tilde{0}) > \frac{1}{2}$. Therefore, $\frac{|r|(\rho_{11}(\tilde{0}_2) - \rho_{22}(\tilde{0}_2))|}{|\rho_{12}(\tilde{0}_2)|} = \frac{|r|(2\rho_{11}(\tilde{0}_2) - 1)}{\sqrt{\rho_{11}(\tilde{0}_2)(1 - \rho_{11}(\tilde{0}))}} \geq \frac{|r|(\rho_{11}(\tilde{0}_2) - \rho_{22}(\tilde{0}))|}{|\rho_{12}(\tilde{0})|} \geq \frac{\omega_{12}}{S}$ holds. That is to say, condition (30) still holds at the zero point $\tilde{0}_2$. We can conclude that the bang-bang Lyapunov control has a high-frequency oscillation with an infinitesimal

According to Theorem 5, when $\rho(\tilde{0})$ satisfies (30), the bang-bang Lyapunov control has a high-frequency oscillation with an infinitesimal period. Such a control field with a high-frequency oscillation cannot guarantee effective state transfer for the two-level system as well as it is not physically realizable. When $\rho_{12}(\tilde{0}) \neq 0$ and

period when condition (30) is satisfied.

$$\frac{|r|\left(\rho_{11}(\tilde{0}) - \rho_{22}(\tilde{0})\right)}{|\rho_{12}(\tilde{0})|} < \frac{\omega_{12}}{S},\tag{34}$$

we can show that there exists an appropriate bang-bang Lyapunov control to achieve effective state transfer. For example, when $r^*\rho_{12}(\tilde{0}) > 0$ and u = S, $T_1(t) < 0$ in (33) can last at least for $\frac{\pi}{\omega_u}$. Hence, the condition in (30) will be used to design the switching control law in the following subsection.

Remark 6 Since $\omega_{12} > 0$, the right-hand side of (30) is positive. Hence, $\rho_{11}(\tilde{0}) > \rho_{22}(\tilde{0})$ in the left side always holds. This clearly shows that any high-frequency oscillation with an infinitesimal period only may occur when $\rho_{11}(\tilde{0}) > \frac{1}{2}$. For any zero point $\tilde{0}$ of bang-bang Lyapunov control (25), when the state $\rho(\tilde{0})$ satisfies $\rho_{12}(\tilde{0}) = 0$, a direct calculation of T_1 with only an internal Hamiltonian H_0 shows that the control field will always be zero and the state transfer will stop. That is to say, the system state in this case is within the invariant set. When $\rho(\tilde{0})$ satisfies (30), the control law has a high-frequency oscillation with an infinitesimal period and cannot guarantee convergence toward the target state.

Remark 7 Theorem 5 only considers two-level systems. For general N-level systems, the high-frequency oscillation phenomena in bang-bang Lyapunov control may also occur. However, it is very difficult to establish an analytical sufficient condition for the high-frequency oscillation phenomena in this case.

4.2 Switching design between bang-bang and standard Lyapunov control schemes

We consider two-level systems. In order to avoid possible high-frequency oscillations with infinitesimal periods in bang-bang Lyapunov control (25), we design the switching control as follows. If the high-frequency oscillation condition in Theorem 5 is not satisfied, we apply bangbang Lyapunov control law (25) to the system; once the condition is satisfied at a certain zero point $\tilde{0}$, we switch to the standard Lyapunov control.

The standard Lyapunov control in (11) needs to satisfy the strength constraint, i.e., $|u_1(t)| \leq S$. Calculating $T_1(t)$ gives

$$T_{1}(t) = -i(p - p_{1}) \operatorname{tr} \left(\begin{bmatrix} \rho_{11}(t) \ \rho_{12}(t) \\ \rho_{12}^{*}(t) \ \rho_{22}(t) \end{bmatrix} \begin{bmatrix} 0 & r \\ -r^{*} & 0 \end{bmatrix} \right)$$
$$= -2(p - p_{1}) \cdot \Im(r^{*}\rho_{12}(t)).$$
(35)

We can obtain an estimate of the amplitude of $T_1(t)$ as

$$|T_{1}(t)| = 2(p - p_{1}) \cdot \Im(r^{*}\rho_{12}(t))$$

$$\leq 2(p - p_{1}) \cdot |r\rho_{12}(t)|$$

$$= 2(p - p_{1})|r|\sqrt{(1 - \rho_{11}(t))\rho_{11}(t)}$$

$$\leq (p - p_{1})|r|.$$
(36)

For (36), when $\rho_{11}(t) = \frac{1}{2}$, $2(p-p_1)|r|\sqrt{(1-\rho_{11}(t))\rho_{11}(t)}$ reaches its maximum value. $|T_1(t)|$ may reach its maximum when the initial ρ_0 satisfies $\operatorname{tr}(\rho_0\rho_f) < \frac{1}{2}$. To guarantee that the standard Lyapunov control does not exceed the maximum admissible strength for all possible

initial states, we choose

$$K_1 = \frac{S}{|T_1|_{\max}} = \frac{S}{(p-p_1)|r|}.$$
(37)

Thus, we can design a switching control law as follows:

$$u_1(t) = \begin{cases} -S \cdot \operatorname{sgn}(T_1(t)), (\operatorname{until}(30) \text{ holds}) \\ -K_1 \cdot T_1(t), \text{ otherwise} \end{cases}$$
(38)

where $K_1 = \frac{S}{(p-p_1)|r|}$. Note that switching between the bang-bang Lyapunov control and the standard Lyapunov control may only occur at zero points of $T_1(t)$. From the initial time t = 0, the bang-bang Lyapunov control should be first used unless $T_1(0) = 0$.

Remark 8 Observing the high-frequency oscillation condition for two-level systems in Theorem 5, it is clear that reducing the bang-bang Lyapunov control strength can avoid high-frequency oscillations. This observation tells us that we can also develop a new switching design strategy involving switching between bang-bang Lyapunov controls with different control bounds. Such a switching strategy is outlined in Appendix B.

4.3 Stability of switching Lyapunov control

Based on the construction relation of P in subsection 3.3, bang-bang Lyapunov control can speed up the control process, but cannot guarantee convergence to the target state; while the standard Lyapunov control can guarantee convergence. Therefore, dependent on different initial states, the switching design strategy in subsection 4.2 can achieve rapidly convergent control.

Theorem 9 Consider two-level system (29) with Hamiltonians (26). Assume that the target state ρ_f is the excited state $\rho_1 = |\lambda_1\rangle\langle\lambda_1|$, and that the initial state ρ_0 is an arbitrary pure state. The diagonal elements of P satisfy $p_2 = p > p_f = p_1 \ge 0$. Then, the following conclusions hold:

i) the largest invariant set of the system with switching Lyapunov control (38) is $E' = \{\rho_f\} \cup \{\rho_2\}$, where $\rho_2 \triangleq |\lambda_2\rangle \langle \lambda_2 |$;

ii) when ρ_0 satisfies $\operatorname{tr}(\rho_0 \rho_f) \neq 0$, with switching Lyapunov control (38), the system trajectory starting from ρ_0 necessarily converges to ρ_f ;

iii) when ρ_0 satisfies $\operatorname{tr}(\rho_0\rho_f) = 0$, the initial control $u_1(t) = S \sin(\omega_{21}t) (t \in [0, t'])$ is first used, where $\omega_{21} \triangleq \lambda_2 - \lambda_1$ and t' is a small positive number satisfying $\operatorname{tr}(\rho(t')\rho_f) \neq 0$; then, with switching Lyapunov control (38), the system trajectory starting from $\rho(t')$ necessarily converges to ρ_f .

PROOF. Conclusion i). According to the proof of Theorem 2 (k = 1), for the initial state ρ_0 and the target state ρ_f , the largest invariant set of two-level system

(29) only under the action of the standard Lyapunov control is $E' = \{\rho_f\} \cup \{\rho_2 = \begin{bmatrix} 0 & 0 \\ 0 & 1 \end{bmatrix}\}$. It can be verified that when the system is in the state ρ_f or ρ_2 , the switching Lyapunov control $u_1(t)$ in (38) always has a value of zero. This shows that E' is a subset of the largest invariant set of the system with switching control (38). On the other hand, for switching Lyapunov control (38), the system state will keep transferring toward the target state when the state $\rho(0)$ at the zero point 0 of the bang-bang Lyapunov control does not satisfy switching condition (30); while when (30) is satisfied, the control field will switch to the standard Lyapunov control and the system state will still continue evolving toward the target state. This shows that switching control (38) will not generate any new stable state except ρ_f and ρ_2 such that the system stops evolving toward the target state. Hence, the largest invariant set of the system with switching control (38) is still $E' = \{\rho_f\} \cup \{\rho_2\}.$

Conclusion ii). If $\rho_0 = \rho_f$, then the conclusion naturally holds. Next, we consider the case of $\rho_0 \neq \rho_f$. The condition $\operatorname{tr}(\rho_0\rho_f) \neq 0$ implies that $\rho_0 \neq \rho_2$. The Lyapunov function (6) takes the maximal value p_2 when $\rho = \rho_2$ and monotonically decreases under the action of switching Lyapunov control (38). Using Conclusion i), we know that the system trajectory starting from ρ_0 necessarily converges to ρ_f which is contained in the largest invariant set E'.

Conclusion iii). The condition $\operatorname{tr}(\rho_0 \rho_f) = 0$ implies that $\rho_0 = \rho_2$. In this case, the use of the initial control $u_1(t) = S \sin(\omega_{21}t)$ ($t \in [0, t']$) leads to $\operatorname{tr}(\rho(t')\rho_f) \neq 0$. Then, Conclusion ii) guarantees that a system trajectory starting from $\rho(t')$ necessarily converges to ρ_f .

5 Approximate bang-bang Lyapunov control

In Section 4, we proposed a switching design method between Lyapunov control schemes to achieve improved performance. However, the switching points are not easy to determine for a general case. In this section, we further propose two approximate bang-bang (ABB) Lyapunov control approaches that can achieve rapidly convergent control (Kuang *et al.*, 2014).

5.1 ABB Lyapunov control design

The first ABB Lyapunov control law is designed as

$$u_k(T_k) = \frac{2S_k}{1 + e^{\gamma_k T_k}} - S_k, \ (k = 1, \cdots, m), \qquad (39)$$

where $S_k > 0$ is the maximum admissible strength of the control field u_k , and $\gamma_k > 0$ is a parameter used to adjust the hardness of the control function. The bigger γ_k is, the harder the characteristic of $u_k(T_k)$ is. As $\gamma_k \to +\infty$, the characteristic of $u_k(T_k)$ approaches the bang-bang Lyapunov control in (25).

The second ABB Lyapunov control law is designed as

$$u_k(T_k) = \frac{-S_k T_k}{|T_k| + \eta_k}, \ (k = 1, \cdots, m),$$
 (40)

where $S_k > 0$ is the maximum admissible strength of the control field u_k , and $\eta_k > 0$ is a parameter used to adjust the hardness of the control function. Here, the smaller η_k is, the harder the characteristic of $u_k(T_k)$ is. Likewise, as $\eta_k \to 0^+$, the characteristic of $u_k(T_k)$ approaches the bang-bang Lyapunov control in (25). The two smooth control laws (39) and (40) can show similar characteristics to bang-bang Lyapunov control by choosing appropriate hardness parameters. Hence, we call them approximate bang-bang (ABB) Lyapunov controls.

The ABB Lyapunov control laws (39) and (40) are two special forms of the smooth control law (10). Therefore, the convergence results in Theorems 1, 2, and 3 naturally hold for these ABB control laws. That is to say, with the conditions in Theorem 2 or Theorem 3, the corresponding ABB Lyapunov control laws (39) and (40) are always stable.

5.2 Further construction of P

Since control functions (39) and (40) are continuously differentiable, the qualitative construction relation of Pin Theorems 2 and 3 guarantees convergence to the target state. In order to speed up the control process in the early stages, we can design diagonal elements of P such that the early-stage control has a bang-bang property.

Without loss of generality, we assume that the target state is the N-th eigenstate, i.e., $\rho_f = \rho_N$. Consider the construction relation of P in Theorems 2 and 3, we denote P, ρ, H_0 and H_k as the following block forms:

$$P \triangleq \begin{bmatrix} pI_{N-1} & 0\\ 0 & p_f \end{bmatrix} = \begin{bmatrix} pI_{N-1} & 0\\ 0 & p_N \end{bmatrix}, \quad (41)$$

$$\rho \triangleq \begin{bmatrix} \rho^{\#1} & \rho^{\#2} \\ (\rho^{\#2})^{\dagger} & \rho_{ff} \end{bmatrix} = \begin{bmatrix} \rho^{\#1} & \rho^{\#2} \\ (\rho^{\#2})^{\dagger} & \rho_{NN} \end{bmatrix}, \quad (42)$$

$$H_0 \triangleq \begin{bmatrix} H_0^{\# 1} & 0\\ 0 & \lambda_N \end{bmatrix},\tag{43}$$

$$H_{k} \triangleq \begin{bmatrix} H_{k}^{\#1} & H_{k}^{\#2} \\ (H_{k}^{\#1})^{\dagger} & (H_{k})_{NN} \end{bmatrix} \triangleq \begin{bmatrix} H_{k}^{\#1} & R_{k} \\ R_{k}^{\dagger} & (H_{k})_{NN} \end{bmatrix}, \quad (44)$$

where I_{N-1} is identity matrix of order N-1; $\rho^{\#1}$, $H_0^{\#1}$, and $H_k^{\#1}$ are Hermitian matrices of order N-1, and

 $H_0^{\#1} = \text{diag}[\lambda_1, \cdots, \lambda_{N-1}]; \rho^{\#2} \text{ and } R_k = H_k^{\#2} \text{ are column vectors of dimension } N-1; \text{ and } \rho_{NN} = \rho_{ff} \text{ and } (H_k)_{NN} \text{ are real numbers.}$

Calculating $T_1(t)$ gives

$$T_{k}(t) = -i(p - p_{N}) \operatorname{tr} \left(\begin{bmatrix} \rho^{\#1}(t) & \rho^{\#2}(t) \\ (\rho^{\#2}(t))^{\dagger} & \rho_{NN}(t) \end{bmatrix} \begin{bmatrix} 0 & R_{k} \\ -R_{k}^{\dagger} & 0 \end{bmatrix} \right) \\ = -2(p - p_{N}) \cdot \Im \langle R_{k} | \rho^{\#2}(t) \rangle.$$
(45)

Since the evolution state starting from any initial pure state always stays, we can obtain an estimate of the amplitude of $T_k(t)$ as:

$$\begin{aligned} |T_{k}(t)| &= 2(p - p_{N}) \cdot |\Im \langle R_{k} | \rho^{\#2}(t) \rangle| \\ &\leq 2(p - p_{N}) \cdot |\langle R_{k} | \rho^{\#2}(t) \rangle| \\ &\leq 2(p - p_{N}) \cdot ||R_{k}|| \cdot ||\rho^{\#2}(t)|| \\ &= 2(p - p_{N}) \cdot ||R_{k}|| \cdot \\ &\sqrt{\rho_{11}\rho_{NN} + \dots + \rho_{N-1,N-1}\rho_{NN}} \\ &= 2(p - p_{N}) \cdot ||R_{k}|| \cdot \sqrt{(1 - \rho_{NN}(t))\rho_{NN}(t)} \\ &\leq (p - p_{N}) \cdot ||R_{k}||. \end{aligned}$$

For (46), when $\operatorname{tr}(\rho_0 \rho_f) < \frac{1}{2}$, $|T_k(t)|$ can reach the maximum value $(p - p_N) ||R_k||$ during the evolution process.

Assume that the initial state ρ_0 satisfies $\operatorname{tr}(\rho_0 \rho_f) < \frac{1}{2}$ and that the control laws in (39) and (40) are regarded as having the bang-bang property when the control value reaches βS , ($\beta \approx 1, \beta < 1$). In this case, we calculate from (39) and (40) that $|T_k| = \frac{1}{\gamma_k} \ln \frac{1+\beta}{1-\beta}$ and $|T_k| = \frac{\beta}{1-\beta} \eta_k$. Thus, when $p-p_f$ satisfies $(p-p_f) ||R_k|| > \frac{1}{\gamma_k} \ln \frac{1+\beta}{1+\beta}$ and $(p-p_f) ||R_k|| > \frac{\beta}{1-\beta} \eta_k$, respectively, the bang-bang property will be dominant in the control process. These two expressions imply that, when γ_k is relatively small or η_k is relatively large, $p - p_f$ should be large, and vice versa. The selection can also be explained as follows. When γ_k is very large or η_k is very small, a large $p - p_f$ will put $|T_k|$ in the saturation regions of the functions (39) and (40). This makes the whole control process similar to the bang-bang Lyapunov control in (25).

6 Numerical Examples

In this section, we present several numerical examples to demonstrate the performance of the proposed rapid Lyapunov control strategies. In the first example of two-level quantum systems, we compare the standard Lyapunov control, the switching Lyapunov control and ABB Lyapunov control. In the two examples for three-level quantum systems and two-qubit superconducting systems, the ABB Lyapunov control strategies are compared with

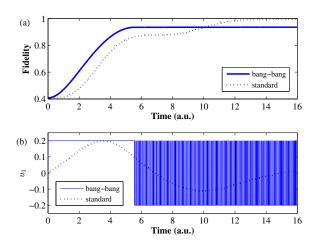


Fig. 1. The evolution curves of the fidelities with the target state (Fig. 1(a)) and the control fields (Fig. 1(b)) under the bang-bang Lyapunov control and the standard Lyapunov control, where the bang-bang Lyapunov control shows a high-frequency oscillation phenomenon.

the standard Lyapunov control. We also present numerical results for a 256-dimensional system of 8 qubits to show the extensibility of the rapid ABB Lyapunov design approach to N-level quantum systems.

6.1 Two-level quantum system

Consider two-level system (29) where $H_0 = \begin{bmatrix} 0, 4 & 0 \\ 0 & 0 \end{bmatrix}$ and $H_1 = \begin{bmatrix} 1 & 0 \\ 1 & 0 \end{bmatrix}$; the maximum admissible strength of the control field is S = 0.2; the initial pure state and the target eigenstate are given as $\rho_0 = \frac{1}{6} \begin{bmatrix} 1 & \sqrt{5} \\ \sqrt{5} & 5 \end{bmatrix}$ and $\rho_f = \begin{bmatrix} 1 & 0 \\ 0 & 0 \end{bmatrix}$, respectively. According to Theorem 2 or Theorem 3, we set P = diag[0.5, 1].

We present simulation results first for bang-bang Lyapunov control (25) and standard Lyapunov control (11); then for switching control (38). In order to compare the control effect of the two classes of rapid Lyapunov control methods, we also present the simulation results for approximate bang-bang Lyapunov control (39) with k = 1in Section 5. In simulations, we let the control gain in (11) and (38) be $K_1 = 0.4$ such that the maximum value of the standard Lyapunov control can reach up to the maximum admissible strength S = 0.2. Through multiple simulations, we choose $\gamma_1 = 11$ in (39) such that AB-B Lyapunov control (39) can achieve rapid convergence. Simulation results are shown in Fig. 1 and Fig. 2.

Fig. 1 shows the evolution curves of fidelities with the target state and the control fields under the bang-bang Lyapunov control and the standard Lyapunov control. It can be seen from Fig. 1(a) that the standard Lyapunov control achieves convergence to the target state; and that the bang-bang Lyapunov control has better rapid-

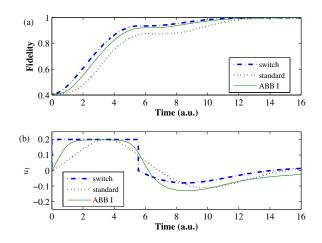


Fig. 2. The evolution curves of fidelities with the target state (Fig. 2(a)) and the control fields (Fig. 2(b)) under switching Lyapunov control (38) and ABB Lyapunov control (39) (ABB I).

ness in the early stages but a high-frequency oscillation phenomenon occurs from t = 5.5 as shown in Fig. 1(b).

Fig. 2 shows the evolution curves of fidelities with the target state, and the control fields under the switching Lyapunov control, the approximate bang-bang Lyapunov control, and the standard Lyapunov control. It can be seen from Fig. 2 that these two classes of rapid Lyapunov controls have similar control performance and achieve excellent convergence to the target state. They have better rapidness than the standard Lyapunov control has slightly better rapidly convergence than the ABB Lyapunov control in (39). This is because that switching Lyapunov control value 0.2 in the early stages (see Fig. 2(b)).

6.2 Ξ -type three-level system

Consider a three-level system with Ξ -type configuration. This system is controlled by only one control field, and its internal and control Hamiltonians are given as $H_0 = \begin{bmatrix} 0 & 0 & 0 \\ 0 & 0 & 0 \\ 0 & 0 & 0 \end{bmatrix}$ and $H_1 = \begin{bmatrix} 1 & 0 & 1 \\ 1 & 0 & 1 \\ 0 & 1 & 0 \end{bmatrix}$, respectively. Assume that the maximum admissible strength of the control field is 0.1, and that the target state is the second eigenstate of the system, i.e., $\rho_f = |\lambda_2\rangle \langle \lambda_2|$. Based on Theorems 2 and 3, ρ_f is isolated in the invariant set, and any system trajectory starting from initial pure states necessarily converges to ρ_f under the action of control law (10) or (24) with the control function forms of (39) or (40).

Assume that the initial state is given as $\rho_0 = \frac{1}{3} \begin{bmatrix} 1 & 1 & 1 \\ 1 & 1 & 1 \\ 1 & 1 & 1 \end{bmatrix}$. In order to compare with standard Lyapunov control (11), we choose $K_1 = 0.155$ in (11) so that the maximum strength of the standard Lyapunov

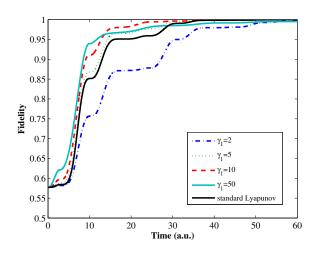


Fig. 3. The time evolution of the fidelities under standard Lyapunov control (11) and approximate bang-bang Lyapunov control (39) with different hardness parameter values.

control can reach the maximum admissible strength of the control field 0.1. Based on Theorem 2, we set P = diag [1, 0.5, 1], choose (39) as the control law and set its hardness parameter as $\gamma_1 = 2, 5, 10, 50$, respectively. The simulation results are shown in Fig. 3.

It can be seen from Fig. 3 that, as the hardness parameter increases, the rapidness of approximate bang-bang Lyapunov control (39) is reinforced. At the same time its convergence rate decreases in the later stages. Based on simulation experiments, when $5 \leq \gamma_1 \leq 10$, we can obtain improved control performance compared with the standard Lyapunov control for this system, considering both rapidness and convergence.

6.3 Superconducting qubit systems

In this subsection, we consider the control problem of superconducting quantum systems of multi qubits. Superducting qubits have been recognized as promising quantum information processing units due to their scalability and design flexibility (Clarke & Wilhelm , 2008; You & Nori , 2005; Xiang *et al.*, 2013). Superconducting qubits can behave quantum mechanically while they can be controlled by adjusting some classical quantities such as currents and voltages.

Let us first consider the coupled two-qubit system in Wendin & Shumeiko (2006) where two charge qubits are coupled via an LC-oscillator. The system model can be described as

$$\dot{\rho}(t) = -i \left[w_1 \sigma_z^{(1)} \otimes I_2 + w_2 I_2 \otimes \sigma_z^{(2)} + u_1 \sigma_x^{(1)} \otimes I_2 + u_2 I_2 \otimes \sigma_x^{(2)} + u_{12} \sigma_x^{(1)} \otimes \sigma_x^{(2)}, \ \rho(t) \right], \quad (47)$$

where $I_2 = \begin{bmatrix} 1 & 0 \\ 0 & 1 \end{bmatrix}$; $\sigma_z^{(1)} = \sigma_z^{(2)} = \begin{bmatrix} 1 & 0 \\ 0 & -1 \end{bmatrix}$ and $\sigma_x^{(1)} = \sigma_x^{(2)} = \begin{bmatrix} 1 & 0 \\ 1 & 0 \end{bmatrix}$ are the Pauli matrices along the z and x directions,

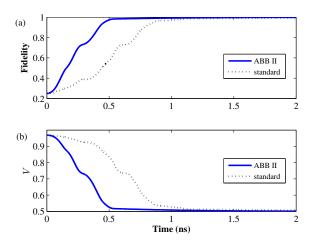


Fig. 4. The evolution curves of the fidelities (Fig. 4(a)) and the Lyapunov functions (Fig. 4(b)) under ABB Lyapunov control (40) (ABB II) and standard Lyapunov control (11) on a two-qubit superconducting system.

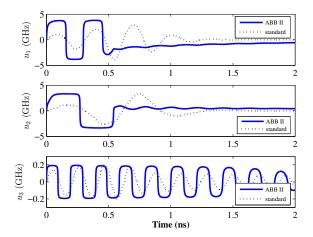


Fig. 5. The evolution curves of the three control fields under ABB Lyapunov control (40) (ABB II) and standard Lyapunov control (11) on a two-qubit superconducting system, in which the blue solid lines are the evolution curves of the ABB Lyapunov control, and the black dotted lines correspond to the standard Lyapunov control.

respectively. Considering the experimental parameters (Pashkin *et al.*, 2003), we assume that these control fields satisfy the following constraints: $1 \text{ GHz} \le |w_j| \le 20 \text{ GHz}, |u_j| \le 10 \text{ GHz}, (j = 1, 2)$; and $|u_{12}| \le 0.5 \text{ GHz}$.

Assume that the target state is $\rho_f = |\lambda_1\rangle\langle\lambda_1|$. For simplicity, we let $w_1 = 10 \text{ GHz}$, $w_2 = 5 \text{ GHz}$, and $u_{12} = u_3$. Thus, model (47) can be written as

$$\dot{\rho}(t) = -i \Big[H_0 + \sum_{k=1}^3 u_k(t) H_k, \ \rho(t) \Big], \qquad (48)$$

where $H_0 = \text{diag} [15, 5, -5, -15], H_1 = \sigma_x^{(1)} \otimes I_2, H_2 = I_2 \otimes \sigma_x^{(2)}, H_3 = \sigma_x^{(1)} \otimes \sigma_x^{(2)}, |u_j(t)| \le 10 \text{ GHz} (j = 1, 2),$ and $|u_3(t)| \le 0.5 \text{ GHz}.$ The initial state is given as the pure state $\rho_0 = \frac{1}{16} \begin{bmatrix} 1 & 1 & 1 & \sqrt{13} \\ 1 & 1 & 1 & \sqrt{13} \\ \frac{1}{\sqrt{13}} & \sqrt{13} & \sqrt{13} \end{bmatrix}.$

Set P = diag[0.5, 1, 1, 1], and choose (40) as our control law. For comparison with the standard Lyapunov control, we choose $K_1 = 15$, $K_2 = 12$, and $K_3 = 0.6$ for standard Lyapunov control (11). According to simulation results, we know that the maximum values of the control fields are 3.9, 3.4, and 0.2, respectively. Therefore, we set these three values to be the maximum admissible strengths of the three approximate bang-bang Lyapunov control fields, i.e., $S_1 = 3.9$, $S_2 = 3.4$, and $S_3 = 0.2$. Further, we choose their hardness parameters as $\eta_1 = \eta_2 = 0.005$, and $\eta_3 = 0.01$, respectively. The simulation results are shown in Fig. 4 and Fig. 5. It can be seen from Fig. 4 that both ABB Lyapunov control (40) and standard Lyapunov control (11) achieve convergence, but the rapidness of ABB Lyapunov control (40) is better than that of standard Lyapunov control (11). Fig. 5 shows that the three control fields associated with ABB Lyapunov control (40) have a bang-bang like property in the early stages of the control, which speeds up the control process.

Now, we extend the application of our method to an eight-qubit system in which condition (5) cannot be satisfied. We assume that the system has a similar structure to a one-dimensional spin chain and fifteen control degrees of freedom are considered. Denote $I_2^{\otimes(k)}$ as the tensor product of $k \ 2 \times 2$ identity matrices and $I_2^{\otimes(0)} = 1$. The system dynamics can be described by

$$\dot{\rho}(t) = -i \Big[H_0 + \sum_{k=1}^{15} u_k(t) H_k, \ \rho(t) \Big], \qquad (49)$$

where $H_0 = \sum_{k=1}^8 w_k I_2^{\otimes (k-1)} \otimes \sigma_z^{(k)} \otimes I_2^{\otimes (8-k)}, H_k =$ $\begin{cases} I_2^{\otimes (k-1)} \otimes \sigma_x^{(k)} \otimes I_2^{\otimes (8-k)} & (k=1,\cdots,8) \\ I_2^{\otimes (k-9)} \otimes \sigma_x^{(k-8)} \otimes \sigma_x^{(k-7)} \otimes I_2^{\otimes (15-k)} & (k=9,\cdots,15) \\ |u_k(t)| \leq 10 \text{ GHz } (k=1,\cdots,8), \text{ and } |u_k(t)| \leq 0.5 \text{ GHz} \\ (k=9,\cdots,15). \end{cases}$

We assume that the target state is $\rho_f = |\lambda_1\rangle\langle\lambda_1|$ and take $w_1 = 18 \text{ GHz}$, $w_2 = 16 \text{ GHz}$, $w_3 = 12 \text{ GHz}$, $w_4 = 9 \text{ GHz}$, $w_5 = 6.5 \text{ GHz}$, $w_6 = 5 \text{ GHz}$, $w_7 = 1.8 \text{ GHz}$, and $w_8 = 0.8 \text{ GHz}$. The initial state is given as $\rho_0 = |\psi_0\rangle\langle\psi_0|$, where $|\psi_0\rangle = \frac{1}{20}(|\lambda_1\rangle + |\lambda_3\rangle + 10|\lambda_5\rangle + |\lambda_7\rangle + 14|\lambda_9\rangle + 10|\lambda_{13}\rangle + |\lambda_{256}\rangle$). Also, we set $P = \text{diag}[0.5, 1, 1, \cdots, 1]$ and choose (39) as our control law with $S_1 = \cdots = S_8 = 4$, $S_9 = \cdots = S_{15} = 0.4$, $\gamma_1 = \cdots = \gamma_8 = 30$, and $\gamma_9 = \cdots = \gamma_{15} = 60$. The simulation result is shown in

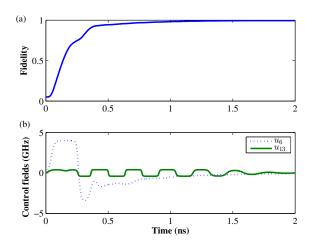


Fig. 6. (a) The evolution curves of the fidelity with the target state and (b) some control fields under ABB Lyapunov control (39) for an eight-qubit superconducting system, where only two (u_6 and u_{13}) of the fifteen control fields are plotted and the others are omitted.

Fig. 6. From Fig. 6 it is clear that a high-fidelity state transfer to the target state is achieved.

7 Conclusion

In this paper, we have designed a switching Lyapunov control strategy between the bang-bang Lyapunov control and standard Lyapunov control and two approximate bang-bang Lyapunov control laws. These Lyapunov control laws can achieve rapidly convergent control for quantum systems by choosing appropriate parameters. In particular, convergence has been analyzed via the LaSalle invariance principle, and a construction method for the degrees of freedom in the Lyapunov function has been provided. We have also derived a sufficient condition for the existence of high-frequency oscillations that can be used for switching Lyapunov control design. Simulation experiments showed that the proposed Lyapunov control methods can achieve improved performance for manipulating quantum systems. Further research includes optimizing these parameters in the control laws, and comparing the proposed rapid control method with time optimal control for high-dimensional quantum systems (Glaser et al., 2015; Ryan et al., 2008).

Appendix A: Robustness of open-loop quantum control

Possible perturbations to quantum system (1) include perturbations of the internal Hamiltonian H_0 , and perturbations in the control Hamiltonian H_k , inaccuracy in the control law, and inaccuracy in the initial states.

We discuss perturbations in the Hamiltonian and denote the perturbations in the internal and control Hamiltonians as δH_0 and δH_k , respectively, where δH_0 is a real diagonal matrix and δH_k are Hermitian matrices. Thus, the internal and control Hamiltonians with perturbations can be written as $\tilde{H}_0 = H_0 + \delta H_0$ and $\tilde{H}_k =$ $H_k + \delta H_k$, respectively. We call model (1) the nominal system and the system with δH_0 and δH_k the perturbed system. Define $\Delta H \triangleq \delta H_0 + \sum_{k=1}^m \delta H_k u_k(t)$. Then, the dynamics of the perturbed system can be described as

$$\dot{\tilde{\rho}}(t) = -i \Big[\Big(H_0 + \sum_{k=1}^m H_k u_k(t) \Big) + \Delta H, \, \tilde{\rho}(t) \Big], \quad (50)$$

where the Hermitian matrix ΔH is the uncertainty in the Hamiltonian H(t).

We assume that the uncertainty ΔH satisfies $\|\Delta H\| \leq \varepsilon$ and that the introduction of ΔH does not break conditions (4) and (5), i.e., $\tilde{\omega}_{af} \neq \tilde{\omega}_{bf}$ $(a \neq b \neq f)$, where $\tilde{\omega}_{ab} \triangleq \tilde{\lambda}_a - \tilde{\lambda}_b$ and $\tilde{\lambda}_a$ are the diagonal elements of $\tilde{H}_0 =$ diag $[\tilde{\lambda}_1, \tilde{\lambda}_2, \cdots, \tilde{\lambda}_N]$; and $(\tilde{H}_{k'})_{jf} \neq 0$ $(j \neq f; \exists k' \in$ $\{1, 2, \cdots, m\})$. Now, we examine the effect of the uncertainty ΔH on the quantum system.

Theorem 10 We assume $\|\Delta H\| \leq \varepsilon$. For any initial pure state ρ_0 , the states of nominal system (1) and perturbed system (50) satisfy $\|\tilde{\rho}(t) - \rho(t)\| \leq \min\{e^{2t\varepsilon} - 1, 2\}$ $(t \geq 0)$. If $\|\rho(T) - \rho_f\| = \xi_1$ at a finite time T, then for an arbitrarily given ξ $(\xi_1 \leq \xi)$, when $\varepsilon \leq \frac{\ln(1+\xi-\xi_1)}{2T}$, the distance between $\tilde{\rho}(T)$ and the target state satisfies $\|\tilde{\rho}(T) - \rho_f\| \leq \xi$.

PROOF. Similar to (2), we write perturbed system (50) in terms of its time evolution operators $\widetilde{U}(t)$ as follows:

$$\widetilde{U}(t) = -i \big(H(t) + \Delta H \big) \widetilde{U}(t), \ \widetilde{U}(0) = I.$$
(51)

Since both $\tilde{U}(t)$ and U(t) are unitary matrices, we let

$$U(t) = U(t)Q(t).$$
(52)

Differentiating both sides of (52) with respect to t and considering (2) and (51), we have

$$i\dot{Q}(t) = \left(U^{\dagger}(t)\Delta HU(t)\right)Q(t), \ Q(0) = I.$$
(53)

Define $U^{\dagger}(t)\Delta HU(t) \triangleq \Gamma(t)$. We have $\|\Gamma(t)\| \leq \|\Delta H\| \leq \varepsilon$. The Dyson series solution of (53) is the following time-ordered integral

$$Q(t) = I + \sum_{n=1}^{\infty} (-i)^n \int_0^t \mathrm{d}t_1 \int_0^{t_1} \mathrm{d}t_2 \cdots$$
$$\int_0^{t_{n-1}} \mathrm{d}t_n \Gamma(t_1) \Gamma(t_2) \cdots \Gamma(t_n) \triangleq I + W(t), \quad (54)$$

where $t \ge t_1 \ge t_2 \ge \cdots \ge t_n \ge 0$. Considering $\|\Gamma(t)\| \le \varepsilon$, we have

$$\|W(t)\| = \|W^{\dagger}(t)\| \leq \sum_{n=1}^{\infty} \varepsilon^n \int_0^t \mathrm{d}t_1 \int_0^{t_1} \mathrm{d}t_2 \cdots$$
$$\int_0^{t_{n-1}} \mathrm{d}t_n = \sum_{n=1}^{\infty} \varepsilon^n \frac{t^n}{n!} = e^{t\varepsilon} - 1.$$
(55)

For any initial state $\rho(0) = \rho_0$, we have

$$\begin{split} \|\Delta\rho(t)\| &\triangleq \|\tilde{\rho}(t) - \rho(t)\| \\ &= \|U(t)Q(t)\rho_0Q^{\dagger}(t)U^{\dagger}(t) - U(t)\rho_0U^{\dagger}(t)\| \\ &= \|Q(t)\rho_0Q^{\dagger}(t) - \rho_0\| \\ &= \|\rho_0W^{\dagger}(t) + W(t)\rho_0 + W(t)\rho_0W^{\dagger}(t)\| \\ &\leq \|\rho_0W^{\dagger}(t)\| + \|W(t)\rho_0\| + \|W(t)\rho_0W^{\dagger}(t)\| \\ &\leq \|W^{\dagger}(t)\| + \|W(t)\| + \|W(t)\|^2 \\ &\leq e^{2t\varepsilon} - 1. \end{split}$$
(56)

Considering $\|\tilde{\rho}(t) - \rho(t)\| \leq 2$, we have

$$\|\Delta\rho(t)\| \le \min\{e^{2t\varepsilon} - 1, 2\}.$$
(57)

For perturbed system (50), when $\|\rho(T) - \rho_f\| = \xi_1$,

$$\|\tilde{\rho}(T) - \rho_f\| \le \|\Delta\rho(T)\| + \|\rho(T) - \rho_f\|$$
$$\le e^{2T\varepsilon} - 1 + \xi_1.$$
(58)

Hence, when $\varepsilon \leq \frac{\ln(1+\xi-\xi_1)}{2T}$, we have $\|\tilde{\rho}(T) - \rho_f\| \leq \xi$.

Theorem 10 shows that, for given ξ and ξ_1 , if nominal system (1) can approach the target state within a shorter time period, perturbed system (50) can tolerate larger perturbations when guaranteeing given performance. That is to say, a rapidly convergent control for nominal system (1) may lead to improved robustness.

Appendix B: Switching between bang-bang Lyapunov controls with different strengths

Here, we can design another switching Lyapunov control strategy for two-level quantum systems in Section 4, i.e., switching between bang-bang Lyapunov controls with different control bounds.

Observing the high-frequency oscillation condition for two-level systems in Theorem 5, it is clear that reducing the bang-bang Lyapunov control strength can avoid high-frequency oscillations. This observation inspires us to develop a new switching design strategy involving switching between bang-bang Lyapunov controls with different control bounds. Assume that the state $\rho(\tilde{0})$ at the zero point $\tilde{0}$ of $T_1(t)$ satisfies high-frequency oscillation condition (30) in bang-bang Lyapunov control (25). In theory, any positive number such that the high-frequency oscillation condition is not satisfied may be chosen as the strength of the new bang-bang Lyapunov control. The selection of strengths is not unique. For instance, we can design the following bang-bang control strength:

$$S(\tilde{0}^{+}) = \frac{\mu_1 \omega_{12} |\rho_{12}(0)|}{|r|(\rho_{11}(\tilde{0}) - \rho_{22}(\tilde{0}))},$$
(59)

where $S(\tilde{0}^+)$ represents the first strength of the bangbang Lyapunov control after time $\tilde{0}$; and $\mu_1 \in (0,1)$ is a constant guaranteeing that the new control strength does not satisfy the high-frequency oscillation condition.

Considering the fact that $0 \leq 2\sqrt{(1-\rho_{11}(t))\rho_{11}}(t) = 2|\rho_{12}(t)| \leq 1$ and $|\rho_{12}(t)| \to 0$ as $t \to \infty$, we may design a coefficient-varying bang-bang control strength as

$$S(\tilde{0}^{+}) = \frac{2\mu_2\omega_{12}|\rho_{12}(\tilde{0})|^2}{|r|(\rho_{11}(\tilde{0}) - \rho_{22}(\tilde{0}))},$$
(60)

where the constant $\mu_2 \in (0, 1)$ can be properly chosen. It is clear that the coefficient $2\mu_2|\rho_{12}(\tilde{0})|$ also guarantees that high-frequency oscillation condition (30) does not hold. Hence, we can use the following switching control law for two-level system (29):

$$u_{1}(t) = \begin{cases} -S(\tilde{0}^{+}) \cdot \operatorname{sgn}(T_{1}(t)), \left(\frac{|r|(\rho_{11}(\tilde{0}) - \rho_{22}(\tilde{0}))}{|\rho_{12}(\tilde{0})|} \\ \geq \frac{\omega_{12}}{S(\tilde{0}^{-})}, \rho_{12}(\tilde{0}) \neq 0 \right) \\ -S(\tilde{0}^{-}) \cdot \operatorname{sgn}(T_{1}(t)), \text{ otherwise} \end{cases}$$
(61)

where $S(\tilde{0}^-)$ represents the last strength of the bangbang Lyapunov control before time $\tilde{0}$. In particular, the strength of the bang-bang Lyapunov control before the first zero point is S.

References

- Albertini, F., & D'Alessandro, D. (2003). Notions of controllability for bilinear multilevel quantum systems. *IEEE Transactions on Automatic Control*, 48(8), 1399-1403.
- Altafini, C. (2007). Feedback stabilization of isospectral control systems on complex flag manifolds: application to quantum ensembles. *IEEE Transactions on Automatic Control*, 52(11), 2019-2028.
- Altafini, C., & Ticozzi, F. (2012). Modeling and control of quantum systems: an introduction. *IEEE Transac*tions on Automatic Control, 57(8), 1898-1917.

- Beauchard, K., Coron, J. M., Mirrahimi, M., & Rouchon, P. (2007). Implicit Lyapunov control of finite dimensional Schrödinger equations. Systems & Control Letters, 56(5), 388-395.
- Beauchard, K., Da Silva, P. S. P., & Rouchon, P. (2012). Stabilization for an ensemble of half-spin systems. Automatica, 48(1), 68-76.
- Bonnard, B., & Sugny, D. (2009). Time-minimal control of dissipative two-level quantum systems: the integrable case. SIAM Journal on Control and Optimization, 48(3), 1289-1308.
- Clarke, J., & Wilhelm, F. K. (2008). Superconducting quantum bits. *Nature*, 453(7198), 1031-1042.
- Cui, W., & Nori, F. (2013). Feedback control of Rabioscillations in circuit QED. *Physical Review A*, 88(6), 063823.
- D'Alessandro, D. (2007). Introduction to Quantum Control and Dynamics. Taylor and Francis Group, Boca Raton.
- Dolde, F., Bergholm, V., Wang, Y., Jakobi, I., Naydenov, B., Pezzagna, S., Meijer, J., Jelezko, F., Neumann, P., Schulte-Herbrüggen, T., Biamonte, J., & Wrachtrup, J. (2014). High-fidelity spin entanglement using optimal control. *Nature Communications*, 5, 3371.
- Dong, D., Chen, C., Qi, B., Petersen, I. R., & Nori, F. (2015). Robust manipulation of superconducting qubits in the presence of fluctuations. *Scientific Reports*, 5, 7873.
- Dong, D., Mabrok, M. A., Petersen, I. R., Qi, B., Chen, C., & Rabitz, H. (2015). Sampling-based learning control for quantum systems with uncertainties. *IEEE Transactions on Control Systems Technology*, 23(6), 2155-2166.
- Dong, D., & Petersen, I. R. (2009). Sliding mode control of quantum systems. New Journal of Physics, 11(10), 105033.
- Dong, D., & Petersen, I. R. (2010). Quantum control theory and applications: A survey. *IET Control The*ory & Applications, 4(12), 2651-2671.
- Dong, D., & Petersen, I. R. (2012a). Sliding mode control of two-level quantum systems. *Automatica*, 48(5), 725-735.
- Dong, D., & Petersen, I. R. (2012b). Notes on sliding mode control of two-level quantum systems. Automatica, 48(12), 3089-3097.
- Glaser, S. J., Boscain, U., Calarco, T., Koch, C. P., Köckenberger, W., Kosloff, R., Kuprov, I., Luy, B., Schirmer, S. G., Schulte-Herbrüggen, T., Sugny, D., & Wilhelm, F. K. (2015). Training Schrödinger's cat: quantum optimal control. *The European Physical Journal D*, 69(12), 279.
- Hou, S. C., Khan, M. A., Yi, X. X., Dong, D., & Petersen, I. R. (2012). Optimal Lyapunov-based quantum control for quantum systems. *Physical Review A*, 86(2), 022321.
- James, M. R., Nurdin, H. I., & Petersen, I. R. (2008). H^{∞} control of linear quantum stochastic systems. *IEEE Transactions on Automatic Control*, 53(8), 1787-1803. Khaneja, N., Glaser, S. J., & Brockett, R. (2002). Sub-
- 14

Riemannian geometry and time optimal control of three spin systems: quantum gates and coherence transfer. *Physical Review* A, 65(3), 032301.

- Kosut, R. L., Grace, M. D., & Brif, C. (2013). Robust control of quantum gates via sequential convex programming. *Physical Review A*, 88(5), 052326.
- Kuang, S., & Cong, S. (2008). Lyapunov control methods of closed quantum systems. *Automatica*, 44(1), 98-108.
- Kuang, S., Dong, D., & Petersen, I. R. (2014). Approximate bang-bang Lyapunov control for closed quantum systems. In *Proceedings of the 2014 Australian Control Conference*, 17-18 November, Canberra, Australia.
- Kuklinski, J. R., Gaubatz, U., Hioe, F. T., & Bergmann, K. (1989). Adiabatic population transfer in a threelevel system driven by delayed laser pulses. *Physical Review A*, 40(11), 6741-6744.
- Mirrahimi, M., Rouchon, P., & Turinici, G. (2005). Lyapunov control of bilinear Schrödinger equations. Automatica, 41(11), 1987-1994.
- Nurdin, H. I., James, M. R., & Petersen, I. R. (2009). Coherent quantum LQG control. Automatica, 45(8), 1837-1846.
- Pan, Y., Amini, H., Miao, Z., Gough, J., Ugrinovskii, V., & James, M. R. (2014). Heisenberg picture approach to the stability of quantum Markov systems. *Journal* of Mathematical Physics, 55(6), 062701.
- Pashkin, Y. A., Yamamoto, T., Astafiev, O., Nakamura, Y., Averin, D. V., & Tsai, J. S. (2003). Quantum oscillations in two coupled charge qubits. *Nature*, 421(6925), 823-826.
- Petersen, I. R., Ugrinovskii, V., & James, M. R. (2012). Robust stability of uncertain linear quantum systems. *Philosophical Transactions of the Royal Society* A: Mathematical, Physical and Engineering Sciences, 370(1979), 5354-5363.
- Qi, B. (2013). A two-step strategy for stabilizing control of quantum systems with uncertainties. *Automatica*, 49(3), 834-839.
- Qi, B., Pan, H., & Guo, L. (2013). Further results on stabilizing control of quantum systems. *IEEE Trans*actions on Automatic Control, 58(5), 1349-1354.
- Riviello, G., Brif, C., Long, R., Wu, R. B., Tibbetts, K. M., Ho, T. S., & Rabitz, H. (2014). Searching for quantum optimal control fields in the presence of singular critical points. *Physical Review A*, 90(1), 013404.
- Ruths, J., & Li, J. S. (2012). Optimal control of inhomogeneous ensembles. *IEEE Transactions on Automatic Control*, 57(8), 2021-2032.
- Ryan, C., Negrevergne, C., Laforest, M., Knill, E., & Laflamme, R. (2008). Liquid-state nuclear magnetic resonance as a testbed for developing quantum control methods. *Physical Review A*, 78(1), 012328.
- Shapiro, E. A., Milner, V., Menzel-Jones, C., & Shapiro, M. (2007). Piecewise adiabatic passage with a series of femtosecond pulses. *Physical Review Letters*, 99(3), 033002.
- Stefanatos, D. (2013). Optimal shortcuts to adiabaticity for a quantum piston. *Automatica*, 49(10), 3079-3083. Sugawara, M. (2003). General formulation of locally de-

signed coherent control theory for quantum system. The Journal of Chemical Physics, 118(15), 6784-6800.

- Ticozzi, F., & Viola, L. (2009). Analysis and synthesis of attractive quantum Markovian dynamics. *Automati*ca, 45(9), 2002-2009.
- Wang, X., & Schirmer, S. G. (2010a). Analysis of effectiveness of Lyapunov control for non-generic quantum states. *IEEE Transactions on Automatic Control*, 55(6), 1406-1411.
- Wang, X., & Schirmer, S. G. (2010b). Analysis of Lyapunov method for control of quantum states. *IEEE Transactions on Automatic Control*, 55(10), 2259-2270.
- Wang, L. C., Hou, S. C., Yi, X. X., Dong, D., & Petersen, I. R. (2014). Optimal Lyapunov quantum control of two-level systems: Convergence and extended techniques. *Physics Letters A*, 378(16), 1074-1080.
- Weaver, N. (2000). Time-optimal control of finite quantum systems. Journal of Mathematical Physics, 41(8), 5262-5269.
- Wendin, G., & Shumeiko, V. S. (2006). In Handbook of Theoretical and Computational Nanotechnology, edited by M. Rieth & W. Schommers, (American Scientific Publishers, Los Angeles), Chap. 12; arXiv: condmat/0508729.
- Wiseman, H. M., & Milburn, G. J. (2009). Quantum Measurement and Control. Cambridge University Press.
- Xiang, Z. L., Ashhab, S., You, J. Q., & Nori, F. (2013). Hybrid quantum circuits: Superconducting circuits interacting with other quantum systems. *Reviews of Modern Physics*, 85(2), 623-653.
- Yamamoto, N., & Bouten, L. (2009). Quantum risksensitive estimation and robustness. *IEEE Transac*tions on Automatic Control, 54(1), 92-107.
- Yi, X. X., Huang, X. L., Wu, C., & Oh, C. H. (2009). Driving quantum systems into decoherence-free subspaces by Lyapunov control. *Physical Review A*, 80(5), 052316.
- You, J. Q., & Nori, F. (2005). Superconducting circuits and quantum information. *Physics Today*, 58, 42-47.
- Yuan, H., Koch, C. P., Salamon, P., & Tannor, D. J. (2012). Controllability on relaxation-free subspaces: On the relationship between adiabatic population transfer and optimal control. *Physical Review A*, 85(3), 033417.
- Zhang, G., & James, M. R. (2011). Direct and indirect couplings in coherent feedback control of linear quantum systems. *IEEE Transactions on Automatic Control*, 56(7), 1535-1550.
- Zhang, J., Wu, R. B., Liu, Y. X., Li, C. W., & Tarn, T. J. (2012). Quantum coherent nonlinear feedback with applications to quantum optics on chip. *IEEE Transactions on Automatic Control*, 57(8), 1997-2008.
- Zhao, S., Lin, H., & Xue, Z. (2012). Switching control of closed quantum systems via the Lyapunov method. *Automatica*, 48(8), 1833-1838.