Chapman University

Chapman University Digital Commons

Student Scholar Symposium Abstracts and **Posters**

Center for Undergraduate Excellence

Fall 12-1-2021

Patterns of Fear of Being Murdered and Homicide Victimization: A Comparison of Perceived and Realistic Risk

Madilyn Rosenson Chapman University, rosenson@chapman.edu

Follow this and additional works at: https://digitalcommons.chapman.edu/cusrd_abstracts



Part of the Political Science Commons

Recommended Citation

Rosenson, Madilyn, "Patterns of Fear of Being Murdered and Homicide Victimization: A Comparison of Perceived and Realistic Risk" (2021). Student Scholar Symposium Abstracts and Posters. 492. https://digitalcommons.chapman.edu/cusrd_abstracts/492

This Poster is brought to you for free and open access by the Center for Undergraduate Excellence at Chapman University Digital Commons. It has been accepted for inclusion in Student Scholar Symposium Abstracts and Posters by an authorized administrator of Chapman University Digital Commons. For more information, please contact laughtin@chapman.edu.

PATTERNS OF FEAR OF BEING MURDERED AND HOMICIDE VICTIMIZATION: A COMPARISON OF PERCEIVED AND REALISTIC RISK

MADILYN ROSENSON

DEPARTMENT OF POLITICAL SCIENCE, CHAPMAN UNIVERSITY; ORANGE, CALIFORNIA

INTRODUCTION TO RESEARCH

- From 1973 to 2004, the homicide gap between males and females was insignificant
- From 1990 to around 2016, the Black-White gap, Hispanic-White gap, and Black-Hispanic gap in homicide has decreased by at least 35%
- 60% of spousal killings have wife victims
- Men kill their wives in order to avoid negative outcomes of divorce (financial, reputation, custody, etc.)
- Correlation between fear of mass murders and desire to ready about them
 - Potentially the same for violent crimes, including murder
- Crimes covered in news are chosen for newsworthiness (sensational)
- Murders in Mexico are over 2,000 times more likely to show up on Twitter than property crimes
 - Potentially the same for circumstance in the United States
- Most common relationship between victim and offender is acquaintance
- Second most common relationship between victim and offender is intimate partner

THEORETICAL FRAMEWORK

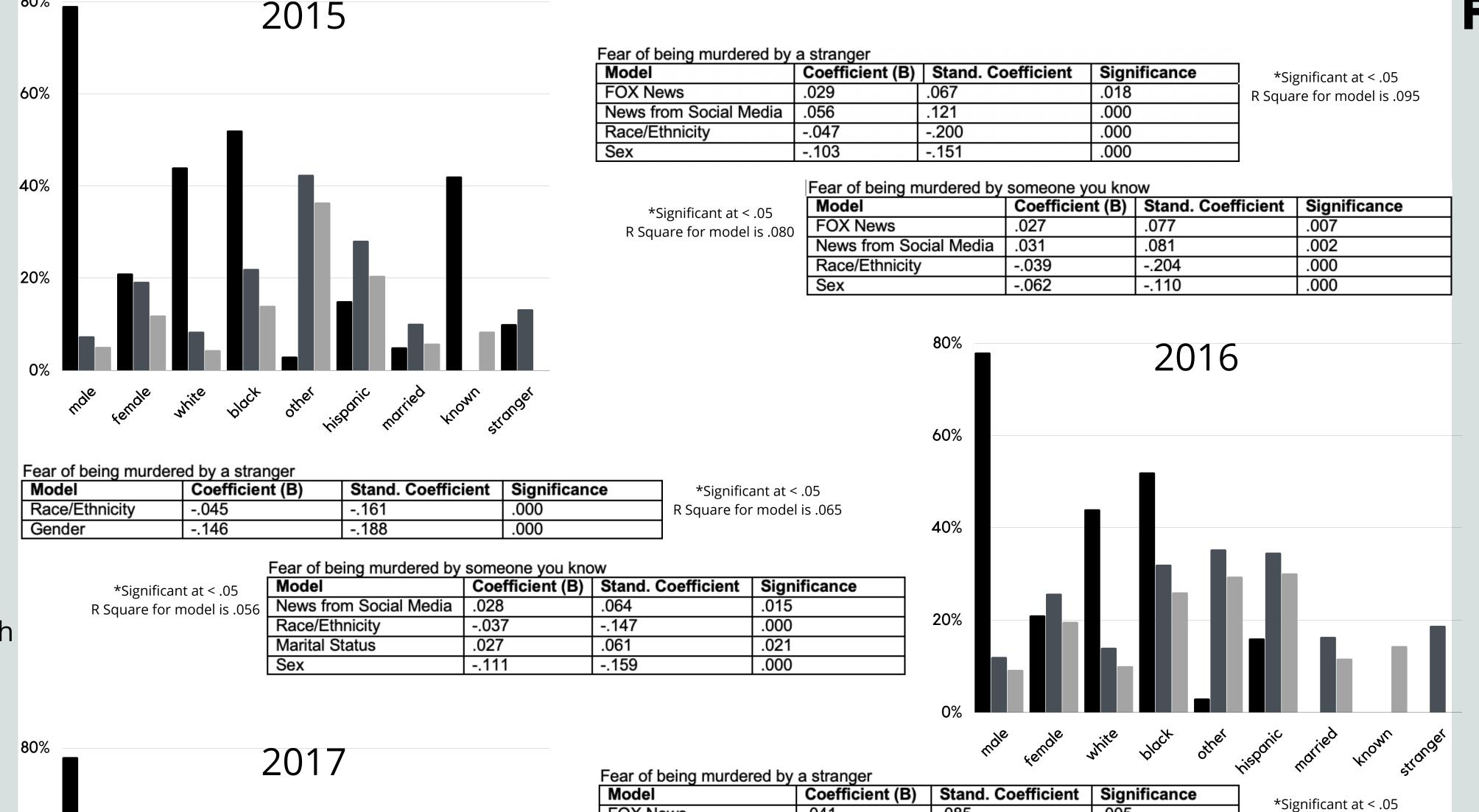
- Cognitive Vulnerability Model
 - Fears are formed from the perceptions of danger, disgust, uncontrollability, and unpredictability

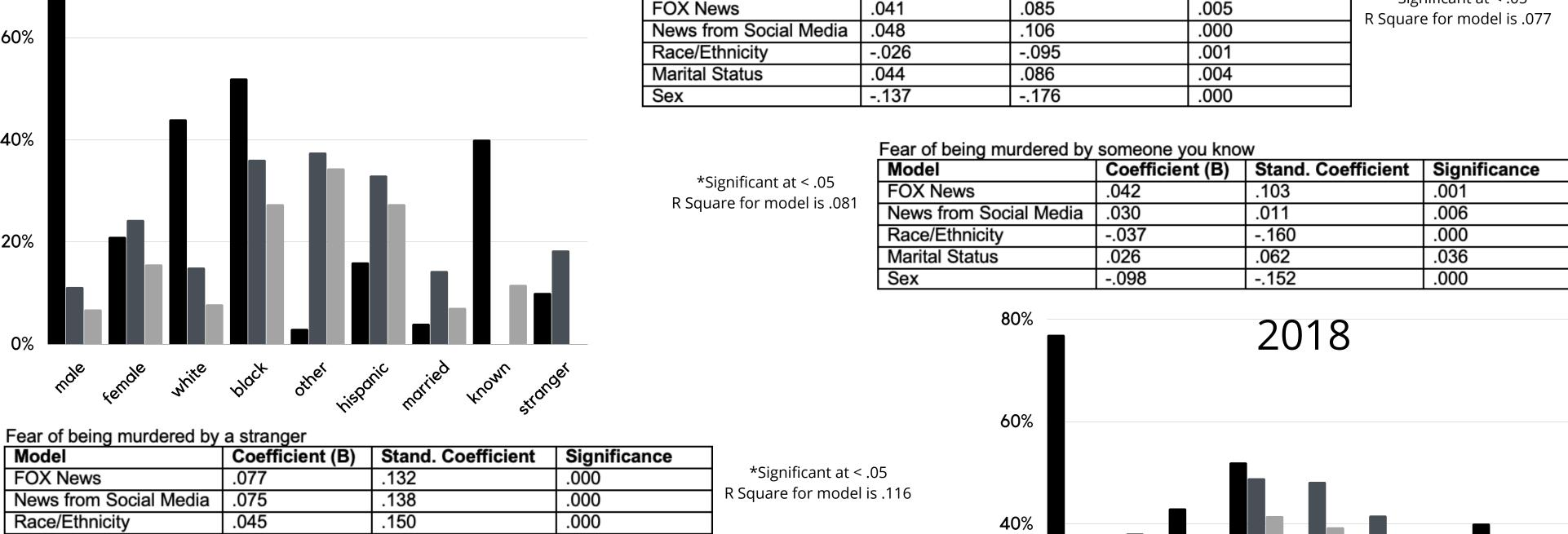
REFERENCES

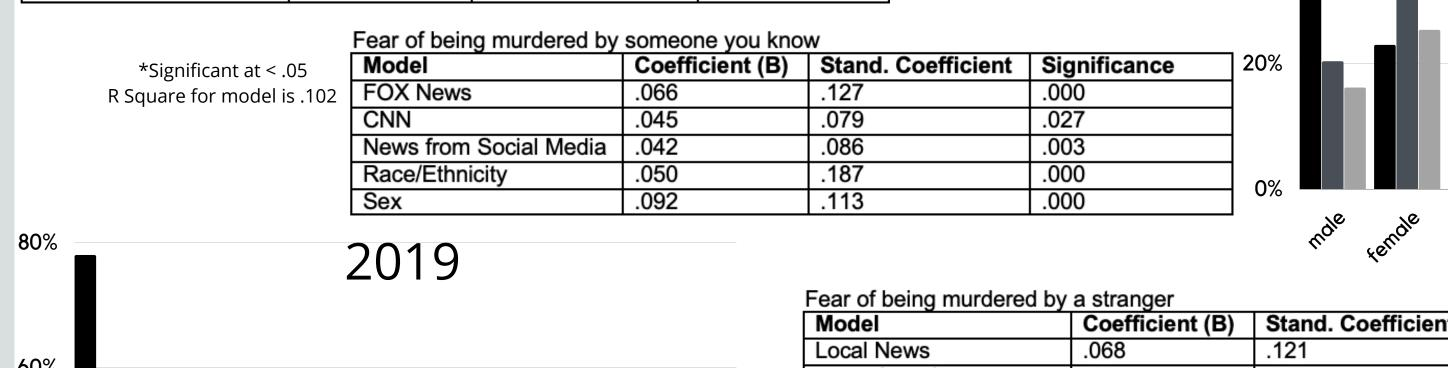
- Allen, T., Salari, S., & Buckner, G. (2018). Homicide Illustrated Across the Ages: Graphic Depictions of Victim and Offender Age, Sex, and Relationship. Journal of Aging and Health, 32(3-4), 162-174. doi:10.1177/0898264318812347
- Armfield, J. M. (2006). Cognitive vulnerability: A model of the etiology of fear. Clinical Psychology Review, 26(6), 746-768. doi:10.1016/j.cpr.2006.03.007
- Curiel, R. P., Cresci, S., Muntean, C. I., & Bishop, S. R. (2020). Crime and its fear in social media. Palgrave Communications,6(1). doi:10.1057/s41599-020-0430-7
- Deadly Families. (1994). Social Science and the Citizen, 31(6), 2-2.
- Lauritsen, J. L., & Heimer, K. (2008). The Gender Gap in Violent Victimization, 1973–2004. Journal of Quantitative Criminology, 24(2), 125-147. doi:10.1007/s10940-008-
- Levin, J., & Wiest, J. B. (2018). Covering Mass Murder: An Experimental Examination of the Effect of News Focus—Killer, Victim, or Hero—on Reader Interest. American Behavioral Scientist, 62(2), 181-194. doi:10.1177/0002764218756916
- Lewis, C. (2008). Monstrous Arrogance: Husbands Who Choose Murder over Divorce. Journal of Criminal Justice and Popular Culture, 15(1), 55-75.
- Light, M. T., & Ulmer, J. T. (2016). Explaining the Gaps in White, Black, and Hispanic Violence since 1990. American Sociological Review,81(2), 290-315. doi:10.1177/0003122416635667
- Petersen, N. (2014). Neighborhood Context and Media Constructions of Murder. Homicide Studies, 20(1), 25-52. doi:10.1177/1088767914554616

HYPOTHESES

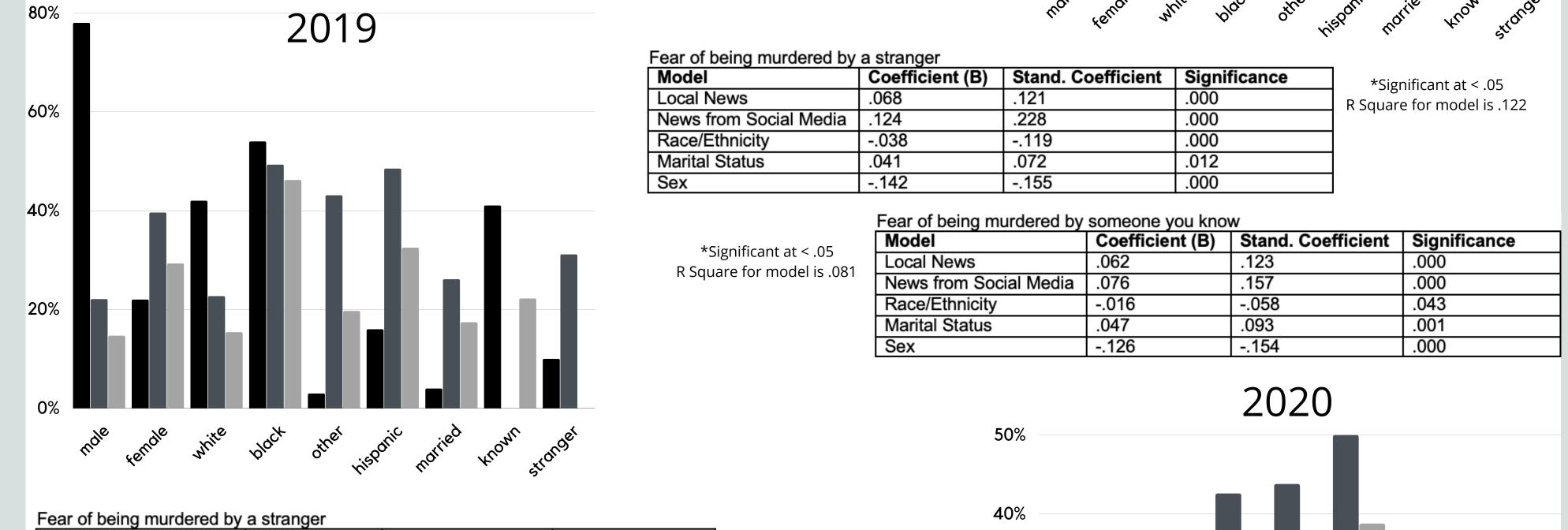
- H 1: Black Americans are more likely to fear both being murdered by a stranger and being murdered by someone you know than Americans of other races
- H 2: Married individuals are more likely fear for both being murdered by a stranger than being murdered by someone you know
- H 3: Women are more likely to fear both being murdered by a stranger and being murdered by 40% someone you know than men
- H 4: The more often an individual watches national nightly news, the more likely they are to fear being murdered by a stranger
- H 5: The more often an individual watches local news, the more likely they are to fear being murdered by a stranger
- H 6: The more often an individual watches cable news (Fox, CNN, MSNBC), the less likely they are to fear both being murdered by a stranger and being murdered by someone you know H 7: The more often an individual gets news from social media, the more likely they are to
- fear both being murdered by a stranger and being murdered by someone you know







.000



ndle fendle white	black other hisp	thic natived known	stronger			50%	
ear of being murdered by	a stranger					40%	
Model	Coefficient (B)	Stand. Coefficie		*Significar	nt at < .05		
FOX News	.048	.083	.007	R Square for r	R Square for model is .163		
News from Social Media	.040	.080	.008			30%	
Marital Status	.040	.074	.014			JU/ ₀	
Sex	182	212	.000				
	Madalal	ng murdered by s	omeone you knov	w Stand. Coefficient	Significance	20%	
*Significant at < .0			\ /				
). > R Square for model is	501/11		.041	.080	.010		
•	FOX New		\ ,	.080 .130	.010	10%	
C	FOX New	s n Social Media	.041			10%	Ш.

FINDINGS

- Gender has a significance level less than .01 for both fears for all years 2015-2020. Women are more likely than men to fear both murder by a stranger and murder by someone you know
- Race has a significance level less .05 for both fears for all years 2015-2019
- Marital status has a significance level less than .05 for either fear 2016-2020
- News from social media has a significance level less than .05 for both fears 2015-2020. Those who get news from social media more frequently are more likely to fear both murder by a stranger and murder by someone you know
- Local news has a significance level of .000 for both fears in 2019. Those who watch local news more frequently are more likely to fear both murder by a stranger and murder by someone you know
- FOX News has a significance level less than .05 for both fears all years 2015-2020, except for 2019. Those who watch FOX News more frequently are more likely to fear both murder by a stranger and murder by someone you know
- Race and Sex are the strongest influences on both fears 2015-2020
- R Square of regressions 2015-2020 range from .056 to .163

CONCLUSION

- There is a significant gender gap in both fears for all years 2015-2016. Women fear both at higher levels than men consistently
- There are no patterns in which race fears murder by a stranger or murder by someone you know more throughout the years 2015-2020
- Individuals that are married fear murder by a stranger more than they fear murder by someone you know
- Levels of fear reported for both fears between 2015-2020 fluctuates for each of the independent variables. Levels of fear between 2015-2017 are similar and levels of fear between 2018-2020 are similar
- Levels of fear for both fears increased in 2018
- FBI statistics remain relatively stable between 2015-2019 (note: some statistics missing for 2016)
- Comparisons

note tende white plack other hispanic natried known tranger

- Women fear more, men victimized more (over 75%)
- Black Americans victimized the most (over 50%)
- Murder by a stranger feared more, murder by someone you know more common (at least 40%)
 - Murders by a stranger only 10% of cases
- The independent variables (sex, race/ethnicity, marital status, national nightly news, local news, cable news (FOX, CNN, MSNBC), news from social media) only account for a range of between 5.6% to 16.3% of the explanations for these fears between the years 2015-2020