iNethi Community Network: A first look at local and Internet traffic usage

Amreesh Phokeer aphokeer@cs.uct.ac.za University of Cape Town Cape Town, South Africa

Eric Nitschke Andre Van Zyl eanitschke@gmail.com aj_van_zyl@hotmail.com iNethi Cape Town, South Africa

ABSTRACT

This poster presents *iNethi*, a community wireless network deployed in a peri-urban township of Cape Town, South Africa. Initial usage clearly indicates a demand for Internet-based external services and, to a lesser extent, local services. We focus on the initial months of our deployment, and interaction with locally installed INethi services, as well as the impact of access to the Internet. We present data from our traffic logs, captured during a period of six months. We observed that a large proportion of data is being consumed by software or antivirus updates. The data collected and trends observed will allow iNethi operators to make necessary adjustment to the networks.

CCS CONCEPTS

 \bullet Networks \rightarrow Network measurement; Network performance analysis.

KEYWORDS

Community network, Internet usage, local content

ACM Reference Format:

Amreesh Phokeer, Senka Hadzic, Eric Nitschke, Andre Van Zyl, David Johnson, Melissa Densmore, and Josiah Chavula. 2020. iNethi Community Network: A first look at local and Internet traffic usage. In ACM SIGCAS Conference on Computing and Sustainable Societies (COMPASS) (COMPASS '20), June 15–17, 2020, , Ecuador. ACM, New York, NY, USA, 3 pages. https: //doi.org/10.1145/3378393.3402289

1 INTRODUCTION

The rationale behind setting up a wireless community network (WCN) are multiple. Firstly, thanks to locality of interest, it helps

Permission to make digital or hard copies of part or all of this work for personal or classroom use is granted without fee provided that copies are not made or distributed for profit or commercial advantage and that copies bear this notice and the full citation on the first page. Copyrights for third-party components of this work must be honored. For all other uses, contact the owner/author(s). *COMPASS '20, June 15–17, 2020, , Ecuador*

© 2020 Copyright held by the owner/author(s).

ACM ISBN 978-1-4503-7129-2/20/06.

https://doi.org/10.1145/3378393.3402289

Senka Hadzic shadzic@researchictafrica.net Research ICT Africa Cape Town, South Africa

David Johnson Melissa Densmore Josiah Chavula djohnson,mdensmore,jchavula@cs.uct.ac.za University of Cape Town Cape Town, South Africa

to strengthen and increase connections among people in the immediate vicinity [1]. Secondly, in developing regions, users pay a premium by having to send messages around the world just to arrive on the phone of a friend across the street [2, 3]. The challenge is to find the right mechanisms to cache traffic at the edge of the Internet [4, 5]. We present *iNethi*, a WCN that provides both access to local services and Internet access.

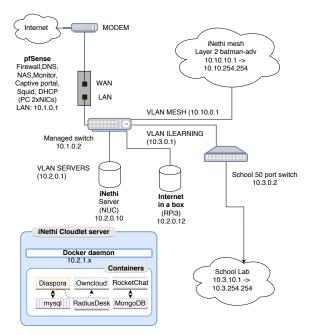


Figure 1: The network is designed around two needs: (a) Access to local content and services and (b) Access to the Internet through a radius authentication and accounting system. WiFi access is provided through 9 WiFi mesh node spread across the community. The current Internet link has been sponsored by Sonic Wireless (10 Mbps downlink and 5 Mbps uplink). Sonic Wireless provide access through a series of 5 GHz wireless backhaul radios that connect to fibre approximately 10km away.

2 NETWORK USAGE ANALYSIS

Local and external download traffic overview

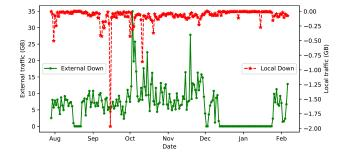
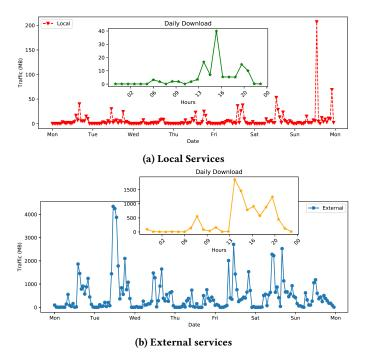
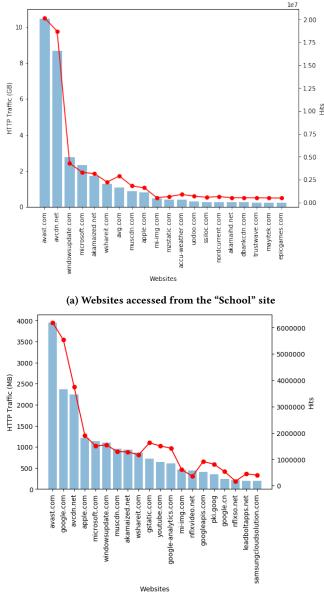


Figure 2: Time series of Down-link daily throughput for both local (red: -ve scale) and external services (green: +ve scale). First we observe that download from external services is almost 50x more than local services, as users are generally more interested in "popular" service than in local educational material, even though they are zero-rated. Over the 6-month period, we do however see download activities on the local services, which tends to show that local services are used.



Web traffic analysis

We did a first-hand analysis of the HTTP user-agents and found out that a majority of users (66%) are using Android devices, out of which 23% are using Android 7.0 (release in 2016). The most used browser is by far Chrome Mobile at 74%, followed by Opera, Internet Explorer, etc making up the remaining 26%.



(b) Websites accessed from the "Mesh" site

Figure 3: The local download traffic is negligible as compared to Internet traffic. The network traffic shows a strong diurnal pattern, with peaks at around 8am, 2pm and 8pm. the local services download traffic also follows a diurnal pattern with a peak at 2pm. This peak corresponds to heightened usage during school hours.

Figure 4: Most visited websites from school and mesh. We observed that Avast, which is an anti-virus software, is consuming lot of Internet traffic (up to 10 GB for the school) and (4GB for the mesh). We also observed updates namely from Microsoft or Apple.

iNethi Community Network: A first look at local and Internet traffic usage

COMPASS '20, June 15-17, 2020, , Ecuador

REFERENCES

- David L. Johnson, Veljko Pejovic, Elizabeth M. Belding, and Gertjan van Stam. Villageshare: Facilitating content generation and sharing in rural networks. In Proceedings of the 2Nd ACM Symposium on Computing for Development, ACM DEV '12, pages 7:1–7:10, New York, NY, USA, 2012. ACM.
- [2] Amreesh Phokeer, Melissa Densmore, David Johnson, and Nick Feamster. A first look at mobile internet use in township communities in south africa. In *Proceedings* of the 7th Annual Symposium on Computing for Development, ACM DEV '16, pages 15:1–15:10, New York, NY, USA, 2016. ACM.
- [3] Ria africa mobile pricing (ramp) indices portal. https://researchictafrica.net/ramp_ indices_portal/.
- [4] Hadzic, Phokeer, and Johnson. Townshipnet: a localized hybrid tvws-wifi and cloud services network. In 2016 IEEE International Symposium on Technology and Society (ISTAS), pages 1–6, Oct 2016.
- [5] Talal Ahmad, Yasir Zaki, Thomas Pötsh, Jay Chen, Arjuna Sathiaseelan, and Lakshminarayanan Subramanian. Gaius: a new mobile content creation and diffusion ecosystem for emerging regions. In Proceedings of the Tenth International Conference on Information and Communication Technologies and Development, pages 1–5, 2019.