### International Journal of Image Processing and Vision Science

Volume 1 | Issue 2 Article 6

October 2012

# IMAGE SEARCH ENGINE BASED ON COMBINED FEATURES OF IMAGE SUB-BLOCKS

CHAITHANYA SAGAR KOTAPURI ECE Dept, QCET, Nellore, AP, sagarkotapuri@gmail.com

MOHAMMAD HAYATH RIJVEE ECE Dept, QCET, Nellore, AP, razwe2003@gmail.com

Follow this and additional works at: https://www.interscience.in/ijipvs

Part of the Robotics Commons, Signal Processing Commons, and the Systems and Communications Commons

#### **Recommended Citation**

KOTAPURI, CHAITHANYA SAGAR and RIJVEE, MOHAMMAD HAYATH (2012) "IMAGE SEARCH ENGINE BASED ON COMBINED FEATURES OF IMAGE SUB-BLOCKS," *International Journal of Image Processing and Vision Science*: Vol. 1 : Iss. 2, Article 6.

DOI: 10.47893/IJIPVS.2012.1018

Available at: https://www.interscience.in/ijipvs/vol1/iss2/6

This Article is brought to you for free and open access by the Interscience Journals at Interscience Research Network. It has been accepted for inclusion in International Journal of Image Processing and Vision Science by an authorized editor of Interscience Research Network. For more information, please contact <a href="mailto:sritampatnaik@gmail.com">sritampatnaik@gmail.com</a>.

## IMAGE SEARCH ENGINE BASED ON COMBINED FEATURES OF IMAGE SUB-BLOCKS

#### CHAITHANYA SAGAR KOTAPURI & MOHAMMAD HAYATH RIVJEE

<sup>1,2,</sup>ECE Dept, QCET, Nellore, AP Email:sagarkotapuri@gmail.com

Abstract— In this paper we propose a new and efficient technique to retrieve images based on sum of the values of Local Histogram and GLCM (Gray Level Co-occurrence Matrix) texture of image sub-blocks to enhance the retrieval performance. The image is divided into sub blocks of equal size. Then the color and texture features of each sub-block are computed. Most of the image retrieval techniques used Histograms for indexing. Histograms describe global intensity distribution. They are very easy to compute and are insensitive to small changes in object translations and rotations. Our main focus is on separation of the image bins (histogram value divisions by frequency) followed by calculating the sum of values, and using them as image local features. At first, the histogram is calculated for an image sub-block. After that, it is subdivided into 16 equal bins and the sum of local values is calculated and stored. Similarly the texture features are extracted based on GLCM. The four statistic features of GLCM i.e. entropy, energy, inverse difference and contrast are used as texture features. These four features are computed in four directions (00, 450, 900, and 1350). A total of 16 texture values are computed per an image sub-block. An integrated matching scheme based on Most Similar Highest Priority (MSHP) principle is used to compare the query and target image. The adjacency matrix of a bipartite graph is formed using the sub-blocks of query and target image. This matrix is used for matching the images. Sum of the differences between each bin of the query and target image histogram is used as a distance measure for Local Histogram and Euclidean distance is adopted for texture features. Weighted combined distance is used in retrieving the images. The experimental results show that the proposed method has achieved highest retrieval performance.

Keywords—Image retrieval, Local Histogram, GLCM, integrated matching, MSHP

#### I. INTRODUCTION

Content-based image retrieval (CBIR) [1,13,15] has become a prominent research topic because of the proliferation of video and image data in digital form. Increased bandwidth availability to access the internet in the near future will allow the users to search for and browse through video and image databases located at remote sites. Therefore fast retrieval of images from large databases is an important problem that needs to be addressed. Image retrieval systems attempt to search through a database to find images that are perceptually similar to a query image. CBIR is an important alternative and complement to traditional text-based image searching and can greatly enhance the accuracy of the information being returned. It aims to develop an efficient visualContent-based technique to search, browse and retrieve relevant images from large-scale digital image collections. Most proposed CBIR techniques automatically extract low-level features (e.g. color, texture, shapes and layout of objects) to measure the similarities among images by comparing the feature differences. The CBIR process consists of calculating a feature vector that characterizes some image properties, and stored in the image feature database. The user provides a query image, and the CBIR system computes the feature vector for it, and then compares it with the particular image feature database images. The relevance comparison is done by using some measurement technique, and the minimum or permissible distances are the metrics for the matched or similar images. The features vector should be able enough to fully characterize image structural and spatial properties, which retrieve the similar images from the

image database. The need for efficient image retrieval is increased tremendously in many application areas such as medical imaging, military, digital library and computer aided design [1]. There are various CBIR systems with global features [17,18,19] and local features [19,20,21]. From these systems it is observed that local features based systems play a significant role in determining similarity of images. Using a single feature for image retrieval can not be a good solution for the accuracy and efficiency. High-dimensional feature will reduce the query efficiency; low-dimensional feature will reduce query accuracy, so it may be a better way to use multi features for image retrieval. Color and texture are the most important visual features. Firstly, we discuss the color and texture features separately. On this basis, a new method using integrated features is provided, and experiment is done on the real images, satisfactory result is achieved with integrated matching scheme based on MSHP principle. Color is one of the most reliable visual features that are also easier to implement in image retrieval systems. Color is independent of image size and orientation, because, it is robust to background complication. Color histogram is the most common technique for extracting the color features of colored images [2-6]. Color histogram tells the global distribution of colors in the images. It involves low computation cost and it is insensitive to small variations in the image structure. However, color histogram hold two major shortcomings. They are unable to fully accommodate the spatial information, and they are not unique and robust. Two dissimilar images with similar color distribution produce very similar histograms. Moreover, similar images of same point of view carrying different lighting conditions

create dissimilar histograms. Many researchers suggested the use of color correlogram for avoiding inconsistencies involving the spatial information [5]. Multiresolution histograms [6,7] are also suggested to ameliorate image retrieval process. Gaussian filtering may also be used for multiresolution decomposition of an image [7]. This paper tends to solve the second problem.

Texture feature is a kind of visual characteristics that does not rely on color or intensity and reflects the intrinsic phenomenon of images. It is the total of all the intrinsic surface properties. That is why the texture features have been widely used in image retrieval. Many objects in an image can be distinguished solely by their textures without any other information. There is no universal definition of texture. Texture may consist of some basic primitives, and may also describe the structural arrangement of a region and the relationship of the surrounding regions [23]. In our approach we have used the statistic texture features using gray-level cooccurrence matrix (GLCM). So, in this paper, we present a technique for image retrieval based on color and texture. Because Low level visual features of the images such as color and texture are especially useful to represent and to compare images automatically. In the concrete selection of color and texture description, we use sum of the values of Local histogram, and Gray-level co-occurrence matrix.

In this paper a new and efficient technique to retrieve images is developed which captures the sum of values of Local histogram and texture features of the image sub-block to enhance the retrieval performance. The rest of the paper consists of: Section II presents proposed method. Section III describes the experimental setup. Section IV, contains the description of similarity measure used in image retrieval system. Section V presents' experimental results Finally, Section VI presents conclusions.

#### II. PROPOSED METHOD

The proposed method strives for a light weight computation with effective feature extraction. This method is based on color and texture features of image sub-blocks with matching based on most similar highest priority principle. First the image is partitioned into equal sized non-overlapping sub-blocks. The color of each sub-block is extracted as sum of the values of the local histogram and texture feature as statistic features of GLCM.

#### A. Partitioning the image into sub-blocks

Firstly the image is partitioned into 6 (2X3) equal sized sub-blocks as shown in Fig.1. The size of the sub-block in an image of size 256X384 is 128X128. The images with other than 256X384 sizes are resized to 256X384.



Fig. 1 partitioned image

#### B. Extraction of color of an image sub-block

Digital images undergo the following process in order to produce an effective feature vector describing an eminent feature set targeted to avoid the lack of robustness of a common histogram.

#### **Pre-processing**

RGB and indexed images carry high values that require more computation time. Hence, the images are converted to gray scale in order to reduce the vast spectrum of indexed images or the 3D components of RGB to a 2D component carrying values between 0 and 255 (containing the end points). This process promises reduction in the computation time and power required for extracting features from an image. The resulting image undergoes histogram equalization in order to enhance contrast of values of an image by generating its flat histogram. Figures 2 show the reprocessing applied to the image shown in figure 1.

Splitting histogram values by fixed frequency range



Fig. 2 An image selected at random as a sample from a collection of images.

The histogram equalized image is split into four fixed bins in order to extract more distinct information from it. The frequencies of 256 values of gray scale are split into sixteen (16) bins carrying 16 values each (0~15, 16~31, 32~47, 48~63, and so forth). This is done by turning off the gray values of image which do not lie between the four bins. This gives four images carrying objects which lie in the specific frequency ranges, and all different from each other. This provides a better illustration of image segments and simplifies the computation of features for the distinct portion of image. An example of the mechanism is shown in figure 3, which clearly shows the distribution of frequencies in various bins.

TAB LE I Sum of values listed against bins

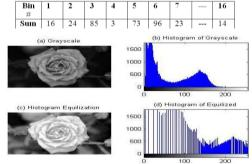


Fig. 3 (a) Gray scale (intensity) representation of image in figure 1. (b) Histogram of the gray scale image. (c) Gray scale image after histogram equalization. (d) Histogram of the flat (equalized) image.

#### Calculating sum of values from the bin sub-divisions

The values from each bin are summed together and noted down against each bin. This provides a more distinctive set of values for an image. Therefore, these sums from the local regions give a, some what, robust information from the histograms.

Storing information The information from bins is stored in the form of a feature vector as shown in table 1.




Fig. 4 Bins generated from the image in figure 2(c).

#### C. EXTRACTION OF TEXTURE OF AN **IMAGE SUB-BLOCK**

Most natural surfaces exhibit texture, which is an important low level visual feature. recognition will therefore be a natural part of many computer vision systems. In this paper, we propose a texture representation for image retrieval based on GLCM. GLCM [9, 10, 11, 13] is created in four directions with the distance between pixels as one. Texture features are extracted from the statistics of this matrix. Four GLCM texture features are commonly used which are given below:

GLCM is composed of the probability value, it is defined by which expresses the probability of the couple pixels at

 $\theta$  direction and d interval. When

 $\theta$  and d is determined,  $P(i, jd, \square)$  is showed by Pi, j. Distinctly GLCM is a symmetry matrix and its level is determined by the image gray-level. Elements in the matrix are compute P(i, j)

 $\mathbf{d}_{\bullet}$ , by the equation shown below:  $\square$ )

$$P(i, jd, \square)P(i, jd, \square) \square$$

$$_{\square}P\left( i,jd,\square\right)$$

GLCM expresses the texture feature according the correlation of the couple pixels gray-level value at different positions. It quantification ally describes the texture feature. In this paper, four texture features are considered. They include energy, contrast, entropy, inverse difference.

Energy

Energy 
$$(E) \square_{\square} P.x, y. (2)$$

It is a texture measure of gray-scale image represents homogeneity changing, reflecting the distribution of image gray-scale uniformity of weight and texture. Contrast

Contrast (I) 
$$\Box_{\Box_1} \tilde{x}$$
 y. Px, y. (3)

Contrast is the main diagonal near the moment of inertia, which measures how the values of the matrix are distributed and number of images of local changes reflecting the image clarity and texture of shadow depth. Large Contrast represents deeper texture.

$$Entropy(S) \stackrel{\sim}{\Box} P(x, y) \log P(x, y)$$
 (4)

Entropy measures randomness in the image texture. Entropy is minimum when the co-occurrence matrix for all values is equal. On the other hand, if the value of co-occurrence matrix is very uneven, its value is greater. Therefore, the maximum entropy implied by the image gray distribution is random.

InverseDifference(H) 
$$\square_{\square} \stackrel{1}{\square} P(x, y)$$
 (5) 2  $(\tilde{x} \ y)$ 

It measures number of local changes in image texture. Its value in large is illustrated that image texture between the different regions of the lack of change and partial very evenly. Here p(x, y) is the gray-level value at the Coordinate (x, y).

The texture features are computed for an image when

d=1 and  $\theta = 0$ ,  $\theta = 0$ ,  $\theta = 0$ ,  $\theta = 0$ . In each direction four texture features are calculated. They are used as texture feature descriptor. Combined feature vector of Color and texture is formulated.

#### D. Integrated image matching

An integrated image matching procedure similar to the one used in [7,14] is proposed. With the decomposition of the image, the number of sub-blocks remains same for all the images. In [8] a similar sub-blocked approach is proposed, but the matching is done by comparing sub-blocks of query image with the sub-blocks of target image in corresponding positions. In our method, a sub-block from query image is allowed to be matched to any sub-block in the target image. However a sub-block may participate in the matching process only once. A bipartite graph of sub-blocks for the query image and the target image is built as shown in Fig. 2. The labeled edges of the bipartite graph indicate the distances between sub-blocks. A minimum cost matching is done for this graph. Since, this process involves too many comparisons, the method has to be implemented efficiently.

To this effect, we have designed an algorithm for finding the minimum cost matching based on most similar highest priority (MSHP) principle[14] using the adjacency matrix of the bipartite graph. Here in, the distance matrix is computed as an adjacency matrix. The minimum distance dij of this matrix is found between sub-blocks i of query and j of target. The distance is recorded and the row corresponding to sub-block i and corresponding to sub-block j, are blocked (replaced by some high value, say 99999). This will prevent sub-block i of query image and sub-block j of image from further participating in the matching process. The distances, between i and other sub-blocks of target image and, the distances between j and other sub-blocks of query image, ignored (because every sub-block allowed to participate in the matching process only once). This process is repeated till every sub-block finds a matching. The process is demonstrated in Fig. 3 using an example for 4 sub-blocks. The complexity of the matching procedure is reduced from O(n) to O(n), where n is the number of

sub-blocks involved. The integrated minimum cost match distance between images is now defined as:  $Dqt=\sum\sum dij$ 

dij is the Where i=1, 2,--n j=1, 2---n. And best-match distance between sub-block i of query image q and sub-block j of target image t and *Dqt* is the distance between images q and t.

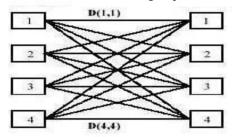


Fig. 5: Bipartite graph showing 4 sub-blocks of target and query images.

4.87	2.56	14.88	3.71	999	2.56	14.88	3.71
1.67	9.45	2.43	3.39	999	999	999	999
5.54	9.28	13.29	4.78	999	9.28	13,29	4.78
2.67	18.67	25.33	7.81	999	18.67	25.33	7.81
	(4	a)		20	(	b)	59
999	999	999	999	999	999	999	999
999	999	999	999	999	999	999	999
999	999	13.29	(4.78)	999	999	999	999
999	999	25.33	7.81	999	999	25.33	999

Fig 6: Image similarity computation based on MSHP

principle, (a) first pair of matched sub-blocks i=2,j=1 (b) second pair of matched sub-blocks i=1, j=2 (c) third pair of matched sub-blocks i=3, j=4 (d) fourth pair of matched sub-blocks i=4,j=3, yielding the integrated minimum cost match distance 34.34.

#### III.EXPERIMENTAL SETUP

#### A. Data set

Wang's [16] dataset comprising of 1000 Corel

images with ground truth. The image set comprises 100 images in each of 10 categories. The images are of the size 256 x 384 or 384X256. But the images with 384X256 are resized to 256X384.

#### B. Feature set

The feature set comprises Sum of Local Histogram values and texture descriptors computed for an image as we discussed in section II.

#### C. Computation of similarity

The similarity between sub-blocks of query and target image is measured from two types of characteristic features which includes color and texture features to formulate the bi-partite graph. Matching of the sub-blocks is done based on the most similar highest principle. Two types of characteristics of images represent different aspects of property.

There are various similarity measures like L1, L2 norms which can be used in the computation of similarity between feature vectors of two images. The distance between the feature vector of query image and the feature vector of image stored in the database can be calculated by using L2 or Euclidean distance. But the distance between local histogram of query image and the target image comprises of three steps. The feature vectors are subtracted, at first, under simple subtraction rules. Secondly, their sum is calculated. Finally, the third step comprises of sorting the absolute values of the sums obtained in the second step.

For any two vector images Q and D, let their corresponding feature vectors be 1 row and 16 column matrices. Let, feature vector of image Q be FV(Q). Similarly, let the feature vector of image D be FV(D). According to Euclidean distance algorithm described above, let:

Distance 
$$(Q, D) = FV(Q) - FV(D) ...(6)$$

Where, Distance (Q,D) is a vector containing the result of difference calculation as described in equation 6. The components of the resulting matrix are summed together and the absolute value of this sum is considered. And the distance between the texture features of query image and target image is computed with L2 or Euclidean distance.

The similarity between query and target image is measured from two types of characteristic features which includes Local Histogram and texture features. Two types of characteristics of images represent different aspects of property. So during the formulation of similarity measure, the appropriate weights are used to combine the distances between them. These distance values are sorted in order to display the top 20 matches.

 $D(A, B) = \omega 1D(FCA, FCB) + \omega 2D(FTA, FTB)$  (7) Here  $\omega 1$  is the weight of Local Histogram features, ω2 is the weight of texture features, FCA and FCB represents the 16-dimensional Local Histogram features for image A and B. For a method based on GLCM, FTA and FTB on behalf of 16- dimensional texture features correspond to image A and B. Here, we combine color features and texture features. The value of  $\omega$  through experiments shows that at the time  $\omega 1=\omega 2=0.5$  has better retrieval performance.

#### IV.EXPERIMENTAL RESULTS

#### A. Results

The results are benchmarked with some of the existing systems using the same database [16]. The quantitative

measure is given below  $p(i) \square 1$ 

100

 $1 \square j \square 1000, r(i, j) \square 100, ID(j) \square ID(i)$ 

Where p(i) is precision of query image I, ID(i) and ID(j) are category ID of image I and j respectively, which are in the range of 1 to 10. The r(i, j) is the rank of image j. This value is percentile of images belonging to the category of image i, in the first 100 retrieved images.

The average precision pt for category t ( $1 \le t \le 10$ ) is given by

 $P \square \int_{-1}^{1} p(i)$ 100

 $1 \square i \square 1000, ID(i) \square t$ 

The comparison of proposed method with other retrieval systems is presented in the Table 1. These retrieval systems are based on combined HSV color and GLCM texture [10], combined HSV color and GLCM texture features of image sub-blocks [24]. Our sub-blocks based retrieval system using combined Local Histogram and GLCM texture features of an image sub-blocks is better than these systems in all categories of the database.

The experiments were carried out on a Core i3, 2.4 GHz processor with 4GB RAM using MATLAB. Fig. 2 shows the image retrieval results using combined HSV color and GLCM texture features of an image, HSV color and GLCM texture features of an image sub-blocks and the proposed method. The image at the top left- hand corner is the query image which retrieved as a first image and the other 19 images are the retrieval results.

The performance of a retrieval system can be measured in terms of its recall (or sensitivity) and precision (or specificity). Recall measures the ability of the system to retrieve all models that are relevant, while precision measures the ability of the system to retrieve only models that are relevant. They are defined as

Number of relevant images retrieved

Re  $call \square$ 

Total Number of relevant images

Number of relevant images retrieved

 $precision \square$ 

Total Number of images retrieved

TABLE I shows the comparison of average precision obtained by proposed method with other retrieval

systems. In our data base, there are ten categories. In each class of images, there is an improvement in the average precision value by our proposed method when compared with other techniques.

TABLE I Average Precision

	Average Precision					
Class	HSV color and GLCM texture [10]	HSV color and GLCM Texture of image sub- blocks [25]	Local Histogram and GLCM Texture of image sub- blocks (Proposed method)			
Africa	0.26	0.44	0.631			
Beaches	0.27	0.5	0.384			
Building	0.38	0.45	0.392			
Bus	0.45	0.75	0.657			
Dinosaur	0.26	0.61	0.9885			
Elephant	0.3	0.39	0.5025			
Flower	0.65	0.87	0.6345			
Horses	0.19	0.35	0.659			
Mountai n	0.15	0.34	0.398			
Food	0.24	0.31	0.464			
Average	0.315	0.501	0.5705			



Fig. 7 The image retrieval results(dinosaurs) using different

techniques (a) retrieval results based on HSV and GLCM texture of an image

(b) retrieval results based on HSV color and GLCM texture of image sub-blocks (c) retrieval results based on Local Histogram and GLCM texture features of image sub-blocks

The graph in Fig.5 represents Average Precision of ten classes of images in Corel Data base [16] in various techniques. The Fig. 6 shows the Average Precision with the number of returned images. Average precision decreases with increasing the number of returned images. And the Fig. 7 represents a graph showing the Average Recall with respect to number of returned images. The value of the Average Recall increases with increase in the number of returned images.

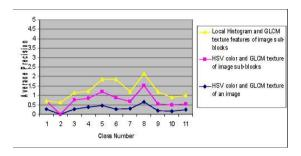


Fig.8 Average Precision of Various techniques of ten classes of images in Corel image data base.

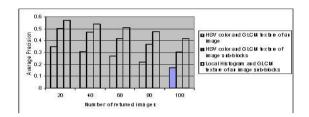


Fig. 9 Average Precision of various image retrieval methods.

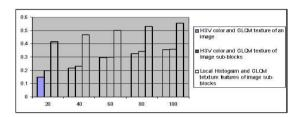


Fig. 10 Average Recall of various image retrieval methods.

#### V. CONCLUSION

Image retrieval is an active research topic in image processing, pattern recognition, and computer vision. In this paper, a new and efficient image retrieval technique has been proposed which uses the combination of Local Histogram, and GLCM texture features. Experimental results showed that the proposed method yielded higher average precision and average recall with reduced feature vector dimension than other techniques. In addition, the proposed method almost always showed performance gain of average retrieval time over the other methods. As further studies, the proposed retrieval method is to be evaluated for more various databases.

#### REFERENCES

- Ritendra Datta, Dhiraj Joshi, Jia Li, James Z. Wang, Image retrieval: ideas, influences, and trends of the new age, ACM Computing Surveys 40 (2) (2008) 1–60.
- [2] M. Carlotto, "Histogram analysis using a Scale space approach," IEEE Transactions of Pattern Analysis and Machine Intelligence, vol. 9, no. 1, pp. 121-129, 1987.
- [3] J. Hafner, H. Sawhney, W. Equitz, M. Flickner and W. Niblack, "Efficient color histogram indexing for quadratic form distance functions," IEEE Transactions of Pattern Analysis and Machine Intelligence, vol. 17, no. 7, pp.

- [4] M. Swain and D. Ballard, "Color indexing," International Journal of Computer Vision, 7(1) pp. 11-32.
- [5] Jing Huang, S Ravi Kumar, Mandar Mitra, Wei- Jing Zhu and Ramin Zabi, "Image indexing using color correlograms," Computer Vision and Pattern Recognition, 1997. Proceedings, 1997 IEEE Computer Society Conference on 17-19 June 1997.
- [6] J. Engel, "The multiresolution histogram," Metrika, vol. 46, pp. 41-57, 1997.
- [7] E. Hadidemetriou, M. D. Grossberg, and S.K. Nayar, "Multiresolution histograms and their use for recognition," IEEE Transactions of Pattern Analysis and Machine Intelligence, vol. 26, no. 7, pp. 831-847, July 2004.
- [8] Chia-Hung Wei, Yue Li, Wing-Yin Chau, Chang-Tsun Li, Trademark image retrieval using synthetic features for describing global shape and interior structure, Pattern Recognition 42 (3) (2009) 386–394.
- [9] H. T. Shen, B. C. Ooi, K. L. Tan, Giving meanings to www images," Proceedings of ACM Multimedia, 2000, pp.39–48.
- [10] FAN-HUI KONG, "Image Retrieval using Both color and texture features" proceedings of the 8 international conference on Machine learning and Cubernetics, Baoding, 12-15 July 2009.
- [11] JI-QUAN MA, "Content-Based Image Retrieval with HSV Color Space and Texture Features", proceedings of the 2009 International Conference on Web Information Systems and Mining.
- [12] P. Howarth and S. Ruger, "Robust texture features for still-image retrieval", IEE. Proceedings of Visual Image Signal Processing, Vol. 152, No. 6, December 2005.
- [13] Rui Y, Huang T S, Chang S F. Image retrieval: current techniques, promising directions and open issues, Journal of Visual Communication and Image Representation, 1999, 10( I): 39-62
- [14] Song Mailing, Li Huan, "An Image Retrieval Technology Based on HSV Color Space", Computer Knowledge and Technology, No. 3, pp. 200-201, 2007.
- [15] B S Manjunath, W Y Ma, "Texture feature for browsing and retrieval of image data", IEEE Transaction on PAMI, Vol. 18, No. 8, pp.837-842.
- [16] J. Li, J.Z. Wang, Automatic linguistic indexing of pictures by a statistical modeling approach, IEEE Transactions on Pattern analysis and Machine Intelligence 25(9) (2003) 1075-1088.
- [17] W. Niblack et al., "The QBIC Project: Querying Images by Content Using Color, Texture, and Shape," in Proc. SPIE, vol. 1908, San Jose, CA, pp. 173–187, Feb. 1993.
- [18] A. Pentland, R. Picard, and S. Sclaroff, "Photobook: Content-based Manipulation of Image Databases," in Proc. SPIE Storage and Retrieval for Image and Video Databases II, San Jose, CA, pp. 34–47, Feb. 1994.
- [19] M. Stricker, and M. Orengo, "Similarity of Color Images," in Proc. SPIE Storage and Retrieval for Image and Video Databases, pp. 381-392, Feb. 1995.
- [20] Y. Chen and J. Z. Wang, "A Region-Based Fuzzy

- Feature Matching Approach to Content- Based Image Retrieval," in IEEE Trans. on PAMI, vol. 24, No.9, pp. 1252-1267, 2002.
- [21] A. Natsev, R. Rastogi and K. Shim, "WALRUS: A Similarity Retrieval Algorithm for Image Databases," in Proc. ACM SIGMOD Int. Conf. Management of Data, pp. 395–406, 1999.
- [22] W.Rasheed, G.kang, J.kang, J.chun, J.Park, "Sum of values of Local Histogram for Image Retrieval", Proceedings of the Fourth international conference on Networked computing and Advanced Information management.
- [23] P. Howarth and S. Ruger, "Robust texture features for still-image retrieval", IEE. Proceedings of Visual Image Signal Processing, Vol. 152, No. 6, December 2005.
- [24] Ch.kavitha, Dr. B.Prabhakara Rao and Dr. A.Govardhan, "An efficient content based image retrieval using color and texture of image sub-blocks", International Journal of Engineering science and Technology (IJEST), Volume 3, Number 2, pp. 1060-1068, 2011.
- [25] Ch.kavitha, Dr. B.Prabhakara Rao and Dr. A.Govardhan, "Image retrieval based on Local Histogram and texture features of an image", International Journal of computer science and Information Technology (IJCSIT), Volume 2, Number 2, pp. 741-746, 2011.

