

Applications and Applied Mathematics: An International Journal (AAM)

Volume 12 | Issue 2

Article 5

12-2017

Exponentiated Weibull-Exponential Distribution with Applications

M. Elgarhy Jeddah University

M. Shakil Miami Dade College

B. M. Golam Kibria Florida International University

Follow this and additional works at: https://digitalcommons.pvamu.edu/aam



Part of the Statistics and Probability Commons

Recommended Citation

Elgarhy, M.; Shakil, M.; and Golam Kibria, B. M. (2017). Exponentiated Weibull-Exponential Distribution with Applications, Applications and Applied Mathematics: An International Journal (AAM), Vol. 12, Iss. 2, Article 5.

Available at: https://digitalcommons.pvamu.edu/aam/vol12/iss2/5

This Article is brought to you for free and open access by Digital Commons @PVAMU. It has been accepted for inclusion in Applications and Applied Mathematics: An International Journal (AAM) by an authorized editor of Digital Commons @PVAMU. For more information, please contact hvkoshy@pvamu.edu.



Available at http://pvamu.edu/aam
Appl. Appl. Math.

ISSN: 1932-9466

Applications and Applied
Mathematics:
An International Journal
(AAM)

Vol. 12, Issue 2 (December 2017), pp. 710 - 725

Exponentiated Weibull-Exponential Distribution with Applications

M. Elgarhy¹, M. Shakil² and B.M. Golam Kibria³

¹Graduate Studies and Scientific Research Jeddah University Jeddah, Kingdom of Saudi Arabia m elgarhy85@yahoo.com

> ²Department of Mathematics Miami Dade College Hialeah, FL 33012, USA mshakil@mdc.edu

³Department of Mathematics and Statistics Florida International University Miami, FL 33199, USA <u>kibriag@fiu.edu</u>

Received: December 3, 2016; Accepted: June 29, 2017

Abstract

In this article, a new four-parameter continuous model, called the exponentiated Weibull exponential distribution, is introduced based on exponentiated Weibull-G family (Hassan and Elgarhy, 2016). The new model contains some new distributions as well as some former distributions. Various mathematical properties of this distribution are studied. General explicit expressions for the quantile function, expansion of distribution and density functions, moments, generating function, Rényi and q – entropies, and order statistics are obtained. The estimation of the model parameters is discussed using maximum likelihood method. The practical importance of the new distribution is demonstrated through real data set where we compare it with several lifetime distributions.

Keywords: Entropy; Exponential distribution; Exponentiated Weibull-G family of

distributions; Moments; Order statistics; Maximum likelihood estimation

MSC 2010 No.: 62E15, 62E99

1. Introduction

In the last few years, new generated families of continuous distributions have attracted several statisticians to develop new models. These families are obtained by introducing one or more additional shape parameter(s) to the baseline distribution. Some of the generated families are: the beta-G (Eugene et al., 2002; Jones, 2004), gamma-G (type 1) (Zografos and Balakrishanan, 2009), Kumaraswamy-G (Kw-G; Cordeiro and de Castro, 2011), McDonald-G (Mc-G; Alexander et al., 2012), gamma-G (type 2) (Risti´c and Balakrishanan, 2012), transformed-transformer (T-X; Alzaatreh et al., 2013), Weibull-G (Bourguignon et al. (2014), Kumaraswamy odd log-logistic by Alizadeh et al. (2015), type 1 half-logistic family of distributions by Cordeiro et al. (2016), Kumaraswamy Weibull-G by Hassan and Elgarhy (2016a), additive Weibull-G by Elgarhy et al. (2016), Hassan et al. (2017) introduced type II half logistic-G. Hassan and Elgarhy (2016b) introduced a new family called exponentiated Weibull-generated (EW-G). The cumulative distribution function (cdf) of exponentiated Weibull-generated family is given by

$$F(x) = \left[1 - \exp\left(-\alpha \left[\frac{G(x)}{1 - G(x)}\right]^{\beta}\right)\right]^{a}; x > 0; a, \alpha, \beta > 0, \tag{1}$$

where $a, \beta > 0$ are the two shape parameters and $\alpha > 0$ is the scale parameter. The cdf (1) provides a wider family of continuous distributions. The probability density function (pdf) corresponding to (1) is given by

$$f(x) = \frac{a\alpha\beta(G(x))^{\beta-1}g(x)}{\left(1 - G(x)\right)^{\beta+1}}e^{-\alpha\left[\frac{G(x)}{1 - G(x)}\right]^{\beta}} \left[1 - \exp\left(-\alpha\left[\frac{G(x)}{1 - G(x)}\right]^{\beta}\right)\right]^{a-1},\tag{2}$$

where x > 0, $a, \alpha, \beta > 0$.

In this paper, we introduce a new four-parameter model as a competitive extension for the Weibull distribution using the EW-G distribution. The new model extends some recent distributions and provides some new distributions. The rest of the paper is outlined as follows. In Section 2, we define the exponentiated Weibull exponential (*EWE*) distribution and provide some special models. In Section 3, we derive a very useful representation for the *EWE* density and distribution functions. In the same section we derive, some general mathematical properties of the proposed distribution. The maximum likelihood method is applied to derive the estimates of the model parameters in Section 4. Section 5 gives a numerical example to explain how a real data set can be modeled by EWE and this paper ends with some conclusions in Section 6.

2. The Exponentiated Weibull Exponential Distribution

In this section, the four-parameter EWE distribution is obtained based on the EW-G family.

712

Let the random variable X follow the following exponential distribution with scale parameter $\lambda > 0$,

$$g(x;\lambda) = \lambda e^{-\lambda x}; \qquad x,\lambda > 0.$$
 (3)

The cdf of exponential distribution is given by

$$G(x;\lambda) = 1 - e^{-\lambda x}. (4)$$

Substituting from pdf (3) and cdf (4) into cdf (1), then the cdf of exponentiated Weibull exponential distribution, $EWE(a,\alpha,\beta,\lambda)$, takes the following form

$$F(x; \Psi) = \left[1 - \exp(-\alpha (e^{\lambda x} - 1)^{\beta})\right]^{a}; \quad a, \alpha, \beta, \lambda > 0, \quad x > 0,$$
 (5)

where, $\Psi \equiv (a, \alpha, \beta, \lambda)$ is the set of parameters. Inserting the pdf (3) and cdf (4) into (2), then the pdf of *EWE* takes the following form

$$f(x; \Psi) = a\alpha\beta\lambda [e^{\lambda x} - 1]^{\beta - 1} \exp[-\{\alpha(e^{\lambda x} - 1)^{\beta} - \lambda x\}] \left[1 - \exp(-\alpha(e^{\lambda x} - 1)^{\beta})\right]^{a - 1}.$$
 (6)

The pdf (6) contains some new distributions as well as some current distributions. Table 2.1 lists the special sub-models of the *EWE* distribution (6).

Table 2.1. Special sub models of the exponentiated Weibull exponential distribution

| | Model | а | α | β | λ | Distribution function | References |
|---|---------------------------|---|---|---|---|--|-------------------------|
| 1 | Exponentiated Exponential | - | - | 1 | - | $F(x) = \left[1 - \exp(-\alpha(e^{\lambda x} - 1))\right]^a$ | new |
| | exponential (EEE) | | | | | D() [4 (Ar 4)2)] ^a | new |
| 2 | Exponentaited | - | - | 2 | - | $F(x) = \left[1 - \exp(-\alpha(e^{\lambda x} - 1)^2)\right]^a$ | |
| | Rayligh exponential | | | | | | |
| | (ERE) | | | | | | |
| 3 | Weibull exponential | 1 | - | - | - | $F(x) = 1 - \exp(-\alpha (e^{\lambda x} - 1)^{\beta})$ | Oguntunde et al. (2015) |
| | (WE) | | | | | | |
| 4 | Exponential | 1 | - | 1 | - | $F(x) = 1 - \exp(-\alpha(e^{\lambda x} - 1))$ | new |
| | exponential (EE) | | | | | | |
| 5 | Rayleigh | 1 | - | 2 | - | $F(x) = 1 - \exp(-\alpha (e^{\lambda x} - 1)^2)$ | new |
| | Exponential (RE) | | | | | | |

The survival function, hazard rate function, reversed-hazard rate function and cumulative hazard rate function of *EWE* are, respectively, given by

$$R(x; \Psi) = 1 - \left[1 - \exp(-\alpha(e^{\lambda x} - 1)^{\beta})\right]^{a},$$

$$h(x; \Psi) = \frac{a\alpha\beta\lambda[e^{\lambda x} - 1]^{\beta - 1}\exp[-\{\alpha(e^{\lambda x} - 1)^{\beta} - \lambda x\}]\left[1 - \exp(-\alpha(e^{\lambda x} - 1)^{\beta})\right]^{a - 1}}{1 - \left[1 - \exp(-\alpha(e^{\lambda x} - 1)^{\beta})\right]^{a}},$$

$$\tau(x; \Psi) = \frac{a\alpha\beta\lambda[e^{\lambda x} - 1]^{\beta - 1}\exp[-\{\alpha(e^{\lambda x} - 1)^{\beta} - \lambda x\}]}{1 - \exp(-\alpha(e^{\lambda x} - 1)^{\beta})},$$

and

$$H(x; \Psi) = -\ln\left(R(x; \Psi)\right) = -\ln\left(1 - \left(1 - \exp(-\alpha\left(e^{\lambda x} - 1\right)^{\beta})\right)^{\alpha}\right).$$

Plots of the cdf, pdf, survival function, hazard rate function, and reversed hazard rate function of EWE distribution for some parameter values are displayed in Figures 2.1, 2.2, 2.3, 2.4, and 2.5 respectively.

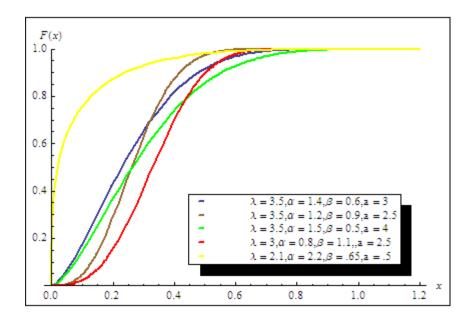


Figure 2.1. Plots of the cdf of the EWE distribution for some parameter values

From Figure 2.2 it appears that the proposed distribution is skewed to the right. Thus, it might be useful to model some life testing data.

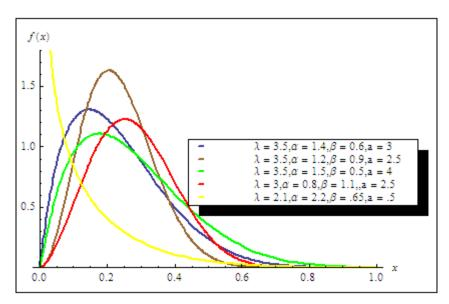


Figure 2.2. Plots of the pdf of the EWE distribution for some parameter values

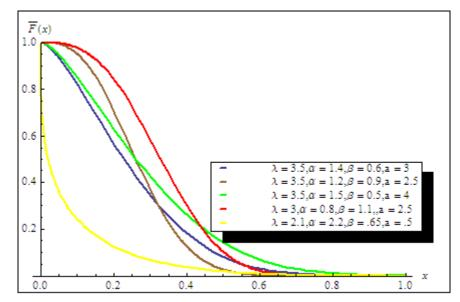


Figure 2.3. Plots of the survival function of the EWE distribution for some parameter values

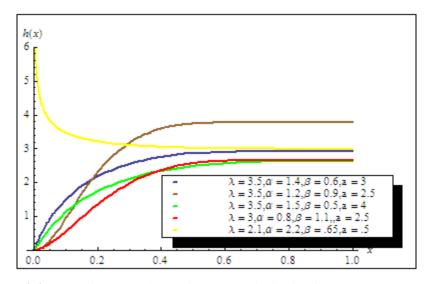


Figure 2.4. Plots of the hazard rate of the EWE distribution for some parameter values

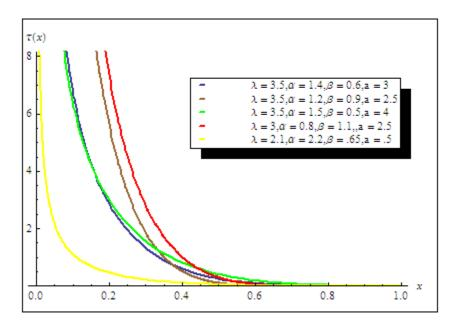


Figure 2.5. Plots of the revised hazard rate function of the EWE distribution for some parameter values

3. Statistical Properties

In this section some statistical properties of the EWE distribution are discussed.

3.1 Useful Expansions

In this subsection representations of the pdf and cdf for exponentiated Weibull exponential distribution are derived.

Using the generalized binomial theorem, where $\beta > 0$ is real non integer and |z| < 1,

$$(1-z)^{\beta-1} = \sum_{i=0}^{\infty} (-1)^i \, \binom{\beta-1}{i} z^i.$$
 (7)

Then, by applying the binomial theorem (7) in (6), the distribution function of EWE distribution where a is real and positive becomes

$$f(x) = a\alpha\beta\lambda \left[\frac{1 - e^{-\lambda x}}{e^{-\lambda x}}\right]^{\beta - 1} e^{\lambda x} \sum_{j=0}^{\infty} (-1)^{j} {a - 1 \choose j} e^{-\alpha(j+1) \left[\frac{1 - e^{-\lambda x}}{e^{-\lambda x}}\right]^{\beta}}.$$
 (8)

By using the power series for the exponential function, we obtain

$$e^{-\alpha(j+1)[\frac{1-e^{-\lambda x}}{e^{-\lambda x}}]^{\beta}} = \sum_{k=0}^{\infty} \frac{(-1)^k \alpha^k (j+1)^k}{k!} \left[\frac{1-e^{-\lambda x}}{e^{-\lambda x}}\right]^{k\beta}.$$
 (9)

Using Equation (9), Equation (8) becomes,

$$f(x) = a\alpha\beta\lambda \sum_{j,k=0}^{\infty} \frac{(-1)^{j+k}\alpha^{k}(j+1)^{k}}{k!} \binom{a-1}{j} \times e^{\lambda x} \left[\frac{1-e^{-\lambda x}}{e^{-\lambda x}}\right]^{\beta(k+1)-1},$$

The above equation can also be written as,

$$f(x) = a\alpha\beta\lambda x \sum_{j,k,m=0}^{\infty} \frac{(-1)^{j+k}\alpha^k (j+1)^k e^{-\lambda x}}{k!} \binom{a-1}{j} \binom{\beta(k+1)+m}{m} [1 - e^{-\lambda x}]^{m+\beta(k+1)-1}.$$

Using the binomial theorem, the above equation can be expressed as an infinite linear combination of exponential distributin, i.e.,

$$f(x) = \sum_{j,k,m,\ell_1=0}^{\infty} \eta_{j,k,m,\ell_1} e^{-\lambda(\ell_1+1)x},$$
(10)

where

$$\eta_{j,k,m,\ell_1} = \frac{a\beta\lambda\alpha^{k+1}(-1)^{j+k+\ell_1}(j+1)^k}{k!} \binom{a-1}{j} \binom{\beta(k+1)+m}{m} \binom{m+\beta(k+1)-1}{\ell_1}.$$

Now, we express the cumulative density function as an infinite linear combination of exponential distribution.

Since,

Applications and Applied Mathematics: An International Journal (AAM), Vol. 12 [2017], Iss. 2, Art. 5 AAM: Intern. J., Vol. 12, Issue 2 (December 2017)

$$[F(x)]^{h} = [1 - e^{-\alpha(\frac{1 - e^{-\lambda x}}{e^{-\lambda x}})^{\beta}}]^{ah},$$

then,

$$[F(x)]^h = \sum_{p=0}^{\infty} (-1)^p \binom{ah}{p} e^{-\alpha p \left(\frac{1-e^{-\lambda x}}{e^{-\lambda x}}\right)^{\beta}}.$$

Now, using the power series for the exponential function in the above equation, we obtain

$$[F(x)]^{h} = \sum_{p,q=0}^{\infty} \frac{(-1)^{p+q} (\alpha p)^{q}}{q!} {ah \choose p} \left[\frac{1 - e^{-\lambda x}}{e^{-\lambda x}} \right]^{\beta q},$$

which can also be written as,

$$[F(x)]^{h} = \sum_{p,q=0}^{\infty} \frac{(-1)^{p+q} (\alpha p)^{q}}{q!} {ah \choose p} \left[\frac{1 - e^{-\lambda x}}{1 - (1 - e^{-\lambda x})} \right]^{\beta q}.$$

By using the binomial expansion, the above equation can be written as

$$[F(x)]^{h} = \sum_{p,q,t=0}^{\infty} \frac{(-1)^{p+q} (\alpha p)^{q}}{q!} {ah \choose p} {\beta q + t - 1 \choose t} [1 - e^{-\lambda x}]^{\beta q + t}.$$

Then,

$$[F(x)]^{h} = \sum_{p,q,t,\ell_{2}=0}^{\infty} \eta_{p,q,t,\ell_{2}} e^{-\lambda \ell_{2}x},$$
(11)

where,

$$\eta_{p,q,t,\ell_2} = \frac{(-1)^{p+q} (\alpha p)^q}{q!} \binom{ah}{p} \binom{\beta q + t - 1}{t} \binom{\beta q + t}{\ell_2}.$$

3.2 Quantile and Median

The quantile function, say $Q(u) = F^{-1}(u)$ of X can be obtained by inverting (5) as follows

$$u = (1 - \exp(-\alpha (e^{\lambda Q(u)} - 1)^{\beta}))^{a}.$$

After some simplifications, it reduces to

$$Q(u) = \ln \left\{ 1 + \left(\ln(1 - \left(u \right)^{\frac{1}{a}} \right)^{\frac{-1}{\alpha}} \right)^{\frac{1}{\beta}} \right\}^{\frac{1}{\lambda}}, \tag{12}$$

where, u is a uniform random variable on the unit interval (0,1). In particular, the median can be derived from (12) by setting u = 0.5. That is, the median is given by

Median =
$$Q(u) = \ln \left\{ 1 + \left(\ln(1 - \left(0.5\right)^{\frac{1}{a}}\right)^{\frac{-1}{\alpha}} \right)^{\frac{1}{\beta}} \right\}^{\frac{1}{\lambda}}$$
.

3.3 Moments

This subsection provides the moment and moment generating function of EWE distribution. Moments are important in any statistical analysis, especially in applications. It can be used to study the most important features and characteristics of a distribution (e.g. tendency, dispersion, skewness and kurtosis).

If X has the pdf (6), then its rth moment can be obtained through the following relation

$$\mu_r = E(X^r) = \int_{-\infty}^{\infty} x^r f(x; \Psi) dx.$$
 (13)

Substituting (10) into (13) yields:

$$\mu'_r = E(X^r) = \sum_{j,k,m,l_1}^{\infty} \eta_{j,k,m,l_1} \int_0^{\infty} x^r e^{-\lambda(l_1+1)x} dx$$

Let $y = \lambda(\ell_1 + 1)x$. Then, μ_r becomes

$$\mu_{r} = \sum_{j,k,m,\ell_{1}=0}^{\infty} \frac{\eta_{j,k,m,\ell_{1}} \Gamma(r+1)}{\left[\lambda(\ell_{1}+1)\right]^{r+1}},$$
(14)

Where

$$\eta_{j,k,m,\ell_1} = \frac{a\beta\lambda\alpha^{k+1}(-1)^{j+k+\ell_1}(j+1)^k}{k!} \binom{a-1}{j} \binom{\beta(k+1)+m}{m} \binom{m+\beta(k+1)-1}{\ell_1}$$

and $\Gamma(.)$ is a gamma function.

Based on the first four moments of the *EWE* distribution, the measures of skewness $A(\Phi)$ and kurtosis $k(\Phi)$ of the *EWE* distribution can be obtained as

$$A(\Phi) = \frac{\mu_3(\theta) - 3\mu_1(\theta)\mu_2(\theta) + 2\mu_1^3(\theta)}{\left[\mu_2(\theta) - \mu_1^2(\theta)\right]^{\frac{3}{2}}},$$

and

$$k(\Phi) = \frac{\mu_4(\theta) - 4\mu_1(\theta)\mu_3(\theta) + 6\mu_1^2(\theta)\mu_2(\theta) - 3\mu_1^4(\theta)}{\left[\mu_2(\theta) - \mu_1^2(\theta)\right]^2}.$$

Generally, the moment generating function of *EWE* distribution is obtained through the following relation

$$M_X(t) = \sum_{r=0}^{\infty} \frac{t^r}{r!} E(X^r) = \sum_{r,j,k,m,\ell_1=0}^{\infty} \frac{t^r}{r!} \frac{\eta_{j,k,m,\ell_1} \Gamma(r+1)}{\left[\lambda(\ell_1+1)\right]^{r+1}}.$$
 (15)

3.4 Rényi and q – Entropies

The entropy of a random variable X is a measure of variation of uncertainty and has been used in many fields such as physics, engineering and economics. According to Rényi (1961), the Rényi entropy is defined by

$$I_{\delta}(X) = \frac{1}{1-\delta} \log \int_{-\infty}^{\infty} f(x; \Psi)^{\delta} dx, \quad \delta > 0 \text{ and } \delta \neq 1.$$

By applying the binomial theorem (7) in the pdf (6), the pdf $f(x; \Psi)^{\delta}$ can be expressed as follows

$$f(x; \Psi)^{\delta} = \sum_{j,k,m,\ell_1=0}^{\infty} W_{j,k,m,\ell_1} e^{-\lambda(\ell_1+1)x},$$

where

$$W_{j,k,m,\ell_1} = \frac{\left(a\beta\lambda\right)^{\delta}\alpha^{k+\delta}(-1)^{j+k+\ell_1}(j+\delta)^k}{k!} \times \binom{\delta(a-1)}{j} \binom{\beta(k+\delta)+m+\delta-1}{m} \binom{\beta(k+\delta)+m-\delta}{\ell_1}.$$

Therefore, the Rényi entropy of EWE distribution is given by

$$I_{\delta}(X) = \frac{1}{1-\delta} \log \left[\sum_{j,k,m,\ell_1=0}^{\infty} W_{j,k,m,\ell_1} \int_{0}^{\infty} e^{-\lambda(\ell_1+1)x} dx \right],$$

and then,

$$I_{\delta}(X) = \frac{1}{1 - \delta} \log \left[\sum_{j,k,m,\ell_1=0}^{\infty} \frac{W_{j,k,m,\ell_1}}{\lambda(\ell_1 + 1)} \right].$$

The q- entropy is defined by

720

$$H_q(X) = \frac{1}{1-q} \log \left(1 - \int_{-\infty}^{\infty} f(x; \Psi)^q dx \right), \quad q > 0 \text{ and } q \neq 1.$$

Therefore, the q- entropy of EWE distribution is given by

$$H_{q}(X) = \frac{1}{1 - q} \log \left\{ 1 - \left[\sum_{j,k,m,\ell_{1}=0}^{\infty} \frac{W_{j,k,m,\ell_{1}}}{\lambda(\ell_{1} + 1)} \right] \right\}.$$
 (16)

For more on different kinds of entropies we refer our readers to Ahsanuallah et al. (2014) among others.

3.5. Order Statistics

Let $X_{1:n} < X_{2:n} < ... < X_{n:n}$ be the order statistics of a random sample of size n following the exponentiated Weibull exponential distribution, with parameters a, α, β and λ . Then the pdf of the kth order statistic (David, (1981)), can be written as follows

$$f_{X_{(k)}}(x_{(k)}) = \frac{f(x_{(k)})}{B(k, n-k+1)} \sum_{\nu=0}^{n-k} (-1)^{\nu} {n-k \choose \nu} F(x_{(k)})^{\nu+k-1}, \tag{17}$$

where, B(.,.) is the beta function. By substituting (10) and (11) in (17), and replacing h with v + k - 1, leads to

$$f_{X_{(k)}}(x_{(k)}) = \frac{1}{B(k, n-k+1)} \sum_{\nu=0}^{n-k} \sum_{j,k,\ell_1=0}^{\infty} \sum_{q,t,\ell_2=0}^{\infty} \eta^* e^{-\lambda [\ell_1 + \ell_2 - \beta(k+1) - \beta t] x_{(k)}},$$
(18)

where

$$.\eta^* = \left(-1\right)^v \binom{n-k}{v} \eta_{j,k,\ell_1} \eta_{q,t,\ell_2}$$

Moments of order statistics is given by:

$$E(X_{(k)}^{r}) = \int_{-\infty}^{\infty} x_{(k)}^{r} f(x_{(k)}) dx_{(k)}.$$
 (19)

Substituting (18) in (19), leads to

$$E(X_{(k)}^{r}) = \frac{1}{B(k, n-k+1)} \sum_{\nu=0}^{n-k} \sum_{i,k,\ell_{1}=0}^{\infty} \sum_{g,t,\ell_{2}=0}^{\infty} \eta^{*} \int_{0}^{\infty} x_{(k)}^{r} e^{-\lambda [\ell_{1}+\ell_{2}-\beta(k+1)-\beta t]x_{(k)}} dx_{(k)}.$$

Then,

$$E(X_{(k)}^{r}) = \frac{1}{B(k, n-k+1)} \sum_{v=0}^{n-k} \sum_{j,k,\ell_1=0}^{\infty} \sum_{q,t,\ell_2=0}^{\infty} \frac{\eta^* \Gamma(r+1)}{\left[\lambda \left[\ell_1 + \ell_2 - \beta(k+1) - \beta t\right]\right]^{r+1}}.$$

4. Maximum Likelihood Estimation

The maximum likelihood estimates (MLEs) of the unknown parameters for the exponentiated Weibull exponential distribution are determined based on complete samples. Let $X_1,...,X_n$ be observed values from the *EWE* distribution with set of parameters $\Psi = (a,\alpha,\beta,\lambda)^T$. The total log-likelihood function for the vector of parameters Ψ can be expressed as

$$\ln L(\Psi) = n \ln a + n \ln \alpha + n \ln \beta + n \ln \lambda + (\beta - 1) \sum_{i=1}^{n} \ln \left(e^{\lambda x_i} - 1 \right) + \lambda \sum_{i=1}^{n} x_i$$
$$-\alpha \sum_{i=1}^{n} \left[\left(e^{\lambda x_i} - 1 \right) \right]^{\beta} + (\alpha - 1) \sum_{i=1}^{n} \ln \left[1 - e^{-\alpha \left(e^{\lambda x_i} - 1 \right)^{\beta}} \right].$$

The elements of the score function $U(\Psi) = (U_a, U_\alpha, U_\beta, U_\lambda)$ are given by

$$U_{a} = \frac{n}{a} + \sum_{i=1}^{n} \ln \left[1 - e^{-\alpha \left(e^{2x_{i}} - 1 \right)^{\beta}} \right], \tag{20}$$

$$U_{\alpha} = \frac{n}{\alpha} - \sum_{i=1}^{n} \left(e^{\lambda x_{i}} - 1 \right)^{\beta} + (a-1) \sum_{i=1}^{n} \frac{\left(e^{\lambda x_{i}} - 1 \right)^{\beta} e^{-\alpha \left(e^{\lambda x_{i}} - 1 \right)^{\beta}}}{1 - e^{-\alpha \left(e^{\lambda x_{i}} - 1 \right)^{\beta}}}, \tag{21}$$

$$U_{\beta} = \frac{n}{\beta} + \sum_{i=1}^{n} \ln\left(e^{\lambda x_{i}} - 1\right)^{\beta} - \alpha \sum_{i=1}^{n} \left(e^{\lambda x_{i}} - 1\right)^{\beta} \ln\left(e^{\lambda x_{i}} - 1\right) + \alpha(a - 1)$$

$$\times \sum_{i=1}^{n} \frac{\left(e^{\lambda x_{i}} - 1\right)^{\beta} e^{-\alpha \left(e^{\lambda x_{i}} - 1\right)^{\beta}} \ln\left(e^{\lambda x_{i}} - 1\right)}{1 - e^{-\alpha \left(e^{\lambda x_{i}} - 1\right)^{\beta}}},$$
(22)

and

$$U_{\lambda} = \frac{n}{\lambda} + (\beta - 1) \sum_{i=1}^{n} \frac{x_{i} e^{\lambda x_{i}}}{e^{\lambda x_{i}} - 1} - \alpha \beta \sum_{i=1}^{n} x_{i} (e^{\lambda x_{i}} - 1)^{\beta - 1} e^{\lambda x_{i}}$$

$$+ \alpha \beta (a - 1) \sum_{i=1}^{n} \frac{x_{i} e^{\lambda x_{i}} (e^{\lambda x_{i}} - 1)^{\beta - 1} e^{-\alpha (e^{\lambda x_{i}} - 1)^{\beta}}}{1 - e^{-\alpha (e^{\lambda x_{i}} - 1)^{\beta}}} + \sum_{i=1}^{n} x_{i}$$
(23)

Then, the maximum likelihood estimates of the parameters a, α , β and λ are obtained by solving the maximum likelihood Equations (20 -23) and applying the Newton-Raphson's iteration method and using the computer package such as Maple or R or other software.

5. Data Analysis

In this section, one real data set are analyzed to illustrate the merit of *EWE* distribution compare to some sub-models; namely, Weibull exponential (WE), exponential exponential (EE), and Rayleigh exponential (RE) dsitributions.

We obtain the MLE and their corresponding standard errors (in parentheses) of the model parameters. To compare the performance of different distribution models, we consider criteria like minus of log-likelihood function $(-2 \ln L)$, Kolmogorov-Smirnov (K-S) statistic, Akaike information criterion (AIC), the correct Akaike information criterion (CAIC), Bayesian information criterion (BIC) and p-value. However, the better distribution corresponds to the smaller values of $-2 \ln L$, AIC, BIC, CAIC, HQIC, K-S criteria and biggest p-value. Furthermore, we plot the histogram for each data set and the estimated pdf of the EWE, WE, EE and RE models. Moreover, the plots of empirical cdf of the data sets and estimated pdf of EWE, WE, EE and RE models are displayed in Figures 5.1 and 5.2, respectively.

The data have been obtained from Bjerkedal (1960) and represent the survival times (in days) of 72 guinea pigs infected with virulent tubercle bacilli. The data set are as follows:

0.1, 0.33, 0.44, 0.56, 0.59, 0.72, 0.74, 0.77, 0.92, 0.93, 0.96, 1, 1, 1.02, 1.05, 1.07, 07, .08, 1.08, 1.08, 1.09, 1.12, 1.13, 1.15, 1.16, 1.2, 1.21, 1.22, 1.22, 1.24, 1.3, 1.34, 1.36, 1.39, 1.44, 1.46, 1.53, 1.59, 1.6, 1.63, 1.63, 1.68, 1.71, 1.72, 1.76, 1.83, 1.95, 1.96, 1.97, 2.02, 2.13, 2.15, 2.16, 2.22, 2.3, 2.31, 2.4, 2.45, 2.51, 2.53, 2.54, 2.54, 2.78, 2.93, 3.27, 3.42, 3.47, 3.61, 4.02, 4.32, 4.58, 5.55.

Table 5.1 gives MLEs of parameters and their standard error (S.E) of the *EWE* distribution. The values of the log-likelihood functions, AIC, **CAIC**, BIC, HQIC, K-S and p-value are presented in Table 5.2

Table 5.1. The MLEs and S.E of the model parameters

| | | MLl | Es | | S. E | | | |
|------------|-------|--------------|-------------|-------|-------------------------|----------------|-----------------------------|-------------------------------|
| Mode | â | \hat{lpha} | \hat{eta} | â | $\mathbf{S.E}(\hat{a})$ | S.E (| $\mathbf{S.E}(\hat{\beta})$ | $\mathbf{S.E}(\hat{\lambda})$ |
| l | | | , | | | \hat{lpha}) | (1) | ` ′ |
| EWE | 3.236 | 15.03 | 1.00 | 0.066 | 0.85278 | 0.777 | 0.273 | 0.025 |
| WE | - | 163.73 | 1.58 | 0.02 | - | 0.858 | 0.092 | 0.036 |
| | | | | | | 49 | | |
| EE | - | 73.389 | - | 0.007 | - | 0.292 | - | 0.018 |
| RE | - | 85.045 | - | 0.049 | - | 0.047 | - | 0.032 |
| | | | | | | | | |

Distributi AIC CAIC **BIC HQIC** K-S p-2LnL value on **EWE** 0.597 217.0 225.0 226.641 224.47 228.66 0.091 41 41 6 298.6 301.37 **WE** 292.6 299.012 298.231 0.139 0.122 59 59 8 4 308.5 310.36 0.286 EE304.5 308.725 308.266 0.000 51 51 4 02 RE 285.0 289.0 289.199 288.74 290.83 0.134 0.149 26 26 3 8

Table 5.2. The values of -2LnL , AIC, BIC, CAIC, HQIC, K-S and p-value for the third data set

We find that the EWE distribution with four parameters provides a better fit than their special sub-models. It has the smallest K-S, AIC, CAIC, BIC and HQIC values among those considered here. Plots of the fitted densities and the histogram are given in Figures 5.1 and 5.2, respectively.

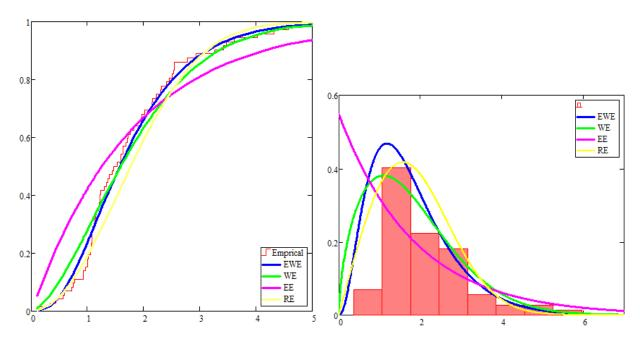


Figure 5.1. Estimated cumulative densities of the data set .

Figure 5.2. Estimated densities of the models models for for data set .

6. Conclusion

In this paper, we have introduced a new four-parameter exponentiated Weibull exponential distribution and studied its different statistical properties. It is noted that the proposed EWE distribution has several desirable properties. The EWE distribution covers some existing distributions and contains some new distributions. The practical importance of the new distribution was demonstrated in application where the EWE distribution provided a better fitting

in comparison to several other former lifetime distributions. Applications showed that the EWE models can be used instead of other known distributions.

Acknowledgement:

The authors are thankful to the Editor-in-Chief and three anonymous referees for their valuable comments and suggestions, which certainly improved the quality and presentations of the paper greatly. Author, B. M. Golam Kibria dedicated this paper to all who sacrificed themselves during the language revolution of February 21, 1952 so that we can speak Bangla (Bengali), my language in Bangladesh now.

REFERENCES

- Ahsanullah, M., Kibria, B. M. G., and Shakil, M. (2014). *Normal and Student's t Distributions and Their Applications*. Atlantis Press, Paris, France.
- Alexander, C., Cordeiro, G.M., Ortega, E.M.M., Sarabia, J.M. (2012). Generalized beta generated distributions. *Computational Statistics and Data Analysis* 56:1880–1897.
- Alizadeh, M., Emadi, M., Doostparast, M., Cordeiro, G.M., Ortega, E.M.M., Pescim, R.R. (2015). Kumaraswamy odd log-logistic family of distributions: Properties and applications. *Hacettepe University Bulletin of Natural Sciences and Engineering Series B: Mathematics and Statistics*. Forthcoming, available at DOI: 10.15672/HJMS.2014418153.
- Alzaatreh, A., Lee, C. and Famoye, F. (2013). A new method for generating families of continuous distributions. *Metron*, 71 (1), 63-79.
- Bjerkedal, T. (1960). Acquisition of resistance in Guinea Pies infected with different doses of Virulent Tubercle Bacilli. *American Journal of Hygiene*, 72, 130-48.
- Bourguignon, M., Silva, R.B., Cordeiro, G.M. (2014). The Weibull–G family of probability distributions. *Journal of Data Science*, 12, 53–68.
- Cordeiro G.M. and de Castro M. (2011). A new family of generalized distributions. *Journal of Statistical Computation and Simulation*, 81: 883-893.
- Cordeiro, G. M., Alizadeh, M. and Diniz, P. R. (2016). The type I half-logistic family of distributions. *Journal of Statistical Computation and Simulation*, 86 (4), 707-728.
- David, H.A. (1981). Order statistics. Second edition, Wiley, New York.
- Elgarhy, M., Hassan, A.S. and Rashed, M. (2016). Garhy Generated Family of Distributions with Application, *Mathematical Theory and Modeling*, 6,1-15
- Eugene, N., Lee C., Famoye, F. (2002). Beta-normal distribution and its applications, *Communication in Statistics Theory Methods*, 31, 497–512.
- Greenwood, J.A., Landwehr, J.M., and N.C. Matalas, (1979). Probability weighted moments: Definitions and relations of parameters of several distributions expressible in inverse form. *Water Resources Research*, 15, 1049-1054.
- Gupta, R.C. (1975). On characterization of distributions by conditional expectations. *Communications in Statistics- Theory and Methods*, 4, 99-103.
- Hassan, A. S. and Elgarhy, M., (2016 a). Kumaraswamy Weibull-generated family of distributions with applications. *Advances and Applications in Statistics*, 48, 205-239.

- Hassan, A. S. and Elgarhy, M. (2016 b). A New Family of Exponentiated Weibull-Generated Distributions. *International Journal of Mathematics And its Applications*, 4, 135-148.
- Hassan, A. S., Elgarhy, M. and Shakil, M. (2017). Type II Half Logistic Family of Distributions with Applications. *Pakistan Journal of Statistics and Operation Research*, 13, 245-264.
- Hassan, A. S., and Hemeda, S. E. (2016). The additive Weibull-g family of probability distributions. *International Journals of Mathematics and Its Applications*, 4, 151-164.
- Jones M.C. (2004). Families of distributions arising from the distributions of order statistics. *Test* **13,** 1-43.
- Kleiber, C. (1999). On Lorenz Order with in Parametric Families of Income Distributions. *Sankhya*, B, 61,514-517.
- Kotz, S., and Shanbhag, D. N. (1980). Some new approaches to probability distributions. *Adv. Appl. Prob.*, 12, 903-921.
- Merovci, F. and Elbatal, I. (2015), Weibull Rayleigh distribution: Theory and Applications. *Applied Mathematics & Information Sciences*, 5(9), 1-11.
- Navarro, J. Franco, M., and Ruiz, J. M. (1998). Characterization through moments of the residual life and conditional spacing. *Sankhya*, 60, Series A, 36-48.
- Oguntunde, P.E., Balogun, O.S., Okagbue, H.I. and Bishop, S.A. (2015). The Weibull-Exponential Distribution: Its Properties and Applications. *Journal of Applied Sciences*, 15, 1305-1311.
- Renyi A.(1961). On measures of entropy and information. *In: Proceedings of the 4th Fourth Berkeley Symposium on Mathematical Statistics and Probability*, 547-561. University of California Press, Berkeley
- Risti'c, M.M., Balakrishnan, N. (2012). The gamma-exponentiated exponential distribution. Journal of Statistical Computation and Simulation, 82,1191–1206
- Zenga, M, (2007). Inequality curve and inequality index based on the ratios between lower and upper arithmetic means. *Statistica e Applicazioni* 4, 3–27
- Zografos, K., Balakrishnan, N. (2009). On families of beta- and generalized gamma-generated distributions and associated inference. *Statistical Methodology*, 6, 344–362.
- Zoroa, P., Ruiz, J. M., & Marin, J. (1990). A characterization based on conditional expectations. *Communications in Statistics-Theory Methods*, 19, 3127-3135.