Objectives

- Describe AMR patterns under the two systems
- Characterize AMR at different points of value chain
- Develop a risk pathway for poultry associated AMR in the study area
- Quantify antibiotic residues in chicken meat

Selected antibiotics

E.coli: Ciprofloxacin, Ampicillin, Tetracycline, Sulphadiazine Salmonella: Neomycin, enrofloxacin, Tetracycline, Gentamycin, Nalidixic acid Enterococcus spp: Vancomycin, Gentamycin, Ampicillin

Methods

A cross sectional study (400) farms AMUSE

Longitudinal study, 40farms,40 markets 40 retail centers

Residue analysis 200 samples by LCTMS



This document is licensed for use under a Creative Commons Attribution 4.0 International Licence. October 2021.

ANTIMICROBIAL USE AND **RESISTANCE IN POULTRY** PRODUCTION CHAINS IN UGANDA AND THE ASSOCIATED **OCCUPATIONAL HEALTH RISKS**

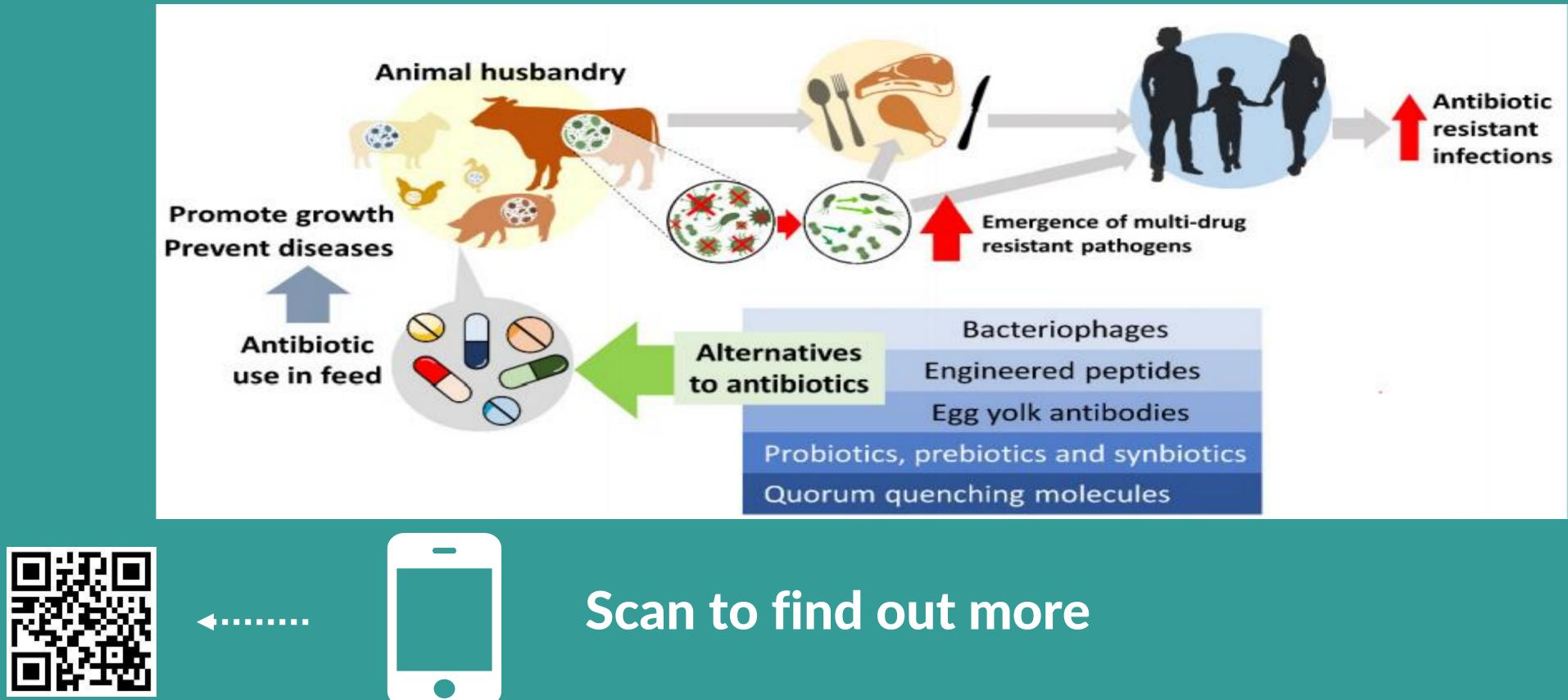
Irene Mbatidde, Dreck Ayebare and Dickson Ndoboli B.A. Tenhagen, S. Biryomumayisho, A. Moodley, M. Dione BUILD ANNUAL PLANNING MEETING 28th SEP-1ST OCT 2021



Introduction

Uganda's 45million poultry is kept under two main production systems; commercial and free range with varying levels of Antimicrobial use Antimicrobials are used for different reasons. Minimal restrictions on access, proper use and withdraw periods

Development of AMR

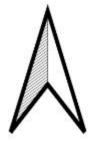




Progress

- study
- site

0	100
•	AMR, Fa
	UGA_adı







I.Mbatidde@cgiar.org Box 24384, Kampala, Uganda

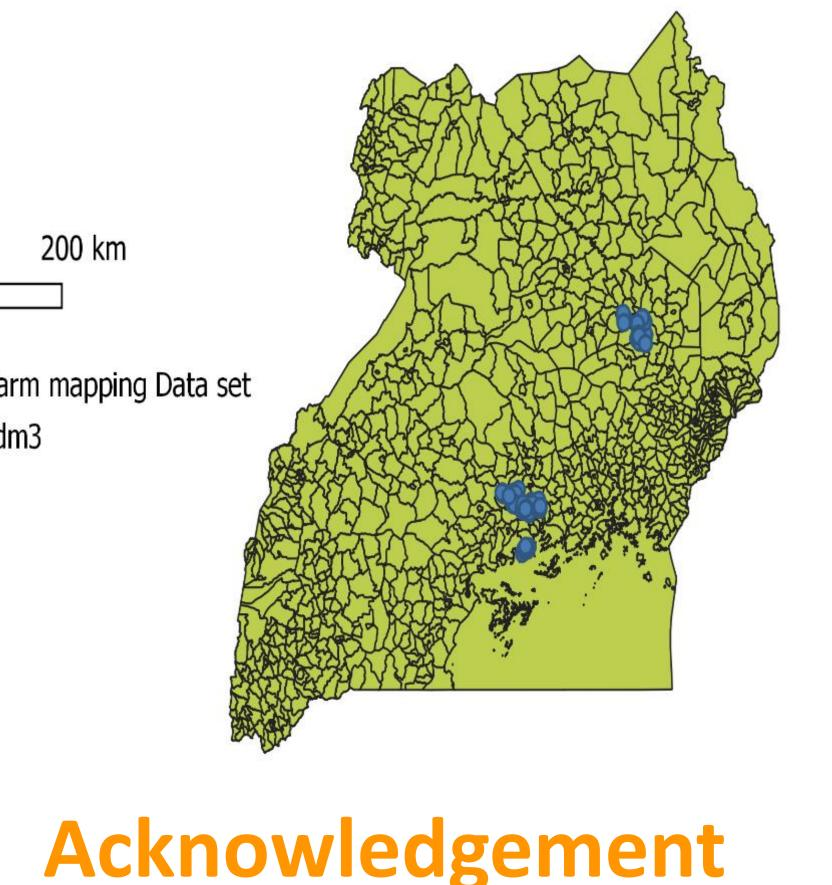
 Admission and registration at Freie University Berlin

• Developed full study proposal Obtained ethical clearance for the

Undertaken farm mapping in study

Materials ready for sample collection

AMR farm mapping Wakiso and Soroti





Republic of Kenya Ministry of Agriculture Ministry of Agriculture, Livestock and Fisherie

Freie Universität







Vétérinaires Sans Frontières



Contact