

# RTB: Close out planning and Innovation catalog

**ENRICO BONAIUTI RTB ANNUAL MEETING** 







Alliance



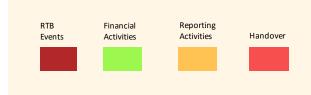


# Close out steps

#### Context

- Pending SMO guidance on closing out procedure
- SMO allows USD 60,000 accruals from 2021 budget for 2022 reporting
- Draft plan key features:
  - Most PMU staff positions end Dec. 2021 consultancies for 2022
  - Support for reporting staff in Partner Centers ends December 2021
  - SMO group (incl. RTB PMU) to simplify Reporting template for 2021
  - Bring forward technical reporting 2021

# **RTB Closing Out steps**



## 2021

#### July

PMU	PMU - PMOs - Cluster Leaders	PMU – Finance center FPs
LE GRAND FINALE meeting	Publications and Innovations	Financial Meeting
7 <sup>th</sup> – 8 <sup>th</sup>		<b>21</b> <sup>st</sup>

#### **August**

PMU – Communication - IT

Digital Assets handover

20st

### **September**

PMU – PMOs – Cluster Leaders		PMU – Finance center FPs
Technical Reporting Meeting	Halfway Indicators* check	Financial Meeting
8th - 10th	16 <sup>th</sup> - 30 <sup>st</sup>	21 <sup>st</sup>

<sup>\*</sup>Innovations, milestones, MELIA studies, publications, system level outcome, and trainings.

#### October

PMU– Cluster Leaders – Writer	PMU – Finance center FPs	
Outcome & Policy impact stories drafting	Financial Meeting	
Oct 15 <sup>th</sup> – Nov 30 <sup>th</sup>	21 <sup>st</sup>	

# **RTB Closing Out steps**

#### **November**

PMU- Cluster Leaders - Writer

Outcome & Policy impact stories drafting

1st - 30th

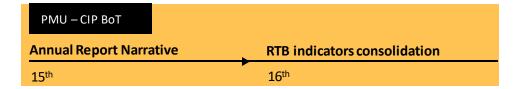
#### December

PMU – Flagship Leaders		PMU – Finance center FPs
RTB Flagship Narrative	Final Indicators* delivery	Financial Meeting
15 <sup>th</sup>	16 <sup>th</sup>	16th

<sup>\*</sup>Innovations, milestones, MELIA studies, publications, system level outcome, and trainings.


### 2022

#### **January**



#### **February**





# **RTB Closing Out steps**

**→** 2022

March


PMU – Finance center focal points

Financial Reports Consolidated

25<sup>th</sup>

**April** 

Annual Report Submission
29th



# **Innovation Catalog**

#### Goal



**CGIAR** innovation management system that will allow deployment innovations: faster, at a larger scale and at a reduced cost.



greater impact of innovations where they are most needed

### **Objective**

Develop an **approach** and **standards** for documenting innovations within the One CGIAR system including:



tailor-made Scaling Readiness framework;



Individual RTB innovations are the building blocks;



**Contextual information** and **connection** to innovations packages.

## Different levels of documenting innovations in the Catalog

#### **Innovation Profile:**

116 Innovations

- brief description
- the impact
- by whom, where, and when (W) were designed, developed, delivered.
- needs

# Innovation Readiness:

25 Innovations

- value add
- novel components and their Readiness
- small repository of evidence
- maturity
- business case

### **Innovation Use:**

3 Innovations

- use in diversified contexts
- repository
- complementary innovations
- impact at scale performance
- design and development of future interventions

# Type of users needs

#### user friendly, standardized and targeted

#### **Investor / Donor**

- Studies/analysis
- Impact Assessment
- Utilization of innovations



To decide which agendas should be prioritized or funded.

#### **Evaluator**

- Study/Analysis
- Decision making

# Program/Project Manager

- Monitoring
- Decision making
- Utilization of innovations

#### Monitoring Officer

- Monitoring
- Study/Analysis

#### Impact Assessment Officer

- Study/Analysis
- Decision making

# Innovation User

- Utilization of innovations
- Decision making

# Knowledge and Communication Officer

- Monitoring
- Learning

# Catalog interface sample: Donor for one innovation



### How information will be used – Donor User Journey











Key steps

U

u

n

Identification

Search

Monitoring

Insights

**Share** 

A **user** visits the RTB Innovation Catalog and selects **Donor user profile**.

The interface presents to the Donor specific search facets (e.g., SDGs addressed)

# The **Donor** visualizes:

- (a) the estimated investment addressing specific SDGs (and Targets).
- (b) the estimated investment for innovations addressing specific geographies
- (c) the estimated investment for innovations addressing specific users.

The **Donor**delves into a
specific
innovation with
a high
investment
sought to see
its **scaling**readiness
score and
level over
time.

The Donor exports data aggregates related to investment for innovations addressing specific SDGs in PDF format and share with their colleagues.

# Example of innovation types per golden egg



Capacity building

Farmer business schools



Policy and institutional innovation

Strategic research priority assessment toolkit



Technologies

Alliance to foster use and interoperability of digital tools for effective pest and disease management

# Thank you