Edith Cowan University

Research Online

ECU Publications Post 2013

2021

Implementation barriers to integrating exercise as medicine in oncology: An ecological scoping review

Mary A. Kennedy

Sara Bayes

Robert U. Newton

Yvonne Zissiadis

Nigel Spry

See next page for additional authors

Follow this and additional works at: https://ro.ecu.edu.au/ecuworkspost2013



Part of the Oncology Commons, and the Sports Sciences Commons

10.1007/s11764-021-01080-0

Kennedy, M. A., Bayes, S., Newton, R. U., Zissiadis, Y., Spry, N. A., Taaffe, D. R., . . . Galvão, D. A. (2021). Implementation barriers to integrating exercise as medicine in oncology: An ecological scoping review. Journal of Cancer Survivorship. Advance online publication. https://doi.org/10.1007/s11764-021-01080-0 This Journal Article is posted at Research Online.

Authors Mary A. Kennedy, Sara Baye Hart, and Daniel A. Galvao	es, Robert U. Newton, Y	vonne Zissiadis, Nige	l Spry, Dennis Taaffe,	, Nicolas H.

REVIEW



Implementation barriers to integrating exercise as medicine in oncology: an ecological scoping review

Mary A. Kennedy^{1,2} • Sara Bayes^{3,4} • Robert U. Newton^{1,2} • Yvonne Zissiadis^{1,5} • Nigel A. Spry^{1,2,5} • Dennis R. Taaffe^{1,2} • Nicolas H. Hart^{1,2,6} • Daniel A. Galvão^{1,2}

Received: 27 May 2021 / Accepted: 24 June 2021 © The Author(s) 2021

Abstract

Purpose While calls have been made for exercise to become standard practice in oncology, barriers to implementation in real-world settings are not well described. This systematic scoping review aimed to comprehensively describe barriers impeding integration of exercise into routine oncology care within healthcare systems.

Methods A systematic literature search was conducted across six electronic databases (since 2010) to identify barriers to implementing exercise into real-world settings. An ecological framework was used to classify barriers according to their respective level within the healthcare system.

Results A total of 1,376 results were retrieved; 50 articles describing implementation barriers in real-world exercise oncology settings were reviewed. Two hundred and forty-three barriers were identified across all levels of the healthcare system. Nearly 40% of barriers existed at the organizational level (n=93). Lack of structures to support exercise integration and absence of staff/resources to facilitate its delivery were the most common issues reported. Despite the frequency of barriers at the organizational level, organizational stakeholders were largely absent from the research.

Conclusions Implementing exercise into routine cancer care is hindered by a web of interrelated barriers across all levels of the healthcare system. Organizational barriers are central to most issues. Future work should take an interdisciplinary approach to explore best practices for overcoming implementation barriers, with organizations as a central focus.

Implications for Cancer Survivors This blueprint of implementation barriers highlights critical issues that need to be overcome to ensure people with cancer have access to the therapeutic benefits of exercise during treatment and beyond.

Keywords Cancer · Physical activity · Organizational change · Barriers · Chemotherapy · Radiotherapy

- Mary A. Kennedy m.kennedy@ecu.edu.au
- Exercise Medicine Research Institute, Edith Cowan University, 270 Joondalup Drive, Joondalup, Perth, WA 6027, Australia
- School of Medical and Health Sciences, Edith Cowan University, 270 Joondalup Drive, Joondalup, Perth, WA 6027, Australia
- ³ School of Nursing, Midwifery and Paramedicine, Australian Catholic University, Fitzroy, VIC, Australia
- School of Nursing and Midwifery, Edith Cowan University, Perth, WA, Australia
- ⁵ GenesisCare, Perth, WA, Australia

Published online: 12 September 2021

Cancer and Palliative Care Outcomes Centre, Queensland University of Technology, Brisbane, QLD, Australia

Introduction

An important paradigm shift regarding the role of exercise in oncology care has taken place. Prior to the 1980s, when the potential for exercise to alleviate negative side effects of cancer treatment was first investigated [1], standard medical advice was to prescribe "rest therapy" because any unnecessary activity was considered potentially harmful during treatment [2, 3]. In the decades since, hundreds of studies have demonstrated the safety and efficacy of exercise for people living with and beyond cancer [4]. Researchers suggest that exercise has an important therapeutic role in preparing patients for surgery and treatment [5, 6], managing treatment-related side effects [7] and improving treatment tolerability [8], with emerging evidence of a potential role for exercise to enhance the effectiveness of treatment [9, 10, 11]. Based on this robust evidence base, national



and international organisations have developed prescriptive guidelines to assist exercise professionals in harnessing the therapeutic benefits of exercise according to a patient's cancer type and treatment regimen [12, 13]. Further, the potential role for exercise during treatment has become so compelling that the American College of Sports Medicine (ACSM), a world leading authority on exercise, issued a call for clinicians and other key stakeholders to take action in creating an infrastructure within healthcare to facilitate the incorporation of exercise into routine care for people with cancer [14]. While this evidence base is crucial, it is not meaningful if patients are not offered or cannot access exercise during treatment.

While best practice guidance continues to be refined for healthcare providers regarding exercise screening, referrals and programming [12, 13, 14, 15, 16, 17], exercise is not routinely incorporated as a component of cancer care. Dissemination efforts appear to have successfully informed oncology clinicians and patients that exercise can be a component of care [12, 13]; few meaningful changes in behaviour have occurred as a result of this increased awareness. Researchers have reported that oncologist engagement in exercise counselling is low (13 to 27%) [18, 19] and largely unchanged from 15 years ago [20]. Patient engagement in physical activity during treatment also remains suboptimal (<50%) across multiple cancer types [13, 21, 22, 23]. Given the robust evidence base that has been generated for the therapeutic benefits of exercise during treatment, it is critical to start investigating how to best translate exercise oncology research into practice to ensure that patients are receiving optimal care.

The first step to guide future translation efforts is to identify what is stopping the successful delivery of exercise in clinical care (i.e. implementation barriers). We have defined implementation barriers as those that exist outside of an individual's personal preferences and represent issues that impede the ability to offer or access in exercise, rather than issues that influence engagement and participation. For example, implementation barriers for potential referrers are things that could complete the statement "I wanted to offer exercise to my patient but could/did not because..." and for

patients, "I wanted to engage in exercise during treatment but could/did not because...".

Barriers to the provision of exercise medicine in cancer treatment settings have been well described in the literature [20, 24, 25]; however, these barriers have not been evaluated from an implementation perspective. The aim of this review is to help address the translation gap by summarising what is known about implementation barriers in exercise oncology settings. The review was framed using an ecological perspective [26], which allowed for the identification of barriers across the multiple levels of healthcare. The resulting map of the literature will be of interest to those looking to engage in exercise oncology implementation research and practice and will provide direction for future research in this emerging field.

Methods

A systematic scoping review was chosen to synthesise the literature related to the barriers of implementing exercise into oncology care. The exploratory nature of this methodology was deemed most appropriate to achieve the goal of providing a comprehensive perspective of the implementation challenges for exercise oncology. Our approach was informed by the PRISMA-ScR (Preferred Reporting Items for Systematic reviews and Meta-Analyses extension for Scoping Reviews) checklist [27]. Grol and Wensing's ecological framework was used to guide the review [26]. The framework considers potential barriers across six distinct levels of a healthcare system to help describe the interaction between individuals and the environment within the system (Table 1) [26]. Importantly, the framework notes implementation failures often involve factors across multiple levels.

Inclusion criteria were determined utilising the PCC (Population, Context, Concept) framework [28] (Table 2). We limited our search to programs connected with clinical settings, as the aim of this review is to inform efforts to incorporate exercise into routine healthcare. Additionally, our search was limited to studies published since 2010 because this was when the first set of international exercise guidelines for oncology were created [29], which raised

Table 1 Barriers to change at different levels of healthcare from Grol and Wensing 2004 [26]

Level	Barriers/incentives
Innovation	Advantages in practice, feasibility, credibility, accessibility, attractiveness
Individual professional	Awareness, knowledge, attitude, motivation to change, behavioural routines
Patient	Knowledge, skills, attitude, compliance
Social context	Opinion of colleagues, culture of the network, collaboration, leadership
Organisational context	Organisation of care processes, staff, capacities, resources, structures
Economic and political context	Financial arrangements, regulations, policies



Table 2 Inclusion and exclusion criteria for scoping review of the literature

Category	Inclusion criteria	Exclusion criteria
Population	People with an experience related to implementation of exercise into cancer care, including but not restricted to: People receiving the program People living with and beyond cancer People referring into an exercise program: Oncologists Nurses General practitioners People delivering an exercise program: Exercise physiologists Physiotherapists People implementing an exercise program: Hospital administrators Program administrators People designing exercise programs: Researchers	Age≤18 years
Concept	Literature describing barriers to accessing or implementing exercise programs	Barriers unrelated to issues of implementation (e.g. personal motivation) Barriers that were anticipated, not experienced Reported exercise preferences, not experienced barriers
Context	Outpatient clinical care	Exercise programs that are not linked into healthcare, either via clinician referral or location (e.g. co-located) In-patient exercise programs Non-real-world programs (e.g. clinical trials)
Study design (and study feature)	Any design inclusive of original research English language only Published 2010–2020	Reviews or meta-analyses Guidelines or position stands Program descriptions Insufficient detail to determine any relevant study content

awareness of potential for exercise to be integrated into oncology practice. Only papers reporting original research studies were included.

Search strategy

The PCC inclusion criteria informed the search strategy (Supplemental Table 1). Search terms were created based on the concept (implementation barriers of exercise), context (real-world outpatient clinical care) and population of interest (people with an experience related to implementation of exercise into cancer care) in consultation with professional medical library staff. We specified that terms related to exercise and cancer should be included in article titles as our preliminary search indicated that this would help to limit results to the most relevant results. Search term sets were combined (using AND) and exploded as appropriate using the truncation (*). Language (English) and time frame limitations (publication date after January 1, 2010) were also set.

Between May and July 2020, two authors (MAK, SB) systematically searched the MEDLINE (n = 335), CINAHL (n = 173), PsychINFO (n = 75), PubMed (n = 520) and Web of Science (n = 272) databases for relevant studies using our search terms. We imported the results of all searches into EndNote and maintained relevant bibliographic

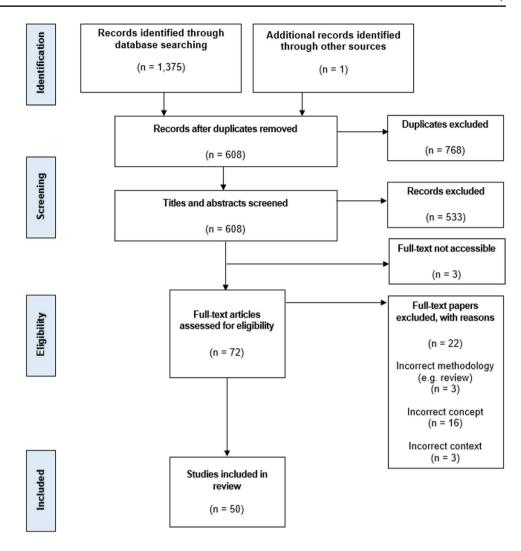
databases using the process recommended by Peters (2017) [30]. The Scopus database was also searched and yielded a small number of results (n = 13). These results were checked against the bibliographic database created from the previous searches; all were duplicates so were not imported. One additional paper was identified through reference lists of relevant articles and was added to the database. This yielded a total of 1376 articles (Fig. 1). Duplicates were removed, and titles and abstracts of these results were screened (MAK) to exclude any that did not obviously meet our PCC criteria (e.g. paediatric patient population, review article). Results that presented ambiguous information or did not describe key details (e.g. description of the population) remained included to ensure relevant results were not missed. Full text for three articles could not be accessed after multiple attempts, so were removed from the results. Full text for the 72 articles deemed potentially relevant were read (MAK, SB) to determine those that met criteria for PCC inclusion. Fifty met the inclusion criteria and were included in the review.

Data extraction and synthesis

Data extraction was conducted for all articles meeting selection criteria using a matrix developed by authors (MAK,



Fig. 1 PRISMA-ScR flow diagram for systematic scoping review of implementation barriers in exercise oncology



SB). Matrix development was guided by the framework proposed by Miles, Huberman and Saldana [31] to identify and display information in a way that is helpful to answer the research questions being asked. The matrix structure clearly defined integral methodological components relevant to each study's PCC.

Two authors (MAK, SB) conducted the analysis of the matrix. In the first stage, each article was carefully reviewed, and all relevant data were extracted and entered into the review matrix. Allocation of data into categories was discussed, and full consensus was reached through this process. In the second stage, data relevant to implementation barriers were identified and grouped into themes. In the final stage, the themes were classified into one of six implementation influences: innovation, individual professional, patient, social context, organisational context or economic and political context. In some instances, a barrier aligned with more than one influence. To avoid repetition, each barrier was allocated to the influence level that represented the largest impact within the ecological framework. Verbatim

quotes from participants of the included studies are provided throughout to help illustrate each theme.

Results

Study and participant characteristics

The studies were primarily exploratory in nature (Table 3). Year of publication ranged from 2010 to 2020, with the majority (n=35,70%) published between 2017 and 2020. Most studies (n=33,66%) used a qualitative design. Twelve (24%) used a quantitative design and five (10%) incorporated mixed methods. The studies were conducted in 12 countries of which three were dominant (Canada n=11,22%; Australia n=9,18%; USA, n=9,18%) accounting for 58% of the total.

Study participants represented five stakeholder groups: patients, healthcare providers (HCPs), organisational



Table 3 Study characteristics

Author and study year	Country	Study design	Stakeholder group (n)	Cancer type	Context	Concept
Agasi-Idenburg et al. 2020 [32]	Netherlands	Qualitative	Patients $(n=15)$ Healthcare providers $(n=9)$	Colorectal	Netherlands Cancer Institute	Barriers for preoperative exercise programs for older patients scheduled for colorectal cancer surgery
Beidas et al. 2014 [33]	USA	Qualitative	Healtheare providers (n=19)	Breast	NCI designated compre- hensive cancer centre and associated physical therapy clinic	Barriers to implementation of efficacious exercise intervention for breast cancer survivors experienced by referring oncology clinicians and physiotherapists who delivered the program
Blaney et al. 2010 [34]	Northern Ireland	Qualitative	Patients $(n=26)$	Multiple	Regional Cancer Centre in Belfast	Barriers to exercise among patients with cancer related fatigue
Bourke et al. 2018 [35]	UK	Qualitative	Patients $(n=26)$ Healthcare providers $(n=38)$	Prostate	National Health Service	Exercise referral and tailored exercise training embedded within prostate cancer care
Brunet et al. 2013 [36]	Canada	Qualitative	Patients (n=9)	Breast	Healthcare system in Canada	Active breast cancer survivors' perceptions of factors that influence their PA participation
Bultijnck et al. 2018 [37]	Belgium	Quantitative	Healthcare providers $(n=98)$	Prostate	Hospitals across Belgium	Availability of hospital-based rehabilitation resources for prostate cancer patients
Cantwell et al. 2018 [38]	Ireland	Multi-method (Delphi method)	Healthcare providers $(n=91)$	Multiple	Healthcare system across Ireland	Barriers to PA promotion for cancer survivors
Cantwell et al. 2020 [39]	Ireland	Qualitative	Patients (n=41)	Multiple	Cancer support centre and community-based exercise rehabilitation program	Experiences of PA behaviour across the cancer journey
Cheville et al. 2012 [40]	USA	Qualitative	Patients (n=20)	Lung	A single cancer treatment service	Perceived barriers for exercise and exercise- related instructions received from their professional caregivers
Culos-Reed et al. 2019 [41] Canada	Canada	Qualitative	Patients (n=11)	Prostate	Community-based lifestyle management program	Patient perspectives of the community-based TrueNTH Lifestyle Management program
Dalzell et al. 2017 [42]	Canada	Quantitative	Patients (n=1,635)	Multiple	Segal Cancer Centre within the Jewish General Hospi- tal, Montreal Quebec	Evaluation of implementation of rehabilitation and exercise oncology program (ActivOnco) within hospital setting
Dennett et al. 2017 [43]	Australia	Qualitative	Healthcare providers $(n=15)$	Multiple	Australian oncology rehabilitation programs	Barriers to exercise program implementation
Dennett et al. 2020 [44]	Australia	Qualitative	Patients $(n=9)$ Healthcare providers $(n=25)$	Multiple	Large, public, metropolitan health service	Barriers to implementing an exercise-based rehabilitation program in an acute setting for cancer survivors receiving treatment
Fernandez et al. 2015 [45]	Canada	Mixed	Patients (n=30)	Multiple	Outpatient physiotherapy programs or established cancer support organisations in communities within Ontario	Barriers to exercise in individuals with cancer



Author and study year	Country	Study design	Stakeholder group (n)	Cancer type	Context	Concept
Fitzpatrick et al. 2014 [46]	USA	Mixed	Healthcare providers $(n=50)$ Researchers $(n=84)$	Multiple	Research and clinical settings across USA	What needs to happen for exercise to become part of standard care for cancer survivors once treatment ends
Fong et al. 2018 [24]	Canada	Qualitative	Healthcare providers $(n=27)$	Breast	Regional cancer centres across Ontario	Factors affecting PA counselling in clinicians
Fong et al. 2018 [47]	Canada	N/A	N/A	Breast	Regional cancer centres across Ontario	Built environment scan of PA infrastructure
Granger et al. 2016 [48]	Australia	Qualitative	Healthcare providers $(n=17)$	Lung	University of Melbourne- affiliated hospital networks	Barriers that influence clinicians' translation of the PA guidelines into practice
Granger et al. 2019 [49]	Australia	Qualitative	Patients (n=7)	Lung	Community around The University of Melbourne, Australia	Explore patient experiences of PA after a lung cancer diagnosis
Hardcastle et al. 2018 [50]	Australia	Qualitative	Patients (n=20)	Multiple	State sponsored outpatient group exercise program in Western Australia	Factors influencing non-participation in structured exercise program for cancer survivors
Haussmann et al. 2018 [51]	Germany	Quantitative	Healthcare providers $(n = 675)$	Multiple	Outpatient oncology care settings across Germany	Structural barriers perceived as impeding by healthcare providers for promoting PA to patients
Haussmann et al. 2018 [52] Germany	Germany	Qualitative	Healthcare providers $(n=30)$	Breast, prostate, and/or colon	Outpatient and inpatient settings in Baden-Wuerttemberg, Germany	Influencing factors for healthcare providers' PA promotion behaviour and reasons and mechanisms behind them
Höh et al. 2017 [53]	Germany	Quantitative	Patients (n=905)	Multiple	Federal association of cancer self-help	Experience with PA in cancer
Hubbard et al. 2018 [54]	UK	Mixed	Patients (n=32)	Breast	UK hospital serving rural and urban population	Acceptability and feasibility of post-surgery referral to existing community-based PA programs
Usbrandy et al. 2019 [55]	Netherlands	Qualitative	Patients $(n=34)$	Multiple	Hospitals in the Netherlands	Factors that influence the implementation of PA programs
Usbrandy et al. 2020 [56]	Netherlands	Qualitative	Healthcare providers $(n = 70)$	Multiple	Dutch healthcare system	Factors affecting delivery of PA programming in a shared-care model
Kang et al. 2014 [57]	Republic of Korea	Quantitative	Patients (n=427)	Colorectal	Shinchon Severance Hospital	Barriers to exercise in colorectal cancer patients and survivors
Karvinen et al. 2012 [58]	USA	Quantitative	Healthcare providers $(n = 274)$	Multiple	Oncology care settings across the USA	Barriers to PA promotion among oncology nurses
Kennedy et al. 2020 [59]	Australia	Qualitative	Patients $(n=119)$ Healthcare providers $(n=15)$	Multiple	Private oncology outpatient clinic	Barriers to implementation of co-located exercise clinic
Keogh et al. 2014 [60]	Australia	Qualitative	Patients (n=14)	Prostate	Private and public health- care system	Barriers to PA in men with prostate cancer



Table 3 (continued)

Table 3 (continued)

Author and study year Country Study design Stakeho Keogh et al. 2017 [61] Australia and New Quantitative (n=1) Ligibel et al. 2019 [62] USA* Quantitative Healthc (n=8) Maxwell-Smith et al. 2017 Australia Qualitative Patients [63] Ireland Qualitative Patients Nadler et al. 2017 [18] Canada Quantitative Healthc (n=1) O'Hanlon et al. 2014 [65] Ireland Quantitative Healthc (n=1) Park et al. 2015 [66] Republic of Korea Quantitative Healthc (n=1)	Stakeholder group (n) Healthcare providers (n = 119) Healthcare providers	Cancer type Multiple	Context Private and public oncology	Concept
Australia and New Quantitative Zealand USA* Quantitative Australia Qualitative Ireland Quantitative Ireland Quantitative Ireland Quantitative Ireland Quantitative		Multiple		
USA* Quantitative Australia Qualitative Ireland Quantitative Canada Quantitative Ireland Quantitative Republic of Korea Quantitative		•		PA promotion barriers of oncology nurses
Australia Qualitative Ireland Quantitative Canada Quantitative Ireland Quantitative Republic of Korea Quantitative		Multiple	International oncology practice	Practice patterns around assessment of body weight, PA, and nutrition and referrals to relevant programs to support behaviour change after a cancer diagnosis
Ireland Qualitative Canada Quantitative Ireland Quantitative Republic of Korea Quantitative	Patients (n=24)	Colorectal	St. John of God Hospital, Perth Australia	Explore colorectal survivors' experiences and barriers towards PA among those with comorbidities
Canada Quantitative 65] Ireland Quantitative Republic of Korea Quantitative	Organisational stakeholders $(n=24)$	Multiple	Specialised cancer centres, public and private hospitals and palliative care settings across Ireland	Barriers to the provision of physiotherapy exercise rehabilitation services available to patients with cancer
Ireland Quantitative Republic of Korea Quantitative	Healthcare providers $(n=120)$	Multiple	Juravinski Cancer Centre in Hamilton, Ontario	Determine oncology care providers barriers to exercise discussion
Republic of Korea Quantitative	Healthcare providers $(n=84)$	Multiple	Oncology care across Ireland	Identify barriers to prescribing exercise for cancer care
	Healthcare providers $(n = 165)$	Multiple	Oncology care across the Republic of Korea	Barriers to recommending exercise to cancer survivors
Patel et al. 2018 [67] New Zealand Qualitative Healthc (n = 14	Healthcare providers $(n=16)$	Prostate	Private and public practices in New Zealand	Influences on practitioners to not promote PA to their patients with prostate cancer
Perry et al. 2020 [68] USA Mixed Patients Healthc (n = 1.)	Patients $(n=61)$ Healthcare providers $(n=11)$	Breast	University cancer centre in Pacific Northwest	Attitudes and beliefs regarding exercise counselling and structured exercise programs within cancer care
Roberts et al. 2019 [69] UK Qualitative Healthc (n = 19	Healthcare providers $(n=19)$	Breast, prostate, colorectal	Breast, prostate and colorectal care across the UK	Perspectives on PA promotion
Rogers et al. 2019 [70] USA Qualitative Healthc (n = 1- Organis ers (n Commu	Healthcare providers (n = 14) Organisational stakeholders (n = 12) Community stakeholders (n = 4)	Mixed	Rural community setting	Identify constructs relevant to implementation of evidence-based PA behaviour change interventions for rural women cancer survivors from an organisational perspective
Romero-Elias et al. 2020 Spain Qualitative Patients [71] Healthc (n = 10	Patients $(n=10)$ Healthcare providers $(n=10)$	Colorectal	Oncology unit of a Spanish hospital	Barriers patients perceive to participate in PA during chemo + views of physicians
Santa Mina et al. 2015 [72] Canada Qualitative Organis (n = 1.7)	Organisational level (n=13)	Multiple	Cancer exercise programs offered across Canada	Understand process of program implementation and barriers to program success



Table 3 (continued)						
Author and study year	Country	Study design	Stakeholder group (n)	Cancer type	Context	Concept
Shea et al. 2020 [73]	Canada	Qualitative	Healthcare providers $(n=20)$ Organisational stakeholders $(n=10)$	Multiple	Atlantic Canadian cancer centres and organisations with PA programs tailored for cancer survivors	Explore barriers to program implementation
Smaradottir et al. 2017 [74] USA	USA	Qualitative	Patients $(n=20)$ Healthcare providers $(n=9)$	Multiple (excluding breast)	Gundersen cancer centre	Barriers to implementing an exercise program during cancer treatment
Smith et al. 2017 [75]	UK	Qualitative	Patients $(n=19)$	Multiple	UK cancer centres	Explore cancer survivors' potential barriers to exercise
Smith-Turchyn et al. 2016 [76]	Canada	Qualitative	Healthcare providers $(n=24)$	Breast	Outpatient cancer centres across southwestern Ontario	Barriers of exercise promotion for women with breast cancer
Spost 2015 [77]	USA	Qualitative	Healthcare providers $(n=36)$	Breast		Factors that prevent from recommending exercise
Sutton et al. 2017 [78]	UK	Qualitative	Patients $(n=16)$ Healthcare providers $(n=10)$	Prostate	Tertiary referral hospital urology department southwest of the UK	Experiences of provision of PA advice following diagnosis of and treatment for prostate cancer
Tomasone et al. 2017 (79) Canada	Canada	Qualitative	Healthcare providers Organisational stakeholders ers Community stakeholders (n = 124)***	Multiple	Cancer programs in Ontario	Cancer programs in Ontario Determine strategies for implementation of 'exercise for people with cancer' guideline

Study was conducted at an international conference held in the USA, though participants practiced around the world



^{**}Participant breakdown not provided

NCI National Cancer Institute, PA physical activity

representatives, community representatives and researchers. Most studies (n = 36, 72%) included participants from a single stakeholder group. Eleven (22%) incorporated a combination of two or more groups, and two studies did not include any participants due to the nature of their design (i.e. built environment scan and service audit) (n = 2, 4%)[47, 2]. A total of 1895 patients were represented across nearly half (n = 23, 46%) of the studies (Supplemental Table 42). Studies included participants with a variety of tumour types. Breast and colorectal cancer accounted for 30% of the total (breast n = 579, 16%; colorectal n = 479, 14%). The phase of survivorship (i.e. pre- and/or active treatment vs. post-treatment) of patients was reported in 15 studies representing 709 patients. Within those, 34% of patients were receiving treatment during their study participation. Two thousand eight hundred and forty-six HCPs participated across 31 (62%) studies. Physicians (51%, n = 1455) and nurses (38%, n = 1085) were the most represented, with allied health professionals (e.g. physiotherapists, radiation therapists) accounting for 11% of HCPs (n = 306). Physiotherapists represented over half of the allied health professionals (61%, n = 186). Stakeholders from organisations, research and communities were represented in five studies. One study [34) included all three stakeholder groups but did not breakdown the composition of the 124 participants. The remaining four studies included 59 organisational stakeholders (e.g. hospital administrators, program coordinators), 56 researchers, and four community partners.

Barriers to program implementation

A total of 243 implementation barriers were extracted from 50 studies. Barriers were found across all levels of the framework (Fig. 2; Supplemental Table 3). They are described below in order of frequency by level of healthcare.

Organisational context

Ninety-three barriers were described in 38 studies [18, 24, 47, 42, 79, 33, 38, 44, 48, 50, 51, 53, 55, 56, 58, 59, 61, 62, 65, 66, 71, 72, 73, 74, 76, 35, 52, 69, 64, 77, 37, 68, 46, 43, 49, 41, 70, 39]. Organisational context barriers focused on capacity, staff and resources and structures/organisation of care processes.

Capacity

Capacity issues were expressed in 22 barriers across 19 studies [18, 24, 24, 38, 48, 51, 55, 56, 56, 58, 61, 62, 62, 64, 65, 66, 68, 68, 68]. The inability of HCPs to counsel, prescribe and refer patients to exercise in the time allotted for patient visits was highlighted. In a survey of oncology providers, 66 percent (n = 540) of respondents either strongly agreed or agreed that lack of time for counselling or to set up a referral was a barrier to providing lifestyle interventions to patients, including exercise [69]. One nurse made the point by saying simply, "the issue is just more time" [71] (p. 61).

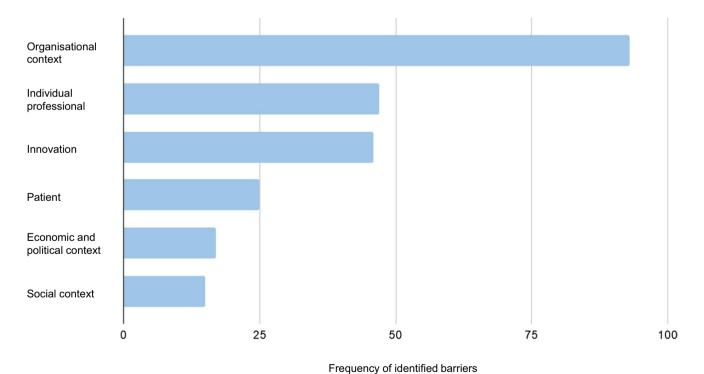


Fig. 2 Frequency of barriers identified at each level of healthcare

Workload pressures [74], concerns about the extra work [exercise counselling] would entail [76], and concern for the extra time necessary to complete in-clinic counselling would disrupt clinic flow [77] were raised as related issues.

Staff and resources

Thirty-four barriers described challenges with staffing and resources related to exercise. Limited resources to build exercise into care was described as a barrier in 20 studies [24, 42, 79, 38, 44, 48, 51, 55, 56, 62, 65, 72, 73, 76, 35, 64, 68, 46, 43, 70]. Resources included staff, funding and referral networks. A lack of staff with expertise in exercise programming was noted in five studies [44, 48, 51, 24, 38]. Funding to support qualified staff or purchase exercise equipment was noted in eight studies [42, 43, 44, 44, 46, 46, 48, 62], and a lack of exercise resources to refer to was described in four studies [72, 73, 73, 76]. A nurse summed up the consequence of inadequate exercise resourcing by saying: "It's not worth bringing it up. You don't plant the seed unless you can water it" (nurse) [79].

Structures and organisation of care processes

Absence of an established pathway or structure to support the inclusion of exercise into care was raised 37 times in 24 studies [47, 79, 33, 44, 48, 50, 53, 56, 59, 61, 65, 71, 73, 74, 76, 33, 33, 37, 39, 41, 46, 46, 46, 48]. Inadequate infrastructure to support a standard referral to exercise was described, including a lack of standard or effective referral pathway [48, 49, 50, 50] and the lack of an exercise expert as part of the core care team [52, 59, 59, 64, 69]. One study, which explored a state run non-profit exercise program designed for people with cancer, found that none of the participants were referred to the program by their treating oncology team [70]. Other structural issues noted were the challenge of managing referrals between separate locations [73, 74] and the absence of a system to collect physical activity information about patients [79].

Standard model of care processes were deemed "fragmented" [48] with HCPs describing processes as "reactive" rather than "preventative" [56], leaving no room for development of an exercise service. Physicians felt that it was impractical for them to advise on exercise, as they typically do not engage in long-term follow-up for patients [48]. Patients recognised this issue as well, describing follow-up care regarding exercise as inadequate [49, 39] representing a "gap in the cancer care pathway" [39].

Individual professional

Forty-seven barriers were described in 23 studies [18, 79, 44, 48, 56, 58, 61, 62, 65, 66, 71, 72, 73, 74, 76, 35, 52, 43, 46,



67, 69, 78]. Individual professional barriers were described regarding knowledge and attitude toward exercise.

Knowledge

Twenty-three barriers were highlighted in 16 studies [18, 79, 44, 48, 56, 18, 18, 18, 18, 35, 35, 35, 43, 43, 44, 44]. A lack of knowledge was the most common barrier reported at the individual professional level with HCPs reporting insufficient knowledge to advise patients about exercise [44, 46, 46, 48, 48, 52, 52, 52, 56, 56, 62, 65, 65, 65, 69, 69] or refer them to an appropriate resource [69, 69, 71, 71, 73]. A survey of 120 oncology care providers revealed that at least 77% (n = 85) rated their knowledge as "poor" regarding how to counsel based on exercise guidelines and knowing when, how and which patients to refer to a supervised exercise program [73], with only 13% (n = 16) providing specific information to patients. An oncologist described how their lack of knowledge resulted in vague advice for patients: "When patients ask me what they can do I say well just do whatever you want..." [73]. Specifically, a lack of understanding of appropriate guidelines [74, 74] or how to safely prescribe during treatment [76] were highlighted, as well as a lack of skill around behaviour change techniques [76, 78, 78, 79]. Patients reinforced this barrier, noting their doctors' inability to provide meaningful exercise information (described in patient level barrier).

Attitude

Twenty-four barriers related to the attitude of HCPs incorporating exercise into care for people with cancer were described. There were three distinct concerns that emerged in this category. First, HCPs reported a perception of patients being uninterested or resistant to receiving exercise information in nine barriers across eight studies [24, 48, 58, 62, 65, 72, 73, 52] with some HCPs noting that patient characteristics influenced a willingness to offer exercise. For example, HCPs described hesitation referring patients to exercise who were previously inactive, elderly or undergoing treatment [24, 72, 52]. One general practitioner (GP) described this by saying: "I mean for some people, the idea to put 80-year old people on treadmills is close to torture..." [48].

Second, HCPs reported uncertainty about the safety and quality of exercise as a barrier eight times across eight studies [18, 24, 56, 61, 66, 72, 52, 69]. For example, within a sample of 167 oncologists, only ~40% agreed "exercise is safe" for patients [66]. A patient's overall health and their ability to exercise during treatment were common concerns, with worries that exercise would cause "overexertion" or make a patient "even more weak" [52]. These safety concerns were reinforced by cancer exercise program coordinators who noted "a reluctance [of physicians] to refer patients

because of safety concerns" as a barrier to their program's success [72] (p. 380). Physicians also expressed a reluctance to refer to exercise programs because they could not be assured of their quality [24, 56].

Third, exercise was not deemed a priority during time constrained office visits for HCPs in seven barriers across five studies [73, 74, 76, 52, 67]. It was described as an "auxiliary" issue [67] (p. 35) that did not take precedence over other components of care [73, 74, 67], was overlooked because it is not a "thing of priority" for physicians [52] or was seen as someone else's responsibility [67]. A medical oncologist made this point clearly, stating "...I feel that there are other people who can actually address [exercise], because the patient comes to see me for the expert opinion for the management of their cancer. The other auxiliary issues can be dealt with by other health professionals. No one else is going to give them the advice I can give as a medical oncologist" [67] (p. 35).

Innovation

Forty-six barriers were described in 25 studies [24, 79, 38, 44, 48, 50, 32, 34, 35, 36, 41, 43, 46, 50, 52, 54, 55, 56, 57, 59, 68, 69, 72, 73, 74, 76]. Innovation level barriers were described across two major categories: advantages in practice and accessibility.

Advantages in practice

There was an indication that confidence about the advantage of exercise in clinical care is low for some HCPs; 10 barriers suggesting that clinicians were not aware of or did not believe in the benefits of exercise for patients were described in eight studies [79, 48, 56, 72, 73, 35, 52, 46]. Specifically, physicians deemed exercise not beneficial for specific groups of patients, such as those who are "already fit" [48], "elderly" [35] or undergoing chemotherapy [52]. These concerns were underpinned by HCPs' view that the evidence to demonstrate the benefits of exercise for people with cancer was inadequate [48, 56, 46].

Accessibility

Thirty-six accessibility barriers related to cost, location and availability were identified across 21 studies. Eighty-one percent of HCPs (n = 48) in one study indicated that they either strongly agreed or agreed that patients "experienced or could experience poor access to programs (e.g. in terms of transport, cost, location, waiting lists)" [38].

The direct cost of an exercise program was highlighted as a barrier to participation by patients and to referral by HCPs, as described in 11 barriers across 11 studies [38, 48, 50, 56, 74, 34, 34, 34, 36, 46, 50]. For patients, direct participation

costs were a concern for unsubsidised programs such as fitness centres [54, 54, 57]. One recently diagnosed patient stated simply "I couldn't afford to join a gym..." [76] (p. 1142).

Indirect patient cost issues, such as those associated with transportation, were also raised as concerns [50, 74, 69] and are related to the accessibility barrier of program location described in 14 barriers across 12 studies [38, 44, 50, 55, 59, 72, 74, 43, 44, 50, 54, 59]. Patients, HCPs and organisational stakeholders highlighted the location of a program as a deterrent to participation. Specific concerns included locations that required long travel times [68] or involved convenience issues such as a lack of parking [69, 69]. A breast cancer nurse specialist explained the challenge by saying: "it's alright bringing up this about exercising, but how they're going to get there, what's the cost of it, err, I live on my own, you know, all these sorts of barriers that are put up" [72] (p. 822). A program coordinator expressed a similar challenge in recruiting for their program: "They can't make it here...it's transportation or that type of thing" [76] (p. 379).

Availability was the final accessibility barrier described in 11 barriers across 10 studies [24, 44, 50, 56, 59, 43, 41, 32, 34, 54]. Incompatibility of patient schedules with exercise program offerings was the most common concern, especially when programs offered fixed schedules [34, 41, 43, 50, 50], and this was important for patients receiving treatment [50, 50]. For instance, one patient aged 51 commented: "There were two exercise sessions per week...one of them was my treatment day so I had to rule it out altogether" [54] (p. 1291). The inability to attend because programs were "fully booked" [55] (p. 1291) was also noted.

Patient

Twenty-five barriers were described in 15 studies [44, 53, 55, 59, 71, 74, 39, 32, 57, 36, 40, 45, 60, 63, 75]. Patient barriers were described in relation to their knowledge about exercise.

Knowledge

All studies at the patient level illustrated a lack of understanding about exercise [44, 53, 55, 59, 71, 74, 32, 32, 36, 39, 40, 45, 45, 45, 50]. Patients described not knowing they should [53, 57] or could [59] exercise, not knowing how to exercise [60] or not being made aware of available programs [63, 71, 75].

Patients reported wanting specific advice from a medical professional [74, 60], yet in eight studies [44, 50, 55, 74, 36, 40, 63, 75], concerns were raised about the utility of the advice received from HCPs 13 times, describing it as "not



specific" or "vague": "...they say to keep active in doing what you're doing, and so that's what I do" (65 + patient) and "[the oncologist] didn't really talk to me [about exercise]. He said it's best and I took it upon myself" (younger than the 65-year-old patient) [40] (p. 90). One study [53] reported that 20 percent of the 834 included patients (n = 167) that indicated contradictory information about exercise made them unsure how to be physically active and another study [74] reported patients being instructed to reduce or "not worry" about exercise when asking their doctor.

Economic and political context

Seventeen barriers were described in 11 studies [79, 33, 51, 43, 46, 55, 56, 64, 65, 66, 69]. Economic and political context barriers were described regarding policies and financial arrangements.

Policies and financial arrangements

A lack of standard policies directing the inclusion of exercise into care was reported as a barrier (n=11) in seven studies [79, 65, 66, 52, 69, 64, 43] and the lack of structured reimbursement policies for exercise (n=6) across four [51, 46, 55, 56]. As described by Rogers and colleagues, these gaps impacted the care offered to patients because the majority of inactive patients are not "complex" enough to meet the medical requirements for a referral to physiotherapists or occupational therapists [69] (p.822).

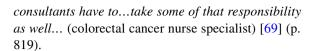
Social context

Fifteen barriers were described in 10 studies [24, 79, 48, 56, 35, 64, 65, 69, 72, 73]. Social context barriers were described with regard to collaboration and leadership.

Collaboration and leadership

Thirteen collaboration barriers were identified in eight studies [79, 48, 55, 56, 65, 72, 55, 56]. Poor interprofessional communication and collaboration, specifically between the oncology teams and other HCPs (including GPs and allied health professionals), was a concern [64, 64, 65, 69, 69]. Poor communication was also noted between HCPs and exercise program coordinators [72]. Nevertheless, there was a recognition that more collaboration was required to ensure that exercise was incorporated into care [72]. The quote below illustrates the challenge of collaboration expressed across the studies.

I do think it probably is part of our role to be doing that but I don't think it's solely our role...we don't always get to clinics to see patients for a follow-up, so



Two studies [24, 73] specified lack of leadership support as an issue impeding the integration of exercise into oncology care, noting pushback because exercise initiatives were perceived as "unsafe" and "expensive to coordinate" [24] (p. 3120).

You have to have support from the upper end, the decision makers in order for any of this to even happen, you know minus all the barriers with health professionals and the actual participants themselves and what not. If you do not have funding and the support, then it's not going to happen [73].

Discussion

This systematic scoping review synthesised 243 reported barriers impeding implementation of exercise into routine care for cancer patients derived from 50 original research studies. Using an ecological framework [26], a comprehensive understanding of the challenges across all six levels of healthcare is presented. Three key issues were revealed as a result of this work. First, the therapeutic potential of exercise in cancer care is generally recognised by patients and HCPs; however, barriers exist at every level of healthcare to impede its implementation into routine cancer care. These barriers are interrelated, and, consequently, solving one on its own will not be enough to create meaningful progress. Next, the largest concentration of barriers exists at the organisational level of healthcare. Structures and resources are not in place to support an exercise prescription or referral. These organisational challenges are central to all implementation solutions. Finally, implementation in exercise oncology is complex. Solutions will require input from multiple stakeholders across every level of a healthcare system. Sharing experiences of how implementation is being approached in a variety of settings will be invaluable as this nascent field continues to evolve.

In the articles reviewed here, implementation barriers for exercise in oncology care were well described from HCP and patient perspectives suggesting exercise is a recognised therapy among these stakeholders. Our search yielded 50 studies representing 1895 people with cancer and 2846 HCPs from around the world. The abundance of studies exploring patient and provider barriers demonstrates that the role for exercise in oncology is well recognised, but its implementation in routine cancer care remains a challenge. Moreover, implementation is clearly a topic of interest in the field given that most (70%) studies were published since 2017. Our findings support the literature describing HCPs



acceptance of the therapeutic benefits of exercise [2, 18, 62], but note challenges to its implementation across all six levels of healthcare.

The organisational level of healthcare accounted for the highest number of reported barriers 38% (n = 93), nearly double that of any other level (Fig. 2). Given the general acceptance of exercise as a therapy in cancer care [2, 18, 62], this finding suggests that a specific focus on overcoming organisational level barriers is needed to close the research to practice gap in exercise oncology. Inadequate structures to support the inclusion of exercise into care was the most frequently reported barrier in the review (n = 38), followed closely by a lack of staff and/or resources to build exercise into care (n = 34). The concentration of barriers in these areas demonstrates a need to support all efforts to integrate exercise into care with concurrent operational changes. For example, efforts to help HCPs overcome their lack of knowledge (n=23) or change their attitude toward discussing exercise (n = 24) will not be useful if they are not accompanied by a solution to either increase the time allotted for HCPs to spend with patients or to create an established referral pathway to a qualified exercise professional.

Organisational stakeholders are critical to the operational change efforts required for implementation of exercise oncology into practice, yet their perspective was largely absent in our findings. Patients and HCPs accounted for 99% of all participants across the 50 reviewed studies, whereas organisational stakeholders accounted for fewer than 1%. This absence is a concern because organisational leaders are often the gatekeepers for system changes and are responsible for the cultural shifts within an organisation that are necessary to adopt new practices [80]. Understanding their perspective is critical to develop meaningful change strategies as it often differs from stakeholders at other levels of healthcare [81]. Moreover, organisational stakeholder's input regarding potential strategies for change offers a real-world perspective that accounts for the practical needs of running a business. Their engagement is critical in working toward actionable solutions to integrate exercise into cancer care. Implementation research in exercise oncology should adapt to include organisational stakeholders. First, researchers should conduct exploratory work to articulate the barriers to action of this poorly understood sector. Second, researchers should include organisational stakeholders in the planning stages of projects to ensure that the research questions and design will lead to outcomes that are relevant and actionable for organisations.

For exercise to be a meaningful part of routine care, programs need to be accessible to patients, yet the second most frequently reported barrier in our review described challenges related to cost, location and availability of exercise (n=36). These concerns created hesitation among HCPs to offer exercise and among patients to participate in available

programs [50, 34, 54, 69, 74]. Economic and political barriers (n = 17) augment these noted accessibility challenges. For example, patients expressed concerns about the direct costs of exercise participation (n = 11). Cost issues are underpinned by a noted lack of standard reimbursement policies for exercise (n=6). Most exercise professionals are not covered by traditional healthcare benefits [82, 83], and when they are covered, the process to obtain reimbursement is often complex and the coverage not sufficient [84]. This lack of meaningful financial compensation for exercise not only limits patient participation, but it also limits an organisation's ability to offer exercise programming and serves as a deterrent to potential exercise professionals who struggle to find sustainable employment opportunities as their services are not considered billable. Working toward policy changes that incorporate exercise as part of traditional medical systems has the potential to concurrently address barriers across multiple levels of healthcare.

Despite their reported lack of knowledge (n = 24) regarding exercise prescription and the known lack of referral pathways, implementation initiatives continue to call on HCPs to address exercise with patients because of the known role oncology clinicians have in shaping a patient's health behaviours [85]. While HCPs are doing their best to fulfil this role, the resultant vague exercise advice does not appear to be helping patients change their behaviour (n = 13). As the field works to make meaningful changes to practice, it is important that HCPs do not become complacent thinking that this general approach is sufficient. The clinical environment needs to be enhanced, so all care givers can work to their best skillset, creating clear pathways that allow oncology clinicians to connect patients with an exercise professional. Research needs to track the impact of HCPs advice, and any attempts to create a referral pathway to ensure patients are being effectively connected with exercise. It is especially important to ensure calls for change can produce the intended results, given how hard it is to change practices in healthcare [86].

While relatively few barriers (n=10) were identified that questioned the advantage of utilising exercise in practice, the concerns that were raised highlight a fundamental issue regarding the research to practice gap in exercise oncology: Despite their recognition of the potential benefits of exercise, HCPs remain sceptical of the need to integrate exercise into patient care [48, 56, 46]. A disconnect between how oncology clinicians and researchers perceive the role for exercise in care was illustrated by Fitzpatrick and colleagues [46] in their survey showing, on average, that oncologists' (n=38) level of agreement was much lower than that of researchers (n=20) with the concept that exercise should be part of standard care. Recognition of this mismatch of opinions, combined with the barriers noted regarding HCPs' lack of awareness about the exercise guidelines [18, 50],



suggests that researchers and HCPs should aim for more interdisciplinary approaches in both research and practice. It is critical to ensure that everyone is on the same page about the role of exercise during treatment, as it differs from the role of exercise during other phases of the cancer continuum. Exercise during active therapy should be targeted to meet a patient's specific challenges. A qualified exercise professional with expertise in oncology is generally required to provide these detailed prescriptions. A level of trust and recognition between researchers, exercise professionals, and clinicians needs to be established to move the field forward, as clinicians have a duty of care to their patients. Moreover, the perception that exercise research is inadequate [69] reinforces the need to explore implementation issues hindering the potential of exercise oncology programs. Effective programs can underperform if they are not implemented well [87].

Finally, implementation in exercise oncology is a complex issue and requires a different approach to traditional clinical research methodologies. As we are in the very early stages of understanding the field of implementation in exercise oncology, it is necessary to share experiences of how programs were designed, created and implemented to help create a road map for others and begin the process of identifying best practices. For example, work by Santa Mina and colleagues describing the development and implementation of an integrated cancer program and offering insights based on their experience [88, 89], and the subsequent work detailing their practical approach to include exercise in the electronic medical records systems [90], offers valuable strategies for others working toward the same goal. As the field is still in its infancy, implementation work in exercise oncology should aim to be transparent by sharing experiences during all phases of the implementation process (i.e. preimplementation, active implementation and maintenance). Moreover, solutions should be co-created by representatives from multiple stakeholder groups.

Strengths and limitations

To our knowledge, this is the first study to comprehensively describe implementation barriers in exercise oncology across stakeholder groups and levels of healthcare. While the studies included in this review were not designed to evaluate implementation barriers directly, the scoping methodology ensured a broad and robust range of results. Moreover, the qualitative nature of many studies provided useful insight to the findings. There is risk of bias given the subjective nature of the analysis; however, steps were taken to minimise this risk including use of the ecological framework and multiple authors to review the findings. While the search strategy was not limited by region, the included studies were largely confined to North America and Australia. As a result, the

implications may not directly translate to other countries. We recognise limiting the studies to those published in 2010 or later risks not capturing the earliest examples of implementation; however, preliminary searches that included older studies yielded few results and none that were directly relevant to the research question. Additionally, no formal quality scoring for retained articles was conducted as this is not a component of a scoping review. Given the considerable agreement in findings across the large volume of included studies, despite the range of methodologies used, we feel comfortable that any methodological concerns will have minimal impact on the overall results. Finally, this review focuses on barriers to implementation. Future work should explicitly explore implementation facilitators as they are not simply the inverse of barriers and will offer important insight to move exercise oncology research into practice.

Conclusion

Implementing exercise into routine cancer care is hindered by a web of interrelated challenges across all levels of the healthcare system. These challenges limit the ability of patients to access effective exercise resources during cancer treatment. Organisational barriers are central to most issues, yet the perspectives of organisational stakeholders are largely absent from the literature. Future work should use a multi-level, interdisciplinary approach to explore best practices for overcoming implementation barriers, with organisations as a central focus.

Supplementary Information The online version contains supplementary material available at https://doi.org/10.1007/s11764-021-01080-0.

Author contribution All authors created the concept of the study. MAK and SB created the search strategies. MAK performed searches. MAK and SB screened records, extracted data and evaluated the studies. All authors were involved in interpreting the results, drafting and revising the manuscript. All authors read and approved the final manuscript.

Funding MAK is supported by an Australian Government Research Training Position; NHH is supported by a Cancer Council of Western Australia Postdoctoral Research Fellowship.

Data availability Data sharing is not applicable to this article as no new data were created or analysed in this study.

Code availability Not applicable.

Declarations

Ethics approval and consent to participate Not applicable.

Consent for publication Not applicable.



Competing interests The authors declare no competing interests.

Open Access This article is licensed under a Creative Commons Attribution 4.0 International License, which permits use, sharing, adaptation, distribution and reproduction in any medium or format, as long as you give appropriate credit to the original author(s) and the source, provide a link to the Creative Commons licence, and indicate if changes were made. The images or other third party material in this article are included in the article's Creative Commons licence, unless indicated otherwise in a credit line to the material. If material is not included in the article's Creative Commons licence and your intended use is not permitted by statutory regulation or exceeds the permitted use, you will need to obtain permission directly from the copyright holder. To view a copy of this licence, visit http://creativecommons.org/licenses/by/4.0/.

References

- Winningham ML, MacVicar MG, editors. The effect of aerobic exercise on patient reports of nausea. Oncol Nurs Forum. 1988:15(4):447
- Ungar N, Tsiouris A, Haussmann A, Herbolsheimer F, Wiskemann J, Steindorf K, et al. To rest or not to rest—health care professionals' attitude toward recommending physical activity to their cancer patients. Psychooncology. 2019;28(4):784–91.
- Jones LW, Alfano CM. Exercise-oncology research: past, present, and future. Acta Oncol. 2013;52(2):195–215.
- 4. Christensen JF, Simonsen C, Hojman P. Exercise training in cancer control and treatment. Compr Physiol. 2019;9(1):165–205.
- Santa Mina D, Matthew AG, Hilton WJ, Au D, Awasthi R, Alibhai SM, et al. Prehabilitation for men undergoing radical prostatectomy: a multi-centre, pilot randomized controlled trial. BMC Surg. 2014;14(1):89.
- Singh F, Newton RU, Baker MK, Spry NA, Taaffe DR, Galvão DA. Feasibility and efficacy of presurgical exercise in survivors of rectal cancer scheduled to receive curative resection. Clin Colorectal Cancer. 2017;16(4):358–65.
- Newton RU, Kennedy MA, Singh F, Taaffe DR, Spry NA, Chee R, et al. Safety, effectiveness, and uptake of exercise medicine integrated within a cancer care center. Semin Oncol Nurs. 2020;2:151073.
- Courneya KS, Segal RJ, Mackey JR, Gelmon K, Reid RD, Friedenreich CM, et al. Effects of aerobic and resistance exercise in breast cancer patients receiving adjuvant chemotherapy: a multicenter randomized controlled trial. J Clin Oncol. 2007;25(28):4396–404.
- Betof AS, Lascola CD, Weitzel D, Landon C, Scarbrough PM, Devi GR, Palmer G, Jones LW, Dewhirst MW. Modulation of murine breast tumor vascularity, hypoxia, and chemotherapeutic response by exercise. J Natl Cancer Inst. 2015;107(5):djv040.
- Schumacher O, Galvão DA, Taaffe DR, Chee R, Spry N, Newton RU. Exercise modulation of tumour perfusion and hypoxia to improve radiotherapy response in prostate cancer. Prostate Cancer and Prostatic Dis. 2020;6:1–14.
- Idorn M, thorStraten P. Exercise and cancer: from "healthy" to "therapeutic"? Cancer Immunol Immunother. 2017;66(5):667–71.
- Campbell KL, Winters-Stone KM, Patel AV, Gerber LH, Matthews CE, May AM, et al. An executive summary of reports from an international multidisciplinary roundtable on exercise and cancer: evidence, guidelines, and implementation. Rehabil Oncol. 2019;37(4):144–52.

- Hayes SC, Newton RU, Spence RR, Galvão DA. The exercise and sports science Australia position statement: exercise medicine in cancer management. J Sci Med Sport. 2019;22(11):1175–99.
- Schmitz KH, Campbell AM, Stuiver MM, Pinto BM, Schwartz AL, Morris GS, et al. Exercise is medicine in oncology: engaging clinicians to help patients move through cancer. CA Cancer J Clin. 2019;69(6):468–84.
- Dennett AM, Peiris CL, Shields N, Taylor NF. From cancer rehabilitation to recreation: a coordinated approach to increasing physical activity. Phys Ther. 2020;100(11):2049–59.
- Suderman K, McIntyre C, Sellar C, McNeely ML. Implementing cancer exercise rehabilitation: an update on recommendations for clinical practice. Curr Cancer Ther Rev. 2019;15(2):100–9.
- Stout NL, Brown JC, Schwartz AL, Marshall TF, Campbell AM, Nekhlyudov L, et al. An exercise oncology clinical pathway: screening and referral for personalized interventions. Cancer. 2020;126(12):2750–8.
- Nadler M, Bainbridge D, Tomasone J, Cheifetz O, Juergens RA, Sussman J. Oncology care provider perspectives on exercise promotion in people with cancer: an examination of knowledge, practices, barriers, and facilitators. Support Care Cancer. 2017;25(7):2297–304.
- Stump TK, Robinson JK, Yanez B, Penedo F, Ezeofor A, Kircher S, et al. Physicians' perspectives on medication adherence and health promotion among cancer survivors. Cancer. 2019;125(23):4319–28.
- Jones LW, Courneya KS, Peddle C, Mackey JR. Oncologists' opinions towards recommending exercise to patients with cancer: a Canadian national survey. Support Care Cancer. 2005;13(11):929-37.
- Krok-Schoen JL, Pisegna J, Arthur E, Ridgway E, Stephens C, Rosko AE. Prevalence of lifestyle behaviors and associations with health-related quality of life among older female cancer survivors. Support Care Cancer. 2020;11:1–11.
- 22. Buffart LM, Kalter J, Sweegers MG, Courneya KS, Newton RU, Aaronson NK, et al. Effects and moderators of exercise on quality of life and physical function in patients with cancer: An individual patient data meta-analysis of 34 RCTs. Cancer Treat Rev. 2017;1(52):91–104.
- 23. Demark-Wahnefried W, Schmitz KH, Alfano CM, Bail JR, Goodwin PJ, Thomson CA, et al. Weight management and physical activity throughout the cancer care continuum. CA Cancer J Clin. 2018;68(1):64–89.
- 24. Fong AJ, Faulkner G, Jones JM, Sabiston CM. A qualitative analysis of oncology clinicians' perceptions and barriers for physical activity counseling in breast cancer survivors. Support Care Cancer. 2018;26(9):3117–26.
- Keogh JW, Olsen A, Climstein M, Sargeant S, Jones L. Benefits and barriers of cancer practitioners discussing physical activity with their cancer patients. J Cancer Educ. 2017;32(1):11–5.
- Grol R, Wensing M. What drives change? Barriers to and incentives for achieving evidence-based practice. Med J Aust. 2004:180:S57-60.
- Tricco AC, Lillie E, Zarin W, O'Brien KK, Colquhoun H, Levac D, et al. PRISMA extension for scoping reviews (PRISMA-ScR): checklist and explanation. Ann Intern Med. 2018;169(7):467–73.
- Peters MD, Marnie C, Tricco AC, Pollock D, Munn Z, Alexander L, et al. Updated methodological guidance for the conduct of scoping reviews. JBI Evid Synth. 2020;18(10):2119–26.
- Schmitz KH, Courneya KS, Matthews C, Demark-Wahnefried W, Galvão DA, Pinto BM, et al. American College of Sports Medicine roundtable on exercise guidelines for cancer survivors. Med Sci in Sports Exerc. 2010;42(7):1409–26.



- Peters MD. Managing and coding references for systematic reviews and scoping reviews in EndNote. Med Ref Serv Q. 2017;36(1):19–31.
- 31. Miles M, Huberman M, Saldana J. Qualitative data analysis: a methods sourcebook. Los Angeles: SAGE; 2020.
- Agasi-Idenburg CS, Koning-van Zuilen M, Westerman MJ, Punt CJ, Aaronson NK, Stuiver MM. "I am busy surviving"-Views about physical exercise in older adults scheduled for colorectal cancer surgery. J Geriatr Oncol. 2020;11(3):444–50.
- Beidas RS, Paciotti B, Barg F, Branas AR, Brown JC, Glanz K, et al. A hybrid effectiveness-implementation trial of an evidencebased exercise intervention for breast cancer survivors. J Natl Cancer Inst Monogr. 2014;2014(50):338

 –45.
- Blaney J, Lowe-Strong A, Rankin J, Campbell A, Allen J, Gracey J. The cancer rehabilitation journey: barriers to and facilitators of exercise among patients with cancer-related fatigue. Phys Ther. 2010;90(8):1135–47.
- Bourke L, Turner R, Greasley R, Sutton E, Steed L, Smith D, et al.
 A multi-centre investigation of delivering national guidelines on exercise training for men with advanced prostate cancer undergoing androgen deprivation therapy in the UK NHS. PLoS One. 2018;13(7):e0197606.
- 36. Brunet J, Taran S, Burke S, Sabiston CM. A qualitative exploration of barriers and motivators to physical activity participation in women treated for breast cancer. Disabil Rehabil. 2013;35(24):2038–45.
- Bultijnck R, Van Ruymbeke B, Everaert S, Bagué H, Rammant E, Rimbaut S, et al. Availability of prostate cancer exercise rehabilitation resources and practice patterns in Belgium: Results of a cross-sectional study. Eur J Cancer Care. 2018;27(1):e12788.
- Cantwell M, Walsh D, Furlong B, Moyna N, McCaffrey N, Boran L, et al. Healthcare professionals' knowledge and practice of physical activity promotion in cancer care: challenges and solutions. Eur J Cancer Care. 2018;27(2):e12795.
- Cantwell M, Walsh D, Furlong B, Loughney L, McCaffrey N, Moyna N, et al. Physical activity across the cancer journey: experiences and recommendations from people living with and beyond cancer. Phys Ther. 2020;100(3):575–85.
- Cheville AL, Dose AM, Basford JR, Rhudy LM. Insights into the reluctance of patients with late-stage cancer to adopt exercise as a means to reduce their symptoms and improve their function. J Pain Symptom Manage. 2012;44(1):84–94.
- Culos-Reed S, Dew M, Shank J, Langelier D, McDonough M. Qualitative evaluation of a community-based physical activity and yoga program for men living with prostate cancer: survivor perspectives. Glob Adv Health Med. 2019;8:2164956119837487.
- 42. Dalzell M, Smirnow N, Sateren W, Sintharaphone A, Ibrahim M, Mastroianni L, et al. Rehabilitation and exercise oncology program: translating research into a model of care. Curr Oncol. 2017;24(3):e191.
- Dennett AM, Peiris CL, Shields N, Morgan D, Taylor NF. Exercise therapy in oncology rehabilitation in Australia: A mixed-methods study. Asia Pac J Clin Oncol. 2017;13(5):e515–27.
- 44. Dennett AM, Harding KE, Reed MS. The challenge of timing: a qualitative study on clinician and patient perspectives about implementing exercise-based rehabilitation in an acute cancer treatment setting. Support Care Cancer. 2020;15:1–9.
- Fernandez S, Franklin J, Amlani N, DeMilleVille C, Lawson D, Smith J. Physical activity and cancer: a cross-sectional study on the barriers and facilitators to exercise during cancer treatment. Can Oncol Nurs J. 2015;25(1):37–48.
- Fitzpatrick SJ, Zizzi SJ. Using concept mapping to identify action steps for physical activity promotion in cancer treatment. Am J Health Educ. 2014;45(1):20–28.

- 47. Fong A, Jones J, Faulkner G, Sabiston C. Exploring cancer centres for physical activity and sedentary behaviour support for breast cancer survivors. Curr Oncol. 2018;25(5):e365.
- 48. Granger CL, Denehy L, Remedios L, Retica S, Phongpagdi P, Hart N, et al. Barriers to translation of physical activity into the lung cancer model of care. A qualitative study of clinicians' perspectives. Ann Am Thor Soc. 2016;13(12):2215–22.
- 49. Granger CL, Parry SM, Edbrooke L, Abo S, Leggett N, Dwyer M, et al. Improving the delivery of physical activity services in lung cancer: a qualitative representation of the patient's perspective. Eur J Cancer Care. 2019;28(1):e12946.
- Hardcastle SJ, Maxwell-Smith C, Kamarova S, Lamb S, Millar L, Cohen PA. Factors influencing non-participation in an exercise program and attitudes towards physical activity amongst cancer survivors. Support Care Cancer. 2018;26(4):1289–95.
- Haussmann A, Ungar N, Gabrian M, Tsiouris A, Sieverding M, Wiskemann J, et al. Are healthcare professionals being left in the lurch? The role of structural barriers and information resources to promote physical activity to cancer patients. Support Care Cancer. 2018;26(12):4087–96.
- 52. Haussmann A, Gabrian M, Ungar N, Jooß S, Wiskemann J, Sieverding M, et al. What hinders healthcare professionals in promoting physical activity towards cancer patients? The influencing role of healthcare professionals' concerns, perceived patient characteristics and perceived structural factors. Eur J Cancer Care. 2018;27(4):e12853.
- Höh JC, Schmidt T, Hübner J. Physical activity among cancer survivors—what is their perception and experience? Support Care Cancer. 2018;26(5):1471–8.
- 54. Hubbard G, Campbell A, Fisher A, Harvie M, Maltinsky W, Mullen R, et al. Physical activity referral to cardiac rehabilitation, leisure centre or telephone-delivered consultations in post-surgical people with breast cancer: a mixed methods process evaluation. Pilot Feasibility Stud. 2018;4(1):108.
- 55. IJsbrandy C, Hermens RP, Boerboom LW, Gerritsen WR, van Harten WH, Ottevanger PB. Implementing physical activity programs for patients with cancer in current practice: patients' experienced barriers and facilitators. J Cancer Surviv. 2019;13(5):703–12.
- 56. IJsbrandy C, van Harten WH, Gerritsen WR, Hermens RP, Ottevanger PB. Healthcare professionals' perspectives of barriers and facilitators in implementing physical activity programmes delivered to cancer survivors in a shared-care model: a qualitative study. Support Care Cancer. 2020;28(7):3429–40.
- Kang DW, Chung JY, Lee MK, Lee J, Park JH, Kim DI, et al. Exercise barriers in Korean colorectal cancer patients. Asian Pac J Cancer Prev. 2014;15(18):7539–45.
- Karvinen KH, McGourty S, Parent T, Walker PR. Physical activity promotion among oncology nurses. Cancer Nurs. 2012;35(3):E41–E48.
- 59. Kennedy MA, Bayes S, Galvão DA, Singh F, Spry NA, Davis M, et al. If you build it, will they come? Evaluation of a co-located exercise clinic within a cancer treatment centre using the RE-AIM framework. Eur J Cancer Care. 2020:e13251.
- Keogh JW, Patel A, MacLeod RD, Masters J. Perceived barriers and facilitators to physical activity in men with prostate cancer: possible influence of androgen deprivation therapy. Eur J Cancer Care. 2014;23(2):263–73.
- Keogh JW, Pühringer P, Olsen A, Sargeant S, Jones LM, Climstein M. Physical activity promotion, beliefs, and barriers among australasian oncology nurses. Oncol Nurs Forum; 2017;44(2).
- Ligibel JA, Jones LW, Brewster AM, Clinton SK, Korde LA, Oeffinger KC, et al. Oncologists' attitudes and practice of addressing diet, physical activity, and weight management with patients



- with cancer: findings of an ASCO survey of the oncology work-force. J Oncol Pract. 2019;15(6):e520-8.
- Maxwell-Smith C, Zeps N, Hagger MS, Platell C, Hardcastle SJ. Barriers to physical activity participation in colorectal cancer survivors at high risk of cardiovascular disease. Psychooncology. 2017;26(6):808–14.
- 64. Mulcahy S, Prendergast J, Foley G, O Hare A, Murphy E, Guinan E, et al. Exercise rehabilitation services provided by physiotherapy departments in cancer care in Ireland. 2018.
- O'Hanlon É, Kennedy N. Exercise in cancer care in I reland: a survey of oncology nurses and physiotherapists. Eur J Cancer Care. 2014;23(5):630–9.
- Park JH, Oh M, Yoon YJ, Lee CW, Jones LW, Kim SI, et al. Characteristics of attitude and recommendation of oncologists toward exercise in South Korea: a cross sectional survey study. BMC Cancer. 2015;15(1):249.
- 67. Patel A, Schofield G, Keogh J. Influences on health-care practitioners' promotion of physical activity to their patients with prostate cancer: a qualitative study. J Prim Health Care. 2018;10(1):31–8.
- 68. Perry CK, Ali W, Solanki E, Winters-Stone K, editors. Attitudes and beliefs of older female breast cancer survivors and providers aboutexercise in cancer care. Oncol Nurs Forum; 2020;47(1):56–69.
- Roberts AL, Potts HW, Stevens C, Lally P, Smith L, Fisher A. Cancer specialist nurses' perspectives of physical activity promotion and the potential role of physical activity apps in cancer care. J Cancer Surviv. 2019;13(5):815–28.
- Rogers LQ, Goncalves L, Martin MY, Pisu M, Smith TL, Hessong D, et al. Beyond efficacy: a qualitative organizational perspective on key implementation science constructs important to physical activity intervention translation to rural community cancer care sites. J Cancer Surviv. 2019;13(4):537–46.
- Romero-Elías M, Beltrán-Carrillo VJ, González-Cutre D, Jiménez-Loaisa A. Barriers to physical activity participation in colorectal cancer patients during chemotherapy treatment: a qualitative study. Eur J Oncol Nurs. 2020:101769.
- 72. Santa Mina D, Petrella A, Currie K, Bietola K, Alibhai S, Trachtenberg J, et al. Enablers and barriers in delivery of a cancer exercise program: the Canadian experience. Curr Oncol. 2015;22(6):374.
- Shea KM, Urquhart R, Keats MR. Physical activity and cancer care in the Atlantic Canadian provinces: an examination of provider beliefs, practices, resources, barriers, and enablers. J Cancer Educ. 2020;35(5):946–53.
- Smaradottir A, Smith AL, Borgert AJ, Oettel KR. Are We on the Same Page? Patient and provider perceptions about exercise in cancer care: a focus group study. J Natl Compr Canc Netw. 2017;15(5):588–94.
- 75. Smith L, Croker H, Fisher A, Williams K, Wardle J, Beeken R. Cancer survivors' attitudes towards and knowledge of physical activity, sources of information, and barriers and facilitators of engagement: a qualitative study. Eur J Cancer Care. 2017;26(4):e12641.
- Smith-Turchyn J, Richardson J, Tozer R, McNeely M, Thabane L. Physical activity and breast cancer: a qualitative study on the barriers to and facilitators of exercise promotion from the perspective of health care professionals. Physiother Can. 2016;68(4):383–90.
- 77. Spost LS. Treatment recommendation of exercise for breast cancer patients by a physician: a look at adherence to clinical practice guidelines and factors that impact recommendations. PhD

- [dissertation]. Chicago (IL): The Chicago School of Professional Psychology; 2015.
- 78. Sutton E, Hackshaw-McGeagh LE, Aning J, Bahl A, Koupparis A, Persad R, et al. The provision of dietary and physical activity advice for men diagnosed with prostate cancer: a qualitative study of the experiences and views of health care professionals, patients and partners. Cancer Causes Control. 2017;28(4):319–29.
- Tomasone J, Zwaal C, Kim G, Yuen D, Sussman J, Segal R. Moving guidelines into action: a report from Cancer Care Ontario's event Let's Get Moving: Exercise and Rehabilitation for Cancer Patients. Curr Oncol. 2017;24(1):e65.
- 80. Huber GP, Glick WH. Organizational change and redesign: ideas and insights for improving performance. New York (NY): Oxford University Press on Demand; 1995.
- 81. Qu H, Shewchuk R, Hu X, Baumann AA, Martin MY, Pisu M, et al. Input from multiple stakeholder levels prioritizes targets for improving implementation of an exercise intervention for rural women cancer survivors. Implement Sci Commun. 2020;1(1):1–14.
- Smart N, Williams A, Lyndon K. The role and scope of accredited exercise physiologists in the Australian healthcare system. J Clin Exerc Physiol. 2016;5(2):16–20.
- Deloitte Access Economics. The value of accredited exercise physiologists in Australia. Brisbane QLD: Exercise & Sports Science Australia. 2016. https://www.essa.org.au/Public/Consumer_ Information/employers.aspx. Accessed 27 May 2021
- Australian Government Department of Health. Medicare Benefits Schedule - Item 10953. [Internet]. Australian Government Department of Health. Available from: http://www9.health.gov.au/mbs/fullDisplay.cfm?type=item&qt=ItemID&q=10953. Accessed 27 May 2021.
- 85. Jones LW, Courneya KS, Fairey AS, Mackey JR. Effects of an oncologist's recommendation to exercise on self-reported exercise behavior in newly diagnosed breast cancer survivors: a single-blind, randomized controlled trial. Ann Behav Med. 2004;28(2):105–13.
- Bauer MS, Damschroder L, Hagedorn H, Smith J, Kilbourne AM. An introduction to implementation science for the non-specialist. BMC Psychol. 2015;3(1):32.
- Powell BJ, Fernandez ME, Williams NJ, Aarons GA, Beidas RS, Lewis CC, et al. Enhancing the impact of implementation strategies in healthcare: a research agenda. Front Public Health. 2019:22(7):3.
- 88. Santa Mina D, Alibhai S, Matthew A, Guglietti C, Steele J, Trachtenberg J, et al. Exercise in clinical cancer care: a call to action and program development description. Curr Oncol. 2012;19(3):e136.
- 89. Santa Mina D, Au D, Auger LE, Alibhai SM, Matthew AG, Sabiston CM, et al. Development, implementation, and effects of a cancer center's exercise-oncology program. Cancer. 2019;125(19):3437–47.
- Santa Mina D, Cutrono SE, Rogers LQ. Integrating exercise into the electronic medical record: a case series in oncology. Transl J Am Coll Sports Med. 2018;3(23):181–9.

Publisher's note Springer Nature remains neutral with regard to jurisdictional claims in published maps and institutional affiliations.

