1 A novel tool to untangle the ecology and fossil preservation knot in

2 exceptionally preserved biotas

- 3 Farid Saleh^{1,2*}, Orla G. Bath-Enright³, Allison C. Daley³, Bertrand Lefebvre⁴, Bernard Pittet⁴,
- 4 Antoine Vite⁴, Xiaoya Ma^{1,2,5}, M. Gabriela Mángano⁶, Luis A. Buatois⁶, and Jonathan B.
- 5 Antcliffe³
- 6 ¹Yunnan Key Laboratory for Palaeobiology, Institute of Palaeontology, Yunnan University,
- 7 Kunming, China
- 8 ²MEC International Joint Laboratory for Palaeobiology and Palaeoenvironment, Institute of
- 9 Palaeontology, Yunnan University, Kunming, China
- ³Institute of Earth Sciences, University of Lausanne, Géopolis, CH-1015 Lausanne,
- 11 Switzerland
- 12 ⁴Université de Lyon, Université Claude Bernard Lyon1, École Normale Supérieure de Lyon,
- 13 CNRS, UMR5276, LGL-TPE, Villeurbanne, France
- ⁵*Centre for Ecology and Conservation, University of Exeter, Penryn, UK*
- 15 ⁶Department of Geological Sciences, University of Saskatchewan, Saskatoon SK S7N 5E2,

16 Canada

17

18 Abstract

Understanding the functioning of extinct ecosystems is a complicated knot of ecological, evolutionary, and preservational strands that must be untangled. For instance, anatomical and behavioral differences can profoundly alter fossilization pathways. This is particularly true in exceptionally preserved soft-bodied biotas that record the earliest phases of animal evolution during the Cambrian Explosion and the Ordovician Radiation. Herein, a novel method of data partitioning based on probabilistic modelling is developed to examine these processes for the Walcott Quarry, Burgess Shale, Canada (510Ma), and the Fezouata Shale, Morocco (c. 475Ma). The modelling shows that the mechanism for soft-tissue preservation in the Walcott Quarry is ecologically selective, favoring the endobenthos. This is not found in the Fezouata Shale. Taken in concert with bioturbation data, a new model of comparative preservation is developed based on sedimentary flow dynamics. This suggests that during the Cambrian Explosion and Ordovician Radiation the most exceptional fossils sites must still be calibrated against each other to understand the unfolding evolutionary events and the ecological structuring of ancient animal communities.

33

- 34 Keywords: ecology, evolution, soft-tissue preservation, taphonomy
- 35 Corresponding author (*): Farid Saleh (farid.nassim.saleh@gmail.com)

36 1. INTRODUCTION

37 Early animal communities from the Cambrian and the Ordovician are some of the most 38 complete in the fossil record, with exceptional fossilization of soft tissues giving a 39 comprehensive view of faunal diversity during the Cambrian Explosion and the Ordovician 40 Radiation. The Walcott Quarry (Miaolingian, Wuliuan, Cambrian, Burgess Shale, Canada) 41 bears a diverse assemblage of soft-bodied animals preserved in minute details (Nanglu et al., 42 2020). More than 100 genera have been described from the Walcott Quarry, enlightening our 43 understanding of the most significant metazoan diversification in the history of life (Daley et 44 al., 2018; Nanglu et al., 2020). The Fezouata Shale (Early Ordovician, Morocco) offers a unique 45 view of the transition between the Cambrian Explosion and the Ordovician Radiation than was 46 previously known (Van Roy et al., 2010).

47 The Walcott Quarry and the Fezouata Shale share the same Burgess Shale-type (BST) mode 48 of preservation defined by carbonaceous compressions (Gaines et al., 2008; Saleh et al., 2020a). 49 Accessory authigenic mineralization (i.e., pyritization, phosphatization) may occur but this 50 remains secondary to carbonaceous compressions (Gaines et al., 2008; Gaines, 2014; Saleh et 51 al., 2019, 2020b-c). Preservation was aided by rapid sediment influx (Gaines, 2014). Clay 52 minerals may have facilitated the exceptional preservation of soft tissues by slowing down 53 bacterial decay (McMahon et al., 2016; Anderson et al., 2018, 2020; Saleh et al., 2019). The 54 general conditions for BST preservation are broadly shared between the Fezouata Shale and the 55 Walcott Quarry (Saleh et al., 2020a); yet important abiotic and biological differences exist. For instance, the Fezouata Shale is a wave-dominated shallow-marine polar environment, whereas 56 57 the Walcott Quarry is deposited at the bottom of an escarpment in a tropical sea (Martin et al., 58 2016; Vaucher et al., 2016, 2017; Saleh et al., 2021a). While the Fezouata Biota shares some 59 taxa with Cambrian ecosystems (e.g., marrellomorphs, radiodonts, lobopodians), the general faunal composition of the Ordovician site is markedly different from that of the Walcott Quarry
(Van Roy et al., 2015a; Lefebvre et al., 2016, 2019).

62 Assemblage discrepancies between fossil sites are influenced by many factors: ecology, 63 evolution, preservation, and even collection bias (Brasier et al., 2011). This is a broad-scale 64 problem in palaeontology that impacts all time intervals across the whole gamut of evolutionary 65 scenarios from the origin of life to the diversification of hominids (Saleh et al., 2020b). Using 66 abundance data and alpha diversity metrics is the traditional approach for palaeoecological 67 reconstructions (Caron and Jackson, 2008; Saleh et al., 2018; Whitaker and Kimmig, 2020). 68 However, at many sites, these data can be skewed by collection bias caused by government 69 rules, economic value, and scientific interest (Brayard et al., 2011). Even with rarefaction 70 indices (Caron and Jackson, 2008; Nanglu et al., 2020), it is almost impossible to quantify the 71 effect that these biases have on raw taxon abundance data. When trying to understand fossil 72 preservation, a better approach is one based on occurrences rather than abundances as some 73 taxa have tissues that are more likely to be preserved (e.g., mineralized brachiopods) in the 74 fossil record than other taxa (e.g., soft jellyfish), introducing a preservational bias. Moreover, 75 because most taxa have more than one tissue type, it is best to separate the preservation variable 76 by comparing tissue types between fossil sites. Recent probabilistic modelling of genus 77 distributions and combinations of preserved tissue types has shown considerable advantages 78 over traditional approaches (Saleh et al., 2020b). Probability models showed the preservation 79 of anatomical structures in the Walcott Quarry and the Fezouata Shale are significantly different 80 (Saleh et al., 2020b), and the Fezouata Shale did not preserve entirely cellular organisms (e.g., 81 the body walls of chordates; internal organs such as digestive and nervous tissues) (Saleh et al., 82 2020b). It is likely the animals were dead and decaying on the seafloor prior to their burial in the Fezouata Shale (Saleh et al., 2021b), and cellular structures in contact with the water column 83 84 are the fastest to decay (MacGabhann et al., 2020; Saleh et al., 2020b). Herein, this

methodology is expanded upon by incorporating data on ecological strategies, to investigate the effect of habitat on fossilization. Consequently, the interplay of taxonomy, preservation, and ecology is analytically approached using the Walcott Quarry and the Fezouata Biota as separate, and then comparable case studies. This quantification allows a separation of ecological and preservation effects helping to form a clearer picture of the dawn of animal life in the early Palaeozoic.

- 91
- 92

2 2. MATERIAL AND METHODS

93 The data matrices for the generic composition and biological tissue occurrences [i.e., 94 biominerals (A) such as brachiopod shells; sclerites (B) such as the headshield of some 95 arthropods; cuticle formed of polysaccharides (C) such as the body walls of priapulids; cellular 96 body walls (D) as in cambroernids; and internal organs (E) such as digestive and nervous 97 systems] in the Walcott Quarry and the Fezouata Shale were taken from a previously published 98 database (Saleh et al., 2020b) based on the collections of the University of Lyon (France), the 99 University of Marrakech (Morocco), the University of Lausanne (Switzerland), the Royal 100 Ontario Museum (Canada), and the Peabody Museum (USA). Taxa were separated between 101 mode of life categories (i.e., endobenthic, nektobenthic/epibenthic, planktonic/nektonic) based 102 on the literature (Caron and Jackson, 2008; O'Brien and Caron, 2015; Nanglu et al., 2020) and 103 our own data. Raw data is provided in the Supplementary Material 1.

The number of times each of the different possible tissue type combinations occurred was identified. Tissue types can occur alone without other tissues as A, B, C, D, or E; and in one of ten possible pairs: AB, AC, AD, AE, BC, BD, BE, CD, CE, and DE. There are also 10 different possible three-set intersections ABC, ABD, ABE, ACD, ACE, ADE, BCD, BCE, BDE, and CDE. Finally, there are five different possible associations of four-set intersections ABCD, ABCE, ABDE, ACDE, BCDE, and one five-set combination ABCDE, for a total of 31 110 possible combinations. A simple calculation of the number of taxa belonging to each category 111 introduces a bias in the dataset because each count of a higher-order intersection leads to 112 multiple counts of lower-order intersections. For example, finding an ABC combination causes 113 a count of the AB, AC, and BC categories and consequently, one taxon is counted 4 times. This 114 has to be removed from the data in order to find unique character combinations. This problem 115 can be solved on a five-set Venn diagram and the unique associations can be obtained (Table 116 1). Automating the process for a five-fold set problem is challenging and software and 117 computational programs are generally limited to solving single four-set problems (Chen and 118 Boutros 2011) or solving the five-set problem indirectly by moving to probability densities of 119 multiset intersections (Wang et al. 2015). It is worth noting here that two of the characters in 120 this analysis are biologically mutually exclusive (C and D; an organism cannot be cuticularized 121 and non-cuticularized) so the problem simplifies somewhat to two intersecting four-fold 122 problems, as CD and all its subsets are empty. Consequently, the five-way intersection ABCDE 123 is impossible. Further subsets of $C \cap D$ that are also empty are $A \cap C \cap D$, $B \cap C \cap D$, $C \cap D \cap E$, 124 $A \cap C \cap D \cap E$, $A \cap B \cap C \cap D$, and $B \cap C \cap D \cap E$. Hence, the problem is reduced from 31 to 23 125 intersections, and the highest intersections that can have a value are $A \cap B \cap C \cap E$ and 126 $A \cap B \cap D \cap E$, which can be found directly in the dataset. These values can then be used to 127 calculate the number of taxa that preserve three tissue types because of the identity:

- 128 $X \cap Y = X \cap Y \cap Z' + X \cap Y \cap Z$
- With Z' indicating that Z is not included in the count, $(X \cap Y \cap Z')$ is the intersection of X and Y only, to the exclusion of Z being associated with them).
- 131 $X \cap Y \cap Z' = X \cap Y X \cap Y \cap Z$

132 Thus, knowing a value for $A \cap B \cap C \cap E$ and for instance $A \cap B \cap C$ we can calculate the desired 133 value of $A \cap B \cap C \cap E$ '. Using the identity:

134 $A \cap B \cap C = A \cap B \cap C \cap E + A \cap B \cap C \cap E'$

135 Which can be simply rearranged to:

136

$A \cap B \cap C \cap E' = A \cap B \cap C - A \cap B \cap C \cap E$

In this equation, an unknown exclusive three tissue type association $(A \cap B \cap C \cap E')$ can be calculated from two known quantities which can be recovered directly from the database. It is then trivial to extend this to all the other possible three variable intersections with the corollary that some intersections require the subtraction of both of the four variable intersections if the three-set intersection contains subsets of both of the four variable intersections. For instance:

142

 $A \cap B \cap E \cap C' \cap D' = A \cap B \cap E - (A \cap B \cap C \cap E + A \cap B \cap D \cap E).$

Once the unique associations of three variables are known they can be used, following similar logic, to calculate all the unique two-variable intersections (e.g., $A \cap B \cap C' \cap D' \cap E'$) and finally, the one variable intersections (e.g., $A \cap B' \cap C' \cap D' \cap E'$).

A manual approach would be highly prone to error due to the high number of taxa and data entries. Thus, this method has been automated in a single Excel file that contains all of the formulae above such that future analyses need only to construct the data matrix, with data analyses proceeding automatically (Supplementary Material 2). This approach is quicker and more reliable, providing numerous opportunities to cross-check the data: the sum of the values of all 23 subsets; equal number of taxa for all calculations; no empty taxa coding; $C \cap D$ intersections remain zero.

The data is then analyzed as a discrete probability distribution. The total number of genera having just one character (i.e., A, or B, or C, or D, or E) was plotted against the number of genera that have pairs (e.g., AB), threes (e.g., ABC), or fours (e.g., ABCE) for all modes of life in the Walcott Quarry and the Fezouata Shale (Fig. 1a, b). The probability of occurrences P(A), P(B), P(C), P(D), and P(E) was calculated (Table 1) by taking the set value for "A" and dividing by n to obtain P(A). The average number of tissue types per genus, as derived from the dataset, was then calculated by adding these probabilities for each mode of life in each biota(Table 1).

161 To examine how exceptional preservation differs between modes of life, further 162 analyses focused on the preservation of soft tissue (E) because all animals have internal tissues 163 and so this category must have been present during the life of the organism (whereas this is not 164 true for all the other categories, for example, it is possible to have no biominerals). The 165 association of soft internal organs (E) with other structures was investigated for all tissue-type 166 categories in the Fezouata shale and the Walcott Quarry. This is achieved by examining 167 conditional probabilities in the subset of A. For example, the probability that a taxon with a 168 biomineral also having preserved internal organs/tissues (p(EIA)) is:

 $P(E|A) = (A \cap E + A \cap B \cap E + A \cap C \cap E + A \cap D \cap E + A \cap B \cap D \cap E + A \cap B \cap C \cap E)/A$

170 The reverse conditional approach of finding A given that E has occurred p(AlE) was
171 also calculated, following a similar logic (automated in the Supplementary Material 2).

172 In order to investigate the role of mode of life on fossil preservation the data was then 173 partitioned using mode of life categories. This allows a direct link between exceptional 174 preservation of internal tissues (E) to a specific mode of life category (MoL). Therefore 175 P(ElMoL) is the probability of finding soft internal organs (E) given a certain mode of life is 176 required (Table 1). Then, for the Fezouata Shale and the Walcott Quarry separately, the 177 likelihood of producing the distribution of combinations of soft tissues (E) with a specific mode 178 of life assuming that the endobenthos, for example, has the "true" preservation regime was 179 investigated using a binomial distribution $P(x \ge n)|Bi(n, p)$, with:

180

181
$$P(x) = \binom{n}{x} p^{x} q^{n-x} = \frac{n!}{(n-x)! \, x!} p^{x} q^{n-x}$$

182

183 In the Walcott Quarry, p=P(Elendobenthic), q=1-p, n is the number of epibenthic/nektobenthic genera preserving an internal organ (E), and x is the total number of 184 185 taxa that could potentially preserve E which is, in this case, the total number of 186 epibenthic/nektobenthic genera in the Walcott Quarry (because they all possessed internal 187 organs during life). All calculated probabilities are summed and the probability $P(x \ge n)|Bi(n, x)| \ge 1$ 188 p), of producing the value of P(Elnektobenthic), considering that internal organ preservation in 189 the endobenthic community P(Elendobenthic) is the "true" distribution, is then obtained, giving 190 the critical interval of the distribution. This was then also performed for nektonic/planktonic 191 taxa, and then repeated entirely for the Fezouata Shale.

192 To assess the degree of biogenic reworking, the bioturbation index (BI) was measured 193 (Taylor and Goldring, 1993) for one interval from each site that yielded diverse exceptionally 194 preserved fossils - the phyllopod bed from the Walcott Quarry, and Z-F4m from the Fezouata 195 Shale. BI is equal to zero if bioturbation is absent. BI=1 if the percentage of bioturbation is 196 between 1 and 4% with distinct bedding, few discrete traces and/or escape structures. BI=2 if 197 bioturbation percentage is between 5 and 30% with low trace density and common escape 198 structures. BI=3 if between 31 and 60% of the sediment is bioturbated with a rare overlap of 199 traces. BI=4 if bioturbation is high (61-90%) with a common overlap of traces and primary 200 sedimentary structures are mostly erased. BI=5 is characterized by intense bioturbation (91-201 99%) and sediment with almost completely disturbed bedding. BI=6 when the sediment is fully 202 bioturbated.

203	Table 1. Summary statistics for the Walcott Quarry and the Fezouata Shale. A = biominerals, B = sclerites, C =
204	cuticle, D = cellular body walls, and E = internal organs. Numbers of genera belonging to each category (e.g., A,
205	AB, ABE) for each mode of life in all exceptionally preserved biotas are summarized. The proportion of each type
206	of tissue in all categories (e.g., P(A), P(C)) are calculated. The sum of these probabilities shows the number of
207	tissues per taxon. Probabilities of finding internal tissue in association with other structures (e.g., P(A E); P(E B))
208	are calculated as well. For each site and for a certain probability (e.g., P(ElB) _{Walcott Quarry}), comparable numbers
209	between modes of life are highlighted in red. Note that for the Walcott Quarry, the obtained numbers for the
210	epibenthic/nektobenthic and the nektonic/planktonic communities are more similar to each other than to the
211	endobenthos. There is no clear pattern between modes of life in the Fezouata Shale. The probability of finding

	Walcott Quarry		Fezouata Shale				
	Endobenthic	Epibenthic Nektobenthic	Nektonic Planktonic	Endobenthic	Epibenthic Nektobenthic	Nektonic Planktonic	
			Tissue-type	occurrences	-		
N	12	77	12	6	131	24	
Α		14		4	82	5	
В		5	2		18	15	
С				1	2		
D			1				
E							
AB		6			3		
AC		2					
AD		1			1		
AE		1			8	1	
BC		7	1		7		
BD		1					
BE		2			2	1	
CE	3	1					
DE	1	9	2				
ABC		2					
ABE					5		
ACE	6	2		1			
BCE	2	20	6		4	2	
BDE		2					
ABCE		1			3		
ABDE		1					
	Proportion of each tissue-type						
P(A)	0,5	0,38	0	0,83	0,77	0,25	
P(B)	0,17	0,61	0,75	0	0.3	0,75	
P (C)	0,92	0,45	0,58	0,33	0,12	0,08	
P(D)	0,08	0,18	0,25	0	0	0	
P (E)	1	0,5	0,67	0.17	0.17	0.17	
N(tissue/taxon)	2,66	2,14	2,25	1,33	1,36	1,25	
r ((dissue) (diffoli)	2,00	Prol		sue co-occurren		1,20	
P(AIE)	1	0,16		0.2	0,15	0.16	
P(BIE)	1	0,55	0,66	0,2	0,35	0,116	
P(CIE)	1	0,55	0,85	0.5	0,43	1	
P(DIE)	1	0,85	0,66	0	0	0	
P(E A)	0,5	0,03	0,00	1	0,72	0,25	
P(EIB)	0,16	0,74	0,75	0	0,63	0,25	
P(EIC)	0,10	0,64	0,75	1	0,31	0,75	
P(EID)	0,08	0.3	0,25	0	0	0,5	
I (EID)	,	,		-	ertain mode of li	-	
P(ElMoL)	1	0,5	0,67	0,17	0,17	0,17	

212 internal organs considering that a certain mode of life has been found in also investigated (e.g., P(ElMoL)).

3. RESULTS

214 In general, most tissue types exist in all mode of life categories (Table 1). However, there are a 215 few exceptions. In the Fezouata Shale, cellular structures in direct contact with seawater (D) 216 are not found in any of the animal groups (Table 1), and sclerotized structures (B) are absent 217 from the endobenthic community (Table 1). Biominerals (A) are not present in the nektonic 218 community of the Walcott Quarry (Table 1). In the Fezouata Shale all mode of life categories 219 show comparable patterns of preservation (Fig. 1a) with a similar number of tissues per taxon 220 (Table 1). The endobenthic, epibenthic/nektobenthic, and nektonic/planktonic communities 221 preserved 1.33, 1.36, and 1.25 tissue per taxon respectively (Table 1). In the Walcott Quarry, 222 there are generally more tissues preserved per taxon than in the Fezouata Shale, and these values 223 show more variation between the three modes of life (Fig. 1b). Endobenthic taxa in the Walcott 224 quarry preserve the highest number of tissues per taxon (i.e., 2.66 tissues per taxon, with the 225 epibenthic/nektobenthic and the nektonic/planktonic communities 2.14 and 2.25 tissues per 226 taxon respectively) (Table 1). In the Walcott Quarry, internal tissue associations (E) with other 227 biological structures (A, B, C, and D) are more similar between nektonic/planktonic and 228 epibenthic/nektobenthic communities than to endobenthic taxa (red highlight in table 1). The 229 entire endobenthic community preserved internal organs while it was only a half for 230 epibenthic/nektobenthic, and a third for nektonic/planktonic taxa (Table 1). The endobenthic 231 community is significantly different from both the epibenthic/nektobenthic (i.e., $P = 9.19 \times 10^{-10}$ 232 ⁵⁵) and the nektonic/planktonic (i.e., $P = 4.56 \times 10^{-6}$) communities. The latter two habitats are not 233 statistically significantly different from each other (i.e., P= 0.19). In the Fezouata Shale, less 234 than one-fifth of all animal communities preserved internal organs (Table 1, P(ElMoL)). There 235 is no clear pattern of similarity between the three mode of life communities in terms of internal 236 tissue associations with other biological structures (Table 1). Moreover, there are no significant 237 differences in tissue associations between the three mode of life categories in the Fezouata Shale (i.e., endobenthic-epibenthic/nektobenthic (P= 0.56), endobenthic-nektonic/planktonic
(P=0.61), and epibenthic/nektobenthic-nektonic/planktonic (P=0.61)).

The two units also markedly differ in terms of bioturbation. The Walcott Quarry are essentially unburrowed (i.e., BI= 0) and have pristine preservation of the primary fabric (Fig. 1c). In contrast, the Fezouata Shale is extensively bioturbated (i.e., BI= 4-5) with bed boundaries significantly obliterated and containing *Taenidium* (Ta), *Rhizocorallium* (Rh), *Phycosiphon* (Ph), *Nereites* (Ne), and *Arenicolites?* (*Ar?*) (Fig. 1d) amon other ichnotaxa. In the Fezouata Shale discrete trace fossils are overprinted to an undifferentiated burrow mottling, indicative of a tiering structure and a well-developed mixed layer (Fig. 1d).

247

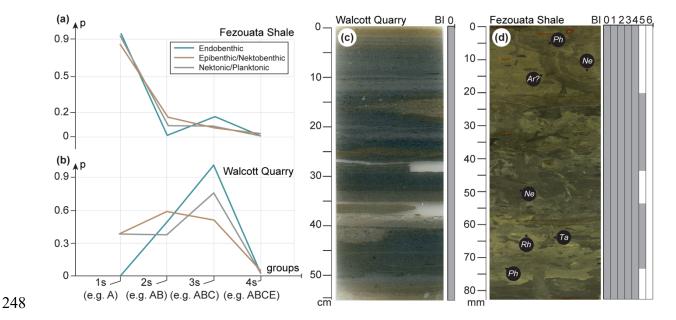


Figure 1. Differences in proportions of genera (Y-axis) between single (e.g., A, B, C), paired (e.g., AB, BC, CE), triple (e.g., ABC, ACE) and quadruple (e.g., ABCE) character categories (marked as 1s, 2s, 3s, and 4s on the X-axis) and modes of life in the Fezouata Shale (a), and the Walcott Quarry (b). Bioturbation index (BI) for the undisturbed Walcott Quarry sediments (c) and the heavily bioturbated Fezouata Shale (d) which containing Taenidium (Ta), Rhizocorallium (Rh), Phycosiphon (Ph), Nereites (Ne), and Arenicolites? (Ar?). Note the pristine preservation of the primary fabric in Walcott Quarry in contrast to the intense biogenic disturbance of bedding in the Fezouata Shale.

256

4. DISCUSSION

258 4.1. Linking ecology to preservation

259 The absence of biominerals (A) from the nekton/plankton of the Walcott Quarry (Table 1) 260 reflects the original absence from this site, as there is no evidence of nektonic/planktonic taxa 261 with mineralized bodies during the middle Cambrian (Klug et al., 2010). Nektonic/planktonic 262 animals at this time consisted mainly of non-mineralized taxa, such as ctenophores and 263 arthropods (Hou et al., 2004; Vinther et al., 2014; Lerosey-Aubril and Pates, 2018; Whalen and 264 Briggs, 2018; Daley, 2019; Zhao et al., 2019). After accounting for this evolutionary signal, the 265 taphonomic signal still exists for internal tissue and the three mode of life categories (Table 1). 266 In the Walcott Quarry, different mode of life categories preserved contrasted 267 proportions of internal organs (Table 1), even though these organs are equally present in all 268 animals. These difference in preservation between modes of life can be explained by the 269 depositional regime. Classical interpretations suggest organisms were transported from their 270 original habitat to the environment where they were preserved (Piper, 1972; Conway Morris, 271 1986; Gaines, 2014). In this scenario, nektonic, planktonic, epibenthic, and nektobenthic taxa 272 were most likely not affected by obrution events in the same way as the endobenthos. Many 273 endobenthic taxa construct permanent domiciles and are able to vertically adjust their burrows 274 accordingly for both continuous (equilibrium traces) or episodic (escape traces) sedimentation. However, the pristine preservation of the primary fabric in Walcott Quarry shows the thickness 275 276 of the emplaced sediment was sufficient to prevent the transported endobenthos from escaping, if transported alive (Fig. 2a). Furthermore, even if endobenthic animals were dead and decaying 277 278 prior to their transport, their decay would have been less than in other animal communities 279 because the body of endobenthic taxa is naturally at least partially buried and has less contact 280 with seawater. Therefore, the preserved endobenthic community in the Walcott Quarry is 281 dominantly formed of organisms that were entrained alive or fresh carcasses explaining the soft

282 tissue preservation (Fig. 2a). In contrast, nektonic taxa that live high in the water column were 283 above the incoming sediment flow (Fig. 2b), and might have been able to escape. This 284 hypothesis can explain the rare occurrence of complete organisms belonging to taxa such as 285 radiodonts in the Walcott Quarry (Daley et al., 2009, 2013). Though radiodonts are diverse in 286 the Burgess Shale, complete carcasses, such as the nektonic predator Anomalocaris, are 287 extremely rare, and fossils mainly represent molting products or decomposed carcasses (Daley 288 et al., 2009, 2013, 2014). Hurdia is thought to swim close to the seafloor and is ten times more 289 abundant at this locality than Anomalocaris (Daley et al., 2009, 2010, 2013, 2014). Molting 290 products and carcasses fall to the seafloor and are passively transported by sediment gravity 291 flows to the preservation site (Fig. 2c), and taxa living low in the water column have less chance 292 of escaping the incoming sediment gravity flow. The rarer preservation of internal organs for 293 the nektonic community in comparison to the endobenthos cannot be solely linked to taxonomic 294 discrepancies between these categories even if the nektonic community had originally more 295 molting animals than the endobenthic one. In our database, the best-preserved fossil for each 296 genus was inventoried (i.e., for a specific genus, even if more than 100 molts have been found, 297 as soon as one specimen shows internal organs, this genus is inventoried as preserving internal 298 organs, such as the case for Anomalocaris). Thus, another aspect of the data is that for 33% of 299 nektonic genera (P(ElMoL)= 0.67; Table 1), no single animal was captured alive or at the same 300 stage of decay as endobenthic taxa in the Walcott Quarry. The absence of complete carcasses 301 of some nektonic taxa and the abundance of their molting products could be a body size effect 302 with a natural weight limit on entrainment in the gravity flows. Further investigation of flow 303 dynamics may help resolve these issues (Bath-Enright et al., 2021).

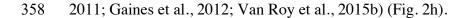
The most intriguing part of our data is that epibenthic animals in the Walcott Quarry show a similar pattern of preservation to nektonic ones (red highlight Table 1). The fact that epibenthic taxa show a lower degree of preservation in comparison to the endobenthos (Table

307 1) suggests that some epibenthic taxa were able to either escape (1) burial sediments during 308 transport or (2) before being entombed. The Walcott Quarry deposits were initially interpreted 309 as the products of dilute turbidity currents (Piper, 1972). However, recent studies have shown 310 deposition from pulsating, dense, mud-rich slurry flows, transitional between turbidity and 311 debris flows (Gabbott et al., 2008; Bath-Enright et al., 2021). These currents are extremely fast 312 and involved progressive aggradation rather than en-masse freezing. Mud-rich slurry flows may 313 have been triggered by physical instabilities, such as delta front collapse, storms, or earthquakes 314 (Allison and Brett, 1995; Gabbott et al., 2008). It is most likely that epibenthic taxa were able 315 to sense these instabilities and escape from the environment (Fig. 2d) rather than escaping from 316 fast-moving flows once they are captured. The escape of animals prior to instabilities is well 317 documented (Grant and Halliday, 2010; Grant et al., 2011; Freund and Stolc, 2013) and this 318 behavior may have first evolved during the Cambrian (Kirschvink, 2000; Langenhof and 319 Komdeur, 2018). Escaping the environment prior to the arrival of event sediment has the same 320 implications on preservation as the avoidance of turbulence by nektonic taxa (both lead to the 321 non-preservation of living animals; Fig. 2b, d). In both cases, only decaying carcasses and 322 molting products are preserved (Fig. 2e) explaining the resemblance between epibenthic and 323 nektonic communities and their lower exceptional preservation potential when compared to the 324 endobenthos (Table 1). However, this explanation should not be generalized because if all taxa 325 from the epibenthic community were able to avoid transported sediments, the potential of 326 exceptional preservation would have been much lower in the Walcott Quarry. Currently, at least 327 50% of living epibenthic/nektobenthic taxa were not able to avoid burial as they show a similar 328 pattern of preservation as the endobenthos (P(E|MoL) = 0.5). Therefore, the mechanism for 329 soft-tissue preservation in the Walcott Quarry is ecologically selective and preserved animal 330 communities in this site exhibit different stages of decay (Fig. 2f). The endobenthic community 331 is the least decayed (Fig. 2f) while the nektonic, nektobenthic, and epibenthic preservation

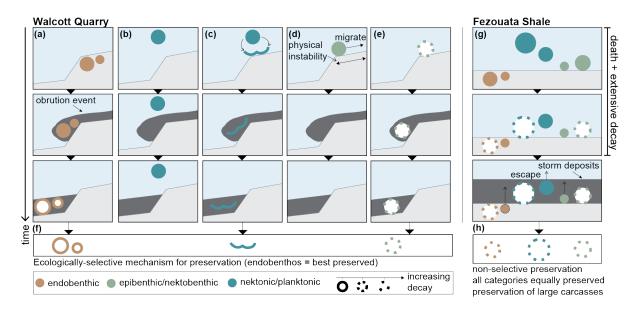
contain a mix of decaying carcasses and living organisms caught in the flow. Animals that were
entrained into the flow alive most likely died either during transport or at the time of deposition
because no evidence of escape traces are present in the Walcott Quarry (Fig. 1c) (Allison and
Brett, 1995; Mángano et al., 2019). In contrast to most Burgess Shale-type localities, nektonic
carapaces from Walcott Quarry do not show associated trace fossils, either due to high
frequency of slurry flows or to anoxic bottom conditions (Mángano et al., 2019).

338 The probability models confirm the results of previous sedimentary studies suggesting 339 that the mechanisms of soft part preservation in the Fezouata Shale are not identical to those in 340 the Walcott Quarry (Martin et al., 2016; Vaucher et al., 2016, 2017; Saleh et al., 2020a, 2021a). 341 All mode of life categories in the Fezouata Shale preserved a lower proportion of internal organs 342 than the Walcott Quarry (Table 1). This was previously attributed to the relatively long 343 exposure of carcasses to pre-burial decay in the Fezouata Shale (Saleh et al., 2020a, b) (Fig. 344 2g). This pre-burial decay explains as well the absence of cellular structures in direct contact 345 with seawater (D) from this site (Table 1). However, the major difference between the Walcott 346 Quarry and the Fezouata Shale is that all modes of life in the Ordovician site share a comparable 347 number of structures per taxon and the same proportion of internal tissues (Table 1). This means 348 that burial in the Fezouata Shale is not ecologically selective. In this site, animals were buried 349 in-situ during storms and were not transported (Fig. 2g) (Vaucher et al., 2016; Saleh et al., 350 2021a, b). Furthermore, escaping the effect of this *in-situ* burial in the Fezouata Shale is not 351 limited to the nekton as there are abundant escape trace fossils cross-cutting event deposits (Saleh et al. 2020a). Even infaunal taxa, such as Wosekella, were not affected by the distal 352 353 storms, as they adjusted their position in the sediments and continued to grow after the thin 354 storm deposits (Saleh et al., 2018) (Fig. 2g). Furthermore, because the mechanism for soft-355 tissue preservation in the Fezouata Shale does not rely on transport, the size of an animal is not 356 significant in defining what can be preserved (Fig. 2k). Large (articulated) carcasses of taxa

357 such as the radiodont Aegirocassis can be found in the Fezouata Shale (Van Roy and Briggs,



359



361 Figure 2. Taphonomic scenarios in the Walcott Quarry and the Fezouata Shale. Walcott Quarry: endobenthic taxa 362 are entrained alive and cannot escape the produced mud-rich deposit and are freshly preserved (a). 363 Nektonic/planktonic taxa living high in the water column can avoid transported sediments (b). Molting products 364 fall passively to the seafloor, might get transported (c). Some epibenthic/nektobenthic animals might have been 365 able to sense physical disturbances and escape the environment prior to the arrival of burial material (d). Carcasses 366 of these taxa are preserved (e). The preservation of the endobenthos is higher than other animal communities (f). 367 Fezouata Shale: carcasses decay on the seafloor (g). When storms cause sediment influx, most living animals 368 escape resulting in the preservation of non-fresh carcasses for all mode of life categories (h).

369

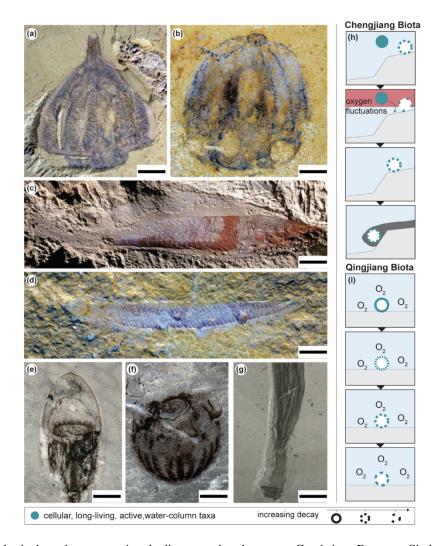
360

370 4.2. Implications in understanding Cambrian ecosystems

371 The ecologically-selective mechanism of preservation present in the Walcott Quarry is absent 372 in the Fezouata Shale which might have wider evolutionary implications, particularly when 373 comparing Cambrian BST deposits. For instance, epibenthic/nektobenthic and 374 nektonic/planktonic taxa, other than arthropods, such as ctenophores (e.g., *Batofasciculus*, 375 Galeactena, Gemmactena, Maotianoascus, Sinoascus, Thaumactena) (Fig. 3a, b) and chordates

376 (e.g., Cathaymyrus, Haikouichthys, Myllokunmingia, Zhongjianichthys, Zhongxiniscus) (Fig. 377 3c, d) belonging to the D category (i.e., cellular body walls), are regularly reported from the 378 Chengjiang Biota (Cambrian Stage 3, China) (Shu et al., 1996, 1999; Hou et al., 2004; Zhao et 379 al., 2019; Saleh et al., 2020b), while they are much rarer in the Walcott Quarry (i.e., 4 genera 380 only) (Nanglu et al., 2020; Saleh et al., 2020b). Furthermore, the Cambrian Stage 3 Qingjiang 381 Biota (China) is apparently dominated by ctenophores and medusoid cnidarians (Fig. 3e, f) (Fu 382 et al., 2019). In the Walcott Quarry, cnidarians remain scarce and are mainly represented by 383 polypoid forms (e.g., Mackenzia) (Conway Morris, 1993) (Fig. 3g). These discrepancies 384 probably result from the ecologically-selective preservation bias for the Walcott Quarry. 385 Preservation potential for ctenophores, chordates, and medusoids is low in the Walcott Quarry 386 as: (1) Organisms may avoid transported sediments (Fig. 2b, d); (2) The preserved 387 nektonic/planktonic community consists partially of carcasses and molting products (Fig. 2c, 388 e); (3) Cellular structures in direct contact with seawater are among the fastest to decay 389 (MacGabhann et al., 2019; Saleh et al., 2020b); and (4) Some of these organisms (i.e., 390 ctenophores) have a long lifespan (Petralia et al., 2017) and do not molt. The preservation of a 391 diverse ctenophore and chordate assemblage in the Chengjiang Biota and their absence from 392 the Walcott Quarry remains poorly understood. A mechanism is required that would allow the 393 death and fall of nektonic/planktonic taxa from the water column to the sea floor increasing the 394 chance for a fresh carcass to be captured by the flow (e.g., oxygen fluctuations in the water 395 column; Hammarlund et al., 2017; Qi et al., 2018) (Fig. 3h). Moreover, anoxia may increase 396 the rate of decay for some cnidarian tissues (Hancy and Antcliffe, 2020). In this sense, preserved 397 cnidarians in the Qingjiang Biota might be correlated with more oxygen availability than in the 398 Walcott Quarry (Hancy and Antcliffe, 2020) (Fig. 3i). Geochemical and sedimentological data 399 is not yet available to evaluate these hypotheses for the Qingjiang Biota. Yet the Chengjiang 400 and Qingjiang Biotas are particularly important in increasing our understanding of Palaeozoic

401 ecosystems owing to their preservation of both hard-to-preserve tissues (i.e., cellular) and 402 ecologies (e.g., nektobenthic, nektonic). Moreover, even if the Walcott Quarry preserves a 403 lower generic richness of chordates than in the Chengjiang Biota (Fig. 3), one should keep in 404 mind that 57 specimens of *Pikaia* were discovered in the Walcott Quarry (Nanglu et al., 2020), 405 which is non negligeable even though this number is way smaller than the 500 specimens found 406 in the Chengjiang Biota (Hou et al., 2004). The relative abundance of certain chordate genera 407 in the Walcott Quarry can be explained by a specific ecology of these taxa (e.g., swimming 408 closer to the seafloor), that might have been different for other chordates (i.e., swimming higher 409 in the water column). Furthermore, chordates from the Walcott Quarry are limited to only a 410 specific level, within the 55 cm fossiliferous interval. This local abundance of chordates within 411 this level could be explained as well by a timely change in sedimentary flows (e.g., type or 412 frequency) within the Walcott Quarry.



413

414 Figure 3. Ecological and preservational discrepancies between Cambrian Burgess Shale-type deposits. 415 Ctenophores from the Chengjiang Biota: (a) Galeactena hemispherica (YKLP13810, 5mm scale-bar) (Ou et al., 416 2015), and (b) Maotianoascus octonarius (RCCBYU10217; 1.5mm scale-bar) (Ou et al., 2015). Chordates from 417 the Chengjiang Biota: (c) Myllokunmingia fengjiaoa (RCCBYU-10200a; 1mm scale-bar) (Caron et al., 2010), and 418 (d) Zhongxiniscus intermedius (YIGSHef64682; 1mm scale-bar) (Huilin et al., 2010). (e) Medusoid cnidarian 419 (3mm scale-bar) and (f) ctenophore (4mm scale-bar) from the Qingjiang Biota (Fu et al., 2019). (g) Polypoid 420 cnidarian from Walcott Quarry (Mackenzia costalis; ROM61115; 12mm scale-bar) (Conway Morris, 1993). The 421 preservation of a diverse ctenophore, chordate, and medusoid assemblage might have been facilitated by regular 422 oxygen fluctuations (Hammarlund et al., 2017; Qi et al., 2018) augmenting the chances of capturing a fresh carcass 423 in the Chengjiang Biota (h) and by oxygen availability reducing the decay rate of some cnidarians in the Qingjiang 424 Biota (i) (Hancy and Antcliffe, 2020). 425

427 A new method using data partitioning in a probability model was developed to decode the 428 ecology of ancient ecosystems. By quantifying the role of mode of life in the preservation 429 processes it is possible to reconstruct ecological selectivity in the fossil record. The focus on 430 how flow dynamics interact with different modes of life (i.e., the link between ecology and 431 biostratinomy) complements previous studies focusing on early diagenesis (decay and 432 mineralization). The Walcott Quarry best preserved the endobenthos. Endobenthic animals in 433 the Walcott Quarry were either captured alive and were not able to escape the flow, or consisted 434 of fresh carcasses resulting in their preservation in minute details. Some active organisms living 435 in the water column were able to avoid transport. Meanwhile, some of the carcasses and molts 436 of these taxa delivered to the sea floor are generally preserved. When compared to the Fezouata 437 Shale, the Walcott Quarry preserved a higher proportion of soft tissues and internal organs. 438 However, in the Fezouata Shale, the mechanism for preservation is not ecologically selective 439 as endobenthic, nektobenthic/epibenthic, nektonic/planktonic taxa are equally preserved. Only 440 carcasses were preserved in the Fezouata Shale, and many animals including endobenthic taxa 441 were able to escape if buried alive. When compared to other Cambrian deposits with abundant 442 soft-tissue preservation, such as the Chengjiang and the Qingjiang biotas, the Walcott Quarry 443 is underrepresenting some taxonomic groups such as ctenophores, chordates, and cnidarians. 444 This appears to be a result of preservation rather than evolutionary processes. Consequently, 445 the mechanism and conditions for soft-tissue preservation in the Cambrian are not universal 446 across all BST sites. Subtleties of each unique local setting have a significant effect on the composition of the preserved fossil biota. Finally, it is crucial to emphasize that BST deposits 447 448 offer a unique opportunity to understand evolutionary events during the Palaeozoic. However, 449 there is no single fossil site that reflects an entirely accurate picture of past ecosystems. Fossil 450 data from numerous localities should be taken in concert and comparatively analyzed, to

untangle the preservation, ecology, and evolution knot when studying the origin of complexanimal communities.

453

454 ACKNOWLEDGEMENTS

This paper is supported by grant no. 2020M683388 from the Chinese Postdoctoral Science Foundation awarded to FS and by grant no. 205321_179084 from the Swiss National Science Foundation, awarded to ACD as principal investigator. Research by MGM and LAB was supported by Natural Sciences and Engineering Research Council (NSERC) Discovery Grants 311727–20 and 422931-20, respectively. MGM also acknowledges funding from a McLeod Enhancement Chair in Geology. This paper is a contribution of the IGCP653, and 735 programs.

462

463 **REFERENCES**

Allison, P. A., Brett, C. E., 1995. In situ benthos and paleo-oxygenation in the Middle

465 Cambrian Burgess Shale, British Columbia, Canada. Geology 23, 1079–1082.

466 Anderson, R. P., Tosca, N. J., Gaines, R. R., Mongiardino Koch, N., Briggs, D. E. G., 2018.

467 A mineralogical signature for Burgess Shale–type fossilization. Geology 46, 347–350.

468 Anderson, R. P., Tosca, N.J., Cinque, G., Frogley, M.D., Lekkas, I., Akey, A., Hughes, G.M.,

Bergmann, K.D., Knoll, A.H., Briggs, D.E.G., 2020. Aluminosilicate haloes preserve
complex life approximately 800 million years ago. Interface Focus 10, 20200011.

471 Bath-Enright, O.G., Minter, N.J., Summer, E.J., Mángano, M.G., Buatois, L.A., 2021. Flume

- 472 experiments reveal flows in the Burgess Shale can sample and transport organisms473 across substantial distances. Communications Earth and Environment (in press).
- 474 Block, S. M. Biophysical aspects of sensory transduction. in Sensory Transduction (eds.

475 Corey, D. P. & Roper, S. D.) 424 (Rockefeller University Press, 1992).

Brasier, M. D., Antcliffe, J. B., Callow, R. H. T. Evolutionary Trends in Remarkable Fossil
Preservation Across the Ediacaran–Cambrian Transition and the Impact of Metazoan

478 Mixing. in 519–567 (Springer, Dordrecht, 2011). doi:10.1007/978-90-481-8643-3_15.

- 479 Brayard, A., Nützel, A., Kaim, A., Escarguel, G., Hautmann, M., Stephen, D.A., Bylund,
- 480 K.G., Jenks, J., Bucher, H., 2011. Gastropod evidence against the Early Triassic
 481 Lilliput effect: Reply. Geology 39, e233–e233.
- 482 Caron, J. B., Jackson, D. A., 2008. Paleoecology of the Greater Phyllopod Bed community,
 483 Burgess Shale. Palaeogeogr. Palaeoclimatol. Palaeoecol. 258, 222–256.
- 484 Caron, J.B., Conway Morris, S., Shu, D., 2010. Tentaculate fossils from the Cambrian of
- 485 Canada (British Columbia) and China (Yunnan) interpreted as Primitive
- 486 Deuterostomes. PLoS One 5, e9586.
- 487 Conway Morris, S., 1986. The community structure of the Middle Cambrian phyllopod bed
 488 (Burgess Shale). Palaeontology 29, 423–467.
- 489 Conway Morris, S., 1993. Ediacaran-like fossils in Cambrian Burgess Shale-type faunas of
 490 North America. Palaeontology 36, 593–635.
- 491 Daley, A. C., Budd, G. E., Caron, J. B., Edgecombe, G. D., Collins, D., 2009. The Burgess
- 492 Shale anomalocaridid *Hurdia* and its significance for early euarthropod evolution.
 493 Science. 323, 1597–1600.
- 494 Daley, A. C., Budd, G. E., 2010. New anomalocaridid appendages from the Burgess Shale,
 495 Canada. Palaeontology, 53 (4), 721-738.
- 496 Daley, A. C., Budd, G. E., Caron, J. B., 2013. Morphology and systematics of the
- 497 anomalocaridid arthropod *Hurdia* from the Middle Cambrian of British Columbia and
 498 Utah. J. Syst. Palaeontol. 11, 743–787.
- 499 Daley, A. C., Edgecombe, G. D., 2014. Morphology of *Anomalocaris* canadensis from the
 500 Burgess Shale. J. Paleontol. 88, 68–91.

- 501 Daley, A. C., Antcliffe, J. B., Drage, H. B., Pates, S., 2018. Early fossil record of
- 502 Euarthropoda and the Cambrian Explosion. Proc. Natl. Acad. Sci. 115, 5323–5331.
- 503 Daley, A., 2019. A treasure trove of Cambrian fossils. Science. 363, 1284–1285.
- Freund, F., Stolc, V., 2013. Nature of Pre-Earthquake Phenomena and their Effects on Living
 Organisms. Animals 3, 513–531.
- 506 Fu, D., Tong, G., Dai, T., Liu, W., Yang, Y., Zhang, Y., Cui, L., Li, L., Yun, H., Wu, Y., Sun,
- 507A., Liu, C., Pei, W., Gaines, R. R., Zhang, X., 2019. The Qingjiang Biota—a Burgess508Shale–type fossil Lagerstätte from the early Cambrian of South China. Science 363,
- 509 1338–1342.
- Gabbott, S. E., Zalasiewicz, J., Collins, D., 2008. Sedimentation of the Phyllopod bed within
 the Cambrian Burgess Shale Formation of British Columbia. J. Geol. Soc. London.
 165, 307–318.
- 513 Gaines, R. R., Briggs, D. E. G., Yuanlong, Z., 2008. Cambrian Burgess Shale–type deposits
 514 share a common mode of fossilization. Geology 36, 755-758.
- 515 Gaines, R. R., Briggs, D. E. G., Orr, P. J., Van Roy, P., 2012. Preservation of giant
- anomalocaridids in silica-chlorite concretions from the Early Ordovician of Morocco.
 Palaios 27, 317–325.
- Gaines, R. R., 2014. Burgess Shale-type Preservation and its Distribution in Space and Time.
 Paleontol. Soc. Pap. 20, 123–146.
- 520 Grant, R. A., Halliday, T., 2010. Predicting the unpredictable; evidence of pre-seismic
- 521 anticipatory behaviour in the common toad. J. Zool. 281, 263-271.
- 522 Grant, R. A., Halliday, T., Balderer, W.P., Leuenberger, F., Newcomer, M., Cyr, G., Freund,
- 523 F.T., 2011. Ground Water Chemistry Changes before Major Earthquakes and Possible
 524 Effects on Animals. Int. J. Environ. Res. Public Health 8, 1936–1956.
- 525 Hammarlund, E. U., Gaines, R.R., Prokopenko, M.G., Qi, C., Hou, X.G., Canfield, D.E., 2017.

- 526 Early Cambrian oxygen minimum zone-like conditions at Chengjiang. Earth Planet.
 527 Sci. Lett. 475, 160–168.
- Hancy, A. D., Antcliffe, J. B., 2020. Anoxia can increase the rate of decay for cnidarian
 tissue: Using *Actinia equina* to understand the early fossil record. Geobiology 18(2),
 167-184.
- Hou, X., Aldridge, R., Aldridge, R.J., Bergstrom, J., Siveter, D.J., Siveter, D., Feng, X.H.,
- 532 The Cambrian fossils of Chengjiang, China: the flowering of early animal life.533 (Blackwell, 2004).
- Huilin, L., Shixue, H., Liangzhong, C., 2010. New Early Cambrian Chordates from Haikou,
 Kunming. Acta Geol. Sin. English Ed. 75, 345–348.
- 536 Kirschvink, J. L., 2000. Earthquake Prediction by Animals: Evolution and Sensory
- 537 Perception. Bulletin of the Seismological Society of America 90, 312-323.
- 538 Klug, C., Kröger, B., Kiessling, W., Mullins, G. L., Servais, T., Fryda. J., Korn, D., Turner,

539 S., 2010. The Devonian nekton revolution. Lethaia 43, 465–477.

- Langenhof, M. R., Komdeur, J., 2018. Why and how the early-life environment affects
- 541 development of coping behaviours. Behav. Ecol. Sociobiol. 72, 1–32.
- 542 Lefebvre, B., Allaire, N., Guensburg, T.E., Hunter, A.W., Kouraïss, K., Martin, E.L., Nardin,
- 543 E., Noailles, F., Pittet, B., Sumrall, C.D., Zamora, S., 2016, Palaeoecological aspects
- of the diversification of echinoderms in the Lower Ordovician of central Anti-Atlas,

545 Morocco. Palaeogeogr. Palaeoclimatol. Palaeoecol. 460, 97–121.

- 546 Lefebvre, B., Guensburg, T.E., Martin, E.L., Mooi, R., Nardin, E., Nohejlová, M., Saleh, F.,
- 547 Kouraïss, K., El Hariri, K. and David, B., 2019. Exceptionally preserved soft parts in
- 548 fossils from the Lower Ordovician of Morocco clarify stylophoran affinities within
- 549 basal deuterostomes. Geobios 52, 27-36.
- 550 Lerosey-Aubril, R., Pates, S., 2018. New suspension-feeding radiodont suggests evolution of

551 microplanktivory in Cambrian macronekton. Nat. Commun. 9, 1-9. 552 MacGabhann, B. A., Schiffbauer, J.D., Hagadorn, J.W., Van Roy, P., Lynch, E.P., Morrison, 553 L. and Murray, J., 2019. Resolution of the earliest metazoan record: Differential 554 taphonomy of Ediacaran and Paleozoic fossil molds and casts. Palaeogeogr. Palaeoclimatol. Palaeoecol. 513, 146-165. 555 556 Mángano, M. G., Hawkes, C. D., Caron, J.-B., 2019. Trace fossils associated with Burgess 557 Shale non-biomineralized carapaces: bringing taphonomic and ecological controls into 558 focus. Royal Society Open Science 6(1), 172074. 559 Martin, E. L. O., Pittet, B., Gutiérrez-Marco, J.C., Vannier, J., El Hariri, K., Lerosey-Aubril, 560 R., Masrour, M., Nowak, H., Servais, T., Vandenbroucke, T.R., Van Roy, P., Vaucher. 561 R., Lefebvre, B., 2016. The Lower Ordovician Fezouata Konservat-Lagerstätte from 562 Morocco: age, environment and evolutionary perspectives. Gondwana Research, 34, 563 pp.274-283.2016. The Lower Ordovician Fezouata Konservat-Lagerstätte from 564 Morocco: Age, environment and evolutionary perspectives. Gondwana Res. 34, 274-565 283. 566 McMahon, S., Anderson, R. P., Saupe, E. E., Briggs, D. E. G., 2016. Experimental evidence 567 that clay inhibits bacterial decomposers: Implications for preservation of organic 568 fossils. Geology 44, 867–870. 569 Nanglu, K., Caron, J., Gaines, R., 2020. The Burgess Shale paleocommunity with new 570 insights from Marble Canyon, British Columbia. Paleobiology 46, 58-81. 571 O'Brien, L. J., Caron, J. B., 2015. Paleocommunity analysis of the Burgess Shale Tulip Beds, 572 Mount Stephen, British Columbia: Comparison with the Walcott Quarry and 573 implications for community variation in the Burgess Shale. Paleobiology 42, 27–53. 574 Ou, Q., Xiao, S., Han, J., Sun, G., Zhang, F., Zhang, Z., Shu, D., 2015. A vanished history of 575 skeletonization in Cambrian comb jellies. Sci. Adv. 1, e1500092.

576	Petralia, R. S., Mattson, M. P., Yao, P. J., 2014. Aging and longevity in the simplest animals
577	and the quest for immortality. Aeging Res. Rev. 16, 66–82.
578	Piper, D. J. W., 1972. Sediments of the Middle Cambrian Burgess Shale, Canada. Lethaia 5,
579	169–175.
580	Qi, C., Gabbott, S.E., Ma, X., Xie, L., Deng, W., Jin, C., Hou, X.G., 2018. Influence of redox
581	conditions on animal distribution and soft-bodied fossil preservation of the Lower
582	Cambrian Chengjiang Biota. Palaeogeogr. Palaeoclimatol. Palaeoecol. 507, 180–187.
583	Saleh, F., Candela, Y., Harper, D.A., Polechová, M., Lefebvre, B. and Pittet, B., 2018. Storm-
584	induced community dynamics in the Fezouata Biota (Lower Ordovician, Morocco).
585	Palaios 33, 535–541.
586	Saleh, F., Pittet, B., Perrillat, J., Lefebvre, B., 2019. Orbital control on exceptional fossil
587	preservation. Geology 47, 1–5.
588	Saleh, F., Pittet, B., Sansjofre, P., Guériau, P., Lalonde, S., Perrillat, J.P., Vidal, M., Lucas,
589	V., El Hariri, K., Kouraiss, K., Lefebvre, B., 2020a. Taphonomic pathway of
590	exceptionally preserved fossils in the Lower Ordovician of Morocco. Geobios 60, 99-
591	115.
592	Saleh, F., Antcliffe, J.B., Lefebvre, B., Pittet, B., Laibl, L., Peris, F.P., Lustri, L., Gueriau, P.,
593	Daley, A.C., 2020b. Taphonomic bias in exceptionally preserved biotas. Earth Planet.
594	Sci. Lett. 529, 115873.
595	Saleh, F., Daley, A. C., Lefebvre, B., Pittet, B., Perrillat, J. P., 2020c. Biogenic iron preserves
596	structures during fossilization: A hypothesis. BioEssays 42, 1900243.
597	Saleh, F., Vaucher, R., Antcliffe, J.B., Daley, A.C., El Hariri, K., Kouraiss, K., Lefebvre, B.,
598	Martin, E.L., Perrillat, J.P., Sansjofre, P., Vidal, M., 2021a. Insights into soft-part
599	preservation from the Early Ordovician Fezouata Biota. Earth-Science Reviews 213,
600	103464.

- 601 Saleh, F., Vidal, M., Laibl, L., Sansjofre, P., Guériau, P., Peris, F.P., Lustri, L., Lucas, V.,
- Lefebvre, B., Pittet, B., El Hariri, K., Daley, A. C., 2021b. Large trilobites in a stressfree Early Ordovician environment. Geol. Mag. 158(2), 261-270.
- Shu, D. G., Conway Morris, S., Zhang, X. L., 1996. A *Pikaia*-like chordate from the lower
 Cambrian of China. Nature 384, 157–158.
- 606 Shu, D. G., Luo, H.L., Morris, S.C., Zhang, X.L., Hu, S.X., Chen, L., Han, J.I.A.N., Zhu, M.,
- 607 Li, Y., Chen, L.Z., 1999. Lower Cambrian vertebrates from south China. Nature 402,
 608 42–46.
- Taylor, A. M., Goldring, R., 1993. Description and analysis of bioturbation and ichnofabric. J.
 Geol. Soc. London. 150, 141–148.
- 611 Van Roy, P., Orr, P.J., Botting, J.P., Muir, L.A., Vinther, J., Lefebvre, B., El Hariri, K.,
- Briggs, D.E.G., 2010. Ordovician faunas of Burgess Shale type. Nature 465, 215–218.
- Van Roy, P., Briggs, D. E. G., 2011. A giant Ordovician anomalocaridid. Nature 473, 510–
 513.
- Van Roy, P., Briggs, D. E. G., Gaines, R. R., 2015a. The Fezouata fossils of Morocco; an
 extraordinary record of marine life in the Early Ordovician. J. Geol. Soc. London. 172,
- 617 541–549.
- Van Roy, P., Daley, A. C., Briggs, D. E. G., 2015b. Anomalocaridid trunk limb homology
 revealed by a giant filter-feeder with paired flaps. Nature 522, 77–80.
- 620 Vaucher, R., Martin, E. L. O., Hormière, H. Pittet, B., 2016. A genetic link between
- 621 Konzentrat- and Konservat-Lagerstätten in the Fezouata Shale (Lower Ordovician,
- 622 Morocco). Palaeogeogr. Palaeoclimatol. Palaeoecol. 460, 24–34.
- 623 Vaucher, R., Pittet, B., Hormière, H., Martin, E. L. O., Lefebvre, B., 2017. A wave-
- dominated, tide-modulated model for the Lower Ordovician of the Anti-Atlas,
- 625 Morocco. Sedimentology 64, 777–807.

626	Vinther, J., Stein, M., Longrich, N. R., Harper, D. A. T., 2014. A suspension-feeding
627	anomalocarid from the Early Cambrian. Nature 507, 496–499.
628	Whalen, C. D., Briggs, D. E. G., 2018. The Palaeozoic colonization of the water column and
629	the rise of global nekton. Proc. R. Soc. B Biol. Sci. 285, 20180883.
630	Whitaker, A. F., Kimmig, J., 2020. Anthropologically introduced biases in natural history
631	collections, with a case study on the invertebrate paleontology collections from the
632	middle Cambrian Spence Shale Lagerstätte. Palaeontologia Electronica 23(3), a58.
633	Zhao, Y., Vinther, J., Parry, L.A., Wei, F., Green, E., Pisani, D., Hou, X., Edgecombe, G.D.,
634	Cong, P., 2019. Cambrian sessile, suspension feeding stem-group ctenophores and

635 evolution of the comb jelly body plan. Curr. Biol. 29, 1112–1125.