West Chester University

Digital Commons @ West Chester University

Mathematics Faculty Publications

Mathematics

5-9-2021

Outcomes Following Discectomy for Far Lateral Disc Herniation Are Not Predicted by Obstructive Sleep Apnea

John Connolly

Austin J. Borja

Svetlana Kvint

Donald K. E. Detchou

Gregory Glauser

See next page for additional authors

Follow this and additional works at: https://digitalcommons.wcupa.edu/math_facpub

Part of the Neurosurgery Commons

Authors

John Connolly, Austin J. Borja, Svetlana Kvint, Donald K. E. Detchou, Gregory Glauser, Krista Strouz, Scott D. McClintock, Paul J. Marcotte, and Neil R. Malhotra

Outcomes Following Discectomy for Far Lateral Disc Herniation Are Not Predicted by Obstructive Sleep Apnea

John Connolly 1 , Austin J. Borja 1 , Svetlana Kvint 1 , Donald K. E. Detchou 1 , Gregory Glauser 1 , Krista Strouz 2 , 3 , Scott D. McClintock 3 , Paul J. Marcotte 1 , Neil R. Malhotra 1

1. Department of Neurosurgery, University of Pennsylvania Perelman School of Medicine, Philadelphia, USA 2. McKenna EpiLog Fellowship in Population Health, University of Pennsylvania, Philadelphia, USA 3. Department of Mathematics, West Chester University, West Chester, USA

Corresponding author: Neil R. Malhotra, nrm@uphs.upenn.edu

Abstract

Introduction

Previous studies have demonstrated that obstructive sleep apnea (OSA) is associated with adverse postoperative outcomes, but few studies have examined OSA in a purely spine surgery population. This study investigates the association of the STOP-Bang questionnaire, a screening tool for undiagnosed OSA, with adverse events following discectomy for far lateral disc herniation (FLDH).

Methods

All adult patients (n = 144) who underwent FLDH surgery at a single, multihospital, academic medical center (2013-2020) were retrospectively enrolled. Univariate logistic regression was performed to evaluate the relationship between risk of OSA (low- or high-risk) according to STOP-Bang score and postsurgical outcomes, including unplanned hospital readmissions, ED visits, and reoperations.

Results

Ninety-two patients underwent open FLDH surgery, while 52 underwent endoscopic procedures. High risk of OSA according to STOP-Bang score did not predict risk of readmission, ED visit, outpatient office visit, or reoperation of any kind within either 30 days or 30-90 days of surgery. High risk of OSA also did not predict risk of reoperation of any kind or repeat neurosurgical intervention within 30 days or 90 days of the index admission (either during the same admission or after discharge).

Conclusion

The STOP-Bang questionnaire is not a reliable tool for predicting post-operative morbidity and mortality for FLDH patients undergoing discectomy. Additional studies are needed to assess the impact of OSA on morbidity and mortality in other spine surgery populations.

Categories: Neurosurgery, Quality Improvement Keywords: outcomes, hospital readmissions, far lateral disc herniation, discectomy, stop-bang

Introduction

Complications following surgery are a significant driver of patient dissatisfaction and healthcare costs [1, 2]. This is especially pertinent to spine surgeries, due to the increasing case volume and the risk for costly, and potentially avoidable, adverse outcomes [3, 4]. In an effort to incentivize health systems and providers to prevent postoperative complications, the Centers for Medicare & Medicaid Services (CMS) and commercial payers have implemented incentive-based payment systems, where reimbursements are at least partially based on quality metrics such as readmission [5, 6]. These payment systems include CMS's Bundled Payments for Care Improvement (BPCI) program, which reimburses health systems a fixed, risk-adjusted payment for care associated with a specific medical episode or procedure [7]. Such quality-based payment modalities lead to equivalent or decreased healthcare costs, while maintaining or improving quality metrics, relative to fee-for-service payment modalities [8, 9]. In spine surgery, hospitals participating in the BPCI Advanced program had lower readmission rates following cervical spine surgery, lumbar fusion, and lumbar discectomy [10].

As public and private payers alike transition to quality-based payment systems for spine surgery, it is crucial for providers to identify patients at an elevated risk for potentially experiencing postoperative complications. Numerous factors have been associated with complications following spine surgery, including patient age, operative duration, and medical comorbidities [11-13]. However, there remains a need for validated tools to predict adverse postoperative events.

Review began 03/18/2021 Review ended 05/01/2021 Published 05/09/2021

© Copyright 2021

Connolly et al. This is an open access article distributed under the terms of the Creative Commons Attribution License CC-BY 4.0., which permits unrestricted use, distribution, and reproduction in any medium, provided the original author and source are credited.

How to cite this article

Connolly J, Borja A J, Kvint S, et al. (May 09, 2021) Outcomes Following Discectomy for Far Lateral Disc Herniation Are Not Predicted by Obstructive Sleep Apnea. Cureus 13(5): e14921. DOI 10.7759/cureus.14921

One potential screening tool is the STOP-Bang questionnaire, which is amongst the most accepted methods to estimate a patient's risk of undiagnosed obstructive sleep apnea (OSA) [14-17]. This survey may be easily and routinely administered in the preoperative clinic setting and quickly accessed from any electronic health record (EHR) system. OSA is associated with adverse postoperative events, particularly pulmonary and cardiac complications, across many surgical disciplines [14-16]. Notably, over 80% of sleep apnea cases are undiagnosed, indicating that the STOP-Bang questionnaire may be an important tool for risk stratifying patients not previously known to have OSA [18]. The STOP-Bang questionnaire has been validated to project post-surgical complications among patients undergoing craniotomy for supratentorial brain tumors [19, 20]. However, there exists no research that assesses the predictive value of this tool on postoperative outcomes in purely spine surgery populations.

In the present study, we assess how the binary risk of OSA, assessed by the STOP-Bang questionnaire score, affects postoperative outcomes following surgery for far lateral disc herniation (FLDH). Compared to other forms of disc herniation, FLDH responds less readily to conservative management. Additionally, far lateral lumbar discectomy is technically difficult due to the difficulty in accessing the interpedicular compartment without damaging the nerve root or inducing dural tear [21, 22]. Moreover, FLDH is amenable to both open and minimally invasive, endoscopic surgical approaches [23]. Therefore, risk stratification among this population of spine surgery patients may be particularly useful for perioperative planning.

Materials And Methods

Sample selection

The present study retrospectively enrolled consecutive adult patients (n = 144) who underwent far lateral lumbar discectomy FLDH repair at a single, multi-hospital, 1659-bed, university health system from 2013 to 2020. Data were acquired from open FLDH surgeries (n = 92) from July 1, 2013 to April 30, 2020, and from endoscopic operations (n = 52) from June 1, 2017 to April 30, 2020 (endoscopic procedures were not performed at this institution before June 2017). All patients completed the STOP-Bang questionnaire preoperatively. The Institutional Review Board considered this study to be of minimal risk to patients and granted a waiver of informed consent. Patient information and procedural variables were captured using the EpiLog tool, a non-proprietary data acquisition software created by the senior author of the present study and layering into the institution's existing EHR system [24].

Data acquisition

Using the acquired patient data, STOP-Bang score was determined for each patient (Table 1). Additional information - including gender, race, insurance type, operating time (from initial surgical incision to the completion of multilayer wound closure), and body mass index (BMI) - was utilized to control for confounding variables during univariate logistic regression. Adverse postoperative events were recorded, including unplanned readmissions, emergency department (ED) visits, neurosurgery outpatient office visits, and reoperations of any kind during the 30-day (30D) and 30-90-day (30-90D) post-surgical windows. Additionally, reoperations of any kind and repeat neurosurgical operations were determined within 30D and 90-days (90D) of the index admission (either during the index admission or post-discharge).

		Question
Patient Characteristic	Snore	Do you snore loudly?
	Tiredness	Do you often feel tired during the daytime?
	Observed apnea	Has anyone seen you stop breathing during your sleep?
	Pressure	Do you have or are you being treated for high blood pressure?
	BMI	ls your BMI > 35 kg/m ²
	Age	Are you older than 50 years?
	Neck	Is your neck size large? (>43 cm for men, 41 cm for women)
	Gender	Are you male?

TABLE 1: STOP-Bang Score Questionnaire

Components of the STOP-Bang questionnaire. Higher STOP-Bang score predicts greater risk of undiagnosed obstructive sleep apnea (OSA). Scores range from 0 to 8, with scores 2 and below representing low-risk, and scores 3 and above representing high-risk.

Statistical analysis

Categorical variables are presented as frequencies (percent), and continuous variables are reported as means with standard deviations. Univariate regression was used to assess the predictive value of STOP-Bang score, evaluated on a binary scale (STOP-Bang score ≤ 2 corresponded to low-risk of OSA; ≥ 3 corresponded to high-risk of OSA), for adverse outcomes. A significant result was defined as p < 0.05. All endpoint analysis was executed via SAS Version 9.4 (SAS Institute Inc., Cary, NC).

Results

Patient characteristics

In all patients who underwent FLDH surgery (n = 144), mean age was 61.72 ± 11.55 years, and mean STOP-Bang score was 2.54 ± 1.50 (Table 2). Sixty-nine (47.9%) patients were female, and 126 patients (87.5%) were non-Hispanic white. Mean American Society of Anesthesiologists (ASA) Grade was 2.30 ± 0.52 , and mean BMI was 28.49 ± 4.83 kg/m². In the open FLDH surgery subgroup (n = 92), mean age was 60.24 ± 11.36 years, and mean STOP-Bang score was 2.16 ± 1.35 . Forty-one (44.6%) patients were female, and 81 patients (88.0%) were non-Hispanic white. Mean ASA Grade was 2.25 ± 0.48 , and mean BMI was 28.37 ± 4.89 kg/m². In the endoscopic FLDH repair subgroup (n = 52), mean age was 64.35 ± 11.42 years, and mean STOP-Bang score was 3.21 ± 1.75 . Twenty-eight (53.9%) patients were female, and 45 patients (86.5%) were non-Hispanic white. Mean ASA Grade was 2.38 ± 0.57 , and mean BMI was 28.71 ± 4.70 kg/m².

		All FLDH, n = 144	Open FLDH, n = 92	Endoscopic FLDH, n = 52
	STOP-Bang score, mean (sd)	2.54 (1.50)	2.16 (1.35)	3.21 (1.75)
Patient Characteristic	Age, mean (sd)	61.72 (11.55)	60.24 (11.36)	64.35 (11.42)
	Gender, n (%)			
	Male	75 (52.08)	51 (55.43)	24 (46.15)
	Female	69 (47.92)	41 (44.57)	28 (53.85)
	Race, n (%)			
	White	126 (87.50)	81 (88.04)	45 (86.52)
	Non-White	18 (12.50)	11 (11.96)	7 (13.46)
	Household income (\$), mean (sd)	78,283 (26,996)	78,807 (27,784)	77,356 (25,515)
	Insurance Type, n (%)			
	Commercial	24 (16.67)	16 (17.39)	8 (15.38)
	Government	59 (40.97)	34 (36.96)	26 (0.00)
	Managed Care	59 (40.97)	41 (44.57)	18 (34.62)
	Worker's Compensation	1 (0.69)	1 (1.09)	0 (0)
	BMI (kg/m ²), mean (sd)	28.49 (4.83)	28.37 (4.89)	28.71 (4.70)
	ASA Grade, mean (sd)	2.30 (0.52)	2.25 (0.48)	2.38 (0.57)
	Operating time (min), mean (sd)	63.79 (41.04)	83.49 (39.94)	35.37 (13.48)

TABLE 2: Patient Characteristics

Overview of characteristics for patients who underwent far lateral lumbar discectomy.

FLDH surgery outcomes

High risk of OSA according to STOP-Bang score did not predict risk of readmission or ED visit following FLDH surgery in either the 30D or 30-90D post-surgery windows (Table 3, Figure 1). STOP-Bang score did not predict neurosurgery outpatient office visit rates 30D after surgery. STOP-Bang score did not predict risk of reoperation of any kind in either the 30D or 30-90D post-surgery windows. STOP-Bang score also did not predict risk of reoperation of any kind or risk of repeat neurosurgical intervention 30D or 90D following the

index admission (either during the same admission or after discharge).

				Endoscopic FLDH, n =
		All FLDH, n = 144	Open FLDH, n = 92	52
		n = 5 (3.47%)	n = 4 (4.45%)	n = 1 (1.92%)
	30D Readmission	OR 1.787	OR 2.123	OR 1.657
		95% CI 0.337 - 9.477	95% CI 0.34 - 13.248	95% CI 0.059 - 46.239
		p = 0.50	p = 0.42	p = 0.77
	30-90D Readmission	n = 3 (2.08%)	n = 2 (2.17%)	n = 1 (1.92%)
		OR 2.12	OR 2.085	OR 1.657
		95% CI 0.269 - 16.72	95% CI 0.202 - 21.508	95% CI 0.059 - 46.239
		p = 0.48	p = 0.54	p = 0.77
		n = 6 (4.17%)	n = 3 (3.26%)	n = 3 (5.77%)
		OR 0.68	OR 0.279	OR 1.062
	30D ED Visits	95% CI 0.138 – 3.345	95% CI 0.013 - 5.834	95% CI 0.09 – 12.58
		p = 0.64	p = 0.41	p = 0.96
		n = 3 (2.08%)	n = 2 (2.17%)	n = 1 (1.92%)
		OR 0.172	OR 0.397	OR 0.169
Post-Surgery Outcomes	30-90D ED Visits	95% CI 0.009 - 3.462	95% CI 0.018 - 8.928	95% CI 0.006 - 4.631
		p = 0.25	p = 0.56	p = 0.29
		n = 55 (38.19%)	42 (45.65%)	n = 13 (25.00%)
		OR 0.948	OR 1.296	OR 1.26
	30D Office Visits	95% CI 0.482 - 1.867	95% CI 0.541 - 3.107	95% CI 0.328 - 4.847
		p = 0.88	p = 0.56	p = 0.74
		n = 2 (1.39%)	n = 2 (2.17%)	n = 0 (0.00%)
	30D Reoperation	OR 1.252	OR 2.086	N/A
	SOD Reoperation	95% CI 0.125 - 12.527	95% CI 0.202 - 21.508	N/A
		p = 0.85	p = 0.54	N/A
		n = 2 (1.39%)	n = 1 (1.09%)	n = 1 (1.92%)
		OR 1.252	OR 0.672	OR 1.657
	30-90D Reoperation	95% CI 0.125 - 12.527	95% CI 0.025 - 17.798	95% CI 0.059 – 46.239
		p = 0.85	p = 0.81	p = 0.77
		n = 2 (1.39%)	n = 1 (1.09%)	n = 1 (1.92%)
	30D Reoperation	OR 6.44	OR 6.356	OR 1.657
		95% CI 0.298 – 139.316	95% CI 0.243 – 166.145	95% Cl 0.059 – 46.239
		p = 0.24	p = 0.27	p = 0.77
		n = 7 (4.86%)	n = 3 (3.26%)	n = 4 (7.69%)
	90D Reoperation	OR 2.903	OR 1.231	OR >999
		95% CI 0.62 - 13.578	95% CI 0.151 – 10.041	95% CI <0.001 - >999
		p = 0.18	p = 0.85	p = 0.96

Cureus

Post-Admission Outcomes	30D Neurosurgical Reoperation	n = 1 (0.69%)	n = 1 (1.09)	n = 0 (0.00%)
		OR 3.803	OR 6.356	N/A
		95% CI 0.149 – 96.987	95% CI 0.243 – 166.145	N/A
		p = 0.42	p = 0.27	N/A
	90D Neurosurgical Reoperation	n = 1 (0.69%)	n = 1 (1.09%)	n = 0 (0.00%)
		OR 3.803	OR 6.356	N/A
		95% CI 0.149 – 96.987	95% CI 0.243 – 166.145	N/A
		p = 0.42	p = 0.27	N/A

TABLE 3: Patient Outcomes and Complications

Logistic regression to examine the impact of obstructive sleep apnea (OSA) risk as assessed by STOP-Bang score on postsurgical outcomes. Bolded values denote statistical significance (p < 0.05). OR = Odds ratio; CI = Confidence interval.

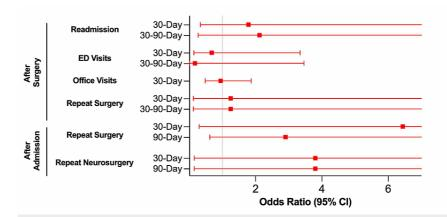


FIGURE 1: OSA and STOP-Bang - Overall FLDH Outcome Prediction

Odds ratios and 95% confidence intervals for patients undergoing any FLDH surgery (significance set at p = 0.05). OR > 1.0 correlates with higher risk of outcome for patients with higher risk for OSA; OR < 1.0 correlates with lower risk of outcome for patients with higher risk for OSA.

OSA: Obstructive sleep apnea; FLDH: Far lateral disc herniation.

Open FLDH surgery outcomes

STOP-Bang score did not predict risk of readmission or ED visit following open FLDH surgery in either the 30D or 30-90D post-surgery windows (Table 3, Figure 2). STOP-Bang score did not predict neurosurgery outpatient office visit rates 30D after surgery. STOP-Bang score did not predict risk of reoperation of any kind in either the 30D or 30-90D post-surgery windows. STOP-Bang Score also did not predict risk of reoperation of any kind or risk of repeat neurosurgical intervention 30D or 90D following the index admission (either during the same admission or after discharge).

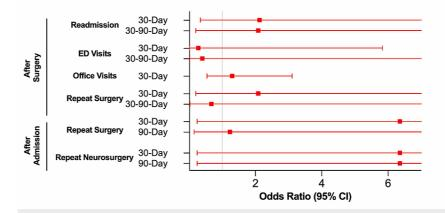


FIGURE 2: OSA and STOP-Bang - Open FLDH Outcome Prediction

Odds ratios and 95% confidence intervals for patients undergoing open FLDH surgery (significance set at p = 0.05). OR > 1.0 correlates with higher risk of outcome for patients with higher risk for OSA; OR < 1.0 correlates with lower risk of outcome for patients with higher risk for OSA.

FLDH: Far lateral disc herniation; OSA: Obstructive sleep apnea.

Endoscopic FLDH surgery outcomes

STOP-Bang score did not predict risk of readmission or ED visit following endoscopic FLDH surgery in either the 30D or 30-90D post-surgery windows (Table 3, Figure 3). High risk of OSA did not predict neurosurgery outpatient office visit rates 30D after surgery. STOP-Bang score did not predict risk of reoperation of any kind in either the 30D or 30-90D post-surgery windows. STOP-Bang score also did not predict risk of reoperation of any kind or risk of repeat neurosurgical intervention 30D or 90D following the index admission (either during the same admission or after discharge).

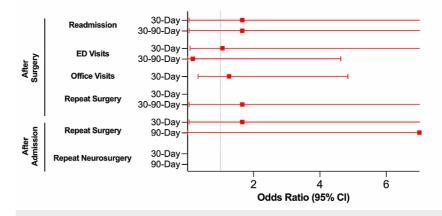


FIGURE 3: OSA and STOP-Bang - Endoscopic FLDH Outcome Prediction

Odds ratios and 95% confidence intervals for patients undergoing endoscopic FLDH surgery (significance set at p = 0.05). OR > 1.0 correlates with higher risk of outcome for patients with higher risk for OSA; OR < 1.0 correlates with lower risk of outcome for patients with higher risk for OSA.

OSA: Obstructive sleep apnea; FLDH: Far lateral disc herniation.

Discussion

The present analysis employed univariate logistic regression to compare binary risk of OSA to rates of adverse postoperative outcomes. Assessed on a binary scale, risk of OSA as determined by the STOP-Bang questionnaire is not associated with postoperative outcomes, including readmissions, ED visits, and reoperations, following discectomy for FLDH. These findings suggest that use of the STOP-Bang questionnaire for risk stratification may not be justified for patients undergoing FLDH surgery. Although previous studies have validated the STOP-Bang questionnaire as a tool for predicting untoward postoperative outcomes in neurosurgical populations, here we found no evidence that suggests that higher STOP-Bang scores were correlated with unfavorable patient outcomes.

Healthcare payment reform has crystallized the importance of preventing postoperative complications. No longer do complications only affect patients - they also hold negative financial consequences for health systems, who may see reimbursement rates decline under quality-based payment modalities should they fail to prevent complications [7]. Risk stratification ought to synthesize demographic variables, procedural variables, and medical comorbidities in order to provide individualized postoperative care optimized to prevent unfavorable complications. In the case of spine surgeries, providers may wish to consider patient age, insurance status, surgical history, length of surgery, and comorbidities in planning postoperative care [25].

Risk-stratifying patients, and identifying patients at elevated risk of suffering complications, holds promise as a method for focusing care efforts on high-risk patients. Surgeons and affiliated care teams may wish to engage high-risk patients in programs aimed at preventing readmissions and reoperations [25-27]. These programs may include at-home nursing care following surgery, or at-home social work visits [28]. Moreover, risk stratifying patients may allow providers to allocate postoperative care resources more efficiently between low-risk and high-risk patients. In doing so, health systems may reduce health system costs (through abrogation of excess care to low-risk patients) while increasing quality performance (through decreased complication rates of high-risk patients), thereby benefiting both patient and health system financial wellbeing. This is particularly important for surgeries as serious and technically complex as far lateral discectomy, which is associated with higher risk of adverse events [21].

In spine surgery, anesthesia risk factors such as OSA inform surgical approach and peri- and intraoperative anesthesia technique [29, 30]. That is, patients with a higher risk of OSA may represent riskier candidates for open repairs and general anesthesia. However, while the STOP-Bang score has proven to be a useful tool for care quality improvement efforts in other neurosurgical populations, the results herein suggest it may not be applicable to FLDH repair, a relatively short procedure. In contrast, OSA may play a more significant role in more extensive operations with longer recovery periods, such as multi-level spinal fusion.

In this study, we preliminarily demonstrate that binary STOP-Bang score is not useful in predicting outcomes of FLDH repair. Based on this result, providers may eschew binary STOP-Bang score as a metric for risk stratification, and allocation of postoperative care resources, for patients undergoing procedures for FLDH. However, as the STOP-Bang questionnaire is validated for use in other neurosurgical populations, as well as other surgical populations, further research is required into the association between OSA and outcomes following spine procedures.

Conclusions

OSA has been associated with adverse peri- and postoperative outcomes across multiple surgical specialties, including neurosurgery. Metrics that predict OSA, such as the STOP-Bang questionnaire, are enticing tools that allow surgeons to risk-stratify patients. In the present study, high risk for OSA as determined by the STOP-Bang score was not associated with adverse postoperative outcomes or increased health system utilization for FLDH patients undergoing discectomy. Further research into the association of undiagnosed OSA, as predicted by the STOP-Bang score, with morbidity and mortality in spine surgery populations is warranted.

Additional Information

Disclosures

Human subjects: Consent was obtained or waived by all participants in this study. IRB at the University of Pennsylvania issued approval 844380. This study was approved by the IRB at the University of Pennsylvania. IRB number for this study is: 844380. A waiver of informed consent was granted by the University of Pennsylvania IRB as this study was considered to be minimal risk to patients. All ethical guidelines and rules were followed to protect patient privacy. Animal subjects: All authors have confirmed that this study did not involve animal subjects or tissue. Conflicts of interest: In compliance with the ICMJE uniform disclosure form, all authors declare the following: Payment/services info: All authors have declared that no financial support was received from any organization for the submitted work. Financial relationships: All authors have declared that they have no financial relationships at present or within the previous three years with any organizations that might have an interest in the submitted work. Other relationships: NRM received support from the Kevin and Bernadette McKenna Family Research Fund.

Acknowledgements

The EpiLog Project

References

- 1. Boulding W, Glickman SW, Manary MP, Schulman KA, Staelin R: Relationship between patient satisfaction with inpatient care and hospital readmission within 30 days. Am J Manag Care. 2011, 17:41-48.
- Jencks SF, Williams MV, Coleman EA: Rehospitalizations among patients in the Medicare fee-for-service program. N Engl J Med. 2009, 360:1418-1428. 10.1056/NEJMsa0803563

- Akins PT, Harris J, Alvarez JL, Chen Y, Paxton EW, Bernbeck J, Guppy KH: Risk factors associated with 30day readmissions after instrumented spine surgery in 14,939 patients: 30-day readmissions after instrumented spine surgery. Spine (Phila Pa 1976). 2015, 40:1022-1032. 10.1097/BRS.000000000000916
- Torio CM, Moore BJ: National inpatient hospital costs: the most expensive conditions by payer, 2013: statistical brief #204. In: Healthcare Cost and Utilization Project (HCUP) Statistical Briefs. Agency for Healthcare Research and Quality (US), Rockville; 2006.
- Kocher RP, Adashi EY: Hospital readmissions and the Affordable Care Act: paying for coordinated quality care. JAMA. 2011, 306:1794-1795. 10.1001/jama.2011.1561
- Lawson EH, Hall BL, Louie R, et al.: Association between occurrence of a postoperative complication and readmission: implications for quality improvement and cost savings. Ann Surg. 2013, 258:10-18. 10.1097/SLA.0b013e31828e3ac3
- 7. Bundled payments for care improvement (BPCI) initiative: general information . (2020). Accessed: March 2021: https://innovation.cms.gov/innovation-models/bundled-payments.
- Navathe AS, Emanuel EJ, Venkataramani AS, et al.: Spending and quality after three years of Medicare's voluntary bundled payment for joint replacement surgery. Health Aff (Millwood). 2020, 39:58-66. 10.1377/hlthaff.2019.00466
- Navathe AS, Troxel AB, Liao JM, Nan N, Zhu J, Zhong W, Emanuel EJ: Cost of joint replacement using bundled payment models. JAMA Intern Med. 2017, 177:214-222. 10.1001/jamainternmed.2016.8263
- Glass N, Bell A, Pugely AJ: 100. Participation in bundled payments in spine surgery was associated with lower readmission rates: the one-year BPCI-Advanced experience. Spine J. 2020, 20:S50. 10.1016/j.spinee.2020.05.206
- 11. Bernatz JT, Anderson PA: Thirty-day readmission rates in spine surgery: systematic review and metaanalysis. Neurosurg Focus. 2015, 39:E7. 10.3171/2015.7.FOCUS1534
- Cho PG, Kim TH, Lee H, Ji GY, Park SH, Shin DA: Incidence, reasons, and risk factors for 30-day readmission after lumbar spine surgery for degenerative spinal disease. Sci Rep. 2020, 10:12672. 10.1038/s41598-020-69732-2
- Park P, Nerenz DR, Aleem IS, et al.: Risk factors associated with 90-day readmissions after degenerative lumbar fusion: an examination of the Michigan Spine Surgery Improvement Collaborative (MSSIC) Registry. Neurosurgery. 2019, 85:402-408. 10.1093/neuros/nyy358
- Chudeau N, Raveau T, Carlier L, et al.: The STOP-BANG questionnaire and the risk of perioperative respiratory complications in urgent surgery patients: a prospective, observational study. Anaesth Crit Care Pain Med. 2016, 35:347-353. 10.1016/j.accpm.2016.01.006
- Seet E, Chua M, Liaw CM: High STOP-BANG questionnaire scores predict intraoperative and early postoperative adverse events. Singapore Med J. 2015, 56:212-216. 10.11622/smedj.2015034
- Vasu TS, Doghramji K, Cavallazzi R, et al.: Obstructive sleep apnea syndrome and postoperative complications: clinical use of the STOP-BANG questionnaire. Arch Otolaryngol Head Neck Surg. 2010, 136:1020-1024. 10.1001/archoto.2010.1020
- 17. Chung F, Yegneswaran B, Liao P, et al.: STOP questionnaire: a tool to screen patients for obstructive sleep apnea. Anesthesiology. 2008, 108:812-821. 10.1097/ALN.0b013e31816d83e4
- Young T, Evans L, Finn L, Palta M: Estimation of the clinically diagnosed proportion of sleep apnea syndrome in middle-aged men and women. Sleep. 1997, 20:705-706. 10.1093/sleep/20.9.705
- Caplan IF, Glauser G, Goodrich S, et al.: Undiagnosed obstructive sleep apnea as a predictor of 30-day readmission for brain tumor patients. J Neurosurg. 2019, 133:624-629. 10.3171/2019.4.JNS1968
- 20. Caplan IF, Glauser G, Goodrich S, et al.: Undiagnosed obstructive sleep apnea as predictor of 90-day readmission for brain tumor patients. World Neurosurg. 2020, 134:979-984. 10.1016/j.wneu.2019.11.050
- 21. Al-Khawaja DO, Mahasneh T, Li JC: Surgical treatment of far lateral lumbar disc herniation: a safe and simple approach. J Spine Surg. 2016, 2:21-24. 10.21037/jss.2016.01.05
- Rust MS, Olivero WC: Far-lateral disc herniations: the results of conservative management. J Spinal Disord. 1999, 12:138-140.
- Barber SM, Nakhla J, Konakondla S, Fridley JS, Oyelese AA, Gokaslan ZL, Telfeian AE: Outcomes of endoscopic discectomy compared with open microdiscectomy and tubular microdiscectomy for lumbar disc herniations: a meta-analysis. J Neurosurg Spine. 2019, 31:802-815. 10.3171/2019.6.SPINE19532
- 24. Why doctors hate their computers. (2018). Accessed: March 2020:
- https://www.newyorker.com/magazine/2018/11/12/why-doctors-hate-their-computers.
 Sivaganesan A, Zuckerman S, Khan I, et al.: Predictive model for medical and surgical readmissions following elective lumbar spine surgery: a national study of 33,674 patients. Spine (Phila Pa 1976). 2019, 44:588-600. 10.1097/BRS.0000000002883
- Bisognano M, Boutwell A: Improving transitions to reduce readmissions. Front Health Serv Manage. 2009, 25:3-10.
- 27. Hansen LO, Young RS, Hinami K, Leung A, Williams MV: Interventions to reduce 30-day rehospitalization: a systematic review. Ann Intern Med. 2011, 155:520-528. 10.7326/0003-4819-155-8-201110180-00008
- Naylor MD, McCauley KM: The effects of a discharge planning and home follow-up intervention on elders hospitalized with common medical and surgical cardiac conditions. J Cardiovasc Nurs. 1999, 14:44-54. 10.1097/00005082-199910000-00006
- 29. Mergeay M, Verster A, Van Aken D, Vercauteren M: Regional versus general anesthesia for spine surgery. A comprehensive review. Acta Anaesthesiol Belg. 2015, 66:1-9.
- Ren W, Chen Y, Xiang L: Minimally invasive surgical techniques for the therapy of far lateral disc herniation in middle-aged and elderly patients. Comput Assist Surg (Abingdon). 2019, 24:13-19. 10.1080/24699322.2018.1557897