HYBRID TECHNOLOGY-A NEW VISTA IN PIGEONPEA BREEDING

C.V. SAMEER KUMAR, SUHAS P WANI, M.V. NAGESH KUMAR, P. JAGANMOHAN RAO, K. B. SAXENA, ANUPAMA HINGANE, C. SUDHAKAR, S.N.V.C.L. PUSHPAVALLI, K.N. YAMINI, H.B. SHRUTHI, K. RACHIT SAXENA and K. RAJEEV VARSHNEY

International Crops Research Institute for the Semi-Arid Tropics, Hyderabad.

Date of Receipt : 12.12.2016

Date of Acceptance :29.12.2016

1. Introduction

Once designated as an 'orphan crop' to now being crowned as a mainstream 'commercial crop', pigeonpea has evolved over the decades as lifeline for millions of resource poor farmers in the semi-arid tropics, where it is cultivated for both subsistence and commercial purpose.Pigeonpea [*Cajanus cajan* (L.)] is the sixth most important legume crop, grown predominantly in the tropical and sub-tropical regions of Asia, Africa and Latin America. India is considered as the center of origin of pigeonpea (Van der Maesen, 1980) because of its natural genetic variability available in the local germplasm and the presence of its wild relatives in the country.

The global pigeonpea area, production and yield was approximately 6.23 m ha, 4.74 M T and 762.4 Kg ha⁻¹, respectively (FAOSTAT, 2015). The major producers of pigeonpea are India (63.74% of global production), Myanmar (18.98%), Malawi (6.07%), Tanzania (4.42%) and Uganda (1.98%). In India pigeonpea was cultivated on 5.06 M ha with a total production of 3.29 M T and yield of 649.9 Kg ha⁻¹ during 2014 (FAOSTAT, 2015). The

leading states in pigeonpea production are Maharashtra (0.259 M T), Karnataka (0.51 M T), Madhya Pradesh (0.39 M T), Uttar Pradesh (0.259 M T), Gujarat (0.258 M T) and Jharkhand (0.19 M T). These six states account for 84% of the total production in India during 2014-15 (E-Pulse Data Book, 2016).

Pigeonpea is a hardy, widely adapted and drought tolerant crop. It has a range of maturity which helps in its adaption in a wide range of environments and cropping systems. It can be grown either as sole crop or intercrop with urd bean, mung bean, castor, sorghum, soybean, cotton, maize and groundnut. Pigeonpea is mostly consumed as dry split dal. It is an excellent source of protein (20-22%), supplementing energy rich cereal diets in a mainly vegetarian population. The per capita net availability of pulses in India has reduced from 51.1 g day⁻¹ (1971) to 41.9 g day-1 (2013) as against WHO recommendation of 80 g day⁻¹. According to Indian Institute of Pulses Research (IIPR) estimation, India's population is projected around 1.68 billion by 2030 pulse requirement around 32 million tones.

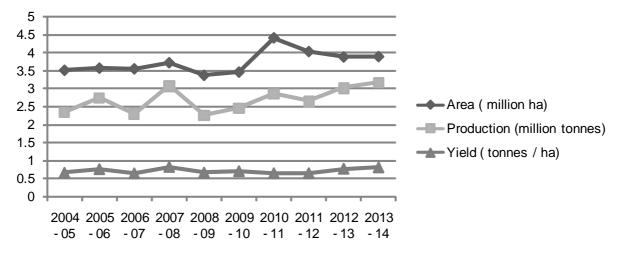


Fig 1. Area, Production and Yield of Pigeonpea over the last decade in India.

(Source: E- Pulse Data Book, IIPR Kanpur, 2016)

SAMEER et al.

The wide difference between production and demand of pulses has resulted in lager imports in recent past (2012-13) reaching a record 4.0 million tons an increase of 500,000 tons over 2011-12 (India's Pulses scenario 2014). Pigeonpea has been in focus in recent times due to the continuous inflation in its price. Stagnant productivity coupled with declining availability has created substantial supply & demand gap forcing heavy import bill on the exchequer and affecting nutritional security of majority of the population for whom pulses are one of the cheapest source of protein. Thus, this review in the backdrop of 'International Year of Pulses' attempts to give a bird's eye view of the advent of hybrid pigeonpea technology, which played a pivotal role to in breaking the yield plateau and achieving the quantum leap in its production.

2. Early Research:

To promote pigeonpea production, genetic improvement of pigeonpea was emphasized by

researchers for more than five decades and a number of cultivars were developed from selection of land races (Singh *et al.*, 2005). However, the progress in the genetic improvement of yield potential was limited and the improved cultivars enhanced the productivity to some extent. Therefore, an alternative breeding approach i.e., hybrid technology, was attempted in pigeonpea to enhance the yield.

2.1 Gene action and Heterosis

In crops where high yielding commercial hybrids have been developed, the breeders have reported that additive and dominance gene actions are predominantly responsible for the expression of hybrid vigour for yield. Very limited research has been done on the genetic aspects of various agronomic traits in pigeonpea. Sharma and Green (1975) concluded that the important agronomic characters are controlled primarily by genes with additive effects. Dominance and non additive effects were also detected for yield, plant height and protein content.

Character(s)	Genetic variance(s)	Reference (s)		
Days to flowering	Additive	Dahiya and Barar, 1977.		
Flower initiation	Additive	Venkateswarlu and Singh, 1982.		
Plant height	Predominantly additive	Singh and Pandey, 1974.		
	High GCA than SCA thus more additive	Sharma <i>et al.,</i> 1973b.		
	Additive	Singh <i>et al.,</i> 1983b.		
	Single recessive (d) gene for dwarf height	Sen <i>et al.,</i> 1966.		
Plant growth	Predominantly additive	Singh and Pandey, 1974.		
Early maturity	Additive Partial dominance, A × D	Dahiya and Satija, 1978.		
		Mohamed <i>et al.,</i> 1985.		
Days tomaturity	Additive Non additive	Sidhu and Sandhu, 1981.		
		Patel <i>et al.,</i> 1987.		
Leaf area	Additive	Sharma and Saxena, 1983.		
Leaf mass	Additive			
Petiole length	Additive			
Petiole mass	Additive			
Fruiting branches	Additive	Singh <i>et al.,</i> 1983b.		
Raceme length	Additive			

Table 1. Estimates of gene effects in pigeonpea for vegetative characters

(Source: Singh and Oswalt, 1992.)

HYBRID TECHNOLOGY

Character(s)	Genetic variance(s)	Reference (s)		
Pods plant ⁻¹	Non-additive (over dominance)	Dahiya and Barar, 1977.		
	Both additive and non-additive	Venkateswarlu and Singh, 1982.		
	Additive	Singh <i>et al.,</i> 1983b.		
100 seed mass	Non- additive (over dominance)	Dahiya and Barar, 1977.		
	Additive	Sidhu and Sandhu 1981.		
	Both additive and non-additive	Venkateswarlu and Singh, 1982.		
	A×A&D×D	Mohamed <i>et al.,</i> 1985.		
Seed yield	Non-additive (over dominance)	Dahiya and Barar, 1977.		
	Predominantly non-additive	Singh and Pandey, 1974.		
	Higher GCA than SCA thus additive	Sharma <i>et al.,</i> 1973b.		
	Non-additive	Dahiya and Satija, 1978.		
	Both additive and non-additive	Venkateswarlu and Singh, 1982.		
Seed size	Additive, partial dominance of small seed	Singh and Pandey, 1974.		
Protein content	Non-additive	Singh and Pandey, 1974.		
	Both additive and non-additive	Sharma <i>et al.,</i> 1972.		
Early maturity	Additive	Dahiya and Satija, 1978.		
	Partial dominance, A&D	Mohamed <i>et al.,</i> 1985.		
Pod width	Additive	Sidhu and Sandhu, 1981.		
Seeds pod ⁻¹	Both additive and non-additive	Venkateswarlu and Singh, 1982.		
	Dominance, $A \times D\& D \times D$	Mohamed et al., 1985.		

Table 2. Estimates of gene effects in pigeonpea for productivity characters

(Source: Singh and Oswalt, 1992).

Heterosis is a natural phenomenon which makes hybrid off spring of genetically diverse individual and display improved physical and functional characteristics relative to their parents (Coors and Pandey 1997; Shull 1948). Heterosis in crops can be perceived in the form of increased growth rate, total biomass, stress resistance, seed yield and population fitness (Kalloo *et al.*, 2006). Heterosis is largely universal and can result in quantum leap in yield by 15-50% depending on crop type. Many major cereal crops as well as commercial varieties of vegetables and flower crops are cultivated using hybrid seeds for increased agricultural performance (Duvick 1999; Birchler *et al.*, 2003).

Heterosis was first utilized in maize (*Zea mays*), followed by other crops (Melchinger and Gumber, 1998). Yield advantage in maize, rice, wheat

and grain sorghum owing to hybrid vigour were around 15% (Duvick 1999), 20-30% (Cheng *et al.*, 2007), 10-25% (Hoisington *et al.*,1999) and 35-40% (Duvick, 1999), respectively in USA and Asian sub-continent. In pigeonpea, significant heterosis was also reported by Kumar and Srivastva (1998), Pandey and Singh (2002), Wankhade *et al.*,(2005), Baskaran and Muthiah (2006), Dheva *et al.*,(2009), Chandirakala*et al.*,(2010), Vaghela *et al.*, (2011), Pandey *et al.*, (2013) and Kumar *et al.*,(2015).

2.2 Mechanism of Natural out-crossing in Pigeonpea

The first report of natural out-crossing in pigeonpea was in 1919 (Howard *et al.*, 1919) wherein, they found 14% out crossing. Studies were conducted to understand the factors responsible for out crossing in this crop and frequent insect visits was the main

cause (Pathak 1970; Williams 1977; Onim 1981; Zeng-Hong *et al.*,2011). These studies revealed that over two dozen insect species were found foraging on pigeonpea flowers, but out crossing was affected only by few. Williams (1977) reported that *Megachile bicolor* and *M. conjuneta* were the major pollinators, while Onim (1981) reported cross pollination in pigeonpea was mainly a function of foraging by *Apis millifera* and *Megachile* species in Kenya. Lately, Zeng- Hong *et al.*, (2011) found that in Yuanmou (China) the insects belonging to *Megachile spp., Xylocopa* and *Apinea* were most frequent visitors to pigeonpea fields and they were very active in collection and transportation of pollen grains from one plant to another, thereby, resulting in cross- fertilization.

Over the period, population of pollinating insect tend to fluctuate across the locations and time of the year resulting in natural out crossing (Saxena *et al.*,1990). Moreover, some external factors are also known to affect the extent of out crossing like speed and direction of wind (Bhatia *et al.*,1981), extended periods of stigma receptivity (Dalvi and Saxena 2009) and floral morphology of geno type (Byth *et al.*,1982).

3. Dawn of heterosis breeding era in pigeonpea

The first pigeonpea variety was developed for wilt resistance by selection in land races (Shaw 1933). Subsequently, more than 100 pureline pigeonpea varieties were released for cultivation over the past seven decades (Singh et al., 2005) resulting in substantial increase in area & production, but productivity showed little increment. This encouraged breeders to move towards heterosis breeding for harnessing the inherent heterotic potential for breaking the yield plateau, as no further horizontal increase in area under pigeonpea was possible. For economically viable hybrid seed production system, hand emasculation and pollination is not commercially feasible. Hence, development of stable male sterile line became imperative for utilization of available natural out crossing in pigeonpea.

4. Male Sterility Systems

Plants that fail to produce functional pollen grains are male sterile and such plants reproduce only when fertile pollen from other plants falls on their stigmatic surface through any mechanical means. The first report of male sterility came in 1763 (Kolreuter, 1763). The male sterility is controlled by specific genetic factors which are generally recessive in nature. Such genes are exposed during inbreeding and their maintenance is affected by fertilization with the pollen that carries corresponding dominant gene(s).

In plant system, the male sterility is generally caused by some specific bio-chemical events that hinder normal biological processes of pollen production. It is also noticed that all the male-sterility systems identified so far in different crops could not be used in hybrid breeding programmes because of non- availability of other complementary genetic systems required for restoring their male fertility. For efficient utilization of male sterility system in heterosis breeding, it is necessary that the expression of both male-sterility and male fertility restoration systems are stable over the years and locations. A perfect male sterility in the female parent in conjunction with natural out-crossing makes the hybrid seed production easy and affordable. For crops where seed is of economic value, either Genetic Male Sterility (GMS) or Cytoplasmic Genetic Male Sterility (CGMS) system can be used.

4.1 Genetic Male Sterility (GMS) System

This system of sterility is the first break through in hybrid seed production of redgram and it arises when male fertility controlling dominant (Fr) nuclear gene mutates to its recessive form under the influence of some natural forces and with subsequent natural selfing of heterozygotes (Frfr) the male sterile genotypes (frfr) appear within the population. Such genotypes if not cross pollinated by fertile pollen are eliminated from its parental population. An elaborate search for male sterility system in pigeonpea was flagged off in 1970's and resulted in the discovery of GMS system. The first report on male sterility in pigeonpea was documented by Deshmukh (1959). Reddy et al., (1977) made an extensive search on CGMS system in 7216 germplasm accessions sown in ICRISAT in 1974, but instead a source of GMS was identified in a field collection from Andhra Pradesh. This GMS line was medium duration (180 days maturity) and susceptible to fusarium wilt and sterility mosaic disease. The male sterility was controlled by single recessive gene 'ms,' which arose spontaneously (Reddy et al., 1978). The male sterile lines derived from ms, source were extensively used in breeding program at ICRISAT and ICAR institutes. The outcome of this effort was release of world's first pigeonpea hybrid ICPH8 in1991 (Saxena *et al.*,1992). It was found superior to national checks UPAS120 and Manak by 30.5% and 34.2%, respectively. hybrids. Correns (1908) reported that cytoplasmic factors could influence occurance of male sterility and the trait would be maternally inherited.

Nagur and Menon (1974) studied several of these sources and recognized four different classes based on fertility/ sterility responses in hybrids. These

Hybrid	Origin	Year	Adaptation zone	Maturity group	Standard heterosis (%)	Year of release
ICPH 8	ICRISAT	1991	Central	Early	35	1991
PPH 4	PAU, Ludhiana	1994	North west	Early	14	1993
CoH 1	TNAU, Coimbatore	1994	South	Early	21	1994
CoH 2	TNAU, Coimbatore	1997	South	Early	35	1997
AKPH 4104	PKV, Akola	1997	Central	Early	64	1997
AKPH 2022	PKV, Akola	1998	Central	Medium	30	1998

Table 3. List of Genetic Male Sterile hybrids of pigeonpea released in India

4.2 Cytoplasmic Genetic Male Sterility (CGMS/ CMS) System

Considering the shortcomings in large scale hybrid seed production in GMS hybrids, the development of cytoplasmic nuclear male sterility became imperative. CGMS is a physiological abnormality, resulting from a disharmonious interaction between the cytoplasmic factors and nuclear genetic factors, leading to the production of were further studied by Reddy (1992) in an effort to classify them and to find minimum differential testers. These were designated as A_1 (CK60; origin-East Africa), A_2 (IS 12662C; origin-Ethiopia), A_3 (IS 1112C; origin-India) and A_4 (M35-1, VZM2 and G1; origin-India).

5 (a). First CMS-based pigeonpea hybrid GTH-1

The first CMS-based pigeonpea hybrid GTH-1 was developed at GAU, SK Nagar and released by

Wild species	CMS System	Remarks
C.sericeus	A1	CMS sensitive to temperature
C. scarabaeoides	A2	Fertility restoration unstable
C. volubilis	A3	Large variation in expression
C.cajanifolius	A4	Stable and used in hybrid program
C.cajan	A5	Uses cultivated pigeonpea cytoplasm
C. lineatus	A6	CMS system very stable
C. platycarpus	A7	A new CMS using tertiary gene pool
C. reticulates	A8	Searching for restoration in progress

Table 4. List of CMS systems in wild species of pigeonpea

degenerated or non-viable pollen grains or nondehiscent anthers with or without functional pollen grains. Kolreuter (1763) first noticed cytoplasmic genetic male sterility in interspecific and intraspecific ICAR in 2004 for cultivation in Gujarat. This hybrid was bred by crossing A_2 CMS line GT 288A with fertility restorer GTR-11. Based on multi-location yield trials conducted during 2000 to 2003, GTH-1 (average

yield 1830 Kgha⁻¹) gave 32% higher yield over the best local check (GT 100/110 with average of 1330 Kg ha⁻¹). This hybrid is non-determinate type and early maturity (140days). In frontline demonstrations conducted in three districts (2003), the hybrid exhibited 25.3% yield superiority over the popular check. After multi-location trials conducted by ICAR, the hybrid GTH-1 was released for cultivation in central zone. inovercoming short spells of early season drought that is often encountered in July-sown rainfed crops. ICPH 2671 also exhibited high survival (88%) under waterlogged conditions and this was found to berelated to its ability to utilize stored assimilates through an aerobic metabolism (Sultana *et al.*, 2012).During 2005-2008, ICPH 2671 was tested in multi-location trials and its mean performance in different years varied from 2200 to 3183 kgha⁻¹ andon an average, it gave 47% heterosis over national check Maruti.

Hybrid	State	Farmers (no.)	Hybrid yield	Control yield	Standard Heterosis (%)
GTH-1	Gujarat	04	2673	1996	25
ICPH 2671	Maharashtra	782	969	717	35
	Andhra Pradesh	399	1411	907	56
	Madhya Pradesh	288	1460	864	69
	Total / Mean	360	1940	1326	46
		1829	1445	954	51
ICPH 2740	Madhya Pradesh	13	1814	1217	49
	Andhra Pradesh	47	1999	1439	39
	Gujarat	40	1633	1209	35
	Total / Mean	100	1825	1288	41

Table 5. Performance (yield Kg ha⁻¹) of three hybrids in on-farm trials

5 (b). First commercial CMS-based pigeonpea hybrid-ICPH 2671

The first ever commercial hybrid of any grain legume is ICPH 2671. It was produced by crossing a male sterile line ICPA 2043 with restorer ICPR 2671. The plants of ICPH 2671 have semi-spreading habit, non-determinate type and profuse branching. It grows over two meter in height, matures between 164-184 days and contains 3.7-4.0 seeds pod⁻¹. The purple coloured seeds weigh between10.5 to 11.2 g100⁻¹ seeds. ICPH 2671 has high resistance to both wilt and sterility mosaic diseases. In comparison to inbred cultivarsthe hybrid, by virtue of its greater root mass and depth, possesses greater ability to draw moisture from deeper soil profiles. Its fast root growth also helps

5 (c). ICPH 3762

The Odisha University of Agriculture and Technology released ICPH 3762 in 2014, in Odisha state. This hybrid registered 20 to 67 % superiority over check in multi-location testing. In on farm demonstrations over 144 locations it out yielded local check by 124 % superiority. It is resistant to *Fusarium* wilt and Sterility mosaic disease with yield potential of 3.5 to 4 Tons ha⁻¹ and is suitable for all soil types of different states in India.

5 (d). ICPH 2740

In 2015, this hybrid was released by PJTSAU (Professor Jayashankar Telangana State Agricultural University), Hyderabad, Telangana State.

HYBRID TECHNOLOGY

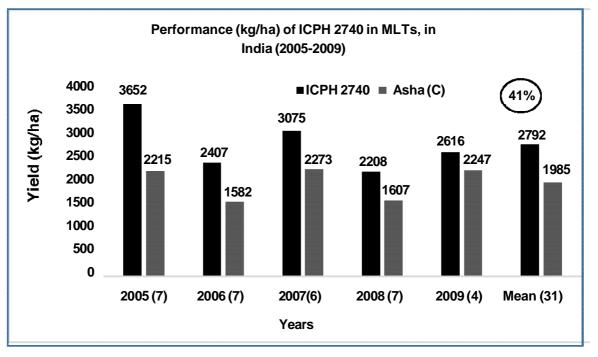


Fig 2: Performance of ICPH 2740 in multi location trials

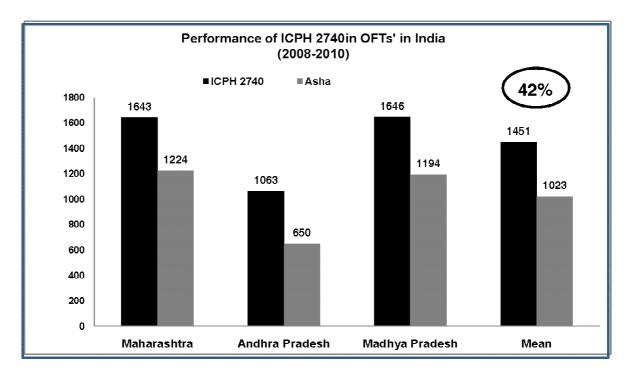


Fig 3. Performance of ICPH 2740 in on farm trials

6. Seed production technology

The benefit of hybrid technology can not be realized unless sufficient quantities of genetically pure hybrid seed is commercially produced and sold at affordable prices. The experiments conducted in various locations revealed that the extent of natural out-crossing (20-70%) in pigeonpea varies considerably (Saxena et al., 1990). The hybrid seed set on the male sterile plants is mainly determined by the availability of bee population in the vicinity of seed production plot. The known prime pollinating agents in pigeonpea are Megachilelanata, Apisflorae and Apismellifera (Pathak 1970). Onim (1981) reported that each insect visit lasts for 15-55 seconds when they trip the open floral buds, thereby introducing foreign pollen on the stigmatic surfaces to affect cross fertilization. To ensure a good seed set, hybrid seed production plot should be surrounded by bushes that harbour bee colonies and should be located near a water source to maintain high population of pollinating vectors.

6.1 Seed production of hybrid parents

Nucleus seed production of parental lines is an important component of hybrid seed production, since it determines their purity and quality.

A-line: For seed production of A-line, at initial stages both A and B lines are grown inside insect proof net. Single plants of A and B lines, conforming to the standards of the lines are selected and paired crossed. The crossed seed sets on the A-line plants and selfed seeds on the B-line plants are harvested separately. To produce breeder/foundation seeds of A-line in large quantities, a field with appropriate isolation distance is selected, A and B-lines are grown with recommended agronomic practices. At ICRISAT, planting ratio of 4 female rows (A-line) and 1 male (Bline) row with staggered sowing at 15 days interval is found to be effective for the production of pure seed of A-line. In short duration A-line, the mature pods on the male sterile and male fertile plants can be harvested by pod picking or by cutting the top pod bearing branches.

B-line and R-line: The nucleus seeds of B and R-lines are produced by sowing pure seed lots of B and R-lines in separate isolations. Hundred plants are to be harvested from the central portion of the seed production plot and their progenies are grown in

subsequent seasons. After analyzing their purity aspects, the selected progenies should be bulked to serve as nucleus seed. For breeder and foundation seed production, the lines should be multiplied in separate isolations. Sufficient care should be taken to rouge out the off-types when identified in the field.

Certified seed production: The foundation seeds of A-line and R-line is the source for hybrid seed production. A and R-lines should be sown in 4:1 or 3:1(depending on the bee population) in a staggered planting at 15 days interval in an isolated block. Additional rows of R-line can also be sown on each side of the plot. The pollinating insects visit the male and female flowers randomly and effects pollination and hybridization on the male sterile female lines. The row ratio of female and male lines should be varied according to the environment, insect activity and the time of sowing to ensure good seed set.

6.2 Breeding of hybrid parents with naked eye polymorphism (NEP)

For grow out test (GOT), it is necessary to have guick assessment system to identify pure hybrid seed. As pigeonpea is grown as an annual crop, days to flowering takes a long time and it is very difficult to conduct a quick GOT. Therefore, some phenotypic markers, which help in easy and efficient identification of pure hybrid seed within a short period of time, are needed. A new approach of using distinct phenotypic trait, that can beidentified by naked eye and called as "naked eyepolymorphic marker" was used to assess purity and identified 'obcordate leaf" as apolymorphic marker and incorporated it in to A and B-lines. This marker, controlled by a single recessive gene, can be easily recognized within a month after sowing. The hybrids developed by crossing the parents involved normal and obcordate leaf types will always show normal leaves and the unwanted sibs will have obcordate leaves. Such off-types can be detected within a month from sowing. This approach of hybrid breeding should be promoted to help in maintaining seed quality of female parents and hybrids.




Fig 5. Assessment of parental line and hybrid purity using NEPs

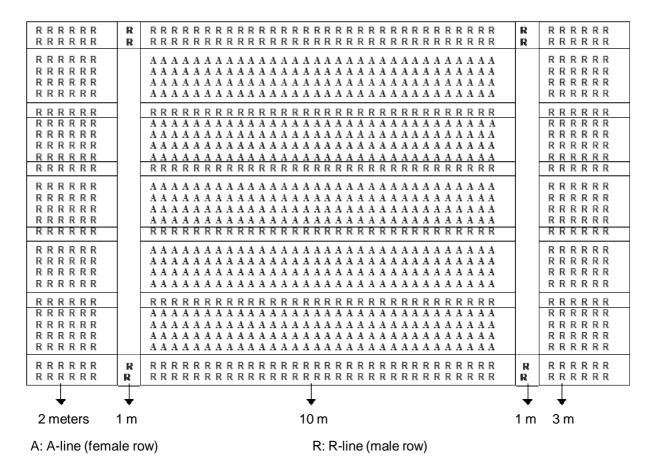


Fig 4. A standard field layout for hybrid seed production

7. Genomics: road ahead for pigeonpea breeding

With the availability of reference genome sequences for many important crops and the ability to perform very well through re-sequencing has opened new avenues for proper understanding of the history of plant domestication and to accelerate crop improvement. Crop plant comparative genomics is being transformed by these data thus, a new generation of experimental and computational approach. The future crop improvement programmes will be centred on comparisons of individual plant genome and some of the best opportunities may lie in using combinations of new genetic mapping strategies and evolutionary analyses to direct and optimize the discovery and use of genetic variation. In addition to sequencing of genomes of all legume crops, re-sequencing of large number of genotypes including cultivated and wild genotypes, parental lines, reference sets and released varieties of these legume crops has been initiated at ICRISAT. In case of pigeonpea, whole genome re-sequencing of reference set collection of

292 lines, 104 parental lines of pigeonpea hybrids including cytoplasmic male sterility, maintainer and restorer lines and 21 parental lines of different mapping population has been completed and data analysis is underway (Varshney, 2015).

7.1. Hybrid purity test

To enhance the cultivation of pigeonpea hybrids, which has reported significant increase in yield (30-35%) higher yield compared to local varieties, high quality hybrid seeds is the primary requirement. Traditional 'grow-out-test' based on the morphological traits are time consuming and are environment dependent. To overcome this disadvantage, the SSR based hybrid purity kits have been developed for rapid assessment of purityof hybrid and parental lines for two hybrids namely, ICPH 2438 and ICPH 2671 (Bohra *et al.*, 2011; Saxena *et al.*, 2010). Very recently, hybrid seed purity testing kits have also been developed for five more hybrids including one leading pigeonpea hybrid (ICPH 2740) and four promising hybrids (ICPH 4503, ICPH 3762, ICPH 3933 and SAMEER et al.

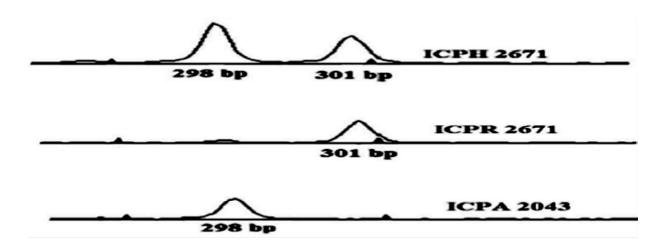


Fig 6. Seed purity assessment of hybrid ICPH 2671 with the CcM 0021 marker.The female line, ICPA 2043 (298bp) and maleline ICPR 2671 (301 bp) show clear peaks using diagnostic SSR marker (CcM 0021, and the true hybrid (ICPH 2671) showed the presence of both the alleles (298 and 301 bp).Sameer Kumar (2015).

ICPH 2751). SSR markers of these kits amplify only one specifics allele in their respective parents and both alleles in their true hybrids. For example, for the hybrid ICPH 2438, SSR marker CCB 4, amplifies 228 bp fragment in ICPA 2039(CMS line or female parent) and 220 bp fragment in ICPR 2438 (male or restorer parent), while the true hybrid (F_1) seeds show both alleles (228 bp and 220 bp). If some seeds of hybrids show only one allele or other allele than the parental genotypes, in such case those seeds are considered as impure hybrid seeds.

In addition to hybrid seed purity testing kit, marker for A4CMS(nad7a del) seed purity has been developed and validated in arange of A4 derived CMS lines and large seed lots. This marker amplifies 150 bp fragment in A4CMS lines and 160 bp fragmentin their cognate maintainer lines and can be visualized on 3.5% agarose gel. The developed CMS associated gene based marker is capable of detection of <2% of adulteration on low-cost agarose gelsystem.

SUMMARY

With the release of three pigeonpea hybrids viz., ICPH 2671, ICPH 3762 and ICPH 2740, the world's first set of commercial hybrids in any food legume, the hybrid technology has become successful. This climate-smart crop can be a boon to farmers as it requires less water, enriches soil, withstands weather variability and is packed with nutrients. In order to sustain the gains of research

and development of hybrid technology, its breeding require continuous attention with respect to developing new parental lines. These hybrids have demonstrated their significant superiority in farmers' fields for three consecutive years or more and are now available for general cultivation in India. To sustain the achievements of this breakthrough, it is essential that superior hybrids are made available from time-to-time to the farmers of different regions and to achieve this, development of potential parental lines is an important pre-requisite. Pigeonpea is a new crop as far as hybrid technology is concerned and therefore, development of potential hybrids with easy seed production techniques in this crop needs special attention. Exhaustive research in public-private-partnership mode in tandem with government support is essential for realizing the dream of self-sufficiency in pigeonpea.

REFERENCES

- Bhaskaran, K and Muthiah, A.R. 2006. Interpretation of hybrid vigour in different cross combinations of pigeonpea [*Cajanus cajan*(L.) Millsp.]. Research on Crops. 7(1):243-248.
- Bhatia, G.K., Gupta, S.C., Green, J.M and Sharma,
 D. 1981. Estimates of natural cross pollination
 in *Cajanus cajan* (L.) Millsp. : Several
 experimental approaches: In: Proceedings
 International Workshop on Pigeonpea?.
 International Crops Research Institute for the
 Semiarid Tropics, Patancheru, 2: 129-136.

- Birchler, J.A., Auger, D.L and Riddle, N.C. 2003. In search of the molecular basis of heterosis. Plant Cell 15(10):2236–2239.
- Bohra, A., Dubey, A., Saxena, R.K., Penmetsa, R.V.,Poornima, K.N., Kumar, N., Farmer, A.D., Srivani, G., Upadhyaya, H.D., Gothalwal, R., Ramesh, S., Singh, D., Saxena, K.B., Kavikishor, P.B., Singh, N.K., Town, C.D., May, G.D., Cook, D.R and Varshney, R.K.2011. Analysis of BAC-end sequences (BESs) and development of BES-SSR markers for genetic mapping and hybrid purity assessment in pigeonpea (*Cajanus* spp.). BMC Plant Biology, 11, p. 56.
- Byth, D.E., Saxena, K.B and Wallis, E.S. 1982. A mechanism for inhibiting cross fertilization in pigeonpea [*Cajanus cajan* (L.) Millsp]. Euphytica. 31: 405-408.
- Cheng, S.H., Zhuang, J.Y., Fan, Y.Y., Du, J.H and Cao, L.Y. 2007. Progress in research and development on hybrid rice: a superdomesticate in china. Annals of Botany.100(5): 959-966.
- Chandirakala, R., Subbaraman, N and Hameed, A. 2010. Heterosis for yield in Pigeonpea [*Cajanus cajan*(L.) Millsp.]. Electronic Journal of Plant Breeding.1(2):205-208.
- Coors, J.G and Pandey, S. 1997. Proceedings of the International Symposium on the genetics and exploitation of heterosis in crops, CIMMYT, Mexico City,17-22. ASA, CSSA and SSSA, Madison.
- Correns, C. 1908.Die Roller der mannlichen Keimzellenbei der Geschlecht-shestmmung Der gynodioccisrchenpflanzen (In De.). Bericht der Deutschen Botanischen Gesells chaft26A:686– 701.
- Dalvi, V.A and Saxena, K.B. 2009. Stigma receptivity in pigeonpea [*Cajanus cajan* (L.) Millsp.]. Indian Journal of Genetics and Plant Breeding.69: 247-249.
- Deshmukh, N.Y. 1959. Sterile mutants in tur (*Cajanus cajan*). Nagpur Agriculture College Magazine. 33: 20-21.

- Dheva, N.G., Patil, A.N and Wanjari, K.B. 2009. Heterosis in cytoplasmic male sterility based hybrids of pigeonpea. International Journal of Plant Sciences. 4(1): 270-273.
- Duvick, D.N. 1999. Heterosis: feeding people and protecting natural resources. In: Coors, J.G and Pandey, S. Proceedings of the International Symposium on the genetics and exploitation of heterosis in crops, CIMMYT, Mexico City. 1997. ASA, CSSA and SSSA, Madison, Pp 19-22.
- E-Pulse Data Book. 2016. Area, production and yield of pigeonpea in different states.
- FAOSTAT. 2015. Online Agriculture Statistics. http://www.faostat.org.
- Hoisington, D., Khairallah, M., Reeves, T., Ribaut, J.M., Skovmand, B., Taba, S and Warburton, M. 1999. Plant genetic resources: what can they contribute toward increased crop productivity?Proceeding of National Academy of Science, USA. 96(11): 5937-5943.
- Howard, A., Howard, G.L.C and Khan A.R. 1919. Studying the pollination of Indian crops I. Memoirs. Department of agriculture,(Botanical Series). 10: 195-200.
- India's Pulse Scenario. 2014. National Council of Applied Economic Research, New Delhi, India. Pp:6.
- Kalloo, G., Rai, M., Singh, M and Kumar, S. 2006. Heterosis in crop plants. Research Book Centre, New Delhi.
- Kolreuter, D.J.G. 1763. VoolarfigeNachrcht of ligne try the sex of plants concern-to and Beobachtanager. Engelmen, Leipzing.
- Kumar, S., Debnath, M.K., Kumar, C.V.S., Singh, P.K and Sultana, R. 2015. Study of heterosis and pollen fertility in CGMS based pigeonpea [*Cajanus cajan* (L.) Millsp.] hybrids. Research in Environment and Life Sciences. 9(1): 107-110.
- Kumar, A and Srivastava, D.P. 1998. Heterosis in relation to combining ability in longduration pigeopea. Indian Journal of Pulses Research.11(2):1-5.

- Melchinger, A.E and Gumber, R.K. 1998. Overview of heterosis and heterotic crops in agronomic crops. In: Lamkey KL, Staub JE (eds) Concepts and breeding of heterotic crop plants. Crop Science Society of America, Madison. Pp 29-44.
- Nagur, T and Menon, P.M. 1974. Characterization of male sterility-inducing cytoplasms in sorghum. Sorghum Newsletter, 17: 18.
- Onim, J.F.M. 1981. Pigeonpea improvement research in Kenya. In: Proceedings International Workshop on Pigeonpeas. International Crops Research Institute for the Semi-arid Tropics, Patancheru, Hyderabad, India. 1: 427-436.
- Pandey, N and Singh, N.B. 2002. Hybrid vigour and combining ability in long duration pigeonpea [*Cajanus cajan* (L.) Millsp.] hybrids involving male sterile lines. Indian Journal of Genetics and Plant Breeding. 62(3):221-225.
- Pandey, P., Kumar, R., Pandey, V.R., Jaiswal, K.K and Tripathi, M. 2013. Studies on heterosis for yield and its component traits on CGMS based pigeonpea [*Cajanus cajan*(L.) Millsp.] hybrids. International Journal of Agricultural Research. 8(4): 158-171.
- Pathak, G.N. 1970. Redgram. In: Pulse Crops of India. Indian Council of Agricultural Research, New Delhi. 14-53.
- Reddy Belum, V.S. 1992. Varietal improvement: Three-way single cross hybrids. In: Annual Report 1991, Pp; 66-67, International Crops Research Institute for the Semi-Arid Tropics, Patancheru, Hyderabad, India.
- Reddy, B.V.S., Green, J.M. and Bisen, S.S. 1978. Genetic male sterility in pigeonpea. Crop Science. 18: 362-364.
- Reddy, B.V.S., Reddy, L.J and Murthi, A.N. 1977. Reproductive variants in *Cajanus cajan* (L.) Millsp. TropicalGrain LegumeBulletin. 7, 11.
- Sameer Kumar, C.V, Singh, I.P, Patil, S.B, Mula, M.G, Kumar, R.V, Saxena, R.K and Varshney, R.K. 2015. Recent advances in Pigeonpea [*Cajanuscajan* (L.) Millspaugh) Research. In: II International Conference on Bio-Resource and

Stress Management, January 07-10, 2015, Hyderabad. http://oar.icrisat.org/8984/ (Conference Paper).

- Saxena, K.B., Chauhan,Y.S., Johansen,C and L. Singh. 1992. Recent developments in hybrid pigeonpea research. In: B. Napompeth, and S. Subhadra Bandhu (eds), New Frontiers in Pulses Research and Development. Pp. 58-69. Directorate of Pulses Research, Kanpur, India.
- Saxena, K.B., Singh, L and Gupta, M.D. 1990. Variation for natural out-crossing in pigeonpea. Euphytica. 46: 143-148.
- Saxena, R.K., Saxena, K.B and Varshney, R.K. 2010. Application of SSR markers for molecular characterization of hybrid parents and purity assessment of ICPH 2438 hybrid of pigeonpea [*Cajanus cajan* (L.) Millspaugh]. Molecular Breeding. 26 Pp: 371-380.
- Sharma, D and Green, J.M. 1975. Prespective of pigeonpea and ICRISAT's breeding program.
 In: International Workshop on Grain Legumes, 1975, ICRISAT, Patancheru, Hyderabad, India.
 Pp. 19-29.
- Shaw, F.J.F. 1933. Studies in Indian Pulses: 3. The type of *Cajanus indicus*Spreng. Indian Journal of Agriculture Science.3:1-36.
- Shull, G.H. 1948. What is heterosis? Genetics. 33: 439-446.
- Singh, F and Oswalt, D.L. 1992. Genetics and Breeding of Pigeonpea. Human Resource Development Program. ICRISAT, Patancheru, India. Pp. 11- 12.
- Singh, N.B., Singh, I.P and Singh, B.B. 2005. Pigeonpea breeding. InAdvances in pigeonpea research. Indian Institute of Pulse Research, Kanpur. 67-95.
- Sultana, R., Vales, M.I., Saxena, K.B., Rathore, A., Rao, S., Rao, S.K., Myer, M and Kumar, R.V. 2012. Water logging tolerance in pigeonpea (*Cajanus cajan*). Genotypic variability and identification of tolerant genotypes. Cambridge Journal of Agriculture Science. 1-13.

- Vaghela, K.O., Desai, R.T., Nizama, J.R., Patel, J.D and Kodappully, V.C. 2011. Heterosis study for yield components in pigeonpea [*Cajanus cajan* (L.) Millsp.]. Crops Research. 12: 192-194.
- Van der Maesen, L.J.G. 1980. India is the native home of the pigeonpea.Libergratulalatorius in honorem HCD de Wit (Arenda JC, Boelema G, de Groot CT and Leeuwenberg AJM, eds.). Lnadbouwhoge School Miscellaneous Paper no.19. Wageningen, Netherlands. 257-262.
- Varshney, R.K. 2015. Exciting journey of 10 years from genomes to fields and markets: Some success stories of genomics- associated breeding in chickpea, pigeonpea and groundnut. Plant Science.242: 98-107.

- Wankhade, R.R., Wanjari, K.B., Kadam, G.M and Jadhav, B.P. 2005. Heterosis for yield and yield components in pigeonpea involving male sterile lines. IndianJournal of Pulses Research. 18(2):141-143.
- Williams, I.H. 1977. Behaviour of insects foraging on pigeonpea [*Cajanus cajan* (L.) Millsp.]. Tropical Agriculture. 54: 353-363.
- Zheng-Hong, L., Ning, L., Hong, M.A., Saxena, K.B., Tao, Y., Xiu-Xian, L and Xu-Xiao, Z. 2011. Insect pollinators in CGMS hybrid seed production of *Cajanus cajan*. Acta Agronomica Sinica.37: 2187-2193.