Physical and Mechanical Properties of Porcelain Formed by Substituting Quartz with HCl Treated Palm Oil Fuel Ash

Sani Garba Durumin Iya¹*, Mohamad Zaky Noh², Siti Noraiza Ab Razak³ and Nur Azureen Alwi Kutty⁴

^{1,2,4} Materials Physics Laboratory, Faculty of Applied Sciences and Technology, Universiti Tun Hussein Onn Malaysia, Pagoh Educational Hub, 84600 Pagoh, Johor, Malaysia.

¹Power Equipment and Electrical Machinery Development Institute (PEEMADI) Okene, Nigeria.

³ Centre for Diploma Studies, Universiti Tun Hussein Onn Malaysia, Pagoh Educational Hub, 84600 Pagoh, Johor, Malaysia.

Received 30 September 2017; accepted 30 November 2017; available online 28 December 2017

Abstract: Palm Oil Fuel Ash (POFA), is a waste material from palm oil industries that has potential of recycling in the porcelain production due to its high content of silica. POFA is produced by burning palm oil shells, empty fruit branches and fibers as a fuel to heat up the boiler for electricity generation in the industries. This research is aimed at producing porcelain with the substitution of treated POFA with quartz at 20 wt%. Treated POFA was dried in an oven for 24 hours at 110°C and ground using ball mill machine for 12 hours to get particle size <50µm. 20 wt% of POFA powder was substituted for quartz and mixed with the composition of porcelain for 12 hours and then pressed into pellets at a mold pressure of 91 MPa. The pellets were sintered at a temperature of 1200°C for 2 hours soaking time at a heating rate of 5°C per minute. It was revealed that the maximum density was achieved at 2.38g/cm³ as the molarity of HCl is increased to 3 mole with the counterpart hardness of 7826 MPa. This improvement may be attributed to the increased in the silica content as a result of treatment of POFA with HCl acid.

Keyword: POFA; Porcelain; Hardness; Soaking time; Bulk density; Compressive strength

1. Introduction

Palm oil is a popular edible oil that is widely used to process food and other cooking activities [1]. In malaysia, palm oil industries are among the major industries that generate revenue and yield a huge amount of waste. To extract crude palm oil, huge amount of waste by-product in different forms are produced along with the crude palm oil such as empty fruit bunches, fibers, and kernels.[1]

According to [2], it is estimated that approximately 4 kg of dry biomass will be produced for the production of 1 kg crude palm oil. To save energy and fuels, the waste materials are often burned to heat up the boilers for generating power in palm oil factories. The resulted ash from the burning activity is known as palm oil fuel ash (POFA) [3].

Malaysia is among the largest producers and exporters of palm oil, thus in Malaysia alone, an estimate of 10 tonnes per year of total POFA waste is produced [3,4]. It is also reported that, in Thailand, it is estimated that

*Corresponding author: d_iya4real@uthm.edu.my 2017 UTHM Publisher. All right reserved. penerbit.uthm.edu.my/ojs/index.php/jst more than 10 tonnes of POFA are produced annually, and this quantity is expected to increase every year. Evidently, the usage of POFA is low and discouraging which most of it is dispose at landfills. This can cause several environmental problems like floods and water pollution. Utilizing this waste from the palm oil industry as the composite and supplementary materials will not only enhance sustainability but will also solve the huge issues caused by this waste [5]. This research is aimed at determining the physical and mechanical properties of porcelain with quartz substitution by HCl treated POFA.

Extensive research has been performed on the possibility of using POFA in blended cement. It is conclude that since silicon dioxide is the main chemical constituent of POFA, it can replace cement partially as it acts as pozzolanic [6]. Previous researchers such as [7][8] sucessfully substituted quartz with POFA for the production of porcelain tile.

The term Porcelain refers to a wide range of ceramic products that are heated or baked at

high temperatures to form vitreous and glassy materials that are visibly opaque or translucence. The composition of porcelain is highly variable, but the standard porcelain comprise of 50% clay, 25% feldspar and 25% quartz [9]. Porcelain vitrification indicates its high degree of melting point which in turn give rise to lower porosity (< 0.5%) and higher glass content (>0 40%) on fired porcelain [8]. Porcelains have high hardness, low electrical and thermal conductivities as well as brittle [10].

2. Methodology

To increase the reactivity of POFA, removal of unwanted materials such as carbon is necessary, Raw Palm Oil Fuel Ash was dried in an oven at 110°C for 24 hours. The powder was treated with 3 mole of HCl so as to obtain an optimum production of SiO₂, treated POFA was dried in an oven for 24 hours at 110°C to remove the moisture and ground using ball milling machine for 12 hours to get particle size <50µm. Standard porcelain composition of 50% clay, 25% feldspar and 25% quartz was used. HCl treated POFA was substituted at 20 wt% and mixed with the composition of porcelain for 12 hours and then pressed into pellets at a mould pressure of 91 MPa. The pellets were sintered at a temperature of 1200°C for 2 hours soaking time with a heating rate of 5°C per minute. The compressive strength and Vickers micro hardness were analysed using Universal Testing Machine (UTM) and (Shimadzu HMV-2 series) respectively. The physical properties such as the bulk density and porosity were also calculated using Mettler Toledo XS64 and P= ((W-D)/(W-S))*100 respectively. XRF Bruker S4 Pioneer which is operated at 60 KVP and 50Ma was uses a used to analyse the chemical compositions of the treated POFA powder and porcelain tile.

3. Results and Discussions

The chemical composition of treated POFA was analysed using X-ray fluorescence analysis (XRF), which was previously reported by [11][12] and [13]. As can be seen in Table 1, there is present of different compounds with SiO₂ as the major composition followed by C, Cl, CaO, K₂O, Fe₂O₃ and Al₂O₃ with compositions 59.77, 8.34, 8.21, 4.69, 4.65, 4.37 and 3.36 respectively.

 Table 1 Chemical Composition of treated

 POFA

Compound	Composition
_	(wt%)
SiO ₂	59.77
С	8.34
CaO	4.69
K ₂ O	4.65
P_2O_5	3.20
Fe ₂ O ₃	4.37
Al ₂ O ₃	3.36
Cl	8.21
MgO	1.56
SO ₃	1.34
LOI	0.49

The compressive strength and Vickers hardness of porcelain sample is presented in Fig 1. The highest value of compressive strength was achieved when POFA sample was treated with 3 mole of HCl with the value of 124.985 MPa, thereby the value decreased to 114.6 and 60.938 by 2 mole and 1 mole HCl respectively. This value was achieved due to the 3 mole acid treatment, probably because of the acidic reaction with chemical composition of POFA that lead to the increase in the production of SiO₂. Similarly, there is similar trends for Vickers micros hardness result which shows a steady increase from 7544, 7728 to 7822 MPa respectively for sample using POFA that treated by 1, 2 and 3 mole HCL. Similar result was reported by [9] when there is different trend in mechanical measurement this could he attributed to the absence of voids or enhanced dissolution of the raw materials of porcelain.

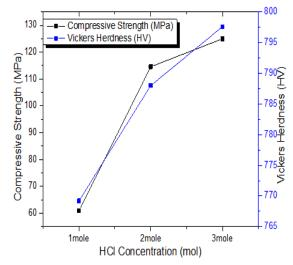


Fig. 1 Variation of compressive strength and Vickers hardness versus HCl concentration.

Bulk density and mass loss of the sample sintered at 1200°C is presented in Fig 2 below. The value of bulk density progressively increased from 1.99 to 2.29g/cm³ for 1 and 2 mole treatment respectively, whereby the highest value of bulk density was achieved by 3 mole of HCl treatment at 2.38g/cm³ and this could be as result of the higher concentration of HCl which leads to better purity of the silica. This also remove the volatile materials and reduced the porosity during heat treatment which leads to better densification. Previous researcher attributed this to sintering temperature [14].

Fig 2 shows percentage of mass loss that increase for 1 and 2 mole treatment, while there is a slight decreased for the 3 mole treatment.

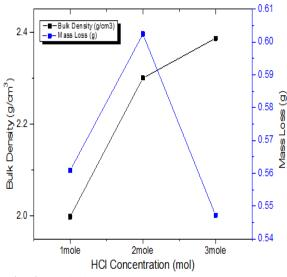
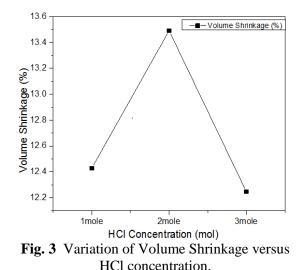


Fig. 2 Variation Bulk Density and Mass Loss versus HCl concentration.

The volume shrinkage versus acid treatment composition is plotted and presented in Fig 3 below, it may be observed that the volume shrinkage increase evenly at 1 and 2 mole treatment and later decrease to 12.24 % at 3 mole treatment, as a result of increased molarity of acid and its reaction with the POFA. This result suggested that sample treated with 2 mole of HCl give maximum value of density.



The Photomicrographs of the porcelain sample treated with 3 mole of HCl is presented in Fig 4 below. The presence of Quartz and mullite can be clearly noticed from Fig 4 due to 20 wt% substitution. As reported by [15], the micro-crack developed near the grains of quartz is due to formation of closed porosity, and normally happen as a result of stress during cooling process. From figure below it is also clear that there is uniform distribution and smooth interlocking between the mullite and quartz grain as reported by [16] this could lead to higher compressive strength.




Fig. 4 Photomicrographs of Porcelain of sample treated with HCl concentration.

4. Conclusion

The determination of physical and mechanical properties of porcelain with substitution of quartz by POFA was studied. The compressive strength, Vickers micro hardness and density was found to increase by the substitution of quartz with treated POFA at 20wt%, with highest values of 124.985 MPa, 7822MPa and 2.38g/cm³ respectively. Treatment of POFA with 3 mole of HCl enhance the production of silica and thus, presence of quartz and mullite leads to increase in the compressive strength of porcelain tile. Similarly, the increase in the bulk density and subsequent dissolution of grain and interlocking of the mullite and quartz may also increase the compressive strength, and it is also attributed to formation of glassy phase of the grains during the vitrification process.

Acknowledgements

The authors would like to thanks Mr. Kamarul Affendi bin Hamdan, Mr. Shahrul Mahadi bin Samsudin, Mr. Tarmizi bin Nasir, Mr Anuar bin Ismail, and Mr. Mohd Yusof bin Mohd Sahil for their technical support. This paper was partly sponsored by the Centre of Graduate Studies Universiti Tun Hussein Onn Malaysia.

References

- Oosterveer, P. (2015). "Promoting sustainable palm oil : viewed from a global networks and flows perspective" in Journal of Cleaner Production, Vol. 107, pp. 146– 153.
- [2] Ng, W. P. Q., Lam, H. L., Ng, F. Y., Kamal, M., & Lim, J. H. E. (2012).
 "Waste-to-wealth: Green Potential from Palm Biomass in Malaysia" in Journal of Cleaner Production, Vol. 34, pp. 57–65.
- [3] Khankhaje, E., Hussin, M. W., Mirza, J., Rafieizonooz, M., Salim, M. R., Siong, H. C., & Warid, M. N. M. (2016). "On Blended Cement and Geopolymer Concretes Containing Palm Oil Fuel Ash" in Materials and Design, Vol. 89, pp. 385– 398.
- [4] Awal, A. A. S. M. & Hussin, W. M. (2011). "Effect of Palm Oil Fuel Ash in Controlling Heat of Hydration of Concrete" in Procedia Engineering, Vol. 14, pp. 2650–2657.
- [5] Al-oqla, F. M. & Sapuan, S. M. (2014).

"Natural Fiber Reinforced Polymer Composites in Industrial Applications : Feasibility of Date Palm Fibers for Sustainable Automotive Industry" in Journal of Cleaner Production, Vol. 66, pp. 347–354.

- [6] Tay, J. H. (1990). "Ash from oil-palm waste as a concrete material" in Journal of Materials in Civil Engineering, Vol. 2, no. 2, pp. 94–105.
- [7] Noh, M. Z., Jamo, H. U. & Ahmad, Z. A. (2016). "The Hardness Properties of Porcelain with Substitution of Quartz by Rice Husk Ash at Different Soaking Time" in Materials Science Forum, Vol. 840, no. 6, pp. 39–43.
- [8] Noh, M. Z., Jamo, H. U. & Ahmad, Z. A. (2017). "The Bending Strength of the Porcelain with the Substitution of Quartz by Palm Oil Fuel Ash" in Materials Science Forum, Vol. 888, pp. 112–116.
- [9] Kitouni, S. and Harabi, A. (2011). "Sintering and Mechanical Properties of Porcelains Prepared from Algerian Raw Materials" in Cerâmica, vol. 57, pp. 453– 460.
- [10] William, C.D (2013). "Fundamentals of Materials Science and Engineering An Interactive" John Wiley & Sons, Inc.
- [11] Betala, S. K. (2014). "Effect of Replacement of Quartz by Fly Ash in Tri-Axial Porcelain Bodies". Ph.D dissertation, Department of Ceramic Engineering, National Institute of Technology Rourkela.
- [12] Awal, A. S. M. A. and Hussin, M. W. (1999). "Durability of High Performance Concrete Containing Palm Oil Fuel Ash" in Proceeding of Eighth Internatoioanl Conference on the Durability of Building Materials and Components, Vancouver, Br. Columbia, Canada., pp. 465–474,
- [13] Sooraj, V. M. (2013). "Effect of Palm Oil Fuel Ash (POFA) on Strength Properties of Concrete" in International Journal of Scientific and Research Publications, vol. 3, no. 6, pp. 2250–3153.
- [14] Koca, C. N., Karakus, Toplan, N. & Toplan, H. O. (2012). "Use of Borosilicate Glass Waste as a Fluxing Agent in Porcelain Bodies" in Journal of Ceramic Processing Research, Vol. 13, no. 6, pp. 693-698.
- [15] Mukhopadhyay et al., (2010). "Effect of Fly Ash on the Physico-chemical and

Mechanical Properties of a Porcelain Composition" in Ceramics International, vol. 36, no. 3, pp. 1055–1062.

[16] Dana, K., Das, S. & Das, S. K. (2004).
"Effect of Substitution of Fly Ash for Quartz in Triaxial Kaolin –Quartz – Feldspar System" in Journal of the European Ceramic Society, vol. 24, no. 10, pp. 3169–3175.