

Bayero Journal of Pure and Applied Sciences, 10(1): 362 - 367 ISSN 2006 - 6996

PARAMETER EXTRACTION AND ESTIMATION BASED ON THE PV PANEL OUTDOOR PERFORMANCE USING ITERATIVE METHOD

Ali, M. H.¹ and Yusuf, A.^{2,*}

¹Department of Physics, Bayero University, Kano-Nigeria ²Department of Physics, Kaduna State University, Kaduna-Nigeria * Corresponding author: aybbabascience@gmail.com; Tel.:+2348039735020.

ABSTRACT

This work presents a novel approach to predict the voltage-current (V-I) characteristics of a PV panel under varying weather conditions to estimate the PV parameters. Outdoor performance of the PV module (AP-PM-15) was carried out for several times. The experimental data obtained are validated and compared with the estimated results obtained through simulation based on the manufacture's data sheet. The simulation is based on the Newton-Raphson iterative method in MATLAB environment. This approach aids the computation of the PV module's parameters at any varying weather condition. The computed significant error indicates that the result has a good agreement with the experimental data. Keyword: Newton-Raphson, Parameter extraction, Simulation, Photovoltaic, Relative error

INTRODUCTION

Photovoltaic (PV) energy is currently undergoing rapid development worldwide. Nowadays the worldwide installed Photovoltaic power capacity indicates a practically exponential increase, despite of their still fairly high cost (Jack, Salam, & Ishaque, 2015). This, along with the research for lower cost and higher efficiency devices, motivates the researchers to aim at achieving higher efficiency and reliability.

The possibility of predicting a photovoltaic array's performance in various irradiance and temperature, is very important for sizing the PV arrays as well as for the design of the Maximum Power Point Tracking (MPPT) and control strategy (Ali & Yusuf, 2015; Sera, Teodorescu, & Rodriguez, 2007). There are several methods offered in the literature for extracting the panel parameters. The majority of the methods are based on measurements of the I-V characteristic of the panel (Jack et al., 2015). The main aspect of PV simulation that requires attention is the estimation of the model parameters. In general, the manufacturer's datasheets only tabulate the open circuit voltage (V_{0c}) , short circuit current (I_{sc}) , MPP current (I_{MP}) voltage (V_{MP}) and maximum power point (P_{MP}) . In some cases, the values of the temperature coefficients for open circuit

voltage (Kv) and short circuit current (Ki) are also specified.

Despite the availability of these data, unfortunately, they differ from what is required by the model. The latter is based on circuit variables, such as the photocurrent (IPV), saturation current (I_o), diode ideality factors (A), series (R_s) and shunt (R_{sh}) resistances. Thus, the datasheet information must be interpreted to parameters that can be computed by the model. Furthermore, the datasheet provides data at (STC), whereas a typical PV system operates at environmental conditions far from that condition (Chouder, Silvestre, Sadaoui, & Rahmani, 2012).

The main objective of this paper is to subject the panel into outdoor performance, compare the characteristics and to evaluate the module parameters at outdoor performance.

Modeling of photovoltaic systems

Figure (1) depicts the equivalent circuit of the photovoltaic (PV) cell empirical model whose basic fundamental current-voltage governing equation is given by equation (1) (Hasan & Parida, 2016);

$$I = I_{ph} - I_0 \left\{ exp\left(\frac{\nu + R_s I}{A}\right) - 1 \right\} - \frac{\nu + R_s I}{R_{sh}}$$
(1)

where I_{uh} is the photocurrent in (A), I_0 is the diode saturation current (A), A = nkT/qmodified ideality factor, \mathbf{n} the diode ideality factor, k the Boltzmann constant, a the electronic charge, R_s the series resistance, R_{sh} is the shunt resistance, \mathbf{T} is the cell absolute temperature.

The nonlinear and implicit equation given by Equation (1) would be solved using the Newton Raphson iterative method (Hasan & Parida, 2016; Jena & Ramana, 2015). The five parameters in Equation (1) depend on the incident solar irradiance, the cell temperature, and on their reference values. These reference values are generally provided by manufacturers of PV modules for specified operating condition such as STC (Standard Test Conditions) for which the irradiance is 1000 W/m^2 and the cell temperature is 25°C. Real operating conditions are always different from the standard conditions, and mismatch effects can also affect the real values of these parameters. So the evaluation of the five parameters in real conditions of work is of prime interest in this work to provide an accurate PV module mathematical model. Furthermore. the reference parameters given by the standard manufacturer at temperature condition (STC) are not accurate for outdoor conditions. Thus, a procedure based on outdoor measurement and mathematical formulation to determine the reference values of these parameters is recommended. The evaluation of the five model parameters at real condition of irradiance and temperature of the target PV module would be determined according to their reference values (Chouder et al., 2012).

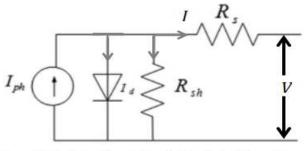


Figure 1.0: Equivalent Electrical circuit of the single diode model

Newton Raphson Estimation Method

Newton Raphson Method is an iterative method that consists in estimate of a given function f(x)with an initial guess. The method is obtained

through the Taylor series expansion in $(x - x_0)$ given below;

$$f(x) = f(x_0) + f'(x_0)(x - x_0) + \frac{1}{2}f''(x_0)(x - x_0)^2 + \dots = 0$$
(2)

Restricting the series in the second term one can obtain the general formula of Newton Raphson's method as given by equation (3) (Obbadi, Errami, El, & Agunaou, 2016)

$$x_{1} = x_{0} - \frac{f(x_{0})}{f'(x_{0})}$$

The corresponding e ten as;

$$I_{n+1} = I_n - \frac{I_{ph} - I_n - I_0 \left(\exp\left(\frac{V + I_n R_S}{AN_S V_t}\right) - 1\right)}{-1 - \frac{I_0 R_S}{AN_S V_t} \left(\exp\left(\frac{V + I_n R_S}{AV_S V_t}\right) - 1\right)}$$

In this nonlinear equation, this method presents an easy and precise way to reduce the number of equations to four by modifying the resistance $R_{\text{S}}.$ The resistances R_{S} and R_{sh} can then be calculated from the fact that only an exclusive pair of these two parameters gives the maximum power at every operating Ideality factor, A, given as;

$$A = \frac{K_{\rm P} - \frac{V_{\rm OCM}}{T_{\rm R}}}{N_{\rm S} v_{\rm fm} \left(\frac{K_{\rm I}}{I_{\rm phm}} - \frac{s}{T_{\rm R}} - \frac{Hg}{kT_{\rm R}^2}\right)}$$

(4)

(3)

condition. This unique pair can be obtained using the iterative method by gradually adjusting the values of R_s and then calculating the corresponding value of R_{sh} which gives a close estimate to the maximum experimental power obtained from the datasheet. The parameters are;

(5)

where Eg is the band gap energy of the junction. At maximum power the shunt resistance R_{sh} can be calculated using equation (6) below (Shongwe & Hanif, 2015);

$$R_{sh} = \frac{V_{mp} [V_{mp} + I_{mp} R_s]}{V_{mp} I_{ph} - V_{mp} I_0 = x_p \left[\frac{V_{mp} + I_{mp} R_s}{AN_s V_t}\right] + V_{mp} I_0 - P_{max,mx}}$$
(6)
Where $P_{max,mx} = V_{mp,n} I_{mp,n}$

$$I_0 = \frac{V_{mp,n} (V_{port} K_v dT)}{N_s V_t} - 1$$
(7)

$$I_{ph} = (I_{port} + K_t dT) \frac{G}{G_n}$$
(8)

Assumes that V_{ce} , I_{sc} depend on temperature (T) and the irradiance (G) then, new equation relating V_{cen} with V_{ce} and I_{sen} with I_{se} are written as given by (Reis, Camacho, & Novacki, 2017; Shongwe & Hanif, 2015) can be used to estimate the irradiance,

$$V_{oc} = V_{ocn} + K_V dT + AV_t N_s \ln\left(\frac{G}{G_n}\right)$$
(9)
$$I_{sc} = \left(\frac{G}{G_V}\right) (I_{scn} + K_i dT)$$
(10)

MATERIALS AND METHOD

The current-voltage characteristic of the panel (AP-PM-15) was investigated using the circuit on figure (2). Adjusting the rheostat until voltage reading is zero and recording the short circuit current as I_{se} , disconnecting the rheostat (50 Ω) from the circuit, current becomes zero and then recording the open circuit voltage V_{pe} . Varying the Rheostat between these pairs of values and recording the corresponding voltages and currents. Time, date irradiance and location of the experiment where also recorded.

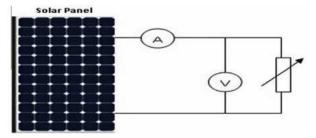


Figure 2: Experimental setup.

RESULTS AND DISCUSSIONS

The above equations were implemented in MATLAB environment, both the simulation and the experimental data were plotted analyzed and compared. The experimental data and the simulation results of the photovoltaic were compared graphically, see Figure 3-6, the result were also recorded as can be seen on table 2. In can be seen that the five parameters increase with temperature Table 1: Estimated Parameters at STC and irradiance with the exception of Series resistance, where a decrease was observed. This is in agreement with the other methods used in parameter extraction in outdoor performance as proposed in (Muralidharan, 2016; Vengatesh & Rajan, 2011; Yusuf & Ali, 2016). The relative error were observed to be less than 3% in all the experiment conducted.

Parameters	Data sheet value	Estimated value	
Isc	0.95	0.95	
Voc	22.05	22.05 0.8751	
Impp (A)	0.85		
Vmpp(V)	17.5	17.1	
Pmax(W)	14.875	14.9642	
Ideality Factor,A	-	1.3267	
Diode saturation current		8.927x10 ⁻⁸	
Series Resistance(Ω)	-	2.194	
Shunt resistance (I)	-	1.38x10 ⁶	
<i>K</i> _i (%/℃)	0.06	-	
<i>К_v</i> (%/*С	11.23	-	

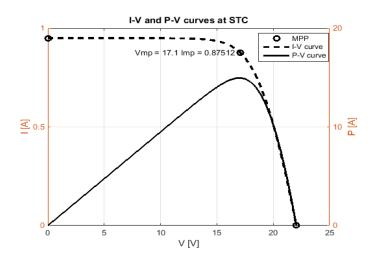
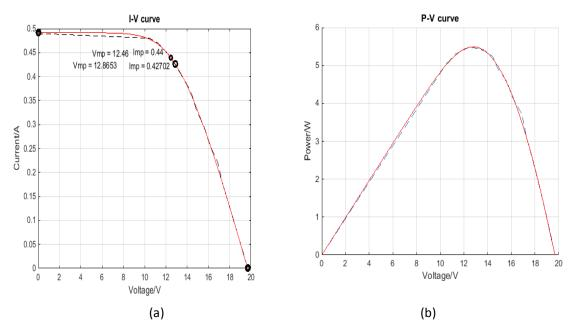
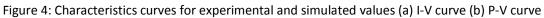


Figure 3: I-V and P-V curves at STC





Time: 9:20am

Date: 19/04/2017

T = 39℃ $G=513.4W/m^2$ Special Conference Edition

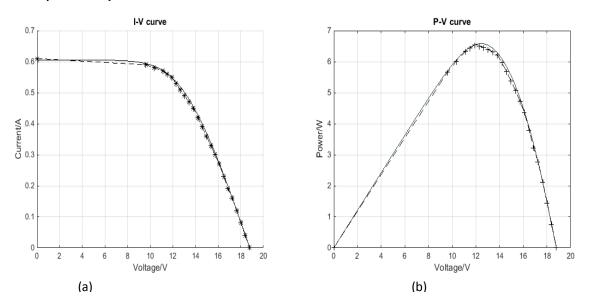


Figure 5: Characteristics curves for experimental and simulated values (a) I-V curve (b) P-V curve

	Experiment					
Parameters	1	2	3	1	2	3
I _{sc}	0.49	0.61	0.55	0.4900	0.6056	0.5450
V _{oc}	19.7	18.8	19.41	19.7	18.8	19.41
T _{panel}	39	49	42.5	39	49	42.5
I _{mpp} (A)	0.44	0.55	0.44	0.4270	0.5358	0.4787
V _{mpp} (V)	12.46	11.89	13.94	12.8653	12.2776	13.0720
P _{max} (W)	5.4824	6.5395	6.1336	5.4935	6.5783	6.2576
Irradiance(W/m ²)	-	-	-	513.40	628.41	567.97
Ideality Factor, A	-	-	-	1.3046	1.3075	1.3062
Series Resistance(Ω)	-	-	-	10.08	6.9840	7.7180
Shunt resistance (Ω)	-	-	-	1.2169x10 ⁶	4.1550x10 ⁷	9.8424x10 ⁵
l _{pv} (A)				0.4918	0.6057	0.5450
l _o (A)				5.5048x10 ⁻⁸	2.3294x10 ⁻⁷	9.2873x10 ⁻⁸

Table 2: Result from the experiments and the simulations.

CONCLUSION

In this paper, the Newton-Raphson iterative method for PV module parameters extraction was described. The five parameters extracted used outdoor performance with the empirical equations to predict the module I-V and P-V characteristics for operating conditions other

REFERENCES

Ali, M. H., & Yusuf, A. (2015). Performance Analysis of Different Photovoltaic Technologies Based on MATLAB Simulation. In Northwest University Science, Faculty of Science Annual International Conference. than the STC. The relative error associated with the simulation results obtained shows that the simulation results are in good agreement with the experimental data at real working condition and justify its use for deeper investigation on the characteristics of photovoltaic modules.

Chouder, A., Silvestre, S., Sadaoui, N., & Rahmani, L. (2012). Modeling and simulation of a grid connected PV system based on the evaluation of main PV module parameters. Simulation Modelling Practice and Theory, 20(1), 46-58. https://doi.org/10.1016/j.simpat.2011. 08.011

Hasan, M. A., & Parida, S. K. (2016). An overview of solar photovoltaic panel modeling based on analytical and experimental viewpoint. *Renewable and Sustainable Energy Reviews*, 60, 75-83. https://doi.org/10.1016/j.rser.2016.01

.087

- Jack, V., Salam, Z., & Ishaque, K. (2015). Cell modelling and model parameters estimation techniques for photovoltaic simulator application: A review. *Applied Energy*, 154, 500-519. https://doi.org/10.1016/j.apenergy.20 15.05.035
- Jena, D., & Ramana, V. V. (2015). Modeling of photovoltaic system for uniform and non-uniform irradiance: A critical review. *Renewable and Sustainable Energy Reviews*, 52, 400-417. https://doi.org/10.1016/j.rser.2015.07 .079
- Muralidharan, R. (2016). Parameter Extraction of Solar Photovoltaic Cells and Modules Using Current-Voltage Characteristics. International Journal of Ambient Energy, 750(January). https://doi.org/10.1080/01430750.201 6.1144525
- Obbadi, A., Errami, Y., El, A., & Agunaou, M. (2016). Parameter estimation of photovoltaic modules using iterative method and the Lambert W function : A comparative study. ENERGY

CONVERSION AND MANAGEMENT, 119, 37-48.

https://doi.org/10.1016/j.enconman.2 016.04.030

- Reis, L. R. D., Camacho, J. R., & Novacki, D. F. (2017). The Newton Raphson Method in the Extraction of Parameters of PV Modules. In nternational Conference on Renewable Energies and Power Quality (ICREPQ'17) Malaga (Spain), 4th to 6th April, 2017 Renewable Energy and Power Quality Journal (RE&PQJ) ISSN 2172-038 X, No.15 April 2017 The (Vol. 1, pp. 634-639).
- Sera, D., Teodorescu, R., & Rodriguez, P. (2007). PV panel model based on datasheet values. IEEE Conference on Industrial Electronics and Applications, ICIEA, (4), 2392-2396.
- Shongwe, S., & Hanif, M. (2015). Comparative Analysis of Different Single-Diode PV Modeling Methods. IEEE JOUURNAL OF PHOTOVOLTAICS, 1-9. https://doi.org/10.1109/JPHOTOV.201 5.2395137
- Vengatesh, R. P., & Rajan, S. E. (2011). Investigation of cloudless solar radiation with PV module employing Matlab-Simulink. Solar Energy. https://doi.org/10.1016/j.solener.2011 .03.023
- Yusuf, I., & Ali, M. H. (2016). Dynamic Estimation of Photovoltaic module Parameters using Differential Evolution. Bayero Journal of Physics and Mathematical Sciences, 7(1), 170-181.