Full Length Research Paper

KACC: An identification and characterization for microbial resources in Korea

ChangKug Kim¹, YoungAh Jeon², GyuTaek Cho³, SoonWoo Kwon², JangHo Hahn¹ and SeungBeom Hong²*

¹Bioinformatics Division, National Institute of Agricultural Biotechnology (NIAB), Suwon 441-707, Korea.

²Korean Agricultural Culture Collection (KACC), NIAB, Suwon 441-707, Korea.

³Genetic Resources Div., NIAB, Suwon 441-707, Korea.

Accepted 16 September, 2008

Korean Agricultural Culture Collection (KACC) is an authorized organizer and the official depository for microbial resources in Korea. The KACC has developed a web-based database system to provide integrated information about microbial resources. It includes not only simple text information on individual microbe but also morphological images and DNA sequence data for the strain. The KACC now provides the characterization information which maintains 7,433 cultures of microorganisms including 2,687 strains of bacteria, 3535 fungi, 476 actinomycetes, 64 yeasts, and 671 others (mushrooms, gene clones, etc).

Key words: KACC, microorganism database, strain information.

INTRODUCTION

A wide variety of microorganisms are closely associated with our daily life and their maintenance and preservation are very important. In microorganisms, two databases based on various fields have been developed, namely; (i) the IMG 2.3 database which contains 729 bacterial, 46 archaeal genomes, 50 eukaryotic genomes, 1661 viruses and 402 plasmids information (Victor et al., 2007), and (ii) the VirGen database which contains 559 complete genomes in addition to 287 putative genomes of viruses of animals and plants (Kulkarni-Kale et al., 2004). To increase the efficient management for microorganisms, the various integrated systems have been constructed; (i) the GEM (http://www.gem.re.kr/) provides an integrated portal web site in a microbial genomic area which includes genome sequence information and functional data, (ii) the NMPDR (http://www.nmpdr.org/) provides annotations in an environment for comparative analysis of genomes and biological subsystems which includes 30 archaeal, 565 bacterial, and 29 eukaryal genomes (McNeil et al., 2007), (iii) the VIMSS (http://vimss.lbl.gov/) supports an integrated and multi-institutional program to understand

the ability of bacteria and other microorganisms to respond to and survive external stresses. (iv) the MBGD (http://mbgd.genome.ad.jp/) is a comprehensive platform for microbial comparative genomics and now contains over 300 published genomes (Ikuo, 2007). The users add their own genome sequences to MBGD for the purpose of identifying orthologs among the new and the existing genomes, (v) the CBS Fungal Biodiversity Center (http://www.cbs.knaw.nl/) maintains over 50.000 strains of micro-organisms, representing a large percentage of the species in the fungal kingdom that have been cultured to DSMZ date, (vi) the microbial collection (http://www.dsmz.de/microorganisms/) contains 15,000 cultures representing some 6,900 species, (vii) the NRRL Culture Collection (http://nrrl.ncaur.usda.gov/) is the largest of its kind in the world, with over 85,000 accessions of bacteria and fungi and includes the ARS Patent Culture Collection.

Korean Agricultural Culture Collection (KACC) performs an authorized organizer and official depository for microbial resources in Korea. The KACC maintains the microbial resources including bacteria, actinomycetes, yeasts and filamentous fungi, and has developed a web-based database system to provide integrated information about microbial resources.

^{*}Corresponding author: E-mail sbhong@rda.go.kr.

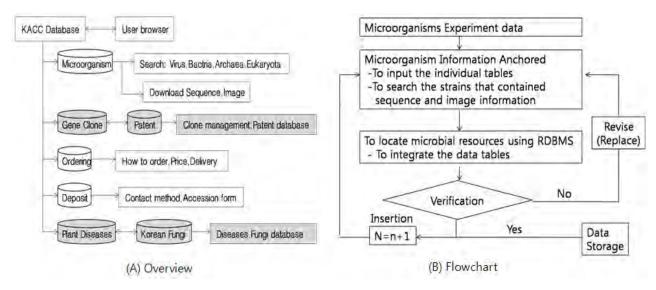


Figure 1. Database design and system flowchart. (A) Overview of KACC database design concepts. Grey objects are supported by only Korean language. (B) System flowchart of registration microorganism information. Finally, data collected from users are stored in the KACC.

METHODOLOGY

Dataset

The information of microbial resources was collected from microorganism project (http://kacc.rda.go.kr/), Bio-Green 21 project (http://biogreen21.rda.go.kr/), university, and various institutes in Korea. In most instances, the strains were mainly isolated from Korean agricultural environments including crop fields, forest, soil, green house, etc., but some type of strains were shared with other culture collections. Also, it was accumulated and maintained through several international collaborative institutes, such as Centraalbureau voor Schimmelcultures (CBS) in Nederland, Deutsche Smmlung von Microorganismen und Zellkulturen GembH (DSMZ) in Germany, and ARS Culture Collection in USA.

Database design

The KACC is designed to provide information on Korean microbial resources. The overview of KACC database and simplified view for registration microorganism is shown in Figure 1, and the stored data are visualized using a web-based graphical view. It has five major categories; (i) searching of microorganism by genus and species name, download sequence and image, (ii) gene clone and patent strains management, (iii) ordering and distributing process for research request, (iv) deposit process for patent strains and various biological materials, and (v) plant diseases and Korean fungi database.

Development

Using the collected information, we constructed a microbial resources database system. The platform is developed by MYSQL and JAVA language, and data were stored in Oracle relational database management system (RDBMS). Logical and physical schema of database followed the standard principle of relational database by ERWin Data Modeler software (http://www.ca.com) and data were distributed into numerous tables as to have hierarchical relationships according to database design.

Database content

The KACC now maintains 7,433 cultures of microorganisms including 2,687 strains of bacteria, 3535 fungi, 476 actinomycetes, 64 yeasts, and 671 others (mushrooms, gene clones, etc). In 2007, 1,363 strain of new microbial resources were registered which include 647 isolates of bacteria, 617 isolates of fungi (including Basidomycetes), 95 actinomycetes, and 4 gene clones. In most instances, microorganisms are industrial bacteria as a *Lactobacillus, Bacillus, Burkholderia*, and contain a rare fungi as *Cerocospora, Septoria, Ramularia*. The phenotypic and genotypic properties of all these isolates were identified and registered into the KACC. Table 1 shows the number of registered microbial resources according to year.

Implementation and features

The KACC provides strain information from this web site (http://kacc.rda.go.kr). It includes not only simple text information on individual microbe but also morphological images and DNA sequence data for the strain. Users can search different classification fields by using the corresponding web form in KACC. There were two field search methods: (i) Keyword search: Users can search by partial or complete genus and species name among classification (Bacteria, Fungi) or categories (scientific name, KACC number, synonyms, sources, characteristics, and other collection number). To choose classification and categories menu, users must specify one sub-menu from the pull-down menu. (ii) Alphabetical order search; strains are alphabetically arranged according to the scientific names. The strain designations listings serve as links to the corresponding individual data pages. Users may search for specific data using by combining these different search parameters and more complex searches can be performed. The search result consists of well-annotated two tables (Figure 2); (i) One general information table, which is shown in the upper part of data page, contains records on Scientific name, Lineage, Characteristics, Literature, Biosafety level, and Strains. Any comments related to the data are provided in the 'Literature' field. (ii) The other KACC information table, which is shown in the lower part of data page, has a records about KACC number, Type, Other collection number,

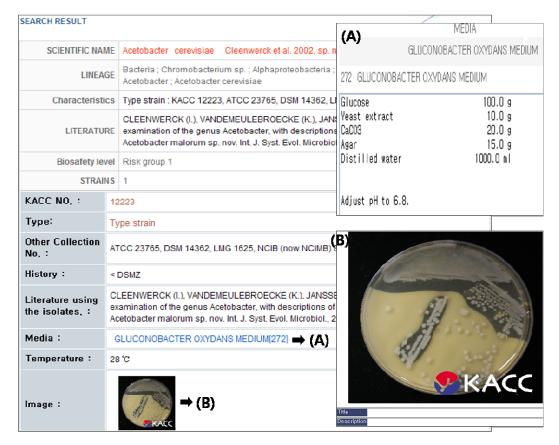


Figure 2. Search result of KACC database. The individual view page shows samples of analysis result. (A) A media report page with detailed information on an element name. (B) A graphical view of image with related to general information.

History, Literature using the isolates, Media, Temperature, and Image. By clicking a 'Media' field on the left, users can access the page containing the individual media composition information. A 'Media' field provides a gel or liquid information which is used for growing microorganisms (Figure 2A). The 'Literature using the isolates' field identifies a contact person and provides publication information relevant to the data shown. User can access the other information table by clicking a thumbnail image on the left (Figure 2B).

The KACC database can be downloaded as a DNA sequence and image information. The types of individual data pages are linked to each other through their respective strain lists as shown in Figure 3. Like most other databases, KACC access modes include simple text searches and Boolean queries, producing a list of records to choose from a feature of the basic query results. Users can search different taxon name or historical classification fields by using the hierarchical-tree web form (Figure 3A). Then, user can view a list of element report page with detailed information (Figure 3B). By clicking linked list, it is possible to download specific DNA sequence (Figure 3C) and graphical view element report page with detailed information characteristic images (Figure 3D).

DISCUSSION AND FUTURE WORK

The KACC was established in 1995, in order to conserve microbial diversity in agricultural environment, providing related services to professional microbial research societies. KACC classifies and preserves diverse Korean microbial resources including bacteria, actinomycetes, yeasts, filamentous fungi and mushrooms. Moreover, KACC provides a service for order and deposit of microorganism. Anyone who wishes to make a request is expected to have a basic knowledge and proper facilities for culturing and preserving strains. However, individual may not order cultures for personal purposes.

The KACC database contains general information which includes KACC numbers, culture media composition, image information, DNA sequence and general forms for ordering and depositing in microorganism. The database is constantly updated and reflects an up-to-date collection. Accordingly, to increase an accumulated microbial resource, the numbers of distributed isolates scored up to 1,400 strains are distributed every year to the researchers involved in the development of microorganism-related industries. In addition, KACC provides information on the 'List of Plant Diseases in Korea', which describes all the pathogens and related annotation information in Korean Society of Plant Pathology (http://kacc.rda.go.kr/diseases_list/). Moreover, we will develop an integrated database which will combine plant diseases database and patent of microbial resources in Korea.

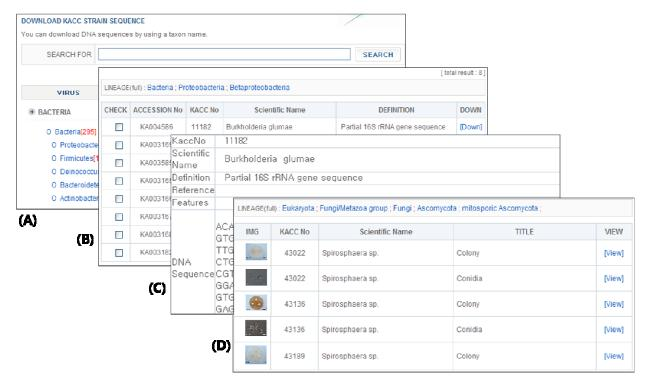


Figure 3. Web interfaces to the KACC microorganism resources. The individual view page shows samples of analysis result. (A) Users can search different taxon name or historical classification fields by using the corresponding web form. (B) The list of element report page with detailed information. (C) The window provides information to download specific DNA sequence. (D) The list of graphical view element report page with detailed information.

ACKNOWLEDGEMENT

This is to acknowledge the support from NIAB project (No: 05-4-11-28-3) in coming up with this database.

REFERENCES

Ikuo U (2007). MBGD: a platform for microbial comparative genomics based on the automated construction of orthologous groups, Nucl. Acids Res. 35: D343-D346.

Kulkarni-Kale U, Bhosle S, Manjari GS, Kolaskar AS (2004). VirGen: a comprehensive viral genome resource, Nucl. Acids Res. 32: D289-D292. McNeil LK, Reich C, Aziz RK, Bartels D, Cohoon M, Disz T, Edwards RA, Gerdes S, Hwang K (2007). The National Microbial Pathogen Database Resource (NMPDR): a genomics platform based on subsystem annotation. Nucleic Acids Res. 35: D347-353

Victor M, Markowitz, Ernest S, Krishna P, Yuri G, Ken Chu, I-Min A, Chen,Inna D, Iain A, Athanasios L, Konstantinos M, Natalia NI, Nikos CK (2007). The integrated microbial genomes (IMG) system in 2007: data content and analysis tool extensions, Nucl. Acids Res. 36: D528-33.