Maternal nutrition: how is Eastern and Southern Africa faring and what needs to be done?

Salam Rehana A¹, Syed Bushra¹, Syed Sadia¹, Das Jai K¹, Zagre Noel M², Rayco-Solon P², Bhutta Zulfigar A^{1,3}

- 1. Center of Excellence in Woman and Child Health, Aga Khan University, Karachi, Pakistan
- 2. UNICEF Regional Office for East and Southern Africa, Nairobi, Kenya
- 3. Center for Global Child Health, Hospital for Sick Children, Toronto

Abstract

Background: The progress in key maternal health indicators in the Eastern and Southern Africa Region (ESAR) over the past two decades has been slow.

Objective: This paper analyzed available information on nutrition programs and nutrition-specific interventions targeting maternal nutrition in the ESAR and proposes steps to improve maternal nutrition in this region.

Methods: Search was conducted in relevant databases. Meta-analysis was done where there was sufficient data, while data from the nutrition programs was abstracted for objectives, settings, beneficiaries, stakeholders, impact of interventions and barriers encountered during implementation.

Results: Findings from our review suggest that multiple nutrition programs are in place in the ESAR; including programs that directly address nutrition indicators and those that integrate corresponding sectors like agriculture, health, education, and water and sanitation. However, their scale and depth differ considerably. These programs have been implemented by a diverse range of players including respective government ministries, international agencies, non government organisations and the private sector in the region. Most of these programs are clustered in a few countries like Kenya, Uganda and Ethiopia while others e.g. Comoros, Somalia and Swaziland have only had a limited number of initiatives.

Conclusion: These programs have been associated with some improvements in overall maternal health and nutritional indicators; however these are insufficient to significantly contribute to the progress in the region. Efforts should be prioritized in countries with the greatest burden of maternal undernutrition and associated risk factors with a focus on existing promising interventions to improve maternal nutrition.

Keywords: Maternal nutrition, Eastern and Southern Africa, undernutrition

DOI: http://dx.doi.org/10.4314/ahs.v15i2.28

Introduction

Nutrition status of mother, both undernutrition (body mass index (BMI) $<18.5 \text{ kg/m}^2$) and overweight (BMI) > 25 kg/m²), are intricately linked to pregnancy outcomes and later on infant and child nutrition and health¹. Maternal malnutrition is a key contributor to poor fetal growth, intrauterine growth restriction (IUGR) and consequent low birth weight (LBW). These can in turn

Corresponding author:

Bhutta Zulfiqar A Founding Director, Center of Excellence in Women and Child Health, Aga Khan University, Karachi- 74800, Pakistan Email: zulfiqar.bhutta@aku.edu contribute to infant and child undernutrition, increased morbidity and mortality and are also associated with long-term, irreversible cognitive, motor and health impairments²⁻⁵. Likewise, short maternal stature, often a result of childhood stunting in girls, is a significant risk factor for obstructed labour and caesarean delivery. On the other hand, maternal overweight and obesity are associated with excess maternal morbidity, preterm birth and increased infant mortality³ as well as increased risk of childhood obesity continuing into adolescence and early adulthood⁵.

Besides malnutrition, maternal infections especially malaria and HIV/AIDS also contribute majorly towards maternal undernutrition and adverse pregnancy outcomes. According to the global burden of diseases 2010, child and maternal undernutrition risk factors including maternal micronutrient deficiencies, suboptimal breastfeeding and childhood underweight are collectiveden⁶ contributing to at least a fifth of maternal deaths along with the increased probability of poor pregnancy outcomes⁷. These are most prevalent in the regions of South East Asia, South America and Africa, with some countries in Eastern and Southern Africa Region (ESAR) having maternal undernutrition prevalence rate as high as 35%. Despite the declining trend over the Maternal nutrition in Eastern and Southern Africa: past few decades, the prevalence of low BMI (<18.5 kg/m²) among women of reproductive age (WRA) in Africa and Asia still looms higher than 10%¹. The eastern, northern and western African regions have shown some improvements; however in southern Africa the

ly accountable for almost 7% of the global disease bur-situation has not improved or might have even worsened⁸. Simultaneously, prevalence of overweight (BMI \geq 25 kg/m²) and obesity (BMI \geq 30 kg/m²) among WRA has been rising in all regions of the world and reached more than 30% and 10% globally and in Africa respectively¹.

ESAR stretches from the Red Sea in the north to the Cape of good hope in the south encompassing 21 countries specific to United nations international children's emergency fund (UNICEF) and takes into account only developing countries where a UNICEF office is deemed relevant (Figure 1).

Figure 1: Countries in the UNICEF ESAR



Source: UNICEF

EASTERN		SOUTHERN
Burundi	Mauritius	Botswana
Comoros	Mozambique	Lesotho
Djibouti	Rwanda	Namibia
Eritrea	Somalia	South Africa
Ethiopia	Tanzania	Swaziland
Kenya	Uganda	
Madagascar	Zambia	
Malawi	Zimbabwe	

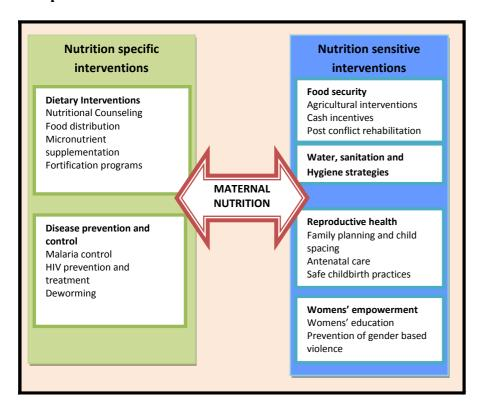
Most countries in the region belong to the group of ceptive prevalence (36.5%), family planning need satislower income countries while Angola, Lesotho and Swaziland are among the middle-income countries and Botswana, Namibia and South Africa among the upper middle income group⁹. These middle income countries in southern Africa are amongst the countries with the highest gross national income, however, severe income inequalities exist in the middle income group countries as well.

The progress in key maternal health indicators over the past two decades has been painfully slow in the ESAR; with merely 1% reduction in maternal anemia and a decline in maternal mortality from 638 to 409 per 100,000 live births. The available data from the recent demographic health surveys (DHS) and multiple indicator cluster surveys (MICS) for ESAR countries suggests high prevalence of both undernutrition (BMI <18.5 kg/m^2) and overweight (BMI $\geq 25 kg/m^2$) at 14% and 15% respectively with a prevalence of undernutrition as high as 40% in some countries like Eritrea. Recent analysis reveals that globally, Africa has the highest proportion of pregnant women with iron deficiency anemia (haemoglobin <110 g/L) at 20.3% and vitamin A deficiency (serum retinol <0.70 µmol/L) at 14.3%¹. Coverage rates for the evidence based interventions for maternal health across the life cycle including contra-

faction (48.7%), intermittent preventive treatment for malaria in pregnant women (IPTp) (28.3%), postnatal care (32.5%), iron/folic acid supplementation (53.2%), antenatal care (ANC) (1 visit: 82%, 4 visits: 51.5%) and skilled attendance at delivery (55.9%) also remain low. There are wide disparities across the extreme equity strata and coverage for contraceptive prevalence, ANC (at least 1 visit) and skilled delivery are well below 40% for the poorest quintiles of the population.

We undertook this review to assess available information on nutrition programs in the region and systematically review the data from studies focusing on nutritional interventions aimed at improving maternal nutrition in the ESAR countries. Our review was guided by a conceptual framework based on various interventions to improve maternal nutrition status either directly or indirectly (Figure 2). Nutrition specific interventions or programs include micronutrient supplementation, food fortification, food distribution, nutrition education and counseling, disease prevention and control including deworming, malaria and HIV; while nutrition sensitive interventions or programs include; agricultural interventions, water sanitation and hygiene (WASH) interventions, reproductive health and women empowerment and social protection.

Figure 2: Conceptual Framework



Methods

We searched electronic databases including Pubmed, Google Scholar, the Cochrane library, Popline, LILACS, CINAHL, EMBASE, Ministry of Health websites of respective countries, ELDIS, GREYLit, Partnerships for Health Reform, IDEAS, WHO, WFP, UNICEF and the World Bank databases up to March 2013 to identify relevant programs and interventions aimed at improving nutrition among WRA in the ESAR countries. All indexed publications including trials, quasi studies and pre-post evaluations were also identified and relevant papers were selected for abstraction. Hand search was done through the reference lists of the existing reviews and meta-analyses to identify relevant papers from the region.

We performed both qualitative and quantitative analysis for the included papers. Meta-analysis was done where there was sufficient data to do so, while qualitative analysis was done for all the identified papers. Data for program objectives, settings, beneficiaries, stakeholders, impact of interventions and barriers encountered during implementation was abstracted from the included programs. Indexed papers for the meta-analysis were abstracted for study design, study setting, target population, allocation concealment, blinding, randomization, generalizability of the intervention(s) and outcomes of interest. All the data was recorded in a standardized abstraction table. Two reviewers were responsible for data abstraction and any discrepancies found were resolved with consultation from the third reviewer.

Data extracted from articles included for meta-analysis was pooled and the results were expressed as relative risks (RR) for discrete data and mean difference (MD)

for continuous variables with respective 95% confidence intervals (CI). Generic inverse variance (GIV) method was used to calculate pooled estimates for discrete outcomes. Assessment of statistical heterogeneity was done by using p values and I² values and a p value of < 0.05 and I² of > 30% was indicative of high heterogeneity and in these instances, cause was sought and a random effects model was used. All analyses were performed using Review Manage 5.2.

Results

We report the findings from the nutrition specific and sensitive programs and meta-analysis separately below: Findings from the nutrition programs:

Most of the programs in the ESAR were focused on agricultural interventions followed by the interventions to prevent and manage infection (including HIV/AIDS and malaria), family planning and reproductive health. A substantial number of large scale programs were also found on food fortification and food provision along with post-crisis rehabilitation. There were programs on financial incentives, nutrition education, micronutrient supplementation, gender based violence prevention and very few on substance abuse. Most of these programs were implemented in collaborations with the respective government ministries and international agencies whereby the agencies provided support via funding or technical assistance, while governments were responsible for the implementation. Some of the programs were completely assisted by the international agencies alone or in partnership with the for-profit private sector. A few programs were solely run by government or through the support from NGOs. Figures 3a and 3b shows the distribution of programs in the ESAR coun-

Figure 3a: Large Scale Nutrition Specific Programs in ESAR countries

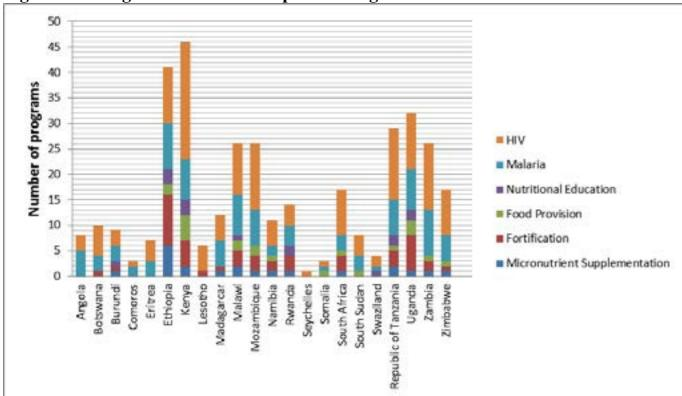
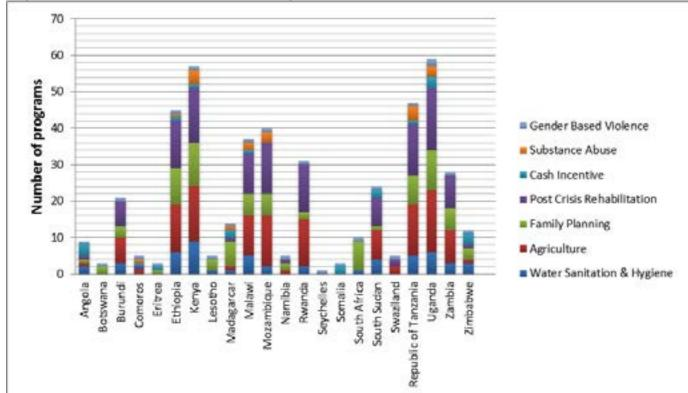


Figure 3b: Nutrition Sensitive Programs in ESAR countries



Nutrition specific programs: Programs aimed at directly improving nutrition status included micronutrient supplementation, food fortification and prevention and management of infections like malaria and HIV/AIDS. A greater number of such programs were seen in Ethi- on nutrition specific objectives while infection control

opia, Kenya, and Uganda while Swaziland and Comoros had relatively fewer numbers of micronutrient supplementation and food fortification programs. Most of the supplementation and fortification programs focused programs majorly focused on prevention and management and lacked nutrition specific evaluations; however, some of these infection control programs included micronutrient supplementation as a part of the package.

Micronutrient supplementation programs especially iron/folic acid supplementation for pregnant women have led to increased coverage and compliance with a resultant decline in anemia among pregnant women and WRA¹⁰. National level data indicates that in the year 2008, Kenya had a 69% coverage for maternal iron/ folic acid supplementation, while the coverage in Malawi and Zambia were 76% and 84% respectively¹¹. For some countries like Ethiopia, despite a large number of existing micronutrient supplementation programs, the coverage remains low (17% in 2008)11, perhaps suggesting more targeted delivery of the interventions. Maternal anemia rates in these countries have also shown declining trends as in Kenya as it has declined from 54% in 1990 to 34% in 2012; and similar trends have been seen in Uganda (a decrease from 49% to 33%) and Ethiopia (decline from 37% to 22%) during the same time period¹². However Swaziland achieved a minor decline of about 6% during the same period, reflecting a need for more attention in some countries¹².

In 2002, the health ministries of ESAR countries passed a resolution to initiate and promote food fortification initiative which was subsequently launched in 2004. Based on the latest data available by flour fortification initiative (FFI), four countries have mandatory iron fortification in wheat and maize i.e. Kenya, Rwanda, South Africa and Uganda¹³. The activities of the fortification projects are directed towards producing enhanced quality of food available to the public. Universal salt iodization program has proved to be a great success in sustainable elimination of iodine deficiency. Countries such as Burundi (98%), Kenya (98%), Rwanda (99%), Uganda (96%) and Zimbabwe (94%) have greatly benefited from salt iodization and achieved almost universal coverage for households consuming adequately iodized salt (15 parts per million or more) in 2012¹⁴.

Other countries in the region reporting an encouraging coverage in 2012 include; Comoros (82%), Lesotho (84%), Botswana (95%) and Namibia (63%), however much has to be done for countries such as Djibouti, HIV incidence has dramatically reduced from 2001 Ethiopia and Somalia that currently have very low coverage for salt iodization¹⁴. Some programs have also used iron fortified bread as well as vitamin A fortified Zambia, by 50% in Zimbabwe and by 37% in Swaziland

cooking oil¹⁵ and surveillance data have reported decrease in neural tube defects due to folate fortification¹⁶. Moreover there has been a steady increase in the number of African countries since 2002 that have passed legislature to make food fortification of commodities such as flour mandatory or at least voluntary¹⁷. More recently bio-fortification programs have been seen in the region whereby food enriched with vitamin A, Vitamin B complex, zinc, iron and folic acid are being produced ¹⁸⁻²². There has been an increase in the initiatives of food fortification and coverage of a few like salt iodization has improved significantly in a few countries, but there is lack of evidence whether the quality was sufficient and met the standards desired for such a strategy to make maximal impact.

Infection control programs mainly involved malaria and HIV/AIDS preventive and control measures. Malaria control programs in the region comprise of free distribution of insecticides treated nets (ITNs), redeemable coupons/vouchers for ITNs, insecticide spraying, IPTp and environmental vector control measures^{23, 24}. These programs have led to an increased ITN ownership and usage and have also led to substantial improvements in IPTp coverage to above 90% in countries like Tanzania, Uganda, Kenya, Zambia, Malawi, Ethiopia and Mozambique; followed by 69% and 63% for Zambia and Tanzania in 2012⁷. However these coverage rates are still inadequate to meet the endemic burden of malaria for some countries in the region like Somalia and Swaziland where the coverage still remained 1% and 9.9% respectively in 2012⁷. Various HIV/AIDS targeted programs have been launched and have varied in the interventions and services delivered ranging from policy making, HIV prevention and treatment, monitoring and evaluation of HIV/AIDS services, nutrition in HIV to providing support to orphans and vulnerable children (OVC) affected by HIV/AIDS. These programs have significantly increased HIV testing during pregnancy and have led to an increase in the number of women having access to HIV testing and getting antiretroviral therapy (ART)²⁵. HIV prevention programs have also led to a decrease in risky sexual behaviors as well as an increase in number of people reporting condom use in their last sexual encounter⁶.

to 2011 by 41% in South Africa, by 73% in Malawi, by 71% in Botswana, by 68% in Namibia, by 58% in

which has the highest HIV prevalence in the world^{26,27}. holds, community mobilization and training to empow-Ethiopia achieved a 90% reduction in the rate of new HIV infections in the last decade. However, countries such as Tanzania, Kenya, Mozambique and Uganda currently still have some of the highest HIV prevalence rate in the ESAR²⁶ reflecting the need for more programs in these countries. The coverage of effective antiretroviral regimens in low- middle- income countries for preventing mother to child transmission (MTCT) completely. A recent report suggests that on average, nearly half of all children newly infected with HIV in the 20 countries of Africa surveyed were acquiring HIV during breastfeeding, due to low antiretroviral coverage pregnant women living with HIV received antiretroviral medicines than in 2009^{27,28}. Three countries in the region (Botswana, Namibia and Rwanda) have attained universal access to ART, which is achieving more than 80% coverage, while Botswana, Namibia and Zambia have further met their goal of providing antiretroviral medicines to 90% of the potential women in 2012^{25} .

Nutrition sensitive programs: Among the programs that broadly addressed nutrition, a large number of programs involved family planning and reproductive health initiatives that led to an increase in knowledge and contraception prevalence rate along with increasing number of women completing at least three antenatal visits during pregnancy and institutional deliveries ²⁹⁻³¹. Kenya, Tanzania and Uganda have successfully improved the number of pregnant women receiving at least 1 antenatal visit at 92%, 94% and 88% respectively in 2012⁷. However the contraception prevalence in some countries stays disappointing; with Kenya, Swaziland and Ethiopia having a current contraceptive prevalence rate of 46%, 65% and 29% respectively 20127.

Africa lags behind on the WASH measures as safe drinking water was available to 66% of the population small holder farmers to start and sustain their businessin 2010, which has increased from 61% in 2000 and has a wide equity gap (urban: 85% and rural 54%), while population having access to improved sanitation facility is 40% in 2010, up from 37% in 2000 (urban: 54% and rural: 31%)7. The programs to improve WASH measures included rehabilitation or construction of new water points and wells along with protection from ground water pollution, provision of piped water to house-

er the target population to maintain the newly constricted or rehabilitated water infrastructure. Sanitation was improved by the construction of latrines in various settings; within households, schools as well as public places. New sewage disposal and treatment plants were a feature of a small number of the programs.

Hygiene was improved by rural community education sessions, which entailed information dissemination on is 57% in 2011, and still a lot is desired to eliminate it hand washing, hygienic food preparation as well as safe waste disposal. Many encouraging results have been reported, such as an increasing number of rural households having access to improved water and sanitation sources as well as having the facility of piped water beduring this period. Although in 2012, 375,000 more ing delivered to their home³². Moreover, a substantial number of community members have been educated on the importance of hygiene, a fact which is represented in the large number of households that have incorporated these practices in their daily routines as a result of the community led total sanitation program (CLTS)³³⁻³⁵. But these programs need to be implemented at larger or national scale in order to achieve wider gains. A steady progress has been made in provision of access to safe drinking water in Ethiopia and Malawi reporting 93% and 84% access respectively in 20127. Uganda and Tanzania have also been making progress, with an encouraging coverage of 70% and 59% respectively in 2012⁷. However countries such as Kenya, Malawi, Uganda, Somalia and Mozambique require renewed efforts as the coverage is still below the 50% mark in 2012⁷.

> Investing in agricultural sector aims to strengthen the economy, foster poverty alleviation, household financial security, food security and food diversity of countries in the ESAR. The interventions employed in these programs include small holder farmer training in the latest farming techniques and technology, irrigation infrastructure rehabilitation, improved seeds and fertilizer provision, as well as instituting a loaning system to help es. Another area of focus was to provide farmers with access to markets and equipping them with the tools necessary to be competitive in their trade. Impact of these programs has been multifold in the areas where they were implemented, as evidenced by the increase in the hectors of unused land that has been brought under cultivation as a result of introduction of farmers to new farming techniques, provision of cultivating

new irrigation systems³⁶. The provision of improved seeds and fertilizers to farmers has resulted in not only a higher yield of cash crops such as cotton, but has also contributed to crop diversity as well as quality, all of which has had a beneficial impact of small holder farmers in the trade market³⁶. Moreover the effect on household security was evident in the boost in the monthly income incurred by the farmers³⁷. Established in 2003 by the African Union, Comprehensive Africa Agriculture Development Program (CAADP), an African owned initiative to boost agricultural productivity by extending the area under sustainable land management and reliable water control, improving rural infrastructure and trade-related capacities for market access, increased food supply, reducing hunger and improving responses to food emergencies and improving agricultural research, technology dissemination and adoption. National governments have committed to increasing their agricultural investment by at least 10% of the national budget for average annual growth of 6 per cent in agriculture by 2015. However, most of these programs have reported direct agriculture impact, and does not quite clearly outline impacts on nutrition indicators. Notably, most such programs did not include nutrition impacts as part of the overall objectives.

Implementation barriers: Most of the programs reported administrative barriers in implementation including delays in procurement, lack of communication and coordination between implementing agencies, lack of project monitoring and evaluation, high staff turnover, challenges in obtaining transportation to project

tools such as tractors, as well as the construction of area and inability to meet demands of the target population. Lack of political will and good governance has also been reported as evidenced by delays due to lack of authorization from local authorities and lack of support from government organizations. The most common financial problem identified was lack of long term financial sustainability and delays in release of funds leading to interruption in service. Environmental issues were mostly related to natural disasters such as floods or droughts leading to delays in product distribution to target population due to physical inaccessibility. A major setback of these programs is the lack of rigorous evaluation designs and monitoring mechanisms. Most of the nutrition sensitive programs including agricultural programs, WASH strategies, sexual and reproductive health and infection prevention and control, did not include nutrition specific objectives and indicators in the evaluation plan; hence making it more challenging to draw conclusions on their effectiveness on maternal nutrition indicators.

Findings from the Meta-analysis

We included 39 indexed studies for the systematic review and meta-analysis conducted in ESAR countries; of which 37 were randomized controlled trials while 2 were pre-post intervention studies. 10 studies were conducted in Tanzania, 6 each in Uganda and Kenya, 5 each in Malawi and South Africa, 3 each in Zimbabwe and Mozambique and 1 in Ethiopia. Five studies involved interventions in adolescent girls, aged 12 to 18 years while the rest involved adult pregnant or lactating women. Table 1 summarizes the findings from the systematic review.

Table 1: Summary of results from the systematic review of nutrition specific interventions

	- ·
Intervention Description	Estimates
Iron supplementation:	Significant impacts: Serum ferritin (11.49, 95% CI: 7.38, 15.60),
Analysis from five studies comparing daily or	hemoglobin (0.49, 95% CI: 0.25, 0.73)
weekly supplementation of ferrous sulfate with a	
dose of 200 to 400mg with no iron	
supplementation	
Vitamin A supplementation:	HIV -ve women: Non-significant impacts: Maternal hemoglobin (-0.01,
Five studies evaluated the impact of vitamin A	95% CI: -0.19, 0.16), change in maternal hemoglobin (-0.08, 95% CI: -0.35,
supplementation with synthetic vitamin A in	0.18)
doses of 5000 IU, 10 000 IU and 25 000 IU for	HIV +ve women: Significant impacts: birth weight (83.35, 95% CI:
pregnant and lactating women. Three of these	69.65,97.05)
studies were done among HIV positive women.	Non-significant impacts: weight at 6 months (23.89, 95% CI: -111.35, 159.13), length at 6 months (0.05, 95% CI: -0.24, 0.34), anemia at 1 year (1.01, 95% CI: 0.93, 1.10)
Food products for improving vitamin A status	Significant impacts: Serum retinol (0.20, 95% CI: 0.07, 0.33)
Two studies evaluated the impact of using fruits,	
vegetables and oils including carrots, papayas,	
sunflower oil, red palm oil and ß carotene to	
improve vitamin A status in post partum women.	
Multiple micronutrient (MMN)	HIV -ve women: Significant impact: hemoglobin (0.73, 95% CI: 0.46,
supplementation:	1.01), serum ferritin (4.58, 95% CI: 4.06, 5.09)
MMN supplementation involved supplementation	Non-significant impact: serum retinol (0.00, 95% CI: -0.07,0.07)
of pregnant and lactating women with at least	HIV +ve women: Significant impacts: risk of severe sub clinical mastitis
three micronutrients compared to or two or less	(1.46, 95% CI:1.15, 1.86)
micronutrients. Five of the studies were done in a	Non-significant impacts: risk of moderate sub clinical mastitis (1.03, 95%
HIV negative population while the rest were done	CI: 0.66, 1.63), risk of shedding HIV-1 virus in vaginal and cervical
in HIV infected women	specimens (1.18, 95% CI: 0.91, 1.52)
	Pregnant and lactating women: Significant impacts: birth weight (104.96,
	95% CI: 39.97, 169.95), LBW (0.83, 95% CI: 0.73, 0.95), SGA (0.80, 95%
	CI: 0.71, 0.90), anemia in infants (0.87, 95% CI: 0.79, 0.96), diarrhea in
	children (1.05, 95% CI: 1.01, 1.10), eczema in children (1.36, 95% CI: 1.07,
	1.74)
	Non-significant impact: preterm birth (0.86, 95% CI: 0.67, 1.10)
Macronutrient supplementation:	Non-significant impact: maternal weight at 6 months post partum (-0.21,
Data from two studies evaluated the impact of	95% CI: -1.65, 1.22)
lipid and milk based supplements among lactating	
HIV positive women for a duration of six months	
Malaria prevention:	IPTp use: Non-significant impacts: Malaria (1.15, 95% CI: 0.40, 3.27),
Six studies were included in the analysis, three	anemia (0.75, 95% CI: 0.53, 1.07), fetal loss (0.85, 95% CI: 0.52, 1.40),
focused on multiple dose treatment with	LBW (1.17, 95% CI: 0.82, 1.69)
sulfadoxine-pyrimethamine while two studies	ITN use: Significant impact: Peripheral parasitemia (0.74, 95% CI: 0.56,
focused on the use of ITNs in pregnancy and one	0.97)
study compared both ITN and IPTp use in	Non-significant impact: maternal anemia (0.88, 95% CI: 0.75, 1.03), febrile
pregnancy	illness (0.91, 95% CI: 0.68, 1.23)
Deworming:	Significant impacts: cord hemoglobin (0.51, 95% CI: 0.02, 1.00), diarrhea
Five studies evaluated the impact of treating	
pregnant women with one or more antihelmenthic	Non-significant impacts: Maternal anemia (1.04, 95% CI: 0.92, 1.17),
drugs in recommended doses	maternal hemoglobin (-0.08, 95% CI: - 0.32, 0.16), LBW (RR: 1.22, 95% CI: 0.63, 2.36), anemia at birth (0.96, 95%CI: 0.55, 1.66), birth weight (-
	0.02, 95% CI: -0.05, 0.02), incidence of malaria in children (0.99, 95% CI: 0.02, 1.07), programming (HP: 1.10, 05% CI: 0.02, 1.32) in children increased
	0.92, 1.07), pneumonia (HR: 1.10, 95% CI: 0.92, 1.32) in children increased
Interventions to prove tintimate and the	significantly.
Interventions to prevent intimate partner	Significant impacts: women empowerment (1.41, 95% CI: 1.22, 1.63)
violence:	Non-significant impacts: Vulnerability to violence (0.88, 95% CI: 0.50,
Two studies evaluated the impact of a	1.54)
microfinance intervention for empowering	
women	

Our analysis showed that daily or weekly iron supplementation versus no supplementation significantly improved serum ferritin and hemoglobin among pregnant women³⁸⁻⁴². Vitamin A supplementation among HIV positive women during pregnancy significantly improved birth weight with non-significant impacts on infants' weight and length at 6 months⁴³⁻⁴⁷. Using everyday food items including carrots, papayas, sunflower oil, red palm oil and ß carotene among postpartum women significantly increased serum retinol levels^{48,49}. Agricul-

tural interventions by promoting production and use of vitamin A rich sweet potatoes significantly increased vitamin A intake from orange sweet potato sources and serum retinol levels^{50,51}. Multiple micronutrient supplementation (MMN) among pregnant and lactating women significantly improved hemoglobin, serum ferritin, birth weight, small-for-gestational age (SGA), anemia in children with non-significant impact on serum retinol levels and preterm birth⁵²⁻⁶¹. Malaria prevention in pregnancy showed that the use of ITNs in pregnancy sig-

nificantly reduced the risk of peripheral parasitemia⁶²⁻⁶⁷. These findings should be interpreted with caution as limited number of studies were pooled for each intervention due to restricted region and population for inclusion. In addition the studies pooled in the meta-analysis were heterogeneous in terms of dose, duration and follow up period of the intervention. These findings were compared with recent reviews of the global evidence from the Lancet series on maternal child nutrition detailing the effectiveness of nutrition specific interventions to improve maternal nutrition and birth outcomes⁶⁸.

Discussion

Findings from our review suggest that multiple programs impacting nutrition are in place in the ESAR; including programs that directly address nutrition indicators and those that integrate corresponding sectors like agriculture, health, education, and water and sanitation. However, their scale and depth differ considerably. Nutrition directed programs in the region include micronutrient supplementation, food fortification, direct food provision and prevention and control of infectious diseases including HIV and malaria while broader programs focus majorly on agricultural interventions along with family planning, reproductive health, water and sanitation, reduction of gender-based violence, women's empowerment and cash incentives. These programs have been implemented by a diverse range of players including respective government ministries, international agencies, NGOs and the private sector in the region. Most of these programs are clustered in a few countries like Kenya, Uganda and Ethiopia while others e.g. Comoros, Somalia and Swaziland have only had a limited number of initiatives. During the last couple of years, many programs are being initiated and implemented in the region; however these donot appear in our review since they have started recently and their evaluations are not yet reported.

These programs have been associated with some improvements in overall maternal health and nutritional indicators; however these are insufficient to significantly contribute to the progress in the region. A major short coming is the lack of rigorous evaluation plans and nutrition specific objectives to measure the actual impact on relevant maternal nutrition indicators. Nutrition sensitive programs like agricultural and financial initiatives supporting women empowerment and even

infection control programs may broadly impact maternal nutrition in the region. However, it is challenging to gauge their contribution towards reduction in maternal undernutrition due to the lack of nutrition specific program objectives and evaluations. Key barriers and bottlenecks identified were the weak health systems, poor governance, limited financial and human resources, limited supplies and competing priorities that pose major barriers towards not only the implementation but also scale-up and sustainability of maternal nutrition programs.

Recommendations

- Focus should be on existing promising interventions to improve maternal nutrition including simple interventions like periconceptional folic acid supplementation/fortification, maternal balanced energy protein, vitamin A, multiple micronutrient and calcium supplementation, breast feeding promotion, appropriate complementary feeding, preventive zinc supplementation and management of acute malnutrition in children.
- Country specific plans should be devised which should be led by respective governments in collaboration with international agencies and other stakeholders.
- Targeted nutrition specific programs should be prioritized towards the countries with greatest burden of maternal undernutrition in the region including Swaziland, Comoros, Djibouti, Ethiopia and Somalia.
- Countries with highest HIV prevalence rate in the ESAR like Tanzania, Kenya, Mozambique and Uganda should be focused for implementing infection prevention and management programs.
- These interventions need to be properly packaged and delivered at scale through appropriate delivery channels in order to reach the masses.
- Nutrition-sensitive programs in ESAR need to be more nutrition sensitive by explicitly incorporating nutrition issues in the initial design, monitoring and evaluating nutrition impacts with specific/appropriate nutrition indicators and ensuring that there are no unintended negative consequences to nutrition from the programs like inconsistent strategies or duplication of efforts.
- Evaluations should follow rigorous study designs and gather high quality data with enhanced estimation methods for reliable outcome measures in order to gauge the actual impact of these intervention packages on maternal nutrition and identify the region specific best buys.

Conclusion

Maternal nutrition in ESAR is affected by a range of 9. UNICEF. Eastern and Southern Africa: Regional factors including chronic conflicts and emergencies, droughts and famines, periodic outbreaks and endemic infectious diseases, rampant poverty and inequities in access and utilization. Political stability and country leadership holds an unparalleled and pivotal role for any measures to take maximal impact and guaranteeing long term sustainability. If ensured, this could go a long way in reducing the funding gap and promotion domestic investments, especially from public sector programs. Public private partnership should be enhanced or scaled up at all levels with better coordination between the http://www.ffinetwork.org/global_progress/ various stakeholders in order to avoid duplication of and implementation of evidence based interventions, attention to the region specific contextual factors and SWCR2013 ENGLISH.pdf. transparent monitoring and evaluation, the ESAR region can move a step closer to achieving the goal of reducing maternal undernutrition.

References

- 1. Black RE, Victora CG, Walker SP, Bhutta ZA, Christian P, de Onis M, et al. Maternal and child undernutrition and overweight in low-income and middle-income www.ffinetwork.org/global_progress/index.php. countries. The Lancet, 2013.
- 2. Abu-Saad K, Fraser D. Maternal nutrition and birth outcomes. Epidemiologic reviews. 2010;32(1):5-25.
- 3. Kanade AN, Rao S, Kelkar RS, Gupte S. Maternal nutrition and birth size among urban affluent and rural women in India. J Am Coll Nutr. 2008 Feb;27(1):137-45.
- 4. Victora CG, Adair L, Fall C, Hallal PC, Martorell R, Richter L, et al. Maternal and child undernutrition: consequences for adult health and human capital. Lancet. 2008 Jan 26;371(9609):340-57.
- 5. Barker DJ, Clark PM. Fetal undernutrition and disease in later life. Rev Reprod. 1997 May;2(2):105-12.
- 6. Lim SS, Vos T, Flaxman AD, Danaei G, Shibuya K, Adair-Rohani H, et al. A comparative risk assessment of burden of disease and injury attributable to 67 risk factors and risk factor clusters in 21 regions, 1990-2010: a systematic analysis for the Global Burden of Disease Strengthening the National Food Fortification Pro-Study 2010. The Lancet. 2013;380(9859):2224-60.
- 7. WHO. Countdown to 2015. Building a Future for Women and Children. The 2012 Report. Available from: www.countdown2015mnch.org/reports-and-articles/2012-report.
- 8. UNICEF. A Snapshot of the Nutrition Situation in

- Africa. 2009.
- Overview. Accessed from: http://www.unicef.org/esaro/theregion old.html.
- 10. World Vision. Improving nutrition of women and children: the MICAH program. Available from: http:// www.pdfio.com/site/www.worldvision.ca/.
- 11. UNICEF. Tracking progress on child and maternal nutrition. 2008.
- 12. WHO. WHO global database on anemia. Last updated 2007.
- 13. Flour Fortification Initiative 2013. Available from:
- 14. UNICEF. The State of World's Children 2013: effort and promote synergies. With firm commitment Children with Disabilities. Available from http://www. unicef.org/sowc2013/files/Table_2_Stat_Tables_
 - 15. Elhakim N, Laillou A, El Nakeeb A, Yacoub R, Shehata M. Fortifying baladi bread in Egypt: reaching more than 50 million people through the subsidy program. Food Nutr Bull. 2012 Dec;33(4 Suppl):S260-71.
 - 16. GAIN. GAIN National Food Fortification Program; Available from: http://www.gainhealth.org/programs/gain-national-food-fortification-program.
 - 17. Flour Fortification Initiative. Available from: http://
 - 18. HarvestPlus. Improving nutrition through better staple food crops. Available from: www.eiard.org/.../ HarvestPlus%20-%20Improving%20nutrition%20
 - 19. Flour Fortification Initiative. Available from: http:// www.ffinetwork.org/.
 - 20. PATH. Sweet Potato Action for Security and Health in Africa Project (MAMA -SASHA). Available from: http://www.path.org/projects/sweetpotato-project. php.
 - 21. World Bank.GAIN National Food Fortification Program. Available from: http://www.worldbank. org/projects/P090137/gain-national-food-fortification-program?lang=en.
 - 22. DO B. Social determinants of health: Food fortification to reduce micronutrient deficiency in Uganda. gramme. Draft background paper.
 - 23. The World Bank. Zambia Malaria Booster Project. Available from: http://www.worldbank.org/projects/ P096131/zambia-malaria-booster-project?lang=en.
 - 24. USAID. President's Malaria Initiative Malaria Operational Plan (MOP) Malawi. Available from: pmi.gov/ countries/mops/fy12/malawi_mop_fy12.pdf

- 25. USAID. The Clinical HIV/AIDS Services strength- ince, Mozambique. Food and nutrition bulletin. 2005 ening project in Sofala, Manica and Tete (CHASS-SMT) in Mozambique. Available from: http://www.chasssmt. com/
- 26. The World Bank. World Development Indicators database. Available from: data.worldbank.org/data-catalog/world-development-indicators.
- 27. UNAIDS World AIDS Day Report, 2012.
- 28. The World Bank. Second Multisectoral STI/ HIV/AIDS Prevention project 2005-2014. Available from: http://www.worldbank.org/projects/P090615/ second-multisectoral-stihivaids-prevention-project?lang=en.
- 29. Associates A. Scaling Up Family Planning in Zambia. Available from: http://abtassociates.com/PDFS/ Zambia-SUFP-Project-Brief_Final.aspx.
- 30. USAID. Voices from the Village: Improving Lives through CARE's Sexual and Reproductive Health Programs. Going the Extra Mile to Provide and Sustain Family Planning Services in Remote Madagascar.
- 31. The World Bank. Zimbabwe's Health Results based Financing. Available from: http://web.worldbank. org/external/projects/main?pagePK=51351038&piP-K=51351152&theSitePK=40941&projid=P125229.
- 32. The World Bank. Urban Water Sector Project, Burkina Faso. Available from: http://documents.worldbank. org/curated/en/2013/05/17727672/burkina-faso-urban-water-sector-project-p106909-implementation-status-results-report-sequence-08.
- 33. CLTS Programme, Malawi (2009). Available from http://www.communityledtotalsanitation.org/sites/ communityledtotalsanitation.org/files/Programme_ Overview for Donor Visit.pdf
- 34. The World Bank. Sanitation Project Cameroon 2011-2015. Available from: http://www.worldbank. org/projects/P117102/sanitation-project?lang=en.
- 35. Community led Total Sanitation. Available from: http://www.communityledtotalsanitation.org/.
- 36. The World Bank. Emergency Support to Enhance Food Security (ESEFS) Project, Benin. Available from: http://documents.worldbank.org/curated/ en/2012/06/16537457/benin-emergency-support-enhance-food-security-project-benin-emergency-support-enhance-food-security-project.
- 37. IFDC. The Cassava Plus Project Nigeria. Available and_West_Africa_Division/Cassava-Plus/.
- 38. Horjus P, Aguayo VM, Roley JA, Pene MC, Meershoek SP. School-based iron and folic acid supplementation for adolescent girls: findings from Manica Prov- 48. Lietz G, Henry CJ, Mulokozi G, Mugyabuso JK,

- Sep;26(3):281-6.
- 39. Haidar J, Umeta M, Kogi-Makau W. Effect of iron supplementation on serum zinc status of lactating women in Addis Ababa, Ethiopia. East African medical journal. 2005 Jul;82(7):349-52.
- 40. Beasley NM, Tomkins AM, Hall A, Lorri W, Kihamia CM, Bundy DA. The impact of weekly iron supplementation on the iron status and growth of adolescent girls in Tanzania. Tropical medicine & international health: TM & IH. 2000 Nov;5(11):794-9.
- 41. Leenstra T, Kariuki SK, Kurtis JD, Oloo AJ, Kager PA, ter Kuile FO. The effect of weekly iron and vitamin A supplementation on hemoglobin levels and iron status in adolescent schoolgirls in western Kenya. European journal of clinical nutrition. 2009 Feb;63(2):173-82.
- 42. Beard JL, Hendricks MK, Perez EM, Murray-Kolb LE, Berg A, Vernon-Feagans L, et al. Maternal iron deficiency anemia affects postpartum emotions and cognition. The Journal of nutrition. 2005 Feb;135(2):267-72.
- 43. van den Broek NR, White SA, Flowers C, Cook JD, Letsky EA, Tanumihardjo SA, et al. Randomised trial of vitamin A supplementation in pregnant women in rural Malawi found to be anaemic on screening by HemoCue. BJOG: an international journal of obstetrics and gynaecology. 2006 May;113(5):569-76.
- 44. Semba RD, Kumwenda N, Taha TE, Mtimavalve L, Broadhead R, Garrett E, et al. Impact of vitamin A supplementation on anaemia and plasma erythropoietin concentrations in pregnant women: a controlled clinical trial. European journal of haematology. 2001 Jun;66(6):389-
- 45. Kumwenda N, Miotti PG, Taha TE, Broadhead R, Biggar RJ, Jackson JB, et al. Antenatal vitamin A supplementation increases birth weight and decreases anemia among infants born to human immunodeficiency virus-infected women in Malawi. Clinical infectious diseases: an official publication of the Infectious Diseases Society of America. 2002 Sep 1;35(5):618-24.
- 46. Villamor E, Saathoff E, Bosch RJ, Hertzmark E, Baylin A, Manji K, et al. Vitamin supplementation of HIV-infected women improves postnatal child growth. The American journal of clinical nutrition. 2005 Apr;81(4):880-8.
- 47. Fawzi WW, Msamanga GI, Kupka R, Spiegelman from: http://www.ifdc.org/Projects/Recent2/North D, Villamor E, Mugusi F, et al. Multivitamin supplementation improves hematologic status in HIV-infected women and their children in Tanzania. The American journal of clinical nutrition. 2007 May;85(5):1335-43.

- Ballart A, Ndossi GD, et al. Comparison of the effects the hemoglobin concentration of pregnant Tanzanian of supplemental red palm oil and sunflower oil on maternal vitamin A status. The American journal of clinical nutrition. 2001 Oct;74(4):501-9.
- M. Supplementing lactating women with pureed papaya and grated carrots improved vitamin A status in a placebo-controlled trial. The Journal of nutrition. 2001 5;356(14):1423-31. May;131(5):1497-502.
- G, Nandutu Masawi A, et al. Introduction of beta-carotene-rich orange sweet potato in rural Uganda resulted in increased vitamin A intakes among children and women and improved vitamin A status among children. The Journal of nutrition. 2012 Oct;142(10):1871-80.
- D, Moursi M, et al. A large-scale intervention to introduce orange sweet potato in rural Mozambique increases vitamin A intakes among children and women. The British journal of nutrition, 2012 Jul 14;108(1):163-76.
- 52. McClelland RS, Baeten JM, Overbaugh J, Richardson BA, Mandaliya K, Emery S, et al. Micronutrient supplementation increases genital tract shedding of HIV-1 in women: results of a randomized trial. Journal of acquired immune deficiency syndromes (1999). 2004 Dec 1;38(5):716-22. 15;37(5):1657-63.
- 53. Arsenault JE, Aboud S, Manji KP, Fawzi WW, Villamor E. Vitamin supplementation increases risk of subclinical mastitis in HIV-infected women. The Journal tent preventive treatment of malaria during pregnancy of nutrition. 2010 Oct;140(10):1788-92.
- 54. Gomo E, Filteau SM, Tomkins AM, Ndhlovu P, Michaelsen KF, Friis H. Subclinical mastitis among HIV-infected and uninfected Zimbabwean women participating in a multimicronutrient supplementation trial. Transactions of the Royal Society of Tropical Medicine and Hygiene. 2003 Mar-Apr;97(2):212-6.
- 55. Coutsoudis A, Pillay K, Spooner E, Kuhn L, Coovadia HM. Randomized trial testing the effect of vitamin A supplementation on pregnancy outcomes and early mother-to-child HIV-1 transmission in Durban, South Africa. South African Vitamin A Study Group. AIDS (London, England). 1999 Aug 20;13(12):1517-24.
- 56. Latham MC, Ash DM, Makola D, Tatala SR, Ndossi GD, Mehansho H. Efficacy trials of a micronutrient dietary supplement in schoolchildren and pregnant women in Tanzania. Food & Nutrition Bulletin. 2003;24(Supplement 2):120-8.
- 57. Makola D, Ash DM, Tatala SR, Latham MC, Ndossi G, Mehansho H. A micronutrient-fortified beverage prevents iron deficiency, reduces anemia and improves ternational health: TM & IH. 1998 Mar;3(3):197-204.

- women. The Journal of nutrition. 2003 May;133(5):1339-
- 58. Fawzi WW, Msamanga GI, Urassa W, Hertzmark 49. Ncube TN, Greiner T, Malaba LC, Gebre-Medhin E, Petraro P, Willett WC, et al. Vitamins and perinatal outcomes among HIV-negative women in Tanzania. The New England journal of medicine. 2007 Apr
- 59. Friis H, Gomo E, Nyazema N, Ndhlovu P, Krarup 50. Hotz C, Loechl C, Lubowa A, Tumwine JK, Ndeezi H, Kaestel P, et al. Effect of multimicronutrient supplementation on gestational length and birth size: a randomized, placebo-controlled, double-blind effectiveness trial in Zimbabwe. The American journal of clinical nutrition. 2004 Jul;80(1):178-84.
- 60. Tatala SR, Ash D, Makola D, Latham M, Ndosi G, 51. Hotz C, Loechl C, de Brauw A, Eozenou P, Gilligan Grohn Y. Effect of micronutrient fortified beverage on nutritional anaemia during pregnancy. East African medical journal. 2002 Nov;79(11):598-603.
 - 61. Fawzi W, Msamanga G, Antelman G, Xu C, Hertzmark E, Spiegelman D, et al. Effect of prenatal vitamin supplementation on lower-genital levels of HIV type 1 and interleukin type 1 beta at 36 weeks of gestation. Clinical infectious diseases: an official publication of the Infectious Diseases Society of America. 2004 Mar
 - 62. Msyamboza KP, Savage EJ, Kazembe PN, Gies S, Kalanda G, D'Alessandro U, et al. Community-based distribution of sulfadoxine-pyrimethamine for intermitimproved coverage but reduced antenatal attendance in southern Malawi. Tropical medicine & international health: TM & IH. [Evaluation Studies Multicenter Study Research Support, Non-U S Gov't]. 2009;14(2):183-9.
 - 63. Shulman CE, Dorman EK, Cutts F, Kawuondo K, Bulmer JN, Peshu N, et al. Intermittent sulphadoxine-pyrimethamine to prevent severe anaemia secondary to malaria in pregnancy: a randomised placebo-controlled trial. Lancet. 1999 Feb 20;353(9153):632-6.
 - 64. Challis K, Osman NB, Cotiro M, Nordahl G, Dgedge M, Bergstrom S. Impact of a double dose of sulphadoxine-pyrimethamine to reduce prevalence of pregnancy malaria in southern Mozambique. Tropical medicine & international health: TM & IH. 2004 Oct;9(10):1066-73.
 - 65. Shulman CE, Dorman EK, Talisuna AO, Lowe BS, Nevill C, Snow RW, et al. A community randomized controlled trial of insecticide-treated bednets for the prevention of malaria and anaemia among primigravid women on the Kenyan coast. Tropical medicine & in-

- 66. ter Kuile FO, Terlouw DJ, Phillips-Howard PA, cide-treated bednets and sulfadoxine-pyrimethamine in Hawley WA, Friedman JF, Kariuki SK, et al. Reduction of malaria during pregnancy by permethrin-treated bed nets in an area of intense perennial malaria transmission in western Kenya. The American journal of tropical medicine and hygiene. 2003 Apr;68(4 Suppl):50-60.
- 67. Njagi JK, Magnussen P, Estambale B, Ouma J, Mugo B. Prevention of anaemia in pregnancy using insecti-
- a highly malarious area of Kenya: a randomized controlled trial. Transactions of the Royal Society of Tropical Medicine and Hygiene. 2003 May-Jun;97(3):277-82. 68. Bhutta ZA, Das JK, Rizvi A, Gaffey MF, Walker N, Horton S, et al. Evidence-based interventions for improvement of maternal and child nutrition: what can be done and at what cost? Lancet. 2013 Jun 5.