## Dynamics of a stage–structure Rosenzweig–MacArthur model with linear harvesting in prey and cannibalism in predator

Lazarus Kalvein Beay and Maryone Saija

To cite this article:

L. K. Beay and M. Saija,"Dynamics of a stage-structure Rosenzweig-MacArthur model with linear harvesting in prey and cannibalism in predator", *Jambura J. Biomath*, vol. 2, no. 1, pp. 42–50, 2021

DOI: https://doi.org/10.34312/jjbm.v2i1.10470 © 2021 Author(s).

### Articles You may be interested in

Bifurkasi Hopf pada model prey-predator-super predator dengan fungsi respon yang berbeda

**D. Savitri and H. S. Panigoro** http://dx.doi.org/10.34312/jjbm.v1i2.8399

#### Impact of predator fear on two competing prey species

**D. Mukherjee** http://dx.doi.org/10.34312/jjbm.v2i1.9249

Bifurkasi Hopf pada model Lotka-Volterra orde-fraksional dengan Efek Allee aditif pada predator

H. S. Panigoro and D. Savitri http://dx.doi.org/10.34312/jjbm.v1i1.6908

Discrete-time prey-predator model with  $\theta$ -logistic growth for prey incorporating square root functional response

**P. K. Santra** http://dx.doi.org/10.34312/jjbm.v1i2.7660

A stage-structure Rosenzweig-MacArthur model with effect of prey refuge

L. K. Beay and M. Saija http://dx.doi.org/10.34312/jjbm.v1i1.6891





### **Jambura Journal of Biomathematics**

Jambura J. Biomath. Volume 2, Issue 1, pp. 42–50, June 2021 Journal Homepage: http://ejurnal.ung.ac.id/index.php/JJBM/index doi https://doi.org/10.34312/jjbm.v2i1.10470 E-ISSN: 2723-0317

Received: 7 May 2021, Accepted: 15 June 2021, Published Online: 15 June 2021

# Dynamics of a stage–structure Rosenzweig–MacArthur model with linear harvesting in prey and cannibalism in predator

Lazarus Kalvein Beay<sup>1,\*</sup>, Maryone Saija<sup>2</sup>

<sup>1</sup>Department of Education and Culture, Provincial Government of Moluccas, Ambon - Moluccas, Indonesia

<sup>2</sup>Department of Biology Education, Gotong Royong College of Teacher Training and Education, Masohi - Moluccas, Indonesia

\*Corresponding author. Email: kalvinbeay@gmail.com

#### Abstract

A kind of stage-structure Rosenzweig–MacArthur model with linear harvesting in prey and cannibalism in predator is investigated in this paper. By analyzing the model, local stability of all possible equilibrium points is discussed. Moreover, the model undergoes a Hopf–bifurcation around the interior equilibrium point. Numerical simulations are carried out to illustrate our main results.

Keywords: Stage-Structure; Rosenzweig-MacArthur Model; Linear Harvesting; Cannibalism; Stability; Hopf-Bifurcation

#### 1. Introduction

In the recent decade, mathematics ecology has become one of the dominant analytical scopes [1, 2]. It studies the reality of predator-prey interactions, including changes in population densities because of their interaction [3–5]. The famous modified one is a stage-structure Rosenzweig-MacArthur model defined by

$$\frac{dx_1}{dt} = rx_2 \left(1 - \frac{x_1}{k}\right) - \alpha x_1 - \frac{\beta x_1 x_3}{x_1 + n_1} 
\frac{dx_2}{dt} = \alpha x_1 - \delta_1 x_2 
\frac{dx_3}{dt} = \frac{\varphi \beta x_1 x_3}{x_1 + n_1} - \delta_2 x_3$$
(1)

where  $x_1$ ,  $x_2$  and  $x_3$  represents the densities of immature and mature prey as well as predator population at time t, respectively. We assume that the immature prey grows logistically with constant intrinsic rate r and k is the carrying capacity of the environment.  $\beta$  and  $n_1$  are maximum values which per capita reduction rate of immature prey can attain and measure the extent to which environment provides protection to immature prey.  $\alpha$  and  $\delta_1$  represent the surviving rate of immaturity to reach maturity and the per capita death rate of the mature prey, respectively. We assume that the predator does not attack and eat the mature prey. A conversion rate of the consumed prey into the predator birth is  $\varphi$ , and next,  $\delta_2$  denotes the per capita death rate of the predator [6–8].

Now, we consider the harvesting and cannibalism processes to modify the stage-structure predator-prey model in [6]. Theoretically, these two aspects can affect the existence of any populations in the system. For consumption and commercial, the immature prey and mature prey are continually being harvested at a linear function rate by various interested parties [9, 10]. The harvesting process changes the population density in the system [11–13]. Although there are several harvesting scheme exist such as threshold harvesting [14–17] which assumes the harvesting is stopped when the population density attains a constant level; and Michaelis-Menten (or nonlinear) harvesting [18–20] which assumes the harvesting has a saturation level, we prefer to employ the linear harvesting [3, 13] which is suitable for a large number of population density. This type of harvesting also fitted for some cases of bioeconomic resources such as fisheries and plantation. On the other hand, many scientists study the vigorous behaviors of the ecosystem with cannibalism. This circumstance represents the behavior of the species which consumes each others and impacts to the decrease of the population density. [21–26]. Another impact of the cannibalism process is to help provide a source of food in the system [21, 25, 26]. The combination of harvesting and cannibalism aspects in the system (1) is very appealing to investigate. As long as we know, The

stage-structure Rosenzweig-MacArthur model involving these two ecological component (linear harvesting in prey and canibalism in predator) has never been previously studied. Thus, the local dynamics of this model is the main novelty of our research.

Note that the local stability of the system (1) was investigated by Beay et al. [6]. Furthermore, dynamics of the system (1) with prey refuge was studied by Beay and Saija [7]. Next, in [8] Beay et al. consider intraspecific competition in the system. In this paper, we consider the immature prey and mature prey populations of model (1) where both populations are subjected to a constant rate of harvesting, where  $h_1$  and  $h_2$  represents linear harvesting rate of immature and mature preys, respectively. In addition, there is a process of cannibalism in the predator population.  $\frac{\sigma x_3^2}{x_3+\omega}$  denotes the cannibalism of the predator, where  $\sigma$  is the rate of cannibalism. The model with linear harvesting in prey and cannibalism in predator is

$$\frac{dx_1}{dt} = rx_2 \left(1 - \frac{x_1}{k}\right) - \alpha x_1 - \frac{\beta x_1 x_3}{x_1 + n_1} - h_1 x_1 
\frac{dx_2}{dt} = \alpha x_1 - \delta_1 x_2 - h_2 x_2 
\frac{dx_3}{dt} = \frac{\varphi \beta x_1 x_3}{x_1 + n_1} - \delta_2 x_3 - \frac{\sigma x_3^2}{x_3 + \omega}$$
(2)

Using the following transformation

$$(a,b,c,t) \rightarrow \left(\frac{x_1}{k},\frac{x_2}{k},\frac{\beta x_3}{rk},rt\right)$$

the model in system (2) can be simplified as

$$\frac{da}{dt} = b(1-a) - \phi a - \frac{ac}{a+m}$$

$$\frac{db}{dt} = \theta a - \delta b$$
(3)
$$\frac{dc}{dt} = \frac{\xi ac}{a+m} - \eta c - \frac{\mu c^2}{c+\psi}$$

where  $\phi = \frac{\alpha + h_1}{r}$ ,  $m = \frac{n_1}{k}$ ,  $\theta = \frac{\alpha}{r}$ ,  $\delta = \frac{\delta_1 + h_2}{r}$ ,  $\xi = \frac{\beta \varphi}{r}$ ,  $\eta = \frac{\delta_2}{r}$ ,  $\mu = \frac{\sigma}{r}$ , and  $\psi = \frac{\omega \beta}{rk}$ .

The paper is arranged as follows. In the next section, we analyze the existence and local stability of the all equilibrium points of system (3). In Section 3, we explore the existence of Hopf-bifurcation. Numerical simulations are performed in Section 4. We end this work with a conclusion.

#### 2. Existence and stability analysis of equilibrium points

It is easy to show that system (3) has three non-negative equilibrium points as follows.

- The extinction equilibrium  $E_0 = (0, 0, 0)$ , which there is no population in the habitat.
- The predator–free equilibrium  $E_1 = (a_1, b_1, 0)$ , which exists if

$$\theta > \phi \delta,$$
 (4)

where  $a_1 = \frac{\theta - \phi \delta}{\theta}$  and  $b_1 = \frac{\theta - \phi \delta}{\delta}$ . • The interior equilibrium  $E^* = (a^*, b^*, c^*)$ , i.e. all of species coexist, where  $a^*$  in the equilibrium point  $E^*$  is the positive solution of the cubic equation

$$A_1a^{*3} + A_2a^{*2} + A_3a^* + A_4 = 0,$$

where

$$\begin{split} A_1 =& \theta(\eta + \mu - \xi), \\ A_2 =& (\delta \phi - \theta)(\eta + \mu - \xi) + m\theta(2\eta + 2\mu - \xi), \\ A_3 =& m(\delta \phi - \theta)(2\eta + 2\mu - \xi) + m^2\theta(\eta + \mu) + \delta \psi(\xi - \eta), \\ A_4 =& m^2(\delta \phi - \theta)(\eta + \mu) - m\eta \delta \psi. \end{split}$$

The existence of positive root  $a^*$  of a cubic equation can be easily derived by Cardano's criteria. The detail of Cardano's criteria can be seen, for example, in [27] and is not discussed here. Furthermore, the values of  $b^*$  and  $c^*$  are respectively given by

$$b^* = \frac{\theta}{\delta}a^*$$
 and  $c^* = \frac{1}{\delta}\left[\theta(a^* + m) - (m\delta\phi + a^*(\theta a^* + \delta\phi + m\theta))\right].$ 

**Theorem 1.** For system (3), we have the following stability properties of its equilibrium points:

- (*i*) The equilibrium point  $E_0$  is locally asymptotically stable if  $\theta < \phi \delta$ .
- (ii) The equilibrium point  $E_1$  is locally asymptotically stable if  $\eta < \xi + \omega$ .
- (iii) The coexistence equilibrium point  $E^*$  is locally asymptotically stable if  $\tau_1 > 0, \tau_3 > 0$  and  $\tau_1 \tau_2 > \tau_3$  where  $\tau_1, \tau_2$  and  $\tau_3$  are defined as in the proof.

*proof.* Now to study the local stability of these equilibrium points, the Jacobian matrix from system (3) is determined as

$$J = \begin{pmatrix} -b - \phi - \frac{ac - a(a+m)}{(a+m)^2} & 1 - a & -\frac{a}{a+m} \\ \theta & -\delta & 0 \\ \frac{\xi cm}{(a+m)^2} & 0 & \frac{\xi a}{a+m} - \mu + \frac{\mu c^2 - 2\mu c(c+\psi)}{(c+\psi)^2} \end{pmatrix}$$
(5)

By analyzing the eigenvalues of the Jacobian matrix (5) at each equilibrium point, we have the following stability properties.

(i) The Jacobian matrix of the system (3) at  $E_0$  has eigenvalues  $\lambda_1 = -\eta$  and  $\lambda_{2,3} = -\frac{1}{2}B_1 \pm \frac{1}{2}\sqrt{B_1^2 - 4(\phi\delta - \theta)}$ , where  $B_1 = \delta + \phi > 0$ . If

$$<\phi\delta$$
, (6)

then  $\lambda_{2,3} < 0$ . This causes the equilibrium point  $E_0$  to be locally asymptotically stable.

(ii) The Jacobian matrix of the system (3) at  $E_1$  has eigenvalues  $\lambda_1 = \frac{\delta \phi[(\eta - \xi) - \omega]}{(1+m)\left(\theta - \frac{\delta \phi}{1+m}\right)}$ , and  $\lambda_{2,3} = -\frac{1}{2\delta}B_1 \pm \frac{\delta \phi}{1+m}$ 

$$\frac{1}{2\delta}\sqrt{B_1^2 - 4\delta^2(\theta - \phi\delta)}$$
, where  $B_1 = \delta^2 + \theta$ . If

$$\eta < \xi + \omega, \tag{7}$$

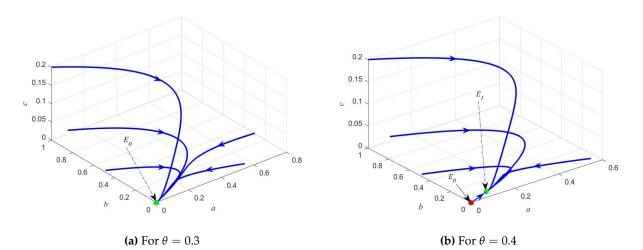
then  $\lambda_1 < 0$ , where  $\omega = \frac{\theta(\eta(1+m)+\xi)}{\delta\phi}$ . This causes the equilibrium point  $E_1$  to be locally asymptotically stable.

(iii) The characteristic equation of the Jacobian matrix of the system (3) at  $E^*$  is given by the following cubic equation

$$\lambda^3 + \tau_1 \lambda^2 + \tau_2 \lambda + \tau_3 = 0, \tag{8}$$

where

$$\begin{split} &\tau_{1} = \delta - (\vartheta_{1} + \vartheta_{5}), \\ &\tau_{2} = \vartheta_{1}\vartheta_{5} - [\delta(\vartheta_{1} + \vartheta_{5}) + \theta\vartheta_{2} + \vartheta_{3}\vartheta_{4}], \\ &\tau_{3} = \vartheta_{5}(\delta\vartheta_{1} + \theta\vartheta_{2}) - \delta\vartheta_{3}\vartheta_{4}, \\ &\vartheta_{1} = -b^{*} - \phi - \frac{a^{*}c^{*} - a^{*}(a^{*} + m)}{(a^{*} + m)^{2}}, \\ &\vartheta_{2} = 1 - a^{*}, \\ &\vartheta_{3} = -\frac{a^{*}}{a^{*} + m}, \\ &\vartheta_{4} = \frac{\xi c^{*}m}{(a^{*} + m)^{2}}, \\ &\vartheta_{5} = \frac{\xi a^{*}}{a^{*} + m} - \mu + \frac{\mu c^{*2} - 2\mu c^{*}(c^{*} + \psi)}{(c^{*} + \psi)^{2}}. \end{split}$$



**Figure 1.** Phase-portraits of the system (3) with parameter values:  $\phi = 0.6, m = 0.9, \delta = 0.6, \xi = 0.5, \eta = 0.2, \mu = 0.1, \psi = 0.09$ . The red and green circles represent unstable and stable equilibrium point, respectively.

The stability of  $E^*$  can be determined by the Routh-Hurwitz criterion, i.e.  $E^*$  is locally asymptotically stable if  $\tau_i > 0, i = 1, 3$  and

$$\tau_1\tau_2 - \tau_3 = (\vartheta_1 + \vartheta_5) \left[ \vartheta_3\vartheta_4 + \delta(\vartheta_1 + \vartheta_5 - \delta^2) \right] + \theta\vartheta_2(\vartheta_1 - \delta) - (\vartheta_1^2\vartheta_5 + \vartheta_1\vartheta_1^2) > 0.$$

#### 3. Existence of Hopf-bifurcation

In this part, we study the Hopf-bifurcation around the interior equilibrium point  $E^* = (a^*, b^*, c^*)$  of the system (3). We consider  $\xi$ ,  $\eta$ , and  $\mu$  as the bifurcation parameters.  $\xi = \frac{\beta \varphi}{r}$ ,  $\eta = \frac{\delta_2}{r}$ , and  $\mu = \frac{\sigma}{r}$  are chosen as the bifurcation parameters because *r* is strongly related to the growth of immature prey, which controls energy input in the predator-prey system. Furthermore  $\beta$ ,  $\varphi$ ,  $\sigma$ , and  $\delta_2$  are important parameters governing the exchange of energy from prey to predator as well as towards the extinction of predator.

**Theorem 2.** System (3) undergoes a Hopf-bifurcation around coexistence equilibrium  $E^* = (a^*, b^*, c^*)$  when parameter  $\xi$  passes through  $\xi^*$ , where  $\xi^*$  satisfies  $\tau_4(\xi^*) = \tau_1(\xi^*)\tau_2(\xi^*) - \tau_3(\xi^*) = 0$  provided that  $\delta > (\vartheta_1 + \vartheta_5)$  and  $\vartheta_1\vartheta_5 > [\delta(\vartheta_1 + \vartheta_5) + \theta\vartheta_2 + \vartheta_3\vartheta_4]$ .

*proof.* For  $\xi = \xi^*$ , by the condition  $\tau_4 = 0$ , the characteristic equation (8) from Theorem 1 can be written as

$$(\lambda^2 + \tau_2)(\lambda + \tau_1) = 0. \tag{9}$$

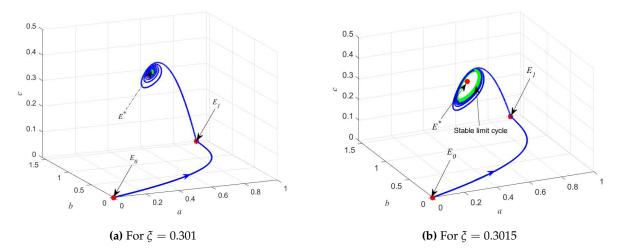
If  $\delta > (\vartheta_1 + \vartheta_5)$  and  $\vartheta_1 \vartheta_5 > [\delta(\vartheta_1 + \vartheta_5) + \theta \vartheta_2 + \vartheta_3 \vartheta_4]$ , then from the proof of Theorem 1, we have that  $\tau_1 > 0$ and  $\tau_2 > 0$ . The roots of equation (9) are  $\lambda_1 = -\tau_1$ , and  $\lambda_{2,3} = i\sqrt{\tau_2}$ . For any  $\xi$ , the characteristic roots are  $\lambda_1(\xi) = -\tau_1(\xi)$  and  $\lambda_{2,3}(\xi) = \kappa(\xi) \pm i\chi(\xi)$ . Substituting  $\lambda(\xi) = \kappa(\xi) \pm i\chi(\xi)$  into equation (9) and calculating the derivative, we get

$$M_1 \kappa' - M_2 \chi' + M_3 = 0,$$
  

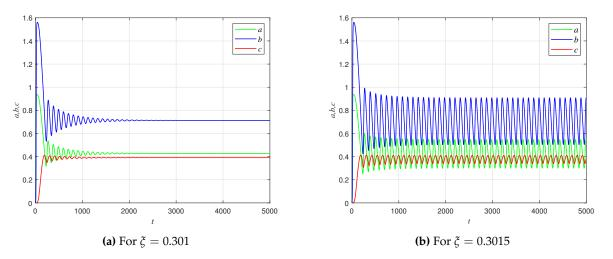
$$M_2 \kappa' + M_2 \chi' + M_4 = 0.$$
(10)

where

$$\begin{split} M_1 = & 3(\kappa^2 - \chi^2) + 2\tau_1 \kappa + \tau_2, \\ M_2 = & 6\kappa\chi + 2\tau_1\chi, \\ M_3 = & \tau_1'(\kappa^2 - \chi^2) + \tau_2'\kappa + \tau_3', \\ M_4 = & 2\tau_1'\kappa\chi + \tau_2'\chi. \end{split}$$



**Figure 2.** Phase-portraits of the system (3) with parameter values:  $\phi = 0.6$ , m = 0.9,  $\delta = 0.6$ ,  $\xi = 0.5$ ,  $\eta = 0.2$ ,  $\mu = 0.1$ ,  $\psi = 0.09$ . The red and green circles represent unstable and stable equilibrium point, respectively.



**Figure 3.** Time series of solutions of the system (3) with parameter values:  $\phi = 0.6, m = 0.9, \delta = 0.6, \xi = 0.5, \eta = 0.2, \mu = 0.1, \psi = 0.09$ , and initial values: (0.001, 0.001, 0.001).

By solving system (10) and using the fact that  $M_2M_4 + M_1M_3 \neq 0$ , we get

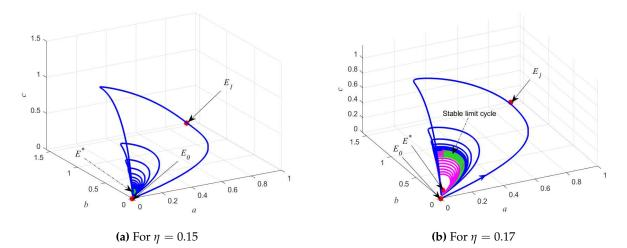
$$\left(\frac{dRe(\lambda)}{d\xi}\right)\Big|_{\xi=\xi^*} = \kappa'\Big|_{\xi=\xi^*} = -\left(\frac{M_2M_4 + M_1M_3}{M_1^2 + M_2^2}\right) \neq 0.$$
(11)

Thus, the transversality condition be in force, and Hopf-bifurcation come to pass at  $\xi = \xi^*$ .

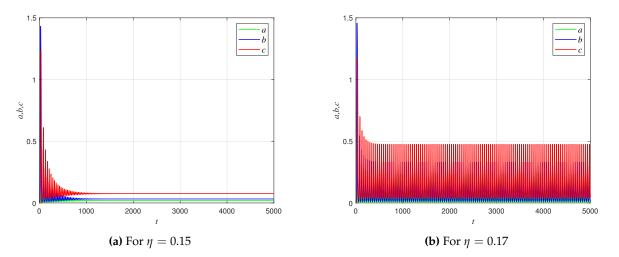
According to Theorem 2, there exists a Hopf-bifurcation in the stage-structure predator-prey model (3) where the Hopf bifurcation is controlled by  $\xi$ . In fact, using the same argument as in the proof of Theorem 2, we can show that the Hopf-bifurcation can also be controlled by parameters  $\eta$  and  $\mu$ . The possibility of the Hopf-bifurcation occurance is stated in the following theorems.

**Theorem 3.** System (3) undergoes a Hopf-bifurcation around coexistence equilibrium  $E^* = (a^*, b^*, c^*)$  when parameter  $\eta$  passes through  $\eta^*$ , where  $\eta^*$  satisfies  $\tau_4(\eta^*) = \tau_1(\eta^*)\tau_2(\eta^*) - \tau_3(\eta^*) = 0$  provided that  $\delta > (\vartheta_1 + \vartheta_5)$  and  $\vartheta_1\vartheta_5 > [\delta(\vartheta_1 + \vartheta_5) + \theta\vartheta_2 + \vartheta_3\vartheta_4]$ .

**Theorem 4.** System (3) undergoes a Hopf-bifurcation around coexistence equilibrium  $E^* = (a^*, b^*, c^*)$  when parameter  $\mu$  passes through  $\mu^*$ , where  $\mu^*$  satisfies  $\tau_4(\mu^*) = \tau_1(\mu^*)\tau_2(\mu^*) - \tau_3(\mu^*) = 0$  provided that  $\delta > (\vartheta_1 + \vartheta_5)$  and  $\vartheta_1\vartheta_5 > [\delta(\vartheta_1 + \vartheta_5) + \theta\vartheta_2 + \vartheta_3\vartheta_4]$ .



**Figure 4.** Phase-portraits of the system (3) with parameter values:  $\phi = 0.1, m = 0.03, \theta = 0.5, \delta = 0.3, \xi = 0.5\mu = 0.1, \psi = 0.09$ . The red and green circles represent unstable and stable equilibrium point, respectively.



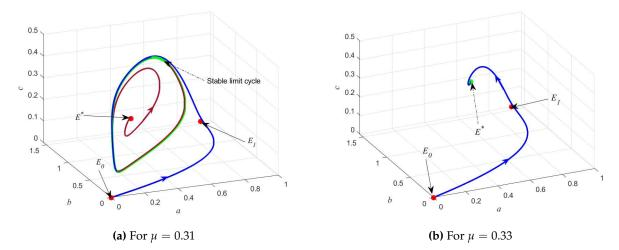
**Figure 5.** Time series of solutions of the system (3) with parameter values:  $\phi = 0.1, m = 0.03, \theta = 0.5, \delta = 0.3, \xi = 0.5\mu = 0.1, \psi = 0.09$ , and initial values: (0.001, 0.001, 0.001).

#### 4. Numerical Simulation

Since the field data are not available, the simulations are performed by using some hypothetical parameter values. We first consider the following parameter values:  $\phi = 0.6$ , m = 0.9,  $\theta = 0.3$ ,  $\delta = 0.6$ ,  $\xi = 0.5$ ,  $\eta = 0.2$ ,  $\mu = 0.1$ ,  $\psi = 0.09$ . Because  $\phi \delta = \left(\frac{\alpha + h_1}{r}\right) \left(\frac{\delta_1 + h_2}{r}\right) > \theta = \frac{\alpha}{r}$ , Theorem 1 says that  $E_0$  is locally asymptotically stable. The behavior of this case is depicted in Figure 1a. Next, consistently using the same parameters, except  $\theta = 0.4$ , the simulation is done. In addition to  $E_0$  unstable, the system (3) also has  $E_1 = (0.1, 0.07, 0)$ . Since  $\omega = 0.98$  and  $\eta - \xi = -0.3$ , therefore condition (7) holds, so  $E_1$  is locally asymptotically stable. Behavior of this situation is plotted in Figure 1b.

To see a Hopf–bifurcation of the system, we now choose parameter values:  $\phi = 0.1, m = 0.03, \theta = 0.5, \delta = 0.3, \eta = 0.2, \mu = 0.1, \psi = 0.09$ . According to Theorem 2, the system (3) undergoes a Hopf bifurcation around  $E^*$  where the bifurcation point is at  $\xi^* = 0.3012$ . For  $\xi < \xi^*$ , the solution of system is convergent to point  $E^*$ . It resulted that the point  $E^*$  is local asymptotically stable, while the solution of system is convergent to a limit cycle for  $\xi > \xi^*$ . Behavior of this situation is plotted in Figure 2, while the time series is plotted in Figure 3.

Based on Theorem 3, it is known that the parameter  $\eta$  also can control the occurrence of Hopf-bifurcation. To simulation of this case, we choose  $\phi = 0.1$ , m = 0.03,  $\theta = 0.5$ ,  $\delta = 0.3$ ,  $\xi = 0.5$ ,  $\mu = 0.1$ ,  $\psi = 0.09$ . We obtain that  $\eta^* = 0.16234$ . If  $\eta < \eta^*$ , we obtain that  $E^*$  is locally asymptotically stable. Different results are shown when



**Figure 6.** Phase-portraits of the system (3) with parameter values:  $\phi = 0.1$ , m = 0.03,  $\theta = 0.5$ ,  $\delta = 0.3$ ,  $\xi = 0.5$ ,  $\eta = 0.2$ ,  $\psi = 0.09$ . The red and green circles represent unstable and stable equilibrium point, respectively.

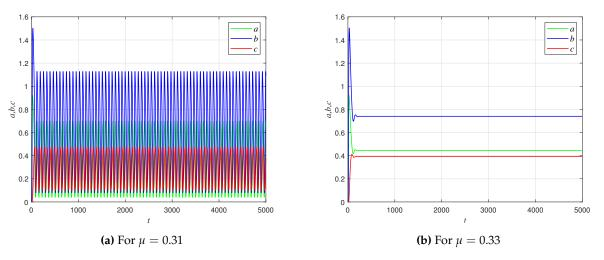


Figure 7. Time series of solutions of the system (3) with parameter values:  $\phi = 0.1, m = 0.03, \theta = 0.5, \delta = 0.3, \xi = 0.5, \eta = 0.2, \psi = 0.09$ , and initial values: (0.001, 0.001, 0.001).

 $\eta > \eta^*$ ,  $E^*$  is unstable and convergent to a limit cycle. The phase-portraits and time series of this case is depicted in Figure 4 – 5.

As previously stated in Theorem 4, the Hopf-bifurcation can also be controlled by parameter  $\mu$ . The following are the parameter values used to display this behavior:  $\phi = 0.1$ , m = 0.03,  $\theta = 0.5$ ,  $\delta = 0.3$ ,  $\xi = 0.5$ ,  $\eta = 0.2$ ,  $\psi = 0.09$ . In this case, we get  $\mu^* = 0.32435$ . For  $\mu < \mu^*$ , the limit cycle is stable and  $E^*$  is unstable. However, when  $\mu > \mu^*$ , the solution of system is convergent to  $E^*$  and it is asymptotically stable. Figure 6 and Figure 7 illustrates the behavior and time series of this situation, respectively.

#### 5. Conclusion

We have considered a stage–structure Rosenzweig–MacArthur model with linear harvesting in prey and cannibalism in predator. By analyzing the eigenvalues and characteristic equations, the local stability of the equilibrium is investigated.  $E_1$  exist if condition (4) holds. It causes condition (6) in Theorem 1 do not apply, so that  $E_0$  becomes unstable. From the conditions (4) and (6), we can see that  $\phi = \frac{\alpha + h_1}{r}$  and  $\delta = \frac{\delta_1 + h_2}{r}$  influence the existence of  $E_1$  and also the stability of  $E_0$ . Hence, linear harvesting rate of immature prey ( $h_1$ ) and also mature prey ( $h_2$ ) are crucial to the existence or extinction of all species in the system.

The model exhibits that Hopf-bifurcation occurs by selecting the appropriate parameters. These bifurcations are

49

ecologically important to illustrate the fluctuations of population. From our results, the rate of cannibalism in predator ( $\sigma$ ) plays an important role in the fluctuation processes of all species in the system. This can be seen in  $\mu = \sigma/r$ , which is a parameter that can lead to the occurrence of Hopf-bifurcation. Numerical simulations are actualized to support our results.

#### Acknowledgments

The author is grateful to the referees for the careful reading of the paper and for their support.

#### **Conflict of interest**

The author declares that there is no conflict of interest in publishing this paper.

#### References

- A. S. Purnomo, I. Darti, and A. Suryanto, "Dynamics of eco-epidemiological model with harvesting," AIP Conference Proceedings, vol. 1913, no. 020018, 2017.
- [2] H. S. Panigoro and E. Rahmi, "Global stability of a fractional-order logistic growth model with infectious disease," *Jambura Journal of Biomathematics*, vol. 1, no. 2, pp. 49–56, 2020.
- [3] A. Suryanto, I. Darti, H. S. Panigoro, and A. Kilicman, "A fractional-order predator-prey model with ratio-dependent functional response and linear harvesting," *Mathematics*, vol. 7, no. 11, p. 1100, 2019.
- [4] M. Moustafa, M. H. Mohd, A. I. Ismail, and F. A. Abdullah, "Stage structure and refuge effects in the dynamical analysis of a fractional order Rosenzweig-MacArthur prey-predator model," *Progress in Fractional Differentiation and Applications*, vol. 5, no. 1, pp. 49–64, 2019.
- [5] P. Santra, "Discrete-time prey-predator model with *θ*-logistic growth for prey incorporating square root functional response," *Jambura Journal of Biomathematics*, vol. 1, no. 2, pp. 41–48, 2020.
- [6] L. K. Beay, A. Suryanto, I. Darti, and Trisilowati, "Stability of a stage-structure Rosenzweig-MacArthur model incorporating Holling type-II functional response," *IOP Conference Series: Materials Science and Engineering*, vol. 546, no. 5, 2019.
- [7] L. K. Beay and M. Saija, "A stage-structure Rosenzweig-MacArthur model with effect of prey refuge," Jambura Journal of Biomathematics, vol. 1, no. 1, pp. 1–7, 2020.
- [8] L. K. Beay, A. Suryanto, I. Darti, and Trisilowati, "Hopf bifurcation and stability analysis of the Rosenzweig-MacArthur predator-prey model with stage-structure in prey," *Mathematical Biosciences and Engineering*, vol. 17, no. 4, pp. 4080–4097, 2020.
- [9] K. Chakraborty, M. Chakraborty, and T. K. Kar, "Optimal control of harvest and bifurcation of a prey-predator model with stage structure," *Applied Mathematics and Computation*, vol. 217, no. 21, pp. 8778–8792, 2011.
- [10] K. Belkhodja, A. Moussaoui, and M. A. Alaoui, "Optimal harvesting and stability for a prey-predator model," Nonlinear Analysis: Real World Applications, vol. 39, pp. 321–336, 2018.
- [11] Z. Gui and W. Ge, "The effect of harvesting on a predator-prey system with stage structure," *Ecological Modelling*, vol. 187, no. 2-3, pp. 329–340, 2005.
- [12] S. Toaha and M. Abu Hassan, "Stability analysis of predator prey population model with time delay and constant rate of harvesting," *Punjub University Journal of Mathematics*, vol. 40, pp. 37–48, 2008.
- [13] S. Maisaroh, R. Resmawan, and E. Rahmi, "Analisis kestabilan model predator-prey dengan infeksi penyakit pada prey dan pemanenan proporsional pada predator," *Jambura Journal of Biomathematics*, vol. 1, no. 1, pp. 8–15, 2020.
- [14] H. S. Panigoro, A. Suryanto, W. M. Kusumawinahyu, and I. Darti, "A Rosenzweig–MacArthur model with continuous threshold harvesting in predator involving fractional derivatives with power law and mittag–leffler kernel," Axioms, vol. 9, no. 4, p. 122, 2020.
- [15] —, "Continuous threshold harvesting in a Gause-type predator-prey model with fractional-order," in *AIP Conference Proceedings*, vol. 2264, no. 1. AIP Publishing, 2020, p. 040001.
- [16] S. Toaha, "The effect of harvesting with threshold on the dynamics of prey predator model," *Journal of Physics: Conference Series*, vol. 1341, no. 6, p. 062021, 2019.
- [17] Y. Lv, R. Yuan, and Y. Pei, "Dynamics in two nonsmooth predator-prey models with threshold harvesting," Nonlinear Dynamics, vol. 74, no. 1-2, pp. 107–132, 2013.
- [18] X.-P. Yan and C.-H. Zhang, "Global stability of a delayed diffusive predator-prey model with prey harvesting of Michaelis-Menten type," *Applied Mathematics Letters*, vol. 114, p. 106904, 2021.
- [19] T. K. Ang and H. M. Safuan, "Dynamical behaviors and optimal harvesting of an intraguild prey-predator fishery model with Michaelis-Menten type predator harvesting," *Biosystems*, vol. 202, no. January, p. 104357, 2021.
- [20] X. Yu, Z. Zhu, L. Lai, and F. Chen, "Stability and bifurcation analysis in a single-species stage structure system with Michaelis–Menten-type harvesting," Advances in Difference Equations, vol. 2020, no. 1, p. 238, 2020.
- [21] Q. Lin, C. Liu, X. Xie, and Y. Xue, "Global attractivity of Leslie–Gower predator-prey model incorporating prey cannibalism," *Advances in Difference Equations*, vol. 2020, no. 1, 2020.

- [22] B. Buonomo and D. Lacitignola, "On the stabilizing effect of cannibalism in stage-structured population models," *Mathematical Biosciences and Engineering*, vol. 3, no. 4, pp. 717–731, 2006.
- [23] F. Zhang, Y. Chen, and J. Li, "Dynamical analysis of a stage-structured predator-prey model with cannibalism," *Mathematical Biosciences*, vol. 307, pp. 33–41, 2019.
- [24] H. Deng, F. Chen, Z. Zhu, and Z. Li, "Dynamic behaviors of Lotka–Volterra predator–prey model incorporating predator cannibalism," *Advances in Difference Equations*, vol. 2019, no. 1, pp. 1–17, 2019.
- [25] Y. Kang, M. Rodriguez-Rodriguez, and S. Evilsizor, "Ecological and evolutionary dynamics of two-stage models of social insects with egg cannibalism," *Journal of Mathematical Analysis and Applications*, vol. 430, no. 1, pp. 324–353, 2015.
- [26] M. Rodriguez-Rodriguez and Y. Kang, "Colony and evolutionary dynamics of a two-stage model with brood cannibalism and division of labor in social insects," *Natural Resource Modeling*, vol. 29, no. 4, pp. 633–662, 2016.
- [27] Y. Cai, C. Zhao, W. Wang, and J. Wang, "Dynamics of a Leslie-Gower predator-prey model with additive Allee effect," *Applied Mathematical Modelling*, vol. 39, no. 7, pp. 2092–2106, 2015.



©2021 by the Author(s). This article is an open access article distributed under the terms and conditions of the Creative Commons Attribution-NonComercial 4.0 International License. Editorial of JJBM: Department of Mathematics, State University of Gorontalo, Jln. Prof. Dr. Ing. B. J. Habibie, Bone Bolango 96119, Indonesia.



## Submit your **manuscript** at **http://ejurnal.ung.ac.id/**



*Published by* Department of Mathematics Faculty of Mathematics and Natural Sciences **State University of Gorontalo**