



Skeletal Modification

How to cite:

International Edition: doi.org/10.1002/anie.202107490 German Edition: doi.org/10.1002/ange.202107490

# **Skeletal Editing—Nitrogen Deletion of Secondary Amines by Anomeric Amide Reagents**

Christoph Zippel, Jasmin Seibert, and Stefan Bräse\*

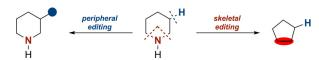
Keywords: amines · anomeric amide · isodiazene ·

late-stage · skeletal editing

**Abstract:** Late-stage modification is highly desirable for the diversification and modification of biologically active compounds. Peripheral editing (e.g., C—H activation) has been the predominant methodology, whereas skeletal editing is in its infancy. The single-atom N-deletion using anomeric amide reagents constitutes a powerful tool to modify the underlying molecular skeletons of secondary amines. N-pivaloyloxy-N-alkoxyamide is easily prepared on a large scale and promotes C—C bond formation in good yields under the extrusion of  $N_2$  for a variety of (cyclic) aliphatic amines. The exploitation of widely available amines allows the use of existing amine synthesis protocols to translate into the construction of new C—C bonds, enabling ring contraction and the potential for structure optimization of biologically active compounds.

Organic synthesis relies heavily on the selective manipulation of functional groups to build molecular complexity. Aiming for operational efficiency, high atom economy, and reducing the general amount of waste produced has led to the advancement of direct C-H functionalization in organic synthesis.<sup>[1]</sup> Using the ubiquitously present C-H bonds in organic molecules to form new C-C or C-X bonds not only offers the possibility to diversify the periphery of the molecular skeleton at a late stage but is also a conceptually new retrosynthetic approach. Peripheral editing, that is C-H

functionalization, is being extensively studied and refined, whereas modification of the underlying skeleton itself is yet to achieve the same level of refinement (Scheme 1).<sup>[1,2]</sup>



Scheme 1. Concept of peripheral and skeletal editing.

Skeletal editing by single-atom insertion or deletion is best understood from carbonyl chemistry by which C, N, or O atoms can easily be inserted into or removed from a molecular skeleton by, e.g., Wolff, Favorskii, and Baeyer–Villiger rearrangement. The retrosynthetic simplicity of this type of skeletal editing entails an appealing strategy for late-stage modification to build complexity.<sup>[3]</sup>

In particular, nitrogen deletion reactions, in which widely available C-N bonds (accessible via, e.g., hydroamination and iminium-based chemistry) can serve as a surrogate for the formation of C-C bonds, are highly desirable.<sup>[4]</sup> This type of single-atom deletion can be achieved by the intermediary formation of isodiazenes, which form diradical species that can undergo intramolecular C-C bond formation under the extrusion of N<sub>2</sub>.<sup>[5]</sup>

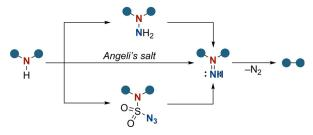
Common transformations of secondary amines into isodiazenes include their reaction with Angeli's salt  $(Na_2[N_2O_3])$ , <sup>[6]</sup> the rearrangement of sulfamoyl azides which was recently applied by Lu and coworkers for N-heterocyclic compounds, <sup>[7]</sup> or the oxidation of 1,1-hydrazines with lead- or mercury-based oxidants (Scheme 2). <sup>[5c]</sup> Each approach in-

[\*] C. Zippel, J. Seibert, Prof. Dr. S. Bräse
 Institute of Organic Chemistry (IOC)
 Karlsruhe Institute of Technology (KIT)
 Fritz-Haber-Weg 6, 76131 Karlsruhe (Germany)
 E-mail: braese@kit.edu
 Prof. Dr. S. Bräse
 Institute of Biological and Chemical Systems
 Functional Molecular Systems (IBCS-FMS)
 Karlsruhe Institute of Technology (KIT)
 Hermann-von-Helmholtz-Platz 1, 76344 Eggenstein-Leopoldshafen
 (Germany)

The ORCID identification number(s) for the author(s) of this article can be found under:

https://doi.org/10.1002/anie.202107490.

© 2021 The Authors. Angewandte Chemie International Edition published by Wiley-VCH GmbH. This is an open access article under the terms of the Creative Commons Attribution Non-Commercial License, which permits use, distribution and reproduction in any medium, provided the original work is properly cited and is not used for commercial purposes.



**Scheme 2.** Selection of existing protocols for the synthesis of iso-diazenes

Wiley Online Library

 $\bigcirc$  2021 The Authors. Angewandte Chemie International Edition published by Wiley-VCH GmbH

Angew. Chem. Int. Ed. 2021, 60, 2-5





**Scheme 3.** Proposed mechanism of the nitrogen deletion initiated by anomeric amides.

volves either hazardous reagents or laborious multi-step procedures.

The recently reported procedure by Levin and co-workers<sup>[8]</sup> makes use of anomeric amide reagents to achieve the deletion of nitrogen atoms from secondary amines in a single-step procedure (Scheme 3). Anomeric amides, bearing two oxygen atoms at the amide nitrogen, display high electrophilicity, enabling the nucleophilic substitution by secondary amines. The formed ONN-system then undergoes a concerted rearrangement (Heteroatom Rearrangement on Nitrogen, also known as HERON reaction), where the oxygen migrates from the nitrogen to the carbonyl group, forming an isodiazene intermediate.<sup>[9]</sup> The extrusion of  $N_2$  forms a radical species in stabilized or conjugated systems and enables the formation of C–C bonds.

The anomeric amide reagent can be synthesized on a multi-gram scale from commercially available reagents in excellent yield over three steps. Applying this reagent, high chemoselectivity and functional group tolerance towards basic N-containing heterocycles, protic, reducing, and Lewis basic functionalities were observed. Additionally, cyclic amines undergo ring contraction, yielding (n-1) carbon frameworks (n=4-8). The late-stage functionalization of highly functionalized molecules was demonstrated in various biologically active compounds that were either synthesized or modified by this methodology (Scheme 4).

So far, bulky  $\alpha$ -branched amines were found to impede the reaction, while hydrazone formation or radical fragmentation were competing for reactions in less stabilized or highly strained systems.

The use of such anomeric amides forgoes toxic mercury-or lead-based oxidants that are used in previous protocols and are undesirable in the synthesis of pharmaceuticals. Anomeric amide reagents are more compatible with the synthesis of bioactive molecules, whereas the handling itself is of concern due to its potentially cancerogenic properties. A series of similar *N*-(benzoyloxy)-*N*-(benzyloxy)benzamides have been identified via Ames assay to be mutagenic in *Salmonella* TA100.<sup>[10]</sup> Bearing in mind that the biological activity of such compounds is heavily dependent on their substitution, the specific compound has to be examined to rule out potential health concerns and should therefore be handled with special

### Pharmaceutical Synthesis Natural Product Synthesis

**Skeletal Editing of Bioactive Compounds** 

**Scheme 4.** N-Deletion in the synthesis of skeletal editing of selected biologically active compounds.

The direct deletion of one nitrogen atom not only offers a new retrosynthetic perspective on the exploitation of amine bonds in general but may also streamline the discovery of drugs and their modification. It is a convenient and straightforward method for the formation of C–C bonds and can enable the construction of complex carbon skeletons from widely available amine precursors. The current methodology precludes the formation of C–C bonds from sterically hindered  $\alpha$ -substituted amines and is a factor that limits its general application. The opportunity to address aspects of scope and limitations will arise through its application in natural products or drug synthesis.

#### **Acknowledgements**

The authors acknowledge support provided by Deutsche Forschungsgemeinschaft (DFG) under SFB/TRR 88 "3MET" and 3DMM2O, "3D Matter Made to Order" Germany's Excellence Strategy 2082/1-390761711 as well as the Landesgraduiertenförderung (LGF) and Manchot fellowship. Open access funding enabled and organized by Projekt DEAL.

#### **Conflict of Interest**

The authors declare no conflict of interest.

F. Roudesly, J. Oble, G. Poli, J. Mol. Cat. A 2017, 426, 275-296.
 a) H. M. Davies, R. E. Beckwith, Chem. Rev. 2003, 103, 2861-2904; b) R. Giri, B. F. Shi, K. M. Engle, N. Maugel, J. Q. Yu, Chem. Soc. Rev. 2009, 38, 3242-3272; c) R. H. Crabtree, A. Lei, Chem. Rev. 2017, 117, 8481-8482; d) N. Y. S. Lam, K. Wu, J. Q. Yu, Angew. Chem. Int. Ed. 2020, 60, 15767-15790; Angew. Chem. 2021, 133, 15901-15924; e) T. Cernak, K. D. Dykstra, S.

## Highlights





- Tyagarajan, P. Vachal, S. W. Krska, Chem. Soc. Rev. 2016, 45, 546 - 576.
- [3] a) J. R. Donald, W. P. Unsworth, Chem. Eur. J. 2017, 23, 8780-8799; b) J. B. Roque, Y. Kuroda, L. T. Gottemann, R. Sarpong, Nature 2018, 564, 244-248; c) Y. Hu, D. Stumpfe, J. Bajorath, J. Med. Chem. 2017, 60, 1238-1246; d) A. M. Szpilman, E. M. Carreira, Angew. Chem. Int. Ed. 2010, 49, 9592-9628; Angew. Chem. 2010, 122, 9786-9823; e) Z. C. Cao, Z. J. Shi, J. Am. Chem. Soc. 2017, 139, 6546-6549.
- [4] a) J. F. Hartwig, Pure Appl. Chem. 2004, 76, 507-516; b) G. Togni, H. Grützmacher, Catalytic Heterofunctionalisation, VCH, Weinheim, 2001, p. 91; c) F. Pohlki, S. Doye, Chem. Soc. Rev. 2003, 32, 104-114; d) O. I. Afanasyev, E. Kuchuk, D. L. Usanov, D. Chusov, Chem. Rev. 2019, 119, 11857-11911; e) S. D. Roughley, A. M. Jordan, J. Med. Chem. 2011, 54, 3451-3479; f) D. G. Brown, J. Bostrom, J. Med. Chem. 2016, 59, 4443-4458.
- [5] a) S. A. Glover, A. Rauk, J. M. Buccigross, J. J. Campbell, G. P. Hammond, G. Mo, L. E. Andrews, A.-M. E. Gillson, Can. J.

- Chem. 2005, 83, 1492-1509; b) S. A. Glover, G. Mo, J. Chem. Soc. Perkin Trans. 2 2002, 1728-1739; c) R. L. Hinman, K. L. Hamm, J. Am. Chem. Soc. 1959, 81, 3294-3297.
- [6] D. M. Lemal, T. W. Rave, J. Am. Chem. Soc. 1965, 87, 393-394.
- [7] a) X. Zou, J. Zou, L. Yang, G. Li, H. Lu, J. Org. Chem. 2017, 82, 4677-4688;b) H. Qin, W. Cai, S. Wang, T. Guo, G. Li, H. Lu, Angew. Chem. Int. Ed., https://doi.org/10.1002/ange.202107356; Angew. Chem. Int. Ed., https://doi.org/10.1002/anie.202107356.
- [8] S. H. Kennedy, B. D. Dherange, K. J. Berger, M. D. Levin, Nature 2021, 593, 223-227.
- [9] S. A. Glover, Tetrahedron 1998, 54, 7229-7271.
- [10] S. A. Glover, G. P. Hammond, A. M. Bonin, J. Org. Chem. 1998, 63, 9684 – 9689.

Manuscript received: June 5, 2021 Revised manuscript received: June 27, 2021 Version of record online: ■■ ■, ■■■



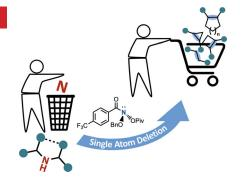


# Highlights

#### Skeletal Modification

C. Zippel, J. Seibert,
S. Bräse\* \_\_\_\_\_\_ ####-####

Skeletal Editing—Nitrogen Deletion of Secondary Amines by Anomeric Amide Reagents



A novel method for structural modification by skeletal editing of secondary amines employs N-pivaloyloxy-N-alkoxyamide as a reagent. Single-atom N-deletion is a novel approach for constructing C—C bonds under  $N_2$  extrusion and uses widely available secondary amines in late-stage skeletal modification enabling ring contraction and structure optimization of biologically active compounds.